

2011-12 BYU BASKETBALL GAME NOTES Game 13 — BYU (9-3, 0-0) vs. UC Santa Barbara (5-4, 0-0)

Thursday, Dec. 22, 2011 • 7 p.m. MST Provo, Utah • Marriott Center (22,700)

TV: BYUtv

TV Talent: Dave McCann (play-by-play) and Blaine Fowler (analyst)

Live Video: BYUtv.org

Radio: KSL 102.7 FM / 1160 AM BYU Radio - Sirius XM 143

Radio Talent: Greg Wrubell (play-by-play) and Mark Durrant (analyst)

Live Audio: KSL.com Live Stats: BYUcougars.com

2011-12 SCHEDULE

OCTOBER

26 Wed		
29 Sat	Midwestern State (Exh-BY	Utv) W, 91-74
NOVEME	BER	
4 Fri	Dixie State (Exh-BYUtv)	W, 96-85
11 Fri	@ Utah State (KCSG)	L, 62-69
15 Tue	BYU-Hawaii (BYUtv)	W, 73-52
18 Fri	Longwood (BYUtv)*	W, 92-60
22 Tue	Prairie View A&M (BYUtv)	* W, 90-51
25 Fri	vs. Nevada (BYUtv)*	W, 76-55
26 Sat	vs. Wisconsin*	L, 56-73
30 Wed	vs. Northern Arizona (BYLIt	v) ^ W 87-52

Tim's Toyota Center

D	EC	ÈΕ	M	В	Ε	R

3	Sat	vs. Oregon (ESPNU)	W,	79	-65
		EnergySolutions Arena			
7	Wed	Weber State (BYUtv)	W,	94	-66
10	Sat	@ Utah (FSN)	W,	61	-42
17	Sat	Baylor (BYUtv)	L,	83	-86
20	Tue	Buffalo (BYUtv)	W,	93	-78
	Thu	UC Santa Barbara (BYUtv)		7	pm
27	Tue Thu	Cal State San Marcos (BYUtv)		7	pm
29	Thu	@ Saint Mary's (ESPN2)		8	pm
31	Sat	San Diego (BYUtv)		4	pm

JANUARY

5	Thu	@ Loyola Marymount	6 pm
7	Sat	San Francisco (BYUtv)	4 pm
14	Sat	Santa Clara (ESPNU)	6 pm
16	Mon	@ San Diego (BYUtv)	7 pm
19	Thu	Loyola Marymount (BYUtv)	7 pm
21	Sat	@ Pepperdine	TBA
25	Wed	@ Virginia Tech (ESPN3)	7 pm
28	Sat	Saint Mary's (ESPNU)	7 pm
		•	

FEBRUARY

	IIIu	donzaga (Edi 142)	2 0111
4	Sat	@ Portland	7 pm
11	Sat	Pepperdine (BYUtv)	4 pm
16	Thu	@ San Francisco (ESPNU)	7 pm
18	Sat	@ Santa Clara (ESPNU)	4 pm
23	Thu	@ Gonzaga (ESPN2)	8 pm
	Sat	Portland (BYUtv)	4 pm
29	Wed	WCC Championships	TBA
		• •	

Gonzaga (FSPN2)

MARCH

1	Thu	WCC	Championships	TBA
2	Fri	WCC	Championships (ESPNU)	TBA
3	Sat	WCC	Championships (ESPN2)	TBA
5	Mon	WCC	Championships (ESPN/ESPN2)	TBA
+	01-1	The College Advanced In	Ol II	

Chicago Invitational Challenge ^ Lumberjack Classic

BYU ATHLETIC COMMUNICATIONS

30 Smith Field House • Provo, Utah 84602 • BYUcougars.com • (801) 422-8948 MBB Contact: Kyle Chilton • O: (801) 422-4909 • C: (801) 372-2080 • kyle_chilton@byu.edu



BYU Cougars (9-3, 0-0 WCC)

Head Coach: Dave Rose (Houston, 1983)

Career Record: 168-48 (7th season) Record at BYU: Same

Series: BYU leads 4-1 • Last Meeting: BYU won 69-56, 12/21/02 Provo: 3-0 • Santa Barbara: 1-1 • Neutral: 0-0



UC Santa Barbara (5-4, 0-0 Big West)

Head Coach: Bob Williams (San Jose State, 1975) Career Record: 407-275 (24th season) Record at UCSB: 222-174 (14th season)

UP NEXT

VS.

BYU will host Cal State San Marcos on Tuesday, Dec. 27, in the Marriott Center at 7 p.m. MST. Listen live on the radio beginning with the pregame show at 11 a.m. MST on KSL Newsradio 102.7 FM and 1160 AM or via the Internet at KSL.com. The game will be televised live on BYUtv and BYUtv.org.

QUICK HITS

9 nm

- Senior Noah Hartsock has been BYU's most consistent contributor this season, averaging 17.0 points, 6.3 rebounds, 1.9 assists and 2.3 blocks per game. He is shooting .572 from the field, .375 from three and .833 from the free throw line, has scored in double figures in every game this season and has posted two double-doubles.
- Brock Zylstra scored a career-high 26 points vs. Buffalo, hitting 9 of 16 from the field and 4 of 10 from three. Anson Winder also registered a career high 20 points, hitting his first five 3-pointers and finishing 6 of 7 from downtown and 7 of 8 overall.
- Freshman Matt Carlino followed his 18-point debut against Baylor with a double-double against Buffalo with 10 points, 11 assists, seven rebounds and three steals.
- After going scoreless in the first half against Buffalo, Noah Hartsock scored BYU's first nine points of the second half and finished with 16 on 7 of 9 shooting.
- Against Baylor Brandon Davies have one of his best games of the season, posting a doubledouble with 18 points, 13 rebounds — including five on the offensive glass — and one assist, one block and one steal.
- Dave Rose is one of the most successful coaches in the history of BYU basketball. He is second in program history in wins (168), first in winning percentage (.778) and has led the Cougars to five-straight NCAA Tournament berths and four conference titles. He also earned three Mountain West Conference Coach of the Year awards.

2011-12 BYU BASKETBALL NUMERICAL ROSTER

,	ootou otartoro						_ 0	•	
#	Name	Pos.		Wt.			Rpg	Hometown (Previous School)	Notes
0	Brandon Davies	F	6-9	235	Jr.	10.5	6.8	Provo, Utah (Provo HS)	Had 2 points, 4 rebounds, 2 blocks and 1 steal vs. Buffalo
1	Charles Abouo	G/F	6-5	215	Sr.	12.3	7.3	Abidjan, Cote d'Ivoire (Brewster Academy)	Posted 8 points, 6 rebounds, 4 assists and 2 steals vs. Buffalo
10	Matt Carlino	G	6-2	175	Fr.	14.0	4.0	Scottsdale, Ariz. (Bloomington South HS)	Posted a double-double with 10 points and 11 assists vs. Buffalo
13	Brock Zylstra	G/F	6-6	210	Jr.	9.7	3.4	La Verne, Calif. (Bonita HS)	Scored a career-high 26 points and added 4 assists and 4 steals vs. Buffalo
34	Noah Hártsock	F	6-8	230	Sr.	17.0	6.3	Bartlesville, Okla. (Bartlesville HS)	Scored 16 points, all in the second half, vs. Buffalo
Ben	ch								
2	Craig Cusick	G	6-2	185	Jr.	2.5	1.3	Orem, Utah (Utah)	Had 3 assists in 13 minutes vs. Buffalo
5	Chris Collinsworth	F	6-9	235	So.	0.0	0.5	Provo, Utah (Provo HS)	Had his right knee scoped on Dec. 13 timetable to return is TBA
12	Josh Sharp	F	6-7	185	Fr.	1.9	2.3	Highland, Utah (Utah)	Scored 4 points and had 1 assist vs. Buffalo
14	Nick Martineau	G	6-0	170	Jr.	0.7	0.3	Fruit Heights, Utah (Davis HS)	Played 1 minute vs. Buffalo
20	Anson Winder	G	6-3	195	Fr.	5.7	1.5	Las Vegas, Nev. (Bishop Gorman HS)	Scored a career-best 20 points and hit a career-best 6 3s vs. Buffalo
21	Stephen Rogers	F	6-8	195	Jr.	9.9	2.2	Mesa, Ariz. (Mesa CC)	Had meniscus in right knee repaired on Dec.15, out 2 to 4 weeks
24	Damarcus Harrison	G	6-5	190	Fr.	4.7	1.0	Greenwood, S.C. (Christ School)	Did not play vs. Buffalo due to a sprained ankle
33	Nate Austin	F/C	6-10	215	Fr.	4.6	3.7	Alpine, Utah (Lone Peak HS)	Posted 7 points, 9 rebounds, 1 assist and 1 steal
Red	shirts	., -							
3	Austin Nelson	G	6-0	160	Fr.	_	_	Henderson, Nev. (Coronado HS)	Coronado's all-time leader in scoring and assists
15	Jaren Sweeney	G/F	6-5	190	Fr.	_		Mesa, Ariz. (Mountain View HS)	Earned first-team all-state honors and helped Mountain View to a state title
42	lan Harward			215				Orem. Utah (Orem HS)	Prepped at Orem High School where he averaged 14.0 points as a senior
	ran marmara	., 0	0 10					orom, oram (orom no)	Tropped at event ingli eeneel intere ne averaged 2 ne penite as a conter



BYU SERIES VS. UC SANTA BARBARA

Overall Series Record: BYU leads 4-1 BYU Record in Provo: 3-0 BYU Record in Santa Barbara: 1-1 BYU Record at Neutral Sites: 0-0 BYU Record under Dave Rose: 0-0

12-14-79	UC Santa Barbara*	87-65	W			
12-29-99	at UC Santa Barbara	57-48	W			
11-25-00	UC Santa Barbara	67-53	W			
11-28-01	at UC Santa Barbara	58-68	L			
12-21-02	UC Santa Barbara	69-56	W			
*Cougar Classic						

COMPARING THE STATS

Season Averages Overall	BYU	UCSB
Points Scored/Game	78.8	76.2
Points Allowed/Game	62.4	69.1
Rebounds/Game	39.3	39.3
Rebounds Allowed/Game	32.7	33.8
Assists/Game	18.8	14.6
Steals/Game	7.6	5.0
Blocks/Game	5.3	6.0
Turnovers	13.8	12.3
FG Percentage	.489	.461
FG Percentage Defense	.392	.410
3FG Percentage	.398	.352
3FG/Game	8.3	6.3
3FG Percentage Defense	.340	.349
FT Percentage	.691	.698

UC SANTA BARBARA'S PROBABLE STARTERS

Name	Ht.	Pos.	Ppg	Rpg
Orlando Johnson	6-5	205	20.9	7.1
James Nunnally	6-7	205	16.2	5.8
Jaime Serna	6-9	235	10.6	4.2
Nate Garth	6-2	180	3.9	2.6
Christian Peterson	6-3	219	2.7	3.4

BY THE NUMBERS

- 4 The number of consecutive halves in which BYU has scored 40-plus points. Against Baylor the Cougars had 42 points in the first half and 41 in the second half. Against Buffalo BYU had 47 in the first half and 46 in the second half.
- **5** The number of different players who have scored 20-plus points in a single game this season. Brandon Davies scored 25 vs. BYU-Hawaii, Charles Abouo had 22 vs. Nevada, Noah Hartsock had 21 vs. Nevada and 23 vs. Oregon, Brock Zylstra scored 23 vs. Northern Arizona and 26 vs. Buffalo and Anson Winder had 20 vs. Buffalo.
- **6** The number of 20-win seasons for BYU head coach Dave Rose. He is the second coach in BYU history to begin his career with six-straight 20-win seasons. Rose is tied with Roger Reid and Stan Watts for the most 20-win seasons in BYU history. Rose also has five 25-win seasons, a program record.
- **6** The number of players who scored in double figures against Weber State, led by Noah Hartsock with 19, Charles Abouo, Brock Zylstra, Stephen Rogers and Nate Austin with 15 apiece and 11 from Brandon Davies.
- 15 The number of 3-pointers BYU made against Longwood (15 of 26, 57.7 percent). The 15 threes ties the BYU single-game record, set previously against UNLV in 2007 and at Air Force in 2011.
- 17 The number of points BYU allowed in the first half against BYU-Hawaii, the fewest since Mississippi Valley State scored 10 in the first half on Nov. 23, 2010.
- **20** The number of consecutive games in which Noah Hartsock registered a block, including the final nine games of last season and the first 11 games this season. This season he has seven games with multiple blocks, including a streak of five-straight games.
- **27** The number of 3-pointers BYU hit during a two-game stretch (vs. Longwood and Prairie View A&M). The 27 3s are a BYU record for most 3s in a two-game stretch. The Cougars shot .563 (27 of 48) from three during the two games.
- **56**, **57** BYU's point totals in the second halves vs. Prairie View A&M and Longwood, respectively. The Cougars hit 21 of 33 (.636) from the field and 9 of 16 from three (.563) in the second half vs. Longwood and 19 of 28 (.679) from the field and 8 of 12 from three (.667) in the second half vs. Prairie View A&M.
- **64.7** The percentage of field goals BYU has assisted on this season (225 assists on 348 field goals). The Cougars set their season best with assists on 85.3 percent of their field goals against Buffalo (29 assists on 34 field goals).
- 149 The number of career blocks for senior Noah Hartsock, fourth all-time in program history. Hartsock had a season-best four blocks vs. Wisconsin, vs. Oregon and at Utah. Greg Kite is first with 208 blocks, Shawn Bradley is second with 177 and Russell Larson is third with 166.
- 168 BYU head coach Dave Rose's win total. He is second all-time in career wins at BYU behind Stan Watts (371 victories from 1949-72), a member of the Basketball Hall of Fame.

LAST TIME OUT: BYU VS. BUFFALO

PROVO, Utah – The BYU men's basketball team rode a night of career highs to a 93-78 victory over the Buffalo Bulls at the Marriott Center on Tuesday night.

Junior Brock Zylstra scored a career-high 26 points and freshmen Anson Winder and Matt Carlino had career nights. Winder scored a career-high 20 points on 7 of 8 shooting, including six 3-pointers and 17 of his 20 coming in the first half. Carlino picked up his first career double-double in just his second collegiate game with 10 points and a career-best 11 assists. He also added career highs of seven rebounds and three steals.

It was the tale of two halfs for the Cougars who got strong performances from all over the floor in each half. After a sluggish first few minutes, head coach Dave Rose subbed in Winder who caught fire. Winder hit 3s from everywhere on the court, bringing the crowd to its feet numerous as he drilled each of his five 3-point attempts of the half.

In just his first five minutes on the floor Winder tied a career high of 11 points, finishing with 17 in the half on perfect 6 of 6 shooting. The second half saw Noah Hartsock score nine straight points for the Cougars

before guard Charles Abouo hit a three. Hartsock finished with 16 points, all in the second half.

The night belonged to Zylstra, however, who made shots at clutch moments when the Cougars needed it. The guard finished with a careerhigh 26 points on 9 of 16 shooting. Buffalo came out hot, taking a 14-3 lead in the opening minutes.

Freshman Nate Austin brought instant energy with hustle plays, and Winder supported from the outside, hitting from all over the court. The BYU bench outscored the Buffalo bench 27-5 in the first half, pushing BYU's halftime lead to 47-39

Out of the break the Cougars continued to roll. The crowd was brought to its feet as Davies swatted a reverse layup that Carlino took coast-to-coast for a bucket.



2011-12 BYU QUICK FACTS

UNIVERSITY INFO

Location: Provo, Utah 84602 Elevation: 4,553 feet Enrollment: 32,955 (Daytime) Founded: October 15, 1875

Owned: The Church of Jesus Christ of Latter-day Saints

Nickname: Cougars Mascot: Cosmo Colors: Blue and White

Arena (capacity): Marriott Center (22,700) Conference: West Coast Conference President: Cecil O. Samuelson (Utah, 1966) Athletic Director: Tom Holmoe (BYU, 1983) Athletic Website: byucougars.com Tickets: 422-BYU1 or 1-800-322-BYU1

BYU COACHING STAFF

Head Coach: Dave Rose

Alma Mater (year): Houston (1983) Record at School (years): 168-48 (7th year) Career Division I Record (years): same Basketball Office Fax: (801) 422-5965 Assistant Coaches (Alma Mater, year) Terry Nashif (BYU, 2005) Tim LaComb (Utah, 2006) Mark Pope (Kentucky, 1996)

Dir. of Basketball Operations: Mike Hall (BYU, 2005)

2010-11 REVIEW

2010-11 Overall Record: 32-5 Conference Record/Finish: 14-2 (T-1st MWC) 2011 Postseason: (2-1) Lost, NCAA Regional Semifinals (New Orleans) vs. Florida, 74-83 (OT) 2011 Final National Ranking: 10/13

2011-12 PREVIEW

Lettermen Returning/Lost: 7/5 Newcomers: 7 Returning Redshirt Freshmen: 2 Starters Returning/Lost: 3/3

Returning Scoring: 38.6% (1162 of 3,012 pts) Returning Rebounding: 60.0% (856 of 1,425 reb) Returning Assists: 33.3% (179 of 538 ast) Returning Blocks: 82.0% (123 of 150) Returning Minutes: 45.2% (3,379 of 7,474)

BYU HISTORY

First Year of Basketball: 1903

Overall All-Time Record: 1649-1008 (.621)

Winning Seasons: 84 (last 2011)

Regular Season Conf. Championships: 29 (last 2011) Postseason Appearances (record): 36 (26-37) Total NCAA Appearances (record): 26 (14-29)

Last NCAA Appearance: 2011

Second Round: W vs. Wofford, 74-66 Third Round: W vs. Gonzaga, 89-67 Sweet 16: L vs. Florida, 74-83 (OT)

Total NIT Appearances (Record): 10 (12-8)

Last NIT Appearance: 2006 Result: (0-1) lost at Houston, 77-67

FRESHMEN FINDING THEIR WAY

Several freshmen have made significant contributions this season. Some of the top performances by BYU's freshmen this season are listed below.

Name Josh Sharp	Opponent BYU-Hawaii	Stats 5 points, 6 boards, 1 assist, 1 steal
Josh Sharp	Prairie View A&M	5 points, 6 boards, 1 assist
Anson Winder	Longwood	8 points, 5 assists
Anson Winder	Prairie View A&M	11 points, 4 assists, 3 rebounds
Anson Winder	Nevada	9 points, 4 rebounds, 4 assists, 4 steals
Anson Winder	Northern Arizona	3 points, 9 assists, 2 blocks, 3 steals
Anson Winder	Oregon	10 points, 2 3s, 6 assists, 1 steal
Damarcus Harrison	Longwood	11 points, 3 3s
Damarcus Harrison	Wisconsin	9 points, 1 steal
Damarcus Harrison	Baylor	8 points, 3 boards, 1 assist, 1 block, 1 steal
Nate Austin	Northern Arizona	11 points, 5 of 6 shooting, 4 rebounds
Nate Austin	Oregon	9 points, 4 of 7 shooting, 6 rebounds
Nate Austin	Weber State	15 points, 7 of 8 shooting, 9 rebounds, 1 block
Nate Austin	Buffalo	7 points, 9 rebounds, 1 assist, 1 steal
Matt Carlino	Baylor	18 points, 4 of 8 3s, 2 assists, 1 block, 1 steal
Matt Carlino	Buffalo	10 points, 11 assists, 7 rebounds, 3 steals

NO, I WON'T GET OUT OF YOUR WAY

Junior Forward Brandon Davies has made a habit of making the opposition pay when driving to the basket. Against Utah State, Davies drew four charges. He took three charges against BYU-Hawaii, two against Prairie View A&M, one against Nevada, two against Baylor and one against Buffalo to bring his season total to 13. Nate Austin has taken his fair share of charges as well, taking three against Longwood, two against Oregon, one against Weber State, one against Utah, one vs. Baylor and three vs. Buffalo for a total of 11.

ALL-TIME BLOCKS LEADERS

Noah Hartsock is establishing himself as one of the best shot blockers in BYU history. He is currently fourth all-time in program history. Over the last five games, Hartsock has totaled 18 blocks (3.6 per game).

Blocks	Seasons	GP	Blocks	Blocks/G
1. Greg Kite	1979-83	112	208	1.9
2. Shawn Bradley	1990-91	34	177	5.2
3. Russell Larson	1991-95	129	166	1.3
4. Noah Hartsock	2008-present	109	149	1.4

ABOUO STEPPING IT UP

Senior Charles Abouo is quietly having the most productive year of his career. He is averaging career highs in points (12.3), rebounds (7.3), assists (2.8) and steals (1.3) while shooting a career-best .500 from the field and .500 from three.

NATE 'REX' AUSTIN

From Nov. 30 to Dec. 7, Nate 'Rex' Austin had the berst strech of his young career. Against Northern Arizona, he scored 11 points and grabbed four boards in nine minutes. He followed that with a nine-point, six-rebound effort vs. Oregon and then set career highs with 15 points and nine rebounds vs. Weber State. Austin also hit one 3-pointer in each game and shot 76.2 percent (16 of 21) from the field.

CARLINO'S DEBUT

Matt Carlino made his long awaited debut against No. 6 Baylor on Dec. 17, 2011. He totaled 18 points, four 3-pointers and two assists. Here are some of the top debuts by BYU freshmen.

Shawn Bradley	11/14/90	East Tennessee State	23 points, 14 rebounds, 5 blocks, 8-15 FGs
Mike Rose	11/21/03	Southern Utah	26 points, 8-13 3-pointers, 6 assists
Russell Larson	11/26/91	Utah State	21 points, 12 rebounds, 3 blocks, 8-10 FGs
Matt Carlino	12/17/11	No. 6 Baylor	18 points, 4-8 3s, 2 assists, 1 block, 1 steal
Danny Ainge	11/26/77	UCLA	13 points, 6 rebounds, 2 assists
Mark Bigelow	11/13/98	Wofford	12 points, 6 rebounds, 2 assists, 4-6 FGs
Devin Durrant	11/24/78	Hawaii	13 points, 5 rebounds, 3 assists, 1 block, 1 steal



ROSTER BREAKDOWN

Starters Returning Charles Abouo Brandon Davies Noah Hartsock	Pos. G/F F F	Yr. Sr. Jr. Sr.	Ppg 7.2 11.1 8.6	Rpg 4.8 6.2 5.9	Exp 3L 2L 3L
Other Returnees	Pos.	Yr.	Ppg	Rpg	Ехр
Matt Carlino**	G	Fr.	_	_	RS
Chris Collinsworth	F	So.	5.9	5.6	2L
Craig Cusick ^	G	Jr.	_	_	PS
Nick Martineau	G	Jr.	0.7	0.4	2L
Stephen Rogers	F	Jr.	4.1	2.2	1L
Anson Winder**	G	Fr.	_	_	RS
Brock Zylstra	G	Jr.	1.1	1.3	2L
** Redshirted in 2010-11					

[^] A member of the practice squad in 2010-11

Newcomers	Pos.	Yr.
Nate Austin	F/C	Fr.
Damarcus Harrison	G	Fr.
Ian Harward	F/C	Fr.
Austin Nelson	G	Fr.
Josh Sharp	F	Fr.
Jaren Sweeney	G/F	Fr.

BY POSITION

DV VEAD

Point Guard Matt Carlino Damarcus Harrison Austin Nelson Brock Zylstra	G G G	Fr. Fr. Fr. Jr.
Wing Charles Abouo Stephen Rogers Josh Sharp Jaren Sweeney Anson Winder Brock Zylstra	G/F F F G/F G	Sr. Jr. Fr. Fr. Fr. Jr.
Post Nate Austin Chris Collinsworth Brandon Davies Noah Hartsock Ian Harward Josh Sharp	F/C F F F F/C F	Fr. So. Jr. Sr. Fr. Fr.

BY YEAR		
Freshmen Nate Austin Matt Carlino Damarcus Harrison Ian Harward Austin Nelson Josh Sharp Jaren Sweeney Anson Winder	F/C G G F/C G F G/F G	Fr. Fr. Fr. Fr. Fr. Fr.
Sophomore Chris Collinsworth	F	So
Junior Craig Cusick Nick Martineau Brock Zylstra Brandon Davies Stephen Rogers	G G F F	Jr. Jr. Jr. Jr. Jr.
Senior		

Sr.

AMONG THE NATION'S BEST

BYU men's basketball is one of the most successful programs in the nation in recent history. See below.

Best Combined Record 09-10 and 10-11				Teams With 25 Wins, Last Five Seasons		
Team	W	L	Pct.	• BYU		
1. Kansas	68	6	.919	 Butler 		
2. Duke	67	10	.870	 Kansas 		
3. Ohio State	63	11	.851	 Pittsburgh 		
4. BYU	62	11	.849			
5. Kentucky	64	12	.842			

GOING GREEK

BYU men's basketball went on a 10-day, four-game tour of Greece in August. The Cougars won their first two games against the Athens All-Stars (88-56) and ASE Doukas (114-45) while also playing a friendly game against US Navy personnel on a base in Crete. While in Greece, BYU was invited to participate in the Acropolis of Athens Tournament against the Greek and Italian National Teams, both ranked among the top 10 in the world by FIBA. Against Greece, Stephen Rogers led BYU with 20 points in an 83-54 loss. Brock Zylstra exploded for 26 points and four 3-pointers in BYU's 102-63 loss to an Italian team that featured three NBA stars.

NEW HOME

In 2011-12, BYU men's basketball enters its first season as a member of the West Coast Conference. The Cougars have played each member of the league at least twice all time. Last season, BYU defeated St. Mary's 74-73 in the South Padre Island Invitational championship game and Gonzaga 89-67 in the third round of the NCAA Tournament to advance to the Sweet 16. See below for BYU's all-time record vs. its new conference and its record under Dave Rose vs. those teams.

OPPONENT Gonzaga Loyola Marymount Pepperdine Portland St. Mary's San Diego San Francisco	ALL-TIME (ROSE VS.) 1-1 (1-0) 2-1 (1-1) 4-4 (2-0) 5-0 (3-0) 8-2 (1-0) 2-0 (0-0) 5-5 (1-0)
0	

COACHING STAFF

For the second-straight season there was a change to the coaching staff. Former associate head coach Dave Rice, who had been with the staff since Rose became the head coach in 2005, left to take the head job at his alma mater, UNLV. Rose hired Mark Pope as an assistant coach in May 2011. Pope comes to BYU after one season as an assistant at Wake Forest. Prior to Wake Forest, Pope was the director of basketball operations at Georgia. Pope played his college ball at Washington and Kentucky. In 1996, he was a team captain and helped Kentucky win the NCAA National Championship. Pope was selected by he Indiana Pacers in the second round of the NBA draft and played seven seasons in the NBA. He played in the Eastern Conference Finals with Indiana (1998) and Milwaukee (2001).



Charles Abouo

Noah Hartsock

BYU'S 2011-12 RECORD WHEN

	- 1
At home	5-1
On the road	1-1
On a neutral floor	3-1 9-3
On Television On BYUtv	—— <u>9-3</u> 7-1
On ESPN2	0-0
On ESPNU	1-0
On FSN	1-0
On KCSG	0-1
On Big Ten Network	0-1
On Monday	0-0
On Tuesday	3-0
On Wednesday	2-0
On Thursday	0-0
On Friday	2-1
On Saturday	2-2
Coming off a win	6-2
Coming off a loss	3-0
Had two or more days between last game	9-1
Had only one day between last game	0-0
Playing the next day after a game	0-1
BYU scores 100 or more points	0-0
BYU scores between 90-99 points	4-0
BYU scores between 80-89 points	1-1
BYU scores between 70-79 points	3-0
BYU scores between 60-69 points	1-1
BYU scores below 60 points	0-1
Opponent scores 90 or more points	0-0
Opponent scores between 80-89 points	0-1 1-1
Opponent scores between 70-79 points Opponent scores between 60-69 points	3-1
Opponent scores between 50-59 points	4-0
Opponent scores below 50 points	1-0
BYU leads at half	9-1
Opponent leads at half	0-2
Score tied at half	0-0
BYU leads with 5 minutes left	9-0
Opponent leads with 5 min, left	0-3
Score tied with 5 minutes left	0-0
BYU leads with 1 minute left	9-0
Opponent leads with 1 min. left	0-3
Score tied with 1 minute left	0-0
Game goes into overtime	0-0
BYU shoots 50 % or better	6-0
Opponent shoots 50 % or better	0-2
BYU outshoots opponent	9-1
Opponent outshoots BYU	0-2
Teams shoot equal from the field	0-0
BYU outrebounds opponent	9-1
Opponent outrebounds BYU	0-2
BYU and opponent tie in rebounds	0-0
vs. top-25 ranked opponent	0-2
vs. 2011 regular-season conference champions	0-1
vs. 2011 postseason teams	4-2

# PLAYERS IN DOUBLE FIGURES	11-12	CONF
One Player	0-1	0-0
Two Players	1-0	0-0
Three Players	3-1	0-0
Four Players	3-1	0-0
Five Players	1-0	0-0
Six Players	1-0	0-0

LATE FREE THROWS Charles Abouo	5:00-2:00 7-9 (.778)	2:00-0:00/OT 4-4 (1.000)
Noah Hartsock	4-4 (.500)	_
Brandon Davies	_	1-1 (1.000)
Nick Martineau	_	1-2 (.500)
Josh Sharp	_	1-2 (.500)
Nate Austin	2-5 (.400)	3-5 (.600)
Damarcus Harrison	_	1-1 (1.000)
Anson Winder	0-1 (.000)	1-1 (1.000)
Craig Cusick	_	4-4 (1.00)
Team	13-19 (.684)	16-20 (.800)

DUNKS	11-12	CAREER
Charles Abouo	3	16
Brandon Davies	10	34
Chris Collinsworth	0	4
Noah Hartsock	2	7
Brock Zylstra	0	1
Stephen Rogers	1	2
Josh Sharp	1	1
Anson Winder	1	1
Nate Austin	1	1
Damarcus Harrison	1	1
BYU	20	
Onnonents	1.4	

BYU STARTING LINEUPS

at Utah State Zylstra Rogers Abouo Hartsock Davies BYU-Hawaii Zylstra Rogers Abouo Hartsock Davies Longwood Cusick Zylstra Abouo Hartsock Davies Prairie View A&M Cusick Zylstra Abouo Hartsock Davies vs. Nevada Winder Zylstra Abouo Hartsock Davies vs. Wisconsin Winder Zylstra Abouo Hartsock Davies vs. Wisconsin Winder Zylstra Abouo Hartsock Davies vs. Northern Arizona Winder Zylstra Abouo Hartsock Davies vs. Oregon Winder Zylstra Abouo Hartsock Davies vs. Oregon Winder Zylstra Abouo Hartsock Davies Weber State Winder Zylstra Abouo Hartsock Davies at Utah Winder Zylstra Abouo Hartsock Davies Baylor Cusick Zylstra Abouo Hartsock Davies Buffalo Carlino Zylstra Abouo Hartsock Davies UC Santa Barbara Cal State San Marcos at Saint Mary's San Diego at Loyola Marymount San Francisco Santa Clara at San Diego Loyola Marymount at Pepperdine at Virginia Tech Saint Mary's Gonzaga at Portland Pepperdine at San Francisco at Santa Clara Gonzaga Portland	OPPONENT	(1)	(2)	(3)	(4)	(5)
Longwood Cusick Zylstra Abouo Hartsock Davies Prairie View A&M Cusick Zylstra Abouo Hartsock Davies vs. Nevada Winder Zylstra Abouo Hartsock Davies vs. Wisconsin Winder Zylstra Abouo Hartsock Davies vs. Wisconsin Winder Zylstra Abouo Hartsock Davies vs. Northern Arizona Winder Zylstra Abouo Hartsock Davies vs. Oregon Winder Zylstra Abouo Hartsock Davies Weber State Winder Zylstra Abouo Hartsock Davies at Utah Winder Zylstra Abouo Hartsock Davies Baylor Cusick Zylstra Abouo Hartsock Davies Buffalo Carlino Zylstra Abouo Hartsock Davies UC Santa Barbara Cal State San Marcos at Saint Mary's San Diego at Loyola Marymount San Francisco Santa Clara at San Diego Loyola Marymount at Pepperdine at Virginia Tech Saint Mary's Gonzaga at Portland Pepperdine at San Francisco san Francisco Santa Clara at San Francisco	at Utah State	Zylstra	Rogers	Abouo	Hartsock	Davies
Prairie View A&M Cusick Zylstra Abouo Hartsock Davies vs. Nevada Winder Zylstra Abouo Hartsock Davies vs. Wisconsin Winder Zylstra Abouo Hartsock Davies vs. Northern Arizona Winder Zylstra Abouo Hartsock Davies vs. Oregon Winder Zylstra Abouo Hartsock Davies vs. Oregon Winder Zylstra Abouo Hartsock Davies Weber State Winder Zylstra Abouo Hartsock Davies at Utah Winder Zylstra Abouo Hartsock Davies Baylor Cusick Zylstra Abouo Hartsock Davies Buffalo Carlino Zylstra Abouo Hartsock Davies UC Santa Barbara Cal State San Marcos at Saint Mary's San Diego at Loyola Marymount San Francisco Santa Clara at San Diego Loyola Marymount at Pepperdine at Virginia Tech Saint Mary's Gonzaga at Portland Pepperdine at San Francisco st San Fancisco st San Fancisco st San Fancisco st San Fancisco	BYU-Hawaii	Zylstra	Rogers	Abouo	Hartsock	Davies
vs. Nevada Winder Zylstra Abouo Hartsock Davies vs. Wisconsin Winder Zylstra Abouo Hartsock Davies vs. Northern Arizona Winder Zylstra Abouo Hartsock Davies vs. Oregon Winder Zylstra Abouo Hartsock Davies Weber State Winder Zylstra Abouo Hartsock Davies Weber State Winder Zylstra Abouo Hartsock Davies at Utah Winder Zylstra Abouo Hartsock Davies Baylor Cusick Zylstra Abouo Hartsock Davies Baylor Cusick Zylstra Abouo Hartsock Davies UC Santa Barbara Cal State San Marcos at Saint Mary's San Diego at Loyola Marymount San Francisco Santa Clara at San Diego Loyola Marymount at Pepperdine at Virginia Tech Saint Mary's Gonzaga at Portland Pepperdine at San Francisco at Santa Clara at San Francisco Santa Clara at San Francisco Santa Clara at San Francisco	Longwood	Cusick	Zylstra	Abouo	Hartsock	Davies
vs. Wisconsin Winder Zylstra Abouo Hartsock Davies vs. Northern Arizona Winder Zylstra Abouo Hartsock Davies vs. Oregon Winder Zylstra Abouo Hartsock Davies Weber State Winder Zylstra Abouo Hartsock Davies at Utah Winder Zylstra Abouo Hartsock Davies Baylor Cusick Zylstra Abouo Hartsock Davies Baylor Cusick Zylstra Abouo Hartsock Davies UC Santa Barbara Cal State San Marcos at Saint Mary's San Diego at Loyola Marymount San Francisco Santa Clara at San Diego Loyola Marymount at Pepperdine at Virginia Tech Saint Mary's Gonzaga at San Francisco at Sant Francisco at Sant Francisco at Sant Diego	Prairie View A&M	Cusick	Zylstra	Abouo	Hartsock	Davies
vs. Northern Arizona Winder Zylstra Abouo Hartsock Davies vs. Oregon Winder Zylstra Abouo Hartsock Davies Weber State Winder Zylstra Abouo Hartsock Davies at Utah Winder Zylstra Abouo Hartsock Davies Baylor Cusick Zylstra Abouo Hartsock Davies Buffalo Carlino Zylstra Abouo Hartsock Davies U.C. Santa Barbara Cal State San Marcos at Saint Mary's San Diego at Loyola Marymount San Francisco Santa Clara at San Diego Loyola Marymount at Pepperdine at Virginia Tech Saint Mary's Gonzaga at Portland Pepperdine at San Francisco sat Sant Francisco Santa Clara at Santora Saint Mary's Gonzaga at San Francisco	vs. Nevada	Winder	Zylstra	Abouo	Hartsock	Davies
vs. Oregon Winder Zylstra Abouo Hartsock Davies Weber State Winder Zylstra Abouo Hartsock Davies at Utah Winder Zylstra Abouo Hartsock Davies Baylor Cusick Zylstra Abouo Hartsock Davies Buffalo Carlino Zylstra Abouo Hartsock Davies UC Santa Barbara Cal State San Marcos at Saint Mary's San Diego at Loyola Marymount San Francisco Santa Clara at San Diego Loyola Marymount at Pepperdine at Virginia Tech Saint Mary's Gonzaga at Portland Pepperdine at San Francisco at San Francisco Santa Clara	vs. Wisconsin	Winder	Zylstra	Abouo	Hartsock	Davies
Weber State Winder Zylstra Abouo Hartsock Davies at Utah Winder Zylstra Abouo Hartsock Davies Baylor Cusick Zylstra Abouo Hartsock Davies Buffalo Carlino Zylstra Abouo Hartsock Davies UC Santa Barbara Cal State San Marcos at Saint Mary's San Diego at Loyola Marymount San Francisco Santa Clara at San Diego Loyola Marymount at Pepperdine at Virginia Tech Saint Mary's Gonzaga at Portland Pepperdine at San Francisco at San Francisco Santa Clara	vs. Northern Arizona	Winder	Zylstra	Abouo	Hartsock	Davies
at Utah Winder Zylstra Abouo Hartsock Davies Baylor Cusick Zylstra Abouo Hartsock Davies Buffalo Carlino Zylstra Abouo Hartsock Davies UC Santa Barbara Cal State San Marcos at Saint Mary's San Diego at Loyola Marymount San Francisco Santa Clara at San Diego Loyola Marymount at Pepperdine at Virginia Tech Saint Mary's Gonzaga at Portland Pepperdine at San Francisco at San Francisco	vs. Oregon	Winder	Zylstra	Abouo	Hartsock	Davies
Baylor Cusick Zylstra Abouo Hartsock Davies Buffalo Carlino Zylstra Abouo Hartsock Davies UC Santa Barbara Cal State San Marcos at Saint Mary's San Diego at Loyola Marymount San Francisco Santa Clara at San Diego Loyola Marymount at Pepperdine at Virginia Tech Saint Mary's Gonzaga at Portland Pepperdine at San Francisco	Weber State	Winder	Zylstra	Abouo	Hartsock	Davies
Buffalo Carlino Zylstra Abouo Hartsock Davies UC Santa Barbara Cal State San Marcos at Saint Mary's San Diego at Loyola Marymount San Francisco Santa Clara at San Diego Loyola Marymount at Pepperdine at Virginia Tech Saint Mary's Gonzaga at Portland Pepperdine at San Francisco at Santa Clara at Santa Clara	at Utah	Winder	Zylstra	Abouo	Hartsock	Davies
UC Santa Barbara Cal State San Marcos at Saint Mary's San Diego at Loyola Marymount San Francisco Santa Clara at San Diego Loyola Marymount at Pepperdine at Virginia Tech Saint Mary's Gonzaga at Portland Pepperdine at San Francisco	Baylor	Cusick	Zylstra	Abouo	Hartsock	Davies
Cal State San Marcos at Saint Mary's San Diego at Loyola Marymount San Francisco Santa Clara at San Diego Loyola Marymount at Pepperdine at Virginia Tech Saint Mary's Gonzaga at Portland Pepperdine at San Francisco at Santa Clara	Buffalo	Carlino	Zylstra	Abouo	Hartsock	Davies
at Saint Mary's San Diego at Loyola Marymount San Francisco Santa Clara at San Diego Loyola Marymount at Pepperdine at Virginia Tech Saint Mary's Gonzaga at Portland Pepperdine at San Francisco at Santa Clara	UC Santa Barbara		•			
San Diego at Loyola Marymount San Francisco Santa Clara at San Diego Loyola Marymount at Pepperdine at Virginia Tech Saint Mary's Gonzaga at Portland Pepperdine at San Francisco at San San Diego	Cal State San Marcos					
at Loyola Marymount San Francisco Santa Clara at San Diego Loyola Marymount at Pepperdine at Virginia Tech Saint Mary's Gonzaga at Portland Pepperdine at San Francisco	at Saint Mary's					
San Francisco Santa Clara at San Diego Loyola Marymount at Pepperdine at Virginia Tech Saint Mary's Gonzaga at Portland Pepperdine at San Francisco at Santa Clara Gonzaga	San Diego					
Santa Clara at San Diego Loyola Marymount at Pepperdine at Virginia Tech Saint Mary's Gonzaga at Portland Pepperdine at San Francisco at Santa Clara Gonzaga	at Loyola Marymount					
at San Diego Loyola Marymount at Pepperdine at Virginia Tech Saint Mary's Gonzaga at Portland Pepperdine at San Francisco at Santa Clara Gonzaga	San Francisco					
Loyola Marymount at Pepperdine at Virginia Tech Saint Mary's Gonzaga at Portland Pepperdine at San Francisco at Santa Clara Gonzaga	Santa Clara					
at Pepperdine at Virginia Tech Saint Mary's Gonzaga at Portland Pepperdine at San Francisco at Santa Clara Gonzaga	at San Diego					
at Virginia Tech Saint Mary's Gonzaga at Portland Pepperdine at San Francisco at Santa Clara Gonzaga	Loyola Marymount					
Saint Mary's Gonzaga at Portland Pepperdine at San Francisco at Santa Clara Gonzaga	at Pepperdine					
Gonzaga at Portland Pepperdine at San Francisco at Santa Clara Gonzaga	at Virginia Tech					
at Portland Pepperdine at San Francisco at Santa Clara Gonzaga	Saint Mary's					
Pepperdine at San Francisco at Santa Clara Gonzaga	Gonzaga					
at San Francisco at Santa Clara Gonzaga	at Portland					
at Santa Clara Gonzaga	Pepperdine					
Gonzaga	at San Francisco					
	at Santa Clara					
Portland	Gonzaga					
	Portland					

WON-LOSS RECORDS/STARTING LINEUPS

RECORD	(1)	(2)	(3)	(4)	(5)	
1-1	Zylstra	Rogers	Abouo	Hartsock	Davies	_
2-1	Cusick	Zylstra	Abouo	Hartsock	Davies	
5-1	Winder	Zylstra	Abouo	Hartsock	Davies	
1-0	Carlino	Zylstra	Abouo	Hartsock	Davies	_

FREE THROW STREAKS

Davies	11	11/22/11 - 12/10/11
Hartsock	10	11/25/11 - 12/3/11
Hartsock	10	12/7/11 - 12/20/11
Hartsock	8	11/11/11 - 11/18/11
Hartsock	8	12/3/11 - 12/7/11
Abouo	8	11/22/11 - 12/7/11
Davies	7	11/11/11 - 11/15/11
Davies	7	12/10/11 - 12/17/11
Zvlstra	5	12/17/11 - current

MARGIN OF VICTORY

MARGIN	WINS	LOSSES
1 point		
2 points		
3 points		1
4 points		
5 points		
6 points		
7 points		1
8 points		
9 points		
10 points		
11 points		
12 points		
13 points		
14 points	1	
15 points	1	
16-19 points	1 (19)	1 (17)
20-24 points	2 (21, 21)	
25-29 points	1 (28)	
30-plus points	3 (32, 35, 39)	

STREAKS		
STREAK	11-12	OVERALL
Current won/loss streak	1 win	same
At home	1 win	same
On the road	1 win	same
On a neutral floor	2 wins	same
At home vs. Nonconference	1 win	same
At home vs. WCC	_	_
On the road vs. Nonconference	1 win	same
On the road vs. WCC	_	_
On a neutral floor vs. Nonconferen	ce2 wins	same
On a neutral floor vs. WCC	_	_
at regular-season tournament	1 loss	same
at WCC Tournament	_	_
at NCAA Tournament	_	1 loss
at NIT		2 losses
Games With a Three-Point Make	12	487

GAMES PLAYED		
	2011-12	CAREER
Charles Abouo	12 (9-3)	118 (96-22)
Noah Hartsock	12 (9-3)	112 (91-21)
Brandon Davies	12 (9-3)	76 (66-10)
Brock Zylstra	12 (9-3)	61 (51-10)
Nick Martineau	9 (8-1)	54 (49-5)
Chris Collinsworth	2 (1-1)	46 (36-10)
Stephen Rogers	10 (8-2)	46 (39-7)
Craig Cusick	12 (9-3)	11 (8-3)
Josh Sharp	10 (8-2)	10 (8-2)
Damarcus Harrison	11 (8-3)	11 (8-3)
Nate Austin	12 (9-3)	12 (9-3)
Anson Winder	11 (9-2)	11 (9-2)
Matt Carlino	2 (1-1)	2 (1-1)
Damarcus Harrison Nate Austin Anson Winder	11 (8-3) 12 (9-3) 11 (9-2)	11 (8-3) 12 (9-3) 11 (9-2)

GAMES STARTED

	2011-12	CAREER
Noah Hartsock	12 (9-3)	78 (65-13)
Brandon Davies	12 (9-3)	39 (33-6)
Charles Abouo	12 (9-3)	38 (32-6)
Brock Zylstra	12 (9-3)	12 (9-3)
Anson Winder	6 (5-1)	6 (5-1)
Stephen Rogers	2 (1-1)	2 (1-1)
Craig Cusick	3 (2-1)	3 (2-1)
Matt Carlino	1 (1-0)	1 (1-0)



2011-12 SCORING	1ST HALF	(MARGIN)	FG %	2ND HALF	(MARGIN)	FG %	OT	(MARGIN)	FG %	FINAL	(MARGIN)	FG %	
at Utah State	28-30	-2	50.0-47.6	34-39	-5	44.0-44.4	_	(marcant)		62-69	-7	46.8-45.8	8
BYU-Hawaii	40-17	+23	50.0-19.4	33-35	-2	47.8-40.5	_		_	73-52	+21	49.1-30.9	
Longwood	35-29	+6	44.0-39.3	57-31	+26	63.6-42.9	_	_	_	92-60	+32	55.2-41.	
Prairie View A&M	34-25	+9	43.5-32.3	56-26	+30	67.9-26.3	_	_	_	90-51	+39	56.9-29.0	0
vs. Nevada	34-27	+7	46.7-34.5	42-28	+14	63.0-40.7	_		_	76-55	+21	54.4-37.	5
vs. Wisconsin	32-34	-2	50.0-42.9	24-39	-15	36.0-60.0		_	_	56-73	-17	43.1-50.9	9
vs. Northern Arizona	44-21	+23	48.5-33.3	43-31	+12	54.5-41.4				87-52	+35	51.5-37.	7
vs. Oregon	38-31	+7	37.8-41.7	41-34	+7	41.2-36.4		_		79-65	+14	39.4-38.	6
Weber State	47-34	+13	40.9-32.4	47-32	+15	63.6-34.5				94-66	+28	50.6-33.3	3
at Utah	25-17	+8	26.9-18.2	36-25	+11	52.2-33.3				61-42	+19	38.8-26.9	
Baylor	42-38	+4	45.7-46.4	41-48	-7	48.5-54.3				83-86	-3	47.1-50.8	
<u>Buffalo</u>	47-39	+8	51.4-53.8	46-39	+7	55.2-52.8				93-78	+15	53.1-52.	8
UC Santa Barbara													
Cal State San Marcos													
at Saint Mary's													
San Diego													
<u>at Loyola Marymount</u>													
San Francisco													
Santa Clara													
at San Diego													
Loyola Marymount													
at Pepperdine													
at Virginia Tech													
Saint Mary's													
Gonzaga													
at Portland													
Pepperdine .													
at San Francisco													
at Santa Clara													
Gonzaga													_
Portland	27 2 20 5	. 0 7	44 E 20 E	41 7 22 0	. 7.0	E2 E 41 C				70 0 02 4	. 10 /	40 0 20 2	,
SEASON TOTALS 2011-12 OFFENS	37.2-28.5	+8.7	44.5-36.5 U-OPPONEN	41.7-33.9 T)	+7.8	53.5-41.6	_	_	_	78.8-62.4	+16.4	48.9-39.2	!
SEASON TOTALS	IVE TREN	IDS (BY	U-OPPONEN RGIN) PTS 0		GIN) 2NC	O CHANCE PTS (N 7-9	MARGIN) -2	FASTBREAK PTS 0-0	(MARGIN)	78.8-62.4 BENCH PTS 6-11		BIG RUN E 5-0/11-0	BIG LEA 4/11
2011-12 OFFENS at Utah State BYU-Hawaii	IVE TREN PTS/I 22- 30-	IDS (BY Paint (Mai 20 +	U-OPPONEN RGIN) PTS 0 -2 15 -8 15	T) FF T.O. (MAR 216 5-4 +1	GIN) 2NE	O CHANCE PTS (N 7-9 11-8	-2 +3	0-0 6-0	0 +6	BENCH PTS 6-11 18-13	(MARGIN) -5 +5	BIG RUN E 5-0/11-0 13-0/5-0	BIG LEA 4/11 26/N/
2011-12 OFFENS at Utah State BYU-Hawaii Longwood	IVE TREN PTS/I 22- 30- 26-	IDS (BY PAINT (MAI 20 + 22 + 12 +	U-OPPONEN RGIN) PTS 0 -2 15 -8 15 14 16	T) FF T.O. (MAR -21 -6 5-4 +1 6-4 +1	GIN) 2NE 1 2	7-9 11-8 25-3	-2 +3 +22	0-0 6-0 4-2	0 +6 +2	BENCH PTS 6-11 18-13 44-16	(MARGIN) -5 +5 +28	BIG RUN E 5-0/11-0 13-0/5-0 9-0/7-0	BIG LEA 4/11 26/N/ 32/6
2011-12 OFFENS at Utah State BYU-Hawaii Longwood Prairie View A&M	IVE TREN PTS/I 22- 30- 26- 30-	IDS (BY PAINT (MAI 220 + 12 + 12 + 24 + 12 + 12 + 12 + 12 + 12	U-OPPONEN RGIN) PTS 0 -2 15 -8 19 -14 16 -6 14	T) FF T.O. (MAR) -21 -6 5-4 +1 5-4 +1 4-7 +	GIN) 2NE	7-9 11-8 25-3 12-10	-2 +3 +22 +2	0-0 6-0 4-2 10-4	0 +6 +2 +6	BENCH PTS 6-11 18-13 44-16 41-19	(MARGIN) -5 +5 +28 +22	BIG RUN E 5-0/11-0 13-0/5-0 9-0/7-0 18-0/4-0	4/11 26/N/ 32/6 41/3
2011-12 OFFENS at Utah State BYU-Hawaii Longwood Prairie View A&M vs. Nevada	IVE TREM PTS/I 22: 30: 26: 30: 40:	DS (BY MAINT (MAINT) 20 + 22 + 12 + 24 + 28 +	U-OPPONEN RGIN) PTS 0 -2 15 -8 1! -14 16 -6 14 -12 22	T) FF T.O. (MARR -21 -6 5-4 +1 6-4 +1 4-7 + -10 +1	GIN) 2ND 1 2 7 2	7-9 11-8 25-3 12-10 13-7	-2 +3 +22 +2 +6	0-0 6-0 4-2 10-4 16-2	0 +6 +2 +6 +14	BENCH PTS 6-11 18-13 44-16 41-19 6-5	(MARGIN) -5 +5 +28 +22 +1	BIG RUN E 5-0/11-0 13-0/5-0 9-0/7-0 18-0/4-0 16-0/9-0	8IG LEA 4/11 26/Na 32/6 41/3 24/2
SEASON TOTALS 2011-12 OFFENS at Utah State BYU-Hawaii Longwood Prairie View A&M vs. Nevada vs. Wisconsin	IVE TREN PTS/I 22: 30: 26: 30: 40: 30:	IDS (BY PAINT (MAI 20 + 22 + 12 + 24 + 28 + 24 +	U-OPPONEN RGIN) PTS 0 -2 15 -8 1! 14 16 -6 14 -12 22 -6 11	T) FF T.O. (MARR-21 -65-4 +16-4 +17 +7-10 +16-20 -9	2NC 1 2 7 2	7-9 11-8 25-3 12-10 13-7 12-9	-2 +3 +22 +2 +6 +3	0-0 6-0 4-2 10-4 16-2 11-2	0 +6 +2 +6 +14 +9	BENCH PTS 6-11 18-13 44-16 41-19 6-5 19-23	(MARGIN) -5 +5 +28 +22 +1 -4	BIG RUN E 5-0/11-0 13-0/5-0 9-0/7-0 18-0/4-0 16-0/9-0 7-0/11-0	4/11 26/N/ 32/6 41/3 24/2 4/22
2011-12 OFFENS at Utah State BYU-Hawaii Longwood Prairie View A&M vs. Nevada vs. Northern Arizona	IVE TREN PTS/I 22: 30: 26: 30: 40: 30: 28:	IDS (BY PAINT (MAI 20 + 22 + 12 + 24 + 28 + 24 + 26 +	U-OPPONEN RGIN) PTS 0 -2 15 -8 1! -6 14 -12 22 -6 11 -2 28	T) FF T.O. (MAR) -21 -6 5-4 +1 6-4 +1 4-7 +10 +1 -20 -9 -10 +1	SIN) 2NE 1 2 7 2	7-9 11-8 25-3 12-10 13-7 12-9 10-2	-2 +3 +22 +2 +6 +3 +8	0-0 6-0 4-2 10-4 16-2 11-2 10-6	0 +6 +2 +6 +14 +9 +4	BENCH PTS 6-11 18-13 44-16 41-19 6-5 19-23 27-24	(MARGIN) -5 +5 +28 +22 +1 -4 +3	BIG RUN E 5-0/11-0 13-0/5-0 9-0/7-0 16-0/9-0 7-0/11-0 15-0/5-0	4/11 26/N/ 32/6 41/3 24/2 4/22 37/4
2011-12 OFFENS at Utah State BYU-Hawaii Longwood Prairie View A&M vs. Nevada vs. Northern Arizona vs. Oregon	IVE TREN PTS/I 22- 30- 26- 30- 40- 30- 28- 27-	DS (BY (MA) 20 + 22 + 12 + 24 + 28 + 26 + 22 + 122 + 126 + 22 + 126 + 12	U-OPPONEN RGIN) PTS 0 -2 15 -8 1! 14 16 -6 14 12 22 -6 11 -2 28 -5 1	T) FF T.O. (MAR) -21 -6 5-4 +1 6-4 +1 4-7 + -10 +1 -20 -9 -10 +1 7-9 +	Sin) 2NE 1 2 7 2 2 8	7-9 11-8 25-3 12-10 13-7 12-9 10-2 19-8	-2 +3 +22 +2 +6 +3 +8 +11	0-0 6-0 4-2 10-4 16-2 11-2 10-6 6-0	0 +6 +2 +6 +14 +9 +4 +6	BENCH PTS 6-11 18-13 44-16 41-19 6-5 19-23 27-24 25-16	(MARGIN) -5 +5 +28 +22 +1 -4 +3 +9	BIG RUN E 5-0/11-0 13-0/5-0 9-0/7-0 18-0/4-0 16-0/9-0 7-0/11-0 15-0/5-0 13-0/8-0	4/11 26/N/ 32/6 41/3 24/2 4/22 37/4 21/8
2011-12 OFFENS at Utah State BYU-Hawaii Longwood Prairie View A&M vs. Nevada vs. Wisconsin vs. Northern Arizona vs. Oregon Weber State	IVE TREN PTS/I 22- 30- 26- 300- 40- 300- 28- 27- 42-	JDS (BY) AINT (MAI 20 + 22 + 12 + 24 + 28 + 24 + 26 + 22 + 22 +	U-OPPONEN RGIN) PTS 0 -2 15 -8 1! -6 14 -12 22 -6 11 -2 28 -5 17 -20 14	T) FF T.O. (MARR-1-21 -66-2-4 +1) 5-4 +1 4-7 +1 -10 +1 -20 -9 -10 +1 7-9 +1	SIN) 2ND 1 2 7 2 8 8	7-9 11-8 25-3 12-10 13-7 12-9 10-2 19-8 15-11	-2 +3 +22 +2 +6 +3 +8 +11 +4	0-0 6-0 4-2 10-4 16-2 11-2 10-6 6-0 10-2	0 +6 +2 +6 +14 +9 +4 +6 +8	BENCH PTS 6-11 18-13 44-16 41-19 6-5 19-23 27-24 25-16 34-20	(MARGIN) -5 +5 +28 +22 +1 -4 +3 +9 +14	BIG RUN E 5-0/11-0 13-0/5-0 9-0/7-0 18-0/4-0 16-0/9-0 7-0/11-0 15-0/5-0 13-0/8-0 8-0/10-0	8IG LEA 4/11 26/NA 32/6 41/3 24/2 4/22 37/4 21/8 34/3
at Utah State BYU-Hawaii Longwood Prairie View A&M vs. Nevada vs. Wisconsin vs. Oregon Weber State at Utah	IVE TREN PTS/I 22: 30: 26: 30: 40: 30: 28: 27: 42:	DS (BY) AINT (MAINT) AINT (MAIN	U-OPPONEN RGIN) PTS 0 2 15 8 11 14 16 -6 12 12 22 -6 11 -2 28 -5 17 20 14 8 8	T) FF T.O. (MARR-21 -6 -21 -6 -5-4 +1 -5-4 +1 -7 +7 -10 +1 -20 -9 -10 +1 7-9 +9 -4-9 +1 -2 +1	1 2 2 7 2 8 9 6 6 6 6 6 6 6 6 6 6 6 6 6 6 6 6 6 6	7-9 11-8 25-3 12-10 13-7 12-9 10-2 19-8 15-11 12-6	-2 +3 +22 +2 +6 +3 +8 +11 +4 +6	0-0 6-0 4-2 10-4 16-2 11-2 10-6 6-0 10-2 2-0	0 +6 +2 +6 +14 +9 +4 +6 +8 +2	BENCH PTS 6-11 18-13 44-16 41-19 6-5 19-23 27-24 25-16 34-20 21-9	(MARGIN) -5 +5 +28 +22 +1 -4 +3 +9 +14 +12	BIG RUN E 5-0/11-0 13-0/5-0 9-0/7-0 18-0/4-0 16-0/9-0 7-0/11-0 15-0/5-0 13-0/8-0 8-0/10-0 10-0/5-0	4/11 26/N/ 32/6 41/3 24/2 4/22 37/4 21/8 34/3 22/4
at Utah State BYU-Hawaii Longwood Prairie View A&M vs. Nevada vs. Wisconsin vs. Northern Arizona vs. Oregon Weber State at Utah Baylor	IVE TREN PTS/I 22: 30: 26: 30: 40: 30: 28: 27: 42: 41:	DS (BY) AINT (MAI) AIN	U-OPPONEN RGIN) PTS 0 -2 15 -8 15 -14 16 -6 14 -12 22 -6 11 -2 28 -5 17 -20 14 -8 8 8 -17 20	T) FF T.O. (MARR-21 -6 5-4 +1 4-7 + -10 +1 -20 -9 -10 +1 7-9 +9 4-9 +9 -2 +0 -26 -6	1 2 2 7 2 8 8 9 5 5 5 5 5 5 5 6 7 7 2 1 1 1 1 1 1 1 1 1 1 1 1 1 1 1 1 1	7-9 11-8 25-3 12-10 13-7 12-9 10-2 19-8 15-11 12-6 24-12	-2 +3 +22 +2 +6 +3 +8 +11 +4 +6 +12	0-0 6-0 4-2 10-4 16-2 11-2 10-6 6-0 10-2 2-0 11-2	0 +6 +2 +6 +14 +9 +4 +6 +8 +2 +9	BENCH PTS 6-11 18-13 44-16 41-19 6-5 19-23 27-24 25-16 34-20 21-9 27-19	(MARGIN) -5 +5 +28 +22 +1 -4 +3 +9 +14 +12 +8	BIG RUN E 5-0/11-0 13-0/5-0 9-0/7-0 18-0/4-0 16-0/9-0 7-0/11-0 13-0/5-0 13-0/8-0 8-0/10-0 10-0/5-0 11-0/6-0	8IG LEA 4/11 26/N/ 32/6 41/3 24/2 4/22 37/4 21/8 34/3 22/4 13/9
at Utah State BYU-Hawaii Longwood Prairie View A&M vs. Nevada vs. Northern Arizona vs. Oregon Weber State at Utah Baylor Buffalo	IVE TREN PTS/I 22: 30: 26: 30: 40: 30: 28: 27: 42:	DS (BY) AINT (MAI) AIN	U-OPPONEN RGIN) PTS 0 -2 15 -8 15 -14 16 -6 14 -12 22 -6 11 -2 28 -5 17 -20 14 -8 8 8 -17 20	T) FF T.O. (MARR-21 -6 -21 -6 -5-4 +1 -5-4 +1 -7 +7 -10 +1 -20 -9 -10 +1 7-9 +9 -4-9 +1 -2 +1	1 2 2 7 2 8 8 9 5 5 5 5 5 5 5 6 7 7 2 1 1 1 1 1 1 1 1 1 1 1 1 1 1 1 1 1	7-9 11-8 25-3 12-10 13-7 12-9 10-2 19-8 15-11 12-6	-2 +3 +22 +2 +6 +3 +8 +11 +4 +6	0-0 6-0 4-2 10-4 16-2 11-2 10-6 6-0 10-2 2-0	0 +6 +2 +6 +14 +9 +4 +6 +8 +2	BENCH PTS 6-11 18-13 44-16 41-19 6-5 19-23 27-24 25-16 34-20 21-9	(MARGIN) -5 +5 +28 +22 +1 -4 +3 +9 +14 +12	BIG RUN E 5-0/11-0 13-0/5-0 9-0/7-0 18-0/4-0 16-0/9-0 7-0/11-0 15-0/5-0 13-0/8-0 8-0/10-0 10-0/5-0 11-0/6-0	8IG LEA 4/11 26/N/ 32/6 41/3 24/2 4/22 37/4 21/8 34/3 22/4 13/9
at Utah State BYU-Hawaii Longwood Prairie View A&M vs. Nevada vs. Northern Arizona vs. Oregon Weber State at Utah Baylor Buffalo UC Santa Barbara	IVE TREN PTS/I 222 30. 26. 30. 40. 30. 28. 27. 42. 12. 41. 28.	DS (BY) AINT (MAI) AIN	U-OPPONEN RGIN) PTS 0 -2 15 -8 15 -14 16 -6 14 -12 22 -6 11 -2 28 -5 17 -20 14 -8 8 8 -17 20	T) FF T.O. (MARR-21 -6 5-4 +1 4-7 + -10 +1 -20 -9 -10 +1 7-9 +9 4-9 +9 -2 +0 -26 -6	1 2 2 7 2 8 8 9 5 5 5 5 5 5 5 6 7 7 2 1 1 1 1 1 1 1 1 1 1 1 1 1 1 1 1 1	7-9 11-8 25-3 12-10 13-7 12-9 10-2 19-8 15-11 12-6 24-12	-2 +3 +22 +2 +6 +3 +8 +11 +4 +6 +12	0-0 6-0 4-2 10-4 16-2 11-2 10-6 6-0 10-2 2-0 11-2	0 +6 +2 +6 +14 +9 +4 +6 +8 +2 +9	BENCH PTS 6-11 18-13 44-16 41-19 6-5 19-23 27-24 25-16 34-20 21-9 27-19	(MARGIN) -5 +5 +28 +22 +1 -4 +3 +9 +14 +12 +8	BIG RUN E 5-0/11-0 13-0/5-0 9-0/7-0 18-0/4-0 16-0/9-0 7-0/11-0 15-0/5-0 13-0/8-0 8-0/10-0 10-0/5-0 11-0/6-0	4/11 26/N/ 32/6 41/3 24/2 4/22 37/4 21/8
at Utah State BYU-Hawaii Longwood Prairie View A&M vs. Nevada vs. Northern Arizona vs. Oregon Weber State at Utah Baylor Buffalo UC Santa Barbara Cal State San Marcos	IVE TREN PTS/I 222 30. 26. 30. 40. 30. 28. 27. 42. 12. 41. 28.	DS (BY) AINT (MAI) AIN	U-OPPONEN RGIN) PTS 0 -2 15 -8 15 -14 16 -6 14 -12 22 -6 11 -2 28 -5 17 -20 14 -8 8 8 -17 20	T) FF T.O. (MARR-21 -6 5-4 +1 4-7 + -10 +1 -20 -9 -10 +1 7-9 +9 4-9 +9 -2 +0 -26 -6	1 2 2 7 2 8 8 9 5 5 5 5 5 5 5 6 7 7 2 1 1 1 1 1 1 1 1 1 1 1 1 1 1 1 1 1	7-9 11-8 25-3 12-10 13-7 12-9 10-2 19-8 15-11 12-6 24-12	-2 +3 +22 +2 +6 +3 +8 +11 +4 +6 +12	0-0 6-0 4-2 10-4 16-2 11-2 10-6 6-0 10-2 2-0 11-2	0 +6 +2 +6 +14 +9 +4 +6 +8 +2 +9	BENCH PTS 6-11 18-13 44-16 41-19 6-5 19-23 27-24 25-16 34-20 21-9 27-19	(MARGIN) -5 +5 +28 +22 +1 -4 +3 +9 +14 +12 +8	BIG RUN E 5-0/11-0 13-0/5-0 9-0/7-0 18-0/4-0 16-0/9-0 7-0/11-0 15-0/5-0 13-0/8-0 8-0/10-0 10-0/5-0 11-0/6-0	8IG LEA 4/11 26/N/ 32/6 41/3 24/2 4/22 37/4 21/8 34/3 22/4 13/9
at Utah State BYU-Hawaii Longwood Prairie View A&M vs. Nevada vs. Wisconsin vs. Northern Arizona vs. Oregon Weber State at Utah Baylor Buffalo UC Santa Barbara Cal State San Marcos at Saint Mary's	IVE TREN PTS/I 222 30. 26. 30. 40. 30. 28. 27. 42. 12. 41. 28.	DS (BY) AINT (MAI) AIN	U-OPPONEN RGIN) PTS 0 -2 15 -8 15 -14 16 -6 14 -12 22 -6 11 -2 28 -5 17 -20 14 -8 8 8 -17 20	T) FF T.O. (MARR-21 -6 5-4 +1 4-7 + -10 +1 -20 -9 -10 +1 7-9 +9 4-9 +9 -2 +0 -26 -6	1 2 2 7 2 8 8 9 5 5 5 5 5 5 5 6 7 7 2 1 1 1 1 1 1 1 1 1 1 1 1 1 1 1 1 1	7-9 11-8 25-3 12-10 13-7 12-9 10-2 19-8 15-11 12-6 24-12	-2 +3 +22 +2 +6 +3 +8 +11 +4 +6 +12	0-0 6-0 4-2 10-4 16-2 11-2 10-6 6-0 10-2 2-0 11-2	0 +6 +2 +6 +14 +9 +4 +6 +8 +2 +9	BENCH PTS 6-11 18-13 44-16 41-19 6-5 19-23 27-24 25-16 34-20 21-9 27-19	(MARGIN) -5 +5 +28 +22 +1 -4 +3 +9 +14 +12 +8	BIG RUN E 5-0/11-0 13-0/5-0 9-0/7-0 18-0/4-0 16-0/9-0 7-0/11-0 15-0/5-0 13-0/8-0 8-0/10-0 10-0/5-0 11-0/6-0	8IG LEA 4/11 26/N/ 32/6 41/3 24/2 4/22 37/4 21/8 34/3 22/4 13/9
at Utah State BYU-Hawaii Longwood Prairie View A&M vs. Nevada vs. Wisconsin vs. Oregon Weber State at Utah Baylor Buffalo UC Santa Barbara Cal State San Marcos at Saint Mary's San Diego	IVE TREN PTS/I 222 30. 26. 30. 40. 30. 28. 27. 42. 12. 41. 28.	DS (BY) AINT (MAI) AIN	U-OPPONEN RGIN) PTS 0 -2 15 -8 15 -14 16 -6 14 -12 22 -6 11 -2 28 -5 17 -20 14 -8 8 8 -17 20	T) FF T.O. (MARR-21 -6 5-4 +1 4-7 + -10 +1 -20 -9 -10 +1 7-9 +9 4-9 +9 -2 +0 -26 -6	1 2 2 7 2 8 8 9 5 5 5 5 5 5 5 6 7 7 2 1 1 1 1 1 1 1 1 1 1 1 1 1 1 1 1 1	7-9 11-8 25-3 12-10 13-7 12-9 10-2 19-8 15-11 12-6 24-12	-2 +3 +22 +2 +6 +3 +8 +11 +4 +6 +12	0-0 6-0 4-2 10-4 16-2 11-2 10-6 6-0 10-2 2-0 11-2	0 +6 +2 +6 +14 +9 +4 +6 +8 +2 +9	BENCH PTS 6-11 18-13 44-16 41-19 6-5 19-23 27-24 25-16 34-20 21-9 27-19	(MARGIN) -5 +5 +28 +22 +1 -4 +3 +9 +14 +12 +8	BIG RUN E 5-0/11-0 13-0/5-0 9-0/7-0 18-0/4-0 16-0/9-0 7-0/11-0 15-0/5-0 13-0/8-0 8-0/10-0 10-0/5-0 11-0/6-0	8IG LEA 4/11 26/NA 32/6 41/3 24/2 4/22 37/4 21/8 34/3 22/4 13/9
at Utah State BYU-Hawaii Longwood Prairie View A&M vs. Nevada vs. Northern Arizona vs. Oregon Weber State at Utah Baylor Buffalo UC Santa Barbara Cal State San Marcos at Saint Mary's San Diego at Loyola Marymount	IVE TREN PTS/I 222 30. 26. 30. 40. 30. 28. 27. 42. 12. 41. 28.	DS (BY) AINT (MAI) AIN	U-OPPONEN RGIN) PTS 0 -2 15 -8 15 -14 16 -6 14 -12 22 -6 11 -2 28 -5 17 -20 14 -8 8 8 -17 20	T) FF T.O. (MARR-21 -6 5-4 +1 4-7 + -10 +1 -20 -9 -10 +1 7-9 +9 4-9 +9 -2 +0 -26 -6	1 2 2 7 2 8 8 9 5 5 5 5 5 5 5 6 7 7 2 1 1 1 1 1 1 1 1 1 1 1 1 1 1 1 1 1	7-9 11-8 25-3 12-10 13-7 12-9 10-2 19-8 15-11 12-6 24-12	-2 +3 +22 +2 +6 +3 +8 +11 +4 +6 +12	0-0 6-0 4-2 10-4 16-2 11-2 10-6 6-0 10-2 2-0 11-2	0 +6 +2 +6 +14 +9 +4 +6 +8 +2 +9	BENCH PTS 6-11 18-13 44-16 41-19 6-5 19-23 27-24 25-16 34-20 21-9 27-19	(MARGIN) -5 +5 +28 +22 +1 -4 +3 +9 +14 +12 +8	BIG RUN E 5-0/11-0 13-0/5-0 9-0/7-0 18-0/4-0 16-0/9-0 7-0/11-0 15-0/5-0 13-0/8-0 8-0/10-0 10-0/5-0 11-0/6-0	8IG LEA 4/11 26/NA 32/6 41/3 24/2 4/22 37/4 21/8 34/3 22/4 13/9
at Utah State BYU-Hawaii Longwood Prairie View A&M vs. Nevada vs. Northern Arizona vs. Oregon Weber State at Utah Baylor Buffalo UC Santa Barbara Cal State San Marcos at Saint Mary's San Diego at Loyola Marymount San Francisco	IVE TREN PTS/I 222 30. 26. 30. 40. 30. 28. 27. 42. 12. 41. 28.	DS (BY) AINT (MAI) AIN	U-OPPONEN RGIN) PTS 0 -2 15 -8 15 -14 16 -6 14 -12 22 -6 11 -2 28 -5 17 -20 14 -8 8 8 -17 20	T) FF T.O. (MARR-21 -6 5-4 +1 4-7 + -10 +1 -20 -9 -10 +1 7-9 +9 4-9 +9 -2 +0 -26 -6	1 2 2 7 2 8 8 9 5 5 5 5 5 5 5 6 7 7 2 1 1 1 1 1 1 1 1 1 1 1 1 1 1 1 1 1	7-9 11-8 25-3 12-10 13-7 12-9 10-2 19-8 15-11 12-6 24-12	-2 +3 +22 +2 +6 +3 +8 +11 +4 +6 +12	0-0 6-0 4-2 10-4 16-2 11-2 10-6 6-0 10-2 2-0 11-2	0 +6 +2 +6 +14 +9 +4 +6 +8 +2 +9	BENCH PTS 6-11 18-13 44-16 41-19 6-5 19-23 27-24 25-16 34-20 21-9 27-19	(MARGIN) -5 +5 +28 +22 +1 -4 +3 +9 +14 +12 +8	BIG RUN E 5-0/11-0 13-0/5-0 9-0/7-0 18-0/4-0 16-0/9-0 7-0/11-0 15-0/5-0 13-0/8-0 8-0/10-0 10-0/5-0 11-0/6-0	8IG LEA 4/11 26/NA 32/6 41/3 24/2 4/22 37/4 21/8 34/3 22/4 13/9
at Utah State BYU-Hawaii Longwood Prairie View A&M vs. Nevada vs. Northern Arizona vs. Oregon Weber State at Utah Baylor Buffalo UC Santa Barbara Cal State San Marcos at San Diego at Loyola Marymount San Francisco Santa Clara	IVE TREN PTS/I 222 30. 26. 30. 40. 30. 28. 27. 42. 12. 41. 28.	DS (BY) AINT (MAI) AIN	U-OPPONEN RGIN) PTS 0 -2 15 -8 15 -14 16 -6 14 -12 22 -6 11 -2 28 -5 17 -20 14 -8 8 8 -17 20	T) FF T.O. (MARR-21 -6 5-4 +1 4-7 + -10 +1 -20 -9 -10 +1 7-9 +9 4-9 +9 -2 +0 -26 -6	1 2 2 7 2 8 8 9 5 5 5 5 5 5 5 6 7 7 2 1 1 1 1 1 1 1 1 1 1 1 1 1 1 1 1 1	7-9 11-8 25-3 12-10 13-7 12-9 10-2 19-8 15-11 12-6 24-12	-2 +3 +22 +2 +6 +3 +8 +11 +4 +6 +12	0-0 6-0 4-2 10-4 16-2 11-2 10-6 6-0 10-2 2-0 11-2	0 +6 +2 +6 +14 +9 +4 +6 +8 +2 +9	BENCH PTS 6-11 18-13 44-16 41-19 6-5 19-23 27-24 25-16 34-20 21-9 27-19	(MARGIN) -5 +5 +28 +22 +1 -4 +3 +9 +14 +12 +8	BIG RUN E 5-0/11-0 13-0/5-0 9-0/7-0 18-0/4-0 16-0/9-0 7-0/11-0 15-0/5-0 13-0/8-0 8-0/10-0 10-0/5-0 11-0/6-0	8IG LEA 4/11 26/N 32/6 41/3 24/2 4/22 37/4 21/8 34/3 22/4 13/9
at Utah State BYU-Hawaii Longwood Prairie View A&M vs. Nevada vs. Northern Arizona vs. Oregon Weber State at Utah Baylor Buffalo UC Santa Barbara Cal State San Marcos at Saint Mary's San Diego at Loyola Marymount San Francisco Santa Clara at San Diego	IVE TREN PTS/I 222 30. 26. 30. 40. 30. 28. 27. 42. 12. 41. 28.	DS (BY) AINT (MAI) AIN	U-OPPONEN RGIN) PTS 0 -2 15 -8 15 -14 16 -6 14 -12 22 -6 11 -2 28 -5 17 -20 14 -8 8 8 -17 20	T) FF T.O. (MARR-21 -6 5-4 +1 4-7 + -10 +1 -20 -9 -10 +1 7-9 +9 4-9 +9 -2 +0 -26 -6	1 2 2 7 2 8 8 9 5 5 5 5 5 5 5 6 7 7 2 1 1 1 1 1 1 1 1 1 1 1 1 1 1 1 1 1	7-9 11-8 25-3 12-10 13-7 12-9 10-2 19-8 15-11 12-6 24-12	-2 +3 +22 +2 +6 +3 +8 +11 +4 +6 +12	0-0 6-0 4-2 10-4 16-2 11-2 10-6 6-0 10-2 2-0 11-2	0 +6 +2 +6 +14 +9 +4 +6 +8 +2 +9	BENCH PTS 6-11 18-13 44-16 41-19 6-5 19-23 27-24 25-16 34-20 21-9 27-19	(MARGIN) -5 +5 +28 +22 +1 -4 +3 +9 +14 +12 +8	BIG RUN E 5-0/11-0 13-0/5-0 9-0/7-0 18-0/4-0 16-0/9-0 7-0/11-0 15-0/5-0 13-0/8-0 8-0/10-0 10-0/5-0 11-0/6-0	8IG LEA 4/11 26/NA 32/6 41/3 24/2 4/22 37/4 21/8 34/3 22/4 13/9
at Utah State BYU-Hawaii Longwood Prairie View A&M vs. Nevada vs. Wisconsin vs. Oregon Weber State at Utah Baylor Buffalo UC Santa Barbara Cal State San Marcos at Saint Mary's San Diego at Loyola Marymount Santa Clara at San Diego Loyola Marymount	IVE TREN PTS/I 222 30. 26. 30. 40. 30. 28. 27. 42. 12. 41. 28.	DS (BY) AINT (MAI) AIN	U-OPPONEN RGIN) PTS 0 -2 15 -8 15 -14 16 -6 14 -12 22 -6 11 -2 28 -5 17 -20 14 -8 8 8 -17 20	T) FF T.O. (MARR-21 -6 5-4 +1 4-7 + -10 +1 -20 -9 -10 +1 7-9 +9 4-9 +9 -2 +0 -26 -6	1 2 2 7 2 8 8 9 5 5 5 5 5 5 5 6 7 7 2 1 1 1 1 1 1 1 1 1 1 1 1 1 1 1 1 1	7-9 11-8 25-3 12-10 13-7 12-9 10-2 19-8 15-11 12-6 24-12	-2 +3 +22 +2 +6 +3 +8 +11 +4 +6 +12	0-0 6-0 4-2 10-4 16-2 11-2 10-6 6-0 10-2 2-0 11-2	0 +6 +2 +6 +14 +9 +4 +6 +8 +2 +9	BENCH PTS 6-11 18-13 44-16 41-19 6-5 19-23 27-24 25-16 34-20 21-9 27-19	(MARGIN) -5 +5 +28 +22 +1 -4 +3 +9 +14 +12 +8	BIG RUN E 5-0/11-0 13-0/5-0 9-0/7-0 18-0/4-0 16-0/9-0 7-0/11-0 15-0/5-0 13-0/8-0 8-0/10-0 10-0/5-0 11-0/6-0	8IG LEA 4/11 26/NA 32/6 41/3 24/2 4/22 37/4 21/8 34/3 22/4 13/9
2011-12 OFFENS at Utah State BYU-Hawaii Longwood Prairie View A&M vs. Nevada vs. Wisconsin vs. Northern Arizona vs. Oregon Weber State at Utah Baylor Buffalo UC Santa Barbara Cal State San Marcos at Saint Mary's San Diego at Loyola Marymount San Francisco Santa Clara at San Diego Loyola Marymount at Pepperdine	IVE TREN PTS/I 222 30. 26. 30. 40. 30. 28. 27. 42. 12. 41. 28.	DS (BY) AINT (MAI) AIN	U-OPPONEN RGIN) PTS 0 -2 15 -8 15 -14 16 -6 14 -12 22 -6 11 -2 28 -5 17 -20 14 -8 8 8 -17 20	T) FF T.O. (MARR-21 -6 5-4 +1 4-7 + -10 +1 -20 -9 -10 +1 7-9 +9 4-9 +9 -2 +0 -26 -6	1 2 2 7 2 8 8 9 5 5 5 5 5 5 5 6 7 7 2 1 1 1 1 1 1 1 1 1 1 1 1 1 1 1 1 1	7-9 11-8 25-3 12-10 13-7 12-9 10-2 19-8 15-11 12-6 24-12	-2 +3 +22 +2 +6 +3 +8 +11 +4 +6 +12	0-0 6-0 4-2 10-4 16-2 11-2 10-6 6-0 10-2 2-0 11-2	0 +6 +2 +6 +14 +9 +4 +6 +8 +2 +9	BENCH PTS 6-11 18-13 44-16 41-19 6-5 19-23 27-24 25-16 34-20 21-9 27-19	(MARGIN) -5 +5 +28 +22 +1 -4 +3 +9 +14 +12 +8	BIG RUN E 5-0/11-0 13-0/5-0 9-0/7-0 18-0/4-0 16-0/9-0 7-0/11-0 15-0/5-0 13-0/8-0 8-0/10-0 10-0/5-0 11-0/6-0	8IG LEA 4/11 26/NA 32/6 41/3 24/2 4/22 37/4 21/8 34/3 22/4 13/9
at Utah State BYU-Hawaii Longwood Prairie View A&M vs. Nevada vs. Northern Arizona vs. Oregon Weber State at Utah Baylor Buffalo UC Santa Barbara Cal State San Marcos at Saint Mary's San Diego at Loyola Marymount San Francisco Santa Clara at San Diego Loyola Marymount at Pepperdine at Virginia Tech	IVE TREN PTS/I 222 30. 26. 30. 40. 30. 28. 27. 42. 12. 41. 28.	DS (BY) AINT (MAI) AIN	U-OPPONEN RGIN) PTS 0 -2 15 -8 15 -14 16 -6 14 -12 22 -6 11 -2 28 -5 17 -20 14 -8 8 8 -17 20	T) FF T.O. (MARR-21 -6 5-4 +1 4-7 + -10 +1 -20 -9 -10 +1 7-9 +9 4-9 +9 -2 +0 -26 -6	1 2 2 7 2 8 8 9 5 5 5 5 5 5 5 6 7 7 2 1 1 1 1 1 1 1 1 1 1 1 1 1 1 1 1 1	7-9 11-8 25-3 12-10 13-7 12-9 10-2 19-8 15-11 12-6 24-12	-2 +3 +22 +2 +6 +3 +8 +11 +4 +6 +12	0-0 6-0 4-2 10-4 16-2 11-2 10-6 6-0 10-2 2-0 11-2	0 +6 +2 +6 +14 +9 +4 +6 +8 +2 +9	BENCH PTS 6-11 18-13 44-16 41-19 6-5 19-23 27-24 25-16 34-20 21-9 27-19	(MARGIN) -5 +5 +28 +22 +1 -4 +3 +9 +14 +12 +8	BIG RUN E 5-0/11-0 13-0/5-0 9-0/7-0 18-0/4-0 16-0/9-0 7-0/11-0 15-0/5-0 13-0/8-0 8-0/10-0 10-0/5-0 11-0/6-0	8IG LEA 4/11 26/NA 32/6 41/3 24/2 4/22 37/4 21/8 34/3 22/4 13/9
at Utah State BYU-Hawaii Longwood Prairie View A&M vs. Nevada vs. Northern Arizona vs. Oregon Weber State at Utah Baylor Buffalo UC Santa Barbara Cal State San Marcos at Saint Mary's San Diego at Loyola Marymount San Francisco Santa Clara at San Diego Loyola Marymount at Pepperdine at Virginia Tech Saint Mary's	IVE TREN PTS/I 222 30. 26. 30. 40. 30. 28. 27. 42. 12. 41. 28.	DS (BY) AINT (MAI) AIN	U-OPPONEN RGIN) PTS 0 -2 15 -8 15 -14 16 -6 14 -12 22 -6 11 -2 28 -5 17 -20 14 -8 8 8 -17 20	T) FF T.O. (MARR-21 -6 5-4 +1 4-7 + -10 +1 -20 -9 -10 +1 7-9 +9 4-9 +9 -2 +0 -26 -6	1 2 2 7 2 8 8 9 5 5 5 5 5 5 5 6 7 7 2 1 1 1 1 1 1 1 1 1 1 1 1 1 1 1 1 1	7-9 11-8 25-3 12-10 13-7 12-9 10-2 19-8 15-11 12-6 24-12	-2 +3 +22 +2 +6 +3 +8 +11 +4 +6 +12	0-0 6-0 4-2 10-4 16-2 11-2 10-6 6-0 10-2 2-0 11-2	0 +6 +2 +6 +14 +9 +4 +6 +8 +2 +9	BENCH PTS 6-11 18-13 44-16 41-19 6-5 19-23 27-24 25-16 34-20 21-9 27-19	(MARGIN) -5 +5 +28 +22 +1 -4 +3 +9 +14 +12 +8	BIG RUN E 5-0/11-0 13-0/5-0 9-0/7-0 18-0/4-0 16-0/9-0 7-0/11-0 15-0/5-0 13-0/8-0 8-0/10-0 10-0/5-0 11-0/6-0	8IG LEA 4/11 26/NA 32/6 41/3 24/2 4/22 37/4 21/8 34/3 22/4 13/9
at Utah State BYU-Hawaii Longwood Prairie View A&M vs. Nevada vs. Northern Arizona vs. Oregon Weber State at Utah Baylor Buffalo UC Santa Barbara Cal State San Marcos at Saint Mary's San Diego at Loyola Marymount San Francisco Santa Clara at San Diego Loyola Marymount at Pepperdine at Virginia Tech Saint Mary's Gonzaga	IVE TREN PTS/I 222 30. 26. 30. 40. 30. 28. 27. 42. 12. 41. 28.	DS (BY) AINT (MAINT) AINT (MAIN	U-OPPONEN RGIN) PTS 0 -2 15 -8 15 -14 16 -6 14 -12 22 -6 11 -2 28 -5 17 -20 14 -8 8 8 -17 20	T) FF T.O. (MARR-21 -6 5-4 +1 4-7 + -10 +1 -20 -9 -10 +1 7-9 +9 4-9 +9 -2 +0 -26 -6	1 2 2 7 2 8 8 9 5 5 5 5 5 5 5 6 7 7 2 1 1 1 1 1 1 1 1 1 1 1 1 1 1 1 1 1	7-9 11-8 25-3 12-10 13-7 12-9 10-2 19-8 15-11 12-6 24-12	-2 +3 +22 +2 +6 +3 +8 +11 +4 +6 +12	0-0 6-0 4-2 10-4 16-2 11-2 10-6 6-0 10-2 2-0 11-2	0 +6 +2 +6 +14 +9 +4 +6 +8 +2 +9	BENCH PTS 6-11 18-13 44-16 41-19 6-5 19-23 27-24 25-16 34-20 21-9 27-19	(MARGIN) -5 +5 +28 +22 +1 -4 +3 +9 +14 +12 +8	BIG RUN E 5-0/11-0 13-0/5-0 9-0/7-0 18-0/4-0 16-0/9-0 7-0/11-0 15-0/5-0 13-0/8-0 8-0/10-0 10-0/5-0 11-0/6-0	8IG LEA 4/11 26/NA 32/6 41/3 24/2 4/22 37/4 21/8 34/3 22/4 13/9
at Utah State BYU-Hawaii Longwood Prairie View A&M vs. Nevada vs. Wisconsin vs. Oregon Weber State at Utah Baylor Buffalo UC Santa Barbara Cal State San Marcos at Saint Mary's San Diego at Loyola Marymount San Francisco Santa Clara at San Diego Loyola Marymount at Pepperdine at Virginia Tech Saint Mary's San Diego Loyola Marymount at Pepperdine at Virginia Tech Saint Mary's Gonzaga at Portland	IVE TREN PTS/I 222 30. 26. 30. 40. 30. 28. 27. 42. 12. 41. 28.	DS (BY) AINT (MAINT) AINT (MAIN	U-OPPONEN RGIN) PTS 0 -2 15 -8 15 -14 16 -6 14 -12 22 -6 11 -2 28 -5 17 -20 14 -8 8 8 -17 20	T) FF T.O. (MARR-21 -6 5-4 +1 4-7 + -10 +1 -20 -9 -10 +1 7-9 +9 4-9 +9 -2 +0 -26 -6	1 2 2 7 2 8 8 9 5 5 5 5 5 5 5 6 7 7 2 1 1 1 1 1 1 1 1 1 1 1 1 1 1 1 1 1	7-9 11-8 25-3 12-10 13-7 12-9 10-2 19-8 15-11 12-6 24-12	-2 +3 +22 +2 +6 +3 +8 +11 +4 +6 +12	0-0 6-0 4-2 10-4 16-2 11-2 10-6 6-0 10-2 2-0 11-2	0 +6 +2 +6 +14 +9 +4 +6 +8 +2 +9	BENCH PTS 6-11 18-13 44-16 41-19 6-5 19-23 27-24 25-16 34-20 21-9 27-19	(MARGIN) -5 +5 +28 +22 +1 -4 +3 +9 +14 +12 +8	BIG RUN E 5-0/11-0 13-0/5-0 9-0/7-0 18-0/4-0 16-0/9-0 7-0/11-0 15-0/5-0 13-0/8-0 8-0/10-0 10-0/5-0 11-0/6-0	8IG LEA 4/11 26/N 32/6 41/3 24/2 4/22 37/4 21/8 34/3 22/4 13/9
2011-12 OFFENS at Utah State BYU-Hawaii Longwood Prairie View A&M vs. Nevada vs. Wisconsin vs. Oregon Weber State at Utah Baylor Buffalo UC Santa Barbara Cal State San Marcos at Saint Mary's San Diego at Loyola Marymount San Francisco Santa Clara at San Diego Loyola Marymount at Pepperdine at Viginia Tech Saint Mary's Gonzaga at Portland Pepperdine	IVE TREN PTS/I 222 30. 26. 30. 40. 30. 28. 27. 42. 12. 41. 28.	DS (BY) AINT (MAINT) AINT (MAIN	U-OPPONEN RGIN) PTS 0 -2 15 -8 15 -14 16 -6 14 -12 22 -6 11 -2 28 -5 17 -20 14 -8 8 8 -17 20	T) FF T.O. (MARR-21 -6 5-4 +1 4-7 + -10 +1 -20 -9 -10 +1 7-9 +9 4-9 +9 -2 +0 -26 -6	1 2 2 7 2 8 8 9 5 5 5 5 5 5 5 6 7 7 2 1 1 1 1 1 1 1 1 1 1 1 1 1 1 1 1 1	7-9 11-8 25-3 12-10 13-7 12-9 10-2 19-8 15-11 12-6 24-12	-2 +3 +22 +2 +6 +3 +8 +11 +4 +6 +12	0-0 6-0 4-2 10-4 16-2 11-2 10-6 6-0 10-2 2-0 11-2	0 +6 +2 +6 +14 +9 +4 +6 +8 +2 +9	BENCH PTS 6-11 18-13 44-16 41-19 6-5 19-23 27-24 25-16 34-20 21-9 27-19	(MARGIN) -5 +5 +28 +22 +1 -4 +3 +9 +14 +12 +8	BIG RUN E 5-0/11-0 13-0/5-0 9-0/7-0 18-0/4-0 16-0/9-0 7-0/11-0 15-0/5-0 13-0/8-0 8-0/10-0 10-0/5-0 11-0/6-0	8IG LEA 4/11 26/N 32/6 41/3 24/2 4/22 37/4 21/8 34/3 22/4 13/9
at Utah State BYU-Hawaii Longwood Prairie View A&M vs. Nevada vs. Northern Arizona vs. Oregon Weber State at Utah Baylor Buffalo UC Santa Barbara Cal State San Marcos at Saint Mary's San Diego at Loyola Marymount San Francisco Santa Diego Loyola Marymount at Pepperdine at Virginia Tech Saint Mary's Gonzaga at Portland Pepperdine at Portland Pepperdine at San Francisco	IVE TREN PTS/I 222 30. 26. 30. 40. 30. 28. 27. 42. 12. 41. 28.	DS (BY) AINT (MAINT) AINT (MAIN	U-OPPONEN RGIN) PTS 0 -2 15 -8 15 -14 16 -6 14 -12 22 -6 11 -2 28 -5 17 -20 14 -8 8 8 -17 20	T) FF T.O. (MARR-21 -6 5-4 +1 4-7 + -10 +1 -20 -9 -10 +1 7-9 +9 4-9 +9 -2 +0 -26 -6	1 2 2 7 2 8 8 9 5 5 5 5 5 5 5 6 7 7 2 1 1 1 1 1 1 1 1 1 1 1 1 1 1 1 1 1	7-9 11-8 25-3 12-10 13-7 12-9 10-2 19-8 15-11 12-6 24-12	-2 +3 +22 +2 +6 +3 +8 +11 +4 +6 +12	0-0 6-0 4-2 10-4 16-2 11-2 10-6 6-0 10-2 2-0 11-2	0 +6 +2 +6 +14 +9 +4 +6 +8 +2 +9	BENCH PTS 6-11 18-13 44-16 41-19 6-5 19-23 27-24 25-16 34-20 21-9 27-19	(MARGIN) -5 +5 +28 +22 +1 -4 +3 +9 +14 +12 +8	BIG RUN E 5-0/11-0 13-0/5-0 9-0/7-0 18-0/4-0 16-0/9-0 7-0/11-0 15-0/5-0 13-0/8-0 8-0/10-0 10-0/5-0 11-0/6-0	8IG LEA 4/11 26/N 32/6 41/3 24/2 4/22 37/4 21/8 34/3 22/4 13/9
at Utah State BYU-Hawaii Longwood Prairie View A&M vs. Nevada vs. Northern Arizona vs. Oregon Weber State at Utah Baylor Buffalo UC Santa Barbara Cal State San Marcos at Saint Mary's San Diego at Loyola Marymount San Francisco Santa Clara at San Diego Loyola Marymount at Pepperdine at Virginia Tech Saint Mary's Gonzaga at Portland Pepperdine at San Francisco at Santa Francisco at Santa Mary's	IVE TREN PTS/I 222 30. 26. 30. 40. 30. 28. 27. 42. 12. 41. 28.	DS (BY) AINT (MAINT) AINT (MAIN	U-OPPONEN RGIN) PTS 0 -2 15 -8 15 -14 16 -6 14 -12 22 -6 11 -2 28 -5 17 -20 14 -8 8 8 -17 20	T) FF T.O. (MARR-21 -6 5-4 +1 4-7 + -10 +1 -20 -9 -10 +1 7-9 +9 4-9 +9 -2 +0 -26 -6	1 2 2 7 2 8 8 9 5 5 5 5 5 5 5 6 7 7 2 1 1 1 1 1 1 1 1 1 1 1 1 1 1 1 1 1	7-9 11-8 25-3 12-10 13-7 12-9 10-2 19-8 15-11 12-6 24-12	-2 +3 +22 +2 +6 +3 +8 +11 +4 +6 +12	0-0 6-0 4-2 10-4 16-2 11-2 10-6 6-0 10-2 2-0 11-2	0 +6 +2 +6 +14 +9 +4 +6 +8 +2 +9	BENCH PTS 6-11 18-13 44-16 41-19 6-5 19-23 27-24 25-16 34-20 21-9 27-19	(MARGIN) -5 +5 +28 +22 +1 -4 +3 +9 +14 +12 +8	BIG RUN E 5-0/11-0 13-0/5-0 9-0/7-0 18-0/4-0 16-0/9-0 7-0/11-0 15-0/5-0 13-0/8-0 8-0/10-0 10-0/5-0 11-0/6-0	8IG LEA 4/11 26/NA 32/6 41/3 24/2 4/22 37/4 21/8 34/3 22/4 13/9
at Utah State BYU-Hawaii Longwood Prairie View A&M vs. Nevada vs. Northern Arizona vs. Oregon Weber State at Utah Baylor Buffalo UC Santa Barbara Cal State San Marcos at Saint Mary's San Diego at Loyola Marymount San Francisco Santa Clara at San Diego Loyola Marymount at Pepperdine at Virginia Tech Saint Mary's Gonzaga at Portland Pepperdine at San Francisco at Santa Clara	IVE TREN PTS/I 222 30. 26. 30. 40. 30. 28. 27. 42. 12. 41. 28.	DS (BY) AINT (MAINT) AINT (MAIN	U-OPPONEN RGIN) PTS 0 -2 15 -8 15 -14 16 -6 14 -12 22 -6 11 -2 28 -5 17 -20 14 -8 8 8 -17 20	T) FF T.O. (MARR-21 -6 5-4 +1 4-7 + -10 +1 -20 -9 -10 +1 7-9 +9 4-9 +9 -2 +0 -26 -6	1 2 2 7 2 8 8 9 5 5 5 5 5 5 5 6 7 7 2 1 1 1 1 1 1 1 1 1 1 1 1 1 1 1 1 1	7-9 11-8 25-3 12-10 13-7 12-9 10-2 19-8 15-11 12-6 24-12	-2 +3 +22 +2 +6 +3 +8 +11 +4 +6 +12	0-0 6-0 4-2 10-4 16-2 11-2 10-6 6-0 10-2 2-0 11-2	0 +6 +2 +6 +14 +9 +4 +6 +8 +2 +9	BENCH PTS 6-11 18-13 44-16 41-19 6-5 19-23 27-24 25-16 34-20 21-9 27-19	(MARGIN) -5 +5 +28 +22 +1 -4 +3 +9 +14 +12 +8	BIG RUN E 5-0/11-0 13-0/5-0 9-0/7-0 18-0/4-0 16-0/9-0 7-0/11-0 15-0/5-0 13-0/8-0 8-0/10-0 10-0/5-0 11-0/6-0	8IG LEA 4/11 26/N 32/6 41/3 24/2 4/22 37/4 21/8 34/3 22/4 13/9
at Utah State BYU-Hawaii Longwood Prairie View A&M vs. Nevada vs. Northern Arizona vs. Oregon Weber State at Utah Baylor Buffalo UC Santa Barbara Cal State San Marcos at Saint Mary's San Diego at Loyola Marymount San Francisco Santa Clara at San Diego Loyola Marymount at Pepperdine at Virginia Tech Saint Mary's Gonzaga at San Francisco at Santa Clara	IVE TREN PTS/I 222 30. 26. 30. 40. 30. 28. 27. 42. 12. 41. 28.	JDS (BY AINT (MAI) 20 + 22 + 12 + 24 + 24 + 26 + 22 + 20 - 24 + 34 - 34	U-OPPONEN RGIN) PTS 0 -2 15 -8 1! -6 14 -12 22 -6 11 -2 28 -5 1: -20 14 -8 8 8 -17 20 -6 20	T) FF T.O. (MARR-21 -6 5-4 +1 4-7 + -10 +1 -20 -9 -10 +1 7-9 +9 4-9 +9 -2 +0 -26 -6	SIN) 2ND 1 2 2 7 2 8 8 9 6 6 6 6 6 6 6 6 6 6 6 6 6 6 6 6 6	7-9 11-8 25-3 12-10 13-7 12-9 10-2 19-8 15-11 12-6 24-12	-2 +3 +22 +2 +6 +3 +8 +11 +4 +6 +12	0-0 6-0 4-2 10-4 16-2 11-2 10-6 6-0 10-2 2-0 11-2	0 +6 +2 +6 +14 +9 +4 +6 +8 +2 +9	BENCH PTS 6-11 18-13 44-16 41-19 6-5 19-23 27-24 25-16 34-20 21-9 27-19	(MARGIN) -5 +5 +28 +22 +1 -4 +3 +9 +14 +12 +8	BIG RUN E 5-0/11-0 13-0/5-0 9-0/7-0 18-0/4-0 16-0/9-0 7-0/11-0 15-0/5-0 13-0/8-0 8-0/10-0 10-0/5-0 11-0/6-0	8IG LEA 4/11 26/N 32/6 41/3 24/2 4/22 37/4 21/8 34/3 22/4 13/9





2011-12 WCC STANDINGS (AS OF 12/18/11) WCC Pct Overall

WCC	PCT	Overali
0-0	.000	10-1
0-0	.000	8-2
0-0	.000	9-3
0-0	.000	9-3
0-0	.000	7-3
0-0	.000	6-4
0-0	.000	6-5
0-0	.000	5-6
0-0	.000	3-9
	0-0 0-0 0-0 0-0 0-0 0-0 0-0	0-0 .000 0-0 .000 0-0 .000 0-0 .000 0-0 .000 0-0 .000 0-0 .000 0-0 .000

2011-12 WCC PLAYERS OF THE WEEK

Nov. 14	Ashley Hamilton, Loyola Marymount
Nov. 21	Kevin Pangos, Gonzaga
Nov. 28	Evan Roquemore, Santa Clara
Dec. 5	Noah Hartsock, BYU
Dec. 12	Angelo Caloiaro, San Francisco
Dec. 19	Elias Harrris, Gonzaga

PRESEASON WCC MEDIA POLL

School (First-place votes)	Points
 Gonzaga University (7) 	63
2. Saint Mary's College (1)	56
3. Brigham Young University (1)	52
4. University of San Francisco	42
5. Santa Clara University	35
6. Loyola Marymount University	27
7. University of Portland	25
8. Pepperdine University	13
9. University of San Diego	11

PRESEASON ALL-WCC

Player	School	Yr.	Pos.
Brandon Davies	BYU	Jr.	F
Matthew Dellavedova	Saint Mary's	Jr.	G
Kevin Foster	Santa Clara	RS-Jr.	G
Rashad Green	San Francisco	Sr.	G
Elias Harris	Gonzaga	Jr.	F
Rob Jones	Saint Mary's	RS-Sr.	F
Nemanja Mitrovic	Portland	Sr.	G
Robert Sacre	Gonzaga	RS-Sr.	С
Drew Viney	Loyola Marymount	RS-Sr.	F
Michael Williams	San Francisco	Jr.	G
Note: Team listed alph	nabetically		

Click/scan to view the WCC men's basketball page on WCCsports.com



TEAM

ALL	CONF
1st	
3rd	
2nd	
7th	_
1st	_
2nd	
1st	
4th	_
3rd	_
2nd	_
6th	
3rd	
1st	_
1st	_
3rd	_
2nd	
2nd	
8th	_
1st	_
4th	_
6th	_
	1st 3rd 2nd 7th 1st 2nd 1st 4th 3rd 2nd 6th 3rd 1st 1st 3rd 2nd 6th 1st 1st 4th 3rd 2nd 6th 1st 1st 4th 3rd 4th 3rd 4th 3rd 4th 3rd 4th 3rd 4th 4th 3rd 4th 4th 4th 4th 4th 4th 4th 4th

NCAA STATS (12/18/11)	RANK	ACTUA
Won-Lost Percentage	74	72.7
Scoring Offense	44	77.5
Scoring Defense	67	61.0
Scoring Margin	23	16.5
Field-Goal Percentage	31	48.5
Field-Goal Pct Defense	35	38.1
3-Point Field Goals/Game	50	7.9
3-Point Field-Goal Pct	35	39.2
Three Pt FG Defense	155	32.9
Free-Throw Percentage	146	69.0
Rebound Margin	34	6.8
Assists Per Game	10	17.8
Assist Turnover Ratio	22	1.32
Blocked Shots Per Game	27	5.5
Steals Per Game	146	7.1
Turnovers Per Game	129	13.5
Turnover Margin	111	1.6
Personal Fouls Per Game	128	17.8

INDIVIDUAL

WCC (12/20/11)	TOP BYU PLAYER - ALL	TOP BYU PLAYER - CONF
Scoring	Noah Hartsock - 2nd	_
Rebounding	Charles Abouo - 5th	_
FG Percentage	Noah Hartsock - 1st	_
Assists	Anson Winder - 13th	_
FT Percentage	Noah Hartsock - 5th	_
Steals	Abouo/Zylstra - 9th	_
3FG Percentage	Charles Abouo - 3rd	_
3FG Made/Game	Brock Zylstra - 9th	_
Blocked Shots	Noah Hartsock - 1st	_
Assist/TO Ratio	Anson Winder - T4th	_
Offensive Rebounds	Charles Abouo - 11th	_
Defensive Rebounds	Charles Abouo - T5th	_
Minutes Played	Noah Hartsock - 6th	_
•		

NCAA (12/18/11)	BYU PLAYER - RANK	ACTUAL	
Points Per Game	Noah Hartsock - 88	17.1	
Field Goal Percentage	Noah Hartsock - 41	55.8	
Free Throw Percentage	Noah Hartsock - 97	84.4	
Rebounds Per Game	Charles Abouo - 144	7.4	
	Brandon Davies - 169	7.1	
	Noah Hartsock - 206	6.7	
Blocked Shots Per Game	Noah Hartsock - 32	2.5	
Assist Turnover Ratio	Anson Winder - 53	2.29	

Click/scan to view the NCAA Division I Men's Basketball statistics





2011-12 NUMERICAL ROSTER

No.	Name	Pos.	Ht.	Wt.	Yr.	Hometown (Previous School)
0	Brandon Davies	F	6-9	235	Jr.	Provo, Utah (Provo HS)
1	Charles Abouo	G/F	6-5	215	Sr.	Abidjan, Cote d'Ivoire (Brewster Academy)
2	Craig Cusick	G	6-2	185	Jr.	Orem, Utah (Utah)
3	Austin Nelson	G	6-0	160	Fr.	Henderson, Nev. (Coronado HS)
5	Chris Collinsworth	F	6-9	235	So.	Provo, Utah (Provo HS)
10	Matt Carlino	G	6-2	175	Fr.	Scottsdale, Ariz. (Bloomington South HS)
12	Josh Sharp	F	6-7	185	Fr.	Highland, Utah (Utah)
13	Brock Zylstra	G/F	6-6	210	Jr.	La Verne, Calif. (Bonita HS)
14	Nick Martineau	G	6-0	170	Jr.	Fruit Heights, Utah (Davis HS)
<u>15</u>	Jaren Sweeney	G/F	6-5	190	Fr.	Mesa, Ariz. (Mountain View HS)
20	Anson Winder	G	6-3	195	Fr.	Las Vegas, Nev. (Bishop Gorman HS)
21	Stephen Rogers	F	6-8	195	Jr.	Mesa, Ariz. (Mesa CC)
24	Damarcus Harrison	G	6-5	190	Fr.	Greenwood, S.C. (Christ School)
33	Nate Austin	F/C	6-10	215	Fr.	Alpine, Utah (Lone Peak HS)
34	Noah Hartsock	F	6-8	230	Sr.	Bartlesville, Okla. (Bartlesville HS)
42	lan Harward	F/C	6-10	215	Fr.	Orem, Utah (Orem HS)

Head Coach: Dave Rose, 7th year (Houston, 1983)

Assistant Coaches: Terry Nashif (BYU, 2005); Tim LaComb (Utah, 2006), Mark Pope (Kentucky, 1996)

Director of Basketball Operations: Mike Hall (BYU, 2005)

Team Trainer: Robert Ramos (BYU, 1995)

Click/scan to view the BYU men's basketball roster on BYUcougars.com



PRONUNCIATION GUIDE

CHARLES ABOUO a–BOO–oh ANSON WINDER AN-son WINE-der

MATT CARLINO car-LEE-no

BROCK ZYLSTRA ZIL-stra

DAMARCUS HARRISON duh-MARCUS

TERRY NASHIF NASH-if

IAN HARWARD har-WORD

ROBERT RAMOS RAY-mus

NICK MARTINEAU MART-in-oh

		2011-12 \$	SEASON / CAREER HIGHS										
#	PLAYER	POINTS	REBOUNDS	ASSISTS									
0	DAVIES, Brandon Career:	25 vs. BYU-Hawaii same	13 vs. Baylor 15 vs. Colorado State (10-11)	4 vs. Longwood, vs. Nevada 6 at Air Force (10-11)									
1	ABOUO, Charles Career:	22 vs. Nevada 25 vs. Wyoming (10-11)	16 vs. Longwood same	4, four times, last vs. Buffalo 4, five times, last vs. Nevada (11-12)									
2	CUSICK, Craig Career:	10 at Utah same	3, three times, last at Utah same	8 vs. Weber State same									
5	COLLINSWORTH, Chris — 1 vs. BYU-Hawaii 1 at Utah State Career: 15 vs. Chicago State 11 at UNLV (07-08) 3 four times, last vs. Chica CARLINO, Matt 18 vs. Baylor 7 vs. Buffalo 11 vs. Buffalo												
10	CARLINO, Matt Career:	11 vs. Buffalo same											
12	SHARP, Josh Career:	5 vs. BYU-Hawaii, vs. PVAMU same	6 vs. BYU-Hawaii, vs. PVAMU same	3 vs. Longwood same									
13	ZYLSTRA, Brock Career:	26 vs. Buffalo same	7 vs. Baylor same	4 at Utah, vs. Buffalo same									
14	MARTINEAU, Nick Career:	3 vs. Longwood 6 vs. Loyola Marymount (07-08)	2 vs. PVAMU 2, four times, last vs. Hawaii (10-11)	2 vs. PVAMU 4 vs. Loyola Marymount (07-08)									
20	WINDER, Anson Career:	20 vs. Buffalo same	4 vs. Nevada same	9 vs. Northern Arizona same									
21	ROGERS, Stephen Career:	18 vs. PVAMU same	6 vs. Northern Arizona 8 vs. UNLV (10-11)	3 at Utah State, vs. Longwood, vs. NAU same									
24	HARRISON, Damarcus Career:	11 vs. Longwood same	3 vs. Baylor same	2 vs. BYU-Hawaii, vs. PVAMU same									
33	AUSTIN, Nate Career:	15 vs. Weber State same	9 vs. Weber State same	1, four times, last vs. Buffalo same									
34	HARTSOCK, Noah Career:	23 vs. Oregon same	12 vs. Oregon, vs. Weber State 13 vs. Vermont (10-11)	5 vs. BYU-Hawaii 6 vs. Eastern New Mexico (09-10)									



CAREER HIGHLIGHTS

- 168-48 overall record for a BYU record .778 winning percentage
- With 159 victories in his first six seasons is tied for third all-time for best career starts (through six seasons) by wins in NCAA history and second in BYU history for career victories
- · Four Mountain West Conference regular season titles, a BYU and MWC record
- Three-time MWC Coach of the Year (2006, 2007, 2011)
- . Two-time USBWA District VIII Coach of the Year (2006, 2011)
- · Honorable Mention for National Coach of the Year by Scout.com (2006)
- · Five-consecutive trips to the NCAA Tournament, a BYU record
- Five-consecutive 25-win seasons, a BYU record
- · Holds top two spots for wins in a season in BYU history with 32 in 2010-11 and 30 in 2009-10
- . Took BYU to the Sweet 16 in 2011 for the first time since 1981
- Coached Jimmer Fredette, the 2011 Consensus National Player of the Year (received the Wooden Award, Naismith Trophy, Oscar Robertson Trophy and other national awards)
- Naismith Coach of the Year Finalist in 2011
- Finalist for the Clair Bee Award in 2010

COACHING EXPERIENCE

- BYU Head Coach (2005-present)
- BYU Associate Head Coach (2000-2005)
- BYU Assistant Coach (1997-2000)
- Dixie State Head Coach (1990-1997)
- Dixie State Assistant Coach (1987-1990)
- · Assistant coach at Pine View High School (1986-87)
- · Head coach at Millard High School (1983-86)

SERVICE

- NABC Game Pillar Award for Service in 2008
- 63rd recipient of the Dale Rex Memorial Award
- Honorary Chair of the Children with Cancer Christmas Foundation
- Was the first coach in the state of Utah to participate in the American Cancer Society's nationwide Coaches vs.
 Cancer campaign
- Lobbied before Congress for more funding for cancer research in September 2010

EDUCATION

• Houston (1983, B.A.)

PLAYING CAREER

- Played baseball and basketball at Dixie State College
- Played for Houston from 1980-83 (played in 1980-81 and 82-82, redshirted in 1981-82)
- Co-Captain on the famous "Phi-Slamma Jamma" team that featured Hakeem Olajuwon and Clyde Drexler
- Helped Houston achieve a No. 1 ranking and reach the national championship game in 1983

MISSION

• Manchester England (1977-79)

PERSONAL/FAMILY

- · Wife: Cheryl
- · Children: Daughter Chanell and husband Brock Reichner, son Garrett and wife Brooke, daughter Taylor
- · Dave and Cheryl Rose have five grandchildren

ROSE DIVISIO	N I COACHING L	EDGER			
SCHOOL	SEASON	OVERALL	MWC/WCC	MWC/WCC TOURNEY	NCAA/NIT
BYU	2005-06	20-9	12-4	0-1	0-1 NIT
BYU	2006-07	25-9	13-3	2-1	0-1 NCAA
BYU	2007-08	27-8	14-2	2-1	0-1 NCAA
BYU	2008-09	25-8	12-4	1-1	0-1 NCAA
BYU	2009-10	30-6	13-3	1-1	1-1 NCAA
BYU	2010-11	32-5	14-2	2-1	2-1 NCAA
BYU	2011-12	9-3	_	_	_
TOTAL		168-48 (.778)	78-18 (.813)	8-6 (.571)	3-6



Click/scan to view Dave Rose's profile on BYUcougars.com





0 — BRANDON DAVIES 6-9 • 235 • Junior • Forward Provo, Utah (Provo HS)

DAVIES NOTES

Last time Out

• Had 2 points, 4 rebounds, 1 assist, 2 blocks and 1 steal vs. Buffalo

In 2011-12

- · Has started every game and scored in double figures seven times
- Fifth career double-double vs. Baylor (18 points, 13 rebounds)
- Set career-high with 25 points vs. BYU-Hawaii
- Averages 10.5 points, 6.8 rebounds, 2.0 assists, 1.2 blocks and 1.0 steals
- 46.2 percent FG shooting and 71.4 percent FT shooting
- Named to the All-WCC Preseason team

Other

- Mother is Linda Kathleen Davies and has one brother and one sister
- Also recruited by Utah, Gonzaga, Utah State, Cal Berkeley, Washington State, Penn State and Santa Clara
- Played for Craig Drury at Provo High School where he helped lead the Bulldogs to state titles as a sophomore and junior and a second-place finish as a senior
- Named first-team all-state by the Salt Lake Tribune and Deseret News and to the Long Beach Press-Telegram Best in the West Second Team as a senior

2011-12 GAME-BY-GAME

	2011-12 Ur	AIVIE-D	1-6		<u> </u>																				
_	Opponent	Date	GS	Min	FG	FGA	Pct	3FG	FGA	Pct	FT	FTA	Pct	0ff	Def	TR	Avg	PF	F0	Α	T0	Blk	Stl	Pts	Avg
	at Utah State	11/11/11	*	24	4	10	.400	0	0	.000	5	9	.556	2	3	5	5.0	3	0	1	3	1	2	13	13.0
	BYU-HAWAII	11/15/11	*	28	10	13	.769	0	0	.000	5	6	.833	3	6	9	7.0	3	0	3	5	2	1	25	19.0
	LONGWOOD	11/18/11	*	20	1	3	.333	0	0	.000	0	0	.000	2	2	4	6.0	3	0	4	5	0	0	2	13.3
	PRAIRIE VIEW A&M	11/22/11	*	26	4	8	.500	0	0	.000	5	6	.833	3	5	8	6.5	3	0	3	4	2	1	13	13.3
	vs Nevada	11/25/11	*	25	4	8	.500	0	0	.000	2	2	1.000	0	3	3	5.8	5	1	4	0	1	0	10	12.6
	vs Wisconsin	11/26/11	*	30	4	10	.400	0	0	.000	1	1	1.000	0	4	4	5.5	2	0	1	4	0	3	9	12.0
	vs Northern Arizona	11/30/11	*	28	6	9	.667	0	0	.000	2	2	1.000	2	7	9	6.0	1	0	3	0	0	1	14	12.3
	vs Oregon	12/03/11	*	20	2	10	.200	0	0	.000	2	2	1.000	1	4	5	5.9	5	1	2	1	1	0	6	11.5
	WEBER STATE	12/07/11	*	22	5	11	.455	0	0	.000	1	1	1.000	3	6	9	6.2	4	0	0	2	3	1	11	11.4
	at Utah	12/10/11	*	25	1	4	.250	0	0	.000	1	2	.500	3	6	9	6.5	3	0	1	1	1	1	3	10.6
	BAYLOR	12/17/11	*	36	6	15	.400	0	1	.000	6	9	.667	5	8	13	7.1	3	0	1	1	1	1	18	11.3
	BUFFAL0	12/20/11	*	22	1	3	.333	0	0	.000	0	2	.000	3	1	4	6.8	3	0	1	0	2	1	2	10.5
_	Totals		12	306	48	104	.462	0	1	.000	30	42	.714	27	55	82	6.8	38	2	24	26	14	12	126	10.5

11-12 SEASON HIGHSPoints: 25, BYU-Hawaii — 11/15/11

Points: 25, BYU-Hawaii — 11/15/11

Points 1st half: 14, BYU-Hawaii — 11/15/11

Points 2nd half: 13 at Utah State — 11/11/11

Rebounds: 13, Baylor — 12/17/11

Assists: 4, Longwood — 11/18/11, vs. Nevada — 11/25/11

Steals: 3 vs. Wisconsin — 11/26/11

Blocks: 3, Weber State — 12/7/11

FG made: 10, BYU-Hawaii — 11/15/11

FG attempts: 15, Baylor — 12/17/11

FG attempts: 1, Baylor — 12/17/11

FT made: 6, Baylor — 12/17/11

FT attempts: 9 at Utah State — 11/11/11, Baylor — 12/17/11

CAREER HIGHS

Points: 25, BYU-Hawaii -11/15/11 Rebounds: 15, Colorado State -02/23/11 Assists: 6, at Air Force -02/09/11 Steals: 3, Utah -02/12/11, vs. Wisconsin -11/26/11 Blocks: 3, four times, last, Weber State -12/7/11 FG made: 10, BYU-Hawaii -11/15/11 FG attempts: 15, at Wyoning Cowboys -02/02/11, Baylor -12/17/11

FG attempts: 15, at wyoming cowooys — 02/02/11, Baylor — 12/11/
3FG made: —

3FG attempts: 1, Utah - 01/30/10, Baylor - 12/17/11 FT made: 12, Colorado State - 02/23/11 FT attempts: 16, Colorado State - 02/23/11

MISCELLANEOUS

	11-12	Career
Double-Figure Pts:	7 (5-2)	33 (29-4)
20-plus Pts:	1 (1-0)	4 (4-0)
Double-Figure Reb:	1 (0-1)	5 (4-1)
Double-Doubles:	1 (0-1)	5 (4-1)
3-plus Steals:	1 (0-1)	2 (1-1)
3-plus Blocks:	1 (1-0)	4 (4-0)
3-plus 3-point FGs:	0 (0-0)	0 (0-0)
Scoring Leader:	2 (1-1)	3 (2-1)
Rebound Leader:	5 (4-1)	19 (16-3)
Assist Leader:	1 (1-0)	3 (3-0)

CAREER STATISTICS (ALL GAMES)

Year	GP	GS	Min	Avg	FG	FGA	Pct	3FG	FGA	Pct	FT	FTA	Pct	Off	Def	TR	Avg	PF	F0	Α	TO	Blk	Stl	Pts	Avg
2009-10	35	1	474	13.5	69	128	.539	0	1	.000	50	88	.568	30	74	104	3.0	91	1	9	47	14	13	188	5.4
2010-11	29	26	721	24.9	115	219	.525	0	0	.000	93	138	.674	63	117	180	6.2	90	4	43	44	27	20	323	11.1
2011-12	12	12	306	25.5	48	104	.462	0	1	.000	30	42	.714	27	55	82	6.8	38	2	24	26	14	12	126	10.5
TOTAL	76	30	1501	10 2	232	451	51/	0	2	000	173	268	646	120	246	366	/ R	210	7	76	117	55	45	637	2/

Year	GP	GS	Min	Avg	FG	FGA	Pct	3FG	FGA	Pct	FT	FTA	Pct	Off	Def	TR	Avg	PF	FO	Α	TO	Blk	Stl	Pts	Avg
2009-10	15	0	187	12.5	29	63	.460	0	1	.000	22	41	.537	13	35	48	3.2	35	0	3	21	5	6	80	5.3
2010-11	14	14	395	28.2	54	111	.486	0	0	.000	51	74	.689	30	72	102	7.3	46	2	29	25	16	13	159	11.4
TOTAL	29	14	582	20.1	83	174	.477	0	1	.000	73	115	.635	43	107	150	5.2	81	2	32	46	21	19	239	8.2





1 — CHARLES ABOUO
6-5 • 215 • Senior • Guard/Forward
Abidjan, Cote d'Ivoire (Brewster Academy)

ABOUO NOTES

Last time Out

· Posted 8 points, 6 rebounds, 4 asissts and 2 steals vs. Buffalo

In 2011-12

- · Has started every game and scored in double figures seven times
- Averages 12.3 points, 7.3 rebounds, 2.8 assists and 1.3 steals
- Narrowly missed another double-double vs. Baylor (17 points, 9 rebounds)
- Posted 19 points on 6 of 9 shooting and added a career-best 16 rebounds, 4 assists and 2 blocks against Longwood
- · Scored a season-high 22 points, tied a career high with four 3s and added 8 boards, 4 assists and 3 steals against Nevada
- 50.0 percent FG shooting and 50.0 percent 3-point FG shooting

Other

Totals

- Parents are Ernest and Yvonne Abouo
- Played for the Utah Pump and Run AAU team with BYU players Chris Collinsworth and Nick Martineau
- · Also recruited by San Diego State, Wichita State, Utah State, Loyola, Montana, Tulsa and Virginia Commonwealth
- Played for the Cote d'Ivoire Senior National Team during the summers of 2009 and 2010
 Played in the 2010 World Championships in Turkey with the Cote d'Ivoire National Team.
- Helped Brewster Academy (Wolfeboro, N.H.) set a school record with a 31-4 overall record in 2007-08

2011-12 GAME-BY-GAME Opponent Date GS Min FG FGA Pct 3FG FGA Pct FT FTA Pct Off Def TR Avg PF F0 A TO BIK Pts Αvg 11/11/11 * 36 4 6 667 at Utah State 3 5 600 5 7 .714 3 3 6 6.0 4 n 3 3 n 16 16.0 BYU-HAWAII 11/15/11 * 20 .250 0 .000 .400 4 10.0 LONGWOOD 11/18/11 * 27 667 667 8 .625 11 0 19 6 9 2 3 5 5 16 93 0 0 13.0 1 PRAIRIE VIEW A&M 11/22/11 * 24 4 6 .667 2 3 .667 3 5 .600 5 7 8.8 n 0 3 1 13 13.0 11/25/11 * 38 vs Nevada 8 12 .667 4 5 .800 2 2 1.000 6 8 8.6 5 22 14.8 11/26/11 * 34 .000 2 1.000 vs Wisconsin 2 6 .333 0 2 2 1 3 4 7.8 3 0 2 4 6 133 vs Northern Arizona 11/30/11 * 14 8 .375 .333 2 2 1.000 3 1 3 7.1 127 12/03/11 * 31 0 000 3 15 200 2 6 333 n 5 12 7.8 0 3 8 12 1 vs Oregon 1 0 12/07/11 * 23 WEBER STATE 6 10 .600 3 4 .750 0 1 .000 0 4 7.3 0 0 12.4 at Utah 12/10/11 * 25 4 6 .667 1 2 .500 2 2 1.000 2 4 6 7.2 3 0 0 2 11 12.3 12/17/11 * 22 7 10 2 BAYL OR .700 1 4 .250 2 1.000 6 3 9 7.4 4 0 2 5 1 0 17 12 7 12/20/11 * 24 **BUFFALO** 3 10 .300 1 3 333 1 2 500 6 7.3

12 318 51 102 .500 20 40 .500 26 38 .684 28 59 87 7.3 30 0 33 32 5 15 148

11-12 SEASON HIGHS

Points: 22, vs Nevada — 11/25/11
Points 1st half: 7, three times, last, vs. NAU — 11/30/11
Points 2nd half: 16 vs. Nevada — 11/25/11
Rebounds: 16, Longwood — 11/18/11
Rebounds: 16, Longwood — 11/18/11
Steals: 3, BYU-Hawaii — 11/15/11, vs. Nevada — 11/25/11
Blocks: 2 Longwood — 11/18/11
FG made: 8 vs. Nevada — 11/25/11
FG attempts: 15. vs. Oregon — 12/3/11
3FG made: 4 vs. Nevada — 11/25/11
3FG attempts: 6, vs. Oregon — 12/3/11
FT made: 5 at Utah State — 11/11/11, Longwood — 11/18/11
FT attempts: 8 Longwood — 11/18/11

CAREER HIGHS

Points: 25, Wyoming — 03/05/11
Rebounds: 16, Longwood — 11/18/11
Assists: 4, five times, last, Buffalo — 12/20/11
Steals: 3, three times, last, vs. Nevada — 11/25/11
Blocks: 2, Colorado State — 02/23/11; Longwood — 11/18/11
FG made: 9, Wyoming — 03/05/11
FG attempts: 15, vs. Oregon — 12/3/11
3FG made: 4, at SDSU — 02/26/11; vs. Nevada — 11-25-11
3FG attempts: 6, Utah State — 11/17/10, vs. Oregon — 12/3/11
FT made: 7, vs. Arizona — 12/11/10
FT attempts: 10, vs. Arizona — 12/11/10

MISCELLANEOUS

	10-11	Career
Double-Figure Pts:	7 (5-2)	21 (18-3)
20-plus Pts:	0 (0-0)	3 (3-0)
Double-Figure Reb:	2 (2-0)	4 (4-0)
Double-Doubles:	1 (1-0)	2 (2-0)
3-plus Steals:	2 (2-0)	3 (3-0)
3-plus Blocks:	0 (0-0)	0 (0-0)
3-plus 3-point FGs:	3 (2-1)	5 (4-1)
Scoring Leader:	2 (2-0)	2 (2-0)
Rebound Leader:	3 (2-1)	12 (11-1)
Assist Leader:	1 (1-0)	2 (2-0)

CAREER STATISTICS (ALL GAMES)

ı	Year	GP	GS	Min	Avg	FG	FGA	Pct	3FG	FGA	Pct	FT	FTA	Pct	Off	Def	TR	Avg	PF	FO	Α	TO	Blk	Stl	Pts	Avg
ı	2008-09	33	1	354	10.7	30	75	.400	9	21	.429	27	42	.643	13	49	62	1.9	33	1	13	22	3	9	96	2.9
ı	2009-10	36	2	464	12.9	57	122	.467	11	27	.407	39	55	.709	40	70	110	3.1	56	1	31	29	9	19	164	4.6
ı	2010-11	37	22	772	20.9	88	212	.415	24	83	.289	68	90	.756	52	127	179	4.8	83	2	30	40	11	29	268	7.2
	2011-12	12	12	318	26.5	51	102	.500	20	40	.500	26	38	.684	28	59	87	7.3	30	0	33	32	5	15	148	12.3
ı	TOTAL	118	37	1908	16.2	226	511	.442	64	171	.374	160	225	.711	133	305	438	3.7	202	4	107	123	28	72	676	5.7

Year	GP	GS	Min	Avg	FG	FGA	Pct	3FG	FGA	Pct	FT	FTA	Pct	Off	Def	TR	Avg	PF	FO	Α	TO	Blk	Stl	Pts	Avg
2008-09	16	1	137	8.6	14	34	.412	5	10	.500	5	11	.455	4	16	20	1.3	14	0	3	7	1	2	38	2.4
2009-10	16	0	220	13.8	31	61	.508	5	13	.385	14	19	.737	21	38	59	3.7	25	0	17	10	5	10	81	5.1
2010-11	16	7	333	20.8	46	96	.479	14	36	.389	29	40	.725	19	49	68	4.3	40	0	8	13	5	15	135	8.4
TOTAL	48	8	690	14.4	91	191	.476	24	59	.407	48	70	.686	44	103	147	3.1	79	0	28	30	11	27	254	5.3



bio on BYUcougars.com



11-12 SEASON/CAREER HIGHS

2 — CRAIG CUSICK 6-2 • 185 • Junior • Guard Orem, Utah (Utah)

Points: 10, at Utah — 12/10/11

Points: 1st half: 5, BYU-Hawaii — 11/15/11

Points: 2nd half: 7, at Utah — 12/10/11

Rebounds: 3, three times, last, at Utah — 12/10/11

Assists: 8, Weber State — 12/7/11

Steals: 1, six times, last, Weber State — 12/7/11

Blocks: ——

FG made: 2, BYU-Hawaii — 11/15/11, at Utah — 12/10/11

FG attempts: 5, BYU-Hawaii — 11/15/11, at Utah — 12/10/11

CUSICK NOTES

Last time Out

• Had 3 assists in 13 minutes vs. Buffalo

In 2011-12

- Has played in every game of the season and started three
- Averages 2.5 points, 1.3 rebounds and 2.6 assists
- Scored career-high 10 points at Utah with two 3-pointers
- Career-high 8 assists vs. Weber State and followed up with 6 at Utah
- Hit first 3-pointer of career vs. BYU-Hawaii

Other

- A member of the BYU practice squad in 2010-11
- Parents are Randy and Debbie Cusick
- · Named first-team all-state by the Salt Lake Tribune as a junior and senior
- Named first-team all-state by the Deseret News as a senior and second team as a junior
- Leading scorer in 4A and 5A in 2005-06
- Averaged 22 points, 6.5 rebounds and 5 assists per game as a senior
- Orem High School's all-time leading scorer
- Led Orem to the state tournament semifinals in 2005 and 2006

2011-12 GAME-BY-GAME

| 2011-12 G | 4IVI E-D | 1 - C | a/AIV | | | | |
 |

 | | |

 | | | | | | |
 | | | | | |
|---------------------|---|---|---|---|---|--|---
--
--
--
---|---|--
--
--|--|---
---|--|---|---|--|--|---
---|--|--|
| Opponent | Date | GS | Min | FG | FGA | Pct | 3FG | FGA
 | Pct

 | FT | FTA | Pct

 | 0ff | Def | TR | Avg | PF | F0 | Α
 | T0 | Blk | Stl | Pts | Avg |
| at Utah State | 11/11/11 | | 9 | 0 | 0 | .000 | 0 | 0
 | .000

 | 2 | 2 | 1.000

 | 0 | 0 | 0 | 0.0 | 1 | 0 | 1
 | 0 | 0 | 1 | 2 | 2.0 |
| BYU-HAWAII | 11/15/11 | | 23 | 2 | 5 | .400 | 1 | 4
 | .250

 | 1 | 2 | .500

 | 0 | 3 | 3 | 1.5 | 1 | 0 | 0
 | 0 | 0 | 1 | 6 | 4.0 |
| LONGWOOD | 11/18/11 | * | 16 | 1 | 3 | .333 | 1 | 3
 | .333

 | 0 | 0 | .000

 | 0 | 2 | 2 | 1.7 | 3 | 0 | 1
 | 0 | 0 | 0 | 3 | 3.7 |
| PRAIRIE VIEW A&M | 11/22/11 | * | 19 | 1 | 2 | .500 | 1 | 2
 | .500

 | 0 | 0 | .000

 | 0 | 3 | 3 | 2.0 | 0 | 0 | 2
 | 0 | 0 | 0 | 3 | 3.5 |
| vs Nevada | 11/25/11 | | 2 | 0 | 0 | .000 | 0 | 0
 | .000

 | 0 | 1 | .000

 | 0 | 0 | 0 | 1.6 | 0 | 0 | 0
 | 0 | 0 | 1 | 0 | 2.8 |
| vs Wisconsin | 11/26/11 | | 20 | 1 | 1 | 1.000 | 0 | 0
 | .000

 | 0 | 0 | .000

 | 1 | 0 | 1 | 1.5 | 3 | 0 | 4
 | 1 | 0 | 1 | 2 | 2.7 |
| vs Northern Arizona | 11/30/11 | | 13 | 1 | 3 | .333 | 0 | 2
 | .000

 | 0 | 0 | .000

 | 0 | 1 | 1 | 1.4 | 0 | 0 | 2
 | 2 | 0 | 1 | 2 | 2.6 |
| vs Oregon | 12/03/11 | | 3 | 0 | 0 | .000 | 0 | 0
 | .000

 | 0 | 0 | .000

 | 0 | 1 | 1 | 1.4 | 0 | 0 | 0
 | 0 | 0 | 0 | 0 | 2.3 |
| WEBER STATE | 12/07/11 | | 21 | 0 | 1 | .000 | 0 | 0
 | .000

 | 0 | 0 | .000

 | 0 | 2 | 2 | 1.4 | 4 | 0 | 8
 | 0 | 0 | 1 | 0 | 2.0 |
| at Utah | 12/10/11 | | 28 | 2 | 5 | .400 | 2 | 4
 | .500

 | 4 | 5 | .800

 | 0 | 3 | 3 | 1.6 | 3 | 0 | 6
 | 2 | 0 | 0 | 10 | 2.8 |
| BAYLOR | 12/17/11 | * | 18 | 1 | 3 | .333 | 0 | 2
 | .000

 | 0 | 0 | .000

 | 0 | 0 | 0 | 1.5 | 1 | 0 | 4
 | 1 | 0 | 0 | 2 | 2.7 |
| BUFFALO | 12/20/11 | | 13 | 0 | 1 | .000 | 0 | 1
 | .000

 | 0 | 0 | .000

 | 0 | 0 | 0 | 1.3 | 1 | 0 | 3
 | 1 | 0 | 0 | 0 | 2.5 |
| | | | | | | | |
 |

 | | |

 | | | | | | |
 | | | | | |
| Totals | | 3 | 185 | 9 | 24 | .375 | 5 | 18
 | .278

 | 7 | 10 | .700

 | 1 | 15 | 16 | 1.3 | 17 | 0 | 31
 | 7 | 0 | 6 | 30 | 2.5 |
| | Opponent at Utah State BYU-HAWAII LONGWOOD PRAIRIE VIEW A&M vs Nevada vs Wisconsin vs Northern Arizona vs Oregon WEBER STATE at Utah BAYLOR BUFFALO | Opponent Date at Utah State 11/11/11 BYU-HAWAII 11/15/11 LONGWOOD 11/18/11 PRAIRIE VIEW A&M 11/22/11 vs Nevada 11/25/11 vs Wisconsin 11/26/11 vs Orthern Arizona 11/20/11 vs Oregon 12/03/11 WEBER STATE 12/07/11 at Utah 12/10/11 BAYLOR 12/17/11 BUFFALO 12/20/11 | Opponent Date GS at Utah State 11/11/11 BYU-HAWAII 11/15/11 LONGWOOD 11/18/11 PRAIRIE VIEW A&M 11/22/11 vs Nevada 11/25/11 vs Wisconsin 11/26/11 vs Northern Arizona 11/30/11 vs Oregon 12/03/11 WEBER STATE 12/07/11 at Utah 12/10/11 BAYLOR 12/17/11 BUFFALO 12/20/11 | Opponent Date of the part | Opponent Date of the part | Opponent Date of the control of the contr | Opponent Date of the part | Opponent Date of the control of the contr | Opponent Date GS Min FG FGA PCt 3FG FG FGA at Utah State 11/11/11 9 0 0 .000 0 0 BYU-HAWAII 11/15/11 23 2 5 .400 1 4 LONGWOOD 11/18/11 * 16 1 3 .333 1 3 PRAIRIE VIEW A&M 11/22/11 * 19 1 2 .500 1 2 vs Nevada 11/25/11 2 0 0 .000 0 0 vs Wisconsin 11/26/11 20 1 1 1.000 0 0 vs Northern Arizona 11/30/11 13 3 3.333 0 2 vs Oregon 12/03/11 3 0 0.000 0 0 wBERR STATE 12/07/11 21 0 1 .000 0 0 at Utah 12/10/11 * 18 1 3 .333 0 2 <td>Opponent Date GS Min FG FGA FGA Pct 3FG FGA Pct at Utah State 11/11/11 9 0 0 .000 0 .000 BYU-HAWAII 11/15/11 23 2 5 .400 1 4 .250 LONGWOOD 11/18/11 * 16 1 3 .333 1 3 .333 PRAIRIE VIEW A&M 11/22/11 * 19 1 2 .500 1 2 .500 vs Nevada 11/25/11 2 0 0 .000 0 .000 vs Wisconsin 11/26/11 20 1 1 1.000 0 .000 vs Northern Arizona 11/30/11 1 3 3.333 0 2 .000 vs Oregon 12/03/11 3 0 0 0.000 0 .000 ws BERS STATE 12/07/11 21 0 1 .000 0 0 .000 BAYLOR 12/17/11 * 18</td> <td>Opponent Date GS Min FG FGA Pct SFG 3FG FGA Pct PC PC FT P</td> <td>Opponent Date GS Min FG FGA Pct 3FG FGA Pct FT FTA at Utah State 11/11/11 9 0 0 .000 0 .000 2 2 BYU-HAWAII 11/15/11 23 2 5 .400 1 4 .250 1 2 LONGWOOD 11/18/11 * 16 1 3 .333 1 3 .333 0 <t< td=""><td>Opponent Date GS Min FG FGA Pct 3FG FGA Pct 7F FTA Pct 8T FT FTA Pct 8T FTA Pct 8T FT FTA Pct 1000 C 2 2 2 1.000 2 2 2 1.000 2 2 2 1.000 2 2 2 1.000 2 2 1.000</td><td>Opponent Date GS Min FG FGA PCt 3FG FGA PCt V 3FG PCD V 3FG FGA PCT V 3FG PCD V 3FG</td><td>Opponent Date of State GS Min of Min</td><td>Opponent Date GS Min FG FGA PCt STG 3FG FGA PCt PCT PCT PCT FT FTA PCt PCT PCT PCT PCT PCT PCT PCT PCT PCT PCT PCT PCT PCT PCT PCT</td><td>Opponent Date GS Min FG FGA PCt 3FG PCA DCT 3FG PCA DCT 3FG PCA DCT 3FG DCT 3FG</td><td>Opponent Date of Same of Same</td><td>Opponent Date GS Min FG FGA Pct 3FG Pct 3FG Pct 0.00 FG FGA Pct 0.00 PC FGA Pct 0.00 DCD 0.00</td><td>Opponent Date GS Min FG FGA Pct 3FG FGA Pct 3FG FGA Pct FT FTA Pct 0ff Def Def TR Avg PF FO A at Utah State 11/11/11 9 0 0.000 0 0.000 2 2 1.000 <</td><td>Opponent Date GS Min FG FGA Pct SFG 3FG FGA Pct Pct SFG Pct SFG</td><td>Opponent Date GS Min FG FGA Pct 3FG Pct 3</td><td>Opponent Date GS Min FG FGA Pct 3FG FGA Pct 0.00 FG FGA Pct 0.00 Pct 0.0</td><td>Opponent Date GS Min FG FGA Pct 3FG FGA Pct 3FG FGA Pct 5FG FT FTA Pct 0ff Def 0f Def TR Avg PF FO A A TO BIK StI Pts at Utah State at Utah State 11/11/11 9 0 0 0 0 0 2 2 1,000 <t< td=""></t<></td></t<></td> | Opponent Date GS Min FG FGA FGA Pct 3FG FGA Pct at Utah State 11/11/11 9 0 0 .000 0 .000 BYU-HAWAII 11/15/11 23 2 5 .400 1 4 .250 LONGWOOD 11/18/11 * 16 1 3 .333 1 3 .333 PRAIRIE VIEW A&M 11/22/11 * 19 1 2 .500 1 2 .500 vs Nevada 11/25/11 2 0 0 .000 0 .000 vs Wisconsin 11/26/11 20 1 1 1.000 0 .000 vs Northern Arizona 11/30/11 1 3 3.333 0 2 .000 vs Oregon 12/03/11 3 0 0 0.000 0 .000 ws BERS STATE 12/07/11 21 0 1 .000 0 0 .000 BAYLOR 12/17/11 * 18 | Opponent Date GS Min FG FGA Pct SFG 3FG FGA Pct PC PC FT P | Opponent Date GS Min FG FGA Pct 3FG FGA Pct FT FTA at Utah State 11/11/11 9 0 0 .000 0 .000 2 2 BYU-HAWAII 11/15/11 23 2 5 .400 1 4 .250 1 2 LONGWOOD 11/18/11 * 16 1 3 .333 1 3 .333 0 <t< td=""><td>Opponent Date GS Min FG FGA Pct 3FG FGA Pct 7F FTA Pct 8T FT FTA Pct 8T FTA Pct 8T FT FTA Pct 1000 C 2 2 2 1.000 2 2 2 1.000 2 2 2 1.000 2 2 2 1.000 2 2 1.000</td><td>Opponent Date GS Min FG FGA PCt 3FG FGA PCt V 3FG PCD V 3FG FGA PCT V 3FG PCD V 3FG</td><td>Opponent Date of State GS Min of Min</td><td>Opponent Date GS Min FG FGA PCt STG 3FG FGA PCt PCT PCT PCT FT FTA PCt PCT PCT PCT PCT PCT PCT PCT PCT PCT PCT PCT PCT PCT PCT PCT</td><td>Opponent Date GS Min FG FGA PCt 3FG PCA DCT 3FG PCA DCT 3FG PCA DCT 3FG DCT 3FG</td><td>Opponent Date of Same of Same</td><td>Opponent Date GS Min FG FGA Pct 3FG Pct 3FG Pct 0.00 FG FGA Pct 0.00 PC FGA Pct 0.00 DCD 0.00</td><td>Opponent Date GS Min FG FGA Pct 3FG FGA Pct 3FG FGA Pct FT FTA Pct 0ff Def Def TR Avg PF FO A at Utah State 11/11/11 9 0 0.000 0 0.000 2 2 1.000 <</td><td>Opponent Date GS Min FG FGA Pct SFG 3FG FGA Pct Pct SFG Pct SFG</td><td>Opponent Date GS Min FG FGA Pct 3FG Pct 3</td><td>Opponent Date GS Min FG FGA Pct 3FG FGA Pct 0.00 FG FGA Pct 0.00 Pct 0.0</td><td>Opponent Date GS Min FG FGA Pct 3FG FGA Pct 3FG FGA Pct 5FG FT FTA Pct 0ff Def 0f Def TR Avg PF FO A A TO BIK StI Pts at Utah State at Utah State 11/11/11 9 0 0 0 0 0 2 2 1,000 <t< td=""></t<></td></t<> | Opponent Date GS Min FG FGA Pct 3FG FGA Pct 7F FTA Pct 8T FT FTA Pct 8T FTA Pct 8T FT FTA Pct 1000 C 2 2 2 1.000 2 2 2 1.000 2 2 2 1.000 2 2 2 1.000 2 2 1.000 | Opponent Date GS Min FG FGA PCt 3FG FGA PCt V 3FG PCD V 3FG FGA PCT V 3FG PCD V 3FG | Opponent Date of State GS Min of Min | Opponent Date GS Min FG FGA PCt STG 3FG FGA PCt PCT PCT PCT FT FTA PCt PCT PCT PCT PCT PCT PCT PCT PCT PCT PCT PCT PCT PCT PCT PCT | Opponent Date GS Min FG FGA PCt 3FG PCA DCT 3FG PCA DCT 3FG PCA DCT 3FG DCT 3FG | Opponent Date of Same | Opponent Date GS Min FG FGA Pct 3FG Pct 3FG Pct 0.00 FG FGA Pct 0.00 PC FGA Pct 0.00 DCD 0.00 | Opponent Date GS Min FG FGA Pct 3FG FGA Pct 3FG FGA Pct FT FTA Pct 0ff Def Def TR Avg PF FO A at Utah State 11/11/11 9 0 0.000 0 0.000 2 2 1.000 < | Opponent Date GS Min FG FGA Pct SFG 3FG FGA Pct Pct SFG Pct SFG | Opponent Date GS Min FG FGA Pct 3FG Pct 3 | Opponent Date GS Min FG FGA Pct 3FG FGA Pct 0.00 FG FGA Pct 0.00 Pct 0.0 | Opponent Date GS Min FG FGA Pct 3FG FGA Pct 3FG FGA Pct 5FG FT FTA Pct 0ff Def 0f Def TR Avg PF FO A A TO BIK StI Pts at Utah State at Utah State 11/11/11 9 0 0 0 0 0 2 2 1,000 0 <t< td=""></t<> |

FT attempts: 5, at Utah – 12/10/11 MISCELLANEOUS

3FG made: 2, at Utah -12/10/11

FT made: 4, at Utah — 12/10/11

	11-12	Career
Double-Figure Pts:	1 (1-0)	1 (1-0)
20-plus Pts:	0 (0-0)	0 (0-0)
Double-Figure Reb:	0 (0-0)	0 (0-0)
Double-Doubles:	0 (0-0)	0 (0-0)
3-plus Steals:	0 (0-0)	0 (0-0)
3-plus Blocks:	0 (0-0)	0 (0-0)
3-plus 3-point FGs:	0 (0-0)	0 (0-0)
Scoring Leader:	0 (0-0)	0 (0-0)
Rebound Leader:	0 (0-0)	0 (0-0)
Assist Leader:	4 (2-2)	4 (2-2)

3FG attempts: 4, BYU-Hawaii - 11/15/11, at Utah - 12/10/11

CAREER	STA'	TIST	ics ((ALL (GAM	ES)																			
Year	GP	GS	Min	Avg	FG	FGA	Pct	3FG	FGA	Pct	FT	FTA	Pct	Off	Def	TR	Avg	PF	F0	Α	TO	Blk	Stl	Pts	Avg
2011-12	12	3	185	15.4	9	24	.375	5	18	.278	7	10	.700	1	15	16	1.3	17	0	31	7	0	6	30	2.5
TOTAL	12	3	185	15.4	9	24	.375	5	18	.278	7	10	.700	1	15	16	1.3	17	0	31	7	0	6	30	2.5



Click/scan for Collinsworth on BYUcougars.com



5 — CHRIS COLLINSWORTH
6-9 • 235 • Sophomore • Forward
Provo, Utah (Provo HS)

COLLINSWORTH NOTES

Last time Out

· Did not play vs. Buffalo

In 2011-12

- · Played in first two games of 2011-12 season
- · Has missed the last nine games because of a knee injury

Other

- Parents are Jeff and Alisa and has two sisters and two brothers, brother Kyle played as a freshman for BYU in 2010-11 and is currently serving a mission in Russia
- · Served a mission for The Church of Jesus Christ of Latter-day Saints in Australia
- Named the 2007 Gatorade Utah Boys' Basketball Player of the Year and helped Provo win the state title with 27 points in the title game
- As a senior was first-team all-state and received Deseret News 4A and All-Valley MVP honors
- Averaged 16.6 points and 12 rebounds per game despite playing most of the season with a fracture in his right index finger
- Averaged 14.1 points, 6.5 rebounds and 3.3 assists per game to go along with 38 steals and 28 blocks as a junior

IS

2011-12 GAME-BY-GAME

		<u> </u>	** ***																					
Opponent	Date	GS	Min	FG	FGA	Pct	3FG	FGA	Pct	FT	FTA	Pct	0ff	Def	TR	Avg	PF	F0	A	T0	Blk	Stl	Pts	Avg
at Utah State	11/11/11		5	0	1	.000	0	1	.000	0	0	.000	0	0	0	0.0	3	0	1	2	0	0	0	0.0
BYU-HAWAII	11/15/11		7	0	1	.000	0	0	.000	0	0	.000	0	1	1	0.5	0	0	0	1	1	0	0	0.0
LONGWOOD	11/18/11	- 1	DNP																					
PRAIRIE VIEW A&M	11/22/11	- 1	DNP																					
vs. Nevada	11/25/11	- 1	DNP																					
vs. Wisconsin	11/26/11	- 1	DNP																					
vs. Northern Arizona	11/30/11	- 1	DNP																					
vs. Oregon	12/03/11	- 1	DNP																					
WEBER STATE	12/07/11	- 1	DNP																					
at Utah	12/10/11	- 1	DNP																					
BAYLOR	12/17/11	- 1	DNP																					
BUFFALO	12/20/11	ı	DNP																					
Totals		0	12	0	2	.000	0	1	.000	0	0	.000	0	1	1	0.5	3	0	1	3	1	0	0	0.0

11-12 SEASON HIGHS

Points: —
Points 1st half: —
Points 2nd half: —
Rebounds: 1, BYU-Hawaii — 11/15/11
Assists: 1 at Utah State - 11/11/11
Steals: —
Blocks: 1, BYU-Hawaii — 11/15/11
FG made: —
FG attempts: 1 at Utah State 11/11/11
3FG made: —
3FG attempts: 1 at Utah State - 11/11/11
FT made: —
FT attempts: —

CAREER HIGHS

Points: 15, Chicago State — 11/20/10 Rebounds: 11, at UNLV — 01/15/08 Assists: 3. 4 times

Steals: 2, twice, last vs. Chicago State – 11/20/10 Blocks: 2, 3 times, last vs Colorado State – 03/13/08

FG made: 5, Chicago State $-\,11/20/10$ FG attempts: 8, Chicago State $-\,11/20/10$

3FG made: 1, 7 times 3FG attempts: 3, 4 times

FT made: 7, at Weber State - 12/21/10 FT attempts: 8, at Weber State - 12/21/10

MISCELLANEOUS


	10-11	Career
Double-Figure Pts:	0 (0-0)	4 (4-0)
20-plus Pts:	0 (0-0)	0 (0-0)
Double-Figure Reb:	0 (0-0)	3 (2-1)
Double-Doubles:	0 (0-0)	1 (1-0)
3-plus Steals:	0 (0-0)	0 (0-0)
3-plus Blocks:	0 (0-0)	0 (0-0)
3-plus 3-point FGs:	0 (0-0)	1 (1-0)
Scoring Leader:	0 (0-0)	0 (0-0)
Rebound Leader:	0 (0-0)	11 (8-3)
Assist Leader:	0 (0-0)	1 (0-1)

CAREER STATISTICS (ALL GAMES)

Year	GP	GS	Min	Avg	FG	FGA	Pct	3FG	FGA	Pct	FT	FTA	Pct	Off	Def	TR	Avg	PF	FO	Α	TO	Blk	Stl	Pts	Avg
2007-08	35	6	557	15.9	42	112	.375	6	33	.182	22	51	.431	47	122	169	4.8	53	0	19	32	14	9	112	3.2
2010-11	9	4	147	16.3	16	39	.410	1	8	.125	20	27	.741	16	34	50	5.6	16	1	12	8	0	4	53	5.9
2011-12	2	0	12	6.0	0	2	.000	0	1	.000	0	0	.000	0	1	1	0.5	3	0	1	3	1	0	0	0.0
TOTAL	46	10	716	15.6	58	153	.379	7	42	.167	42	78	.538	63	157	220	4.8	72	1	32	43	15	13	165	3.6

1	Year	GP	GS	Min	Avg	FG	FGA	Pct	3FG	FGA	Pct	FT	FTA	Pct	Off	Def	TR	Avg	PF	FO	Α	TO	Blk	Stl	Pts	Avg
2	2007-08	16	1	242	15.1	20	57	.351	3	15	.200	7	20	.350	23	61	84	5.3	19	0	6	9	5	4	50	3.1
ī	TOTAL	16	1	242	15.1	20	57	.351	3	15	.200	7	20	.350	23	61	84	5.3	19	0	6	9	5	4	50	3.1





10 — MATT CARLINO 6-2 • 175 • Freshman • Guard Scottsdale, Ariz. (Bloomington South HS)

CARLINO NOTES

Last time Out

Posted a double-double vs. Buffalo with 10 points and 11 assists and added 7 rebounds and 3 steals

In 2011-12

- Averaging 14.0 points, 4.0 rebounds, 6.5 assists and 2.0 steals
- Shooting 43.5 percent from the field and 46.2 percent from three
- Posted a double-double vs. Buffalo with 10 points and 11 assists and added 7 rebounds and 3 steals
- Played in first collegiate game vs. Baylor and scored 18 points on 7 of 14 shooting
- Made 4 of 8 treys vs. Baylor

Other

- Redshirted at BYU in 2010-11 after transferring from UCLA
- Parents are Mark and Brett Carlino
- · Has one younger sister, Cate, and one younger brother, Jack
- · Father, Mark, played basketball at Arizona State and uncle Brock Brunkhorst played basketball at Arizona
- · Lists former Utah Jazz great, John Stockton, and New York Yankees' closer Mariano Rivera as his sports heroes
- Led Bloomington South to a 23-1 record while averaging 13.4 points, 5.9 rebounds and 4.3 assists per game
 Led Bloomington South to the 4A State Regional Finals and a No. 1 ranking for much of the season
- Named to Indiana Junior All-Star Team and to All-Conference Indiana Team

2011-12 GAME-BY-GAME

<u> </u>	Opponent	Date	GS	Min	FG	FGA	Pct	3FG	FGA	Pct	FT	FTA	Pct	0ff	Def	TR	Avg	PF	F0	Α	T0	Blk	Stl	Pts	Avg
	at Utah State	11/11/11	- 1	DNP																					
	BYU-HAWAII	11/15/11	- 1	DNP																					
	LONGWOOD	11/18/11	- 1	DNP																					
	PRAIRIE VIEW A&M	11/22/11	- 1	DNP																					
	vs. Nevada	11/25/11	- 1	DNP																					
	vs. Wisconsin	11/26/11	- 1	DNP																					
	vs. Northern Arizona	11/30/11	- 1	DNP																					
	vs. Oregon	12/03/11	- 1	DNP																					
	WEBER STATE	12/07/11	- 1	DNP																					
	at Utah	12/10/11	- 1	DNP																					
	BAYLOR	12/17/11		24	7	14	.500	4	8	.500	0	0	.000	0	1	1	1.0	4	0	2	4	1	1	18	18.0
	BUFFAL0	12/20/11	*	29	3	9	.333	2	5	.400	2	2	1.000	1	6	7	4.0	3	0	11	5	0	3	10	14.0
_	Totals		1	53	10	23	.435	6	13	.462	2	2	1.000	1	7	8	4.0	7	0	13	9	1	4	28	14.0

11-12 SEASON/CAREER HIGHS

Points: 18, Baylor 12/17/11
Points 1st half: 3, Baylor $-$ 12/17/11
Points 2nd half: 15, Baylor — 12/17/11
Rebounds: 7, Buffalo 12/20/11
Assists: 11, Buffalo 12/20/11
Steals: 3, Buffalo – 12/20/11
Blocks: 1, Baylor 12/17/11
FG made: 7, Baylor 12/17/11
FG attempts: 14, Baylor 12/17/11
3FG made: 4, Baylor 12/17/11
3FG attempts: 8, Baylor 12/17/11
FT made: 2, Buffalo – 12/20/11
FT attempts: 2, Buffalo – 12/20/11

MISCELLANEOUS


	11-12	Galeei
Double-Figure Pts:	2 (1-1)	2 (1-1)
20-plus Pts:	0 (0-0)	0 (0-0)
Double-Figure Reb:	0 (0-0)	0 (0-0)
Double-Doubles:	1 (1-0)	1 (1-0)
3-plus Steals:	1 (1-0)	1 (1-0)
3-plus Blocks:	0 (0-0)	0 (0-0)
3-plus 3-point FGs:	1 (0-1)	1 (0-1)
Scoring Leader:	1 (0-1)	1 (0-1)
Rebound Leader:	0 (0-0)	0 (0-0)
Assist Leader:	1 (1-0)	1 (1-0)

11 12

CAREER	STA	TIST	ICS (ALL (GAM	ES)																			
Year	GP	GS	Min	Avg	FG	FGA	Pct	3FG	FGA	Pct	FT	FTA	Pct	Off	Def	TR	Avg	PF	FO	Α	TO	Blk	Stl	Pts	Avg
2011-12	2	1	53	26.5	10	23	.435	6	13	.462	2	2 1	.000	1	7	8	4.0	7	0	13	9	1	4	28	14.0
TOTAL	2	1	53	26.5	10	23	.435	6	13	.462	2	2 1	.000	1	7	8	4.0	7	0	13	9	1	4	28	14.0



Click/scan for Sharp's bio on BYUcougars.com



12 — JOSH SHARP 6-7 • 185 • Freshman • Forward Highland, Utah (Utah)

SHARP NOTES

Last time Out

Had 4 points and 1 assist vs. Buffalo

In 2011-12

- Has played in 10 of 12 games this year
- Has had at least 1 offensive rebound in six games
- Averages 1.9 points and 2.3 rebounds
- Knocked down first career 3-pointer vs. Prairie View A&M
- 53.3 percent FG shooting

Other

- · Parents are Joe and Debbie Sharp
- Served a mission for The Church of Jesus Christ of Latter-day Saints in Houston
- Played for Quincy Lewis at Lone Peak High School
- Helped the Knights to back-to-back state titles in 2007-08
- Named first-team all-state by the Deseret News and Salt Lake Tribune
- A team captain as a senior
- Averaged 13.5 points and 6.3 rebounds as a senior
- Redshirted the 2008-09 season at Utah

2011-12 GAME-BY-GAME

_	<u> 2011-12 G</u>	VINIE-R	<u>Y-GAN</u>	/IE_																				
5	Opponent	Date	GS Min	FG	FGA	Pct	3FG	FGA	Pct	FT	FTA	Pct	0ff	Def	TR	Avg	PF	F0	Α	T0	Blk	Stl	Pts	Avg
	at Utah State	11/11/11	15	1	4	.250	0	0	.000	0	0	.000	2	2	4	4.0	2	0	0	0	0	0	2	2.0
1	BYU-HAWAII	11/15/11	12	2	3	.667	0	0	.000	1	3	.333	2	4	6	5.0	2	0	1	0	0	1	5	3.5
1	LONGWOOD	11/18/11	17	0	1	.000	0	0	.000	1	2	.500	1	3	4	4.7	3	0	3	1	0	0	1	2.7
	PRAIRIE VIEW A&M	11/22/11	22	2	2	1.000	1	1	1.000	0	0	.000	1	5	6	5.0	2	0	1	1	0	0	5	3.3
	vs Nevada	11/25/11	10	0	0	.000	0	0	.000	0	0	.000	0	1	1	4.2	1	0	0	2	0	0	0	2.6
	vs Wisconsin	11/26/11	1	0	0	.000	0	0	.000	0	0	.000	1	0	1	3.7	0	0	0	0	0	0	0	2.2
	vs Northern Arizona	11/30/11	16	1	2	.500	0	1	.000	0	0	.000	1	0	1	3.3	3	0	2	3	0	0	2	2.1
	vs Oregon	12/03/11	2	0	0	.000	0	0	.000	0	0	.000	0	0	0	2.9	1	0	0	1	0	0	0	1.9
	WEBER STATE	12/07/11	3	0	0	.000	0	0	.000	0	0	.000	0	0	0	2.6	0	0	0	1	0	0	0	1.7
	at Utah	12/10/11	DNP																					
	BAYLOR	12/17/11	DNP																					
	BUFFALO	12/20/11	14	2	3	.667	0	1	.000	0	0	.000	0	0	0	2.3	0	0	1	0	0	0	4	1.9
	Totals		0 112	8	15	533	1	3	333	2	5	400	8	15	23	2.3	14	0	8	9	0	1	19	19

11-12 SEASON/CAREER HIGHS

Points: 5, BYU-Hawaii — 11/15/11
Points 1st half: 4, Buffalo - 12/20/11
Points 2nd half: 5, BYU-Hawaii — 11/15/11, PVAMU — 11/22/11
Rebounds: 6, BYU-Hawaii 11/15/11; PVAMU 11/22/11
Assists: 3, Longwood 11/18/11
Steals: 1, BYU-Hawaii — 11/15/11
Blocks: —
FG made: 2, three times, last, Buffalo - 12/20/11
FG attempts: 4, at Utah State 11/11/11
050 1 1 0 11 11 100 111

To made: 2, time eniles, last, buriari = 12/20/11
FG attempts: 4, at Utah State = 11/11/11
3FG made: 1, Prairie View A&M = 11/22/11
3FG attempts: 1, three times, last, Buffalo = 12/20/11
FT made: 1, BYU-Hawaii = 11/15/11; Longwood = 11/18/11
FT attempts: 3, BYU-Hawaii = 11/15/11

MISCELLANEOUS

	11-12	variou
Double-Figure Pts:	0 (0-0)	0 (0-0)
20-plus Pts:	0 (0-0)	0 (0-0)
Double-Figure Reb:	0 (0-0)	0 (0-0)
Double-Doubles:	0 (0-0)	0 (0-0)
3-plus Steals:	0 (0-0)	0 (0-0)
3-plus Blocks:	0 (0-0)	0 (0-0)
3-plus 3-point FGs:	0 (0-0)	0 (0-0)
Scoring Leader:	0 (0-0)	0 (0-0)
Rebound Leader:	0 (0-0)	0 (0-0)
Assist Leader:	0 (0-0)	0 (0-0)

11 12

CAREER	STA	TIST	ics ((ALL (GAM	ES)																			
Year	GP	GS	Min	Avg	FG	FGA	Pct	3FG	FGA	Pct	FT	FTA	Pct	Off	Def	TR	Avg	PF	FO	Α	TO	Blk	Stl	Pts	Avg
2011-12	10	0	112	11.2	8	15	.533	1	3	.333	2	5	.400	8	15	23	2.3	14	0	8	9	0	1	19	1.9
TOTAL	10	0	112	11.2	8	15	.533	1	3	.333	2	5	.400	8	15	23	2.3	14	0	8	9	0	1	19	1.9





13 — BROCK ZYLSTRA 6-6 • 210 • Junior • Guard La Verne, Calif. (Bonita HS)

ZYLSTRA NOTES

Last time Out

• Scored a career-high 26 points against Buffalo and added 4 assists and 4 steals

In 2011-12

- · Has started every game this season
- Scored a career-high 26 points against Buffalo to go with 4 assists and 4 steals
- · Made a career-high five 3-pointers vs. Northern Arizona
- Averages 9.7 points, 3.4 rebounds, 2.1 assists and 1.3 steals
- Has at least 1 steal in 10 of 11 games
- 46.1 percent FG shooting, 41.8 percent 3pt FG shooting and 84.6 percent FT shooting

Other

- · Parents are Dave and Maxine Zylstra
- Wife's name is Sarah and they have a daughter, Sophia
- Served a mission for The Church of Jesus Christ of Latter-day Saints in New Zealand
- · Recruited by Yale, Harvard, UC Davis, UC Irvine, UC Santa Barbara and Dartmouth
- Averaged 22 points, 12 rebounds, three steals and one block per game as a senior at Bonita HS
 Named first-team All-CIF as both a junior and a senior
- Selected as the Most Valuable Player of the Miramonte League two straight seasons

2011-12 GAME-BY-GAME

ZOII IZ OF			$A \cap I $																					
Opponent	Date	GS	Min	FG	FGA	Pct	3FG	FGA	Pct	FT	FTA	Pct	0ff	Def	TR	Avg	PF	F0	Α	T0	Blk	Stl	Pts	Avg
at Utah State	11/11/11	*	31	1	4	.250	0	3	.000	0	0	.000	0	3	3	3.0	3	0	3	5	0	1	2	2.0
BYU-HAWAII	11/15/11	*	32	3	9	.333	1	4	.250	0	0	.000	3	3	6	4.5	2	0	1	5	0	1	7	4.5
LONGWOOD	11/18/11	*	18	2	5	.400	2	3	.667	0	0	.000	1	0	1	3.3	1	0	1	0	0	1	6	5.0
PRAIRIE VIEW A&M	11/22/11	*	14	2	4	.500	2	4	.500	2	2	1.000	1	3	4	3.5	3	0	1	2	0	1	8	5.8
vs Nevada	11/25/11	*	30	3	7	.429	2	5	.400	0	0	.000	1	1	2	3.2	1	0	2	0	0	1	8	6.2
vs Wisconsin	11/26/11	*	22	2	7	.286	0	4	.000	0	0	.000	1	4	5	3.5	1	0	0	0	0	1	4	5.8
vs Northern Arizona	11/30/11	*	26	8	10	.800	5	6	.833	2	2	1.000	1	2	3	3.4	3	0	1	1	0	1	23	8.3
vs Oregon	12/03/11	*	26	2	6	.333	1	4	.250	2	3	.667	0	0	0	3.0	1	0	3	0	0	2	7	8.1
WEBER STATE	12/07/11	*	27	6	11	.545	3	5	.600	0	0	.000	0	6	6	3.3	1	0	2	0	1	1	15	8.9
at Utah	12/10/11	*	28	2	6	.333	2	5	.400	0	0	.000	1	1	2	3.2	1	0	4	1	0	0	6	8.6
BAYLOR	12/17/11	*	38	1	4	.250	1	2	.500	1	2	.500	0	7	7	3.5	1	0	3	3	0	1	4	8.2
BUFFALO	12/20/11	*	36	9	16	.563	4	10	.400	4	4	1.000	0	2	2	3.4	1	0	4	2	0	4	26	9.7
Totals		12	328	41	89	.461	23	55	.418	11	13	.846	9	32	41	3.4	19	0	25	19	1	15	116	97

11-12 SEASON HIGHS

Points: 26, Buffalo 12/20/11	
Points 1st half: 15, vs. Northern Arizona $-11/30/11$	
Points 2nd half: 12, Buffalo — 12/20/11	
Rebounds: 7, Baylor – 12/17/11	
Assists: 4, at Utah - 12/10/11; Buffalo - 12/20/11	
Steals: 4, Buffalo – 12/20/11	
Blocks: 1, Weber State — 12/7/11	
FG made: 9, Buffalo - 12/20/11	
FG attempts: 16, Buffalo – 12/20/11	
3FG made: 5, vs Northern Arizona 11/30/11	
3FG attempts: 10, Buffalo 12/20/11	
FT made: 4, Buffalo - 12/20/11	
FT attempts: 4, Buffalo - 12/20/11	

CAREER HIGHS

Points: 26, Buffalo – 12/20/11 Rebounds: 7, Baylor – 12/17/11 Assists: 4, at Utah – 12/10/11; Buffalo – 12/20/11 Steals: 4, Buffalo – 12/20/11 Blocks: 1, Weber State – 12/07/11; Wagner – 12/17/09

FG made: 9, Buffalo -12/20/11FG attempts: 16, Buffalo -12/20/113FG made: 5, vs Northern Arizona -11/30/113FG attempts: 10, Buffalo -12/20/11FT made: 4, Buffalo -12/20/11

FT attempts: 4, ENMU -- 01/02/10; Buffalo -- 12/20/11

MISCELLANEOUS

	10-11	Career
Double-Figure Pts:	3 (3-0)	4 (4-0)
20-plus Pts:	2 (2-0)	2 (2-0)
Double-Figure Reb:	0 (0-0)	0 (0-0)
Double-Doubles:	0 (0-0)	0 (0-0)
3-plus Steals:	1 (1-0)	1 (1-0)
3-plus Blocks:	0 (0-0)	0 (0-0)
3-plus 3-point FGs:	3 (3-0)	4 (4-0)
Scoring Leader:	2 (2-0)	2 (2-0)
Rebound Leader:	0 (0-0)	0 (0-0)
Assist Leader:	0 (0-0)	0 (0-0)

CAREER STATISTICS (ALL GAMES)

Year	GP	GS	Min	Avg	FG	FGA	Pct	3FG	FGA	Pct	FT	FTA	Pct	Off	Def	TR	Avg	PF	F0	Α	TO	Blk	Stl	Pts	Avg
2009-10	20	0	63	3.2	7	18	.389	0	3	.000	5	8	.625	2	11	13	0.7	4	0	2	4	1	1	19	1.0
2010-11	29	0	150	5.2	10	32	.313	6	22	.273	7	12	.583	5	19	24	0.8	13	0	9	4	0	8	33	1.1
2011-12	12	12	328	27.3	41	89	.461	23	55	.418	11	13	.846	9	32	41	3.4	19	0	25	19	1	15	116	9.7
TOTAL	61	12	541	8.9	58	139	.417	29	80	.363	23	33	.697	16	62	78	1.3	36	0	36	27	2	24	168	2.8

Year	GP	GS	Min	Avg	FG	FGA	Pct	3FG	FGA	Pct	FT	FTA	Pct	Off	Def	TR	Avg	PF	FO	Α	TO	Blk	Stl	Pts	Avg
2009-10	8	0	24	3.0	3	7	.429	0	1	.000	2	4	.500	1	1	2	0.3	2	0	1	2	0	0	8	1.0
2010-11	11	0	40	3.6	2	7	.286	0	3	.000	3	7	.429	2	5	7	0.6	4	0	2	0	0	2	7	0.6
TOTAL	19	0	64	3.4	5	14	.357	0	4	.000	5	11	.455	3	6	9	0.5	6	0	3	2	0	2	15	8.0



bio on BYUcougars.com



14 — NICK MARTINEAU 6-0 • 170 • Junior • Guard Fruit Heights, Utah (Davis HS)

MARTINEAU NOTES

Last time Out

· Played one minute vs. Buffalo

In 2011-12

- Played 7 minutes vs. Prairie View A&M and tallied 2 rebounds, 2 assists and 1 steal
- Played 2 minutes vs. BYU-Hawaii and scored 1 point (1-2 FT)
- Made one 3-pointer vs. Longwood

Other

- · Parents are Chris and Sherrie and has three brothers and one sister
- · Wife's name is Karli
- Served a mission for The Church of Jesus Christ of Latter-day Saints in Chile
- Also garnered recruiting attention as a wide receiver in football
 Also recruited by Southern Utah, Penn, Columbia, Princeton, Stanford, Air Force, Utah State and Utah
- Averaged 15 points and six assists per game at Davis High School, earning first-team all-state honors as a senior
- Named Salt Lake Tribune second-team all-state and Deseret News third-team all-state his junior season
- Earned first-team all-state accolades as a wide receiver in football
- Honored by the National Football Foundation Hall of Fame

2011-12 GAME-BY-GAME

	TOTT IT OF																							
-	Opponent	Date	GS Min	FG	FGA	Pct	3FG	FGA	Pct	FT	FTA	Pct	Off	Def	TR	Avg	PF	F0	Α	T0	Blk	Stl	Pts	Avg
	at Utah State	11/11/11	DNP																					
	BYU-HAWAII	11/15/11	2	0	0	.000	0	0	.000	1	2	.500	0	0	0	0.0	0	0	0	0	0	0	1	1.0
	LONGWOOD	11/18/11	3	1	1	1.000	1	1	1.000	0	0	.000	0	0	0	0.0	0	0	0	0	0	0	3	2.0
	PRAIRIE VIEW A&M	11/22/11	7	0	0	.000	0	0	.000	0	0	.000	0	2	2	0.7	0	0	2	0	0	1	0	1.3
	vs Nevada	11/25/11	1	0	1	.000	0	0	.000	0	0	.000	0	0	0	0.5	0	0	0	0	0	0	0	1.0
	vs Wisconsin	11/26/11	1	0	0	.000	0	0	.000	0	0	.000	0	0	0	0.4	0	0	0	0	0	0	0	0.8
1	vs Northern Arizona	11/30/11	5	0	1	.000	0	0	.000	0	0	.000	0	0	0	0.3	0	0	1	1	0	0	0	0.7
1	vs. Oregon	12/3/11	DNP																					
	WEBER STATE	12/07/11	5	1	1	1.000	0	0	.000	0	0	.000	0	0	0	0.3	0	0	1	1	0	0	2	0.9
	at Utah	12/10/11	1	0	0	.000	0	0	.000	0	0	.000	0	1	1	0.4	0	0	0	0	0	0	0	0.8
	BAYLOR	12/17/11	DNP																					
	BUFFALO	12/20/11	1	0	1	.000	0	0	.000	0	0	.000	0	0	0	0.3	0	0	0	0	0	0	0	0.7
	Totals		0 26	2	5	400	1	1	1 000	1	2	500	0	3	3	0.3	0	0	Δ	2	n	1	6	0.7

11-12 SEASON HIGHS

POINTS: 3, LONGWOOD — 11/18/11
Points 1st half: —
Points 2nd half: 3, Longwood $-11/18/11$
Rebounds: — 2, Prairie View A&M $- 11/22/11$
Assists: — 2, Prairie View A&M — 11/22/11
Steals: — 1, Prairie View $A\&M - 11/22/11$
Blocks: —
FG made: — 1, Longwood $-$ 11/18/11, Weber State $-$ 12/7/11
FG attempts: — 1, Longwood $-$ 11/18/11, Weber State $-$ 12/7/11
3FG made: — 1, Longwood — 11/18/11
3FG attempts: — 1, Longwood — 11/18/11
FT made: 1, BYU-Hawaii $-11/15/11$

CAREER HIGHS

FT attempts: 2, BYU-Hawaii -11/15/11

Points: 6, Loyola Marymount - 01/03/08 Rebounds: 2, 6 times, last, Prairie View A&M - 11/22/11Assists: 4, Loyola Marymount -- 01/03/08 Steals: 2, Chicago State - 11/20/10 Blocks: --FG made: 2, Mississippi Valley -- 11/23/10 FG attempts: 3, twice, last vs Hawaii - 12/04/10 3FG made: 1, 5 times, last, Longwood -11/18/11

3FG attempts: 2, 3 times, last vs Fresno Pacific - 01/01/11 FT made: 4, Loyola Marymount – 01/03/08 FT attempts: 4, Loyola Marymount -- 01/03/08

MISCELLANEOUS

	10-11	Career
Double-Figure Pts:	0 (0-0)	0 (0-0)
20-plus Pts:	0 (0-0)	0 (0-0)
Double-Figure Reb:	0 (0-0)	0 (0-0)
Double-Doubles:	0 (0-0)	0 (0-0)
3-plus Steals:	0 (0-0)	0 (0-0)
3-plus Blocks:	0 (0-0)	0 (0-0)
3-plus 3-point FGs:	0 (0-0)	0 (0-0)
Scoring Leader:	0 (0-0)	0 (0-0)
Rebound Leader:	0 (0-0)	0 (0-0)
Assist Leader:	0 (0-0)	0 (0-0)

CAREER STATISTICS (ALL GAMES)

			,			,																			
Year	GP	GS	Min	Avg	FG	FGA	Pct	3FG	FGA	Pct	FT	FTA	Pct	Off	Def	TR	Avg	PF	FO	Α	TO	Blk	Stl	Pts	Avg
2007-08	20	0	115	5.8	4	14	.286	1	5	.200	4	6	.667	2	6	8	0.4	13	0	14	9	0	3	13	0.7
2010-11	25	0	121	4.8	6	22	.273	3	12	.250	2	2 1	.000	0	11	11	0.4	7	0	14	4	0	5	17	0.7
2011-12	9	0	26	2.9	2	5	.400	1	1	1.000	1	2	.500	0	3	3	0.3	0	0	4	2	0	1	6	0.7
TOTAL	54	0	262	4.9	12	41	.293	5	18	.278	7	10	.700	2	20	22	0.4	20	0	32	15	0	9	36	0.7

Year	GP	GS	Min	Avg	FG	FGA	Pct	3FG	FGA	Pct	FT	FTA	Pct	Off	Def	TR	Avg	PF	FO	Α	TO	Blk	Stl	Pts	Avg
2007-08	7	0	24	3.4	0	4	.000	0	2	.000	0	2	.000	0	1	1	0.1	2	0	0	3	0	2	0	0.0
2010-11	8	0	11	1.4	0	3	.000	0	1	.000	0	0	.000	0	0	0	0.0	2	0	1	0	0	0	0	0.0
TOTAL	15	0	35	2.3	0	7	.000	0	3	.000	0	2	.000	0	1	1	0.1	4	0	1	3	0	2	0	0.0





20 — ANSON WINDER
6-3 • 195 • Freshman • Guard
Las Vegas, Nev. (Bishop Gorman HS)

Points: 20, Buffalo – 12/20/11

Points 1st half: 17, Buffalo – 12/20/11

Points 2nd half: 7 vs. Oregon – 12/3/11

Rebounds: 4, vs Nevada Wolf Pack – 11-25-11

Rebais: 4, vs. Nevada Wolf Pack – 11-25-11

Steals: 4, vs. Nevada Wolf Pack – 11-25-11

Blocks: 2, vs. Northern Arizona – 11/30/11

FG made: 7, Buffalo – 12/20/11

FG attempts: 9, vs. Nevada Wolf Pack – 11-25-11

3FG made: 6, Buffalo – 12/20/11

FT made: 3. Prairie View A&M – 11/22/11

11-12 SEASON/CAREER HIGHS

WINDER NOTES

Last time Out

• Hit 7 of 8 from the field and 6 of 7 from downtown for a career-best 20 points vs. Buffalo

In 2011-12

- Started 6 games at point guard and has played in 11 games
- BYU's assist leader in 5 games
- Hit 7 of 8 from the field and 6 of 7 from downtown for a career-best 20 points vs. Buffalo
- Had 9 points, 4 rebounds, 4 assists and 4 steals against Nevada, his first career start
- Averages 5.7 points, 3.1 assists and 1.5 rebounds

Other

- Parents are Chuck Winder and Teresa Williams
- Also recruited by Nevada, SMU, Portland, UC Riverside and Idaho
- Helped lead Bishop Gorman to back-to-back Nevada 4A state titles
- Averaged 17 points and seven boards as a senior and led Bishop Gorman to a 30-2 record
- Earned first-team all-Southwest League and first-team all-Sunset Division honors
- As a junior averaged 13.8 points, 8.2 rebounds and 3.0 assists and helped Bishop Gorman to a 28-5 record
 Earned all-Southwest League honors and Bishop Gorman's Sportsmanship Award as a junior
- Earned all-tournament honors at the Wyoming Energy Classic

2011-12 GAME-BY-GAME

_		****	<u> </u>	<u> </u>																					
5	Opponent	Date	GS	Min	FG	FGA	Pct	3FG	FGA	Pct	FT	FTA	Pct	0ff	Def	TR	Avg	PF	F0	Α	T0	Blk	Stl	Pts	Avg
	at Utah State	11/11/11		DNP																					
	BYU-HAWAII	11/15/11		2	0	0	.000	0	0	.000	0	0	.000	0	1	1	1.0	0	0	0	0	0	0	0	0.0
	LONGWOOD	11/18/11		25	2	5	.400	2	4	.500	2	5	.400	0	1	1	1.0	1	0	5	0	0	0	8	4.0
	PRAIRIE VIEW A&M	11/22/11		21	3	5	.600	2	4	.500	3	3	1.000	0	3	3	1.7	2	0	4	2	0	0	11	6.3
	vs Nevada	11/25/11	*	38	4	9	.444	0	4	.000	1	2	.500	0	4	4	2.3	2	0	4	3	0	4	9	7.0
	vs Wisconsin	11/26/11	*	21	0	0	.000	0	0	.000	0	0	.000	0	0	0	1.8	0	0	3	1	0	0	0	5.6
	vs Northern Arizona	11/30/11	*	22	1	3	.333	0	1	.000	1	2	.500	0	2	2	1.8	1	0	9	3	2	3	3	5.2
	vs Oregon	12/03/11	*	37	4	8	.500	2	5	.400	0	1	.000	1	1	2	1.9	0	0	6	3	0	1	10	5.9
	WEBER STATE	12/07/11	*	19	0	3	.000	0	3	.000	0	0	.000	0	1	1	1.8	1	0	1	0	1	0	0	5.1
	at Utah	12/10/11	*	12	0	5	.000	0	4	.000	1	2	.500	1	1	2	1.8	1	0	0	2	0	0	1	4.7
	BAYLOR	12/17/11		3	0	0	.000	0	0	.000	1	2	.500	0	0	0	1.6	0	0	0	0	0	0	1	4.3
	BUFFAL0	12/20/11		19	7	8	.875	6	7	.857	0	0	.000	0	0	0	1.5	0	0	2	3	0	1	20	5.7
_	Totals		6	219	21	46	.457	12	32	.375	9	17	.529	2	14	16	1.5	8	0	34	17	3	9	63	5.7

FT attempts: 5, Longwood -- 11/18/11 MISCELLANEOUS

	11-12	Career
Double-Figure Pts:	3 (3-0)	3 (3-0)
20-plus Pts:	1 (1-0)	1 (1-0)
Double-Figure Reb:	0 (0-0)	0 (0-0)
Double-Doubles:	0 (0-0)	0 (0-0)
3-plus Steals:	2 (2-0)	2 (2-0)
3-plus Blocks:	0 (0-0)	0 (0-0)
3-plus 3-point FGs:	1 (1-0)	1 (1-0)
Scoring Leader:	0 (0-0)	0 (0-0)
Rebound Leader:	0 (0-0)	0 (0-0)
Assist Leader:	5 (5-0)	5 (5-0)

11 12

CAREER	STA	TIST	ics ((ALL (GAM	ES)																			
Year	GP	GS	Min	Avg	FG	FGA	Pct	3FG	FGA	Pct	FT	FTA	Pct	Off	Def	TR	Avg	PF	FO	Α	TO	Blk	Stl	Pts	Avg
2011-12	11	6	219	19.9	21	46	.457	12	32	.375	9	17	.529	2	14	16	1.5	8	0	34	17	3	9	63	5.7
TOTAL	11	6	219	19.9	21	46	.457	12	32	.375	9	17	.529	2	14	16	1.5	8	0	34	17	3	9	63	5.7



Click/scan for Rogers' bio on BYUcougars.com



21 — STEPHEN ROGERS 6-8 • 195 • Junior • Forward Mesa, Ariz. (Mesa CC)

ROGERS NOTES

Last time Out

· Did not play vs. Buffalo due to knee injury

In 2011-12

- · Out 2-4 weeks with knee injury
- · Has played in 10 games and started two
- Scored 15 points in 18 minutes vs. Weber State
- Had 17 points vs. Longwood and 18 vs. Prairie View A&M
- Averages 9.9 points, 2.2 rebounds and 1.8 assists
- 51.4 percent FG shooting and 39.5 percent 3-point FG shooting

Other

- Parents are Kimball and Sharon Rogers and is the youngest of seven children
- · Wife's name is Ginny
- · Served a mission for The Church of Jesus Christ of Latter-day Saints in Cleveland, Ohio
- Earned junior college All-America honors while leading Mesa CC to a 25-7 record (2009-10)
- Averaged 21.3 points, 5.3 rebounds, 1.5 assists and 1.3 steals and made 85 threes and shot .499 from the field, .427 from three and .810 from the free throw line
- Redshirted one season at Arizona State prior to playing at Mesa

2011-12 GAME-BY-GAME

	2011-12 GF	4IVIE-D	<u> 1 - G</u>	IMIV																					
_	Opponent	Date	GS	Min	FG	FGA	Pct	3FG	FGA	Pct	FT	FTA	Pct	0ff	Def	TR	Avg	PF	F0	Α	T0	Blk	Stl	Pts	Avg
	at Utah State	11/11/11	*	29	3	7	.429	0	4	.000	1	2	.500	0	0	0	0.0	5	1	3	1	1	1	7	7.0
	BYU-HAWAII	11/15/11	*	22	2	5	.400	1	2	.500	0	0	.000	0	2	2	1.0	3	0	1	2	2	0	5	6.0
	LONGWOOD	11/18/11		18	7	9	.778	3	5	.600	0	0	.000	2	0	2	1.3	0	0	3	0	0	3	17	9.7
	PRAIRIE VIEW A&M	11/22/11		21	6	9	.667	3	5	.600	3	4	.750	0	2	2	1.5	1	0	2	0	1	1	18	11.8
	vs Nevada	11/25/11		11	1	4	.250	0	1	.000	0	0	.000	0	4	4	2.0	0	0	2	2	0	0	2	9.8
	vs Wisconsin	11/26/11		12	3	6	.500	0	1	.000	0	0	.000	0	2	2	2.0	0	0	0	2	0	0	6	9.2
	vs Northern Arizona	11/30/11		27	3	6	.500	2	5	.400	0	0	.000	0	6	6	2.6	2	0	3	0	0	0	8	9.0
11	vs Oregon	12/03/11		21	5	10	.500	4	7	.571	2	3	.667	0	1	1	2.4	1	0	2	2	0	2	16	9.9
	WEBER STATE	12/07/11		18	6	10	.600	1	3	.333	2	2	1.000	0	0	0	2.1	0	0	0	1	0	1	15	10.4
	at Utah	12/10/11		19	2	8	.250	1	5	.200	0	2	.000	0	3	3	2.2	2	0	2	1	1	0	5	9.9
	BAYLOR	12/17/11	[ONP																					
	BUFFALO	12/20/11	[ONP																					
	Totals		2	198	38	74	.514	15	38	.395	8	13	.615	2	20	22	2.2	14	1	18	11	5	8	99	9.9

11-12 SEASON HIGHS

Points: 18, Prairie View A&M -11/22/11 Points 1st half: 8, Prairie View A&M -11/22/11 Points 2nd half: 14, Longwood -11/18/11 Rebounds: 6, vs. Northern Arizona -11/30/11 Assists: 3, twice, last, Longwood -11/18/11 Steals: 3, Longwood -11/18/11 Blocks: 2 BYU-Hawaii -11/15/11 FG made: 7, Longwood -11/18/11 FG attempts: 10, vs. Oregon -12/3/11, Weber State -12/7/11 3FG amade: 4, vs. Oregon -12/3/11, Weber State -12/7/11 3FG attempts: 7, vs. Oregon -12/3/11 FT made: 3, Prairie View A&M -11/22/11 FT attempts: 4, Prairie View A&M -11/22/11

CAREER HIGHS

Points: 18, Prairie View A&M -- 11/22/11 Rebounds: 8, UNLV -- 02/05/11

Assists: 3, at Utah State — 11/11/11; Longwood — 11/18/11

Steals: 3, Longwood -- 11/18/11 Blocks: 2, three times

FG made: 7, Longwood -- 11/18/11

FG attempts: 10, three times, last, Weber State -12/7/11

3FG made: 4, vs. Oregon — 12/3/11 3FG attempts: 7, vs. Oregon — 12/3/11 FT made: 11, Fresno Pacific — 01/01/11 FT attempts: 11, Fresno Pacific — 01/01/11

MISCELLANEOUS

	10-11	Career
Double-Figure Pts:	4 (4-0)	10 (10-0)
20-plus Pts:	0 (0-0)	0 (0-0)
Double-Figure Reb:	0 (0-0)	0 (0-0)
Double-Doubles:	0 (0-0)	0 (0-0)
3-plus Steals:	1 (1-0)	1 (1-0)
3-plus Blocks:	0 (0-0)	0 (0-0)
3-plus 3-point FGs:	3 (3-0)	6 (6-0)
Scoring Leader:	1 (1-0)	2 (2-0)
Rebound Leader:	0 (0-0)	1 (1-0)
Assist Leader:	0 (0-0)	0 (0-0)

CAREER STATISTICS (ALL GAMES)

Year	GP	GS	Min	Avg	FG	FGA	Pct	3FG	FGA	Pct	FT	FTA	Pct	Off	Def	TR	Avg	PF	FO	Α	TO	Blk	Stl	Pts	Avg
2010-11	36	0	368	10.2	43	105	.410	21	61	.344	41	48	.854	17	61	78	2.2	26	0	12	22	8	10	148	4.1
2011-12	10	2	198	19.8	38	74	.514	15	38	.395	8	13	.615	2	20	22	2.2	14	1	18	11	5	8	99	9.9
TOTAL	46	2	566	12.3	81	179	.453	36	99	.364	49	61	.803	19	81	100	2.2	40	1	30	33	13	18	247	5.4

-	rear	GP	GS	IVIIN	Avg	FG	FGA	PCT	3FG	FGA	PCT	- FI	FIA	PCT	Off	Det	IK	Avg	PF	FU	A	10	RIK	Sti	Pts	Avg
	2010-11	16	0	172	10.8	23	53	.434	10	30	.333	10	10 1.0	000	7	26	33	2.1	14	0	5	11	2	5	66	4.1
	TOTAL	16	0	172	10.8	23	53	.434	10	30	.333	10	10 1.0	000	7	26	33	2.1	14	0	5	11	2	5	66	4.1





24 — DAMARCUS HARRISON 6-5 • 190 • Freshman • Guard Greenwood, S.C. (Christ HS)

Assists: 2, twice, last, Prairie View A&M - 11/22/11

FG attempts: 8, vs. Northern Arizona — 11/30/11 3FG made: 3, Longwood — 11/18/11

Points: 11, Longwood — 11/18/11

Rebounds: 3, Baylor — 12/17/11

Steals: 2, vs. Oregon — 12/3/11

FG made: 3, Longwood, $-\,11/18/11$

3FG attempts: 5, Longwood -11/18/11

Blocks: 1, Baylor — 12/17/11

Points 1st half: 8, Baylor - 12/17/11 Points 2nd half: 6, Longwood - 11/18/11

HARRISON NOTES

Last time Out

• Did not play vs. Buffalo due to a sprained ankle

In 2011-12

- · Has played in 11 of 12 games this season
- · Scored 8 points off the bench vs. Baylor
- Scored 11 points vs. Longwood, draining 3 of 5 three-pointers
- Scored 9 points vs. Wisconsin
- Averages 4.7 points

Other

- Also recruited by Clemson, Florida State, Marquette and Wisconsin
- As a senior helped Christ School to a 32-5 overall record, a 12-0 league record and the NCISAA State Title
- Named NCISAA 3A All-State
- Earned first-team Asheville Citizen-Times All-WNC honors
- Shared team MVP honors with Marshall Plumlee (Duke)
- A Jordan Brand Classic Regional All-Star
- Named CAA All-Conference and CAA Player of the Year
- Averaged 12.7 points, 4.7 rebounds, 1.8 steals and 1.7 assists and hit 53 threes

11-12 SEASON/CAREER HIGHS On

Totals

2011-12 GAME-BY-GAME Dopponent Date GS Min FG FGA Pct 3FG FGA Pct FT FTA Pct Off Def TR Avg PF FO A TO BIk Stl Pts																								
<u> </u>	Opponent	Date	GS Min	FG	FGA	Pct	3FG	FGA	Pct	FT	FTA	Pct	0ff	Def	TR	Avg	PF	F0	Α	T0	Blk	Stl	Pts	Avg
	at Utah State	11/11/11	4	0	1	.000	0	0	.000	0	0	.000	0	0	0	0.0	1	0	0	1	0	0	0	0.0
	BYU-HAWAII	11/15/11	15	2	6	.333	1	2	.500	1	1	1.000	1	1	2	1.0	1	0	2	3	0	0	6	3.0
	LONGWOOD	11/18/11	13	3	7	.429	3	5	.600	2	2	1.000	0	0	0	0.7	0	0	1	1	0	0	11	5.7
	PRAIRIE VIEW A&M	11/22/11	14	2	5	.400	0	2	.000	1	3	.333	0	1	1	8.0	3	0	2	1	0	1	5	5.5
	vs Nevada	11/25/11	8	2	4	.500	0	1	.000	0	0	.000	1	1	2	1.0	1	0	0	1	0	0	4	5.2
	vs Wisconsin	11/26/11	19	3	7	.429	1	2	.500	2	2	1.000	0	1	1	1.0	1	0	0	1	0	1	9	5.8
	vs Northern Arizona	11/30/11	14	2	8	.250	0	2	.000	0	0	.000	0	1	1	1.0	0	0	0	0	0	1	4	5.6
	vs Oregon	12/03/11	5	0	1	.000	0	1	.000	0	2	.000	0	1	1	1.0	0	0	0	1	0	2	0	4.9
	WEBER STATE	12/07/11	11	1	6	.167	0	3	.000	0	0	.000	0	0	0	0.9	0	0	1	0	0	0	2	4.6
	at Utah	12/10/11	8	1	5	.200	1	4	.250	0	0	.000	0	0	0	8.0	1	0	0	0	0	0	3	4.4
	BAYLOR	12/17/11	15	3	7	.429	1	3	.333	1	4	.250	1	2	3	1.0	2	0	1	1	1	1	8	4.7
	BUFFALO	12/20/11	DNP																					

 $\begin{smallmatrix} 0 & 126 & 19 & 57 & .333 & 7 & 25 & .280 & 7 & 14 & .500 & 3 & 8 & 11 & 1.0 & 10 & 0 & 7 & 10 & 1 & 6 & 52 & 4.7 \end{smallmatrix}$

FT attempts: 4, Baylor – 12/17/11 MISCELLANEOUS

FT made: 2, Longwood — 11/18/11


11 12	oaroor
1 (1-0)	1 (1-0)
0 (0-0)	0 (0-0)
0 (0-0)	0 (0-0)
0 (0-0)	0 (0-0)
0 (0-0)	0 (0-0)
0 (0-0)	0 (0-0)
1 (1-0)	1 (1-0)
0 (0-0)	0 (0-0)
0 (0-0)	0 (0-0)
0 (0-0)	0 (0-0)
	1 (1-0) 0 (0-0) 0 (0-0) 0 (0-0) 0 (0-0) 0 (0-0) 1 (1-0) 0 (0-0) 0 (0-0)

11-12

CAREER	STA'	TIST	ICS (ALL (GAM	ES)																			
Year	GP	GS	Min	Avg	FG	FGA	Pct	3FG	FGA	Pct	FT	FTA	Pct	Off	Def	TR	Avg	PF	FO	Α	TO	Blk	Stl	Pts	Avg
2011-12	11	0	126	11.5	19	57	.333	7	25	.280	7	14	.500	3	8	11	1.0	10	0	7	10	1	6	52	4.7
TOTAL	11	0	126	11.5	19	57	.333	7	25	.280	7	14	.500	3	8	11	1.0	10	0	7	10	1	6	52	4.7



Click/scan for Austin's bio on BYUcougars.com



33 — NATE AUSTIN 6-10 • 215 • Freshman • Forward/Center Alpine, Utah (Lone Peak HS)

11-12 SEASON/CAREER HIGHS

AUSTIN NOTES

Last time Out

• Scored 7 points and had 9 rebounds, 1 assist and 1 steal vs. Buffalo

In 2011-12

- · Has played in every game this season
- · Career-high 15 points came on 7 of 8 shooting vs. Weber State
- Hit 3-pointers in four-straight games (Northern Arizona, Oregon, Weber State, Utah)
- Averages 4.6 points and 3.7 rebounds
- 66.7 percent FG shooting and 50.0 percent 3pt FG shooting

Other

- Served a mission for The Church of Jesus Christ of Latter-day Saints in McAllen, Texas
- · Also recruited by Boise State and Utah State
- Helped Lone Peak to a 22-3 record as a senior
- Averaged 11.5 points while helping the Knights to a trip to the state title game in 2009
- · Helped Lone Peak win the 2008 state title
- Played with fellow Cougars Tyler Haws and Josh Sharp at Lone Peak
- Played for Salt Lake Metro club team directed by Dave Hammer and coached by Marty Haws
- At Las Vegas Spring Showcase scored 24 points and grabbed 22 rebounds in a gold bracket quarterfinal game

2011-12 GAME-BY-GAME

	2011-12 GF	4IVIE-D	I-GAN	/ 🗀																				
_	Opponent	Date	GS Min	FG	FGA	Pct	3FG	FGA	Pct	FT	FTA	Pct	0ff	Def	TR	Avg	PF	F0	Α	T0	Blk	Stl	Pts	Avg
	at Utah State	11/11/11	11	1	1	1.000	0	0	.000	0	0	.000	1	2	3	3.0	1	0	0	1	1	0	2	2.0
	BYU-HAWAII	11/15/11	5	0	0	.000	0	0	.000	0	0	.000	1	1	2	2.5	3	0	0	2	0	0	0	1.0
	LONGWOOD	11/18/11	13	2	4	.500	0	0	.000	0	0	.000	2	1	3	2.7	3	0	1	2	1	0	4	2.0
	PRAIRIE VIEW A&M	11/22/11	8	0	1	.000	0	0	.000	2	4	.500	0	0	0	2.0	2	0	0	1	0	1	2	2.0
	vs Nevada	11/25/11	4	0	0	.000	0	0	.000	0	0	.000	0	0	0	1.6	1	0	0	0	1	1	0	1.6
	vs Wisconsin	11/26/11	1	0	0	.000	0	0	.000	2	2	1.000	0	0	0	1.3	0	0	0	0	0	0	2	1.7
	vs Northern Arizona	11/30/11	9	5	6	.833	1	2	.500	0	0	.000	1	3	4	1.7	3	0	1	0	0	0	11	3.0
	vs Oregon	12/03/11	18	4	7	.571	1	2	.500	0	0	.000	2	4	6	2.3	5	1	0	0	0	0	9	3.8
	WEBER STATE	12/07/11	21	7	8	.875	1	2	.500	0	3	.000	2	7	9	3.0	3	0	0	0	1	0	15	5.0
	at Utah	12/10/11	18	1	1	1.000	1	1	1.000	0	0	.000	0	5	5	3.2	3	0	1	0	0	0	3	4.8
	BAYLOR	12/17/11	7	0	1	.000	0	0	.000	0	0	.000	1	2	3	3.2	2	0	0	0	1	0	0	4.4
	BUFFALO	12/20/11	24	2	4	.500	0	1	.000	3	4	.750	2	7	9	3.7	4	0	1	1	0	1	7	4.6
	Totals		0 139	22	33	.667	4	8	.500	7	13	.538	12	32	44	3.7	30	1	4	7	5	3	55	4.6

MISCELLANEOUS

FT made: 3, Buffalo – 12/20/11 FT attempts: 4, twice, last, Buffalo – 12/20/11

Points: 15, Weber State — 12/07/11

Points: 15, Weber State — 12/3/11

Points: 2nd half: 13, Weber State — 12/7/11

Rebounds: 9, Weber State — 12/07/11; Buffalo — 12/20/11

FG made: 7, Weber State - 12/07/11 FG attempts: 8, Weber State - 12/07/11

Steals: 1, three times, last, Buffalo - 12/20/11

3FG attempts: 2, three times, last, Weber State - 12/07/11

Assists: 1, 4 times

Blocks: 1, 5 times

3FG made: 1, 4 times

	11-12	Galeei
Double-Figure Pts:	2 (2-0)	2 (2-0)
20-plus Pts:	0 (0-0)	0 (0-0)
Double-Figure Reb:	0 (0-0)	0 (0-0)
Double-Doubles:	0 (0-0)	0 (0-0)
3-plus Steals:	0 (0-0)	0 (0-0)
3-plus Blocks:	0 (0-0)	0 (0-0)
3-plus 3-point FGs:	0 (0-0)	0 (0-0)
Scoring Leader:	0 (0-0)	0 (0-0)
Rebound Leader:	1 (1-0)	1 (1-0)
Assist Leader:	0 (0-0)	0 (0-0)

11 12

CAREER	STA	TIST	ICS (ALL (GAM	ES)																			
Year	GP	GS	Min	Avg	FG	FGA	Pct	3FG	FGA	Pct	FT	FTA	Pct	Off	Def	TR	Avg	PF	FO	Α	TO	Blk	Stl	Pts	Avg
2011-12	12	0	139	11.6	22	33	.667	4	8	.500	7	13	.538	12	32	44	3.7	30	1	4	7	5	3	55	4.6
TOTAL	12	0	139	11.6	22	33	.667	4	8	.500	7	13	.538	12	32	44	3.7	30	1	4	7	5	3	55	4.6





34 — NOAH HARTSOCK 6-8 • 230 • Senior • Forward Bartlesville, Okla. (Bartlesville HS)

HARTSOCK NOTES

Last time Out

• Scored 16 points — all in the second half — vs. Buffalo on 7 of 9 shooting

In 2011-12

- · Has started every game this season and scored in double figures each game
- Recorded back-to-back double-double games vs. Oregon and Weber State (23 pts/12 reb and 19 pts/12 reb vs. Weber State)
- Has had 3 or more blocks in six games (three with 4 blocks) and recored at least 1 block in every game
- Averages 17.1 points, 6.7 rebounds, 2.5 blocks and 1.9 assists
- 55.8 percent FG shooting, 40.0 percent 3-point shooting and 84.4 percent FT shooting

Other

- Parents are David and Leslie Hartsock and has five brothers and one sister
- · Wife Kendalyn plays volleyball at BYU
- · Served a mission for The Church of Jesus Christ of Latter-day Saints in Salt Lake City
- McDonald's High School All-America nominee at Bartlesville High School
- Averaged 27.6 points per game as a senior at Bartlesville High School and was the third-highest scorer in the state of Oklahoma and the highest in the 6A division

2011-12 GAME-BY-GAME

	2011-12 Ur	VIAI E-D	<u> </u>		<u> </u>																				
-	Opponent	Date	GS	Min	FG	FGA	Pct	3FG	FGA	Pct	FT	FTA	Pct	0ff	Def	TR	Avg	PF	F0	Α	T0	Blk	Stl	Pts	Avg
	at Utah State	11/11/11	*	36	8	13	.615	0	1	.000	2	2	1.000	1	4	5	5.0	3	0	4	3	1	2	18	18.0
	BYU-HAWAII	11/15/11	*	32	4	7	.571	0	1	.000	6	6	1.000	2	7	9	7.0	0	0	5	0	2	2	14	16.0
	LONGWOOD	11/18/11	*	30	7	11	.636	1	2	.500	3	6	.500	0	5	5	6.3	0	0	0	0	1	1	18	16.7
	PRAIRIE VIEW A&M	11/22/11	*	24	5	9	.556	1	1	1.000	1	2	.500	0	3	3	5.5	2	0	0	1	3	0	12	15.5
	vs Nevada	11/25/11	*	33	9	12	.750	2	2	1.000	1	2	.500	0	6	6	5.6	4	0	2	2	1	1	21	16.6
	vs Wisconsin	11/26/11	*	39	7	14	.500	0	1	.000	4	4	1.000	3	3	6	5.7	3	0	1	1	4	0	18	16.8
	vs Northern Arizona	11/30/11	*	26	4	10	.400	1	3	.333	2	2	1.000	2	2	4	5.4	1	0	2	0	3	2	11	16.0
	vs Oregon	12/03/11	*	37	8	14	.571	0	1	.000	7	8	.875	4	8	12	6.3	4	0	2	1	4	0	23	16.9
	WEBER STATE	12/07/11	*	30	7	16	.438	0	0	.000	5	6	.833	4	8	12	6.9	1	0	3	2	3	0	19	17.1
	at Utah	12/10/11	*	36	6	9	.667	1	2	.500	6	6	1.000	2	5	7	6.9	2	0	1	1	4	0	19	17.3
	BAYLOR	12/17/11	*	37	7	14	.500	0	1	.000	1	1	1.000	3	2	5	6.7	2	0	1	1	1	2	15	17.1
	BUFFAL0	12/20/11	*	18	7	9	.778	0	1	.000	2	3	.667	0	1	1	6.3	3	0	2	0	0	1	16	17.0
_	Totals		12	378	79	138	.572	6	16	.375	40	48	.833	21	54	75	6.3	25	0	23	12	27	11	204	17.0

11-12 SEASON HIGHS

Points: 23, vs. Oregon — 12/3/11

Points 1st half: 14, Weber State — 12/7/11

Points 2nd half: 16, Buffalo — 12/20/11

Rebounds: 12, vs. Oregon — 12/3/11, Weber State — 12/7/11

Rebounds: 12, vs. Oregon — 12/3/11, Weber State — 12/7/11

Steals: 2, at Utah State — 11/11/5/11

Steals: 2, at Utah State — 11/11/11, BYU-Hawaii — 11/15/11

Blocks: 4, three times, last, at Utah — 12/10/11

FG made: 9 vs Nevada — 11/25/11

FG attempts: 16, Weber State — 12/7/11

3FG made: 2, vs. Nevada — 11/25/11

3FG made: 3, vs. Northern Arizona — 11/30/11

FT made: 7, vs. Oregon — 12/3/11

FT attempts: 8, vs. Oregon — 12/3/11

CAREER HIGHS

Points: 23, vs. Oregon — 12/3/11
Rebounds: 13, vs Vermont — 12/08/10
Assists: 6, Eastern New Mexico — 01/02/10
Steals: 3, vs Florida — 03/24/11
Blocks: 5, at Creighton — 12/01/10
FG made: 9, vs. Nevada — 11/25/11; Fresno State — 11/12/10
FG attempts: 16, Weber State — 12/7/11
3FG attempts: 16, Weber State — 03/19/11
3FG attempts: 5, vs. #7/#6 San Diego State — 03/12/11
FT made: 7, vs. Oregon — 12/03/11
FT attempts: 8, twice, last, vs. Oregon — 12/03/11

MISCELLANEOUS

	10-11	Career
Double-Figure Pts:	12 (9-3)	37 (31-6)
20-plus Pts:	2 (2-0)	3 (3-0)
Double-Figure Reb:	0 (0-0)	4 (4-0)
Double-Doubles:	2 (2-0)	5 (5-0)
3-plus Steals:	0 (0-0)	1 (0-1)
3-plus Blocks:	6 (51)	21 (19-2)
3-plus 3-point FGs:	0 (0-0)	3 (3-0)
Scoring Leader:	5 (3-2)	6 (4-2)
Rebound Leader:	4 (3-1)	28 (23-5)
Assist Leader:	2 (1-1)	7 (5-2)

CAREER STATISTICS (ALL GAMES)

Year	GP	GS	Min	Avg	FG	FGA	Pct	3FG	FGA	Pct	FT	FTA	Pct	Off	Def	TR	Avg	PF	FO	Α	TO	Blk	Stl	Pts	Avg
2008-09	27	0	304	11.3	25	43	.581	0	0	.000	16	27	.593	25	38	63	2.3	43	0	7	14	15	6	66	2.4
2009-10	36	30	878	24.4	97	175	.554	1	4	.250	38	44	.864	56	128	184	5.1	78	1	42	21	46	18	233	6.5
2010-11	37	36	1100	29.7	123	247	.498	26	60	.433	48	58	.828	72	148	220	5.9	84	0	59	35	61	21	320	8.6
2011-12	12	12	378	31.5	79	138	.572	6	16	.375	40	48	.833	21	54	75	6.3	25	0	23	12	27	11	204	17.0
TOTAL	112	78	2660	23.8	324	603	.537	33	80	.413	142	177	.802	174	368	542	4.8	230	1	131	82	149	56	823	7.3

Year	GP	GS	Min	Avg	FG	FGA	Pct	3FG	FGA	Pct	FT	FTA	Pct	Off	Def	TR	Avg	PF	FO	Α	TO	Blk	Stl	Pts	Avg
2008-09	15	0	162	10.8	10	19	.526	0	0	.000	7	14	.500	15	19	34	2.3	21	0	4	9	7	5	27	1.8
2009-10	16	16	391	24.4	41	82	.500	0	3	.000	21	23	.913	22	56	78	4.9	33	0	18	9	23	6	103	6.4
2010-11	16	16	513	32.1	42	94	.447	12	33	.364	22	26	.846	30	75	105	6.6	43	0	30	15	23	4	118	7.4
Total	47	32	1066	22.7	93	195	.477	12	36	.333	50	63	.794	67	150	217	4.6	97	0	52	33	53	15	248	5.3



5 PLAYERS SCORED IN DOUBLE FIGURES 12/7/11 vs. Weber State, 94-66 W, Hartsock - 19, Austin - 15, Abouo - 15, Rogers - 15, Zylstra - 15, Davies - 11

6 PLAYERS SCORED IN DOUBLE FIGURES 12/7/11 vs. Weher State 94 66 W

2/7/11 vs. Weber State, 94-66 W, Hartsock - 19, Austin 15, Abouo - 15, Rogers - 15, Zylstra - 15, Davies - 11

NO PLAYERS SCORED IN DOUBLE FIGURES at Air Force, 39-70 L

ONE PLAYER RECORDED A DOUBLE-DOUBLE 12/20/11 vs. Buffalo Matt Carlino, 10 points, 11 assists

TWO PLAYERS RECORD A DOUBLE-DOUBLE 2/2/08 at Wyoming

at Wyoming Trent Plaisted, 17 points, 10 rebounds Jonathan Tavernari, 10 points, 10 rebounds

TWO DOUBLE-DIGIT REBOUNDERS

vs. Mississippi Valley State Brandon Davies-10, Charles Abouo-10

SIX PLAYERS HAD 5 OR MORE REBOUNDS
1/1/11 vs. Fresno Pacific, C. Collinsworth-8, Rogers-5, Emery-5, Hartsock-5, Abouo-5, Davies-5

FIVE PLAYERS HAD 6 OR MORE REBOUNDS 11/20/10 vs. Chicago State, Abouo-8, K. Collinsworth-7, Rogers-7, Anderson-6, C. Collinsworth-6, Davies-6

FOUR PLAYERS HAD 9 OR MORE REBOUNDS

vs. Seton Hall, Cummard-12, Plaisted-9 Young-9, Ainge-9

TWO PLAYERS FOULED OUT 3/20/10 vs. Kansas State-NCAA 2nd Round Brandon Davies, Noah Hartsock

THREE OR MORE PLAYERS FOULED OUT

vs. Wake Forest Chris Miles, Gavin MacGregor, Charles Abouo

A BYU PLAYER RECEIVED A TECHNICAL FOUL 11/22/11 vs. Prairie View A&M - Brock Zylstra

AN OPPONENT PLAYER RECEIVED A TECHNICAL FOUL 12/7/11 vs. Weber State - Scott Bamforth

A BYU COACH RECEIVED A TECHNICAL FOUL

vs. SUU - Dave Rose

AN OPPONENT COACH RECEIVED A TECHNICAL FOUL 12/20/11 vs. Buffalo - Reggie Witherspoon

A BYU PLAYER EJECTED FROM A GAME

vs. Kansas State Travis Hansen (2 technical fouls)

AN OPPONENT PLAYER EJECTED FROM A GAME

vs. Utah - Marshall Henderson (flagrant foul)

A COACH EJECTED FROM THE GAME 11/30/05 vs. Lamar (at Delta Center)

Lamar coach Billy Tubbs (2 tech. fouls)

AT LEAST TWO PLAYERS SCORED 20+ POINTS 12/20/11 vs. Buffalo-Zylstra 26, Winder 20

THREE PLAYERS SCORED 20+ POINTS 3/6/10 at TCU, Tavernari 23, Emery 22, Abouo 22

FOUR PLAYERS SCORED 20+ POINTS
1/13/79 vs. UNM, D. Ainge-27, Scott Runia-25, Devin Durrant-20, Alan Taylor-20

TWO PLAYERS SCORED 25+ POINTS 3/18/10 vs. Florida-NCAA 1st Round Jimmer Fredette 37, Michael Loyd, Jr. 26

A PLAYER SCORED 30+ POINTS 3/24/11 vs. Florida, Jimmer Fredette, 32

A PLAYER ATTEMPTED 20 OR MORE FIELD GOALS 3/24/11 vs. Florida, Jimmer Fredette, 29

A PLAYER WITH 5 OR MORE STEALS 2/12/11 vs. Utah, Jackson Emery, 6

A PLAYER HAD DOUBLE-DIGIT ASSISTS 12/20/11 vs. Buffalo, Matt Carlino, 11

A PLAYER MADE DOUBLE-DIGIT FREE THROWS vs. Wofford, Jimmer Fredette (10-12)

A PLAYER 100% AT FT LINE (MIN. 8 ATTS) 3/2/11 vs. New Mexico, Jimmer Fredette (12-12)

A PLAYER 100% FROM FLOOR (MIN. 5 ATTS) 3/19/11 vs. Gonzaga, Noah Hartsock (5-5)

A PLAYER 100% ON TREYS (MIN. 3 ATTS) 3/19/10 vs. Gonzaga, Noah Hartsock (3-3)

DID NOT MAKE A TREY 11/22/96 vs. CS Fullerton (0-9)

LAST TIME OPPONENT DID NOT MAKE A TREY 2/2/08 at Wyoming (0-15)

BYU HAD SIX OR FEWER TURNOVERS 1/11/11 at Utah, 5

BYU COMMITTED 25-PLUS TURNOVERS 12/15/07 vs. Pepperdine, 86-67 W (29)

BYU COMMITTED 11 OR LESS TEAM FOULS IN A GAME vs. San Diego State, 10

BYU SCORED 90 POINTS 12/20/11 vs. Buffalo, 93-78 W

BYU SCORED 100 POINTS 3/5/11 vs. Wyoming, 102-78 W

BYU SCORED 110 POINTS 12/22/09 vs. Nevada 110-104 W

BYU SCORED LESS THAN 50 POINTS IN A GAME 1/15/08 at UNLV 41-70 L

HELD OPPONENT TO LESS THAN 50 POINTS IN A GAME 12/10/11 at Utah $61-42~\mathrm{W}$

BYU SCORED LESS THAN 40 POINTS IN A GAME 2/21/05 at Air Force 39-70 L

HELD OPPONENT TO LESS THAN 40 POINTS IN A GAME 11/23/10 vs. Mississippi Valley State 83-36 W

SHOT 60% FG 3/6/10 at TCU, (.623), 38-61

OPPONENT SHOT 60% FG 12/22/05 at Utah State, (.600), 36-60

SHOT 70% FG IN A HALF 3/6/10 at TCU, (.720), 18-25

DID NOT MISS A 2-POINT ATTEMPT IN A HALF
2/23/04 vs. Air Force, 13-13 inside the arc, (14-17, .824 overall)

SHOT LESS THAN 30% FG 2/21/05 at Air Force, (.280), 14-50

SHOT 100% FT 11/26/11 vs. Wisconsin (11-11)

SHOT 90% FT (AT LEAST 10 ATTEMPTS) 11/30/11 vs. Northern Arizona, (.900), 9-10

SHOT LESS THAN 50% FT 11/20/08 vs. North Florida, (.400), 4-10

SHOT 60% THREE-POINTERS 2/13/10 vs. Air Force, (.600), 12-20

SHOT 70% THREE-POINTERS

vs. New Mexico, (.813), 13-16

OPPONENT SCORED LESS THAN 20 POINTS IN 1ST HALF 12/10/11 at Utah, 17 (25-17, 61-42 W)

OPPONENT SCORED LESS THAN 20 POINTS IN 2ND HALF 1/13/10 at Air Force, 18 (31-18, 67-49 W)

BYU SCORED LESS THAN 20 POINTS IN THE FIRST HALF 2/21/05 at Air Force, 13 (BYU trailed 13-37)

BYU SCORED LESS THAN 20 POINTS IN THE 2ND HALF 1/15/00 vs. Utah, 19

OPPONENT SCORED 50 OR MORE POINTS IN A HALF 2/6/10 at UNLV, 56 (first half)

BYU SCORED 50 OR MORE POINTS IN FIRST HALF 1/11/11 at Utah, 53

BYU SCORED 50 OR MORE POINTS IN SECOND HALF 11/22/11 vs. Prairie View A&M, 56

BYU SCORED 60 OR MORE POINTS IN FIRST HALF

11/20/10 vs. Chicago State, 60

BYU SCORED 60 OR MORE POINTS IN SECOND HALF

12/22/09 vs. Nevada, 64

WON BY 50 OR MORE POINTS (LARGEST MARGIN EVER) 12/22/06 vs. W. Oregon (62) 102-40

WON BY 50 OR MORE POINTS 11/23/10 vs. Mississippi Valley State (50) 86-36

WON BY 40 OR MORE POINTS 11/23/10 vs. Mississippi Valley State (50) 86-36

WON BY 30 OR MORE POINTS 11/30/11 vs. Northern Arizona (35) 87-52

WON BY 25 OR MORE POINTS 12/7/11 vs. Weber State (28) 94-66

LOST BY 35-PLUS POINTS

11/22/04 vs. North Carolina (36) 86-50

LOST BY 30-PLUS POINTS 2/21/05 at Air Force (31) 39-70

LOST BY 25-PLUS POINTS 1/15/08 at UNLV (29) 70-41

PLAYED AN OVERTIME GAME 3/24/11 vs. Florida, 74-83 (OT)

WON IN SINGLE OVERTIME 2/26/08 at New Mexico, 70-69

LOST IN OVERTIME

vs. Florida, 74-83 (OT)

PLAYED A DOUBLE OT GAME vs. South Florida, 77-75 (20T)

PLAYED A TRIPLE OT GAME 2/28/98 at UTEP 76-75 W 30T

WON 15 STRAIGHT GAMES 2009-10 (15)

WON 10 STRAIGHT GAMES 2010-11 (10)

LOST 3 STRAIGHT GAMES

2004-05 (three times)

last time - @ New Mexico, @ Air Force, @ Utah

LOST 4 STRAIGHT GAMES 2004-05 @ New Mexico, @ Air Force, @ Utah, UNLV

LOST 5 STRAIGHT

2004-05 @ UNM, @ AFA, @ Utah, UNLV, vs. UNM (at MWC)

LOST 9 STRAIGHT

LOST 10 STRAIGHT GAMES 1996-97 (21) - school record

PLAYED AN NCAA TOURNAMENT GAME 3/24/11 vs. Florida-Regional Semifinals, 74-83 (OT)

WON AN NCAA TOURNAMENT GAME

vs. Gonzaga-NCAA 3rd Round, 89-67

 WON TWO
 NCAA TOURNAMENT GAMES

 1980-81
 Princeton 60-51, UCLA 78-55, Notre Dame

 51-50, then lost to Virginia 60-74

 2010-11
 Wofford 74-66, Gonzaga 89-67

WON THREE NCAA TOURNAMENT GAMES Princeton 60-51, UCLA 78-55, Notre Dame 51-50, then lost to Virginia 60-74

WON FOUR NCAA TOURNAMENT GAMES

PLAYED IN THE NIT 3/15/06 at Houston 67-77 L

WON AN NIT GAME 3/14/02 vs. UC Irvine 78-55 W

WON TWO NIT GAMES

1999-00 Bowling Green 81-54, So. Illinois 82-57 Then lost to Notre Dame in quarterfinals

WON THREE NIT GAMES

1965-66 NIT CHAMPIONS 1950-51 NIT CHAMPIONS

WON CONFERENCE TOURNEY

WON CONFERENCE REGULAR SEASON

WON CONFERENCE REGULAR SEASON OUTRIGHT 2007-08

DEFEATED A RANKED TEAM 2/26/11 at SDSU (4/6), 80-67

DEFEATED A RANKED TEAM AT HOME vs. SDSU (4/4), 71-58

DEFEATED A RANKED TEAM ON THE ROAD 2/26/11 at SDSU (6/4), 80-67

WAS RANKED IN THE TOP 25 AP POLL 3/14/11 Ranked 10th

WAS RANKED IN THE TOP 25 COACHES POLL

FINISHED SEASON RANKED IN THE TOP 25 POLLS 2010-11 10th (AP), 13th (Coaches)

LOTT IL DIO DAOREIDALL		BOX GOOTIEG
Official Basketball Box Score Game Totals Final Statistics Brigham Young vs Utah State 11/11/11 7:05 p.m. at Dec Gien Smith Spectrum Brigham Young 62 • 0-1	Official Basketball Box Score Game Totals Final Statistics Prairie View ABM vs BYU 11/22/11 7:05 pm at Provo, Utah, Marriott Center Prairie View ABM S1 * 2 - 23, 0-0	Official Basketball Box Score — Game Totals — Final Statistics Brigham Young vs Northern Arizona 11/30/11 7:35 p.m. at tim's Toyota Center Brigham Young 87 e 5-2
Total 3-Ptr Rebounds Rebounds Rebounds Rebounds Rebounds Resource	Total 3-7FV	Total 3-Pey Total 3-Pey
Payer	BYU 90 • 3-1, 0-0 Total 3-Ptr Rebounds	## Player FG-FGA FT-FTA OTD eT fed FP TP A TO Bit Sel Min
Attendence: 10270 Score by periods	Officials: Michael Egyers, 4F Metchu, Coben Lopez Technical Roise: Michael Egyers, 4F Metchu, Coben Lopez Technical Roise: Michael Egyers, 4F Metchus, 1910-2115TRA, Brock. Score by periode 146 2 3 6 5 1 1 1 1 1 1 1 1 1 1 1 1 1 1 1 1 1 1	Attendance: 215 Caract (Prescott, Artz.)
Official Basketball Box Score Game Totals Final Statistics BYU-Hawaii ve BYU 11/15/117:05 pm at Provo, Utah, Marriott Center BYU-Hawaii S2 • 0-1	Official Basketball Box Score — Game Totals — Final Statistics Nevada Wolf Pack vs BYU Cougars 11-25-11 5:00 pm at Sears Centre Hoffman Estates, IL Nevada Wolf Pack SS * 3-3	Official Basketball Box Score Game Totals Final Statistics Oregon vs BYU 12/03/11 3:05 pm at EnergySolutions Arena, Salt Lake City Oregon 65 • 4-2, 0-0
Total 3-Pt Rebounds Section	Total 3-Pt Rebounds ### Player 10 Nyeko, Patrick 0-0 0-0 0-0 0-1 1 0 0 1 2 0 1	Total 3Ptr Rebounds Rebounds
Pilyer	Fig.	### Player FG-FGA F-FGA F-FTA OFT pet Tot PF TA TO 8lk Stl Min DAVIES, Brandon 2-10 0-0 2-2 1 4 5 5 6 2 1 1 0 20 1 BADULO, Charles 3-16 2-6 0-0 5 7 12 2 8 3 1 0 1 1 3 2 0 BADULO, Charles 3-16 2-6 0-0 5 7 12 2 8 3 1 0 0 1 3 7 BADULO, Charles 3-16 2-6 0-0 5 7 12 2 8 3 1 0 0 1 3 7 BADULO, Charles 3-16 2-6 0-0 0-7 12 2 8 3 1 0 0 1 3 7 BADULO, Charles 4-8 2-5 0-1 1 1 2 0 1 0 6 3 0 1 3 7 BADULO, Charles 4-8 2-5 0-1 1 1 2 0 1 0 6 6 3 0 1 3 7 BADULO, Charles 4-8 2-5 0-1 1 1 1 0 0 1 0 0 0 1 3 0 1 3 7 BADULO, Craig 0-0 0-0 0-0 0-0 0 1 1 0 0 0 1 0 0 0 0 3 7 BADULO, Craig 0-0 0-0 0-0 0-0 0 1 1 0 0 0 1 0 0 0 2 2 BADULO, Craig 0-0 0-0 0-0 0-0 0 1 1 0 0 0 1 0 0 0 2 2 BADULO, Craig 0-0 0-0 0-0 0-0 0 0 0 1 1 0 0 0 1 0 0 0 2 BADULO, Craig 0-0 0-0 0-0 0-0 0-0 0 0 0 0 1 0 0 0 0 0 2 BADULO, Craig 0-0 0-0 0-0 0-0 0-0 0-0 0-0 0
Technical fouls: BYL-Howel-Hone, BYL-Hone. Attendance: 13	2011 OHCAGO INVITATIONAL CHALLENGE-GAME 3	Score by periods 1st 2nd Total
Official Baskethall Box Score Game Totals Final Statistics Longwood vs BYU 11/18/11 7:05 pm at Provo, Utah, Marriott Center Longwood 60 • 1-3	Official Basketball Box Score — Game Totals — Final Statistics Wisconsin vs BYU Cougars 11/26/11 7:00 pm at Hoffman Estates, Ill., Sears Centre Wisconsin 73 8 6-0	Official Basketball Box Score Game Totals Final Statistics Weber State vs BYU 12/07/11 7:05 pm at Provo, Utah, Marriott Center
Total 3-Ptr Resbounds sr Player Total 3-Ptr Resbounds FF-FCA[FG-FGA] 01 Bowman, Jeremiah * 3-8 0-1 0-0 0 1 1 2 6 7 77 A TO Bik St0 Min 20 Washington, Maritz * 2-5 1-4 2-2 0 0 0 1 1 2 6 3 3 0 0 2 7 21 Washington, Maritz * 1-25 1-4 2-2 0 0 0 1 1 7 4 0 0 1 1 2 1 22 Garter, Antwan * 8-12 2-3 0-0 0 4 4 2 18 2 3 2 0 35 23 Neil, Durani Jan 23 Taylor, Anthony 20 0 0 0 0 0 0 0 0 0 0 0 0 0 0 0 3 5 24 Santon Jan 25 Shoelike, Stephen 26 Carey, Tristan 27 Jan 28 Reil, Durani Jan 29 Do 0 0 0 0 0 0 0 0 0 0 0 0 0 0 0 0 0 1 20 Garey, Tristan 21 Robinson, David 22 Jan 23 Robinson, David 24 Robinson, David 25 Jan 26 Robinson, David 27 Jan 28 Robinson, David 29 Jan 29 Jan 20 Ja	Total 3-Ptr Rebounds Ref Rebounds Ref Rebounds Ref	Weber State 66 * 5-2, 0-0 ## Player Fig. Fig. Fig. Fig. Fig. Fig. Fig. Fig.
Total 3 - 3 - Ptr	Total 3-Per Review	Page
Officials: Daryl Gellmas, Mark Cook, Jeffrey Kork Technical foolist Longwood-Norm. BVI Norm. Attendance: 10173 Score by periods	Aftendance: 264 Aftend	Identified Folds: Water State devertivity, Scots: 610-tropics. Administration 100



′U 61 • 8-2										
Player	Total FG-FGA	3-Ptr FG-FGA	FT-FTA	Rebound Off Def T	ot PF	TP	а то		Stil Mi	<u>n</u>
DAVIES, Brandon HARTSOCK, Noah ABOUO, Charles	f 1-4 f 6-9 g 4-6	0-0 1-2 1-2	1-2 6-6 2-2	3 6 2 5 2 4	9 3 7 2 6 3	19 11	1 1 1 1 0 2	4	1 2 0 3 1 2	6 5
ZYLSTRA, Brock	g 2-6 g 0-5	2-5 0-4	0-0 1-2	1 1	2 1	6	4 1 0 2	0	0 2	8
WINDER, Anson CUSICK, Craig MARTINEAU, Nick ROGERS, Stephen	2-5 0-0 2-8	2-4 0-0 1-5	4-5 0-0 0-2	0 3 0 1 0 3	3 3 1 0 3 2	ol	6 2 0 0 2 1	0 0 1	0 2 0 1	1
ROGERS, Stephen HARRISON, Damarcus AUSTIN, Nate Team Totals	1-1	1-4 1-1 9-27	0-0 0-0	0 0 0 5 1 2	0 1 5 3 3	3	0 0 1 0	0 0		8 8
G % 1st Half: 7-26 26.9% G % 1st Half: 5-16 31.3% T % 1st Half: 6-9 66.7%				e- 19-49	38.8% 33.3% 73.7%	·			Dead! Rebou	
T % 1st Half: 6-9 66.7% ah 42 • 1-8	2nd half: 8-	-10 80.0	7% Gan	Rebound						
Player Farr, Dijon	FG-FGA	FG-FGA 0-1	1-2	Off Def T	ot PF 7 2	3	A TO	1	Sti Mi	2
Martin, Cedric Washburn, Jason Hines, Chris	f 2-6 c 3-7 g 0-4	2-5 0-0 0-3	4-4 0-0 0-0	0 3 0 3 0 0	3 1 3 4 0 0	6	0 1 0 0 0 0	0 2 0	1 3 0 1 0 1	8
Watkins, Josh Odunsi, Anthony	a 6-15	1-4	1-6	1 4	5 3	14	5 3	1 0	0 2	7
Storey, Kareem Dawson, Javon	0-2 2-7 0-1	0-0 0-4 0-0	2-2 3-4	1 1 4 1	2 4 5 1	6	0 3	0	0 2	7 9
Wilkinson, Blake Team Totals	0-2	0-0 3-17	0-0	1 2 4 2 11 24	3 2 6 35 19	42	0 1	4	1 1	
G % 1st Half: 4-22 18.2% G % 1st Half: 1-9 11.1% T % 1st Half: 8-10 80.0%				ne: 14-52			. 10	•	Deadl	ball
T % 1st Half: 8-10 80.0% cials: Deron White, Bobby Mc hnical fouls: BYU-None. Utah-	2nd half: 3 :Roy, Glen May	3-8 37.5 berry	5% Gan	ne: 11-18	61.1%				3	
endance: 10327	-None.				In	Off	2nd	Fas	at.	
	25 36 6	51 42		Points BY UU	Pain 12 20	Off t T/O 8 2	Chance 12 6	e Bre 2 0	ak Bend 21 9	th
FG - BY 2nd-00:59, UU 2nd-00: gest lead - BY by 22 2nd-00:59, U	12. JU by 4 1st-17:3	13.				core tied ead char				
ficial Basketball Box S ylor vs BYU					stics					
/17/11 12:05 pm at P rylor 86 • 9-0, 0-0			ott Cen							
Player			FT-FTA	Rebound Off Def T	ot PF		A TO		Sti Mir	
Jones III, Perry Acy, Quincy Heslip, Brady	* 11-16 * 3-7 * 6-10	2-2 0-0 6-10	4-7 2-4 0-0	3 5 0 4 0 0	8 3 4 2 0 1	8 18	4 1 0 1 1 1	0	3 33 1 27 2 33	7
Walton, A.J. Miller, Ouincy	* 2-4 * 4-9	1-3 0-0	0-1 0-0	0 4	4 3	5 8	0 1	0	2 33 2 17 0 22	2
Franklin, Gary Bello, Deuce Jefferson, Cory	2-4 0-1 0-3	2-4 0-1 0-0	0-0 0-0 0-0	0 2 0 0 0 0	2 2 0 1 0 1	0	2 0 0 1 1 0	0 1 0	0 12 0 6 0 10	5
Jones, Anthony Jackson, Pierre	0-3 0-1 4-8	0-0 0-1 2-4	0-0 3-3	1 0 0 3	1 0 3 3	0	1 1 7 5	0	1 10)
Team Totals	32-63	13-25	9-15	5 0 10 21 3	1 19	86 1			10 200	-
G % 1st Half: 13-28 46.4% G % 1st Half: 6-10 60.0% T % 1st Half: 6-10 60.0%	2nd half: 19 2nd half: 7- 2nd half: 3	-35 54.3 -15 46.7 I-5 60.0	% Gan % Gan % Gan	e: 32-63 e: 13-25 e: 9-15	50.8% 52.0% 60.0%				Deadb Rebour 2	nall nds
/U 83 • 8-3, 0-0	Total	3-Ptr		Rebound						
Player DAVIES, Brandon ABOUO, Charles	FG-FGA * 6-15	FG-FGA 0-1	6-9	Off Def T	ot PF	18	A TO	1	Stl Mir	5
ABOUO, Charles CUSICK, Craiq ZYLSTRA, Brock	* 7-10 * 1-3 * 1-4	1-4 0-2 1-2	2-2 0-0 1-2	6 3 0 0 0 7	9 4 0 1 7 1	2	2 5 4 1 3 3	0 0	0 22 0 18 1 38	3
HARTSOCK, Noah CARLINO, Matt WINDER, Anson	* 7-14 7-14	0-1 4-8	1-1 0-0	3 2 0 1	5 2 1 4	15 18	1 1 2 4	1	1 24	7
HARRISON, Damarcus	0-0	0-0 1-3 0-0	1-2 1-4 0-0	0 0 1 2 1 2	0 0 3 2 3 2	8	0 0 1 1 0 0	0 1 1	0 1 1 15 0 7	5
	0-1		12-20	3 0	3 2	83 1		6	6 200	
AUSTIN, Nate Team Totals	32-68				47.1%					
Team Totals			% Gan	e: 32-68 e: 7-21	33.3%				Deadb Rebour	nds
Team Totals G % 1st Half: 16-35 45.7% G % 1st Half: 4-14 28.6% T % 1st Half: 6-10 60.0%	2nd half: 16 2nd half: 3 2nd half: 6-	i-33 48.5 i-7 42.9 -10 60.0	% Gan % Gan % Gan	e: 7-21	33.3% 60.0%				Deadb Rebour 4	nds
Team Totals 3 % 1st Half: 16-35 45.7% 6 % 1st Half: 4-14 28.6% 7 % 1st Half: 6-10 60.0% cials: Rick Crawford, Keith Kinhical fouls: Baylor-None. BYL manager: 2200 riott Center sold out	2nd half: 16 2nd half: 3 2nd half: 6- mble, Joe DeRo U-None.	i-33 48.5 i-7 42.9 -10 60.0	% Gan % Gan % Gan	e: 32-68 e: 7-21 e: 12-20	60.0%	~			Rebour 4	nds
Team Totals 3 % 1st Half: 16-35 45.7% 3 % 1st Half: 4-14 28.6% 7 % 1st Half: 6-10 60.0% cials: Rick Crawford, Keith Kir hinical fouls: Baylor-None. BYI molance: 2270 riott Center sold out	2nd half: 16 2nd half: 3 2nd half: 6 mble, Joe DeRo U-None.	i-33 48.5 i-7 42.9 -10 60.0	% Gan % Gan % Gan	e: 32-68 e: 7-21 e: 12-20 Points BU BY	33.3% 60.0% In Paint 24 41	Off T/O 26 20	2nd Chanc 12 24	Fas Brea 2 11	Rebour 4	nds
Team Totals 3 % 1st Half: 16-35 45.7% 3 % 1st Half: 4-14 28.6% 7 % 1st Half: 6-10 60.0% cials: Rick Crawford, Keith Kir hnical fouls: Baylor-None. BYI nordance: 2270 richt Center sold out	2nd half: 16 2nd half: 3 2nd half: 6- mble, Joe DeRo U-None. 1st 2nd To 38 48 8 42 41 8	i-33 48.5 i-7 42.9 -10 60.0 ossa	% Gan % Gan % Gan	e: 7-21 e: 12-20	In Paint 24 41	Off T/O 26 20 core tied ead chan			Rebour 4	nds
Team Totals 5 % 1st Half: 16-35 45.7% 6 % 1st Half: 4-14 28.6% 7 % 1st Half: 6-10 60.0% clais: Rick Crawford, Keith Kirhnical fouit: Saylor-None. BYI indiance: 22700 rott Center sold out ore by periods you	2nd half: 16 2nd half: 3 2nd half: 6- mble, Joe DeRo U-None. 1st 2nd To 38 48 8 42 41 8	i-33 48.5 i-7 42.9 -10 60.0 ossa	96 Gan 96 Gan 96 Gan	e: 7-21 e: 12-20	In Paint 24 41				Rebour 4	nds
Team Totals Sw 1st Hall: 16-35 45.7% Sw 1st Hall: 4-14 28.6% Sw 1st Hall: 4-14 28.6% Sw 1st Hall: 6-10 60.0% Sw 1st Hall: 6-10	2nd half: 16 2nd half: 3 2nd half: 6 mble, Joe DeRo U-None. 1st 2nd To 38 48 8 42 41 8 50. Y by 13 1st-02:2	i-33 48.5 i-7 42.9 i-0 60.0 issa issa issa issa issa	als Fi	e: 7-21 e: 12-20 Points BU BY	In Paint 24 41 S L				Rebour 4	nds
Team Totals % sat Neil: 16-35 45.7% % sat Neil: 16-36 56.7% % sat Neil: 16-36	2nd half: 16 2nd half: 3 2nd half: 6 mble, Joe DeRo U-None. 1st 2nd To 38 48 8 42 41 8 50. Y by 13 1st-02:2	i-33 48.5 i-7 42.9 i-0 60.0 issa issa issa issa issa	als Fi	e: 7-21 e: 12-20 Points BU BY	In Paint 24 41 S L				Rebour 4	nds
Team Totals % 1st Hell: 16-35 45.7% % 1st Hell: 16-35 45.7% % 1st Hell: 16-35 45.7% % 1st Hell: 16-40 28.6% % 1st Hell: 16-40	2nd half: 16 2nd half: 3 2nd half: 6 2nd half: 6 3 2nd half: 6 3 38 48 8 42 41 8 5 5 5 5 6 6 6 7 7 7 7 7 7 7 7 7 7 7 7 7	3-Ptr FG-FGA	als Fi tt Cente	e: 7-21 e: 12-20 Points BU BY Rebound Off Def T	In Paint 24 41 S L	TP	- 2 time ged - 2	s. times.	t lik Bend 19 27	nds h
Team Totals % 15 148: 16-35 45.7% % 15 148: 16-35 45.7% % 15 148: 6-10 60.5% % 15 148: 6-10 60.5% % 15 148: 6-10 60.5% % 15 15 15 15 15 15 15 15 15 15 15 15 15	2nd half: 16 2nd half: 3 2nd half: 6 5 5 5 6 6 6 7 7 7 7 8 7 8 7 8 7 8 8 7 8 8 8 8	3-Ptr FG-FGA 1-2 4-6 4-6 1-2 4-6	FT-FTA	Points BU BY Rebound Off Def T 0 4 0 0 0	In Paint 24 41 St. L	TP 5	- 2 time ged - 2	BIK 0	t Bendi 19 27	n n n n n n n n n n n n n n n n n n n
Team Totals % 15 Hell: 16-35 45-76 % 15 Hell: 4-14 28-66 % 15 Hell: 4-15 28-67 % 15 Hell: 4-16 28-67 % 15 Hell: 4-16 28-67 % 15 Hell: 4-16 28-67 Hell	2nd half: 16 2nd half: 3 2nd half: 3 2nd half: 6 white, Joe DeRe U-None. 1st 2nd Tr 38 48 t 42 41 t 50 Grore Gar rovo, Utah, Total FG-FGA * G-FGA	3-Ptr FG-FGA	els Fi tt Cente	Points BU BY Rebound Off Def T 0 4	In Paint 24 41 Stics	TP 5 14 16 18	- 2 time ged - 2	Blk 0	t Bendi 19 27	n n n n n n n n n n n n n n n n n n n
Team Totals % 1st Hell: 16-35 45.7% % 1st Hell: 16-35 45.7% % 1st Hell: 16-35 45.7% % 1st Hell: 16-30 42.6% % 1st Hell: 16-30 62.6% % 1st Hell: 16-30	2nd half: 16 2nd half: 3 2nd half: 6 2nd half: 6 3nd half: 6 4 4 half: 6 4 4 half: 6 5 5 5 6 6 7 7 8 7 8 7 8 8 8 8 8 8 8 8 8 8 8 8	3-Ptr FG-FGA 1-2 1-1 1-1 1-2 1	FT-FTA 0-0 0-0 4-5 0-0 0-0 0-0	Points BU BY	In Paint 24 41 5 L Stics	TP 5 14 16 18 10 2 0	A TO 9 3 1 4 1 2 2 5 5 0 1 2 0 1	BIK 0 0 1 1 1 0 0 0	Rebour 4	nds n 1 1 7 7 3 2 2 4 8 8 8 3 3
Team Totals % 11 Hell: 16-35 45.7% % 11 Hell: 16-35 45.7% % 12 Hell: 41-38.6% % 12 Hell:	2nd half: 16 2nd half: 6 2nd half: 6 2nd half: 6 3nd h	atal 33 48.5 56.0 56.0 56.0 56.0 56.0 56.0 56.0 56	FT-FTA 0-0 0-0 4-5 3-4 0-0 0-0 0-0 0-0	Points BU BY	In Painting S L L S S S L L S S L L S S L L S S L L L S S L L L S S L	TP 5 14 16 18 10 2 0 0	- 2 timer of the second of the	Blk 0 0 1 1 1 0 0 0 0 0 0	Rebour 4	n 1 1 7 7 7 7 3 2 2 4 4 8 8 3 3 1 1 6 6
Team Totals % 1st Hell: 16-35 45.7% % 1st Hell: 16-35 45.7% % 1st Hell: 16-35 45.7% % 1st Hell: 16-36 42.6% % 1st Hell: 16-36 62.7% % 1st Hell: 16-36	2nd half: 16 2nd half: 3 2nd half: 6 2nd half: 6 3 2nd half: 6 3 2nd half: 6 3 2nd half: 6 3 8 48 8 3 8 42 41 8 5 5 6 5 7 6 7 1 7 1 1 1 1 1 1 1 1 1 1 1 1 1 1 1	3-Ptr A 1-2 4-6 0-0 1-1 1-2 5-5 0-0 0-0 0-0 0-0 0-0 0-0 0-0 1-7 7-7 4-7 1-2 1-2 1-2 1-2 1-2 1-2 1-2 1-2 1-2 1-2	FT-FTA 0-0 0-0 4-5 3-4 0-0 0-0 0-0 0-0 5-6 0-0 2-2	## c: 12-20 Points Bu Bu Bu Bu Bu Bu Bu B	In Painting 24 41 1 S L Stics	TP 5 14 16 18 10 2 0 0 7 7 2 4	- 2 timeged - 2 A TO 9 9 1 4 1 2 5 5 0 1 1 0 0 1 2 0 1 0 0	BIK 0 0 1 1 1 0 0 0 0 0 0 0 0 0 0	Stl Mili 3 3 3 3 3 3 3 3 3 3 0 2 2 3 0 3 4 0 0 1 0 0 1 0 0 1 1 0 0 0 1 0 0 0 1 0 0 0 1 0 0 0 0 1 0 0 0 0 1 0 0 0 0 0 1 0	nds n 11 7 7 3 2 4 8 8 8 7 7 8
Team Totals % 11 Hell: 16-35 45.7% % 11 Hell: 16-35 45.7% % 11 Hell: 16-35 45.7% % 11 Hell: 16-36 45.7% % 11 Hell: 16-36 45.7% % 11 Hell: 16-36 45.7% Hell: 16	2nd half: 16 2nd half: 6 2nd half: 6 2nd half: 6 3 3 48 8 3 2nd half: 6 3 3 48 8 3 2nd half: 6 3 3 4 2 41 8 3 3 4 2 41 8 3 5 - 7 5 - 7 6 - 11 7 - 12 4 - 11 1 - 1 1 - 1 1 - 1 2 28-53	33 48.5 66.0 60.0 60.0 60.0 60.0 60.0 60.0 60	FT-FTA 0-0 0-0 0-0 0-0 0-0 0-0 0-0 0-0 0-0 15-6 0-0 0-2-2	Points Bu BY Point	In Painting 24 41 St. L. St. L	TP 5 14 16 18 10 2 0 0 7 7 2 4	- 2 timer a TO 9 3 1 4 4 1 2 2 5 5 0 0 1 2 0 0 0 0 1 0 0 0 1 0 0 0 1 0 0 0 1 0 0 0 1 0 0 0 1 0 0 0 1 0 0 0 0 1 0	Blk 0 0 1 1 1 0 0 0 0 0 0 0	t Bendu 4 t Stil Mill 19 27 Stil Mill 19 27 Stil Mill 19 27 0 3 3 3 3 3 3 3 3 3 3 3 3 3 3 3 3 3 3	nds
Team Totals % 15 Half 16-35 45-7% Half	2nd half: 16 2nd half: 6 2nd half: 6 2nd half: 6 3 3 48 8 3 2nd half: 6 3 3 48 8 3 2nd half: 6 3 3 4 2 41 8 3 3 4 2 41 8 3 5 - 7 5 - 7 6 - 11 7 - 12 4 - 11 1 - 1 1 - 1 1 - 1 2 28-53	33 48.5 66.0 60.0 60.0 60.0 60.0 60.0 60.0 60	FT-FTA 0-0 0-0 0-0 0-0 0-0 0-0 0-0 0-0 0-0 15-6 0-0 0-2-2	## c: 12-20 Points Bu Bu Bu Bu Bu Bu Bu B	In Painting 24 41 St. L. St. L	TP 5 14 16 18 10 2 0 0 7 7 2 4	- 2 timeged - 2 A TO 9 9 1 4 1 2 5 5 0 1 1 0 0 1 2 0 1 0 0	BIK 0 0 1 1 1 0 0 0 0 0 0 0 0 0 0	Rebour 4	nds
Team Totals % 15 Hell: 16-35 45-76 % 15 Hell: 6-16 28-66 % 15 Hell: 6-17 28-66 % 15 Hell: 6-18 28-66 % 15 Hell: 6-18 28-66 Hell: 6-1	2nd half: 16 2nd half: 3 2nd half: 6 3 2nd half: 6 10 10 10 11 11 11 11 11 11 11 11 11 11	3-Ptr FG-FGA 1-2 4-6 0-0 0-0 0-0 0-0 0-0 0-7 7.8 s 13 -2 7.7 5.1 s 13 -2 7.7 5.7 5.1 s 13 -2 7.7 5.1 s 13 -2 7	FT-FTA 0-0 0-0 4-5 3-4 4-5 0-0 0-0 0-0 0-0 1-5-6 0-0 2-2 14-17	Points Bu Br Points Bu Br Points Bu Br Br Points Bu Br	In Paint 24 4 1 1 1 1 1 1 1 1 1 1 1 1 1 1 1 1 1	TP 5 14 16 18 10 2 2 0 0 7 7 2 4 4 78 2	- 2 timeged - 2 A TO 9 9 1 4 1 2 5 5 0 1 1 0 0 1 2 0 1 0 0	Blk 0 0 1 1 1 0 0 0 0 0 0 0 0 3	Rebour 4	nds h h n 11 7 7 2 4 4 8 8 3 1 6 7 8 0 o ands
Team Totals % 15 Half 16-35 45-76 % 15 Half 16-35 46-76 % 15 Half 16-35 36-76 % 15 Half	204 belt / 302 belt /	3-23 46.5 25.2 25.2 25.2 25.2 25.2 25.2 25.2 2	FT-FTA 0-0 0-0 4-5 0-0 0-0 4-5 0-0 0-0 2-2 14-17 0-2 14-17 0-2 1-2 1-2	e: 7-21 Points BU BY Rebound 1 0 0 4 1 1 0 0 0 0 1 1 1 0 0 2 2 2 4 1 1 7 Rebound Re	60.0% In Paint 24 1 1 1 1 1 1 1 1 1 1 1 1 1 1 1 1 1 1	TP 5 14 16 18 10 0 7 7 2 4 4 78 2 2 TP 2 8	A TO 9 3 4 1 2 2 5 5 0 1 2 2 0 1 0 0 0 0 0 0 0 0 0 0 0 0 0 0	Blk 0 0 1 1 1 0 0 0 0 0 0 3 3	Sti Mii Bendi 19 27 27 27 27 27 28 21 21 21 21 21 21 21 21 21 21 21 21 21	nds n 1773224488331166778 0 0 oball shills
Team Totals % 1st Hell: 16-35 45.7% % 1st Hell: 16-35 45.7% % 1st Hell: 16-35 45.7% % 1st Hell: 16-36 42.6% % 1st Hell: 16-30 60.7% Findiance: 270	2nd self: 3 2nd self: 6 2nd self: 3 2nd self: 6	3-91 49.5 10 60.0 10 10 10 10 10 10 10 10 10 10 10 10 10	FT-FTA 0-0 0-0 0-0 0-0 0-0 0-0 0-0 0-0 0-0 0-	e: 7-21 Points Rebound Report Rebound Report Rebound Report Rebound Report Rebound Report	60.0% In Paint 24 1 1 1 1 1 1 1 1 1 1 1 1 1 1 1 1 1 1	TP 5 14 16 18 10 0 7 7 2 4 7 8 2 2 8 10 1 26 2 6 2 6	A TO 9 3 1 4 1 2 2 5 5 0 0 1 1 2 0 0 0 1 2 0 0 0 20 A TO 1 0 4 4 1 1 5	Blk 0 0 0 1 1 1 0 0 0 0 0 0 0 0 0 0 0 0 0	Rebour 4	nds n 1 1 7 7 3 2 2 4 8 8 3 3 1 1 6 6 7 7 8 0 0 0 0 0 0 0 0 0 0 0 0 0 0 0 0 0
Team Totals % 15 Half 16-35 45-7% Totals % 15 Half 16-35 45-7% Half 16-36 55-7% Half 16-3	2-d also 3	3-Ptr FG-FGA 3-Ptr 27-51,9 3-Ptr 37-7 42.9 3-Ptr 33-33 3-Ptr FG-FGA 1-2 4-6 0-0 0-0 0-0 0-0 3-Ptr FG-FGA 0-2 3-Ptr 7 57.1 3-Ptr FG-FGA 0-1	FT-FTA 0-0 0-0 4-5 - 6 0-0 0-0 0-0 0-0 0-0 0-0 0-0 0-0 0-0	Points By Points By Points By Points By Points By	50.0% PFF Paint Stics S S S S S S S S S S S S S S S S S S S	TP 5 14 16 18 10 2 0 0 7 7 2 4 4 78 2 8 10 1 2 26 16 10 0 4	A TO 9 3 1 4 4 1 5 5 0 0 1 0 0 0 0 0 0 0 0 0 0 0 0 0 0	Blk 0 0 0 1 1 1 0 0 0 0 0 0 3 3 Blk 2 0 0 0 0 0 0 0 0 0 0 0 0 0 0 0 0 0 0	Sti	$\frac{n}{11732248833116778}$
Team Totals % 11 Helf: 16-35 45.7% % 12 Helf: 16-35 45.7% Helf: 16-35 4	2nd self: 3 2nd self: 6 2nd self: 3 2nd self: 6	33 48.5 25.2 35.2 35.2 35.2 35.2 35.2 35.2 35	FT-FTA 0-0 0-0 0-0 0-0 0-0 0-0 0-0 0-0 0-0 0-	Points with the property of th	In Palinting 4 4 3 3 0 1 1 0 1 0 1 0 1 0 1 0 1 0 1 0 1 0	TP TP 5 14 16 18 10 0 7 7 2 4 4 78 2 2 8 10 1 6 16 0 0 4 4 0 0 20 20 20	A TO 9 3 1 4 1 1 2 2 5 0 0 1 1 0 0 0 1 1 0 20 A TO 1 4 4 4 4 1 5 2 2 0 0 3 1 0 0 0 20 A TO 1 4 4 4 5 2 2 0 3 1 1 0 0 0 2 0 2 0 2 0 2 0 2 0 2 0 2 0 2	Blk 0 0 0 1 1 1 0 0 0 0 0 0 0 0 0 0 0 0 0	SSt Mili Mili SSt Mili Mili Mili Mili Mili Mili Mili Mil	nds n 11773224883116678800 nn 22449688334119
Team Totals % 11 Helf: 16-35 45-76 % 12 Helf: 16-35 45-76 Helf: 16	2nd self: 3	-33 46.5 26.5 26.5 26.5 26.5 26.5 26.5 26.5 2	FT-FTA 0-0 0-0 0-0 0-0 0-0 0-0 0-0 0-0 0-0 0-	e: 7-21 Founts for the first	50.0% In Painting 4 1 3 1 1 1 1 1 1 1 1 1 1 1 1 1 1 1 1 1	TP	A TO 9 3 4 1 2 2 5 0 1 2 0 0 1 0 0 0 0 1 0 20 A TO 20 20 20 20 20 20 20 20 20 20 20 20 20	Blk 0 0 0 1 1 1 0 0 0 0 0 0 0 0 0 0 0 0 0	Stt Mil.	nds n 1177322488331166778 0 n 2244968834411944
Team Totals % 11 Hell: 16-35 45.7% % 12 Hell: 16-36 45.7% % 12 Hell: 16-36 45.7% % 12 Hell: 16-36 45.7% ### 12 Hell: 16-36 53.8% ### 13 Hell: 16-36 53.8% ### 14-36 53.8% ### 15 Hell: 16-36 53.8% ### 15	2-d alert 2-d	3. and 1.	FT-FTA 0-0 0-0 4-5 3-4 0-0 0-0 4-5 3-4 0-0 0-0 0-0 0-0 0-0 0-0 0-0 1-2 1-2 1-2 2-3 0-0 0-0 0-0 0-0 0-0 0-0 0-0 0-0 0-0 0	Partial Stati Rebound of Del 1 Rebound of Del	In Paint 41 1 1 1 1 1 1 1 1 1 1 1 1 1 1 1 1 1 1	TP TP 5 14 16 18 10 0 7 7 2 4 4 78 2 2 8 10 1 2 8 10 1 4 0 0 7 7 7 1 1 1 1 1 1 1 1 1 1 1 1 1 1 1	A TO 9 3 4 1 2 2 5 0 1 2 0 0 1 0 0 0 0 1 0 20 A TO 20 20 20 20 20 20 20 20 20 20 20 20 20	Blk 0 0 0 1 1 1 0 0 0 0 0 0 0 0 0 0 0 0 0	SSt Mili Mili SSt Mili Mili Mili Mili Mili Mili Mili Mil	nds n 1177322448831166788
Team Totals % 11 Helf: 16-35 45-76 % 12 Helf: 16-35 45-76 % 13 Helf: 16-35 45-76 % 13 Helf: 16-35 45-76 % 14 Helf: 16-35 45-76 Helf: 16-35 51-76 Helf: 16-35 5	2-d alset 3 2-d alset 3 2-d alset 3 2-d alset 3 2-d alset 6 2-d alset 3 2-d alset 6 2-d alset 3 2-d alset 6 2-d alset 2-d	3. and 1.	FT-FTA 0-0 0-0 4-5 3-4 0-0 0-0 4-5 3-4 0-0 0-0 0-0 0-0 0-0 0-0 0-0 1-2 1-2 1-2 2-3 0-0 0-0 0-0 0-0 0-0 0-0 0-0 0-0 0-0 0	Partial Stati Rebound of Del 1 Rebound of Del	In Painting Pain	TP TP 5 14 16 18 10 0 7 7 2 4 4 78 2 2 8 10 1 2 8 10 1 4 0 0 7 7 7 1 1 1 1 1 1 1 1 1 1 1 1 1 1 1	A TO 9 3 4 1 2 2 5 0 1 2 0 0 1 0 0 0 0 1 0 20 A TO 20 20 20 20 20 20 20 20 20 20 20 20 20	Blk 0 0 0 1 1 1 0 0 0 0 0 0 0 0 0 0 0 0 0	Stil Mil	nds n 1177322488331166778 0 0 3 3 3 1 1 1 1 1 2 2 4 4 9 9 6 8 8 3 3 4 4 1 1 9 9 4 0 0 3 3 3 1 1 1 1 1 1 1 1 1 1 1 1 1 1 1
Team Totals % 15 Hell: 16-35 45-76 Hell: 16	2nd ball: 1	3.33 46.5 10.6 10.6 10.6 10.6 10.6 10.6 10.6 10.6	FT-FTA 0-0 0-0 4-5 3-4 0-0 0-0 4-5 3-4 0-0 0-0 0-0 0-0 0-0 0-0 0-0 1-2 1-2 1-2 2-3 0-0 0-0 0-0 0-0 0-0 0-0 0-0 0-0 0-0 0	Partial Stati Rebound of Del 1 Rebound of Del	In Painting Painti	TP 5 14 16 18 19 2 2 4 4 78 2 2 8 10 10 2 2 7 7 9 3 2 2	A TO 9 3 1 1 4 2 2 5 0 0 1 1 0 0 0 0 0 0 0 0 2 0 3 1 1 1 2 9 16	Blk 0 0 0 1 1 1 1 0 0 0 0 0 0 0 0 0 0 0 0	Stil Mili Stil	nds n 1177322448831166788
Team Totals % 11 Helf: 16-35 45.7% Helf: 16-35 55.4% Helf: 16	2d abril	3. and 1.	FT-FTA 0-0 0-0 4-5 3-4 0-0 0-0 4-5 3-4 0-0 0-0 0-0 0-0 0-0 0-0 0-0 1-2 1-2 1-2 2-3 0-0 0-0 0-0 0-0 0-0 0-0 0-0 0-0 0-0 0	Partial Stati Rebound of Del 1 Rebound of Del	In Paint 41 1 1 1 1 1 1 1 1 1 1 1 1 1 1 1 1 1 1	TP 5 14 16 18 19 2 2 4 4 78 2 2 8 10 10 2 2 7 7 9 3 2 2	A TO 9 3 4 1 2 2 5 0 1 2 0 0 1 0 0 0 0 1 0 20 A TO 20 20 20 20 20 20 20 20 20 20 20 20 20	Blk 0 0 0 1 1 1 1 0 0 0 0 0 0 0 0 0 0 0 0	Stil Mili Stil	nds n 11773324488331166788000 aball de la 1199400 aball de la 1199



2011-12 SEASON STATS BYU Combined Team Statistics (as of Dec 20, 2011) All games

RECORD:	OVERALL	HOME	AWAY	NEUTRAL
ALL GAMES	9-3	5-1	1-1	3-1
CONFERENCE	0-0	0-0	0-0	0-0
NON-CONFERENCE	9-3	5-1	1-1	3-1

					Total		3-Poir	nt	F-Thro	w		Rebou	nds									
##	Player	gp-gs	min	avg	fg-fga	fg%	3fg-fga	3fg%	ft-fta	ft%	off	def	tot	avg	pf	dq	а	to	blk	stl	pts	avg
34	HARTSOCK, Noah	12-12	378	31.5	79-138	.572	6-16	.375	40-48	.833	21	54	75	6.3	25	0	23	12	27	11	204	17.0
10	CARLINO, Matt	2-1	53	26.5	10-23	.435	6-13	.462	2-2	1.000	1	7	8	4.0	7	0	13	9	1	4	28	14.0
01	ABOUO, Charles	12-12	318	26.5	51-102	.500	20-40	.500	26-38	.684	28	59	87	7.3	30	0	33	32	5	15	148	12.3
00	DAVIES, Brandon	12-12	306	25.5	48-104	.462	0-1	.000	30-42	.714	27	55	82	6.8	38	2	24	26	14	12	126	10.5
21	ROGERS, Stephen	10-2	198	19.8	38-74	.514	15-38	.395	8-13	.615	2	20	22	2.2	14	1	18	11	5	8	99	9.9
13	ZYLSTRA, Brock	12-12	328	27.3	41-89	.461	23-55	.418	11-13	.846	9	32	41	3.4	19	0	25	19	1	15	116	9.7
20	WINDER, Anson	11-6	219	19.9	21-46	.457	12-32	.375	9-17	.529	2	14	16	1.5	8	0	34	17	3	9	63	5.7
24	HARRISON, Damarcus	11-0	126	11.5	19-57	.333	7-25	.280	7-14	.500	3	8	11	1.0	10	0	7	10	1	6	52	4.7
33	AUSTIN, Nate	12-0	139	11.6	22-33	.667	4-8	.500	7-13	.538	12	32	44	3.7	30	1	4	7	5	3	55	4.6
02	CUSICK, Craig	12-3	185	15.4	9-24	.375	5-18	.278	7-10	.700	1	15	16	1.3	17	0	31	7	0	6	30	2.5
12	SHARP, Josh	10-0	112	11.2	8-15	.533	1-3	.333	2-5	.400	8	15	23	2.3	14	0	8	9	0	1	19	1.9
14	MARTINEAU, Nick	9-0	26	2.9	2-5	.400	1-1	1.000	1-2	.500	0	3	3	0.3	0	0	4	2	0	1	6	0.7
05	COLLINSWORTH, Chr	2-0	12	6.0	0-2	.000	0-1	.000	0-0	.000	0	1	1	0.5	3	0	1	3	1	0	0	0.0
	Team										18	25	43					1				
	Total	12	2400		348-712	.489	100-251	.398	150-217	.691	132	340	472	39.3	215	4	225	165	63	91	946	78.8
	Opponents	12	2400		272-694	.392	85-250	.340	120-189	.635	121	271	392	32.7	210	-	160	187	36	65	749	62.4

TEAM STATISTICS	ВҮ	OPP
SCORING	946	749
Points per game	78.8	62.4
Scoring margin	+16.4	-
FIELD GOALS-ATT	348-712	272-694
Field goal pct	.489	.392
3 POINT FG-ATT	100-251	85-250
3-point FG pct	.398	.340
3-pt FG made per game	8.3	7.1
FREE THROWS-ATT	150-217	120-189
Free throw pct	.691	.635
F-Throws made per game	12.5	10.0
REBOUNDS	472	392
Rebounds per game	39.3	32.7
Rebounding margin	+6.7	-
ASSISTS	225	160
Assists per game	18.8	13.3
TURNOVERS	165	187
Turnovers per game	13.8	15.6
Turnover margin	+1.8	-
Assist/turnover ratio	1.4	0.9
STEALS	91	65
Steals per game	7.6	5.4
BLOCKS	63	36
Blocks per game	5.3	3.0
ATTENDANCE	79376	42715
Home games-Avg/Game	6-13229	2-10298
Neutral site-Avg/Game	-	4-5530

Score by Periods	1st	2nd	Totals
BYU	446	500	946
Opponents	342	407	749

Date	Opponent		Score	Att.
11/11/11	at Utah State	L	62-69	10270
11/15/11	BYU-HAWAII	W	73-52	13435
11/18/11	LONGWOOD	W	92-60	10173
11/22/11	PRAIRIE VIEW A&M	W	90-51	11760
11/25/11	vs Nevada	W	76-55	3424
11/26/11	vs Wisconsin	L	56-73	2634
11/30/11	vs Northern Arizona	W	87-52	3215
12/03/11	vs Oregon	W	79-65	12845
12/07/11	WEBER STATE	W	94-66	11676
12/10/11	at Utah	W	61-42	10327
12/17/11	BAYLOR	L	83-86	22700
12/20/11	BUFFALO	W	93-78	9632

^{* -} Conference game

