

Kyle Chilton, BYU Athletic Communications | O: (801) 422-4909 | C: (801) 372-2080 | kyle_chilton@byu.edu | facebook.com/byubasketball, @byubasketball

	В	/U 2012-13 SC	HEDUL	E
024	Wed	Cougar Tipoff (Ex)		84-70
026	Fri	SE Okla. State (Ex)	BYUtv	W, 103-57
N3	Sat	Findlay (Ex)	BYUtv	W, 90-61
N9	Fri	Tennessee State#	BYUtv	W, 81-66
N13	Tue	Georgia State#	BYUtv	W, 80-62
N16	Fri	vs. Florida State#	truTV	L, 70-88
N17	Sat	vs. Notre Dame#	truTV	L, 68-78
N21	Wed	UT-San Antonio	BYUtv	W, 81-62
N24	Sat	Cal State Northridge	BYUtv	W, 87-75
N28	Wed	vs. Montana^	BYUtv	W, 85-60
D1	Sat	at Iowa State	Cyclones.tv	L, 62-83
D8	Sat	Utah	BYUtv	W, 61-58
D15	Sat	at Weber State	BYUtv	W, 78-68
D18	Tue	Eastern New Mexico	BYUtv	W, 95-62
D21	Fri	at Baylor	ESPN2	L, 64-79
D27	Thu	Northern Arizona	BYUtv	W, 84-54
D29	Sat	vs. Virginia Tech^	ESPNU	W, 97-71
J3	Thu	Loyola Marymount*	BYUtv	W, 92-51
J5	Sat	at San Francisco*	BYUtv	W, 80-76
J10	Thu	Pepperdine*	BYUtv	W, 76-51
J12	Sat	at Santa Clara*	TWC/Root	W, 82-64
J16	Wed	Saint Mary's*	ESPNU	L, 69-70
J19	Sat	San Diego*	BYUtv	W, 74-57
J24	Thu	at Gonzaga*	ESPN2	L, 63-83
J26	Sat	at Portland*	ESPNU	W, 85-67
<u>J31</u>	Thu	at Pepperdine*	TWC/Root	W, 63-61
F2	Sat	Santa Clara*	BYUtv	W, 96-79
F7	Thu	at San Diego*	BYUtv	L, 68-74
F9	Sat	San Francisco*	BYUtv	L, 87-99
F16	Sat	Portland*	BYUtv	W, 86-72
F19	Tue	Utah State	BYUtv	W, 70-68
F21	Thu	at Saint Mary's*	ESPN2	L, 57-64
F28	Thu	Gonzaga*	ESPN2	L, 65-70
M2	Sat	at Loyola Marymount*	ESPNU	W, 73-70
M8	Fri	vs. San Diego+	ESPNU	L, 69-72
M19	Tue	Washington~	ESPN	7:30 p.m.

All times local to site

- # Acura Coaches vs. Cancer Classic
- ^ at EnergySolutions Arena
- * West Coast Conference game
- +WCC Championships at the Orleans Arena
- ~National Invitational Tournament



WASHINGTON (18-15, 9-9 PAC-12) **HUSKIES - No. 6 seed**

Head Coach..... Lorenzo Romar Alma Mater Cincinnati, 1992 Division I Career Record . 330-216 (17th) Record at Washington . 237-128 (11th)

GAME INFORMATION

TV Talent . . . Roxy Bernstein (play-by-play) Sean Farnham (analyst) Live Video watchespn.com Radio KSL 102.7 FM / 1160 AM BYU Radio - Sirius XM 143 Radio Talent. . Greg Wrubell (play-by-play) Live Audio KSL.com Live Stats BYUcougars.com

SERIES INFORMATION

Series Record . . . Washington leads 10-8 Last Meeting. UW won 83-68, 12/9/97 H/A/N 4-4/4-5/0-1



BYU (21-11, 10-6 WCC) **COUGARS - No. 3 seed**

Head Coach......Dave Rose Alma Mater Houston, 1983 Division I Career Record . . 206-65 (8th) Record at BYU Same

BYU STORYLINES



- This will mark BYU's 11th appearance in the NIT. The Cougars have a 12-8 record in the NIT, including titles in 1951 and 1966.
- BYU has played in the NIT in the following years: 1951, 1953, 1954, 1966, 1982, 1986, 1994, 2000, 2002, 2006 and 2013.
- BYU is 6-1 all-time in NIT games played in the Marriott Center with the only loss coming to Washington in 1982.
- BYU retired the jerseys of Mel Hutchins and Roland Minson on Feb. 16, 2013. Hutchins and Minson led the Cougars to the 1951 NIT title.

BYU'S PROJECTED STARTING LINEUP



#10 | Matt Carlino Guard 6-2 | 175 | So.

Scottsdale, Ariz.



#2 | Craig Cusick Guard 6-2 | 185 | Sr. Orem. Utah



#3 | Tyler Haws Guard 6-5 | 200 | So. Alpine, Utah Lone Peak HS

Orem HS



#13 | Brock Zylstra Guard 6-6 | 210 | Sr. La Verne, Calif. Bonita HS



#0 | Brandon Davies Forward 6-9 | 235 | Sr. Provo, Utah

Provo HS

 GP/GS
 MPG
 Pts
 Reb
 Ast
 Stl
 FG%
 3PT%
 FT%

 32/28
 28.1
 10.7
 3.2
 4.3
 1.8
 .414
 .306
 .695

Last Game: Had 13 points, 7 rebounds, 2 assists and 1 steal vs. San Diego in the WCC Tournament

Notes: Scored in double figures in 13 of 16 league games ... has totaled 3-plus steals 11 Bloomington South HS times this season ... Feb. 4 WCC Player of the Week

GP/GS	MPG	Pts	Reb	Ast	Stl	FG%	3PT%	FT%
32/12	20.2	4.3	2.4	2.2	0.9	.395	.414	.667

Last Game: Had 4 points, 1 rebound, 1 assist and 1 steal vs. San Diego in the WCC Tournament

Notes: Hit 16 of 24 (.667) from three in WCC play ... has started 12 games

GP/GS	MPG	Pts	Reb	Ast	Stl	FG%	3PT%	FT%
32/32	33.8	20.9	4.6	1.9	1.3	.473	.386	.868

Last Game: Hit 7 of 13 from the field and 5 of 6 from the free throw line for 20 points vs. San Diego in the WCC Tournament

Notes: Has scored 20-plus points 21 times and has led the team in scoring 18 times ... two-time WCC Player of the Week (Dec. 31, Jan. 14) ... earned All-WCC/All-District honors

GP/GS	MPG	Pts	Reb	Ast	Stl	FG%	3PT%	FT%
32/29	24.9	7.2	3.8	1.9	0.9	425	346	707

Last Game: Had 4 points, 4 rebounds and 1 assist vs. San Diego in the WCC Tournament Notes: Has started games at both shooting guard and power forward this season ... has hit 2-plus threes in 12 games

GP/GS	MPG	Pts	Reb	Ast	Blk	FG%	3PT%	FT%
32/32	28.9	17.6	7.8	2.5	1.0	.533	.308	.676

Last Game: Totaled 20 points, 9 rebounds and a career-best 8 assists vs. San Diego in the WCC Tournament

Notes: Is averaging at least one of everything (points, rebounds, assists, blocks, steals) and has 9 double-doubles this season ... earned All-WCC and All-District honors

C	OFF THE BENCH								
No.	Name	Pos.	Ht.	Wt.	Yr.	Pts.	Reb.	Hometown (Previous School)	Notes
1	Raul Delgado	G	6-2	195	Jr.	1.9	1.0	Chihuahua, Mexico (Western Neb. CC)	Played 1 minute vs. San Diego in the WCC Tournament
5	Agustin Ambrosino	F	6-8	225	Jr.	1.9	1.4	Cordoba, Argentina (Salt Lake CC)	Had 2 rebounds vs. San Diego in the WCC Tournament
12	Josh Sharp	F	6-7	185	So.	4.4	3.9	Highland, Utah (Utah)	Had 2 points and 1 assist vs. San Diego in the WCC Tournament
20	Anson Winder	G	6-3	195	So.	2.3	1.1	Las Vegas, Nev. (Bishop Gorman HS)	Had 1 board vs. San Diego in the WCC Tournament
23	Cory Calvert	G	6-3	185	Fr.	1.9	0.7	Parker, Colo. (Chaparral HS)	Had 1 rebound vs. San Diego in the WCC Tournament
30	Cooper Ainge	G	6-0	175	Fr.	_	_	Wellesley, Mass. (Wellesley HS)	Is redshirting in 2012-13
33	Nate Austin	F	6-11	230	So.	3.5	4.2	Alpine, Utah (Lone Peak HS)	Started vs. San Diego in the WCC Tournament, had 6 points and 4 boards
42	lan Harward	С	6-11	215	Fr.	1.0	1.0	Orem, Utah (Orem HS)	Did not play vs. San Diego in the WCC Tournament
44	Bronson Kaufusi	F	6-7	260	Fr.	1.2	1.8	Provo, Utah (Timpview HS)	Played 7 minutes vs. San Diego in the WCC Tournament

BYU BASKETBALL

WASHINGTON

Overall Series Record: Washington leads 10-8 BYU Record in Provo: 4-4

BYU Record at Washington: 4-5 BYU Record at Neutral Sites: 0-2 BYU Record Under Dave Rose: 0-0

Last 10 vs. Washington

12-4-59	Washington	54-52	W
12-5-59	Washington	52-60	L
12-2-60	at Washington	65-63	W
12-3-60	at Washington	54-74	L
11-28-80	at Washington	80-70	W
3-10-82	Washington+	63-66	L
12-22-84	No. 7 Washington	84-75	W
12-19-85	at Washington	68-74	L
11-26-96	at Washington	44-95	L
12-9-97	Washington	68-83	L
	+NIT		

Washington's projected starting lineup

No.	Name	Ht.	Pos.	Ppg	Rpg
40	Shawn Kemp, Jr.	6-9	F	6.0	2.7
5	Aziz N'Diaye	7-0	С	8.9	9.2
0	Abdul Gaddy	6-3	G	11.0	3.2
15	Scott Suggs	6-6	G	12.4	2.2
23	C.J. Wilcox	6-5	G	16.7	4.4

San Diego's last game

L, 77-80 (OT) vs. Oregon, 3/14/13 (Pac-12 Tourney)

BYU	CATEGORY	,
21-11, 10-6	W-L	18-15, 9-9
5-5	Last 10	5-5
2-3	Last 5	3-2
76.5	PPG	67.6
69.2	Opp PPG	66.5
+7.3	Margin	+1.1
.458	FG%	.436
.423	FG% Def	.431
.335	3FG%	.342
5.6	3FG/Game	5.2
.330	Opp 3FG%	.343
.721	FT%	.678
38.3	RPG	36.5
35.0	Opp RPG	32.1
+3.3	Margin	+4.4
15.6	Assist/Game	11.7
12.2	TO/Game	13.3
14.3	Opp TO/Game	12.3
+2.0	Margin	-1.0
8.5	Steals/Game	5.2
2.4	Blocks/Game	4.1

BY THE NUMBERS

The number of players in BYU history to reach 1,000 career points as a sophomore. Danny Ainge was the first to do so and had 1,130 points in 57 games by the end of his sophomore season (1978-79). Sophomore Tyler Haws joined Ainge earlier this season when he reached the 1,000 career point mark at Gonzaga. Haws currently has 1,066 points in 67 games.

BYU has won a postseason game for three-straight years, a program record. The Cougars defeated Florida 99-92 in double overtime in the first round of the NCAA Tournament in 2010 and in 2011 BYU advanced to the Sweet 16 with wins over Wofford and Gonzaga. Last season, the Cougars overcame a 25-point deficit to defeat Iona in the First Four in Dayton. It marked the largest deficit overcome in the history of the NCAA Tournament.

Dave Rose and the Cougars have reached the postseason for an eighth-straight season, a BYU record. In his first year as head coach, Rose and the Cougars went to the 2006 NIT. That was followed by six-straight trips to the NCAA Tournament and this season's NIT bid.

Matt Carlino hit a three in 14-straight games before the streak ended at Saint Mary's. His streak tied Jimmer Fredette (2010) and Terrell Lyday (2001) for the eighth-longest streak of consecutive games with a 3-pointer in program history.

Brandon Davies has taken 20 charges through 32 games, including a season high of three vs. Tennessee State. He has now taken 49 charges the last two seasons, including 31 in 2011-12. Nate Austin has taken eight charges this season after drawing 29 offensive fouls last season.

The number of times Tyler Haws has scored 20-plus points this season. His 21 20-point games rank seventh for most in a season in BYU history and are the most by a sophomore. Jimmer Fredette owns the record at 33 his senior season (10-11), Michael Smith (88-89) and Devin Durrant (83-84) both had 27 20-point games as seniors, Danny Ainge (80-81) had 24 20-point games as a senior and Fredette (09-10) and Smith (87-88) both had 22 20-point games as juniors.

The number of career double-doubles for senior Brandon Davies. He has nine double-doubles this season, with 22 points and 10 rebounds vs. UTSA, 21 and 10 vs. Montana, 26 and 17 at Baylor, 27 and 10 vs. Northern Arizona, 20 and 10 at Portland, 20 and 12 at Pepperdine, 16 and 11 vs. Santa Clara, 20 and 10 at San Diego and 12 and 11 vs. Gonzaga.

Dave Rose (2005 to present) is second all-time in BYU basketball history with 206 career victories, behind only the great Stan Watts, who coached the Cougars to 371 wins from 1949 to 1972 and was inducted into the Naismith Memorial Basketball Hall of Fame in 1986.

BYU WCC PLAYER OF THE WEEK HONORS					
Name	Date	Notes			
Brandon Davies	Dec. 17, 2012	33 points, 8 rebounds, 1 block vs. Weber State			
Tyler Haws	Dec. 31, 2012	28.5 points, 3.5 rebounds, 2.0 steals vs. Nothern Arizona, Virginia Tech, career-high 42 vs. VT			
Tyler Haws	Jan. 14, 2013	24.0 points and .643 shooting from the field, .400 from three, .909 FTs vs. Pepperdine, Santa Clara			
Matt Carlino	Feb. 2, 2013	20.0 points, 5.0 assists and 2.5 steals in wins over Pepperdine and Santa Clara			

BYU BASKETBALL ON KSL NEWSRADIO, 102.7 FM AND 1160 AM; SIRIUSXM 143

The "Voice of the Cougars" is KSL's Greg Wrubell, in his 17th season as the play-by-play broadcaster for BYU Basketball. Joining Wrubell on the broadcasts is former Cougar letterman Mark Durrant, in his 16th year as game analyst. All game broadcasts start one hour prior to tipoff with "Cougar Pregame Live."

Other Ways to Listen

Fans can listen to the radio broadcast of BYU vs. Washington via ksl.com and via the KSL and KSLGameCenter apps for iPhone and Android. Those in the Marriott Center can listen to home game broadcasts by tuning their portable radios to KSL's delay-free and static-free in-arena translator at 1100 AM.

Network Affiliates

Bowling Green

Southern Illinois

KMGR 95.9 FM - Manti, Utah

KDXU 890 AM - St. George, Utah

KDXU 890 AM - St. George, Utah

KTHK 105.5 FM - Idaho Falls, Idaho

W 81-54

W. 82-57

Provo, Utah


Provo. Utah

BΥL	JΙΝ		NIT

2 #BYUhoops

БІО	IN THE NIT			
1951 3/21 3/23 3/24	vs. St. Louis vs. Seton Hall vs. Dayton (NIT Final)	New York New York New York	W, 75-58 W, 69-59 W, 62-43	2000 3/15 3/20 3/22
1953 3/9	vs. Niagara	New York	L, 76-82	2002 3/14 3/20
1954 3/8	vs. St. Francis PA	New York	L, 68-81	2006 3/15
1966 3/14 3/17 3/19	vs. Temple vs. Army vs. NYU (NIT Final)	New York New York New York	W, 90-78 W, 97-60 W, 97-84	Overa Home Away Neutra
1982 3/10	Washington	Provo, Utah	L, 63-66	Cham
1986 3/13 3/18 3/21	SMU UC Irvine at Ohio State	Provo, Utah Provo, Utah Columbus, Ohio	W, 67-63 W, 93-80 L, 68-79	
1994 3/17 3/22	Arizona State at Fresno State	Provo, Utah Fresno, Calif.	W, 74-67 L, 66-68	

22 at Notre Dame South Bend, Ind. L, 52-64 02 UC Irvine Provo. Utah W. 78-55 20 Memphis Tenn I 69-80 at Memphis 06 at Houston Houston, Texas L, 67-77 erall Record: 12-8 (10 appearances) me Record: 6-1 ay Record: 0-5 utral Record: 6-2 ampionships: 2 (1951, 1966)



3 #BYUhoops

BYU BASKETBALL NIT RECORDS

Points in a Single Game

- 28, Roland Minson vs. St. Louis (3/12/51)
- 27, Dick Nemelka vs Temple (3/14/66)
- 26, Roland Minson vs. Seton Hall (3/15/51)
- 26, Roland Minson vs. Dayton (3/17/51) 23, Steve Kramer vs. Army (3/17/66)
- 23, Travis Hansen vs UC Irvine (3/14/02)
- 22, Fred Roberts vs Washington (3/10/82)
- 22, Jeff Congdon vs. Temple (3/14/66)
- 22, Russell Larson vs ASU (3/17/94)
- 21, Gary Hill vs NYU (3/19/66)
- 21, Craig Raymond vs NYU (3/19/66)
- 20, Tom Gneiting vs SMU (3/13/86)
- 20, Jeff Chatman vs Calif. Irvine (3/18/86)
- 20, Steve Kramer vs. NYU (3/19/66)
- 19, Terrell Lyday vs Southern Illinois (3/20/00)
- 19, Tom Gneiting vs Calif. Irvine (3/18/86)
- 18, Trent Plaisted at Houston (3/15/06)
- 17, Richie Webb vs Ohio State (3/21/86)
- 17, Travis Hansen at Memphis (3/20/02)
- 17, Mark Bigelow at Memphis (3/20/02)

Field Goals in a Single Game

- 13, Roland Minson vs. St. Louis (3/12/51)
- 11, Roland Minson vs. Seton Hall (3/15/51)
- 11, Roland Minson vs. Dayton (3/17/51)
- 10, Dick Nemelka vs Temple (3/14/66)
- 10, Craig Raymond vs NYU (3/19/66)
- 9, Jeff Chatman vs Calif. Irvine (3/18/86)
- 9, Joe Richey vs. Niagara (3/9/53)
- 9, Jeff Congdon vs. Temple (3/14/66)
- 9, Steve Kramer vs. NYU (3/19/66)
- 9, Gary Hill vs. NYU (3/19/66)
- 9. Russell Larson vs ASU (3/17/94)
- 8, Travis Hansen vs UC Irvine (3/14/02)
- 8, Terrell Lyday vs Southern Illinois (3/20/00)
- 7, Travis Hansen at Memphis (3/20/02)
- 7, Richie Webb vs SMU (3/13/86)
- 7, Jeff Chatman vs Ohio State (3/21/86)
- 7, Richie Webb vs Ohio State (3/21/86)
- 6, Steve Trumbo vs Washington (3/10/82)
- 6, Scott Sinek vs Washington (3/10/82)
- 6, Russell Larson vs Fresno State (3/22/94) 6, Mekeli Wesley vs Bowling Green (3/15/00)
- 6, Eric Nielsen vs Bowling Green (3/15/00)
- 6, Trent Plaisted at Houston (3/15/06)

Field Goals Attempted in a Single Game

- 20, Steve Kramer vs NYU (3/19/66)
- 19, Terrell Lyday vs Southern Illinois (3/20/00)
- 18, Dick Nemelka vs Temple (3/14/66)
- 18, Jeff Congdon vs Temple (3/14/66)
- 18, Jeff Chatman vs Calif. Irvine (3/18/86)
- 18, Jeff Chatman vs Ohio State (3/21/86)
- 16, Travis Hansen vs Memphis (3/20/02)
- 14, Robbie Reid vs. Fresno St. (3/22/94)
- 14, Terrell Lyday vs Notre Dame (3/22/00)
- 13, Richie Webb vs. Ohio St. (3/21/86)
- 13, Shane Knight vs. Fresno St. (3/22/94)
- 13, Travis Hansen vs UC Irvine (3/14/02) 12, Bob Capener vs SMU (3/13/86)
- 12, Tom Gneiting vs SMU (3/13/86)

3-Point Field Goals in a Single Game

- 5, Terrell Lyday vs Bowling Green (3/15/00)
- 4, Daniel Bobik at Memphis (3/20/02)
- 3, Mark Bigelow vs UC Irvine (3/14/02)
- 3, Mark Bigelow at Memphis (3/20/02)
- 3, Robbie Reid vs ASU (3/17/94) 3, Michael Vranes vs Southern Illinois (3/20/00)
- 2, Robbie Reid vs Fresno State (3/22/94)
- 2, Randy Reid vs Fresno State (3/22/94)
- 2, Mekeli Wesley vs Notre Dame (3/22/00)
- 2, Michael Vranes vs Notre Dame (3/22/00)
- 2, Terrell Lyday vs Notre Dame (3/22/00)
- 2, John Allen vs Notre Dame (3/22/00)
- 2, Brock Reichner at Houston (3/15/06)

3-Point Field Goals Attempted in a Single Game

- 11, Terrell Lyday vs Notre Dame (3/22/00)
- 7, Robbie Reid vs ASU (3/17/94)
- 6, Robbie Reid vs Fresno State (3/22/94)
- 6, Terrell Lyday vs Bowling Green (3/15/00)

- 6, Terrell Lyday vs Southern Illinois (3/20/00)
- 6, Mark Bigelow vs UC Irvine (3/14/02)

Free Throws Made in a Single Game

- 12, Fred Roberts vs Washington (3/10/82)
- 8, Steve Kramer vs Temple (3/14/66)
- 8, Tom Gneiting vs SMU (3/13/86)
- 7, Richie Webb vs Calif. Irvine (3/18/86)
- 7, Steve Kramer vs. Army (3/17/66)
- 7, Dick Nemelka vs. Temple (3/14/66)
- 7, Craig Raymond vs. Army (3/17/66) 7, Bob Capener vs Ohio State (3/21/86)
- 6, Jim Eakins vs. Temple (3/14/66)
- 6, Bob Capener vs. Cal-Irvine (3/18/86)
- 6, Kenneth Roberts vs ASU (3/17/94)
- 6, Travis Hansen vs UC Irvine (3/14/02)
- 6, Trent Plaisted at Houston (3/15/06)

Free Throws Attempted in a Single Game

- 12, Fred Roberts vs Washington (3/10/82)
- 11, Dick Nemelka vs Temple (3/14/66)
- 10, Jeff Chatman vs SMU (3/13/86)
- 10, Tom Gneiting vs SMU (3/13/86)
- 10, Trent Plaisted at Houston (3/15/06) 9, Sherman Crump vs. St. Francis (3/8/54)
- 8, Steve Kramer vs. Temple (3/14/66)
- 8, Steve Kramer vs. Army (3/17/66)
- 8, Craig Raymond vs. Army (3/17/66)
- 8, Richie Webb vs Calif. Irvine (3/18/86)
- 8, Bob Capener vs Calif. Irvine (3/18/86)
- 8, Bob Capener vs Ohio State (3/21/86)
- 8, Kenneth Roberts vs ASU (3/17/94)
- 7, Travis Hansen vs UC Irvine (3/14/02)
- 7, Craig Raymond vs NYU (3/19/66)
- 6, Randy Reid vs Fresno State (3/22/94)
- 6, Mark Bigelow vs UC Irvine (3/14/02)

Rebounds in a Single Game

- 18, Craig Raymond vs NYU (3/19/66)
- 16, Steve Kramer vs. NYU (3/19/66)
- 14, Steve Kramer vs. Army (3/17/66) 13, Tom Gneiting vs Calif. Irvine (3/18/86)
- 13, Trent Plaisted at Houston (3/15/06)
- 12, Steve Kramer vs. Temple (3/14/66)
- 12, Tom Gneiting vs SMU (3/13/86)
- 11, Tom Gneiting vs Ohio State (3/21/86) 11, Gary Hill vs. NYU (3/19/66)
- 10, Steve Trumbo vs. Washington (3/10/82)
- 10, Greg Kite vs. Washington (3/10/82)
- 9, Russell Larson vs ASU (3/17/94)
- 9. Robbie Reid vs Fresno State (3/22/94) 9, Mekeli Wesley vs Southern Illinois (3/20/00)
- 7, Mekeli Wesley vs Bowling Green (3/15/00) 7, David Nielsen vs Bowling Green (3/15/00)

- Assists in a Single Game
- 12, Matt Montague vs UC Irvine (3/14/02)
- 10, Matt Montague vs Southern Illinois (3/20/00) 8, Richie Webb vs Calif. Irvine (3/18/86)
- 8, Bob Capener vs Calif. Irvine (3/18/86)
- 8, Matt Montague vs Notre Dame (3/22/00)
- 6, Bob Capener vs SMU (3/13/86) 6, Robbie Reid vs Fresno State (3/22/94)
- 6, Nathan Cooper vs Bowling Green (3/15/00)
- 5, Steve Kramer vs Temple (3/14/66) 5, Gary Hill vs Temple (3/14/66)
- 5, Gary Hill vs NYU (3/19/66)
- 5, Matt Montague at Memphis (3/20/02)
- 5, Travis Hansen at Memphis (3/20/02)
- 5, Rashaun Broadus at Houston (3/15/06) 5, Lee Cummard at Houston (3/15/06)
- 5, Michael Vranes vs. Bowling Green (3/15/00)

5, Michael Vranes vs. So. Illinois (3/20/00)

- Blocked Shots in a Single Game 4, Greg Kite vs Washington (3/10/82)
- 4, Trent Plaisted at Houston (3/15/06)
- 3, Kenneth Roberts vs ASU (3/17/94) 2, Alan Pollard vs SMU (3/13/86)
- 2, Jeff Chatman vs Ohio State (3/21/86)

Steals in a Single Game

5, Richie Webb vs SMU (3/13/86)

- 4, Mark Bigelow at Memphis (3/20/02)
- 3, Travis Hansen vs UC Irvine (3/14/02)
- 3, Alan Pollard vs Calif. Irvine (3/18/86)
- 3, David Nielsen vs Bowling Green (3/15/00)
- 3, Michael Vranes vs Southern Illinois (3/20/00)

- **Minutes Play in a Single Game** 40, Steve Trumbo vs Washington (3/10/82)
- 40, Richie Webb vs SMU (3/13/86)
- 40, Tom Gneiting vs SMU (3/13/86) 39, Robbie Reid vs Fresno State (3/22/94)
- 38, Tom Gneiting vs Ohio State (3/21/86)
- 38, Richie Webb vs Ohio State (3/21/86)
- 38, Robbie Reid vs ASU (3/17/94)
- 38, Terrell Lyday vs Notre Dame (3/22/00)
- 37, Bob Capener vs Calif. Irvine (3/18/86)
- 36, Trent Plaisted at Houston (3/15/06)
- 34, Michael Vranes vs Bowling Green (3/15/00)
- 34, David Nielsen vs Bowling Green (3/15/00) 34, Matt Montague vs UC Irvine (3/14/02)

Career NIT Points Roland Minson 80

Steve Kramer 61

Dick Nemelka 57

Joe Richey 53

Richie Webb 52 Tom Gneiting 48

Jeff Chatman 45

Terrell Lyday 42

Jeff Congdon 42 Travis Hansen 40

Mekeli Wesley 39

Bob Capener 38 Michael Vranes 37

Eric Nielsen 37

Craig Raymond 36 Russell Larson 35 Mark Bigelow 32

BYU BASKETBALL NOTES

QUICK FACTS

University Information

Location: Provo, Utah 84602 Elevation: 4,553 feet Enrollment: 32,955 (Daytime) Founded: October 15, 1875

Owned: The Church of Jesus Christ of Latter-day Saints

Nickname: Cougars Mascot: Cosmo Colors: Blue and White

Arena (capacity): Marriott Center (20,900) Conference: West Coast Conference President: Cecil O. Samuelson (Utah, 1966) Athletic Director: Tom Holmoe (BYU, 1983) Athletic Website: BYUcougars.com Tickets: (801) 422-BYU1 or (800) 322-BYU1

2012-13 Preview

Lettermen Returning/Lost: 8/6

Newcomers: 4

Returning Redshirt Freshmen: 1 Starters Returning/Lost: 4/2*

Returning Points: 56.9% (1,552 of 2,727 points)
Returning Rebounds: 66.1% (890 of 1,347 rebounds)
Returning Assists: 69.1% (414 of 599 assists)
Returning Blocks: 53.2% (82 of 154 blocks)
Returning Minutes: 63.4% (4,439 of 7,000 minutes)
*Includes Tyler Haws, who started as a freshman

2011-12 Review

Overall Record: 26-9

Conference Record/Finish: 12-4 (3rd)

2012 Postseason: (1-1) Lost, NCAA Second Round (Louisville) vs. Marquette, 68-88

2012 Final National Ranking: NR/NR

BYU Coaching Staff

Head Coach: Dave Rose
Alma Mater (year): Houston (1983)
Record at School (years): 206-65 (8th year)
Career Division I Record (years): same
Basketball Office Fax: (801) 422-5965
Assistant Coaches (Alma Mater, year)

Terry Nashif (BYU, 2005) Tim LaComb (Utah, 2006) Mark Pope (Kentucky, 1996)

Dir. of Basketball Operations: Mike Hall (BYU, 2005) Coord. of Player Development: Garrett Faucette (BYU, 2008)

BYU History

First Year of Basketball: 1903

Overall All-Time Record: 1687-1025 (.622)

Winning Seasons: 85 (last 2012)

Regular Season Conf. Championships: 29 (last 2011) Postseason Appearances (record): 37 (26-37)

Total NCAA Appearances (record): 27 (15-29)

Last NCAA Appearance: 2012

First Round: W vs. No. 14 seed Iona, 78-72 Second Round: L vs. No. 3 seed Marquette, 68-88

MOCT DOINTC IN A CAME COAC 40 NOA

Total NIT Appearances (Record): 10 (12-8) Last NIT Appearance: 2006

Last NIT Appearance: 2006 Result: (0-1) lost at Houston, 77-67

MUST PUINTS IN A C	AIVIE – ZU	12-13 NG	VA.
Name	Opponent	Date	Pts
Nate Wolters, SDSU	IPFW	2/7/13	53
Travis Bader, Oakland	IUPUI	1/24/13	47
Kendall Williams, New Mexico	Colorado St.	2/23/13	46
Michael Lyons, Air Force	Colorado St.	2/16/13	45
Sam Prescott, Mt. St. Mary's	Bryant	2/14/13	44
Christian Williams, Jackson St.	MVSU	2/23/13	44
Tyler Haws, BYU	Virginia Tech	12/29/12	42
Kyle Vinales, Central Conn. St.	Wagner	2/14/13	42
Preston Blackman, Savannah St.	Morgan St.	1/14/13	41
Andre Hollins, Minnesota	Memphis	11/23/12	41
Trevis Simpson, UNC Greensboro	Chattanooga	1/27/13	41

2012-13 STORYLINES AND NOTES

Player and team notes

- BYU won its 20th game with a 70-68 victory against Utah State, giving the Cougars eight-straight 20-win seasons, the longest such streak in program history. All eight seasons have come under Dave Rose, a program record for 20-win seasons by one coach. Stan Watts had seven 20-win seasons.
- Dave Rose earned his 200th career victory with a 74-57 win over San Diego on Jan. 19, 2013. Stan Watts is the only other coach in BYU history with 200-plus wins. Watts won his 200th game during his 12th season at the helm on Feb. 2, 1961, at New Mexico. It was his 329th career game (Watts' career record was 371-254 in 23 seasons). Rose is in his eighth season and earned win number 200 in his 259th game.
- Tyler Haws reached 1,000 career points when he hit a jumper at the 15:30 mark in the second half at Saint Mary's. He joins Danny Ainge as the only BYU players to reach 1,000 career points as sophomores and is the 45th Cougar to reach 1,000 points. Haws now has 1,066 points and is 42nd all-time in scoring at BYU.
- BYU has completed four comebacks after trailing at the half this season. The Cougars trailed Utah and San Francisco by nine at the half and won 61-58 and 80-76. BYU trailed Pepperdine by five at the half at home and came back to win 76-51. The Cougars trailed at Pepperdine 31-20 but bounced back in the second half to win 63-61.
- The Cougars have a chance to break team records in steals in a season and steals per game for a season. BYU has 272 steals in 32 games, good for 8.5 per game. The current records of 307 steals (36 games) and 8.5 steals per game were set during the 2009-10 season.
- Tyler Haws hit 14 of 14 from the free throw line at LMU on March 2, his fourth game this season shooting 100 percent from the line while attempting at least 10 free throws, a BYU single-season record. He had been tied with Russell Larson (1993-94) and Ken Roberts (1994-95) for most perfect days from the line (minimum of 10 attempts) in a single season at three. Haws has five such games in his career, also a BYU record, and one ahead of Jimmer Fredette. Danny Ainge, Lee Cummard, Larson and Roberts are tied for third on the career list with three.

Haws's big day

On Dec. 29, 2012, Tyler Haws scored a career-high 42 points against Virginia Tech as he hit 14 of 25 from the field, 6 of 8 from three and 8 of 9 from the free throw line. See below for the records Haws set in his breakout game:

- Most points scored by a BYU sophomore
- Tied for eighth-most points scored by an individual in BYU history
- Most points scored by a BYU player not named Jimmer Fredette since 1961 (Bob Skousen, 47 vs. UCLA)
- Gives BYU a father-son duo in the 40-point club (Haws's father Marty scored 40 vs. Siena in 1989)
- In the final five minutes of games this season, Tyler Haws is 32 of 49 from the field, 7 of 9 from three and 22 of 24 from the free throw line in the last five minutes of games.

Fast start for Tyler Haws

Tyler Haws opened 2012-13 with six-straight 20-point games, the second best such streak in program history. Only Devin Durrant started a season with more consecutive 20-point games, seven in 1983-84. Danny Ainge, Kresimir Cosic and Michael Smith started seasons with five-straight 20-point games.

Davies does it all

Brandon Davies has stuffed the stat sheet this season, averaging 17.6 points, 7.8 rebounds, 2.5 assists, 1.0 blocks and 1.4 steals in 32 games. Last season he became the second Cougar in program history to average at least one of everything (points, rebounds, assists, steals and blocks). Russell Larson is the only other BYU player to produce a 'one of everything' season and did so twice, in 1993-94 and 1994-95 (blocks and steals were not tracked until the 1977-78 season).

Dave Rose

BYU head coach Dave Rose has led BYU to its most successful eight-year run since taking over in 2005. His career record of 206-65 ranks him second in BYU history in total victories and first in winning percentage (.760). Rose has been named conference coach of the year three times, district coach of the year twice and has guided the Cougars to four conference titles, six NCAA Tournament appearances and six 25-win seasons. In 2010 he led BYU to its first NCAA Tournament win in 17 years and the Cougars have also won at least one tournament game in the two seasons since, including a trip to the Sweet 16 in 2011.

Rose among the nation's best

Dave Rose is seventh in career winning percentage among active NCAA Division I head coaches (as of 3/18/13)

	Coach	Yrs.	W	L	Pct.	Coa	ach	Yrs.	W	L	Pct.
1	Mark Few, Gonzaga	14	373	92	.802	6	Mike Krzyzewski, Duke	38	954	296	.763
2	Roy Williams, UNC	25	699	179	.796	7	Dave Rose, BYU	8	206	65	.760
3	Brad Stevens, Butler	6	165	48	.775	8	Bo Ryan, Wisconsin	29	674	215	.758
4	Thad Matta, Ohio State	13	349	103	.772	9	Bill Self, Kansas	20	505	163	.756
5	John Calipari, Kentucky	21	526	163	.763	10	Jamie Dixon, Pittsburgh	10	262	85	.755

ALL-WCC HONOREES

Brandon Davies

- In league games was fifth in scoring, second rebounding, sixth in field goal percentage, 14th in assists, 10th in steals and 14th in blocks
- Has scored in double figures 31 times and shot .500 or better in 19 of 32 games
- WCC Player of the Week Dec. 17
- Had four-consecutive double-doubles with 20 and 11 at Portland, 20 and 12 at Pepperdine, 16 and 11 vs. Santa Clara and 20 and 10 at San Diego
- Had a near triple-double with 20 points, 9 rebounds and 8 assists vs. San Diego
- Posted 27 points and 10 rebounds vs. Northern Arizona for his fourth double-double of the season
- Had 33 points on 14 of 17 shooting at Weber State and added 8 boards
- At Baylor had 26 points and a season-high 17 rebounds
- Totaled 21 points, 10 boards, 6 assists, 2 blocks and 4 steals vs. Montana
- Registered a double-double with 22 points and 10 rebounds vs. UTSA and added 3 assists and a block
- Posted 28 points, 9 boards, 3 assists, 3 blocks and 2 steals vs. Georgia State
- Earned a spot on the Wooden Award Preseason Top 50 and the Lute Olson Award Preseason All-America team
- Named preseason All-WCC by the league's coaches

Tyler Haws

- WCC scoring champ in league games at 20.6 points per game
- In league games was 10th in field goal percentage, fourth in free throw percentage, 12th in steals, 18th in rebounding and second in minutes played
- Has scored 20-plus points in 21 of 32 games and double figures in 30 of 32 games
- WCC Player of the Week Dec. 31 and Jan. 14
- Scored a career-high 42 points vs. Virginia Tech, the sixth-most scored in NCAA Division I this season
- Had 28 points, 8 boards, 3 assists and 2 steals against Portland
- Scored 27 points at San Diego on 10 of 17 shooting from the field and 2 of 2 from three
- Had 24 points on 8 of 14 shooting from the field and 7 of 7 from the FT line against Pepperdine
- Had 24 points on 10 of 14 shooting and added 5 rebounds and 3 steals at Santa Clara
- Totaled 23 points and 7 boards vs. Saint Mary's
- Had 23 points, 6 rebounds and 3 assists at Weber State
- Scored 32 points vs. CSUN
- Had 21 points, 8 rebounds, 4 assists and 2 steals vs. Notre Dame and earned a spot on the Acura CVC Classic All-Tournament Team
- Totaled 22 points and 4 boards and hit 8 of 9 free throws in season opener vs. Tennessee State

2012-13 BYU STARTIN	IG LINEUPS				
Opponent	(1)	(2)	(3)	(4)	(5)
Tennessee State	Carlino	Zylstra	Haws	Sharp	Davies
Georgia State	Carlino	Zylstra	Haws	Sharp	Davies
vs. Florida State	Carlino	Zylstra	Haws	Sharp	Davies
vs. Notre Dame	Carlino	Zylstra	Haws	Sharp	Davies
UTSA	Carlino	Zylstra	Haws	Sharp	Davies
Cal State Northridge	Cusick	Zylstra	Haws	Ambrosino	Davies
vs. Montana	Cusick	Zylstra	Haws	Sharp	Davies
at Iowa State	Cusick	Zylstra	Haws	Sharp	Davies
Utah	Cusick	Zylstra	Haws	Sharp	Davies
at Weber State	Carlino	Cusick	Haws	Sharp	Davies
Eastern New Mexico	Carlino	Cusick	Haws	Austin	Davies
at Baylor	Carlino	Cusick	Haws	Austin	Davies
Northern Arizona	Carlino	Zylstra	Haws	Sharp	Davies
vs. Virginia Tech	Carlino	Zylstra	Haws	Sharp	Davies
Loyola Marymount	Carlino	Zylstra	Haws	Sharp	Davies
at San Francisco	Carlino	Zylstra	Haws	Sharp	Davies
Pepperdine	Carlino	Zylstra	Haws	Sharp	Davies
at Santa Clara	Carlino	Zylstra	Haws	Sharp	Davies
Saint Mary's	Carlino	Zylstra	Haws	Sharp	Davies
San Diego	Carlino	Zylstra	Haws	Sharp	Davies
at Gonzaga	Carlino	Zylstra	Haws	Sharp	Davies
at Portland	Carlino	Zylstra	Haws	Sharp	Davies
at Pepperdine	Carlino	Zylstra	Haws	Sharp	Davies
Santa Clara	Carlino	Winder	Haws	Zylstra	Davies
at San Diego	Carlino	Zylstra	Haws	Sharp	Davies
San Francisco	Carlino	Zylstra	Haws	Sharp	Davies
Portland	Carlino	Cusick	Haws	Zylstra	Davies
Utah State	Carlino	Cusick	Haws	Zylstra	Davies
at Saint Mary's	Carlino	Cusick	Haws	Zylstra	Davies
Gonzaga	Carlino	Cusick	Haws	Zylstra	Davies
at Loyola Marymount	Carlino	Cusick	Haws	Zylstra	Davies
vs. San Diego	Carlino	Zylstra	Haws	Austin	Davies
Won-Loss Records	(1)	(2)	(3)	(4)	(5)
12-6	Carlino	Zylstra	Haws	Sharp	Davies
2-1	Cusick	Zylstra	Haws	Sharp	Davies
1-1	Carlino	Cusick	Haws	Austin	Davies
1-0	Carlino	Cusick	Haws	Sharp	Davies
1-0	Cusick	Zylstra	Haws	Ambrosino	Davies
3-2	Carlino	Cusick	Haws	Zylstra	Davies
1-0	Carlino	Winder	Haws	Zylstra	Davies
0-1	Carlino	Zylstra	Haws	Austin	Davies

GAMES PLAYED	2012-13	Career
Brandon Davies	32 (21-11)	131 (104-27)
Brock Zylstra	32 (21-11)	115 (88-27)
Tyler Haws	32 (21-11)	67 (51-16)
Craig Cusick	32 (21-11)	67 (47-20)
Nate Austin	32 (21-11)	67 (47-20)
Anson Winder	28 (18-10)	62 (44-18)
Josh Sharp	32 (21-11)	60 (41-19)
Matt Carlino	32 (21-11)	57 (39-18)
Agustin Ambrosino	29 (19-10)	same
Raul Delgado	25 (18-7)	same
Cory Calvert	24 (16-8)	same
lan Harward	22 (15-7)	same
Bronson Kaufusi	16 (10-6)	same

uc	Havo	71001111	Davioo
	GAMES STARTE	ΕD	
		2012-13	Career
	Brandon Davies	32 (21-11)	94 (71-23)
	Tyler Haws	32 (21-11)	65 (49-16)
	Brock Zylstra	29 (19-10)	57 (39-18)
	Matt Carlino	28 (18-10)	52 (36-16)
	Anson Winder	1 (1-0)	16 (13-3)
	Craig Cusick	12 (8-4)	15 (10-5)
	Josh Sharp	22 (15-7)	same
	Nate Austin	3 (1-2)	4 (2-2)
	Agustin Ambrosino	1 (1-0)	same

Streak	12-13	Overall
Current won/loss streak	1 loss	same
At home	1 loss	same
On the road	1 win	same
On a neutral floor	1 loss	same
At home vs. Nonconference	8 wins	11 wins
At home vs. WCC	1 loss	same
On the road vs. Nonconference	1 loss	same
On the road vs. WCC	1 win	same
On a neutral floor vs. Nonconference	2 wins	same
On a neutral floor vs. WCC	1 loss	2 losses
At regular season tournament	2 losses	same
At WCC Tournament	1 loss	2 losses
NCAA Tournament	_	1 loss
At NIT	_	2 losses
Games with a 3-point make	32	542

	LEADS AND DEFICIT	S, BYU'S BIGGEST
	halftime lead	25 (twice, last vs. VT, 12/29/12)
Į	halftime lead lost in defeat	9 (48-39 vs. USF, 2/9/13)
Į	halftime deficit	19 (21-40 at Gonzaga, 1/24/13)
	halftime deficit erased in victory	11 (20-31 at Pepperdine, 1/31/13)
1	overall lead	44 (92-48 vs. LMU, 1/3/13)
1	margin of victory	41 (92-51 vs. LMU, 1/3/13)
1	margin of defeat	21 (62-83 at Iowa State, 12/1/12)
1	lead lost in defeat	16 (20-4 vs. SMC, 1/16/13)
1	overall deficit	27 (50-77 vs. Florida St., 11/16/12)
		12 (19-31 vs. Utah, 12/8/12)
	deficit overcome in victory	12 (32-44 at USF, 1/5/13)
Į		12 (22-34 at Pepperdine, 1/31/13)

BYU BASKETBALL

Part	AREEF	R AND S	SEAS	102	N RAN	NKINGS											
Name						24. Danny Bower	1997-99	77-211	.365	5. Marty Haws	1986-90 12	23 50	02 4.1	13. Bruce Burton	1960-63	21	
															1968-70		
											.,		. .		1978-82		
Abord Darwing See 48 58 69 12 22 2319 Pelecunds Van						lyler Haws	09-10, 12-13	64-169	.379						1979-83 1963-66		
4. As a David 79-10, 19-10 12 278 1. Marie 10 10 11 12 12 12 13 13 14 1. Marie 10 13 14 1. Marie 10 13 13 14 14 14 14 14 14						Rebounds									2004-08	17	
The Content 1976 2 19 194 2							Years	GP R	ebounds						90-91, 93-9		
Authority Company Co				9 1	885	1. Michael Smith	83-84, 86-89	122	922	4. Russell Larson	1991-95	100	166	20. Jim Eakins	1965-68	16	i
Model Newley 1967 of 115 776 6 126 777 5 5 126 778 7 3 3 3 3 3 3 3 3 3														20. Tom Gneiting	1984-87	16	i
Mark Bigland 68-90, 101-04 120 171-16 Free Flowers 1978-82 170 838 7, Ther Pleased 200-05 101 107 Free Flowers 1978-82 171 1077 1071 1071 1071 1071 1071 1071 1071 1071 1071 1071 1071 1071 1071 1071 1071 1071 1071 1071 1071 1071 1071 1071 1071 1071 1071 1071 1071 1071 1071 1071 1071 1071 1071 1071 1071 1071 1071 1071 1071 1071 1071 1071 1071 1071 1071 1071 1071 1071 1071 1071 1071 1071 1071 1071 1071 1071 1071 1071 1071 1071 1071 1071 1071 1071 1071 1071 1071 1071 1071 1071 1071 1071 1071 1071 1071 1071 1071 1071 1071 1071 1071 1071 1071 1071 1071 1071 1071 1071 1071 1071 1071 1071 1071 1071 1071 1071 1071 1071 1071 1071 1071 1071 1071 1071 1071 1071 1071 1071 1071 1071 1071 1071 1071 1071 1071 1071 1071 1071 1071 1071 1071 1071 1071 1071 1071 1071 1071 1071 1071 1071 1071 1071 1071 1071 1071 1071 1071 1071 1071 1071 1071 1071 1071 1071 1071 1071 1071 1071 1071 1071 1071 1071 1071 1071 1071 1071 1071 1071 1071 1071 1071 1071 1071 1071 1071 1071 1071 1071 1071 1071 1071 1071 1071 1071 1071 1071 1071 1071 1071 1071 1071 1071 1071 1071 1071 1071 1071 1071 1071 1071 1071 1071 1071 1071 1071 1071 1071 1071 1071 1071 1071 1071 1071 1071 1071 1071 1071 1071 1071 1071 1071 1071 1071 1071 1071 1071 1071 1071 1071 1071 1071 1071 1071 1071 1071 1071 1071 1071 1071 1071 1071 1071 1071 1071 1071 1071 1071 1071 1071 1071 1071 1071 1071 1071 1071 1071 1071 1071 1071 1071 1071 1071 1071 1071 1071 1071 1071 1071 1071 1071 1071 1071 1071 1071 1071 1071 1071 1071 1071 1																	
14. Branch Daviews 2009-149 1591 1697 1697 1697 1697 1697 1697 1697 1697 1697 1697 1697 1697 1697 1697 1697 1697 1697 1697 1697 1697 1697 1697 1697 1697 1697 1697 1697 1697 1697 1697 1697 1697 1697 1697 1697 1697 1697 1697 1697 1697 1697 1697 1697 1697 1697 1697 1697 1697 1697 1697 1697 1697 1697 1697 1697 1697 1697 1697 1697 1697 1697 1697 1697 1697 1697 1697 1697 1697 1697 1697 1697 1697 1697 1697 1697 1697 1697 1697 1697 1697 1697 1697 1697 1697 1697 1697 1697 1697 1697 1697 1697 1697 1697 1697 1697 1697 1697 1697 1697 1697 1697 1697 1697 1697 1697 1697 1697 1697 1697 1697 1697 1697 1697 1697 1697 1697 1697 1697 1697 1697 1697 1697 1697 1697 1697 1697 1697 1697 1697 1697 1697 1697 1697 1697 1697 1697 1697 1697 1697 1697 1697 1697 1697 1697 1697 1697 1697 1697 1697 1697 1697 1697 1697 1697 1697 1697 1697 1697 1697 1697 1697 1697 1697 1697 1697 1697 1697 1697 1697 1697 1697 1697 1697 1697 1697 1697 1697 1697 1697 1697 1697 1697 1697 1697 1697 1697 1697 1697 1697 1697 1697 1697 1697 1697 1697 1697 1697 1697 1697 1697 1697 1697 1697 1697 1697 1697 1697 1697 1697 1697 1697 1697 1697 1697 1697 1697 1697 1697 1697 1697 1697 1697 1697 1697 1697 1697 1697 1697 1697 1697 1697 1697 1697 1697 1697 1697 1697 1697 1697 1697 1697 1697 1697 1697 1697 1697 1697 1697 1697 1697 1697 1697 1697 1697 1697 1697 1697 1697 1697 1697 1697 1697 1697 1697 1697 1697 1697 1697 1697 1697 1697 1697 1697 1697 1697 1697 1697 1697 1697 1697 1697 1697 1697 1697 1697 1697 1697																GP Po	ints Avg
12.4 to 1.2 mol 1.2										J. Ecc Guillilaid	2000 00	101	100		2010-11		068 28.9
14.			13	1 1:	569			78	803	Steals				2. Devin Durrant	1983-84		66 27.9
15. Jay Chemina 1973-77 130 1402 1.1 hbus Burin 1990-03 75 76 2. Darry/Ang 1977-87 181 155 5. Disk firmelies 1991-97 171 181 187 187 187 187 187 187 187 187 187 187 187 187 187 187 187 187 187 187 187 187 187 187 187 187 187 187 187 187 187 187 187 187 187 187 187 187 187 187 187 187 187 187 187 187 187 187 187 187 187 187 187 187 187 187 187 187 187 187 187 187 187 187 187 187 187 187 187 187 187 187 187 187 187 187 187 187 187 187 187 187 187 187 187 187 187 187 187 187 187 187 187 187 187 187 187 187 187 187 187 187 187 187 187 187 187 187 187 187 187 187 187 187 187 187 187 187 187 187 187 187 187 187 187 187 187 187 187 187 187 187 187 187 187 187 187 187 187 187 187 187 187 187 187 187 187 187 187 187 187 187 187 187 187 187 187 187 187 187 187 187 187 187 187 187 187 187 187 187 187 187 187 187 187 187 187 187 187 187 187 187 187 187 187 187 187 187 187 187 187 187 187 187 187 187 187 187 187 187 187 187 187 187 187 187 187 187 187 187 187 187 187 187 187 187 187 187 187 187 187 187 187 187 187 187 187 187 187 187 187 187 187 187 187 187 187 187 187 187 187 187 187 187 187 187 187 187 187 187 187 187 187 187 187 187 187 187 187 187 187 187 187 187 187 187 187 187 187 187 187 187 187 187 187 187 187 187 187 187 187 187 187 187 187 187 187 187 187 187 187 187 187 187 187 187 187 187 187 187 187 187 187 187 187 187 187 187 187 187 187 187 187 187 187 187 187										Name					1988-89		65 26.4
18. height from the content 1948-61 106 1477 12. ken interest 1947-96 17. key increase 1947-96 17. key increase 1947-96 17. key increase 1947-97 103 17.2 14. key (treatment) 1957-97 103 10. key (treatment) 1057-97 10. key (treatment) 10. key (treatment) 10. key (treatm						,				•					1980-81		82 24.4
17. Analysis										, ,					1965-66		99 24.0 62 22.8
18. Inst Perklaids 2004-08 103 1372 14. Jay Cheenram 1973-77 1974-76 1975-76 1975-76 1975-76 1975-76 1975-76 1975-76 1975-76 1975-76 1975-76 1975-76 1975-76 1975-76 1975-76 1975-76 1975-76 1975-76 1975-76 1975-76 1975-76 1975-76 1975-76 1975-76 1975-76 1975-76 1975-76 1975-76 1975-76 1975-76 1975-76 1975-76 1975-76 1975-76 1975-76 1975-76 1975-76 1975-76 1975-76 1975-76 1975-76 1975-76 1975-76 1975-76 1975-76 1975-76 1975-76 1975-76 1975-76 1975-76 1975-76 1975-76 1975-76 1975-76 1975-76 1975-76 1975-76 1975-76 1975-76 1975-76 1975-76 1975-76 1975-76 1975-76 1975-76 1975-76 1975-76 1975-76 1975-76 1975-76 1975-76 1975-76 1975-76 1975-76 1975-76 1975-76 1975-76 1975-76 1975-76 1975-76 1975-76 1975-76 1975-76 1975-76 1975-76 1975-76 1975-76 1975-76 1975-76 1975-76 1975-76 1975-76 1975-76 1975-76 1975-76 1975-76 1975-76 1975-76 1975-76 1975-76 1975-76 1975-76 1975-76 1975-76 1975-76 1975-76 1975-76 1975-76 1975-76 1975-76 1975-76 1975-76 1975-76 1975-76 1975-76 1975-76 1975-76 1975-76 1975-76 1975-76 1975-76 1975-76 1975-76 1975-76 1975-76 1975-76 1975-76 1975-76 1975-76 1975-76 1975-76 1975-76 1975-76 1975-76 1975-76 1975-76 1975-76 1975-76 1975-76 1975-76 1975-76 1975-76 1975-76 1975-76 1975-76 1975-76 1975-76 1975-76 1975-76 1975-76 1975-76 1975-76 1975-76 1975-76 1975-76 1975-76 1975-76 1975-76 1975-76 1975-76 1975-76 1975-76 1975-76 1975-76 1975-76 1975-76 1975-76 1975-76 1975-76 1975-76 1975-76 1975-76 1975-76 1975-76 1975-76 1975-76 1975-76 1975-76 1975-76 1975-76 1975-76 1975-76 1975-76 1975-76 1975-76 1975-76 1975-76 1975-76 1975-76 1975-76 1975-76 1975-76 1975-76 1975-76 1975-76 1975-76 1975-76 1975-76 1							,			•							62 22.8 81 22.3
19.00 1947-50 89 1947 50 89 1940 15 15 140 1947-80 120 120 130 140 140 140 140 140 140 140 140 140 140 140 140 140 140 140 140 140 140 140 140 140 140 140 140 140 140 140 140 140 140 140 140 140 140 140 140 140 140 140 140 140 140 140 140 140 140 140 140 140 140 140 140 140 140 140 140 140 140 140 140 140 140 140 140 140 140 140 140 140 140 140 140 140 140 140 140 140 140 140 140 140 140 140 140 140 140 140 140 140 140 140 140 140 140 140 140 140 140 140 140 140 140 140 140 140 140 140 140 140 140 140 140 140 140 140 140 140 140 140 140 140 140 140 140 140 140 140 140 140 140 140 140 140 140 140 140 140 140 140 140 140 140 140 140 140 140 140 140 140 140 140 140 140 140 140 140 140 140 140 140 140 140 140 140 140 140 140 140 140 140 140 140 140 140 140 140 140 140 140 140 140 140 140 140 140 140 140 140 140 140 140 140 140 140 140 140 140 140 140 140 140 140 140 140 140 140 140 140 140 140 140 140 140 140 140 140 140 140 140 140 140 140 140 140 140 140 140 140 140 140 140 140 140 140 140 140 140 140 140 140 140 140 140 140 140 140 140 140 140 140 140 140 140 140 140 140 140 140 140 140 140 140 140 140 140 140 140 140 140 140 140 140 140 140 140 140 140 140 140 140 140 140 140 140 140 140 140 140 140 140 140 140 140 140 140 140 140 140 140 140 140 140 140 140 140 140 140 140 140 140 140 140 140 140 140 140 140 140 140 140 140 140 140 140 140 140															2009-10		51 22.1
22. Link-linker 1983-66 78 1299 16. Tierr Plastad 2004-09 103 686 8. Resolution 1997-95 129 131 129 131 132 132 132 132 132 132 132 132 132 132 132 132 132 132 132 132 132 132 132 132 132 132 132 132 132 132 132 132 132 132 132 132 132 132 132 132 132 132 132 132 132 132 132 132 132 132 132 132 132 132 132 132 132 132 132 132 132 132 132 132 132 132 132 132 132 132 132 132 132 132 132 132 132 132 132 132 132 132 132 132 132 132 132 132 132 132 132 132 132 132 132 132 132 132 132 132 132 132 132 132 132 132 132 132 132 132 132 132 132 132 132 132 132 132 132 132 132 132 132 132 132 132 132 132 132 132 132 132 132 132 132 132 132 132 132 132 132 132 132 132 132 132 132 132 132 132 132 132 132 132 132 132 132 132 132 132 132 132 132 132 132 132 132 132 132 132 132 132 132 132 132 132 132 132 132 132 132 132 132 132 132 132 132 132 132 132 132 132 132 132 132 132 132 132 132 132 132 132 132 132 132 132 132 132 132 132 132 132 132 132 132 132 132 132 132 132 132 132 132 132 132 132 132 132 132 132 132 132 132 132 132 132 132 132 132 132 132 132 132 132 132 132 132 132 132 132 132 132 132 132 132 132 132 132 132 132 132 132 132 132 132 132 132 132 132 132 132 132 132 132 132 132 132 132 132 132 132 132 132 132 132 132 132 132 132 132 132 132 132 132 132 132 132 132 132 132 132 132 132 132 132 132 132 132 132 132 132 132 132 132 132 132 132 132 132 132 132 132 132															1984-85		39 22.0
22 Alas Figure 1976-80 10 1294 18. Junn Faichtil 1985-86 36 78 9. Bechmand Davies 2008-09 131 129 13. Danny Aring 1977-224 13. Danny Aring 13	S	1986-90	123	3 1	337	16. Lee Cummard	2005-09	131	686	7. Nathan Call	86-88, 90-92	129	138	10. John Fairchild	1964-65		02 21.5
23. Jaskon Finney 1971-74															1987-88		79 21.2
22															1977-78		32 21.1
22. Gary first seed and seed															2012-13		69 20.9 07 20.3
28. Bisher plots 1977-31										-					1903-04		07 20.3 27 20.3
22. Nach Infrancy 2001-12 34 191 23. Melad Water 150 677 14 667 14 667 14 667 14 667 14 667 14 667 14 667 14 667 14 667 14 667 14 667 15 16 667 16 667 16 667 16 667 16 667 16 667 16 667 16 667 16 667 16 667 16 667 16 667 16 667 16 667 16 667 16 667 16 667 16 667 16 667 16 667 16 667 16 667 16 667 16 667 16 667 16 667 16 667 16 667 16 667 16 667 16 667 16 667 16 667 16 667 16 667 16 667 16 667 16 667 16 667 16 667 16 667 16 667 16 667 16 667 16 667 16 667 16 667 16 667 16 667 16 667 16 667 16 667 16 667 16 667 16 667 16 667 16 667 16 667 16 667 16 667 16 667 16 667 16 667 16 667 16 667 16 667 16 667 16 667 16 667 16 667 16 667 16 667 16 667 16 667 16 667 16 667 16 667 16 667 16 667 16 667 16 667 16 667 16 667 16 667 16 667 16 667 16 667 16 667 16 667 16 667 16 667 16 667 16 667 16 667 16 667 16 667 16 667 16 667 16 667 16 667 16 667 16 667 16 667 16 667 16 667 16 667 16 667 16 667 16 667 16 667 16 667 16 667 16 667 16 667 16 667 16 667 16 667 16 667 16 667 16 667 16 667 16 667 16 667 16 667 16 667 16 667 16 667 16 667 16 667 16 667 16 667 16 667 16 667 16 667 16 667 16 667 16 667 16 667 16 667 16 667 16 667 16 667 16 667 16 667 16 667 16 667 16 667 16 667 16 667 16 667 16 667 16 667 16 667 16 667 16 667 16 667 16 667 16 667 16 667 16 667 16 667 16 667 16 667 16 667 16 667 16 667 16 667 16 667										•				13. Doug Hichards	13/3-14	20 3	21 20.0
22. Aber Norby 1950-53 88 177	,													Steals Per Gam	е		
30. Ara Limo 1966-69 76 1156 Name Vears OP 011 Reb 17. Metel Wisely 1997-01 115 97 2. Lactoon Emery 2009. 23. Ara Limo 1997-02 115 97 2. Lactoon Emery 2009. 23. Ara Limo 1997-02 115 97 2. Lactoon Emery 2009. 23. Ara Limo 1997-02 115 97 2. Lactoon Emery 2009. 23. Ara Limo 1997-02 115 97 2. Lactoon Emery 2009. 23. Ara Limo 1997-02 115 97 2. Lactoon Emery 2009. 23. Ara Limo 1997-02 23. Ara Limo 1997-02 24. Ara Limo 1997-02 25. Ara Limo 1997-02 27. Ara Limo 1997-	,	1950-53	89	1	177	,		-		15. Justin Weidauer	91-92, 95-98	85	102	Name	Season		eals Avg
23. Degree 1967-70 79 1142 25. Degree 1978-70 79 1143 25. Degree 1978-70 1144 21. Degree 1978-70 25. Degree 1978-	i														2010-11		01 2.73
22 Doug Neward 1967-70 79 1143 2. Rassell aleson 1991-95 129 245 19. Robble Feet 1993-95 64 94 4. Durny Ange 1997-74 33 33 33 33 35 35 35 3										,				,	2009-10		2.60
33. Time's Harmen 2000.03 68 1137 33. Branchool Devices 2009-40 131 232 231 241 243 245 245 245 245 245 245 245 245 245 245 245 245 245 245 245 245 245 245 245 245 245 245 245 245 245 245 245 245 245 245 245 245 245 245 245 245 245 245 245 245 245 245 245 245 245 245 245 245 245 245 245 245 245 245 245 245 245 245 245 245 245 245 245 245 245 245 245 245 245 245 245 245 245 245 245 245 245 245 245 245 245 245 245 245 245 245 245 245 245 245 245 245 245 245 245 245 245 245 245 245 245 245 245 245 245 245 245 245 245 245 245 245 245 245 245 245 245 245 245 245 245 245 245 245 245 245 245 245 245 245 245 245 245 245 245 245 245 245 245 245 245 245 245 245 245 245 245 245 245 245 245 245 245 245 245 245 245 245 245 245 245 245 245 245 245 245 245 245 245 245 245 245 245 245 245 245 245 245 245 245 245 245 245 245 245 245 245 245 245 245 245 245 245 245 245 245 245 245 245 245 245 245 245 245 245 245 245 245 245 245 245 245 245 245 245 245 245 245 245 245 245 245 245 245 245 245 245 245 245 245 245 245 245 245 245 245 245 245 245 245 245 245 245 245 245 245 245 245 245 245 245 245 245 245 245 245 245 245 245 245 245 245 245 245 245 245 245 245 245 245 245 245 245 245 245 245 245 245 245 245 245 245 245 245 245 245 245 245 245 245 245 245 245 245 245 245 245 245 245 245 245 245 245 245 245 245 245 245 245 245 245 245 245 245 245 245 245 245 245 245 245 245 245 24														•	1989-90		66 2.20
34 Silves Schreiner 1988 91 93 1128 4 Fiert Plestand 2004-08 103 231 21 Miller half 2003-05 60 89 16 Firmel Lyday 1929-1928-1928-1928-1928-1928-1928-1928-																	60 2.00 61 1.91
35. Mel Hurblins 47-48, 49-51 95 1123 5. Gary frost 87-88, 99-93 114 210 22 Rafiel Arajip 2002-04 62 88 7. Matt Carrillo 2007-97 37. Gary Famest 1958-61 77 1108 7. Keen's Young 2004-07 138 201 22. Rafiel Arajip 2002-04 11 138 201 22. Rafiel Arajip 2002-07 11 138 201 22. Rafiel Arajip 2002-04 11 138 201 22. Rafiel Arajip 2002-04 11 138 201 22. Rafiel Arajip 2002-04 11 138 201 22. Rafiel Rafie															1999-00		32 1.88
27.6 agr															2012-13		59 1.84
38. Terrial Lyday 1999-01 66 1105 29. Mark Hamp 1973-77 66 108 Assists Name Na	hild	1963-65	53	3 1	109	6. Lee Cummard	2005-09	131	202	23. Mark Durrant	89-90, 92-95	128	87	8. Danny Ainge	1978-79	27	16 1.70
39. Mark Handy 1973-77 96 1098 Assists Name						Keena Young	2004-07	188	201	24. Jimmy Balderson					1988-89		18 1.66
AB Bruck Burfor 1990-63 78 1089 Name Years GP Assists 22 Marry Penry 1982-85 85 83 SINGLE GAME														Brett Applegate	1983-84	31 5	51 1.45
41. Keers Voung							Vacua	CD	A!-4-					CINICI E CAME			
March Marc																	
43. Sedt Bunia	5					•									Date, Oppor	nent	Point
45. Dave Easits 1958-61 69 1015 5. Marty Haws 1986-90 123 502 32. Devin Durrant 78-80, 82-84 117 77 3. 3. Jamme Fredetta 1112 76 8. Jamme Fredetta 11112 76 8. Jamme Fredetta 1112 76 9. Jamme Fredetta															3/11/11, vs.		
Free Throw Percentage (Min. 100 attempts Free Throw Percentage (Min. 100 attempts 7.5cott Runia 1982-96 125 48 33. Steve Craig 75-76, 78-81 112 76 3. Bob Skousen 12/267 128 11.5cott Runia 1976-80 110 405 33. Natrah Cooper 95-96, 98-01 122 76 5. Jimmer Fredette 2007-11 175 5. Jimmer Fredette 2007-11 125 76 5. Jimmer Fredette 2007-11 125 122 76 5. Jimmer Fredette 2007-11 125 122 122 122 122 122 122 122 122 122 122 122 122 122 122 122 122 122 122 122 122 122 122 122 122 122 122 122 122 122 122 122 122 122 122 122 122 122 122 122 122 122 122 122 122 122 122 122 122 122 122 122 122 122 122 122 122 122 122 122 122 122 122 122 122 122 122 122 122 122 122 122 122 122 122 122 122 122 122 122 122 122 122 122 122 122 122 122 122 122 122 122 122 122 122 122 122 122 122 122 122 122 122 122 122 122 122 122 122 122 122 122 122 122 122 122 122 122 122 122 122 122 122 122 122 122 122 122 122 122 122 122 122 122 122 122 122 122 122 122 122 122 122 122 122 122 122 122 122 122 122 122 122 122 122 122 122 122 122 122 122 122 122 122 122 122 122 122 122 122 122 122 122 122 122 122 122 122 122 122 122 122 122 122 122 122 122 122 122 122 122 122 122 122 122 122 122 122 122 122 122 122 122 122 122 122 122 122 122 122 122 122 122 122 122 122 122 122 122 122 122 122 122 122 122 122 122 122 122 122 122 122 122 122 122 122 122 122 122 122 122 122 122 122 122 122 122 122 122 122 122 122 122 122 122 122 122 122 122 122 122 122 122 122 122 122 122	er	1970-72	55	1	030	4. Jimmer Fredette	2007-11	139	515	31. Brock Zylstra	a 2009-13	115	79	2. Jimmer Fredette	12/28/09, at	Arizona	49
Free Throw Percentage (Min. 100 attempts) 7. Scott Runia 1976-80 110 405 33. Mathan Cooper 9-9-96, 98-01 122 76 5. Jammer Fredette 1.726/11. Typer Haws 09-10, 12-13 274-309 .987 9. Austin Ainge 2003-07 101 35 33. Jared Miller 1990-93 88 76 6. Dave Eastis 25/500, 1. Typer Haws 09-10, 12-13 274-309 .987 9. Austin Ainge 2003-07 101 35 33. Jared Miller 1990-93 88 76 6. Dave Eastis 25/500, 1. Typer Haws 09-10, 12-13 274-309 .987 9. Austin Ainge 2003-07 101 35 36. Austin Ainge 2003-07 101 75 7. Jammer Fredette 1.726/11 382 10. Fred Roberts 1978-82 119 341 37. Breat Applegate 1982-84 60 74 8. Jammer Fredette 1.726/11 382 41 1. Breat Taylor 2005-09 294-349 342 12. Steve Craig 75-76, 78-81 112 329 34. Barbara 12. Breat Taylor 2005-09 198-9-9 101-122 828 14. Jackson Emery 05-06, 08-11 133 312 1. Jackson Emery 05-06, 08-11 133 312 31 106 31. Jackson Emery 05-06, 08-11 133 312 31 106 31. Jackson Emery 05-06, 08-11 133 312 31 106 31. Jackson Emery 05-06, 08-11 133 312 31 106 31. Jackson Emery 05-06, 08-11 313 310 31 31 31 31 31 31 31 31 31 31 31 31 31	3	1958-61	69) 1	015	,				32. Devin Durrant					1/11/11, at U		47
Name Vears FIM-FTA Pct Steel Cummard 2005-09 131 372 33. Jared Miller 1990-93 88 76 6. Dave Eastlis 25/60, 17. Tyler Haws 09-10, 12-13 274-309 .887 9. Austin Ainge 2003-07 101 75 7. Jimmer Fredette 1/26/11 3. Michael Smith 3.84, 86-89 431-491 .878 1. Brian Taylor 82-84, 86-88 118 330 1. Brian Taylor 82-84, 86-89 122 317 37. Brient Applegate 1982-84 60 74 8. Jimmer Fredette 1/26/11 1/22/12 8. Tyler Haws 1/22/12 8. Tyler Haws 1/22/12 1. Brian Taylor 2005-09 294-349 .842 12. Steev Craig 75-76, 78-81 112 329 338-407 .830 13. Michael Smith 83-84, 86-89 122 317 8. Mark 1992-96 338-407 .830 13. Michael Smith 83-84, 86-89 122 317 8. Mark 1992-96 338-407 .830 13. Michael Smith 83-84, 86-89 122 317 8. Mark 1992-96 338-407 .830 13. Michael Smith 83-84, 86-89 122 317 8. Mark 1993-93 181-1219 .826 16. Marty Perry 1982-85 85 299 3. Danny Ainge 1977-81 118 195 1.65 1.05 1.05 1.05 1.05 1.05 1.05 1.05 1.05 1.05 1.05 1.05 1.05 1.05 1.05 1.05 1.05 1.05 1.05 1.05 1.05 1.05 1.05 1.05 1.05 1.05 1.05 1.05 1.05 1.05 1.05 1.05 1.05 1.05 1.05 1.05 1.05 1.05 1.05 1.05 1.05 1.05 1.05 1.05 1.05 1.05 1.05 1.05 1.05 1.05 1.05 1.05 1.05 1.05 1.05 1.05 1.05 1.05 1.05 1.05 1.05 1.05 1.05 1.05 1.05 1.05 1.05 1.05 1.05 1.05 1.05 1.05 1.05 1.05 1.05 1.05 1.05 1.05 1.05 1.05 1.05 1.05 1.05 1.05 1.05 1.05 1.05 1.05 1.05 1.05 1.05 1.05 1.05 1.05 1.05 1.05 1.05 1.05 1.05 1.05 1.05 1.05 1.05 1.05 1.05 1.05 1.05 1.05 1.05 1.05 1.05 1.05 1.05 1.05 1.05 1.05 1.05 1.05 1.05 1.05 1.05 1.05 1.05 1.05 1.05 1.05 1.05 1.05 1.05 1.05 1.05 1.05 1.05 1.05 1.05 1.05 1.05 1.05 1.05 1.05 1.05 1.05	_					•									12/2/61, UCI		47
1. Tyler Haws 09-10, 12-13 274-309	v Percen														3/11/10, vs.		45 44
2_Limmer Fredette	ws O														1/26/11, Sar		
3. Michael Smith 83-94, 86-89 431-491 878 11. Brian Taylor 82-94, 86-88 118 330 4. Lee Cummard 2005-09 94-349, 842 12. Steve Craig 75-76, 78-81 112 329 12. Steaks Per Game		,								•					1/22/11, at 0		
5. Reid, Randy 1982-96 338-407 830 13. Michael Smith 83-84, 86-89 122 317 Name Years GP Steals Avg 1. Jackson Emery 05-06, 08-11 133 312 1. Jackson Emery 05-06, 08-11 133 312 2. Matt Carlino 2011-13 57 95 1.67 1. Jackson Emery 05-06, 08-11 133 312 2. Matt Carlino 2011-13 57 95 1.65 1.65 1. Jackson Emery 05-06, 08-11 133 312 2. Matt Carlino 2011-13 57 95 1.65 1.65 1. Jackson Emery 05-06, 08-11 133 312 2. Matt Carlino 2011-13 57 95 1.65 1. Jackson Emery 05-06, 08-11 132 1. Jackson Emery 05-06, 08-11 133 1. Jackso															12/29/12,		
6. Mark Heslop 1988-92 101-122 .828 14. Jackson Emery 05-06, 08-11 133 312 1. Jackson Emery 05-06, 08-11 133 249 1.87 7. Brian Taylor 82-84, 86-88 229-277 .827 8. Bick Sanderson 1991-93 181-219 .826 15. Soott Sinek 1981-85 115 311 9. Gary Batchelor 1960-63 251-304 .826 17. Ken Roberts 90-91, 93-96 126 272 4. Terrell Lyday 1999-01 66 99 1.50 10. Soott Runia 1976-80 161-195 .826 18. Devin Durrant 78-80, 82-84 117 288 19. Mark Bigelow 98-99, 01-04 2007-11 296-752 .394 2. Jonathan Tavernari 2006-10 265-698 .380 23. Jackson Emery 05-06, 08-11 230-601 383 24. Robbie Reid 1993-95 64 226 24. Mark Bigelow 98-99, 01-04 213-559 .381 25. Nathan Cooper 95-96, 98-01 122 25. Mathan Cooper 95-96, 98-01 122 26. Branchon Davies 2009-13 132 206 26. Lee Cummard 2005-09 153-355 .431 27. Andy Toolson 84-85, 87-90 147-323 .437 27. Andy Toolson 1999-01 127-321 .396 30. Gary Trost 87-98, 90-93 31. Mike Rose 1998-99 11 227-321 .396 30. Gary Brian Library 1999-01 127-321 .396 31. Mike Rose 1999-01 127-321 .396 32. Mark Bigelow 98-99, 01-04 213-559 .381 33. Greg Ballir 77-78, 79-82 106 168 34. Robbie Reid 1992-96 114-325 .321 35. Greg Ballir 77-78, 79-82 106 168 35. Mike Heslop 1988-92 126-283 .445 36. Meke Rose 1999-96 114-325 .321 36. Meke Rose 1999-96 114-325 .321 36. Greg Ballir 77-78, 79-82 106 168 37-78, 79-82 106 168 38-84, 86-89 16-20, 92-91 13-224 .456 39. Mark Heslop 1988-92 110-241 .456 30. Mark Durrant 89-99, 90-90 .959-90, 90-90 .959-90, 90-90 .959-90, 90-90 .959-90, 90-90 .959-90, 90-90 .959-90, 90-90 .959-90, 90-90 .959-90, 90-90 .959-90, 90-90 .959-90, 90-90 .959-90, 90-90 .959-90, 90-90 .959-90, 90-90 .959-90, 90-90 .959-90, 90-90 .959-90, 90-90 .959-90, 90-90 .959-90, 90-90 .959-90, 90-90 .959-90, 90-90 .959-90, 90-90 .959-90, 90-90 .959-90, 90-90 .959-90, 90-90 .959-90, 90-90 .959-90, 90-90 .959-90, 90-90 .959-90, 90-90 .959-90, 90-90 .959-90, 90-90 .959-90, 90-90 .959-90, 90-90 .959-90, 90-90 .959-90, 90-90 .9	ırd					12. Steve Craig	75-76, 78-81			Steals Per Game							
7. Brian Taylor 82-84, 86-88 229-277 827 15. Scott Sinek 1981-85 115 311 2. Matt Carlino 2011-13 57 95 1.67 8. Nick Sanderson 1991-93 181-219 826 16. Marty Perry 1982-85 85 299 3. Damy Ainge 1977-81 118 195 1.65 9. Gary Batchelor 1960-63 251-304 826 17. Ken Roberts 90-91, 93-96 126 272 4. Terrell Lyday 1999-01 66 99 1.50 191-03 181-219 826 18. Devin Durrant 78-80, 82-84 117 268 5. Milke Hall 2003-05 60 89 1.48 19. Mark Bigelow 98-99, 01-04 120 260 6. Marty Haws 1986-90 123 182 1.48 20. Mark Durrant 89-90, 92-95 128 258 Name Years 3FGM-3FGAPct 20. Mark Durrant 89-90, 92-95 128 258 Name Years 3FGM-3FGAPct 20. Mark Durrant 99-90, 92-95 128 258 Name Years 3FGM-3FGAPct 20. Mark Durrant 99-90, 92-95 128 258 Name Years 99, 01-04 120 260 6. Marty Haws 1986-90 123 182 1.48 2. Jonathan Tavemari 2006-10 265-698 380 23. Boto Capener 81-83, 85-87 97 235 1. Charles Abouo 2008-12 141 113 3. Jackson Emery 05-06, 08-11 20-061 383 24. Robbie Reld 1993-95 64 226 2. Jimmer Fredette 2007-11 139 112 4. Mark Bigelow 98-99, 01-04 213-559 381 25. Rathan Cooper 95-96, 98-01 122 208 3. Noath Hartsook 2008-12 134 107 5. Mike Rose 2003-07 163-381 428 26. Brandon Davies 2009-13 131 206 6. Lee Cummard 2005-09 153-355 431 27. Andy Toolson 84-85, 87-90 117 198 8. Nick Sanderson 1991-93 129-350 369 29. Kevin Santlago 1988-90 59 193 9. Terrell Lyday 1999-01 127-321 396 30. Gary Trost 87-88, 90-93 114 186 Double-Doubles 11. Kresimir Cosic 1970-73 47 12. Randy Reid 1992-96 114-355 321 33. Greg Ballif 77-78, 79-82 106 188 2. John Fairchild 1964-65 38 13. Austin Ainge 2003-07 197-294 371 36. Mekeli Wesley 1997-01 115 154 5. Michael Smith 83-84, 86-89 29													•				
8. Nick Sanderson 1991-93 181-219 .826 16. Marty Perry 1982-85 85 299 3. Danny Ainge 1977-81 118 195 1.65 9. Gary Batchelor 1960-63 251-304 .826 17. Ken Roberts 90-91, 93-96 126 272 4. Terrell Lyday 1999-01 66 99 1.50 10. Scott Runia 1976-80 161-195 .826 18. Devin Durrant 78-80, 82-84 117 268 5. Mike Hall 2003-05 60 89 1.48 19. Mark Bigelow 98-99, 01-04 120 260 6. Marty Haws 1986-90 123 182 1.48 3-Point Field Goals Made 2007-11 296-752 .394 22. Chris Nikchevich 1982-85 88 250 Name Years 3FGM-3FGAPct 22. Matt Carlino 2011-13 57 254 2. Jonathan Tavermari 2006-10 265-698 .380 23. Bob Capener 81-83, 85-87 97 235 1. Charles Abouo 2008-12 141 113 3. Jackson Emery 05-06, 08-11 230-601 .383 24. Robbie Reid 1993-95 64 226 2. Jimmer Fredette 2007-11 139 112 4. Mark Bigelow 98-99, 01-04 213-559 .381 25. Nathan Cooper 95-96, 98-01 122 208 3. Nobal Hartsock 2008-12 134 107 5. Mike Rose 2003-07 163-381 .428 26. Brandon Davies 2009-13 131 206 6. Lee Curmard 2005-09 153-355 .431 27. Andy Toolson 84-85, 87-90 117 198 5. Brandon Davies 2009-13 131 104 7. Andy Toolson 84-85, 87-90 141-323 .437 28. Steve Trumbo 1978-82 116 195 6. Jonathan Tavermari 2006-10 127-321 .396 30. Gary Trost 87-88, 90-93 114 186 Double-Doubles 11. Kresimir Cosic 1970-73 47 12. Randy Reid 1992-96 114-355 .321 33. Greg Ballif 77-78, 79-82 106 168 2. John Fairchild 1964-65 38 15. Jimmy Balderson 01-02, 04-07 109-294 .371 36. Mekeli Wesley 1997-01 115 154 5. Michael Smith 83-84, 86-89 29																	
9. Gary Batchelor 1960-63 251-304 826 17. Ken Roberts 90-91, 93-96 126 272 4. Terrell Lyday 1999-01 66 99 1.50 18. Devin Durrant 78-80, 82-84 117 268 5. Mike Hall 2003-05 60 89 1.48 19. Mark Bigelow 98-99, 01-04 120 266 6. Marty Haws 1986-90 123 182 1.48 20. Mark Durrant 89-90, 92-95 128 258 258 258 258 258 258 258 258 258 2																	
10. Scott Runia 1976-80 161-195 .826 18. Devin Durrant 78-80, 82-84 117 268 5. Mike Hall 2003-05 60 89 1.48 19. Mark Bigelow 98-99, 01-04 120 260 6. Marty Haws 1986-90 123 182 1.48 3-Point Field Goals Made Name Years 3FGM-3FGAPct 21. Matt Carlino 2011-13 57 254 1. Jimmer Fredette 2007-11 296-752 .394 22. Chris Nikohevich 1982-85 88 250 Name Years 3CGP Wins 2. Jonathan Tavernari 2006-10 265-698 .380 23. Bob Capener 81-83, 85-87 97 235 1. Charles Abouo 2008-12 141 113 3. Jackson Emery 05-06, 08-11 230-601 .383 24. Robbie Reid 1993-95 64 226 2. Jimmer Fredette 2007-11 139 112 4. Mark Bigelow 98-99, 01-04 213-559 .381 25. Nathan Cooper 95-96, 98-01 122 208 3. Noah Hartsock 2008-12 134 107 5. Mike Rose 2003-07 163-381 .428 26. Brandon Davies 2009-13 131 206 6. Lee Cummard 2005-09 153-355 .431 27. Andy Toolson 84-85, 87-90 117 198 5. Brandon Davies 2009-13 131 104 7. Andy Toolson 84-85, 87-90 141-323 .369 29. Kevin Santiago 1988-90 193 127-321 .396 30. Gary Trost 87-88, 90-93 114 186 9. Foreil Lyday 1999-01 127-321 .396 30. Gary Trost 87-88, 90-93 114 186 10. Mark Heslop 1988-92 126-283 .445 31. Jonathan Tavernari 2006-10 132 182 Name Years DDs 11. Michael Smith 83-84, 86-89 116-270 .430 32. Michael Vranes 96-97, 98-00 63 171 1. Kresimir Cosic 1970-73 47 12. Randy Reid 1992-96 114-325 .321 33. Greg Ballif 77-78, 79-82 106 188 2. John Fairchild 1964-65 38 15. Jimmy Balderson 01-02, 04-07 109-294 .371 36. Mekeli Wesley 1997-01 115 154 5. Michael Smith 83-84, 86-89 29										, ,							
3-Point Field Goals Made Years 3FGM-3FGAPct 1. Jimmer Fredette 2007-11 296-752 394 22. Chris Nikchevich 1982-95 88 250 Name Years 3GP Wins 2. Jonathan Tavemari 2006-10 265-698 .380 23. Bob Capener 81-83, 85-87 97 235 1. Charles Abouo 2008-12 141 113 3. Jackson Emery 05-06, 08-11 230-601 .383 24. Robbie Reid 1993-95 64 226 2. Jimmer Fredette 2007-11 139 112 4. Mark Bigelow 98-99, 01-04 213-559 .381 25. Nathan Cooper 95-96, 98-01 122 2088 3. Noah Hartsock 2008-12 141 113 6. Lee Cummard 2005-09 153-355 .431 27. Andy Toolson 84-85, 87-90 141-323 .437 28. Steve Trumbo 1978-82 116 195 6. Lee Cummard 2005-09 153-355 .431 27. Andy Toolson 84-85, 87-90 141-323 .437 28. Steve Trumbo 1978-82 116 195 6. Nark Hays 1999-01 127-321 .396 30. Gary Trost 87-88, 90-93 114 186 6. Lee Cummard 1998-92 126-283 .445 31. Jonathan Tavemari 2006-10 132 182 Name Years DDs 11. Michael Smith 83-84, 86-89 116-270 .430 32. Michael Vranes 96-97, 98-00 63 171 1. Kresimir Cosic 1970-73 47 12. Randy Reid 1992-96 114-325 .321 33. Greg Ballif 77-78, 79-82 106 188 2. John Fairchild 1964-65 38 15. Jimmy Balderson 01-02, 04-07 109-294 .371 36. Mekeli Wesley 1997-01 115 154 5. Michael Smith 83-84, 86-89 29																	
Name Years 3FGM-3FGAPct 21. Matt Carlino 2011-13 57 254 Wins Played In																	
1. Jimmer Fredette 2007-11 296-752 .394 22. Chris Nikchevich 1982-85 88 250 Name Years GP Wins 2. Jonathan Tavernari 2006-10 265-698 380 23. Bob Capener 81-83, 85-87 97 235 1. Charles About 2008-12 141 113 3. Jackson Emery 05-06, 08-11 230-601 .383 24. Robbie Reid 1993-95 64 226 2. Jimmer Fredette 2007-11 139 112 4. Mark Bigelow 98-99, 01-04 213-559 .381 25. Nathan Cooper 95-96, 98-01 122 208 3. Noah Hardsock 2008-12 134 107 5. Milke Rose 2003-07 163-381 .428 26. Brandon Davies 2009-13 131 206 4. Jackson Emery 05-06, 08-11 133 106 6. Lee Cummard 2005-09 153-355 .431 27. Andy Toolson 84-85, 87-90 117 198 5. Brandon Davies 2009-13 131 104 6. Jonathan Tavernari 2006-10 132 103 8. Nick Sanderson 1991-93 129-350 .369 29. Kevin Santiago 1988-90 59 1989-90 1727-321 .396 30. Gary Trost 87-88, 90-93 114 186 Double-Doubles 11. Michael Smith 83-84, 86-89 116-270 .430 32. Michael Vranes 96-97, 98-00 63 171 1. Kresimir Cosic 1970-73 47 12. Randy Reid 1992-96 114-355 .321 33. Greg Ballif 77-78, 79-82 106 188 2. John Fairchild 1964-65 38 13. Austin Ainge 2003-07 113-281 .402 34. Brian Dignan 1997-99 55 157 3. Alan Taylor 1976-80 34 14. Nathan Call 86-88, 90-92 110-241 .456 34. Ben Murdock 2006-08 66 157 4. Steve Trumbo 1978-82 30 15. Michael Smith 83-84, 86-89 29	ld Goals																
2. Jonathan Tavermari 2006-10 265-698 .380 23. Bob Capener 81-83, 85-87 97 235 1. Charles Abouo 2008-12 141 113 3. Jackson Emery 05-06, 08-11 230-601 .383 24. Robbie Reid 1993-95 64 226 2. Jimmer Fredette 2007-11 139 112 5. Mike Rose 2003-07 163-381 .428 26. Brandon Davies 2009-13 131 206 6. Lee Cummard 2005-09 153-355 .431 27. Andy Toolson 84-85, 87-90 117 198 5. Brandon Davies 2009-13 131 104 7. Andy Toolson 84-85, 87-90 141-323 .437 28. Steve Trumbo 1978-82 116 195 6. Jonathan Tavermari 2006-10 132 103 8. Nick Sanderson 1991-93 129-350 .369 29. Kevin Santiago 1988-90 59 193 9. Terrell Lyday 1999-01 127-321 .396 30. Gary Trost 87-88, 90-93 114 186 Davide-Doubles 10. Mark Heslop 1988-92 126-283 .445 31. Jonathan Tavermari 2006-10 132 182 11. Michael Smith 83-84, 86-89 116-270 .430 32. Michael Vranes 96-97, 98-00 63 171 1. Kresimir Cosic 1970-73 47 12. Randy Reid 1992-96 114-355 .321 33. Greg Ballif 77-78, 79-82 106 188 2. John Fairchild 1964-65 38 13. Austin Ainge 2003-07 113-281 .402 34. Brian Dignan 1997-99 55 157 3. Alan Taylor 1976-80 34 14. Nathan Call 86-88, 90-92 110-241 .456 34. Ben Murdock 2006-0 115 15 154 5. Michael Smith 83-84, 86-89 29										-							
3. Jackson Emery 05-06, 08-11 230-601 .383 24. Robbie Reid 1993-95 64 226 2. Jimmer Fredette 2007-11 139 112 4. Mark Bigelow 98-99, 01-04 213-559 .381 25. Nathan Cooper 95-96, 98-01 122 208 3. Noah Hartsock 2008-12 134 107 5. Mike Rose 2003-07 163-381 .428 26. Brandon Davies 2009-13 131 206 4. Jackson Emery 05-06, 08-11 133 106 6. Lee Cummard 2005-09 153-355 .431 27. Andy Toolson 84-85, 87-90 141-323 .437 28. Steve Trumbo 1978-82 116 195 6. Jonathan Tavemari 2006-10 132 103 103 105 105 105 105 105 105 105 105 105 105																	
4. Mark Bigelow 98-99, 01-04 213-559 .381 25. Nathan Cooper 95-96, 98-01 122 208 3. Noah Hartsock 2008-12 134 107 5. Mike Rose 2003-07 163-381 .428 26. Brancion Davies 2009-13 131 206 4. Jackson Emery 05-06, 08-11 133 106 6. Lee Cummard 2005-09 153-355 .431 27. Andy Toolson 84-85, 87-90 117 198 5. Brancion Davies 2009-13 131 104 7. Andy Toolson 84-85, 87-90 141-323 .437 28. Steve Trumbo 1978-82 116 195 6. Jonathan Tavemari 2006-10 132 103 8. Nick Sanderson 1991-93 129-350 .369 29. Kevin Santiago 1988-90 59 193 9. Terrell Lyday 1999-01 127-321 .396 30. Gary Trost 87-88, 90-93 114 186 10. Mark Heslop 1988-92 126-283 .445 31. Jonathan Tavemari 2006-10 132 182 11. Michael Smith 83-84, 86-89 116-270 .430 32. Michael Vranes 96-97, 98-00 63 171 1. Kresimir Cosic 1970-73 47 12. Randy Reid 1992-96 114-355 .321 33. Greg Ballif 77-78, 79-82 106 168 2. John Fairchild 1964-65 38 13. Austin Ainge 2003-07 113-281 .402 34. Brian Dignan 1997-99 55 157 3. Alan Taylor 1976-80 34 14. Nathan Call 86-88, 90-92 110-241 .456 34. Ben Murdock 2006-08 66 157 4. Steve Trumbo 1978-82 30 15. Jimmy Balderson 01-02, 04-07 109-294 .371 36. Mekeli Wesley 1997-01 115 154 5. Michael Smith 83-84, 86-89 29																	
5. Mike Rose 2003-07 163-381 428 26. Brancton Davies 2009-13 131 206 4. Jackson Emery 05-06, 08-11 133 106 6. Lee Cummard 2005-09 153-355 431 27. Andy Toolson 84-85, 87-90 117 198 5. Brancton Davies 2009-13 131 104 7. Andy Toolson 84-85, 87-90 141-323 437 28. Steve Trumbo 1978-82 116 195 6. Jonathan Tavernari 2006-10 132 103 8. Nick Sanderson 1991-93 129-350 369 29. Kevin Santiago 1988-90 59 193 9. Ferrell Lyday 1999-01 127-321 396 30. Gary Trost 87-88, 90-93 114 186 Double-Doubles 10. Mark Heslop 1988-92 126-283 445 31. Jonathan Tavernari 2006-10 132 182 Name Years DDs 11. Michael Smith 83-84, 86-89 116-270 430 32. Michael Vranes 96-97, 98-00 63 171 1. Kresimir Cosic 1970-73 47 12. Randy Reid 1992-96 114-355 321 33. Greg Ballif 77-78, 79-82 106 168 2. John Fairchild 1964-65 38 13. Austin Ainge 2003-07 113-281 402 34. Brian Dignan 1997-99 55 157 3. Alan Taylor 1976-80 34 14. Nathan Call 86-88, 90-92 110-241 456 34. Ben Murdock 2006-08 66 157 4. Steve Trumbo 1978-82 30 15. Michael Smith 83-84, 86-89 29	,																
6. Lee Cummard 2005-09 153-355 .431 27. Andy Toolson 84-85, 87-90 117 198 5. Brandon Davies 2009-13 131 104 7. Andy Toolson 84-85, 87-90 141-323 .437 28. Steve Trumbo 1978-82 116 195 6. Jonathan Tavemari 2006-10 132 103 8. Nick Sanderson 1991-93 129-350 .369 29. Kevin Santiago 1988-90 59 193 9. Terrell Lyday 1999-01 127-321 .396 30. Gary Trost 87-88, 90-93 114 186 Double-Doubles 10. Mark Heslop 1988-92 126-283 .445 31. Jonathan Tavemari 2006-10 132 182 11. Michael Smith 83-84, 86-89 116-270 .430 32. Michael Vranes 96-97, 98-00 63 171 1. Kresimir Cosic 1970-73 47 12. Randy Reid 1992-96 114-355 .321 33. Greg Ballif 77-78, 79-82 106 188 2. John Fairchild 1964-65 38 13. Austin Ainge 2003-07 113-281 .402 34. Brian Dignan 1997-99 55 157 3. Alan Taylor 1976-80 34 14. Nathan Call 86-88, 90-92 110-241 .456 34. Ben Murdock 2006-08 66 157 4. Steve Trumbo 1978-82 30 15. Jimmy Balderson 01-02, 04-07 109-294 .371 36. Mekeli Wesley 1997-01 115 154 5. Michael Smith 83-84, 86-89 29		,					,										
8. Nick Sanderson 1991-93 129-350 .369 29. Kevin Santiago 1988-90 59 193 9. Terrell Lyday 1999-01 127-321 .396 30. Gary Trost 87-88, 90-93 114 186 Double-Doubles 10. Mark Heslop 1988-92 126-283 .445 31. Jonathan Tavemari 2006-10 132 182 Name Years DDs 11. Michael Smith 83-84, 86-89 116-270 .430 32. Michael Vranes 96-97, 98-00 63 171 1. Kresimir Cosic 1970-73 47 12. Randy Reid 1992-96 114-355 .321 33. Greg Ballif 77-78, 79-82 106 168 2. John Fairchild 1964-65 38 13. Austin Ainge 2003-07 113-281 .402 34. Brian Dignan 1997-99 55 157 3. Alan Taylor 1976-80 34 14. Nathan Call 86-88, 90-92 110-241 .456 34. Ben Murdock 2006-08 66 157 4. Steve Trumbo 1978-82 30 15. Jimmy Balderson 01-02, 04-07 109-294 .371 36. Mekeli Wesley 1997-01 115 154 5. Michael Smith 83-84, 86-89 29																	
9. Terrell Lyday 1999-01 127-321 .396 30. Gary Trost 87-88, 90-93 114 186 Double-Doubles 10. Mark Heslop 1988-92 126-283 .445 31. Jonathan Tavernari 2006-10 132 182 Name Years DDs 11. Michael Smith 83-84, 86-89 116-270 .430 32. Michael Vranes 96-97, 98-00 63 171 1. Kresimir Cosic 1970-73 47 12. Randy Reid 1992-96 114-355 .321 33. Greg Ballif 77-78, 79-82 106 168 2. John Fairchild 1964-65 38 13. Austin Ainge 2003-07 113-281 .402 34. Brian Dignan 1997-99 55 157 3. Alan Taylor 1976-80 34 14. Nathan Call 86-88, 90-92 110-241 .456 34. Ben Murdock 2006-08 66 157 4. Steve Trumbo 1978-82 30 15. Jimmy Balderson 01-02, 04-07 109-294 .371 36. Mekeli Wesley 1997-01 115 154 5. Michael Smith 83-84, 86-89 29	n 8-	84-85, 87-90				28. Steve Trumbo	1978-82			6. Jonathan Tavernari	2006-10	132	103				
10. Mark Heslop 1988-92 126-283 .445 31. Jonathan Tavernari 2006-10 132 182 Name Years DDs 11. Michael Smith 83-84, 86-89 116-270 .430 32. Michael Vranes 96-97, 98-00 63 .171 1. Kresimir Cosic 1970-73 .47 12. Randy Reid 1992-96 .114-355 .321 .32 Greg Ballif .77-78, 79-82 .106 .168 2. John Fairchild .1964-65 .38 13. Austin Ainge 2003-07 .113-281 .402 .34. Brian Dignan .1997-99 .55 .157 .3. Alan Taylor .1976-80 .34 14. Nathan Call 86-88, 90-92 .110-241 .456 .34. Ben Murdock .2006-08 .66 .157 .4. Steve Trumbo .1978-82 .30 15. Jimmy Balderson 01-02, 04-07 .109-294 .371 .36. Mekeli Wesley .1997-01 .115 .154 .5. Michael Smith .83-84, 86-89 .29																	
11. Michael Smith 83-84, 86-89 116-270 .430 32. Michael Vranes 96-97, 98-00 63 171 1. Kresimir Cosic 1970-73 47 12. Randy Reid 1992-96 114-355 .321 33. Greg Ballif 77-78, 79-82 106 168 2. John Fairchild 1964-65 38 13. Austin Ainge 2003-07 113-281 .402 34. Brian Dignan 1997-99 55 157 3. Alan Taylor 1976-80 34 14. Nathan Call 86-88, 90-92 110-241 .456 34. Ben Murdock 2006-08 66 157 4. Steve Trumbo 1978-82 30 15. Jimmy Balderson 01-02, 04-07 109-294 .371 36. Mekeli Wesley 1997-01 115 154 5. Michael Smith 83-84, 86-89 29						•						-					
12. Randy Reid 1992-96 114-355 .321 33. Greg Ballif 77-78, 79-82 106 168 2. John Fairchild 1964-65 38 13. Austin Ainge 2003-07 113-281 .402 34. Brian Dignan 1997-99 55 157 3. Alan Taylor 1976-80 34 14. Nathan Call 86-88, 90-92 110-241 .456 34. Ben Murdock 2006-08 66 157 4. Steve Trumbo 1978-82 30 15. Jimmy Balderson 01-02, 04-07 109-294 .371 36. Mekeli Wesley 1997-01 115 154 5. Michael Smith 83-84, 86-89 29																	
13. Austin Ainge 2003-07 113-281 .402 34. Brian Dignan 1997-99 55 157 3. Alan Taylor 1976-80 34 14. Nathan Call 86-88, 90-92 110-241 .456 34. Ben Murdock 2006-08 66 157 4. Steve Trumbo 1978-82 30 15. Jimmy Balderson 01-02, 04-07 109-294 .371 36. Mekeli Wesley 1997-01 115 154 5. Michael Smith 83-84, 86-89 29																	
14. Nathan Call 86-88, 90-92 110-241 .456 34. Ben Murdock 2006-08 66 157 4. Steve Trumbo 1978-82 30 15. Jimmy Balderson 01-02, 04-07 109-294 .371 36. Mekeli Wesley 1997-01 115 154 5. Michael Smith 83-84, 86-89 29																	
15. Jimmy Balderson 01-02, 04-07 109-294 .371 36. Mekeli Wesley 1997-01 115 154 5. Michael Smith 83-84, 86-89 29										•							
	derson 0	01-02, 04-07	109-2														
16. Todd Christensen 95-96, 98-00 104-264 .394 37. Travis Hansen 2000-03 86 150 6. Brett Applegate 1982-84 28						37. Travis Hansen	2000-03	86	150								
7. Robbie Reid 1993-95 96-265 .362 7. Russell Larson 1991-95 27						4											
18. Brock Zylstra 2009-13 93-265 .351 Assists Per Game 8. Jay Cheesman 1973-77 26								D 4-4	. A								
19. Mekeli Wesley 1997-01 91-257 .354 Name Years GP Ast Avg 9. Rafael Araujo 2002-04 24 20. Sam Burgess 04-05, 06-08 81-196 .413 1. Matt Montague 96-97, 99-02 122 570 4.7 9. Kari Liimo 1966-69 24										•							
20. Sam Burgess 04-05, 06-08 81-196 .413 1. Matt Montague 96-97, 99-02 122 570 4.7 9. Kari Liimo 1966-69 24 21. Shane Knight 1991-95 80-245 .327 2. Danny Ainge 1977-81 118 539 4.6 11. Mark Handy 1973-77 22																	
22. Mike Hall 2003-05 78-228 342 3. Matt Carlino 2011-13 77 254 4.5 11. Brandon Davies 2009-13 22	y- 1.																
22. Michael Vranes 96-97, 98-00 78-201 .388 4. Nathan Call 86-88, 90-92 129 528 4.1	anes 9																

BYU BASKETBALL


BYU'S RECORD WHEN		
Venue	2012-13	Under Rose
Overall	21-11	206-65
Home	13-3	115-11
Away	6-5	62-35
Neutral	2-3	29-19
Lead at the half/end of game	2012-13	Under Rose
BYU leads at the half	17-4	174-19
Opponent leads at the half	4-7	27-42
Score tied at the half	0-0	5-4
BYU leads w/5 min left	20-2	195-7
Opponent leads w/5 min left	1-9	9-57
Score tied w/5 min left	0-0	2-1
BYU leads w/1 min left	21-0	201-0
Opponent leads w/1 min left	0-10	3-61
Score tied w/1 min left	0-1	2-4
Game goes into overtime	0-0	6-3
BYU scores	2012-13	Under Rose
100-plus points	0-0	9-0
90-99 points	4-0	34-0
80-89 points	10-1	67-7
70-79 points	5-1	74-20
60-69 points	2-8 0-1	19-32 3-6
60 or less points		
Opponent scores	2012-13	Under Rose
100-plus points	0-0	1-0
90-99 points	0-1	3-6
80-89 points	0-3	9-22
70-79 points	6-6	37-31
60-69 points	10-1	92-6
50-59 points	5-0	47-0
50 or less points	0-0	18-0
BYU double figure scorers	2012-13	Under Rose
One player in double figures	0-0	1-4
Two players in double figures	2-4	24-18
Three players in double figures	14-4	82-29
Four players in double figures	4-2	67-12
Five players in double figures	1-1	26-2
Six players in double figures	0-0	6-0
Shooting and rebounding	2012-13	Under Rose
BYU shoots 50% or better	11-2	92-9
Opponent shoots 50% or better	1-4	13-25
BYU outshoots opponent	17-3	168-13
Opponent outshoots BYU	4-8	37-50
Teams shoot equal FG%	0-0	1-2
BYU outrebounds opponent	17-3	157-16
Opponent outrebounds BYU	3-8	40-46
BYU, opponent tie in rebounds	1-0	9-3
Wins, losses and rest	2012-13	Under Rose
Coming off a win	13-8	153-53
Coming off a loss	8-3	53-12
Two-plus days between games	15-8	177-51
One day between games	6-2	20-4
Playing the next day	0-1	9-10
Days	2012-13	Under Rose
Monday	0-0	2-0
Tuesday	3-0	31-3
Wednesday	2-1	47-11
Thursday	4-4	21-15
Friday	1-3	21-7
Saturday	11-3	84-29

BYU'S RECORD WHEN					
On television	2012-13	Under Rose			
All games on TV	21-10	170-58			
On BYUtv	16-2	52-6			
On ESPN	0-0	0-1			
On ESPN2	0-4	2-10			
On ESPNU	3-2	8-3			
On TWC/Root Sports	2-0	2-0			
On truTV	0-2	1-2			
On CBS	0-0	4-5			
Top 25	2012-13	Under Rose			
vs. a top 25 opponent	0-3	8-19			
as a top 25 team	0-0	57-16			
Months	2012-13	Under Rose			
November	5-2	38-8			
December	5-2	49-13			
January	7-2	49-17			
February	3-4	45-11			
March	1-1	25-16			
Margin of victory/defeat	2012-13	Under Rose			
1-4 points	5-2	21-14			
5-9 points	0-3	35-16			
10-15 points	3-3	50-20			
16-19 points	6-1	25-11			
20-29 points	4-2	46-4			
30-39 points	2-0	18-0			
40-49 points	1-0	7-0			
50+ points	0-0	4-0			

DUNKS		
	2012-13	Career
Brandon Davies	27	84
Nate Austin	6	10
Brock Zylstra	1	3
Tyler Haws	4	6
Josh Sharp	10	11
Anson Winder	1	2
Raul Delgado	1	1
Matt Carlino	1	1
BYU	51	
Opponents	38	
= : ×		

FREE TH	ROW S	STREAKS
Haws	50	2/13/10 - 11/9/12
Haws	26	12/8/12 - 12/29/12
Haws	21	2/28/13 - 3/8/13
Haws	19	11/21/12 - 11/28/12
Haws	15	11/9/12 - 11/17/12
Haws	15	1/16/13 - 1/24/13
Haws	14	12/29/12 - 1/5/13
Davies	12	11/21/12 - 11/28/12
Davies	12	2/16/13 - 2/21/13
Haws	12	2/7/13 - 2/16/13
Haws	12	2/19/13 - 2/21/13
Carlino	12	1/26/13 - 2/9/13
Sharp	11	1/24/13 - 3/2/13
Zylstra	11	3/13/12 - 11/24/12

LATE GAME	FREE THROWS		
Player	5:00-2:00	2:00-0:00	
Brandon Davies	19-27 (.704)	5-6 (.833)	
Matt Carlino	5-7 (.714)	6-9 (.667)	
Tyler Haws	16-17 (.941)	12-13 (.923)	
Craig Cusick	0-0 (.000)	6-10 (.600)	
Anson Winder	2-3 (.667)	4-8 (.500)	
Josh Sharp	1-2 (.500)	0-0 (.000)	
lan Harward	0-0 (.000)	1-2 (.500)	
Agustin Ambrosino	0-0 (.000)	2-5 (.400)	
Cory Calvert	1-2 (.500)	2-2 (1.000)	
Raul Delgado	0-0 (.000)	2-2 (1.000)	
Nate Austin	0-1 (.000)	1-2 (.500)	
Brock Zylstra	0-0 (.000)	1-2 (.500)	
Totals	44-59 (.746)	42-61 (.689)	
Under Rose	477-661 (.722)	607-803 (.756)	





2012-13 SCOR	ING BY I	HALF ((BYU-OP	PONENT	Γ)							
Opponent	1st half	Margin	FG %	2nd half	Margin	FG %	OT	Margin	FG %	Final	Margin	FG %
TENNESSEE STATE	34-28	+6	48.3-38.5	47-38	+9	61.5 -31.0	_			81-66	+15	54.5-33.8
GEORGIA STATE	44-26	+18	58.1-26.5	36-36	0	44.8-45.2	_	_	_	80-62	+18	51.7-35.4
vs. Florida State	35-44	-9	36.1-60.0	35-44	-9	30.8-56.0	_	_	_	70-88	-18	33.3-58.0
vs. Notre Dame	32-31	+1	42.3-35.5	36-47	-11	40.6-63.6		_	_	68-78	-10	38.1-52.1
UTSA	48-28	+20	55.9-39.3	33-34	-1	46.2-39.4	_	_	_	81-62	+19	51.7-39.3
CS NORTHRIDGE	46-40	+6	42.4-46.4	41-35	+6	51.6-38.9	_	_	_	87-75	+12	46.9-42.2
vs. Montana	42-31	+11	62.5 -48.0	43-29	+14	44.1-29.2	_	_	_	85-60	+25	51.7-38.8
at Iowa State	37-48	-11	42.4-51.7	25-35	-10	31.3-44.8	_	_	_	62-83	-21	36.9-48.3
UTAH	26-35	-9	29.0-46.4	35-23	+12	33.3- 25.0	_	_	-	61-58	+3	31.1-36.5
at Weber State	36-26	+10	48.0-40.7	42-42	0	58.6-48.3	_	_	-	78-68	+10	53.7-44.6
EASTERN NM	44-29	+15	48.6-37.5	51-33	+18	58.3-35.3	_	_	-	95-62	+33	53.5-36.4
at Baylor	31-40	-9	41.9-41.4	33-39	-6	35.5-48.4	_	_	1	64-79	-15	38.7-45.0
NORTHERN ARIZONA	48-23	+25	52.8-30.0	36-31	+5	39.4-43.3	_	_	1	84-54	+30	46.4-36.7
vs. Virginia Tech	56 -31	+25	60.0-30.3	41-40	+1	36.6-46.7	_	_	_	97 -71	+26	46.5-38.1
LMU	35- 20	+15	43.3- 23.5	57 -31	+26	55.9-38.7	_	_	-	92- 51	+41	50.0- 30.8
at San Francisco	37-46	-9	43.8-61.5	43-30	+13	54.8-40.0	_	_	-	80-76	+4	49.2-50.0
PEPPERDINE	30-35	-5	28.1-50.0	46- 16	+30	58.1-27.3	_	_	_	76-51	+25	42.9-39.6
at Santa Clara	41-32	+9	53.1-41.4	42-31	+9	54.2-36.1	_	_	-	82-64	+18	53.6-38.5
SAINT MARY'S	34-27	+7	53.6-35.5	35-43	-8	52.2-48.3	_	_	_	69-70	-1	52.9-41.7
SAN DIEGO	43-31	+12	48.5-36.0	31-26	+5	41.4-37.5	_	_	_	74-57	+17	45.2-36.7
at Gonzaga	21-40	-19	25.8-51.7	42-43	-1	46.4-63.6	_	_	_	63-83	-20	35.6-56.9
at Portland	39-29	+10	51.7-48.0	46-38	+8	51.6-45.8	_	_	_	85-67	+18	51.7-46.9
at Pepperdine	20-31	-11	31.3-39.3	43-30	+13	53.6-45.8	_	_	_	63-61	+2	41.7-42.3
SANTA CLARA	47-46	+1	55.6-44.1	49-33	+16	60.6-31.0	_	_	_	96-79	+17	58.3-38.1
at San Diego	36-40	-4	51.7-48.5	32-34	-2	33.3-52.2	_	_	_	68-74	-6	41.9-50.0
SAN FRANCISCO	48-39	+9	48.6-45.2	39-60	-21	35.5-72.0	_	_	_	87-99	-12	42.4-57.1
PORTLAND	46-25	+21	60.7-33.3	40-47	-7	58.6-60.0	_	_	_	86-72	+14	59.6 -46.7
UTAH STATE	41-32	+9	45.8-44.0	29-36	-7	26.7-44.4	_	—	_	70-68	+2	35.2-44.2
at Saint Mary's	32-28	+4	59.1-34.6	25-36	-11	42.1-37.5	_	_	_	57-64	-7	51.2-36.0
GONZAGA	31-35	-4	35.3-37.0	34-35	-1	37.9-46.2	_	<u> </u>	_	65-70	-5	36.5-41.5
at LMU	34-28	+6	45.2-35.5	39-42	-3	43.8-41.9		_		73-70	+3	44.7-38.7
vs. San Diego	28-35	-7	35.5-38.2	41-37	+4	55.6-52.6	_	_	_	69-72	-3	44.8-43.4
Washington												
Season Totals	37.6-33.1	+4.5	45.8-41.0	38.9-36.1	+2.8	45.8-43.6	_		_	76.5-69.2	+7.3	45.8-42.3

^{*} Superlatives in bold

2012-13 OFFEN	2012-13 OFFENSIVE TRENDS (BYU-OPPONENT)											
Opponent	Pts/F	Paint	Pts 0	ff TO	2nd Cha	ince Pts	Fastbre	eak Pts	Benc	h Pts	Big Run	Big Lead
TENNESSEE STATE	40-18	+22	17-17	0	2-11	-9	18-2	+16	16-13	+3	9-0/7-0	19/5
GEORGIA STATE	42-24	+18	20-15	+5	7-8	-1	14-4	+10	7-6	+1	16-0/9-0	29/-
vs. Florida State	25-34	-9	15-20	-5	15-6	+9	15-4	+11	18-37	-19	12-0/13-0	-/27
vs. Notre Dame	28-30	-2	13-8	+5	19-4	+15	4-4	0	16-10	+6	7-0/12-0	7/10
UTSA	34-22	+12	15-9	+6	11-5	+6	12-2	+10	24-6	+18	8-0/7-0	23/2
CS NORTHRIDGE	42-32	+10	14-13	+1	13-17	-4	16-0	+16	22-16	+6	12-0/8-0	12/4
vs. Montana	32-16	+16	26 -7	+19	9-7	+2	4-0	+4	19-18	+1	12-0/6-0	25/-
at Iowa State	30-32	-2	13-21	-8	8-12	-4	4-4	0	25-19	+6	5-0/12-0	2/22
UTAH	18-22	-4	13-6	+7	9-8	+1	4-0	+4	26-23	+3	6-0/7-0	3/12
at Weber State	36-30	+6	14-18	-4	6-6	0	0-0	0	14-22	-8	8-0/9-0	15/2
EASTERN NM	45-22	+23	15-11	+4	11-12	-1	17-2	+15	43 -28	+15	10-0/9-0	37/2
at Baylor	42-34	+8	16-14	+2	12-15	-3	0-4	-4	9-15	-6	9-0/12-0	11/23
NORTHERN ARIZONA	40-18	+22	18-6	+12	11-8	+3	15-6	+9	28-19	+9	18-0 /12-0	38/2
vs. Virginia Tech	40-30	+10	14-10	+4	18-10	+8	7-6	+1	17-27	-10	9-0/12-0	32/-
LMU	36-18	+18	19-8	+11	9-2	+7	12-4	+8	28-19	+9	16-0/8-0	44 /6
at San Francisco	34-28	+6	19-13	+6	12-3	+9	2-0	+2	8-12	-4	9-0/9-0	6/12
PEPPERDINE	26-22	+4	23-2	+21	14-10	+4	16-0	+16	15-15	0	12-0/8-0	25/9
at Santa Clara	36-26	+10	18-10	+8	14-9	+5	4-0	+4	12-8	+4	18-0 /6-0	21/2
SAINT MARY'S	20-22	-2	7-13	-6	10-4	+6	8-4	+4	9-16	-7	9-0/7-0	16/6
SAN DIEGO	32-18	+14	17-0	+17	11-3	+8	16-2	+14	8-9	-1	8-0/6-0	19/5
at Gonzaga	28-42	-14	19-17	+2	13-12	+1	6-5	+1	17-10	+7	7-0/12-0	-/23
at Portland	36-24	+12	24-4	+20	11-10	+1	8-4	+4	11-20	-9	7-0/5-0	21/-
at Pepperdine	26-20	+6	21-9	+12	11-4	+7	4-10	-6	10-17	-7	9-0/6-0	4/12
SANTA CLARA	50 -20	+30	17-11	+6	15-15	0	20 -4	+16	20-17	+3	9-0/5-0	23/3
at San Diego	38-32	+6	23-15	+8	2-7	-5	8-4	+4	12-15	-3	8-0/7-0	8/11
SAN FRANCISCO	32-28	+4	12-13	-1	6-5	+1	0-2	-2	24-49	-25	9-0/12-0	15/16
PORTLAND	34-24	+10	14-8	+6	6-9	-3	6-6	0	6-34	-28	10-0/8-0	24/-
UTAH STATE	14-28	-14	18-14	+4	12-15	-3	5-6	-1	10-14	-4	10-0/8-0	11/2
at Saint Mary's	33-16	+17	9-12	-3	4-9	-5	3-0	+3	9-24	-15	6-0/7-0	7/7
GONZAGA	22-30	-8	7-12	-5	19-16	+3	2-4	-2	7-18	-11	5-0/4-0	-/11
at LMU	18-20	-2	3-22	-19	10-13	-3	0-2	-2	16-15	+1	8-0/7-0	15/6
vs. San Diego	32-28	+4	8-15	-7	8-7	+1	0-6	-6	6-13	-7	6-0/7-0	2/11
Washington												
Season Totals	1037-814	+223	501-373	+128	338-282	+56	250-101	+149	512-584	-72		
Times Led, Record (W/L/T)	18-5/3		18-4/2	-7/1-0	12-7/7	-4/2-0	16-5/3	-4/2-2	12-3/8	-8/1-0		
Under Rose (W/L/T)	136-23/60	0-40/10-2	161-23/3	8-40/7-2	128-24/65	5-38/13-3	146-31/40	-22/20-12	117-29/8	3-35/6-1		

^{8 #}BYUhoops * Superlatives in bold



2012-13 WCC Standings (as of 3/12/13)

	Overall	Pct	WCC	Pct
Gonzaga	31-2	.939	16-0	1.000
Saint Mary's	27-6	.818	14-2	.875
BYU	21-11	.656	10-6	.625
Santa Clara	21-11	.656	9-7	.562
San Diego	16-18	.471	7-9	.438
San Francisco	14-16	.467	7-9	.438
Pepperdine	12-18	.400	4-12	.250
Portland	11-21	.344	4-12	.250
Loyola Marymount	11-23	.324	1-15	.062

2012-13 All-WCC Team

Player	School	Yr.	Pos.
Brandon Davies	BYU	Sr.	F
Matthew Dellavedova	Saint Mary's	Sr.	G
Cole Dickerson	San Francisco	Jr.	F
Kevin Foster	Santa Clara	Sr.	G
Elias Harris	Gonzaga	Sr.	F
Tyler Haws	BYU	So.	G
Anthony Ireland	Loyola Marymount	Jr.	G
Kelly Olynyk	Gonzaga	Jr.	F
Kevin Pangos	Gonzaga	So.	G
Marc Trasolini	Santa Clara	Sr.	F

WCC Players of the Week

Nov. 12	Kevin Foster, Santa Clara
Nov. 19	Johnny Dee, San Diego
Nov. 26	Elias Harris, Gonzaga
Dec. 3	Cole Dickerson, San Francisco
Dec. 10	Johnny Dee, San Diego
Dec. 17	Brandon Davies, BYU
Dec. 24	Marc Trasolini, Santa Clara
Dec. 31	Tyler Haws, BYU
Jan. 7	Kelly Olynyk, Gonzaga
Jan. 14	Tyler Haws, BYU
Jan. 21	Kevin Foster, Santa Clara
Jan. 28	Beau Levesque, Saint Mary's
Feb. 4	Matt Carlino, BYU
Feb. 11	De'End Parker, San Francisco
Feb. 18	Kelly Olynyk, Gonzaga
Feb. 25	Matthew Dellavedova, Saint Mary'
March 4	Cole Dickerson, San Francisco

2012-13 WCC Preseason Poll

Te	am (First Place Votes)	Points
1.	Gonzaga (7)	63
2.	BYU (1)	55
3.	Saint Mary's (1)	52
4.	Loyola Marymount	37
5.	San Diego	36
6.	Santa Clara	35
7.	San Francisco	19
8.	Portland	15
9.	Pepperdine	12

2012-13 Preseason All-WCC Team

Player	School	Yr.	Pos.
Gary Bell, Jr.	Gonzaga	So.	G
Brandon Davies	BYU	Sr.	F
Johnny Dee	San Diego	So.	G
Matthew Dellavedova	Saint Mary's	Sr.	G
Sam Dower	Gonzaga	Jr.	С
Kevin Foster	Santa Clara	Sr.	G
Elias Harris	Gonzaga	Sr.	F
Stephen Holt	Saint Mary's	Jr.	G
Anthony Ireland	Loyola Marymount	Jr.	G
Kevin Pangos	Gonzaga	So.	G

TEAM		
WCC Stats (3/12/13)	All	Conf
Scoring Offense	2nd	2nd
Scoring Defense	9th	4th
Scoring Margin	3rd	3rd
FT Percentage	3rd	6th
FG Percentage	3rd	2nd
FG Percentage Defense	5th	3rd
3FG Percentage	7th	3rd
3FG Percentage Defense	3rd	4th
3-Point FG Made/Game	7th	6th
Rebounding Offense	1st	3rd
Rebounding Defense	8th	4th
Rebounding Margin	3rd	3rd
Blocked Shots	7th	9th
Assists	1st	2nd
Steals	1st	1st
Turnover Margin	3rd	3rd
Assist/Turnover Ratio	2nd	2nd
Offensive Rebounds	4th	6th
Defensive Rebounds	1st	2nd
Defensive Reb Pct	2nd	2nd
Offensive Reb Pct	6th	6th
NCAA Stats (3/17/13)	Rank	Actual
Won-Lost Percentage	74	65.6
Scoring Offense	18	76.5
Scoring Defense	244	69.2
Scoring Margin	60	7.3
Field-Goal Percentage	55	45.8
Field-Goal Pct Defense	155	42.3
3-Point Field Goals/Game	231	5.6
3-Point Field-Goal Pct	190	33.5
3-Point FG Defense	140	33.0
Free-Throw Percentage	84	72.1
Rebound Margin	75	3.3
Assists Per Game	21	15.6
Assist Turnover Ratio	28	1.28
Blocked Shots Per Game	284	2.4
Steals Per Game	27	8.5
Turnovers Per Game	90	12.2
Turnover Margin	58	2.0
Personal Fouls Per Game	254	18.8

WCC (3/12/13)	Top BYU player - All	Top BYU player - Conf
Scoring	Tyler Haws - 1st	Tyler Haws - 1st
Rebounding	Brandon Davies - 6th	Brandon Davies - 2nd
FG Percentage	Brandon Davies - 5th	Brandon Davies - 6th
Assists	Matt Carlino - 6th	Matt Carlino - 4th
FT Percentage	Tyler Haws - 3rd	Tyler Haws - 4th
Steals	Matt Carlino - 3rd	Matt Carlino - 1st
3FG Percentage	Tyler Haws - 11th	Craig Cusick - 1st
3FG Made/Game	_	Matt Carlino - 11th
Blocked Shots	Brandon Davies - 6th	Austin, Davies - T14th
Assist/TO Ratio	Matt Carlino - 7th	Matt Carlino - 6th
Offensive Rebounds	Nate Austin - T10th	Josh Sharp - T9th
Defensive Rebounds	Brandon Davies - 3rd	Brandon Davies - 2nd
Minutes Played	Tyler Haws - 3rd	Tyler Haws - 2nd
NCAA Stats (3/17/13)	BYU Player - Rank	Actual
Points Per Game	Tyler Haws - 11	20.9
	Brandon Davies - 64	17.6
Field Goal Percentage	Brandon Davies - 56	53.3
	Tyler Haws - 121	47.3
Free Throw Percentage	Tyler Haws - 27	86.8
Rebounds Per Game	Brandon Davies - 115	7.8
Assists Per Game	Matt Carlino - 105	4.3
Steals Per Game	Matt Carlino - 87	1.84
Assist/Turnover Ratio	Matt Carlino - 170	1.64
Double-Doubles	Brandon Davies - 74	9

В	YU BASKETBALL						ROSTER	AND CAREER HIGHS
No	. Name	Pos.	Ht.	Wt.	Yr.	Hometown (Previous School)	Pronunciations	
0	Brandon Davies	F	6-9	235	Sr.	Provo, Utah (Provo HS)	A CLICTINI ANADDOCINO	ANSON WINDER
1	Raul Delgado	G	6-2	195	Jr.	Chihuahua, Mexico (Western Neb. CC)	AGUSTIN AMBROSINO AH-go-steen ahm-bro-	AN-sun WINE-der
2	Craig Cusick	G	6-2	185	Sr.	Orem, Utah (Utah)	SEE-no	711 Gail VIII1E Goi
3	Tyler Haws	G	6-5	200	So.	Alpine, Utah (Lone Peak HS)		BROCK ZYLSTRA
5	Agustin Ambrosino	F	6-8	225	Jr.	Cordoba, Argentina (Salt Lake CC)	MATT CARLINO	ZIL-stra
10	Matt Carlino	G	6-2	175	So.	Scottsdale, Ariz. (Bloomington South HS)	car-LEE-no	
12	Josh Sharp	F	6-7	185	So.	Highland, Utah (Utah)	. RAUL DELGADO	TERRY NASHIF
13	Brock Zylstra	G	6-6	210	Sr.	La Verne, Calif. (Bonita HS)	rah-OOL del-GAH-doh	NASH-if
20	Anson Winder	G	6-3	195	So.	Las Vegas, Nev. (Bishop Gorman HS)		
23	Cory Calvert	G	6-3	185	Fr.	Parker, Colo. (Chaparral HS)	IAN HARWARD	ROBERT RAMOS
30	Cooper Ainge	G	6-0	175	Fr.	Wellesley, Mass. (Wellesley HS)	HAR-word	RAY-mus
33	Nate Austin	F	6-10	230	So.	Alpine, Utah (Lone Peak HS		
42	lan Harward	С	6-11	215	Fr.	Orem, Utah (Orem HS)		
44	Bronson Kaufusi	F	6-7	260	Fr.	Provo, Utah (Timpview HS)		
		0.11						

Head Coach: Dave Rose, 8th year (Houston, 1983)

Assistant Coaches: Terry Nashif (BYU, 2005); Tim LaComb (Utah, 2006); Mark Pope (Kentucky, 1996)

Director of Basketball Operations: Mike Hall (BYU, 2005)

Coordinator of Player Development: Garrett Faucette (BYU, 2008)

Team Trainer: Robert Ramos (BYU, 1995)

201	2-13 SEASON ANI	D CAREE	R HIGHS		
#	Player		Points	Rebounds	Assists
0	Brandon Davies	Season: Career:	33 at Weber State same	17 at Baylor 22 vs. San Diego (11-12)	8 vs. San Diego-WCC same
1	Raul Delgado	Season: Career:	11 vs. NAU same	6 vs. ENMU same	3 vs. ENMU same
2	Craig Cusick	Season: Career:	12 vs. San Francisco 12, 3 times, last vs. USF (12-13)	8 vs. UTSA same	7 vs. Portland 8 vs. Weber State (11-12), vs. Iona (11-12)
3	Tyler Haws	Season: Career:	42 vs. Virginia Tech same	9 vs. FSU, vs. LMU 11, twice, last at UTEP (09-10)	5 vs. GSU, vs. FSU, vs. SCU 6 vs. Idaho State (09-10)
5	Agustin Ambrosino	Season: Career:	14 vs. ENMU same	8 vs. ENMU same	2 vs. UTSA, vs. ENMU, vs. NAU same
10	Matt Carlino	Season: Career:	28 vs. Santa Clara 30 at San Francisco (11-12)	7 at San Francisco, vs. USD-WCC 7, 3 times, last at USF (12-13)	10 vs. TSU 11 vs. Buffalo (11-12)
12	Josh Sharp	Season: Career:	14 at Gonzaga, vs. Santa Clara same	12 vs. LMU same	2, 5 times, last at San Diego 3 vs. Longwood (11-12)
13	Brock Zylstra	Season: Career:	18 vs. San Francisco 26 vs. Buffalo (11-12)	8 vs. Santa Clara 9 vs. Portland (11-12)	6 vs. Pepperdine same
20	Anson Winder	Season: Career:	10 at Santa Clara 20 vs. Buffalo (11-12)	4 at USC, vs. SMC, vs. USU 6 at San Francisco (11-12)	3 vs. ENMU, vs. Portland 9 vs. Northern Arizona (11-12)
23	Cory Calvert	Season: Career:	10 vs. ENMU same	3 vs. Virginia Tech same	2 vs. FSU, vs. ENMU, vs. Virginia Tech same
33	Nate Austin	Season: Career:	9 at Gonzaga 15 vs. Weber State (11-12)	9 vs. San Diego 10 at Gonzaga (11-12)	4 vs. ENMU same
42	lan Harward	Season: Career:	7 vs. Notre Dame same	5 vs. Virginia Tech same	1 vs. Montana same
44	Bronson Kaufusi	Season: Career:	5 vs. San Francisco same	6 at LMU same	1 at Pepperdine same

GEOGRAPHIC BREAKDOWN	
Argentina	Agustin Ambrosino
Mexico	Raul Delgado
Arizona	Matt Carlino
California	Brock Zylstra
Colorado	Cory Calvert
Massachusetts	Cooper Ainge
Nevada	Anson Winder
Utah	Nate Austin, Brandon Davies, Craig Cusick, Ian Harward, Tyler Haws, Josh Sharp

CLASS BREAKD	OWN											
Seniors	Juniors	Sophomores	Freshmen									
Craig Cusick Brandon Davies Brock Zylstra	Agustin Ambrosino Raul Delgado	Nate Austin Matt Carlino Tyler Haws Josh Sharp Anson Winder	Cooper Ainge* Cory Calvert Ian Harward									
*Redshirting in 2012-13												

BYU BASKETBALL DAVE ROSE

CAREER HIGHLIGHTS

- 206-65 overall record (second all-time at BYU in wins) for a BYU record .760 winning percentage
- With 185 victories through first seven seasons is fourth all-time for best career starts by wins in NCAA history
- · With 159 victories through first six seasons is tied for third all-time for best career starts by wins in NCAA history
- Fourth among active coaches in career winning percentage, behind Roy Williams, Mark Few and John Calipari and ahead of Thad Matta and Mike Krzyzewski
- Four Mountain West Conference regular season titles, a BYU and MWC record
- Three-time MWC Coach of the Year (2006, 2007, 2011)
- Two-time USBWA District VIII Coach of the Year (2006, 2011)
- · Naismith Coach of the Year Finalist in 2011
- · Finalist for the Clair Bee Award in 2010
- · Honorable Mention for National Coach of the Year by Scout.com (2006)
- Six-consecutive trips to the NCAA Tournament, a BYU record
- · Six-consecutive 25-win seasons, a BYU record
- BYU basketball has 11 25-win seasons in its 110-year history and Rose has been the head coach of six of those teams
- Holds top two spots for wins in a season in BYU history with 32 in 2010-11 and 30 in 2009-10
- · Only BYU coach to win at least 20 games in each of his first seven seasons
- Took BYU to the Sweet 16 in 2011 for the first time since 1981
- Coached Jimmer Fredette, the 2011 Consensus National Player of the Year (received the Wooden Award, Naismith Trophy, Oscar Robertson Trophy and other national awards)

COACHING EXPERIENCE

- BYU Head Coach (2005-present)
- BYU Associate Head Coach (2000-2005)
- BYU Assistant Coach (1997-2000)
- Dixie State Head Coach (1990-1997)
- Dixie State Assistant Coach (1987-1990)
- · Assistant coach at Pine View High School (1986-87)
- · Head coach at Millard High School (1983-86)

SERVICE

- · A member of the National Coaches vs. Cancer Council that includes Mike Krzyzewski (Duke), Roy Williams (North Carolina), Jim Boeheim (Syracuse) and Mike Brey (Notre Dame)
- · Assisting with the Hope Lodge, a facility to be constructed in Salt Lake City to house families of cancer patients
- NABC Game Pillar Award for Service in 2008
- 63rd recipient of the Dale Rex Memorial Award
- Honorary Chair of the Children with Cancer Christmas Foundation
- · Was the first coach in the state of Utah to participate in the American Cancer Society's nationwide Coaches vs. Cancer campaign
- · Lobbied before Congress for more funding for cancer research in September 2010

EDUCATION

• Houston (1983, B.A.)

PLAYING CAREER

- · Played baseball and basketball at Dixie State College
- Played for Houston from 1980-83 (played in 1980-81 and 82-83, redshirted in 1981-82)
- Co-Captain on the famous "Phi-Slamma Jamma" team that featured Hakeem (then Akeem) Olajuwon and Clyde Drexler
- · Helped Houston achieve a No. 1 ranking and reach the national championship game in 1983

· Manchester England (1977-79)

PERSONAL/FAMILY

- · Wife: Cheryl
- · Children: Daughter Chanell and husband Brock Reichner, son Garrett and wife Brooke, daughter Taylor
- · Dave and Cheryl Rose have seven grandchildren

ROSE'	SBYU	COACH	HING LE	EDGER								
Season	Overall	Pct.	Home	Pct.	Away	Pct.	Neutral	Pct.	Conf.	Pct.	Tourney	NCAA/NIT
05-06	20-9	.690	14-1	.933	5-7	.417	1-2	.500	12-4	.750	0-1	0-1 NIT
06-07	25-9	.735	17-0	1.000	6-7	.462	2-2	.500	13-3	.813	2-1	0-1 NCAA
07-08	27-8	.771	16-0	1.000	9-3	.615	3-3	.500	14-2	.875	2-1	0-1 NCAA
08-09	25-8	.758	14-2	.875	8-5	.750	2-3	.400	12-4	.750	1-1	0-1 NCAA
09-10	30-6	.833	15-1	.938	10-4	.714	5-1	.833	13-3	.813	1-1	1-1 NCAA
10-11	32-5	.865	13-1	.929	10-1	.909	9-3	.750	14-2	.875	2-1	2-1 NCAA
11-12	26-9	.743	13-3	.813	8-3	.727	5-3	.625	12-4	.750	1-1	1-1 NCAA
12-13	21-11	.677	13-3	.813	6-5	.545	2-3	.400	10-6	.625	0-0	
Totals	206-65	.760	115-11	.913	62-35	.639	29-19	.604	100-28	.781	9-7	4-7



Scan to view Rose's profile on BYUcougars.com



TOP CAREER START B NUMBER OF YEARS (T				NT
Coach, School	Yrs.	W	L	Pct.
Steve Prohm, Murray State	1	31	2	.939
Andy Toole, Robert Morris	2	44	25	.638
Shaka Smart, VCU	3	84	28	.750
John Groce, Illinois	4	85	56	.603
Brad Stevens, Butler	5	139	40	.777
Anthony Grant, Alabama	6	139	64	.685
Dave Rose, BYU	7	185	54	.774
Sean Miller, Arizona	8	189	82	.697
Jamie Dixon, Pittsburgh	9	238	77	.756
Mike Anderson, Arkansas	10	218	112	.661
Randy Bennett, Saint Mary's	11	235	118	.666
Thad Matta, Ohio State	12	323	96	.771
Mark Few, Gonzaga	13	342	90	.792
Bruce Weber, Kansas State	14	313	155	.669
Mark Gottfried, NC State	15	303	167	.645

BEST CAREER STA	ARTS BY WI	NS, 7	SEAS	ONS
Coach, School	Date	W	L	Pct.
Mark Few, Gonzaga	2000-06	188	41	.821
Jamie Dixon, Pittsburgh	2004-10	188	54	.777
Everett Case, NC State	1947-53	187	45	.806
Dave Rose, BYU	2006-12	185	54	.774
Roy Williams, Kansas	1989-95	184	51	.783
Thad Matta, Butler, Xavier, OSU	2001-07	183	53	.775
Larry Brown, UCLA & Kansas	1980-81, 84-88	172	60	.741

25 12/06/06 San Jose State 81-69 25-11 (.6 50 11/23/07 vs. No. 6 Louisville 78-76 50-18 (.7 75 11/20/08 North Florida 74-41 75-26 (.7 100 11/20/09 at Hawaii 83-65 100-34 (.7												
	Win	Date	Opponent	Score	Record							
	25	12/06/06	San Jose State	81-69	25-11 (.694)							
	50	11/23/07	vs. No. 6 Louisville	78-76	50-18 (.735)							
	75	11/20/08	North Florida	74-41	75-26 (.743)							
	100	11/20/09	at Hawaii	83-65	100-34 (.746)							
	125	03/06/10	at TCU	107-77	125-38 (.767)							
	150	02/09/11	at Air Force	90-52	150-42 (.781)							
	175	01/16/12	at San Diego	82-63	175-49 (.781)							
	200	01/19/12	San Diego	74-57	200-59 (.772)							

BYU BASKETBALL BRANDON DAVIES

0 — BRANDON DAVIES

6-9 • 235 • SENIOR • FORWARD • PROVO, UTAH (PROVO HS)

BYUcougars.com

2012-13 SEASON - PPG: 17.6 RPG: 7.8 APG: 2.5 SPG: 1.4 BPG: 1.0 FG%: .533 3FG%: .308 FT%: .676

Last Time Out

· Had a near triple-double on 20 points, 9 rebounds and 8 assists vs. San Diego in the WCC Championships

In 2012-13

- · Has scored in double figures in 31 of 32 games and shot .500 or better in 19 of 32 games
- · Has 9 double-doubles this season, including 4-straight against Portland, Pepperdine, Santa Clara and San Diego
- Had 27 points, 10 rebounds and 3 steals vs. Northern Arizona
- Totaled 26 points, 17 rebounds, 3 assists, 1 blocks and 3 steals at Baylor ... hit 11 of 15 from the free throw line
- · Posted a career-high 33 points, including 18 in the first half, against Weber State
- Has dished out 3 or more assists 12 different times this season
- Scored 21 points and added 10 rebounds, 6 assists, 2 blocks and 4 steals vs. Montana
- Scored 22 points on 10 of 14 shooting from the field and 8 of 10 from the free throw line and added 9 boards, 3 assists, 3 blocks and 2 steals vs. Georgia State
- · Named to the Wooden Award Preseason Top 50 list, the Lute Olson Preseason All-America team and the preseason All-WCC Team

Other

- Mother is Linda Kathleen Davies and has one brother and one sister
- Played for Craig Drury at Provo High School where he helped lead the Bulldogs to state titles as a sophomore and junior and a second-place finish as a senior

2012-13 GAM	E-DI-G		_																					
Opponent	Date	GS	Min	FG	FGA	Pct	3FG	FGA	Pct	FT	FTA	Pct	Off	Def	TR	Avg	PF	F0	Α	TO	Blk	Stl	Pts	Avg
TENNESSEE STATE	11/09/12	*	31	7	9	.778	0	0	.000	2	4	.500	0	7	7	7.0	4	0	3	5	4	2	16	16.
GEORGIA STATE	11/13/12	*	29	10	14	.714	0	0	.000	8	10	.800	2	7	9	8.0	3	0	3	3	3	2	28	22.
vs. Florida State	11/16/12	*	21	6	11	.545	1	1	1.000	6	8	.750	2	3	5	7.0	4	0	1	3	2	0	19	21.0
vs. Notre Dame	11/17/12	*	18	4	11	.364	0	0	.000	4	7	.571	2	3	5	6.5	4	0	3	2	0	0	12	18.
UTSA	11/21/12	*	26	7	13	.538	0	0	.000	8	8	1.000	3	7	10	7.2	3	0	3	6	1	0	22	19.4
CS NORTHRIDGE	11/24/12	*	29	5	10	.500	0	0	.000	2	2	1.000	1	7	8	7.3	3	0	3	1	1	1	12	18.2
vs. Montana	11/28/12	*	33	6	13	.462	0	1	.000	9	17	.529	3	7	10	7.7	0	0	6	1	2	4	21	18.
at Iowa State	12/01/12	*	30	7	17	.412	0	2	.000	6	10	.600	3	3	6	7.5	4	0	3	3	1	2	20	18.
UTAH	12/08/12	*	33	4	10	.400	0	0	.000	3	6	.500	4	2	6	7.3	3	0	0	3	3	2	11	17.
at Weber State	12/15/12	*	36	14	17	.824	0	0	.000	5	6	.833	2	6	8	7.4	2	0	1	3	1	0	33	19.
EASTERN NM	12/18/12	*	21	6	10	.600	1	1	1.000	4	5	.800	1	5	6	7.3	1	0	3	0	2	1	17	19.
at Baylor	12/21/12	*	36	7	19	.368	1	2	.500	11	15	.733	5	12	17	8.1	3	0	3	4	1	3	26	19.
NORTHERN ARIZONA	12/27/12	*	26	13	16	.813	0	1	.000	1	1	1.000	1	9	10	8.2	2	0	1	2	1	3	27	20.
vs. Virginia Tech	12/29/12	*	25	5	7	.714	0	0	.000	7	9	.778	1	3	4	7.9	2	0	4	3	0	1	17	20.
LMU	01/03/13	*	30	4	6	.667	0	0	.000	4	6	.667	0	9	9	8.0	1	0	3	1	1	0	12	19.
at San Francisco	01/05/13	*	17	2	8	.250	0	1	.000	2	3	.667	1	1	2	7.6	5	1	3	3	0	0	6	18.
PEPPERDINE	01/10/13	*	33	6	13	.462	0	0	.000	7	9	.778	4	5	9	7.7	2	0	2	1	1	2	19	18.
at Santa Clara	01/12/13	*	33	4	8	.500	0	0	.000	5	8	.625	0	8	8	7.7	2	0	2	7	1	2	13	18.
SAINT MARY'S	01/16/13	*	24	6	14	.429	0	1	.000	0	0	.000	0	0	0	7.3	5	1	2	2	1	0	12	18.
SAN DIEGO	01/19/13	*	21	7	12	.583	0	0	.000	3	4	.750	1	6	7	7.3	4	0	0	2	0	2	17	18.0
at Gonzaga	01/24/13	*	29	5	13	.385	0	0	.000	4	5	.800	3	3	6	7.2	4	0	0	4	0	3	14	17.8
at Portland	01/26/13	*	34	7	14	.500	0	0	.000	6	11	.545	3	8	11	7.4	3	0	1	3	1	2	20	17.
at Pepperdine	01/31/13	*	33	10	17	.588	0	1	.000	0	2	.000	4	8	12	7.6	3	0	3	1	1	0	20	18.
SANTA CLARA	02/02/13	*	34	5	10	.500	0	0	.000	6	13	.462	2	9	11	7.8	3	0	2	3	1	2	16	17.
at San Diego	02/07/13	*	34	8	14	.571	0	0	.000	4	10	.400	4	6	10	7.8	3	0	2	1	0	3	20	18.
SAN FRANCISCO	02/09/13	*	31	4	12	.333	0	0	.000	5	7	.714	2	7	9	7.9	4	0	3	3	0	1	13	17.
PORTLAND	02/16/13	*	29	8	12	.667	0	0	.000	7	8	.875	1	3	4	7.7	1	0	5	3	3	0	23	18.
UTAH STATE	02/19/13	*	24	2	5	.400	0	0	.000	6	6	1.000	0	4	4	7.6	4	0	1	3	0	3	10	17.
at Saint Mary's	02/21/13	*	38	10	16	.625	0	1	.000	5	7	.714	2	7	9	7.7	4	0	4	3	0	1	25	18.
GONZAGA	02/28/13	*	29	4	11	.364	0	0	.000	4	4	1.000	2	9	11	7.8	4	0	3	2	0	0	12	17.
at Loyola Marymount	03/02/13	*	21	4	6	.667	0	0	.000	3	5	.600	2	6	8	7.8	4	0	0	2	0	3	11	17.
vs. San Diego	03/08/13	*	38	7	15	.467	1	1	1.000	5	9	.556	0	9	9	7.8	2	0	8	3	0	0	20	17.
Washington	03/19/13																							
Totals		32	926	204	383	.533	4	13	.308	152	225	.676	61	189	250	7.8	96	2	81	86	32	45	564	17.0

2012-13 SEASON HIGHS

PTS	33, Weber State - 12/15/12
1st H	18, WSU - 12/15/12, NAU - 12/27/12
2nd H	17, at Baylor – 12/21/12
REB	17, at Baylor – 12/21/12
AST	8, vs. USD - 3/8/13
STL	4, vs. Montana – 11/28/12
BLK	4, Tennessee State – 11/9/12
FGM	14, Weber State - 12/15/12
FGA	19, at Baylor – 12/21/12
3PM	1, 3 times, last at Baylor - 12/21/12
3PA	2, twice, last at Baylor - 12/21/12
FTM	11, at Baylor -12/21/12
FTA	17, vs. Montana – 11/28/12

CAREER HIGHS

PTS	33, Weber State – 12/15/12
REB	22, San Diego – 12/31/11
AST	8, vs. USD - 3/8/13
STL	8, at Portland – 2/4/12
BLK	4, Tennessee State – 11/9/12
FGM	14, Weber State – 12/15/12
FGA	19, at Baylor – 12/21/12
3PM	1, four times, last at Baylor – 12/21/12
3PA	2, twice, last at Baylor - 12/21/12
FTM	15, at Pepperdine – 1/21/12
FTA	18, at Pepperdine – 1/21/12

MISCELLANEOUS Career Double-Figure PTS 31 (21-10) 85 (65-20) 20-plus Pts 13 (9-4) 25 (17-7) Double-Figure REB 9 (6-3) 22 (16-6) Double-Doubles 9 (6-3) 22 (16-6) 3-plus STL 7 (4-3) 14 (8-6) 3-plus BLK 4 (4-0) 7 (7-0) 3-plus 3-point FG 0 (0-0) 0 (0-0) Scoring Leader 10 (5-5) 22 (12-10) Rebound Leader 21 (13-8) 51 (35-16) Assist Leader 7 (2-5) 12 (7-5)

CAREE	R STA	TISTI	ICS (A	ALL G	AMES	S)																			
Year	GP	GS	Min	Avg	FG	FGA	Pct	3FG	FGA	Pct	FT	FTA	Pct	Off	Def	TR	Avg	PF	FO	Α	TO	Blk	Stl	Pts	Avg
2009-10	35	1	474	13.5	69	128	.539	0	1	.000	50	88	.568	30	74	104	3.0	91	1	9	47	14	13	188	5.4
2010-11	29	26	721	24.9	115	219	.525	0	0	.000	93	138	.674	63	117	180	6.2	90	4	43	44	27	20	323	11.1
2011-12	35	35	1002	28.6	196	380	.516	1	3	.333	139	210	.662	79	190	269	7.7	114	4	73	100	47	51	532	15.2
2012-13	32	32	926	28.9	204	383	.533	4	13	.308	152	225	.676	61	189	250	7.8	96	2	81	86	32	45	564	17.6
TOTAL	131	94	3123	23.8	584	1110	.526	5	17	.294	434	661	.657	233	570	803	6.1	391	11	206	277	120	129	1607	12.3

CAREE	CAREER STATISTICS (CONFERENCE GAMES)																								
Year	GP	GS	Min	Avg	FG	FGA	Pct	3FG	FGA	Pct	FT	FTA	Pct	Off	Def	TR	Avg	PF	FO	Α	TO	Blk	Stl	Pts	Avg
2009-10	15	0	187	12.5	29	63	.460	0	1	.000	22	41	.537	13	35	48	3.2	35	0	3	21	5	6	80	5.3
2010-11	14	14	395	28.2	54	111	.486	0	0	.000	51	74	.689	30	72	102	7.3	46	2	29	25	16	13	159	11.4
2011-12	16	16	491	30.7	103	191	.539	0	0	.000	82	121	.678	37	92	129	8.1	54	2	35	55	25	29	288	18.0
2012-13	16	16	470	29.4	94	186	.505	0	4	.000	65	102	.637	31	95	126	7.9	52	2	35	41	10	21	253	15.8
TOTAL	61	46	1543	25.3	280	551	.508	0	5	.000	220	338	.651	111	294	405	6.6	187	6	102	142	56	69	780	12.8

BYU BASKETBALL RAUL DELGADO



2012-13 SEASON HIGHS

11, NAU – 12/27/12 5, VT – 12/29/12

8, NAU - 12/27/12

2. NAU - 12/27/12

4, NAU – 12/27/12 7, NAU – 12/27/12

3, NAU - 12/27/12

5, NAU - 12/27/12

MISCELLANEOUS

Double-Figure PTS

Double-Figure REB

Double-Doubles

3-plus 3-point FG

Scoring Leader

Rebound Leader

Assist Leader

20-plus Pts

3-plus STL

3-plus BLK

6, ENMU – 12/18/12 3, ENMU – 12/18/12

2, twice, last vs. ENMU - 12/18/12

2, Baylor – 12/21/12, LMU – 1/3/13

2, Baylor - 12/21/12, LMU - 1/3/13

12-13

1 (1-0)

0(0-0)

0 (0-0)

0(0-0)

0(0-0)

0(0-0)

1 (1-0)

0 (0-0)

0(0-0)

0(0-0)

Career

1 (1-0)

0(0-0)

0 (0-0)

0(0-0)

0(0-0)

0(0-0)

0 (0-0)

0 (0-0)

0 (0-0)

0(0-0)

1st H 2nd H

REB

AST

STL BI K

FGM

FGA 3PM

3PA

FTM

FTA

1 - RAUL DELGADO

6-2 • 195 • JUNIOR • GUARD • CHIHUAHUA, MEXICO (WESTERN NEBRASKA CC)

2012-13 SEASON - PPG: 1.9 RPG: 1.0 APG: 0.5 SPG: 0.4 BPG: 0.2 FG%: .346 3FG%: .258 FT%: .800

Last Time Out

• Played 1 minute vs. San Diego in the WCC Championships

In 2012-13

- Scored a career-best points in back-to-back games against Baylor and Northern Arizona with 7 and 11 points, respectively
- Scored a career-high 11 points against NAU while hitting 3 3-pointers, also a career high, and adding 2 blocks
- Scored 4 points and added 6 rebounds, 3 assists and 2 steals in 16 minutes against Eastern New Mexico
- · Played 12 minutes and contributed 2 points, 2 rebounds, 2 assists and 2 steals against Weber State

BYUcougars.con

Before BYU

Played two seasons at Western Nebraska Community College for Russell Beck and was a team captain

As a sophomore in 2011-12 led WNCC to a 26-7 record, averaged 18.3 points, 3.2 rebounds and 1.8 steals per game while shooting .485 from the field, .433 from three and .768 from the free throw line

- Parents are Luis Raul Delgado Torres and Maria de Los Angeles Cruz Muños and has one sister
- · Lived with his adoptive family, David and Cheri Erekson and their five children, when he came to the United States

		_	_																					
2012-13 GAM	E-BY-G	AMI																						
Opponent	Date	GS	Min	FG	FGA	Pct	3FG	FGA	Pct	FT	FTA	Pct	Off	Def	TR	Avg	PF	F0	Α	TO	Blk	Stl	Pts	Avg
TENNESSEE STATE	11/09/12		5	0	0	.000	0	0	.000	0	0	.000	0	0	0	0.0	0	0	0	0	0	1	0	0.0
GEORGIA STATE	11/13/12		10	0	1	.000	0	1	.000	0	0	.000	1	3	4	2.0	2	0	1	0	0	0	0	0.0
vs. Florida State	11/16/12		7	0	2	.000	0	1	.000	0	0	.000	0	0	0	1.3	1	0	1	0	0	0	0	0.0
vs. Notre Dame	11/17/12	DNP																						
UTSA	11/21/12		6	1	3	.333	0	0	.000	0	0	.000	0	0	0	1.0	1	0	1	0	0	0	2	0.5
CS NORTHRIDGE	11/24/12	DNP																						
vs. Montana	11/28/12		10	2	3	.667	1	2	.500	0	0	.000	0	0	0	0.8	2	0	1	0	0	1	5	1.4
at Iowa State	12/01/12		10	1	4	.250	0	1	.000	0	0	.000	1	1	2	1.0	1	0	0	1	0	0	2	1.5
UTAH	12/08/12		1	0	1	.000	0	1	.000	0	0	.000	1	0	1	1.0	0	0	0	0	0	0	0	1.3
at Weber State	12/15/12		12	1	2	.500	0	1	.000	0	0	.000	0	2	2	1.1	2	0	2	0	0	2	2	1.4
EASTERN NM	12/18/12		16	2	6	.333	0	2	.000	0	1	.000	1	5	6	1.7	3	0	3	3	0	2	4	1.7
at Baylor	12/21/12		17	2	5	.400	1	2	.500	2	2	1.000	0	2	2	1.7	2	0	0	0	0	0	7	2.2
NORTHERN ARIZONA	12/27/12		17	4	7	.571	3	5	.600	0	0	.000	0	0	0	1.5	0	0	2	0	2	1	11	3.0
vs. Virginia Tech	12/29/12		17	2	4	.500	1	3	.333	0	0	.000	1	2	3	1.7	3	0	0	1	0	1	5	3.2
LMU	01/03/13		9	2	6	.333	1	4	.250	2	2	1.000	1	0	1	1.6	4	0	0	2	0	1	7	3.5
at San Francisco	01/05/13		6	0	1	.000	0	1	.000	0	0	.000	0	0	0	1.5	0	0	1	0	0	0	0	3.2
PEPPERDINE	01/10/13		5	0	2	.000	0	2	.000	0	0	.000	0	0	0	1.4	1	0	0	1	0	0	0	3.0
at Santa Clara	01/12/13		0	0	0	.000	0	0	.000	0	0	.000	0	0	0	1.3	0	0	0	0	0	0	0	2.8
SAINT MARY'S	01/16/13	DNP																						
SAN DIEGO	01/19/13		2	0	0	.000	0	0	.000	0	0	.000	0	0	0	1.2	0	0	0	0	0	0	0	2.6
at Gonzaga	01/24/13		1	0	0	.000	0	0	.000	0	0	.000	0	0	0	1.2	0	0	0	0	0	0	0	2.5
at Portland	01/26/13	DNP																						
at Pepperdine	01/31/13	DNP																						
SANTA CLARA	02/02/13		2	0	1	.000	0	1	.000	0	0	.000	0	0	0	1.1	0	0	0	0	1	0	0	2.4
at San Diego	02/07/13	DNP			•			•																
SAN FRANCISCO	02/09/13	DNP																						
PORTLAND	02/16/13		2	0	1	.000	0	1	.000	0	0	.000	0	0	0	1.1	0	0	0	0	0	0	0	2.3
UTAH STATE	02/19/13		2	0	0	.000	0	0	.000	0	0	.000	0	0	0	1.0	2	0	0	0	0	0	0	2.1
at Saint Mary's	02/21/13		7	1	1	1.000	1	1	1.000	0	0	.000	0	1	1	1.0	0	0	0	0	0	0	3	2.2
GONZAGA	02/28/13		3	0	1	.000	0	1	.000	0	0	.000	0	2	2	1.0	2	0	0	0	0	0	0	2.1
at Loyola Marymount	03/02/13		2	0	1	.000	0	1	.000	0	0	.000	0	0	0	1.0	2	0	0	0	0	0	0	2.0
vs. San Diego	03/08/13		1	0	0	.000	0	0	.000	0	0	.000	0	0	0	1.0	0	0	0	0	0	0	0	1.9
Washington	03/19/13																							
Totals		0	170	18	52	.346	8	31	.258	4	5	.800	6	18	24	1.0	28	0	12	8	3	9	48	1.9

CAREE	R STA	TIST	CS (A	LL G	AME	S)																			
Year	GP	GS	Min	Avg	FG	FGA	Pct	3FG	FGA	Pct	FT	FTA	Pct	Off	Def	TR	Avg	PF	FO	Α	TO	Blk	Stl	Pts	Avg
2012-13	25	0	170	6.8	18	52	.346	8	31	.258	4	5	.800	6	18	24	1.0	28	0	12	8	3	9	48	1.9
2012-13	25	0	170	6.8	18	52	.346	8	31	.258	4	5	.800	6	18	24	1.0	28	0	12	8	3	9	48	1.9

CAREE	R STA	TIST	ics (C	CONF	EREN	ICE G	AME	S)																	
Year	GP	GS	Min	Avg	FG	FGA	Pct	3FG	FGA	Pct	FT	FTA	Pct	Off	Def	TR	Avg	PF	FO	Α	TO	Blk	Stl	Pts	Avg
2012-13	11	0	39	3.5	3	14	.214	2	12	.167	2	2	1.000	1	3	4	0.4	9	0	1	3	1	1	10	0.9
2012-13	11	0	39	3.5	3	14	.214	2	12	.167	2	2	1.000	1	3	4	0.4	9	0	1	3	1	1	10	0.9

BYU BASKETBALL CRAIG CUSICK

2 - CRAIG CUSICK

6-2 • 185 • SENIOR • GUARD • OREM, UTAH (UTAH)

2012-13 SEASON - PPG: 4.3 RPG: 2.4 APG: 2.2 SPG: 1.0 BPG: 0.0 FG%: .395 3FG%: .414 FT%: .667

Last Time Out

· Had 4 points, 4 rebounds and 1 assist vs. San Diego in the WCC Championships

In 2012-13

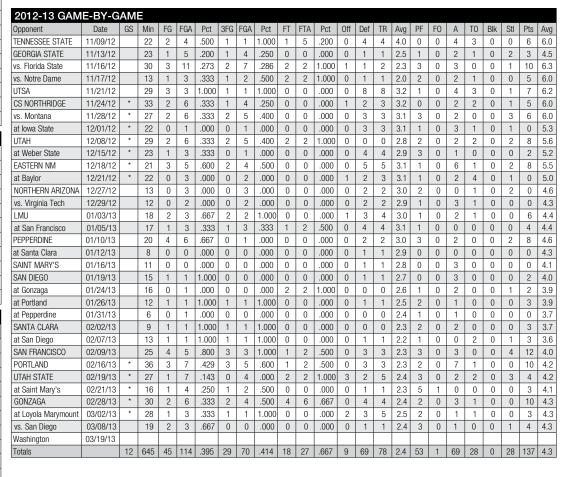
- Has hit a three in 19 of 32 games, and posted 2-plus assists in 22 of 32 games this season
- Tied his career highs with 12 points, 4 steals and 3 threes against San Francisco
- · Contributed a season-high 6 assists, 8 points, 5 rebounds and 2 steals against Eastern New Mexico
- Totaled 6 points, 3 rebounds, 2 assists and 3 steals vs. Montana
- · Posted 7 points on 3 of 3 shooting, a career-high 8 rebounds, 4 assists and 1 steal vs. UTSA
- Scored 10 points and added 2 rebounds and 3 assists vs. Florida State

In 2011-12

- Named Academic All-WCC and to the NABC Honors Court and received Silver Honors on the WCC Commissioner's Honor Roll
- Posted season highs of 12 points, 4 rebounds, 8 assists and 4 steals

Other

- Parents are Randy and Debbie Cusick
- · Wife's name is Sadie





PTS	12, San Francisco – 2/9/13
1st H	6, Portland – 2/16/13
2nd H	10, twice, last vs. Gonzaga – 2/28/13
REB	8, vs. UTSA - 11/21/12
AST	7, Portland – 2/16/13
STL	4, San Francisco – 2/9/13
BLK	_
FGM	4, Pepp - 1/10/13, USF - 2/9/13
FGA	11, vs. Florida State – 11/16/12
3PM	3, USF - 2/9/13, Portland - 2/16/13
3PA	7, vs. Florida State – 11/16/12
FTM	4, Gonzaga – 2/28/13
FTA	6, Gonzaga – 2/28/13

CAIL	LEITHIGHO
PTS	12, 3 times, last vs. USF - 2/9/13
REB	8, vs. UTSA - 11/21/12
AST	8, 2 times, last vs. lona – 3/13/12
STL	4, at Portland - 2/4/12, USF - 2/9/13
BLK	_
FGM	4, 3 times, last vs. USF - 2/9/13
FGA	11, vs. Florida State – 11/16/12
3PM	3, 4 times, last at Portland – 2/16/13
3PA	7, vs. Florida State – 11/16/12
FTM	4, 3 times, last vs. Gonzaga - 2/28/13
FTA	6, twice, last vs. Gonzaga – 2/28/13

MISCELLANE	OUS	
	12-13	Career
Double-Figure PTS	4 (1-3)	7 (3-4)
20-plus Pts	0 (0-0)	0 (0-0)
Double-Figure REB	0 (0-0)	0 (0-0)
Double-Doubles	0 (0-0)	0 (0-0)
3-plus STL	3 (2-1)	4 (3-1)
3-plus BLK	0 (0-0)	0 (0-0)
3-plus 3-point FG	2 (1-1)	4 (2-2)
Scoring Leader	0 (0-0)	0 (0-0)
Rebound Leader	1 (1-0)	1 (1-0)
Assist Leader	5 (3-2)	11 (6-5)

CAREE	r sta	TIST	ICS (A	LL G	AMES	S)																			
Year	GP	GS	Min	Avg	FG	FGA	Pct	3FG	FGA	Pct	FT	FTA	Pct	Off	Def	TR	Avg	PF	FO	Α	TO	Blk	Stl	Pts	Avg
2011-12	35	3	588	16.8	33	89	.371	22	58	.379	22	34	.647	5	47	52	1.5	39	0	74	25	0	29	110	3.1
2012-13	32	12	645	20.2	45	114	.395	29	70	.414	18	27	.667	9	69	78	2.4	53	1	69	28	0	28	137	4.3
TOTAL	67	15	1233	18.4	78	203	.384	51	128	.398	40	61	.656	14	116	130	1.9	92	1	143	53	0	57	247	3.7

CAREE	R STA	TIST	ICS (C	ONF	EREN	ICE G	AME	S)																	
Year	GP	GS	Min	Avg	FG	FGA	Pct	3FG	FGA	Pct	FT	FTA	Pct	Off	Def	TR	Avg	PF	FO	Α	TO	Blk	Stl	Pts	Avg
2011-12	16	0	286	17.9	18	49	.367	14	30	.467	10	16	.625	4	21	25	1.6	17	0	29	12	0	17	60	3.8
2012-13	16	4	280	17.5	22	43	.512	16	24	.667	9	14	.643	3	28	31	1.9	26	1	30	6	0	8	69	4.3
TOTAL	32	4	566	17.7	40	92	.435	30	54	.556	19	30	.633	7	49	56	1.8	43	1	59	18	0	25	129	4.0



BYU BASKETBALL TYLER HAWS

3 - TYLER HAWS

6-5 • 200 • SOPHOMORE • GUARD • ALPINE, UTAH (LONE PEAK HS)

2012-13 SEASON - PPG: 20.9 RPG: 4.6 APG: 2.0 SPG: 1.3 BPG: 0.1 FG%: .473 3FG%: .386 FT%: .868

Last Time Out

• Had 20 points, 1 rebound and 2 steals vs. San Diego in the WCC Championships

In 2012-13

- Has scored 20-plus points in 21 of 32 games this season and scored in double figures in 30 of 32 games
- · Finished the regular season as the West Coast Conference scoring leader
- Scored 24 points in consecutive games against Pepperdine and at Santa Clara
- Scored a career-high 42 points vs. Virginia Tech including 29 in the first half and added 3 boards and 2 steals
- Has shot a perfect 100 percent from the free throw line 14 times this season
- Scored 32 points and hit a career-best 12 of 12 from the free throw line vs. CSUN
- Named to the Acura Coaches vs. Cancer Classic All-Tournament Team

In 2009-10

• Named to All-MWC Third Team, averaged 11.3 points and 4.2 rebounds, shot .498 on FGs, .368 from three and .917 on FTs

Other

- Named 5A state MVP as a junior and senior by the Salt Lake Tribune and as a sophomore by the Deseret News
- · Led Lone Peak to state titles as a sophomore and junior and a second-place finish as a senior

Opponent	Date	GS	Min	FG	FGA	Pct	3FG	FGA	Pct	FT	FTA	Pct	Off	Def	TR	Avg	PF	F0	Α	TO	Blk	Stl	Pts	A۷
TENNESSEE STATE	11/09/12	*	30	7	15	.467	0	2	.000	8	9	.889	0	4	4	4.0	1	0	1	1	0	0	22	22
GEORGIA STATE	11/13/12	*	32	8	12	.667	4	6	.667	2	2	1.000	1	6	7	5.5	0	0	5	4	0	2	22	22
vs. Florida State	11/16/12	*	35	10	20	.500	1	4	.250	2	2	1.000	6	3	9	6.7	3	0	5	3	1	3	23	22
vs. Notre Dame	11/17/12	*	40	8	20	.400	0	2	.000	5	6	.833	2	6	8	7.0	2	0	4	2	0	2	21	22
UTSA	11/21/12	*	35	8	16	.500	2	4	.500	2	2	1.000	2	4	6	6.8	1	0	3	3	0	0	20	21
CS NORTHRIDGE	11/24/12	*	33	9	17	.529	2	4	.500	12	12	1.000	3	3	6	6.7	2	0	1	2	0	0	32	23
vs. Montana	11/28/12	*	31	6	12	.500	1	4	.250	5	6	.833	0	2	2	6.0	0	0	3	3	1	1	18	22
at Iowa State	12/01/12	*	29	4	13	.308	1	4	.250	0	0	.000	1	1	2	5.5	2	0	3	5	0	2	9	20
UTAH	12/08/12	*	34	2	10	.200	0	3	.000	10	10	1.000	2	4	6	5.6	2	0	1	1	0	1	14	20
at Weber State	12/15/12	*	38	6	15	.400	1	2	.500	10	10	1.000	2	4	6	5.6	2	0	3	1	1	2	23	20
EASTERN NM	12/18/12	*	26	9	15	.600	1	4	.250	0	0	.000	1	4	5	5.5	0	0	1	2	0	2	19	20
at Baylor	12/21/12	*	33	6	14	.429	0	2	.000	1	1	1.000	1	3	4	5.4	2	0	3	2	0	1	13	19
NORTHERN ARIZONA	12/27/12	*	25	5	10	.500	3	4	.750	2	2	1.000	3	1	4	5.3	1	0	4	3	0	2	15	19
vs. Virginia Tech	12/29/12	*	35	14	25	.560	6	8	.750	8	9	.889	0	3	3	5.1	2	0	1	1	0	2	42	20
LMU	01/03/13	*	31	6	13	.462	2	4	.500	6	6	1.000	3	6	9	5.4	0	0	1	1	0	1	20	20
at San Francisco	01/05/13	*	37	9	20	.450	1	2	.500	3	6	.500	0	4	4	5.3	1	0	1	1	0	0	22	20
PEPPERDINE	01/10/13	*	30	8	14	.571	1	3	.333	7	7	1.000	1	1	2	5.1	0	0	1	1	0	2	24	21
at Santa Clara	01/12/13	*	35	10	14	.714	1	2	.500	3	4	.750	2	3	5	5.1	2	0	1	2	0	3	24	2
SAINT MARY'S	01/16/13	*	38	8	16	.500	0	2	.000	7	8	.875	1	6	7	5.2	2	0	1	1	0	1	23	2
SAN DIEGO	01/19/13	*	34	8	20	.400	0	3	.000	9	9	1.000	1	1	2	5.1	0	0	1	2	0	0	25	2
at Gonzaga	01/24/13	*	33	0	9	.000	0	1	.000	1	2	.500	1	3	4	5.0	2	0	0	2	0	1	1	20
at Portland	01/26/13	*	35	5	14	.357	2	4	.500	7	10	.700	1	2	3	4.9	3	0	2	2	0	3	19	20
at Pepperdine	01/31/13	*	36	9	18	.500	3	6	.500	0	2	.000	0	2	2	4.8	1	0	3	3	0	0	21	20
SANTA CLARA	02/02/13	*	35	11	17	.647	0	2	.000	2	4	.500	1	1	2	4.7	1	0	5	2	0	1	24	20
at San Diego	02/07/13	*	40	10	17	.588	2	2	1.000	5	7	.714	2	1	3	4.6	2	0	0	3	0	3	27	2
SAN FRANCISCO	02/09/13	*	38	4	16	.250	0	4	.000	8	8	1.000	1	3	4	4.6	4	0	4	1	0	0	16	2
PORTLAND	02/16/13	*	35	13	19	.684	1	2	.500	1	2	.500	2	6	8	4.7	0	0	3	0	0	2	28	2
UTAH STATE	02/19/13	*	36	7	19	.368	1	5	.200	12	14	.857	1	1	2	4.6	2	0	0	1	0	3	27	2
at Saint Mary's	02/21/13	*	36	4	10	.400	0	0	.000	4	4	1.000	0	6	6	4.7	4	0	1	2	0	1	12	2
GONZAGA	02/28/13	*	37	8	18	.444	0	0	.000	3	5	.600	1	5	6	4.7	1	0	0	0	0	0	19	2
at Loyola Marymount	03/02/13	*	32	4	12	.333	2	4	.500	14	14	1.000	1	5	6	4.7	1	0	0	3	0	0	24	20
vs. San Diego	03/08/13	*	29	7	13	.538	1	2	.500	5	6	.833	0	1	1	4.6	2	0	0	2	0	2	20	21
Washington	03/19/13																							Т
Totals		32	1083	233	493	.473	39	101	.386	164	189	.868	43	105	148	4.6	48	0	62	62	3	43	669	2



8, at VT - 12/29/12

14, at LMU - 3/2/13

3PA

FTM

FTA

CAR	EER HIGHS
PTS	42, vs. VT – 12/29/12
REB	11, twice, last at UTEP - 1/9/10
AST	6, Idaho State - 11/17/09
STL	4, Air Force – 2/13/10
BLK	2, Idaho State – 11/17/09
FGM	14, at VT – 12/29/12
FGA	25, at VT – 12/29/12
3PM	6, at VT - 12/29/12
3PA	8, twice, last at VT - 12/29/12
FTM	14, at LMU - 3/2/13
FTA	14, USU - 2/19/13, at LMU - 3/2/13

14, USU - 2/19/13, at LMU - 3/2/13

MISCELLANE	OUS	
	12-13	Career
Double-Figure PTS	30 (21-9)	51 (40-11)
20-plus Pts	21 (16-5)	25 (20-5)
Double-Figure REB	0 (0-0)	2 (2-0)
Double-Doubles	0 (0-0)	2 (2-0)
3-plus STL	5 (3-2)	7 (5-2)
3-plus BLK	0 (0-0)	0 (0-0)
3-plus 3-point FG	4 (4-0)	8 (7-1)
Scoring Leader	18 (13-5)	23 (18-5)
Rebound Leader	3 (2-1)	11 (9-2)
Assist Leader	6 (1-5)	8 (3-5)

CAREE	R STA	TIST	ICS (A	LL G	AMES	S)																			
Year	GP	GS	Min	Avg	FG	FGA	Pct	3FG	FGA	Pct	FT	FTA	Pct	Off	Def	TR	Avg	PF	FO	Α	TO	Blk	Stl	Pts	Avg
2009-10	35	33	924	26.4	131	263	.498	25	68	.368	110	120	.917	49	97	146	4.2	53	0	54	41	5	26	397	11.3
2012-13	32	32	1083	33.8	233	493	.473	39	101	.386	164	189	.868	43	105	148	4.6	48	0	62	62	3	43	669	20.9
TOTAL	67	65	2007	30.0	364	756	.481	64	169	.379	274	309	.887	92	202	294	4.4	101	0	116	103	8	69	1066	15.9

CAREE	R STA	TIST	ICS (C	CONF	EREN	ICE G	AME	S)																	
Year	GP	GS	Min	Avg	FG	FGA	Pct	3FG	FGA	Pct	FT	FTA	Pct	Off	Def	TR	Avg	PF	FO	Α	TO	Blk	Stl	Pts	Avg
2009-10	16	16	424	26.5	57	129	.442	14	37	.378	51	55	.927	24	40	64	4.0	18	0	28	18	2	13	179	11.2
2012-13	16	16	562	35.1	117	247	.474	15	41	.366	80	98	.816	18	55	73	4.6	24	0	24	26	0	18	329	20.6
TOTAL	32	32	986	30.8	174	376	.463	29	78	.372	131	153	.856	42	95	137	4.3	42	0	52	44	2	31	508	15.9



BYU BASKETBALL AGUSTIN AMBROSINO



5 — AGUSTIN AMBROSINO 6-8 • 225 • JUNIOR • FORWARD • CORDOBA, ARGENTINA (SALT LAKE CC)

2012-13 SEASON - PPG: 1.9 RPG: 1.4 APG: 0.3 SPG: 0.1 BPG: 0.1 FG%: .400 3FG%: .344 FT%: .500

Last Time Out

• Played 8 minutes, had 2 rebounds vs. San Diego in the WCC Championships

In 2012-13

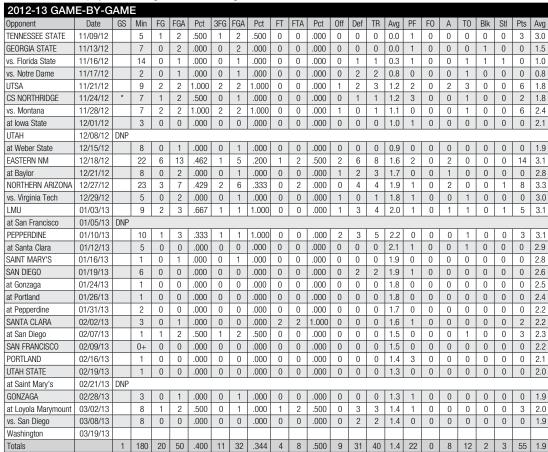
- · Contributed career highs against Eastern New Mexico with 14 points and 8 rebounds
- Hit 2 of 2 from three for 6 points against Montana
- Posted career highs of 6 points, 2 made threes, 3 rebounds and 2 assists vs. UTSA
- Post 3 points in his BYU debut vs. Tennessee State

Before BYU

- Played at Salt Lake Community College for Todd Phillips in 2011-12
- Averaged 9.6 points and 5.3 rebounds while shooting .498 from the field, .438 from three and .778 from the free throw line as SLCC went 22-9
- · Earned All-SWAC honors

Other

- Parents are Nestor Ambrosino and Maria Alejandra Noriega and has two sisters
- · His father Nestor played minor league basketball in Argentina





1st H	6, UTSA - 11/21/12
2nd H	11, ENMU – 12/18/12
REB	8, ENMU – 12/18/12
AST	2, 3 times, last vs. NAU - 12/27/12
STL	1, 3 times, last vs. LMU - 1/3/13
BLK	1, GSU - 11/13/12, FSU - 11/16/12
FGM	6, ENMU – 12/18/12
FGA	13, ENMU – 12/18/12
3PM	2, 3 times, last vs. NAU - 12/27/12
3PA	6, NAU - 12/27/12
FTM	2, Santa Clara – 2/2/13
FTA	2, 4 times, last at LMU – 3/2/13
	2511 42150110

MISCELLANE	OUS	
	12-13	Career
Double-Figure PTS	1 (1-0)	0 (0-0)
20-plus Pts	0 (0-0)	0 (0-0)
Double-Figure REB	0 (0-0)	0 (0-0)
Double-Doubles	0 (0-0)	0 (0-0)
3-plus STL	0 (0-0)	0 (0-0)
3-plus BLK	0 (0-0)	0 (0-0)
3-plus 3-point FG	0 (0-0)	0 (0-0)
Scoring Leader	0 (0-0)	0 (0-0)
Rebound Leader	1 (1-0)	0 (0-0)
Assist Leader	0 (0-0)	0 (0-0)

CAREE	R STA	TIST	CS (A	ALL G	AMES	S)																			
Year	GP	GS	Min	Avg	FG	FGA	Pct	3FG	FGA	Pct	FT	FTA	Pct	Off	Def	TR	Avg	PF	FO	Α	ТО	Blk	StI	Pts	Avg
2012-13	29	1	180	6.2	20	50	.400	11	32	.344	4	8	.500	9	31	40	1.4	22	0	8	12	2	3	55	1.9
2012-13	29	1	180	6.2	20	50	.400	11	32	.344	4	8	.500	9	31	40	1.4	22	0	8	12	2	3	55	1.9

CAREE	R STA	TIST	ics (C	CONF	EREN	ICE G	AME	S)																	
Year	GP	GS	Min	Avg	FG	FGA	Pct	3FG	FGA	Pct	FT	FTA	Pct	Off	Def	TR	Avg	PF	FO	Α	TO	Blk	StI	Pts	Avg
2012-13	14	0	51	3.6	5	13	.385	3	7	.429	3	4	.750	3	11	14	1.0	9	0	1	4	0	1	16	1.1
2012-13	14	0	51	3.6	5	13	.385	3	7	.429	3	4	.750	3	11	14	1.0	9	0	1	4	0	1	16	1.1



BYU BASKETBALL



10 — MATT CARLINO 6-2 • 175 • SOPHOMORE • GUARD • SCOTTSDALE, ARIZ, (BLOOMINGTON SOUTH HS) 2012-13 SEASON - PPG: 10.7 RPG: 3.2 APG: 4.3 SPG: 1.8 BPG: 0.1 FG%: .414 3FG%: .306 FT%: .695

Last Time Out

• Finished with 13 points, 7 rebounds and 2 assists vs. San Diego in the WCC Championships

In 2012-13

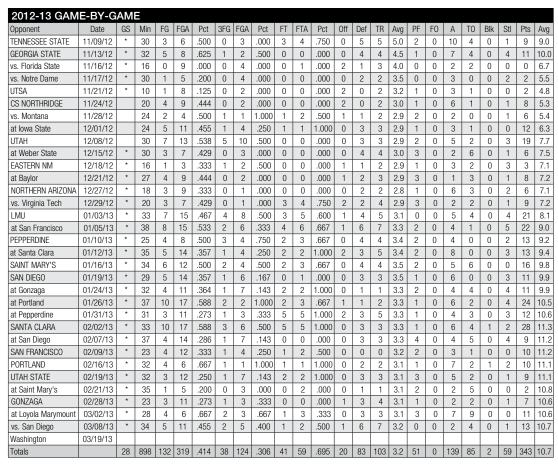
- Has posted 3-plus assists 24 times, including the first 13-straight WCC games
- Scored in double figures in the first 10-straight WCC games
- Averaged 13.8 ppg and 4.8 apg through WCC action
- Put up a season-high 28 points against Santa Clara
- Scored a season-high 24 points, shooting 10 for 17 from the field, at Portland
- Scored back-to-back season-high points against LMU and USF with 21 and 22 points, respectively

In 2011-12

- Named All-WCC Honorable Mention and to the WCC All-Freshman Team
- Averaged 12.2 points, 4.6 assists, 3.0 rebounds and 1.4 steals and started in 24 of 25 games played
- Posted season highs of 30 points, 7 rebounds, 11 assists and 4 steals

Other

- Redshirted at BYU in 2010-11 after transferring from UCLA
- · Led Bloomington South to a 23-1 record while averaging 13.4 points, 5.9 rebounds and 4.3 assists per game



2012-13 SEASON HIGHS

PTS	28, Santa Clara – 2/2/13
1st H	12, LMU - 1/3/13
2nd H	16, at Portland – 1/26/13
REB	7, at USF - 1/5/13, vs. USD - 3/8/13
AST	10, Tennessee State - 11/9/12
STL	5, at USF - 1/5/13
BLK	1, SCU - 2/2/13, Portland - 2/16/13
FGM	10, twice, last vs. SCU - 2/2/13
FGA	17, twice, last vs. SCU - 2/2/13
3PM	5, Utah - 12/8/12
3PA	10, Utah – 12/8/12
FTM	5, at Pepp - 1/31/13, SCU - 2/2/13
FTA	6, at USF - 1/5/13

CARFER HIGHS

CAIL	LENTINGIO
PTS	30, at San Francisco – 2/16/12
REB	7, 4 times, last vs. US3 - 3/8/13
AST	11, Buffalo – 12/20/11
STL	5, at USF - 1/5/13
BLK	1, 9 times, last vs. Portland – 2/16/13
FGM	13, at San Francisco – 2/16/12
FGA	23, at Gonzaga – 2/23/12
3PM	5, Utah - 12/8/12
3PA	10, Utah – 12/8/12
FTM	7, at Portland – 2/4/12
FTA	8, at Portland - 2/4/12

MISCELLANEOUS Career 12-13 Double-Figure PTS 17 (13-4) 31 (22-9) 20-plus Pts 4(4-0)7 (7-0) Double-Figure REB 0 (0-0) 0 (0-0) Double-Doubles 0(0-0)1 (1-0) 3-plus STL 11 (9-2) 16 (14-2) 3-plus BLK 0 (0-0) 0(0-0)3-plus 3-point FG 3 (3-0) 10 (7-3) Scoring Leader 5 (5-0) 8 (6-2) Rebound Leader 0(0-0)0(0-0)Assist Leader 19 (16-3) 32 (24-8)

CAREE	R STA	TIST	CS (A	LL G	AMES	S)																			
Year	GP	GS	Min	Avg	FG	FGA	Pct	3FG	FGA	Pct	FT	FTA	Pct	Off	Def	TR	Avg	PF	FO	Α	TO	Blk	Stl	Pts	Avg
2011-12	25	24	692	27.7	110	274	.401	41	124	.331	44	58	.759	9	66	75	3.0	58	2	115	75	7	36	305	12.2
2012-13	32	28	898	28.1	132	319	.414	38	124	.306	41	59	.695	20	83	103	3.2	51	0	139	85	2	59	343	10.7
TOTAL	57	52	1590	27.9	242	593	.408	79	248	.319	85	117	.726	29	149	178	3.1	109	2	254	160	9	95	648	11.4

CAREE	R STA	TIST	ICS (C	CONF	EREN	ICE G	AME	S)																	
Year	GP	GS	Min	Avg	FG	FGA	Pct	3FG	FGA	Pct	FT	FTA	Pct	Off	Def	TR	Avg	PF	FO	Α	ТО	Blk	Stl	Pts	Avg
2011-12	16	16	437	27.3	72	177	.407	23	77	.299	29	41	.707	7	43	50	3.1	37	2	74	36	4	22	196	12.3
2012-13	16	16	505	31.6	82	188	.436	26	71	.366	30	43	.698	8	44	52	3.3	27	0	77	48	2	37	220	13.8
TOTAL	32	32	942	29.4	154	365	.422	49	148	.331	59	84	.702	15	87	102	3.2	64	2	151	84	6	59	416	13.0



BYU BASKETBALL JOSH SHARP

12 - JOSH SHARP

6-7 • 185 • SOPHOMORE • FORWARD • HIGHLAND, UTAH (UTAH)

2012-13 SEASON - PPG: 4.4 RPG: 3.9 APG: 0.6 SPG: 0.4 BPG: 0.2 FG%: .567 3FG%: .333 FT%: .718

Last Time Out

• Played 6 minutes, had 2 points and 1 rebound vs. San Diego in the WCC Championships

In 2012-13

- Scored a career-high 14 points on 5 of 6 shooting from the field and 4 of 6 shooting from the free throw line at Gonzaga
- Finished with 12 rebounds against LMU, 8 on the offensive end to tie for the 2nd most in BYU history
- Tied his career-high 14 points against Santa Clara, shooting 4 for 4 from the free throw line
- · Scored a career-high 13 points on 6 of 8 shooting and added 8 rebounds vs. Montana
- · Scored a then career-best 9 points and added 3 rebounds and 2 blocks vs. CSUN
- · Totaled 7 points and 10 rebounds vs. Notre Dame

In 2011-12

• Played in 28 games and averaged 1.2 points and 1.4 rebounds ... received Bronze Honors on the WCC Commissioner's Honor Roll

Other

- Parents are Joe and Debbie Sharp
- · Wife's name is Jordan
- · Served a mission for The Church of Jesus Christ of Latter-day Saints in Houston

)pponent	Date	GS	Min	FG	FGA	Pct	3FG	FGA	Pct	FT	FTA	Pct	Off	Def	TR	Avg	PF	F0	Α	T0	Blk	Stl	Pts
ENNESSEE STATE	11/09/12	*	26	3	5	.600	0	0	.000	1	2	.500	1	2	3	3.0	3	0	1	3	2	0	7
SEORGIA STATE	11/13/12	*	25	2	4	.500	0	0	.000	0	0	.000	3	3	6	4.5	2	0	0	1	0	1	4
s. Florida State	11/16/12	*	9	0	0	.000	0	0	.000	0	0	.000	0	0	0	3.0	3	0	0	0	1	0	0
s. Notre Dame	11/17/12	*	38	2	6	.333	0	1	.000	3	3	1.000	7	3	10	4.8	3	0	1	1	0	0	7
ITSA	11/21/12	*	30	4	5	.800	0	0	.000	0	0	.000	2	4	6	5.0	2	0	0	1	1	1	8
S NORTHRIDGE	11/24/12		23	4	7	.571	0	0	.000	1	2	.500	1	2	3	4.7	3	0	1	2	2	0	9
s. Montana	11/28/12	*	25	6	8	.750	0	0	.000	1	2	.500	5	3	8	5.1	3	0	0	1	0	0	13
t Iowa State	12/01/12	*	12	0	0	.000	0	0	.000	0	0	.000	0	2	2	4.8	1	0	0	1	1	0	0
TAH	12/08/12	*	31	1	6	.167	0	1	.000	0	2	.000	3	6	9	5.2	4	0	0	0	0	2	2
t Weber State	12/15/12	*	8	0	0	.000	0	0	.000	0	0	.000	0	2	2	4.9	4	0	1	0	0	0	0
ASTERN NM	12/18/12		13	2	3	.667	0	0	.000	2	2	1.000	2	1	3	4.7	2	0	0	0	0	0	6
t Baylor	12/21/12		10	0	0	.000	0	0	.000	0	0	.000	0	2	2	4.5	1	0	0	0	0	0	0
ORTHERN ARIZONA	12/27/12	*	13	1	3	.333	0	0	.000	0	0	.000	0	4	4	4.5	0	0	1	1	0	0	2
s. Virginia Tech	12/29/12	*	24	3	5	.600	0	1	.000	4	5	.800	1	2	3	4.4	2	0	1	0	0	0	10
MU	01/03/13	*	27	3	5	.600	0	0	.000	1	2	.500	8	4	12	4.9	1	0	2	2	0	2	7
t San Francisco	01/05/13	*	35	3	4	.750	0	0	.000	0	1	.000	4	6	10	5.2	1	0	0	2	0	0	6
EPPERDINE	01/10/13	*	19	0	3	.000	0	0	.000	0	0	.000	4	1	5	5.2	0	0	0	0	0	0	0
Santa Clara	01/12/13	*	33	2	5	.400	1	1	1.000	0	0	.000	3	2	5	5.2	1	0	2	1	0	2	5
AINT MARY'S	01/16/13	*	18	1	1	1.000	1	1	1.000	0	0	.000	1	1	2	5.0	2	0	2	0	0	1	3
AN DIEGO	01/19/13	*	10	1	1	1.000	0	0	.000	1	2	.500	0	1	1	4.8	4	0	1	0	0	0	3
t Gonzaga	01/24/13	*	18	5	6	.833	0	1	.000	4	6	.667	0	1	1	4.6	4	0	0	0	0	0	14
t Portland	01/26/13	*	27	3	4	.750	0	0	.000	0	0	.000	4	1	5	4.6	3	0	2	1	0	0	6
t Pepperdine	01/31/13	*	10	0	1	.000	0	0	.000	0	0	.000	0	2	2	4.5	1	0	0	0	0	0	0
ANTA CLARA	02/02/13		24	5	7	.714	0	0	.000	4	4	1.000	4	2	6	4.6	4	0	1	0	0	1	14
t San Diego	02/07/13	*	9	0	0	.000	0	0	.000	0	0	.000	0	0	0	4.4	2	0	2	0	0	0	0
AN FRANCISCO	02/09/13	*	23	2	3	.667	0	0	.000	2	2	1.000	3	3	6	4.5	2	0	1	1	0	1	6
ORTLAND	02/16/13		12	0	1	.000	0	0	.000	0	0	.000	1	0	1	4.3	2	0	1	0	0	0	0
TAH STATE	02/19/13		13	0	1	.000	0	0	.000	2	2	1.000	1	1	2	4.3	1	0	0	1	0	1	2
t Saint Mary's	02/21/13		1	0	0	.000	0	0	.000	0	0	.000	0	0	0	4.1	1	0	0	1	0	0	0
ONZAGA	02/28/13		1	0	0	.000	0	0	.000	0	0	.000	0	0	0	4.0	0	0	0	0	0	0	0
t Loyola Marymount	03/02/13		19	1	2	.500	0	0	.000	2	2	1.000	1	3	4	4.0	4	0	1	1	0	1	4
s. San Diego	03/08/13		6	1	1	1.000	0	0	.000	0	0	.000	1	0	1	3.9	2	0	0	0	0	0	2
/ashington	03/19/13																						
otals		22	592	55	97	.567	2	6	.333	28	39	.718	60	64	124	3.9	68	0	21	21	7	13	140



CAR	EER HIGHS
PTS	14, at Gonzaga – 1/24/13, SCU – 2/2/13
REB	12, LMU - 1/3/13
AST	3, Longwood – 11/18/11
STL	2, 3 times, last at SCU - 1/12/13
BLK	2, twice, last CSUN - 11/24/12
FGM	6, vs. Montana – 11/28/12
FGA	8, vs. Montana – 11/28/12
3PM	1, 3 times, last vs. SMC - 1/16/13
3PA	1, 11 times, last at Gonzaga – 1/24/13
FTM	4, 3 times, last vs. Santa Clara – 2/2/13
FTA	6, at Gonzaga – 1/24/13

MISCELLANE	OUS	
	12-13	Career
Double-Figure PTS	4 (3-1)	4 (3-1)
20-plus Pts	0 (0-0)	0 (0-0)
Double-Figure REB	3 (2-1)	3 (2-1)
Double-Doubles	0 (0-0)	0 (0-0)
3-plus STL	0 (0-0)	0 (0-0)
3-plus BLK	0 (0-0)	0 (0-0)
3-plus 3-point FG	0 (0-0)	0 (0-0)
Scoring Leader	1 (0-1)	1 (0-1)
Rebound Leader	4 (3-1)	3 (2-1)
Assist Leader	0 (0-0)	0 (0-0)

CAREE	r sta	TIST	ICS (A	ALL G	AMES	S)																			
Year	GP	GS	Min	Avg	FG	FGA	Pct	3FG	FGA	Pct	FT	FTA	Pct	Off	Def	TR	Avg	PF	FO	Α	TO	Blk	Stl	Pts	Avg
2011-12	28	0	197	7.0	9	23	.391	1	5	.200	14	23	.609	16	22	38	1.4	21	0	12	12	3	4	33	1.2
2012-13	32	22	592	18.5	55	97	.567	2	6	.333	28	39	.718	60	64	124	3.9	68	0	21	21	7	13	140	4.4
TOTAL	60	22	789	13.2	64	120	.533	3	11	.273	42	62	.677	76	86	162	2.7	89	0	33	33	10	17	173	2.9

CAREE	R STA	TIST	CS (C	ONF	EREN	ICE G	AME	S)																	
Year	GP	GS	Min	Avg	FG	FGA	Pct	3FG	FGA	Pct	FT	FTA	Pct	Off	Def	TR	Avg	PF	FO	Α	ТО	Blk	StI	Pts	Avg
2011-12	13	0	63	4.8	0	4	.000	0	1	.000	10	14	.714	6	4	10	0.8	7	0	3	2	3	2	10	0.8
2012-13	16	11	286	17.9	26	43	.605	2	3	.667	14	19	.737	33	27	60	3.8	32	0	15	9	0	8	68	4.3
TOTAL	29	11	349	12.0	26	47	.553	2	4	.500	24	33	.727	39	31	70	2.4	39	0	18	11	3	10	78	2.7



BYU BASKETBALL BROCK ZYLSTRA

2012-13 SEASON HIGHS

9, CSUN - 11/24/12

12, USF - 2/9/13

6. USF - 2/9/13

CAREER HIGHS

5, CSUN - 11/24/12

26, Buffalo - 12/20/11

9, Portland - 2/25/12

9, Buffalo - 12/20/11

16, Buffalo - 12/20/11

6, at Portland - 2/4/12

6, vs. San Francisco – 1/7/12 10. Buffalo – 12/20/11

6, Pepperdine – 1/10/13 4, 3 times, last vs. FSU – 11/16/12

1, 12 times, last vs. SMC - 1/16/13

8, Santa Clara - 2/2/13

6, Pepperdine - 1/10/13

4, vs. Florida State - 11/16/12

1, 4 times, last vs. SMC - 1/16/13

3, at USF - 1/5/13, at SCU - 1/12/13

4, CSUN - 11/24/12, USF - 2/9/13

6, 3 times, last vs. USF - 2/9/13

2nd H

REB

AST

STL

BI K

FGM

FGA

3PM

3PA

FTM

FTA

PTS

RFB

AST

STL BLK

FGM

FGA

3РМ

3PA

FTM

18, San Francisco – 2/9/13 13, at SCU – 1/12/13

13 - BROCK ZYLSTRA

6-6 • 210 • SENIOR • GUARD • LA VERNE, CALIF, (BONITA HS)

2012-13 SEASON - PPG: 7.2 RPG: 3.8 APG: 2.0 SPG: 1.0 BPG: 0.2 FG%: .425 3FG%: .346 FT%: .707

Last Time Out

• Fouled out; contributed 4 points, 4 rebounds and 1 assist vs. San Diego in the WCC Championships

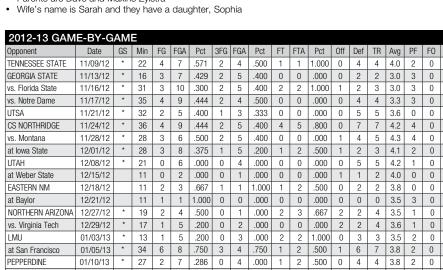
In 2012-13

- · Has hit a three in 22 of 32 games including 2+ threes in 12 games
- Has scored in double figures 10 times, 6 of them in WCC action
- · Posted season highs of 14 points, 7 rebounds, 5 assists and 1 block vs. CSUN
- Scored season-high points in both meetings with San Francisco 16 points on the road and 18 at home
- · Against Florida State had 10 points, 3 rebounds, 4 assists and 4 steals
- Against Tennessee State posted 11 points, 4 rebounds and 1 assist and hit 2 threes

In 2011-12

- Received the Most Improved Player Award at the team banquet and Bronze Honors on the WCC Commissioner's Honor Roll
- Posted season highs of 26 points, 9 rebounds, 5 assists and 4 steals

Parents are Dave and Maxine Zylstra



9, at Portland - 2/4/12 FTA MISCELLANEOUS Career Double-Figure PTS 10 (6-4) 19 (15-4) 4 (4-0) 20-plus Pts 0(0-0)Double-Figure REB 0 (0-0) 0 (0-0) Double-Doubles 0 (0-0) 0 (0-0) 3-plus STL 3 (2-1) 6 (4-2) 3-plus BLK 0 (0-0) 0 (0-0) 3-plus 3-point FG 3 (2-1) 10 (9-1) Scoring Leader 1 (0-1) 5 (4-1) Rebound Leader 0(0-0)2 (2-0) Assist Leader 2 (2-0) 3 (2-1)

at Weber State	12/15/12		11	0	2	.000	0	1	.000	0	0	.000	1	1	2	4.0	0	0	0	1	0	0	0	7.4
EASTERN NM	12/18/12		11	2	3	.667	1	1	1.000	1	2	.500	0	2	2	3.8	0	0	0	0	0	0	6	7.3
at Baylor	12/21/12		11	1	1	1.000	0	0	.000	0	0	.000	0	0	0	3.5	3	0	0	0	0	0	2	6.
NORTHERN ARIZONA	12/27/12	*	19	2	4	.500	0	1	.000	2	3	.667	2	2	4	3.5	1	0	2	0	1	3	6	6.
vs. Virginia Tech	12/29/12	*	17	1	5	.200	0	2	.000	0	0	.000	2	2	4	3.6	1	0	4	1	0	0	2	6.
LMU	01/03/13	*	13	1	5	.200	0	3	.000	2	2	1.000	0	3	3	3.5	2	0	0	2	0	0	4	6.
at San Francisco	01/05/13	*	34	6	8	.750	3	4	.750	1	2	.500	1	6	7	3.8	2	0	1	1	1	2	16	6.
PEPPERDINE	01/10/13	*	27	2	7	.286	0	4	.000	1	2	.500	0	4	4	3.8	2	0	6	1	0	3	5	6.
at Santa Clara	01/12/13	*	23	6	8	.750	3	4	.750	0	0	.000	0	2	2	3.7	4	0	3	0	0	0	15	7.
SAINT MARY'S	01/16/13	*	33	2	2	1.000	2	2	1.000	0	0	.000	0	4	4	3.7	0	0	3	2	1	0	6	7.
SAN DIEGO	01/19/13	*	29	4	8	.500	1	4	.250	1	2	.500	2	5	7	3.9	0	0	4	2	0	2	10	7.
at Gonzaga	01/24/13	*	20	1	6	.167	1	2	.500	3	3	1.000	1	3	4	3.9	2	0	1	1	0	1	6	7.
at Portland	01/26/13	*	24	2	6	.333	1	4	.250	0	0	.000	0	3	3	3.8	5	1	3	2	0	2	5	7.
at Pepperdine	01/31/13	*	25	0	3	.000	0	3	.000	0	0	.000	0	2	2	3.7	2	0	1	2	0	0	0	6.
SANTA CLARA	02/02/13	*	32	3	4	.750	1	1	1.000	1	2	.500	0	8	8	3.9	1	0	3	0	0	2	8	6.
at San Diego	02/07/13	*	28	0	7	.000	0	4	.000	0	0	.000	2	4	6	4.0	4	0	2	2	0	0	0	6.
SAN FRANCISCO	02/09/13	*	31	6	12	.500	2	6	.333	4	4	1.000	0	3	3	4.0	2	0	1	0	0	1	18	7.
PORTLAND	02/16/13	*	25	3	6	.500	1	3	.333	2	2	1.000	0	6	6	4.0	2	0	0	2	0	1	9	7.
UTAH STATE	02/19/13	*	20	4	6	.667	2	4	.500	0	1	.000	1	2	3	4.0	4	0	1	1	0	1	10	7.
at Saint Mary's	02/21/13	*	25	2	3	.667	1	2	.500	1	2	.500	0	0	0	3.9	2	0	1	0	0	1	6	7.
GONZAGA	02/28/13	*	34	3	8	.375	3	5	.600	1	2	.500	2	3	5	3.9	1	0	2	2	0	0	10	7.
at Loyola Marymount	03/02/13	*	27	3	7	.429	1	5	.200	1	2	.500	1	0	1	3.8	2	0	1	2	0	0	8	7.
vs. San Diego	03/08/13	*	28	2	5	.400	0	2	.000	0	0	.000	0	4	4	3.8	5	1	1	1	0	0	4	7.
Washington	03/19/13																							
Totals		29	796	82	193	.425	37	107	.346	29	41	.707	18	104	122	3.8	69	2	62	36	4	30	230	7.

CAREE	R STA	TISTI	CS (A	LL G	AME	S)																			
Year	GP	GS	Min	Avg	FG	FGA	Pct	3FG	FGA	Pct	FT	FTA	Pct	Off	Def	TR	Avg	PF	FO	Α	TO	Blk	Stl	Pts	Avg
2009-10	20	0	63	3.2	7	18	.389	0	3	.000	5	8	.625	2	11	13	0.7	4	0	2	4	1	1	19	1.0
2010-11	29	0	150	5.2	10	32	.313	6	22	.273	7	12	.583	5	19	24	0.8	13	0	9	4	0	8	33	1.1
2011-12	34	28	959	28.2	97	213	.455	50	133	.376	38	59	.644	32	115	147	4.3	60	0	64	48	7	40	282	8.3
2012-13	32	29	796	24.9	82	193	.425	37	107	.346	29	41	.707	18	104	122	3.8	69	2	62	36	4	30	230	7.2
TOTAL	115	57	1968	17.1	196	456	.430	93	265	.351	79	120	.658	57	249	306	2.7	146	2	137	92	12	79	564	4.9

CAREE	R STA	TIST	CS (C	ONF	EREN	ICE G	AME	S)																	
Year	GP	GS	Min	Avg	FG	FGA	Pct	3FG	FGA	Pct	FT	FTA	Pct	Off	Def	TR	Avg	PF	FO	Α	ТО	Blk	Stl	Pts	Avg
2009-10	8	0	24	3.0	3	7	.429	0	1	.000	2	4	.500	1	1	2	0.3	2	0	1	2	0	0	8	1.0
2010-11	11	0	40	3.6	2	7	.286	0	3	.000	3	7	.429	2	5	7	0.6	4	0	2	0	0	2	7	0.6
2011-12	15	9	426	28.4	41	88	.466	20	57	.351	20	33	.606	17	57	74	4.9	27	0	23	19	2	17	122	8.1
2012-13	16	16	430	26.9	44	100	.440	20	56	.357	18	25	.720	9	56	65	4.1	33	1	32	21	2	15	126	7.9
TOTAL	50	25	920	18.4	90	202	.446	40	117	.342	43	69	.623	29	119	148	3.0	66	1	58	42	4	34	263	5.3



Stl

10

5 8.8

8 9.4

9.7

10 9.8

14 9.7

0 8.2

A TO BIK

1 | 1 | 0 | 1 | 8 | 9.5

4

3

5 2 1 2

2 1 0

2 | 1 | 0 | 2 | 8 | 9.3

1 3 0 0

0

2

0

0

0 0

0

BYU BASKETBALL ANSON WINDER

2012-13 SEASON HIGHS

20 - ANSON WINDER

6-3 • 195 • SOPHOMORE • GUARD • LAS VEGAS, NEV. (BISHOP GORMAN HS)

1 0 0 0 0 0 2 2.5

0

0 0

0

0 0 0 0 0 0 2.4

0

0

2 0

0

16

0 0

0 0

0 0

4

0

0

0

13

2.5

2.3

2 2.4

0 2.3

63 2.3

1.1

2012-13 SEASON - PPG: 2.3 RPG: 1.1 APG: 0.6 SPG: 0.6 BPG: 0.1 FG%: .380 3FG%: .250 FT%: .645

Last Time Out

· Played 4 minutes, had 1 rebound vs. San Diego in the WCC Championships

In 2012-13

- · Scored a season-high 10 points and grabbed a season-high 4 rebounds at Santa Clara
- Had four-straight games with 6 points against San Diego, Gonzaga, Portland and Pepperdine
- · Had 6 points, 1 rebound, 2 assists and 2 steals at Gonzaga
- · Had 10 points and 4 rebounds at Santa Clara
- · Had 6 points in 10 minutes vs. San Diego

In 2011-12

- Started 15 times and played in 34 games
- Posted season highs of 20 points, 4 rebounds, 9 assists, 4 steals and 2 blocks
- Was BYU's assist leader in 7 games, scored in double figures 5 times and had 3-plus steals 7 times

Other

SANTA CLARA

at San Diego

PORTLAND

UTAH STATE

GONZAGA

at Saint Mary's

vs. San Diego

Washington

Totals

at Loyola Marymount

SAN FRANCISCO

02/02/13

02/07/13

02/09/13

02/16/13

02/19/13

02/21/13

02/28/13

03/02/13

03/08/13

03/19/13

12 0 0 .000 0 0 .000 0 0 .000 0 0 0 1.2 1 0 0 0 0 0 0 2.6

13 1 3 .333 0 1 .000 0 0 .000 0 1 1 1.2 3 0 0 0 0 0 2 2.5

6 0 0 .000 0 0 .000 2 2 1.000 0 0

10 1 2 .500 0 1 .000 0 0 .000 0 0 0 1.1 0 0 3 0 0 0 2 2.5

11

4 0 0 .000 0 0 .000 0 0 .000 0 0 .000 0 1.2

7

2 0 0 .000 0 0 .000 0 0 000 0 0 0 1.1 1 0 0 1 0 0

4 0 2

0

1

0 000

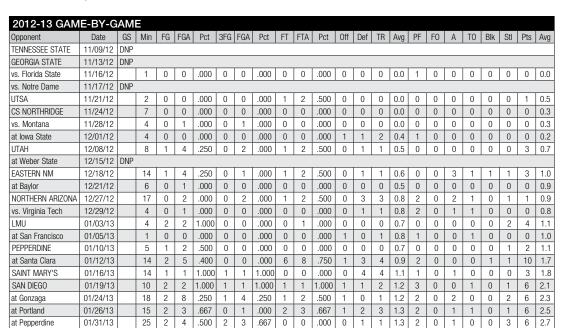
3

242 | 19 | 50 | .380 |

.333 0

.000

- Parents are Chuck Winder and Teresa Williams
- · Also recruited by Nevada, SMU, Portland, UC Riverside and Idaho



.000

.000

.000

4

0

0

6

0 | .000 | 1

0

.250 20 31 .645 8

.667

.000

3 | 4 | 1.2

0

1

0

1 | 1.2 | 1 | 0

1 | 1.1

23 31 1.1 27

0

2

0

20

0

0

5



CAR	EER HIGHS
PTS	20, Buffalo – 12/20/11
REB	6, at San Francisco – 2/16/12
AST	9, vs. Northern Arizona – 11/30/11
STL	4, vs. Nevada - 11/25/11
BLK	2, vs. Northern Arizona – 11/30/11
FGM	7, Buffalo – 12/20/11
FGA	9, vs. Nevada - 11/25/11
3PM	6, Buffalo – 12/20/11
3PA	7, twice, last, Pepperdine - 2/11/12
FTM	6, at SCU - 1/12/13
FTA	8. at SCU - 1/12/13

MISCELLANE	OUS	
	12-13	Career
Double-Figure PTS	1 (1-0)	6 (6-0)
20-plus Pts	0 (0-0)	1 (1-0)
Double-Figure REB	0 (0-0)	0 (0-0)
Double-Doubles	0 (0-0)	0 (0-0)
3-plus STL	1 (1-0)	8 (6-2)
3-plus BLK	0 (0-0)	0 (0-0)
3-plus 3-point FG	0 (0-0)	2 (2-0)
Scoring Leader	0 (0-0)	0 (0-0)
Rebound Leader	0 (0-0)	1 (1-0)
Assist Leader	0 (0-0)	7 (7-0)

CAREE	R STA	TIST	CS (A	LL G	AMES	S)																			
Year	GP	GS	Min	Avg	FG	FGA	Pct	3FG	FGA	Pct	FT	FTA	Pct	Off	Def	TR	Avg	PF	FO	Α	ТО	Blk	Stl	Pts	Avg
2011-12	34	15	551	16.2	48	131	.366	25	84	.298	26	41	.634	3	50	53	1.6	40	0	57	32	3	35	147	4.3
2012-13	28	1	242	8.6	19	50	.380	5	20	.250	20	31	.645	8	23	31	1.1	27	0	16	7	2	13	63	2.3
TOTAL	62	16	793	12.8	67	181	.370	30	104	.288	46	72	.639	11	73	84	1.4	67	0	73	39	5	48	210	3.4

CAREE	R STA	TIST	CS (C	ONF	EREN	ICE G	AME	S)																	
Year	GP	GS	Min	Avg	FG	FGA	Pct	3FG	FGA	Pct	FT	FTA	Pct	Off	Def	TR	Avg	PF	FO	Α	TO	Blk	Stl	Pts	Avg
2011-12	16	7	238	14.9	23	62	.371	10	36	.278	11	14	.786	1	26	27	1.7	26	0	19	11	0	20	67	4.2
2012-13	16	1	160	10.0	17	35	.486	5	14	.357	12	17	.706	6	12	18	1.1	21	0	10	4	1	11	51	3.2
TOTAL	32	8	398	12.4	40	97	.412	15	50	.300	23	31	.742	7	38	45	1.4	47	0	29	15	1	31	118	3.7



BYU BASKETBALL CORY CALVERT



10, ENMU - 12/18/12

10, ENMU - 12/18/12

3, vs. VT - 12/29/12

4 FNMII - 12/18/12

2, ENMU - 12/18/12

3, NAU - 12/27/12

MISCELLANEOUS

Double-Figure PTS

Double-Figure REB

Double-Doubles

3-plus 3-point FG

Scoring Leader

Rebound Leader

Assist Leader

20-plus Pts

3-plus STL

3-plus BLK

4, Weber State - 12/15/12

2, 3 times, last vs. VT - 12/29/12

5, twice, last vs. ENMU - 12/18/12

2, 6 times, last vs. USF - 2/9/13

2, 3 times, last at LMU - 3/2/13

12-13

1 (1-0)

0(0-0)

0(0-0)

0(0-0)

0(0-0)

0(0-0)

0 (0-0)

0(0-0)

0(0-0)

0(0-0)

Career

1 (1-0)

0(0-0)

0(0-0)

0(0-0)

0(0-0)

0(0-0)

0 (0-0)

0 (0-0)

0(0-0)

0(0-0)

at San Diego

PORTI AND

UTAH STATE

GONZAGA

at Saint Mary's

vs. San Diego

Washington

Totals

at Loyola Marymount

SAN FRANCISCO

02/07/13 DNP

8

2 0 1

8 1 3 .333 0 1 .000 0 0 .000 0 0 0 0.7 1 0 1 1 0 1

3 0 0 .000 |0 0

3 0 1 .000 0 0 .000 0 0 .000 0 0 0 0.6 0 0 0 1 0

10

5 0 1 .000 0 0 .000 0 0 .000 0 1 1 0.7 0 0 0 1 0 0 0 1.9

3 .333 0 2 .000

4

1

0 167 17 48

000 Ω

.250 Λ 1 .000 2

.354 4 0

18 .222

000

.000

02/09/13

02/16/13

02/19/13

02/21/13

02/28/13

03/02/13

03/08/13

03/19/13

PTS

1st H 2nd H

REB

AST

STL

BI K

FGM

FGA

3PM

3PA

FTM

FTA

23 - CORY CALVERT

6-3 • 185 • FRESHMAN • GUARD • PARKER, COLO, (CHAPARRAL HS)

0 1 1 1.0 0 0 0 0 0 Λ 3 3.0

0 0

0 0 0 0.3 1 0 0 0 0 0 0 1.8

0 1 1 0.4 0 0 0 0 0

0

0 2

1 2 3 1.0 2 0 2 2 0 1 4 2.9

0

0 Ω 0

4

000

1.000 2 0

1 1.000 0 0 0 0.8

2

8 10 .800

0 0

0 0 .000 0 0 0 0.7 0 0 0 1 0 0

0

1

2

0

0

0 0.5 0 0 0 0 0 0

1 1 0.4 1

1 0.5 1

2 0.7 1

2 0.8 1 0 1 1 0 0

0 0.9

1

8.0 0 0 0 1 0 0 3 2.8

0

0 0.3 3

2012-13 SEASON - PPG: 1.9 RPG: 0.7 APG: 0.5 SPG: 0.2 BPG: 0.0 FG%: .354 3FG%: .222 FT%: .800

Last Time Out

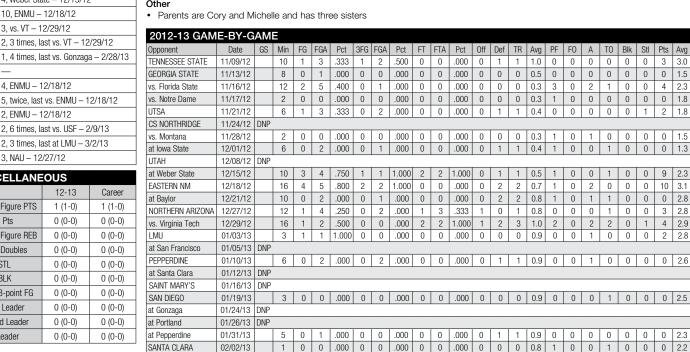
· Played 5 minutes, had 1 rebound vs. San Diego in the WCC Championships

In 2012-13

- Against Virginia Tech had 4 points, 3 rebounds, 2 assists and 1 steal
- Has played in 23 of 31 games this season
- · Had his first double-figure point performance of the season against ENMU, tallying a carer-high 10 points and going 2 for 2 from the 3-point line
- Had 9 points on 3 of 4 shooting at Weber State

Before BYU

- Named the 2012 5A MVP in Colorado by the Denver Post and MaxPreps.com
- Named first-team all-state, Continental League Player of the Year and the Joint Effort Co-Player of the Year
- Led Chaparral to the 2012 5A state title and a 25-3 record while averaging 22.3 points, 6.0 rebounds and 5.1 assists



CAREE	R STA	TIST	ICS (A	ALL G	AME	S)																			
Year	GP	GS	Min	Avg	FG	FGA	Pct	3FG	FGA	Pct	FT	FTA	Pct	Off	Def	TR	Avg	PF	FO	A	TO	Blk	Stl	Pts	Avg
2012-13	23	0	162	7.0	17	47	.362	4	18	.222	8	10	.800	4	12	16	0.7	15	0	12	12	0	4	46	2.0
2012-13	23	0	162	7.0	17	47	.362	4	18	.222	8	10	.800	4	12	16	0.7	15	0	12	12	0	4	46	2.0

CAREE	R STA	TIST	CS (C	ONF	EREN	ICE G	AME	S)																	
Year	GP	GS	Min	Avg	FG	FGA	Pct	3FG	FGA	Pct	FT	FTA	Pct	Off	Def	TR	Avg	PF	FO	Α	TO	Blk	Stl	Pts	Avg
2012-13	10	0	44	4.4	3	13	.231	0	5	.000	3	3	1.000	2	2	4	0.4	3	0	3	4	0	1	9	0.9
2012-13	10	0	44	4.4	3	13	.231	0	5	.000	3	3	1.000	2	2	4	0.4	3	0	3	4	0	1	9	0.9



TO Blk

1 0 0

0 1 0

1 0 0 0 0 1.5

0

StI Pts Avg

0 1.5

4 2.3

2 1.8

0 0 1.3

0 2.8

2 2.8

0 0 2.3

0 0 2.2

3 2.2

0 1.9

n 4

0

2 2.1

0 2.0

46 | 1.9

2.0

Α

0 2

0

0 0 1

0 1 0 0 0

0

0

1 Ω

0.7

0.7 0 0 Λ

17 0.7 15

2

13

2 0 0 0

1 0 0 0 0 2.6

0 0 0 0 0 0

0 0

0 0 0 0 21

0

12 13 0

0

BYU BASKETBALL

33 - NATE AUSTIN

6-11 • 230 • SOPHOMORE • FORWARD • ALPINE, UTAH (LONE PEAK HS)

2012-13 SEASON - PPG: 3.5 RPG: 4.2 APG: 0.5 SPG: 0.5 BPG: 0.5 FG%: .449 3FG%: .200 FT%: .568

Last Time Out

Contributed 6 points and 4 rebounds vs. San Diego in the WCC Championships

In 2012-13

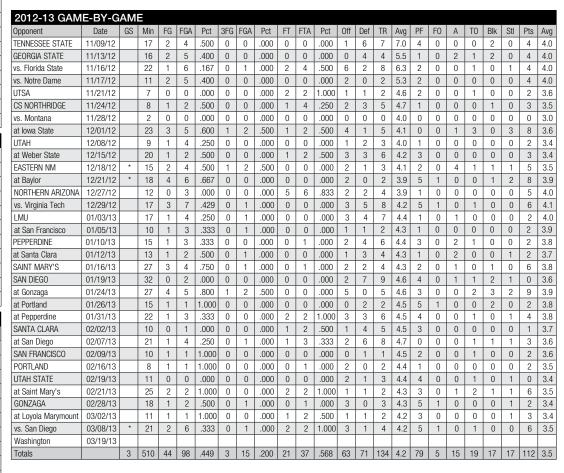
- Posted 6 points and 8 rebounds vs. Virginia Tech
- Had 8 points, 2 rebounds, 1 block and 2 steals at Baylor
- Made his first start of the season at ENMU; contributed 5 points, 3 rebounds and a career-high 4 assists
- Tallied a season-high 8 points and hit his first 3-pointer of the season against Iowa State
- Had 4 points, 8 rebounds and 1 steal vs. Florida State

In 2011-12

- Played in every game and started 1 game
- Posted season highs of 15 points, 10 rebounds, 3 assists and 2 blocks
- Career-high 15 points came on 7 of 8 shooting vs. Weber State

Other

- Served a mission for The Church of Jesus Christ of Latter-day Saints in McAllen, Texas
- · Also recruited by Boise State and Utah State





PTS	9, at Gonzaga – 1/24/13
1st H	6, at Baylor - 12/21/12
2nd H	7, at Gonzaga – 1/24/13
REB	9, vs. USD - 1/19/13
AST	4, ENMU – 12/18/12
STL	3, at Iowa State - 12/1/12
BLK	3, at Gonzaga – 1/24/13
FGM	4, twice, last at Gonzaga – 1/24/13
FGA	7, vs. VT – 12/29/12
3PM	1, 3 times, last at Gonzaga – 1/24/13
3PA	2, 3 times, last at Gonzaga – 1/24/13
FTM	5, NAU – 12/27/12
FTA	6, NAU - 12/27/12

	LLITINGIIO
PTS	15, Weber State - 1

PTS	15, Weber State - 12/07/11
REB	10, at Gonzaga – 2/23/12
AST	4, ENMU – 12/18/12
STL	3, at Iowa State - 12/01/12
BLK	3, at Gonzaga – 1/24/13
FGM	7, Weber State - 12/07/11
FGA	8, Weber State - 12/07/11
3PM	1, 10 times, last at Gonzaga - 1/24/13
3PA	2, 11 times, last at Gonzaga – 1/24/13
FTM	5, NAU – 12/27/12
FTA	6, NAU – 12/27/12

MISCELLANE	OUS	
	12-13	Career
Double-Figure PTS	0 (0-0)	2 (2-0)
20-plus Pts	0 (0-0)	0 (0-0)
Double-Figure REB	0 (0-0)	0 (0-0)
Double-Doubles	0 (0-0)	0 (0-0)
3-plus STL	1 (0-1)	0 (0-0)
3-plus BLK	1 (0-1)	1 (0-1)
3-plus 3-point FG	0 (0-0)	0 (0-0)
Scoring Leader	0 (0-0)	0 (0-0)
Rebound Leader	3 (3-0)	7 (6-1)
Assist Leader	0 (0-0)	0 (0-0)

CAREE	R STA	TISTI	ICS (A	ALL G	AMES	S)																			
Year	GP	GS	Min	Avg	FG	FGA	Pct	3FG	FGA	Pct	FT	FTA	Pct	Off	Def	TR	Avg	PF	FO	Α	ТО	Blk	Stl	Pts	Avg
2011-12	35	1	450	12.9	58	107	.542	7	23	.304	20	39	.513	53	79	132	3.8	95	6	19	20	15	9	143	4.1
2012-13	32	3	510	15.9	44	98	.449	3	15	.200	21	37	.568	63	71	134	4.2	79	5	15	19	17	17	112	3.5
TOTAL	67	4	960	14.3	102	205	.498	10	38	.263	41	76	.539	116	150	266	4.0	174	11	34	39	32	26	255	3.8

CAREE	R STA	TIST	CS (C	ONF	EREN	ICE G	AME	S)																	
Year	GP	GS	Min	Avg	FG	FGA	Pct	3FG	FGA	Pct	FT	FTA	Pct	Off	Def	TR	Avg	PF	FO	Α	TO	Blk	Stl	Pts	Avg
2011-12	16	1	230	14.4	28	52	.538	2	10	.200	12	22	.545	33	36	69	4.3	48	4	9	8	5	5	70	4.4
2012-13	16	0	281	17.6	20	39	.513	1	8	.125	7	15	.467	29	39	68	4.3	41	2	8	9	10	9	48	3.0
TOTAL	32	1	511	16.0	48	91	.527	3	18	.167	19	37	.514	62	75	137	4.3	89	6	17	17	15	14	118	3.7



BYU BASKETBALL IAN HARWARD



7, vs. Notre Dame - 11/17/12

7, vs. Notre Dame - 11/17/12

2, vs. VT - 12/29/12

5, vs. VT - 12/29/12

1, vs. Montana - 11/28/12

1, 3 times, last vs. LMU - 1/3/13

1, twice, last vs. Baylor - 12/21/12

2. twice, last UTSA - 11/21/12

4, twice, last vs. VT - 12/29/12

3, vs. Notre Dame - 11/17/12

4, vs. Notre Dame - 11/17/12

12-13

0 (0-0)

0(0-0)

0(0-0)

0(0-0)

0(0-0)

0(0-0)

0 (0-0)

0(0-0)

0 (0-0)

0(0-0)

Career

0 (0-0)

0(0-0)

0(0-0)

0(0-0)

0(0-0)

0(0-0)

0 (0-0)

0 (0-0)

0(0-0)

0(0-0)

MISCELLANEOUS

Double-Figure PTS

Double-Figure REB

Double-Doubles

3-plus 3-point FG

Scoring Leader

Rebound Leader

Assist Leader

20-plus Pts

3-plus STL

3-plus BLK

1st H

2nd H

REB

AST

STL

BI K

FGM

FGA

3PM

3PA

FTM

FTA

42 - IAN HARWARD

6-11 • 215 • FRESHMAN • CENTER • OREM, UTAH (OREM HS)

2012-13 SEASON - PPG: 1.0 RPG: 1.0 APG: 0.1 SPG: 0.2 BPG: 0.1 FG%: .333 3FG%: .000 FT%: .667

Last Time Out

· Did not play vs. San Diego in the WCC Championships

In 2012-13

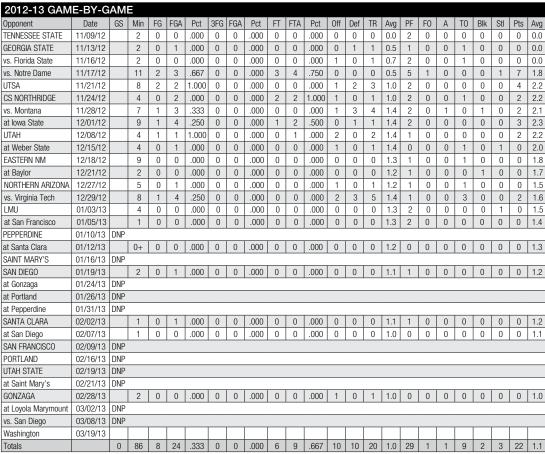
- · Had 2 points and 5 rebounds vs. Virginia Tech
- · Had 2 points, a career-best 4 rebounds and his first career block and first career assist vs. Montana
- · Scored 4 points and added a career-best 3 boards vs. UTSA
- Scored 7 points vs. Notre Dame on 2 of 3 shooting from the field and 3 of 4 shooting from the free throw line and added 1 steal
- Had 1 rebound vs. Florida State and 1 vs. Georgia State

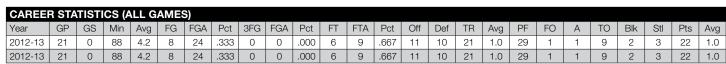
Before BYU

- Helped Orem to a 15-7 record and averaged 14.0 points per game
- · Played for the Pump 'N Run AAU team run by John Palica and coached by O'Connor and Todd Phillips

Other

- Parents are Brad and Alice Harward
- Wife's name is Sarah






CAREE	R STA	TIST	ics (c	CONF	EREN	ICE G	AME	S)																	
Year	GP	GS	Min	Avg	FG	FGA	Pct	3FG	FGA	Pct	FT	FTA	Pct	Off	Def	TR	Avg	PF	FO	Α	ТО	Blk	Stl	Pts	Avg
2012-13	7	0	11	1.6	0	2	.000	0	0	.000	0	0	.000	1	0	1	0.1	6	0	0	0	0	1	0	0.0
2012-13	7	0	11	1.6	0	2	.000	0	0	.000	0	0	.000	1	0	1	0.1	6	0	0	0	0	1	0	0.0



Scan for Harward's bio on

BYU BASKETBALL BRONSON KAUFUSI



44 - BRONSON KAUFUSI

6-7 • 260 • FRESHMAN • FORWARD • PROVO, UTAH (TIMPVIEW HS)

2012-13 SEASON - PPG: 1.2 RPG: 1.8 APG: 0.1 SPG: 0.3 BPG: 0.2 FG%: .615 3FG%: .000 FT%: .273

Last Time Out

• Played 7 minutes, had 1 rebound vs. San Diego in the WCC Championships

In 2012-13

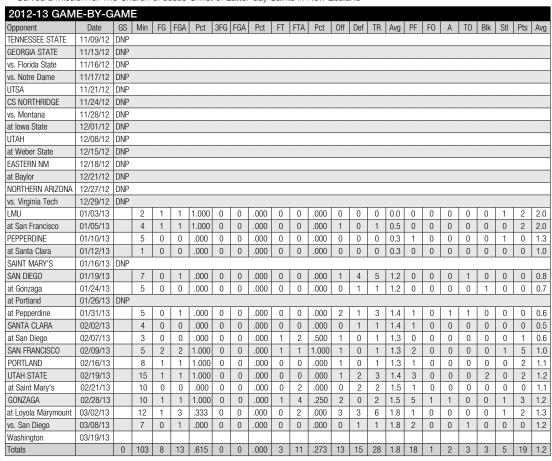
- · Scored a season-high 6 points at LMU in the final regular season game of the year
- Had 2 points and 1 steal in his collegiate basketball debut vs. LMU
- Scored a season-high 5 points against San Francisco

Before BYU

- · Played basketball and football at Timpview High School
- Averaged 16.5 points per game as a sophomore and 15.0 points per game as a junior

_ . .

- Parents are Steve (an assistant coach on the BYU football team) and Michelle and has four siblings
- Also plays for the BYU football team
- Registered 23 tackles, 5.5 tackles for loss, 4.5 sacks, 1 pass breakup and 1 fumble recovery as a freshman in 2012
- Served a mission for The Church of Jesus Christ of Latter-day Saints in New Zealand



0 1	TO OLAGOIT IIIGITO
PTS	5, USF - 2/9/13
1st H	5, USF - 2/9/13
2nd H	2, LMU - 1/3/13, Portland - 2/16/13
REB	6, at LMU - 3/2/13
AST	1, twice, last, vs Gonzaga – 2/28/13
STL	1, 5 times, last at LMU - 3/2/13
BLK	2, USU - 2/19/13
FGM	2, USF - 2/9/13
FGA	3, at LMU - 3/2/13
3PM	
3PA	
FTM	1. 3 times, last vs. Gonzaga - 2/28/13

MISCELLANE	OUS	
	12-13	Career
Double-Figure PTS	0 (0-0)	0 (0-0)
20-plus Pts	0 (0-0)	0 (0-0)
Double-Figure REB	0 (0-0)	0 (0-0)
Double-Doubles	0 (0-0)	0 (0-0)
3-plus STL	0 (0-0)	0 (0-0)
3-plus BLK	0 (0-0)	0 (0-0)
3-plus 3-point FG	0 (0-0)	0 (0-0)
Scoring Leader	0 (0-0)	0 (0-0)
Rebound Leader	0 (0-0)	0 (0-0)
Assist Leader	0 (0-0)	0 (0-0)

4, Gonzaga - 2/28/13

CAREE	R STA	TISTI	CS (A	LL G	AMES	S)																			
Year	GP	GS	Min	Avg	FG	FGA	Pct	3FG	FGA	Pct	FT	FTA	Pct	Off	Def	TR	Avg	PF	FO	Α	TO	Blk	Stl	Pts	Avg
2012-13	16	0	103	6.4	8	13	.615	0	0	.000	3	11	.273	13	15	28	1.8	18	1	2	3	3	5	19	1.2
2012-13	16	0	103	6.4	8	13	.615	0	0	.000	3	11	.273	13	15	28	1.8	18	1	2	3	3	5	19	1.2

CAREE	KSIA	шэн	60	ONE	-151-10	CE G	AWIE	ગ)																	
Year	GP	GS	Min	Avg	FG	FGA	Pct	3FG	FGA	Pct	FT	FTA	Pct	Off	Def	TR	Avg	PF	FO	Α	TO	Blk	Stl	Pts	Avg
2012-13	14	0	81	5.8	7	11	.636	0	0	.000	3	11	.273	12	12	24	1.7	13	1	2	2	1	5	17	1.2
2012-13	14	0	81	5.8	7	11	.636	0	0	.000	3	11	.273	12	12	24	1.7	13	1	2	2	1	5	17	1.2



BYU BASKETBALL THE LAST TIME

5 players scored in double figures 2/9/13 vs. San Francisco, 99-76 L, Zylstra - 18, Haws - 16, Davies - 13, Cusick - 12, Carlino - 10

6 players scored in double figures
12/7/11 vs. Weber State, 94-66 W, Hartsock - 19, Austin - 15, Abouo - 15, Rogers - 15, Zylstra - 15, Davies - 11

No players scored in double figures at Air Force, 39-70 I

One player recorded a double-double

vs. Gonzaga Brandon Davies, 12 points, 11 rebounds

Two players recorded a double-double

at Gonzaga Brandon Davies, 23 points, 10 rebounds Charles Abouo, 10 points, 10 rebounds

Two double-digit rebounders

at Gonzaga
Davies, Abouo and Austin - 10 rebounds

Six players had 5 or more rebounds 1/1/11 vs. Fresno Pacific, C. Collinsworth-8, Rogers-5, Emery-5, Hartsock-5, Abouo-5, Davies-5

vs. Chicago State, Abouo-8, K. Collinsworth-7, Rogers-7, Anderson-6, C. Collinsworth-6, Davies-6

Four players had 9 or more rebounds

vs. Seton Hall, Cummard-12, Plaisted-9 Young-9, Ainge-9

Two players fouled out

vs. Gonzaga Nate Austin, Bronson Kaufusi

Three or more players fouled out

vs. Wake Forest Chris Miles, Gavin MacGregor, Charles Abouo

A BYU player received a technical foul 3/2/13 at LMU, Craig Cusick

An opponent player received a technical foul 2/21/13 at Saint Mary's, Brad Waldow & Mitchell Young

BYU Coach received a technical foul 3/8/12 vs. Gonzaga - Dave Rose

An opponent Coach received a technical foul 1/19/13 vs. San Diego, Bill Grier

A BYU player ejected from a game 11/23/02 vs. Kansas State

Travis Hansen (2 technical fouls)

An opponent player ejected from a game 1/30/10 vs. Utah - Marshall Henderson (flagrant foul)

A coach ejected from the game
11/30/05 vs. Lamar (at Delta Center)
Lamar coach Billy Tubbs (2 technical fouls)

AT LEAST two players scored 20+ points 2/16/13 vs. Portland, Haws 28, Davies 20

Three players scored 20+ points 1/14/12 vs. Santa Clara, Davies 23, Carlino 21, Hartsock 21

Four players scored 20+ points
1/13/79 vs. UNM, D. Ainge-27, Scott Runia-25,
Devin Durrant-20, Alan Taylor-20

Two players scored 25+ points
3/18/10 vs. Florida-NCAA 1st Round
Jimmer Fredette 37, Michael Loyd, Jr. 26

A player scored 30+ points 12/29/12 vs. Virginia Tech, Tyler Haws, 42

A player attempted 20 or more field goals 1/5/13 at San Francisco, Tyler Haws, 20

A player with 5 or more steals 1/5/13 at San Francisco, Matt Carlino, 5

A player had double-digit assists 11/13/12 vs. Tennessee State, Matt Carlino, 10

A player made double-digit free throws 2/19/13 vs. Utah State, Tyler Haws (12-14)

A player shot 100% at the free throw line (min. 8 atts) 3/2/13 at LMU, Tyler Haws (14-14)

A player shot 100% from the floor (min. 5 atts) 1/7/12 vs. San Francisco, Brock Zylstra (8-8)

A player shot 100% on threes (min. 3 atts) 1/7/12 vs. San Francisco, Brock Zylstra (6-6)

Did not make a three 11/22/96 vs. CS Fullerton (0-9)

Last time opponent did not make a three 2/2/08 at Wyoming (0-15)

BYU had six or fewer turnovers

BYU committed 25-plus turnovers 12/15/07 vs. Pepperdine, 86-67 W (29)

BYU committed 11 or less team fouls in a game

at Pepperdine, 11

BYU scored 90 points 2/2/13 vs. Santa Clara, 96-79 W

BYU scored 100 points

vs. Wyoming, 102-78 W

BYU scored 110 points 12/22/09 vs. Nevada 110-104 W

BYU scored less than 50 points in a game 1/15/08 at UNLV 41-70 L

Held opponent to less than 50 points in a game 12/10/11 at Utah 61-42 W

BYU scored less than 40 points in a game 2/21/05 at Air Force 39-70 L

Held opponent to less than 40 points in a game 11/23/10 vs. Mississippi Valley State 83-36 W

Shot 60% from the field 3/6/10 at TCU, (.623), 38-61

Opponent shot 60% from the field 12/22/05 at Utah State, (.600), 36-60

Shot 70% from the field in a half

Did not miss a 2-point FG attempt in a half 2/23/04 vs. Air Force, 13-13 inside the arc, (14-17, .824

overall)

Shot less than 30% from the field

at Air Force, (.280), 14-50

Shot 100% from the free throw line

Shot 90% from the free throw line (at least 10 attempts) 12/15/12 vs. Weber State, (.900), 18-20

Shot less than 50% from the free throw line 11/20/08 vs. North Florida, (.400), 4-10

Shot 60% on 3-pointers 1/7/12 vs. San Francisco, (.632), 12-19

Shot 70% on 3-pointers 1/26/08 vs. New Mexico, (.813), 13-16

Opponent scored less than 20 points in the 1st half 12/10/11 at Utah, 17 (25-17, 61-42 W)

Opponent scored less than 20 points in the 2nd half 1/10/13 vs. Pepperdine, 16 (46-16, 76-51 W)

BYU scored less than 20 points in the 1st half 2/21/05 at Air Force, 13 (BYU trailed 13-37)

BYU scored less than 20 points in the 2nd half

Opponent scored 50 or more points in a half 2/9/13 vs. San Francisco, 60 (second half)

BYU scored 50 or more points in the first half 12/29/12 vs. Virginia Tech, 56

BYU scored 50 or more points in the second half 1/3/13 vs. LMU, 57

BYU scored 60 or more points in the first half 11/20/10 vs. Chicago State, 60

BYU scored 60 or more points in the second half vs. Nevada, 6

Won by 50 or more points (largest margin ever) 12/22/06 vs. W. Oregon (62) 102-40

Won by 50 or more points 11/23/10 vs. Mississippi Valley State (50) 86-36

Won by 40 or more points 1/3/13 vs. LMU (41) 92-51

Won by 30 or more points 1/3/13 vs. LMU (41) 92-51

Won by 25 or more points vs. Pepperdine (25) 76-51

Lost by 35-plus points 11/22/04 vs. North Carolina (36) 86-50

Lost by 30-plus points 2/21/05 at Air Force (31) 39-70

Lost by 25-plus points

at UNLV (29) 70-41

Played an overtime game

vs. Florida, 74-83 (OT)

Won in single overtime 2/26/08 at New Mexico, 70-69

Lost in overtime 3/24/11 vs. Fl

vs. Florida, 74-83 (OT)

Played a double OT game 11/26/10 vs. South Florida, 77-75 (2OT)

Played a triple OT game 2/28/98 at UTEP 76-75 W (3OT)

Won 15-straight games 2009-10 (15)

Won 10-straight games 2010-11 (10)

Lost 3-straight games

Lost 3-straight games 2004-05 (three times) last time - @ New Mexico, @ Air Force, @ Utah

Lost 4-straight games 2004-05 @ New Mexico, @ Air Force, @ Utah, UNLV

Lost 5-straight games 2004-05 @ UNM, @ AFA, @ Utah, UNLV, vs. UNM (at MWC)

Lost 9-straight games

Lost 10-straight games

1996-97 (21) - school record

Played an NCAA tournament game 3/15/12 vs. Marquette-NCAA 2nd Round, 68-88

Won an NCAA Tournament game 3/13/12 vs. lona-NCAA 1st Round, 78-72

 Won two NCAA Tournament games

 1980-81
 Princeton 60-51, UCLA 78-55, Notre Dame

 51-50, then lost to Virginia 60-74

 2010-11
 Wofford 74-66, Gonzaga 89-67

Won three NCAA Tournament games
1980-81 Princeton 60-51, UCLA 78-55, Notre Dame
51-50, then lost to Virginia 60-74

Played in the NIT 3/15/06 at Hou at Houston 67-77 L

Won an NIT game 3/14/02 vs. UC Irvine 78-55 W

Won two NIT games 1999-00 Bowling Green 81-54, So. Illinois 82-57 Then lost to Notre Dame in quarterfinals

Won three NIT games 1965-66 NIT CHAMPIONS 1950-51 NIT CHAMPIONS

Won a conference tournament

Won a regular season conference title 2010-11

Won a conference regular season outright

Defeated a ranked team vs. Gonzaga (24/RV), 83-73

Defeated a ranked team at home 2/2/12 vs. Gonzaga (24/RV), 83-73

Defeated a ranked team on the road at SDSU (6/4), 80-67

Was ranked in the top 25 AP Poll 3/14/11 Ranked 10th

Was ranked in the top 25 Coaches Poll 3/29/11 Ranked 13th

Finished season ranked in the top 25 polls 2010-11 10th (AP), 13th (Coaches)

Official Basketball Box Score -- Game Totals -- Final Statistics Tennessee State vs BYU

11/09/12 7:05 pm at Provo, Utah, Marriott Center

Tennessee State 66 • 0-1, 0-0 OVC

			Total	3-Ptr		Rel	boun	ds							
##	Player		FG-FGA	FG-FGA	FT-FTA	Off	Def	Tot	PF	TP	Α	TO	Blk	Stl	Min
01	THORNTON, Kellen	*	9-18	2-5	0-0	4	4	8	2	20	1	3	0	1	31
02	MILLER, Patrick	*	3-10	2-3	4-4	0	4	4	4	12	9	3	0	3	33
04	RHETT, M.J.	*	1-3	0-0	3-5	3	5	8	3	5	0	2	0	1	17
33	COVINGTON, Robert	*	2-12	0-2	5-6	1	4	5	5	9	1	1	2	2	19
45	CYPHERS, Jordan	*	2-8	1-4	2-3	0	1	1	2	7	0	3	2	1	25
03	BUTCHER, Kharon		1-6	1-4	0-0	1	2	3	4	3	2	0	0	0	21
05	HARRIS, Jay		0-0	0-0	0-2	1	0	1	3	0	1	3	0	0	13
22	FREDRICK, Tashan		0-0	0-0	0-0	0	1	1	0	0	0	0	0	0	6
24	McCLUNG, Devante		1-2	0-0	0-1	0	2	2	1	2	0	2	0	0	10
32	WELLIAN, Chaed		0-2	0-1	0-0	0	0	0	0	0	0	0	0	0	5
44	GREEN, Michael		4-7	0-2	0-2	2	2	4	0	8	1	0	0	0	20
	Team					2	1	3							
	Totals	T	23-68	6-21	14-23	14	26	40	24	66	15	17	4	8	200

FG % 1st Half: 10-26 38.5% 2nd half: 13-42 31.0% Game: 23-68 33.8% 3FG % 1st Half: 4-11 36.4% 2nd half: 21-10 20.0% Game: 6-21 28.6% FT % 1st Half: 4-7 57.1% 2nd half: 10-16 62.5% Game: 14-23 60.9%

Deadball Rebounds 3

BYU 81 • 1-0, 0-0 WCC

			Total	3-Ptr		Rel	oun	ds							
##	Player		FG-FGA	FG-FGA	FT-FTA	Off	Def	Tot	PF	TP	Α	TO	Blk	Stl	Min
00	DAVIES, Brandon	*	7-9	0-0	2-4	0	7	7	4	16	3	5	4	2	31
03	HAWS, Tyler	*	7-15	0-2	8-9	0	4	4	1	22	1	1	0	0	30
10	CARLINO, Matt	*	3-6	0-3	3-4	0	5	5	2	9	10	4	0	1	30
12	SHARP, Josh	*	3-5	0-0	1-2	1	2	3	3	7	1	3	2	0	26
13	ZYLSTRA, Brock	*	4-7	2-4	1-1	0	4	4	2	11	1	1	0	0	22
01	DELGADO, Raul		0-0	0-0	0-0	0	0	0	0	0	0	0	0	1	5
02	CUSICK, Craig		2-4	1-1	1-5	0	4	4	0	6	4	3	0	0	22
05	AMBROSINO, Agustin		1-2	1-2	0-0	0	0	0	1	3	0	0	0	0	5
23	CALVERT, Cory		1-3	1-2	0-0	0	1	1	0	3	0	0	0	0	10
33	AUSTIN, Nate		2-4	0-0	0-0	1	6	7	4	4	0	0	2	0	17
42	HARWARD, Ian		0-0	0-0	0-0	0	0	0	2	0	0	0	0	0	2
	Team					1	4	5							
	Totals		30-55	5-14	16-25	3	37	40	19	81	20	17	8	4	200

FG % 1st Half: 14-29 48.3% 2nd half: 16-26 61.5% Game: 30-55 54.5% 3FG % 1st Half: 2-9 22.2% 2nd half: 3-5 60.0% Game: 5-14 35.7% FT % 1st Half: 4-5 80.0% 2nd half: 12-20 60.0% Game: 16-25 64.0%

Officials: James Giron, Marc Beasley, Jeffrey Kent Technical fouls: Tennessee State-None. BYU-None Attendance: 16283

Score by periods	1st	2nd	Total
Tennessee State	28	38	66
BYU	34	47	81

Last FG - TSU 2nd-01:13, BYU 2nd-00:49. Largest lead - TSU by 5 1st-12:52, BYU by 19 2nd-02:07.

7/0 Chance Break Bench 17 11 2 13 17 2 18 16

Score tied - 5 times. Lead changed - 8 times.

Official Basketball Box Score -- Game Totals -- Final Statistics Georgia State vs BYU 11/13/12 7:05 pm at Provo, Utah, Marriott Center

Georgia State 62 • 0-2

			Total	3-Ptr		Ret	ooun	ids							
##	Player		FG-FGA	FG-FGA	FT-FTA	Off	Def	Tot	PF	TP	Α	TO	Blk	StI	Min
12	White, Devonta	*	5-17	0-6	4-4	1	4	5	0	14	3	5	0	3	36
22	Hunter, R.J.	*	2-9	0-5	8-9	2	5	7	1	12	2	2	1	2	34
23	Atkins, Manny	*	9-18	3-6	0-0	2	6	8	2	21	1	1	0	3	36
33	Crider, Markus	*	0-0	0-0	0-0	0	1	1	1	0	0	2	0	0	13
45	Burguillos, Denny	*	4-6	0-0	1-2	3	3	6	4	9	0	0	1	1	28
02	Green, Ryann		0-1	0-1	0-0	0	0	0	0	0	0	0	0	0	1
20	Travers, David		0-0	0-0	0-0	0	0	0	0	0	1	0	0	1	3
21	Solomon, Cameron		0-3	0-0	0-0	1	0	1	0	0	0	2	0	0	5
25	Richardson, Rashaad		3-9	0-4	0-0	0	2	2	4	6	2	1	0	3	32
31	Shipes, T.J.		0-2	0-0	0-0	1	0	1	2	0	0	1	0	0	8
50	Vincent, James		0-0	0-0	0-0	1	0	1	0	0	0	0	1	0	4
	Team					0	1	1							
	Totals		23-65	3-22	13-15	11	22	33	14	62	9	14	3	13	200

FG % 1st Half: 9-34 26.5% 2nd half: 14-31 45.2% Game: 23-65 35.4% 3F6 % 1st Half: 2-12 16.7% 2nd half: 1-10 10.0% Game: 3-22 13.6% FT% 1st Half: 6-6 10.00 2nd half: 7-9 7.8% Game: 13-15 86.7%

BYU 80 • 2-0

			TOLAI	3-PU		. Rei	Journ	us .							
##	Player		FG-FGA	FG-FGA	FT-FTA	Off	Def	Tot	PF	TP	Α	TO	Blk	Stl	Min
00	DAVIES, Brandon	*	10-14	0-0	8-10	2	7	9	3	28	3	3	3	2	29
03	HAWS, Tyler	*	8-12	4-6	2-2	1	6	7	0	22	5	4	0	2	32
10	CARLINO, Matt	*	5-8	1-2	0-0	0	4	4	1	11	7	4	0	4	32
12	SHARP, Josh	*	2-4	0-0	0-0	3	3	6	2	4	0	1	0	1	25
13	ZYLSTRA, Brock	*	3-7	2-5	0-0	0	2	2	3	8	1	1	0	1	16
01	DELGADO, Raul		0-1	0-1	0-0	1	3	4	2	0	1	0	0	0	10
02	CUSICK, Craig		1-5	1-4	0-0	0	1	1	1	3	2	1	0	2	23
05	AMBROSINO, Agustin		0-2	0-2	0-0	0	0	0	1	0	0	0	1	0	7
23	CALVERT, Cory		0-1	0-0	0-0	0	0	0	0	0	0	0	0	0	8
33	AUSTIN, Nate		2-5	0-0	0-0	0	4	4	1	4	2	1	2	0	16
42	HARWARD, Ian		0-1	0-0	0-0	0	1	1	1	0	0	1	0	0	2
	Team					1	2	3							
	Totals		31-60	8-20	10-12	8	33	41	15	80	21	16	6	12	200

Officials: Michael Reed, Gregory Nixon, Mark Cook Technical fouls: Georgia State-None. BYU-None. Attendance: 13181

Score by periods	1st	2nd	Total
Georgia State	26	36	62
BYU	44	36	80

Points GSU BYU

Last FG - GSU 2nd-00:23, BYU 2nd-02:00. Largest lead - GSU None, BYU by 29 1st-10:31.

Score tied - 0 times. Lead changed - 0 times.

Official Basketball Box Score -- Game Totals -- Final Statistics Florida State vs BYU 11/16/12 7:10 p.m. at Brooklyn, N.Y. (Barclays Center)

Florida State 88 • 2-1

FIO	rida State 88 • 2-1														
			Total	3-Ptr		Rel	ooun	ds							
##	Player		FG-FGA	FG-FGA	FT-FTA	Off	Def	Tot	PF	TP	Α	TO	Blk	Stl	Min
10	White, Okaro	f	5-6	1-2	6-7	0	6	6	2	17	2	2	2	0	23
11	Turpin, Kiel	С	1-3	0-0	0-0	3	2	5	1	2	1	0	2	1	14
05	Brandon, Montay	g	0-3	0-2	1-4	0	3	3	3	1	3	2	0	0	19
21	Snaer, Michael	g	4-9	3-5	5-5	0	10	10	2	16	4	5	0	1	32
30	Miller, Ian	g	6-8	3-5	0-0	2	1	3	3	15	2	2	0	0	27
01	Bookert, Devon		5-7	3-4	2-3	1	4	5	4	15	5	2	1	1	20
02	Shannon, Terrance		4-6	0-0	0-1	0	3	3	4	8	0	1	0	0	16
14	Gilchrist, Robert		0-1	0-0	0-0	0	0	0	0	0	0	0	1	0	5
15	Bojanovsky, Boris		1-1	0-0	2-2	0	2	2	1	4	2	1	2	1	18
25	Thomas, Aaron		2-4	0-0	2-4	1	1	2	1	6	1	2	0	0	14
31	Whisnant, Terry		1-2	1-2	1-1	0	0	0	1	4	0	1	0	0	10
50	Ojo, Michael		0-0	0-0	0-0	0	0	0	1	0	0	0	0	0	2
	Team					1	1	2				2			
	Totals		29-50	11-20	19-27	8	33	41	23	88	20	20	8	4	200

FG % 1st Half: 15-25 60.0% 2nd half: 14-25 56.0% Game: 29-50 58.0% 3F6 % 1st Half: 4-8 50.0% 2nd half: 7-12 58.3% Game: 11-20 55.0% FT% 1st Half: 10-13 76.9% 2nd half: 9-14 64.3% Game: 19-27 70.4%

Deadball Rebounds

BYU 70 • 2-1

			Total	3-Ptr		Ret	oun	ıds							
##	Player		FG-FGA	FG-FGA	FT-FTA	Off	Def	Tot	PF	TP	Α	то	Blk	Stl	Min
00	DAVIES, Brandon	f	6-11	1-1	6-8	2	3	5	4	19	1	3	2	0	21
12	SHARP, Josh	f	0-0	0-0	0-0	0	0	0	3	0	0	0	1	0	9
03	HAWS, Tyler	g	10-20	1-4	2-2	6	3	9	3	23	5	3	1	3	35
10	CARLINO, Matt	g	0-9	0-4	0-1	2	1	3	0	0	2	2	0	0	16
13	ZYLSTRA, Brock	g	3-10	2-5	2-2	1	2	3	3	10	4	0	0	4	31
01	DELGADO, Raul		0-2	0-1	0-0	0	0	0	1	0	1	0	0	0	7
02	CUSICK, Craig		3-11	2-7	2-2	1	1	2	3	10	3	0	0	1	30
05	AMBROSINO, Agustin		0-1	0-1	0-0	0	1	1	1	0	0	1	1	1	14
20	WINDER, Anson		0-0	0-0	0-0	0	0	0	1	0	0	0	0	0	1
23	CALVERT, Cory		2-5	0-1	0-0	0	0	0	3	4	2	1	0	0	12
33	AUSTIN, Nate		1-6	0-1	2-4	6	2	8	2	4	0	1	0	1	22
42	HARWARD, Ian		0-0	0-0	0-0	1	0	1	2	0	0	1	0	0	2
	Team					3	5	8							
	Totals		25-75	6-25	14-19	22	18	40	26	70	18	12	5	10	200

FG % 1st Half: 13-36 36.1% 2nd half: 12-39 30.8% Game: 25-75 33.3% 3FG % 1st Half: 3-12 25.0% 2nd half: 3-13 23.1% Game: 6-25 24.0% FT % 1st Half: 6-7 85.7% 2nd half: 8-12 66.7% Game: 14-19 73.7%

Deadball Rebounds 1

Officials: Karl Hess, Les Jones, Ray Natili Technical fouls: Florida State-None. BYU-None. Attendance:

Score by periods	1st	2nd	Total
Florida State	44	44	88
BYU	35	35	70

Last FG - FS 2nd-04:01, BYU 2nd-02:08. Largest lead - FS by 27 2nd-09:47, BYU None.

| In Off 2nd Fast Points | Points | Paint | T/O | Chance Break Bench | FS | 34 | 20 | 6 | 4 | 37 | BYU | 25 | 15 | 15 | 18 |

Score tied - 1 time. Lead changed - 0 times.

Official Basketball Box Score -- Game Totals -- Final Statistics BYU vs Notre Dame 11/17/12 7:00 p.m. at Brooklyn, N.Y. (Barclays Center)

Total 3-Ptr

BYU 68 • 2-2

			local	J-FU		. IVE	Journ	ius .							
##	Player		FG-FGA	FG-FGA	FT-FTA	Off	Def	Tot	PF	TP	Α	TO	Blk	Stl	Min
00	DAVIES, Brandon	f	4-11	0-0	4-7	2	3	5	4	12	3	2	0	0	18
12	SHARP, Josh	f	2-6	0-1	3-3	7	3	10	3	7	1	1	0	0	38
03	HAWS, Tyler	g	8-20	0-2	5-6	2	6	8	2	21	4	2	0	2	40-
10	CARLINO, Matt	g	1-5	0-4	0-0	0	2	2	0	2	3	0	0	2	30
13	ZYLSTRA, Brock	g	4-9	2-4	0-0	0	4	4	3	10	3	2	0	0	35
02	CUSICK, Craig		1-3	1-2	2-2	0	1	1	2	5	2	1	0	0	13
05	AMBROSINO, Agustin		0-1	0-1	0-0	0	2	2	0	0	0	1	0	0	2
23	CALVERT, Cory		0-0	0-0	0-0	0	0	0	1	0	0	0	0	0	2
33	AUSTIN, Nate		2-5	0-0	0-0	2	0	2	2	4	0	0	0	0	11
42	HARWARD, Ian		2-3	0-0	3-4	0	0	0	5	7	0	0	0	1	11
	Team					3	0	3							
	Totals		24-63	3-14	17-22	16	21	37	22	68	16	9	0	5	200

Rehounds

FG % 1st Half: 11-31 35.5% 2nd half: 13-32 40.6% Game: 24-63 38.1% 3FG % 1st Half: 2-8 25.0% 2nd half: 1-6 16.7% Game: 3-14 21.4% FT % 1st Half: 8-12 66.7% 2nd half: 9-10 90.0% Game: 17-22 77.3%

Notre Dame 78 • 3-1

			lotal	3-Ptr		Rei	ooun	ids _							
##	Player		FG-FGA	FG-FGA	FT-FTA	Off	Def	Tot	PF	TP	Α	TO	Blk	Stl	Min
24	CONNAUGHTON, Pat	f	1-5	1-4	2-4	0	6	6	3	5	4	1	3	0	39
45	COOLEY, Jack	f	7-12	0-1	5-8	5	8	13	3	19	1	2	2	0	38
00	ATKINS, Eric	g	5-10	3-4	3-4	0	1	1	2	16	2	3	0	0	38
14	MARTIN, Scott	g	2-4	1-1	4-4	1	5	6	4	9	1	0	2	1	27
22	GRANT, Jerian	g	6-9	1-2	6-6	0	0	0	2	19	5	4	0	3	31
01	BIEDSCHEID, Cameron		2-5	0-1	2-2	0	1	1	0	6	0	0	0	0	12
11	SHERMAN, Garrick		2-3	0-0	0-0	0	2	2	2	4	1	3	0	0	15
	Team					1	4	5							
	Totals		25-48	6-13	22-28	7	27	34	16	78	14	13	7	4	200

FG % 1st Half: 11-26 42.3% 2nd half: 14-22 63.6% Game: 25-48 52.1% 3FG % 1st Half: 1-7 14.3% 2nd half: 5-6 83.3% Game: 6-13 46.2% FT % 1st Half: 8-10 80.0% 2nd half: 14-18 77.8% Game: 22-28 78.6%

Officials: Brian Dorsey, Tim Kelly, Jerry Heater Technical fouls: BYU-None. Notre Dame-None. Attendance:

 Score by periods
 1st
 2nd
 Total

 BYU
 32
 36
 68

 Notre Dame
 31
 47
 78

Off 2nd Fast T/O Chance Break Bench 13 19 4 16 8 4 4 10 Points Paint BYU 28 ND 30

Last FG - BYU 2nd-00:36, ND 2nd-03:36. Largest lead - BYU by 7 2nd-14:45, ND by 10 2nd-00:02. Score tied - 12 times Lead changed - 10 times.

Official Basketball Box Score -- Game Totals -- Final Statistics UTSA vs BYU

11/21/12 7:05 pm at Provo, Utah, Marriott Center

UTSA 62 • 3-2, 0-0 WAC

03 Wilkins, Larry * 2-6 0-0 0-0 0 1 1 3 4 3 2 0 0 2 11 Hale III, Michael * 4-8 2-4 3-4 0 2 2 1 13 4 3 2 0 0 2 12 Hill, Jeromie * 5-17 1-4 1-2 0 6 6 4 12 0 1 3 3 1 22 2 1 0 1 3 3 1 22 2 1 0 1 3 3 1 22 2 1 0 1 3 3 1 22 2 1 0 0 0 0 0 0 0 0 0 0 0 0 0 0 0 0 0 0 0 0 0 0 0 0 0 <	UT	SA 62 • 3-2, 0-0 WAC														
03 Wilkins, Larry * 2-6 0-0 0-0 0 1 1 3 4 3 2 0 0 2 11 Hale III, Michael * 4-8 2-4 3-4 0 2 2 1 13 4 3 2 0 0 2 12 Hill, Jeromie * 5-17 1-4 1-2 0 6 6 4 12 0 1 3 3 1 22 2 1 0 1 3 3 1 22 2 1 0 1 3 3 1 22 2 1 0 1 3 3 1 22 2 1 0 1 3 3 1 22 2 1 0 0 0 0 0 0 0 0 0 0 0 0 0 0 0 0 0				Total	3-Ptr		Rel	ooun	ids							
11 Hale III, Michael	##	Player		FG-FGA	FG-FGA	FT-FTA	Off	Def	Tot	PF	TP	Α	TO	Blk	Stl	Min
11 Hill, Jeromie	03	Wilkins, Larry	*	2-6	0-0	0-0	0	1	1	3	4	3	2	0	0	26
12 1111, Jeroline 122 23 124 125 126 127 127 127 127 127 127 127 127 127 127 127 127 127 127 127 127 127 127 127 127 127 127 127 127 127 127 127 127 127 127 127 127 127 127 127 127 127 127 127 127 127 127 127 127 127 127 127 127 127 127 127 127 127 127 127 127 127 127 127 127 127 127 127 127 127 127 127 127 127 127 127 127 127 127 127 127 127 127 127 127 127 127 127 127 127 127 127 127 127 127 127 127 127 127 127 127 127 127 127 127 127 127 127 127 127 127 127 127 127 127 127 127 127 127 127 127 127 127 127 127 127 127 127 127 127 127 127 127 127 127 127 127 127 127 127 127 127 127 127 127 127 127 127 127 127 127 127 127 127 127 127 127 127 127 127 127 127 127 127 127 127 127 127 127 127 127 127 127 127 127 127 127 127 127 127 127 127 127 127 127 127 127 127 127 127 127 127 127 127 127 127 127 127 127 127 127 127 127 127 127 127 127 127 127 127 127 127 127 127 127 127 127 127 127 127 127 127 127 127 127 127 127 127 127 127 127 127 127 127 127 127 127 127 127 127 127 127 127 127 127 127 127 127 127 127 127 127 127 127 127 127 127 127 127 127 127 127 127 127 127 127 127 127 127 127 127 127 127 127 127 127 127 127 127 127 127 127 127 127 127 127 127 127 127 127 127 127 127 127 127 127 127 127 127 127 127 127 127 127 127 127 127 127 127 127 127 127 127 127 127 127 127 127 127 127 127 127 127 127 127 127 127 127 127 127 127 127 127 127 127 127 127 1	11	Hale III, Michael	*	4-8	2-4	3-4	0	2	2	1	13	4	4	0	2	40-
32 Sims, Jordan * 2-3 1-2 0-0 0 2 2 1 5 1 0 0 4 2 00 Price, A.J. 0-0 0-0 0-0 0 1 1 0 0 0 0 0 0 0 0 0 0 0 0 0 0 0 0 0 0 0 0 0 0 0 0 0 0 0 0 0 0 0 0 0 0 0 0 0 0 0 0 0 0 0 0 0 0 0 0 0 0 0 0 0 0 0 0 0 0 0 0 0 0 0 0 0 0 0 0 0 0 0 0 0 0 0 0 0 0 0 0 0 0 0 0 0 0 0 0 0 0 0 0 0 0 0 0 0 0 0 0 0 0 0 0 0 0 0 0 <td< td=""><td>12</td><td>Hill, Jeromie</td><td>*</td><td>5-17</td><td>1-4</td><td>1-2</td><td>0</td><td>6</td><td>6</td><td>4</td><td>12</td><td>0</td><td>1</td><td>0</td><td>1</td><td>37</td></td<>	12	Hill, Jeromie	*	5-17	1-4	1-2	0	6	6	4	12	0	1	0	1	37
00 Price, A.J. 0-0 0-0 0-0 0 1 1 0 0 0 0 0 0 02 Thomas, Hyjiii 1-2 0-0 0-1 0 2 2 1 2 0 1 0 0 0 0 0 0 0 0 0 0 0 0 0 0 0 0 0 0 0 0 0 0 0 0 0 0 0 0 0 0 0 0 0 0 0 0 0 0 0 0 0 0 0 0 0 0 0 0 0 0 0 0 0 0 0 0 0 0 0 0 0 0 0 0 0 0 0 0 0 0 0 0 0 0 0 0 0 0 0 0 0 0 0 0 0 0 0 0 0 0 0 0 0 0 0 0 0 0 0 0 0 0 0 0 0 0 0	22	Burrage, Kannon	*	9-21	0-4	4-4	0	3	3	1	22	2	1	0	1	37
02 Thomas, Hyjii 1-2 0-0 0-1 0 2 2 1 2 0 1 0 0 0 0 0 0 0 0 0 0 0 0 0 0 0 0 0 0 0 0 0 0 0 0 0 0 0 0 0 0 0 0 0 0 0 0 0 0 0 0 0 0 0 0 0 0 0 0 0 0 0 0 0 0 0 0 0 0 0 0 0 0 0 0 0 0 0 0 0 0 0 0 0 0 0 0 0 0 0 0 0 0 0 0 0 0 0 0 0 0 0 0 0 0	32	Sims, Jordan	*	2-3	1-2	0-0	0	2	2	1	5	1	0	0	4	23
10 Hines, Jeremy 0-0 0-0 0-0 0-0 0 0 0 0 0 0 0 0 0 0 0 0 0 0 0 0 0 0 0 0 0 0 0 0 0 0 0 0 0 0 0 0 0 0 0 0 0 0 0 0 0 0 0 0 0 0 0 0 0 0 0 0 0 0 0 0 0 0 0 0 0 0 0 0 0 0 0 0 0 0 0 0 0 0 0 0 0 0 0 0 0 0 0 0 0 0 0 0 0 0 0 0 0 0 0 0 0 0 0 0 0 0 0 0 0 0 0 0 0 0 0 0 0 0 0 0 0 0 0 0 0 0 0 0 0 0 0 0 <t< td=""><td>00</td><td>Price, A.J.</td><td></td><td>0-0</td><td>0-0</td><td>0-0</td><td>0</td><td>1</td><td>1</td><td>0</td><td>0</td><td>0</td><td>0</td><td>0</td><td>0</td><td>8</td></t<>	00	Price, A.J.		0-0	0-0	0-0	0	1	1	0	0	0	0	0	0	8
20 McGregor, Edrico	02	Thomas, Hyjii		1-2	0-0	0-1	0	2	2	1	2	0	1	0	0	11
42 Wood, Tyler 0-1 0-1 0-0 0 0 0 0 0 1 0 1 Team 2 1 3	10	Hines, Jeremy		0-0	0-0	0-0	0		0		0	0	0	0	0	0+
Team 2 1 3	20	McGregor, Edrico		1-3	0-0	2-2	1	0	1	5	4	0	1	0	0	11
	42	Wood, Tyler		0-1	0-1	0-0		0	0	0	0	0	1	0	1	7
Totals 24-61 4-15 10-13 3 18 21 16 62 10 11 0 9 20		Team					2	1	3							
10000 2 01 10 10 10 10 10		Totals		24-61	4-15	10-13	3	18	21	16	62	10	11	0	9	200

FG % 1st Half: 11-28 39.3% 2nd half: 13-33 39.4% Game: 24-61 39.3% 3FG % 1st Half: 1-5 20.0% 2nd half: 3-10 30.0% Game: 4-15 26.7% FT % 1st Half: 5-8 62.5% 2nd half: 5-5 100.0 Game: 10-13 76.9% Deadball Rebounds

BYU 81 • 3-2, 0-0 WCC

	,														
			Total	3-Ptr		Rel	ooun	ds							
##	Player		FG-FGA	FG-FGA	FT-FTA	Off	Def	Tot	PF	TP	Α	TO	Blk	Stl	Min
00	DAVIES, Brandon	*	7-13	0-0	8-8	3	7	10	3	22	3	6	1	0	26
03	HAWS, Tyler	*	8-16	2-4	2-2	2	4	6	1	20	3	3	0	0	35
10	CARLINO, Matt	*	1-8	0-2	0-0	2	0	2	1	2	3	1	0	0	10
12	SHARP, Josh	*	4-5	0-0	0-0	2	4	6	2	8	0	1	1	1	30
13	ZYLSTRA, Brock	*	2-5	1-3	0-0	0	5	5	0	5	3	0	0	1	32
01	DELGADO, Raul		1-3	0-0	0-0	0	0	0	1	2	1	0	0	0	6
02	CUSICK, Craig		3-3	1-1	0-0	0	8	8	1	7	4	3	0	1	29
05	AMBROSINO, Agustin		2-2	2-2	0-0	1	2	3	2	6	2	3	0	0	9
20	WINDER, Anson		0-0	0-0	1-2	0	0	0	0	1	0	0	0	0	2
23	CALVERT, Cory		1-3	0-2	0-0	0	1	1	0	2	0	0	0	1	6
33	AUSTIN, Nate		0-0	0-0	2-2	1	1	2	2	2	0	1	0	0	7
42	HARWARD, Ian		2-2	0-0	0-0	1	2	3	2	4	0	0	0	0	8
	Team					0	2	2							
	Totals		31-60	6-14	13-14	12	36	48	15	81	19	18	2	4	200

FG % 1st Half: 19-34 55.9% 2nd half: 12-26 46.2% Game: 31-60 51.7% 3FG % 1st Half: 4-8 50.0% 2nd half: 2-6 33.3% Game: 61-4 42.9% FT% 1st Half: 6-6 10.00 2nd half: 7-8 87.5% Game: 13-14 92.9%

Officials: Donald McAllister, Justin Van Duyne, Tom Nally Technical fouls: UTSA-None. BYU-None. Attendance: 16475

Score by periods	1st	2nd	Total
UTSA	28	34	62
BYU	48	33	81

Last FG - UTSA 2nd-00:39, BYU 2nd-02:30. Largest lead - UTSA by 2 1st-16:52, BYU by 23 1st-01:54.

Score tied - 4 times. Lead changed - 8 times.

Official Basketball Box Score -- Game Totals -- Final Statistics Cal State Northridge vs BYU 11/24/12 7:05 pm at Provo, Utah, Marriott Center

Cal State Northridge 75 • 6-1, 0-0

		Total	3-Ptr		Rel	ooun	ıds							
##	Player	FG-FGA	FG-FGA	FT-FTA	Off	Def	Tot	PF	TP	Α	ТО	Blk	Stl	Min
00	Greene, Josh *	4-12	3-7	2-2	1	1	2	1	13	2	1	0	0	30
03	Hicks, Stephan *	7-13	2-2	9-11	3	5	8	3	25	1	1	0	1	33
21	Maxwell, Stephen *	8-13	0-0	1-2	2	3	5	4	17	3	3	0	1	24
25	Guei, Allan *	2-4	0-0	0-0	0	3	3	0	4	0	0	0	0	26
35	Hale-Edmerson, Tre *	0-2	0-1	0-1	2	1	3	2	0	5	2	0	3	26
02	Drew, Landon	2-6	0-1	0-0	0	1	1	4	4	3	2	0	0	14
12	Johnson, Donovan	0-3	0-0	0-0	1	0	1	1	0	0	1	0	0	12
22	Tilford, Morgan	0-0	0-0	0-2	0	4	4	2	0	0	2	0	0	7
30	Williams, Trevone	2-7	0-2	2-2	1	5	6	2	6	1	1	0	0	17
32	Perry, Brandon	2-4	0-0	2-2	1	0	1	4	6	0	0	0	0	11
	Team				2	1	3							
	Totals	27-64	5-13	16-22	13	24	37	23	75	15	13	0	5	200

FG % 1st Half: 13-28 46.4% 2nd half: 14-36 38.9% Game: 27-64 42.2% 3FG % 1st Half: 0-3 0.0% 2nd half: 5-10 50.0% Game: 5-13 38.5% FT% 1st Half: 14-18 77.8% 2nd half: 2-4 50.0% Game: 16-22 72.7%

Deadball Rebounds

BYU 87 • 4-2, 0-0

	· · · · -, · ·														
			Total	3-Ptr		Rel	boun	ds							
##	Player		FG-FGA	FG-FGA	FT-FTA	Off	Def	Tot	PF	TP	Α	TO	Blk	Stl	Min
00	DAVIES, Brandon	*	5-10	0-0	2-2	1	7	8	3	12	3	1	1	1	29
02	CUSICK, Craig	*	2-6	1-4	0-0	1	2	3	0	5	2	2	0	1	33
03	HAWS, Tyler	*	9-17	2-4	12-12	3	3	6	2	32	1	2	0	0	33
05	AMBROSINO, Agustin	*	1-2	0-1	0-0	0	1	1	3	2	0	1	0	0	7
13	ZYLSTRA, Brock	*	4-9	2-5	4-5	0	7	7	4	14	5	2	1	2	36
10	CARLINO, Matt		4-9	0-2	0-0	2	0	2	1	8	6	1	0	1	20
12	SHARP, Josh		4-7	0-0	1-2	1	2	3	3	9	1	2	2	0	23
20	WINDER, Anson		0-0	0-0	0-0	0	0	0	0	0	0	0	0	0	7
33	AUSTIN, Nate		1-2	0-0	1-4	2	3	5	1	3	0	0	1	0	8
42	HARWARD, Ian		0-2	0-0	2-2	1	0	1	2	2	0	1	0	0	4
	Team					1	2	3							
	Totals		30-64	5-16	22-27	12	27	39	19	87	18	12	5	5	200

FG % 1st Half: 14-33 42.4% 2nd half: 16-31 51.6% Game: 30-64 46.9% 3FG % 1st Half: 1-9 11.1% 2nd half: 4-7 57.1% Game: 5-16 31.3% FT % 1st Half: 17-19 89.5% 2nd half: 5-8 62.5% Game: 22-27 81.5%

Deadball Rebounds

Officials: Michael Greenstein, Kurt Walker, Milton Stowe Technical fouls: Cal State Northridge-Greene, Josh. BYU-ZYLSTRA, Brock; DAVIES, Brandon. Attendance: 20900 Marriott Center sellout

Score by periods
 1st
 2nd
 Total

 40
 35
 75

 46
 41
 87

Cal State Northridge BYU Last FG - CSUN 2nd-04:01, BYU 2nd-00:35. Largest lead - CSUN by 4 1st-12:24, BYU by 12 2nd-00:20.

Off 2nd Fast T/O Chance Break Bench 13 17 0 16 14 13 16 22 32 42

Score tied - 9 times. Lead changed - 4 times.

Official Basketball Box Score -- Game Totals -- Final Statistics

Montana vs BYU 11/28/12 7:05 pm at Salt Lake City UT Energy Solutions Arena

Montana 60 • 3-2, 0-0 Big Sky

			Total	3-Ptr		Reb	oun	ds							
##	Player		FG-FGA	FG-FGA	FT-FTA	Off	Def	Tot	PF	TP	Α	TO	Blk	Stl	Min
02	HENDERSON, Kevin	*	0-2	0-1	0-0	0	0	0	0	0	0	0	0	0	14
20	DESHIELDS, Keron	*	3-8	1-1	5-5	1	2	3	2	12	2	3	0	0	26
32	JAMAR, Kareem	*	6-11	1-2	4-6	1	8	9	1	17	2	2	0	0	35
40	WARD, Mathias	*	3-8	0-3	1-2	0	1	1	5	7	0	3	0	0	19
41	MARTIN, Andy	*	0-2	0-0	6-6	1	2	3	5	6	0	2	1	0	19
10	GREGORY, Jordan		3-7	2-4	0-0	1	2	3	1	8	3	1	0	2	32
12	WILEY, Jake		0-1	0-0	0-0	0	2	2	2	0	0	1	0	0	11
15	EMERSON, Nick		0-0	0-0	0-0	0	0	0	0	0	0	0	0	0	2
24	COLEMAN, Spencer		1-5	1-3	0-2	0	2	2	5	3	1	2	0	1	18
33	WEISNER, Mike		3-5	1-2	0-0	0	2	2	1	7	0	3	1	1	24
	Team					5	0	5							
	Totals		19-49	6-16	16-21	9	21	30	22	60	8	17	2	4	200

FG % 1st Half: 12-25 48.0% 2nd half: 7-24 29.2% Game: 19-49 38.8% 3FG % 1st Half: 4-9 44.4% 2nd half: 2-7 28.6% Game: 6-16 37.5% FT % 1st Half: 3-4 75.0% 2nd half: 13-17 76.5% Game: 16-21 76.2%

BYU 85 • 5-2, 0-0 WCC

			Total	3-Ptr		. Kei	ooun	as .							
##	Player		FG-FGA	FG-FGA	FT-FTA	Off	Def	Tot	PF	TP	Α	TO	Blk	Stl	Min
00	DAVIES, Brandon	*	6-13	0-1	9-17	3	7	10	0	21	6	1	2	4	33
02	CUSICK, Craig	*	2-6	2-5	0-0	0	3	3	3	6	2	0	0	3	27
03	HAWS, Tyler	*	6-12	1-4	5-6	0	2	2	0	18	3	3	1	1	31
12	SHARP, Josh	*	6-8	0-0	1-2	5	3	8	3	13	0	1	0	0	25
13	ZYLSTRA, Brock	*	3-6	2-5	0-0	1	4	5	4	8	2	1	0	1	28
01	DELGADO, Raul		2-3	1-2	0-0	0	0	0	2	5	1	0	0	1	10
05	AMBROSINO, Agustin		2-2	2-2	0-0	1	0	1	0	6	0	1	0	0	7
10	CARLINO, Matt		2-4	1-1	1-2	1	1	2	2	6	2	0	0	1	24
20	WINDER, Anson		0-1	0-1	0-0	0	0	0	0	0	0	0	0	0	4
23	CALVERT, Cory		0-0	0-0	0-0	0	0	0	1	0	1	0	0	0	2
33	AUSTIN, Nate		0-0	0-0	0-0	0	0	0	0	0	0	0	0	0	2
42	HARWARD, Ian		1-3	0-0	0-0	1	3	4	2	2	1	0	1	0	7
	Team					0	0	0							
	Totals		30-58	9-21	16-27	12	23	35	17	85	18	7	4	11	200

FG % 1st Half: 15-24 62.5% 2nd half: 15-34 44.1% Game: 30-58 51.7% 3FG % 1st Half: 6-10 60.0% 2nd half: 3-11 27.3% Game: 9-21 42.9% FT % 1st Half: 6-11 54.5% 2nd half: 10-16 62.5% Game: 16-27 59.3%

Deadball Rebounds 6

Officials: Michael Irving, Brett Nansel, Courtney Holmes Technical fouls: Montana-DESHIELDS, Keron. BYU-None. Attendance: 12378

Score by periods	1st	2nd	Total
Montana	31	29	60
BYLL	42	43	85

Last FG - UM 2nd-02:09, BYU 2nd-00:48. Largest lead - UM None, BYU by 25 2nd-00:48.

Official Basketball Box Score -- Game Totals -- Final Statistics BYU vs Iowa State 12-01-12 1 p.m. at Ames, Iowa - Hilton Coliseum

Total 3-Ptr

BYU 62 • 5-3

##	Player		FG-FGA	FG-FGA	FT-FTA	Off	Def	Tot	PF	TP	Α	TO	Blk	Stl	Min
00	DAVIES, Brandon	*	7-17	0-2	6-10	3	3	6	4	20	3	3	1	2	30
02	CUSICK, Craig	*	0-1	0-1	0-0	0	3	3	1	0	3	1	0	1	22
03	HAWS, Tyler	*	4-13	1-4	0-0	1	1	2	2	9	3	5	0	2	29
12	SHARE, JUSH	*	0-0	0-0	0-0	0	2	2	1	0	0	1	1	0	12
13	ZYLSTRA, Brock	*	3-8	1-5	1-2	1	2	3	2	8	2	1	0	2	28
01	DELGADO, Raul		1-4	0-1	0-0	1	1	2	1	2	0	1	0	0	10
05	AMBROSINO, Agustin		0-0	0-0	0-0	0	0	0	1	0	0	0	0	0	3
10	CARLINO, Matt		5-11	1-4	1-1	0	3	3	1	12	3	1	0	0	24
20	WINDER, Anson		0-0	0-0	0-0	1	1	2	1	0	0	0	0	0	4
23	CALVERT, Cory		0-2	0-1	0-0	0	1	1	1	0	0	1	0	0	6
33	AUSTIN, Nate		3-5	1-2	1-2	4	1	5	0	8	1	3	0	3	23
42	HARWARD, Ian		1-4	0-0	1-2	0	1	1	2	3	0	0	0	0	9
	Team					4	3	7				1			
	Totals		24-65	4-20	10-17	15	22	37	17	62	15	18	2	10	200

Rehounds

FG % 1st Half: 14-33 42.4% 2nd half: 10-32 31.3% Game: 24-65 36.9% 3FG % 1st Half: 3-9 33.3% 2nd half: 1-11 9.1% Game: 4-20 20.0% FT % 1st Half: 6-9 66.7% 2nd half: 4-8 50.0% Game: 10-17 58.8%

Iowa State 83 ● 5-2

		Total	3-Ptr		Ret	ooun	ds .							
##	Player	FG-FGA	FG-FGA	FT-FTA	Off	Def	Tot	PF	TP	Α	TO	Blk	Stl	Min
02	Babb, Chris *	2-6	1-5	0-0	0	0	0	1	5	0	0	0	1	32
03	Ejim, Melvin *	5-8	1-2	2-2	4	4	8	1	13	2	4	1	1	28
13	Lucious, Korie *	4-9	0-3	4-4	1	1	2	0	12	9	4	0	3	30
21	Clyburn, Will *	9-16	4-7	10-11	1	4	5	0	32	0	2	2	2	30
22	Booker, Anthony *	1-1	0-0	0-0	1	2	3	3	2	0	0	0	1	8
11	Okoro, Nkereuwem	0-0	0-0	0-0	0	0	0	0	0	0	0	0	0	2
12	McBeth, Austin	0-0	0-0	0-0	0	0	0	1	0	0	0	0	0	1
15	Long, Naz	0-0	0-0	0-0	0	0	0	1	0	1	1	0	0	4
24	Gibson, Percy	3-6	0-0	1-4	0	7	7	3	7	0	1	0	0	27
25	McGee, Tyrus	3-9	1-4	2-2	1	6	7	0	9	2	1	0	3	23
31	Niang, Georges	1-3	0-1	1-2	1	3	4	3	3	2	2	0	1	14
33	Ellerman, Tyler	0-0	0-0	0-0	0	0	0	0	0	0	0	0	0	1
	Team				1	3	4							
	Totals	28-58	7-22	20-25	10	30	40	13	83	16	15	3	12	200

FG % 1st Half: 15-29 51.7% 2nd half: 13-29 44.8% Game: 28-58 48.3% 3FG % 1st Half: 7-14 50.0% 2nd half: 0-8 0.0% Game: 7-22 31.8% FT % 1st Half: 11-15 73.3% 2nd half: 9-10 90.0% Game: 20-25 80.0%

Officials: Duke Edsall, Rick Crawford, Jeb Hartness Technical fouls: BYU-None. Iowa State-None. Attendance: 13739

Score by periods	1st	2nd	Total
BYU	37	25	62
Iowa State	48	35	83

Last FG - BYU 2nd-01:51, ISU 2nd-01:24. Largest lead - BYU by 2 1st-10:21, ISU by 22 2nd-02:54.

Off 2nd Fast T/O Chance Break Bench 13 8 4 25 21 12 4 19 Points Paint BYU 30 ISU 32

Score tied - 1 time. Lead changed - 8 times

Official Basketball Box Score -- Game Totals -- Final Statistics UTAH vs BYU

12/08/12 7:05 pm at Provo, Utah, Marriott Center

UTAH 58 ● 6-3, 0-0 Pac 12 Total 3-Ptr

			Total	3-Ptr		Rel	oour	ıds							
##	Player		FG-FGA	FG-FGA	FT-FTA	Off	Def	Tot	PF	TP	Α	TO	Blk	Stl	Min
01	Dean, Glen	*	3-10	3-6	1-2	0	4	4	1	10	3	3	0	0	32
05	DuBois, Jarred	*	1-8	0-6	2-4	0	2	2	4	4	2	6	0	1	33
21	Loveridge, Jordan	*	5-11	1-2	3-3	0	0	0	1	14	1	0	1	0	36
31	Bachynski, Dallin	*	2-3	0-0	3-4	2	7	9	4	7	2	2	1	0	16
43	Martin, Cedric	*	0-4	0-2	0-0	2	4	6	3	0	2	0	0	2	25
02	Dotson, Aaron		2-3	0-1	0-0	0	0	0	1	4	2	1	0	0	9
03	Seymour, Justin		1-6	1-5	2-2	0	6	6	2	5	0	2	0	0	18
10	Lenz, Renan		1-2	1-1	2-2	0	1	1	3	5	0	0	0	0	8
42	Washburn, Jason		4-5	0-0	1-1	3	4	7	2	9	0	1	2	0	23
	Team					2	3	5							
	Totals	T	19-52	6-23	14-18	9	31	40	21	58	12	15	4	3	200

BYU 61 • 6-3, 0-0 WCC

			lotai	3-Ptr		Kei	ooun	as .							
##	Player		FG-FGA	FG-FGA	FT-FTA	Off	Def	Tot	PF	TP	Α	TO	Blk	Stl	Min
00	DAVIES, Brandon	*	4-10	0-0	3-6	4	2	6	3	11	0	3	3	2	33
02	CUSICK, Craig	*	2-6	2-5	2-2	0	0	0	2	8	2	2	0	2	29
03	HAWS, Tyler	*	2-10	0-3	10-10	2	4	6	2	14	1	1	0	1	34
12	SHARP, Josh	*	1-6	0-1	0-2	3	6	9	4	2	0	0	0	2	31
13	ZYLSTRA, Brock	*	0-6	0-4	0-0	0	5	5	1	0	1	3	0	0	21
01	DELGADO, Raul		0-1	0-1	0-0	1	0	1	0	0	0	0	0	0	1
10	CARLINO, Matt		7-13	5-10	0-0	0	3	3	2	19	5	2	0	3	30
20	WINDER, Anson		1-4	0-2	1-2	0	1	1	0	3	0	0	0	0	8
33	AUSTIN, Nate		1-4	0-0	0-0	1	2	3	1	2	0	0	0	0	9
42	HARWARD, Ian		1-1	0-0	0-1	2	0	2	1	2	0	0	0	0	4
	Team					3	3	6							
	Totals		19-61	7-26	16-23	16	26	42	16	61	9	11	3	10	200

FG % 1st Half: 9-31 29.0% 2nd half: 10-30 33.3% Game: 19-61 31.1% 3FG % 1st Half: 3-14 21.4% 2nd half: 4-12 33.3% Game: 7-26 26.9% FT % 1st Half: 5-6 83.3% 2nd half: 11-17 64.7% Game: 16-23 96.6%

Officials: Mike Scyphers, Randy McCall, Ken Ditty Technical fouls: UTAH-None. BYU-DAVIES, Brandon. Attendance: 16109

Score by periods	1st	2nd	Total
UTAH	35	23	58
BYU	26	35	61

Last FG - UTAH 2nd-07:05, BYU 2nd-02:47. Largest lead - UTAH by 12 1st-02:59, BYU by 3 2nd-00:16.

Score tied - 6 times. Lead changed - 5 times.

Official Basketball Box Score -- Game Totals -- Final Statistics **BYU vs Weber State** 12/15/12 7:00 p.m. at Ogden, Utah (Dee Events Center)

BYU 78 • 7-3

			Total	3-Ptr		Reb	ooun	ds							
##	Player		FG-FGA	FG-FGA	FT-FTA	Off	Def	Tot	PF	TP	Α	TO	Blk	Stl	Min
03	HAWS, Tyler	f	6-15	1-2	10-10	2	4	6	2	23	3	1	1	2	38
12	SHARP, Josh	f	0-0	0-0	0-0	0	2	2	4	0	1	0	0	0	8
00	DAVIES, Brandon	С	14-17	0-0	5-6	2	6	8	2	33	1	3	1	0	36
02	CUSICK, Craig	g	1-3	0-1	0-0	0	4	4	3	2	1	0	0	0	23
10	CARLINO, Matt	g	3-7	0-3	0-0	0	4	4	3	6	2	6	0	1	30
01	DELGADO, Raul		1-2	0-1	0-0	0	2	2	2	2	2	0	0	2	12
05	AMBROSINO, Agustin		0-1	0-1	0-0	0	0	0	0	0	0	0	0	0	8
13	ZYLSTRA, Brock		0-2	0-1	0-0	1	1	2	0	0	0	1	0	0	11
23	CALVERT, Cory		3-4	1-1	2-2	0	1	1	1	9	0	1	0	0	10
33	AUSTIN, Nate		1-2	0-0	1-2	3	3	6	3	3	0	0	0	0	20
42	HARWARD, Ian		0-1	0-0	0-0	1	0	1	0	0	0	1	0	1	4
	Team					0	0	0							
	Totals		29-54	2-10	18-20	9	27	36	20	78	10	13	2	6	200

FG % 1st Half: 12-25 48.0% 2nd half: 17-29 58.6% Game: 29-54 53.7% BFG % 1st Half: 0-4 0.0% 2nd half: 2-6 33.3% Game: 2-10 20.0% FT % 1st Half: 12-12 100.0 2nd half: 6-8 75.0% Game: 18-20 90.0%

Weber State 68 • 4-3

			Total	3-Ptr		Rei	oour	ıds į							
##	Player		FG-FGA	FG-FGA	FT-FTA	Off	Def	Tot	PF	TP	Α	TO	Blk	Stl	Min
13	OTIS, Frank	f	3-4	0-0	0-1	2	5	7	1	6	1	3	0	0	25
15	BERRY, Davion	f	10-14	1-4	4-5	0	2	2	3	25	2	2	0	2	30
44	TRESNAK, Kyle	С	1-4	0-0	2-5	1	1	2	3	4	0	2	0	0	17
04	BAMFORTH, Scott	g	1-8	1-5	0-2	0	1	1	2	3	3	1	0	0	28
05	RICHARDSON, Jordan	g	3-9	2-7	0-0	0	2	2	1	8	2	0	0	0	29
00	WHEELWRIGHT, Gelaun		4-9	0-3	4-4	1	1	2	3	12	3	1	0	1	20
21	BOLOMBOY, Joel		3-5	0-0	1-4	3	4	7	3	7	0	1	1	0	27
32	WILLIAMS, Royce		0-0	0-0	3-4	0	0	0	1	3	0	0	0	0	12
45	HAJEK, James		0-3	0-0	0-0	3	1	4	2	0	0	1	0	1	12
	Team					1	0	1							
	Totals	Ī	25-56	4-19	14-25	11	17	28	19	68	11	11	1	4	200

Deadball Rebounds 4

Officials: Horace Shields, Klaus Endrissat, Deldre Carr Technical fouls: BYU-None. Weber State-None. Attendance: 8695

Score by periods	1st	2nd	Total
BYU	36	42	78
Weber State	26	42	68

Last FG - BYU 2nd-00:40, WSU 2nd-00:32. Largest lead - BYU by 15 2nd-06:01, WSU by 2 1st-17:20.

Official Basketball Box Score -- Game Totals -- Final Statistics Eastern New Mexico vs BYU 12/18/12 7:05 pm at Provo, Utah, Marriott Center

Eastern New Mexico 62 • 5-6, 0-0 LSC

			lotai	. 3-Ptr		. Kei	ooun	as .							
##	Player		FG-FGA	FG-FGA	FT-FTA	Off	Def	Tot	PF	TP	Α	TO	Blk	Stl	Min
01	BLACKMON, Rodney	*	5-12	2-3	2-2	0	1	1	3	14	6	6	0	0	32
04	LOVE, Rafael	*	1-6	1-6	0-0	1	3	4	0	3	0	1	0	1	29
10	LANTZ, Kyle	*	0-3	0-1	0-0	0	2	2	0	0	0	0	0	2	18
11	HARDWELL, Dennis	*	3-8	1-2	2-2	1	3	4	0	9	3	1	0	1	21
20	MCFARLAND, Greg	*	4-7	0-2	0-0	2	1	3	3	8	2	2	0	0	24
03	HOULIHAN, Dylan		0-2	0-2	0-0	0	2	2	2	0	1	0	0	0	7
22	ROMERO, Jordan		4-9	4-9	0-0	1	4	5	2	12	1	1	0	0	23
23	DE LA CERDA, Deyton		0-3	0-1	0-0	1	1	2	2	0	0	0	0	0	12
24	AWOYE, Jordan		0-3	0-1	0-0	0	1	1	3	0	1	0	0	0	10
30	DOMINGO, Lawrence		4-8	0-0	2-5	1	4	5	1	10	1	3	0	0	16
32	HENRY, Phil		3-5	0-0	0-1	0	1	1	3	6	0	1	0	0	8
	Team					4	3	7							
	Totals		24-66	8-27	6-10	11	26	37	19	62	15	15	0	4	200

Total 2 Dtr

Deadball

BYU 95 • 8-3, 0-0 WCC

		iotai	J=PU		. Rei	Jour	ius							
##	Player	FG-FGA	FG-FGA	FT-FTA	Off	Def	Tot	PF	TP	Α	TO	Blk	Stl	Min
00	DAVIES, Brandon *	6-10	1-1	4-5	1	5	6	1	17	3	0	2	1	21
02	CUSICK, Craig *	3-5	2-4	0-0	0	5	5	1	8	6	1	0	2	21
03	HAWS, Tyler *	9-15	1-4	0-0	1	4	5	0	19	1	2	0	2	26
10	CARLINO, Matt *	1-3	1-2	0-0	1	1	2	1	3	3	2	0	3	16
33	AUSTIN, Nate *	2-4	1-2	0-0	2	1	3	2	5	4	1	1	1	15
01	DELGADO, Raul	2-6	0-2	0-1	1	5	6	3	4	3	3	0	2	16
05	AMBROSINO, Agustin	6-13	1-5	1-2	2	6	8	2	14	2	0	0	0	22
12	SHARP, Josh	2-3	0-0	2-2	2	1	3	2	6	0	0	0	0	13
13	ZYLSTRA, Brock	2-3	1-1	1-2	0	2	2	0	6	0	0	0	0	11
20	WINDER, Anson	1-4	0-1	1-2	0	1	1	0	3	3	1	1	1	14
23	CALVERT, Cory	4-5	2-2	0-0	0	2	2	1	10	2	0	0	0	16
42	HARWARD, Ian	0-0	0-0	0-0	0	0	0	1	0	0	1	0	0	9
	Team				0	1	1							
	Totals	38-71	10-24	9-14	10	34	44	14	95	27	11	4	12	200

Officials: Richard Batsell, Michael Eggers, Tom Spitznagel Technical fouls: Eastern New Mexico-None. BYU-None. Attendance: 15820

Score by periods	1st	2nd	Total
Eastern New Mexico	29	33	62
BYU	44	51	95

Last FG - ENMU 2nd-00:10, BYU 2nd-01:41. Largest lead - ENMU by 2 1st-19:27, BYU by 37 2nd-01:41.

 In
 Off
 2nd
 Fast

 Paint
 T/O
 Chance
 Break
 Bench

 22
 11
 12
 2
 28

 45
 15
 11
 17
 43

Score tied - 2 times. Lead changed - 3 times.

Official Basketball Box Score -- Game Totals -- Final Statistics BYU vs Baylor 12/21/12 8:00 pm at Ferrell Center; Waco, Texas

BYU 64 • 8-4

			Total	3-Ptr		Rel	ooun	ds .							
##	Player		FG-FGA	FG-FGA	FT-FTA	Off	Def	Tot	PF	TP	Α	TO	Blk	Stl	Min
00	DAVIES, Brandon	f	7-19	1-2	11-15	5	12	17	3	26	3	4	1	3	36
33	AUSTIN, Nate	f	4-6	0-0	0-0	2	0	2	5	8	0	0	1	2	18
02	CUSICK, Craig	g	0-3	0-2	0-0	1	2	3	1	0	2	4	0	1	22
03	HAWS, Tyler	g	6-14	0-2	1-1	1	3	4	2	13	3	2	0	1	33
10	CARLINO, Matt	g	4-9	0-2	0-0	1	2	3	3	8	1	3	0	1	27
01	DELGADO, Raul		2-5	1-2	2-2	0	2	2	2	7	0	0	0	0	17
05	AMBROSINO, Agustin		0-2	0-1	0-0	1	2	3	0	0	1	0	0	0	8
12	SHARP, Josh		0-0	0-0	0-0	0	2	2	1	0	0	0	0	0	10
13	ZYLSTRA, Brock		1-1	0-0	0-0	0	0	0	3	2	0	0	0	0	11
20	WINDER, Anson		0-1	0-0	0-0	0	0	0	0	0	0	0	0	0	6
23	CALVERT, Cory		0-2	0-1	0-0	0	2	2	1	0	1	1	0	0	10
42	HARWARD, Ian		0-0	0-0	0-0	0	0	0	1	0	0	0	1	0	2
	Team					1	1	2							
	Totals		24-62	2-12	14-18	12	28	40	22	64	11	14	3	8	200

FG % 1st Half: 13-31 41.9% 2nd half: 11-31 35.5% Game: 24-62 38.7% 3FG % 1st Half: 1-3 33.5% 2nd half: 1-9 11.1% Game: 2-12 16.7% FT % 1st Half: 4-5 80.0% 2nd half: 10-13 76.9% Game: 14-18 77.8%

Baylor 79 • 8-3

		Total	3-Ptr		Rel	ooun	ds							
##	Player	FG-FG	FG-FGA	FT-FTA	Off	Def	Tot	PF	TP	Α	TO	Blk	Stl	Min
34	Jefferson, Cory	5-10	0-0	3-5	4	12	16	2	13	0	1	0	1	33
21	Austin, Isaiah	5-15	1-3	3-5	4	6	10	4	14	2	3	5	0	32
05	Heslip, Brady	4-7	3-5	0-0	1	0	1	0	11	1	0	0	0	33
22	Walton, A.J.	4-6	2-3	0-0	0	3	3	2	10	4	2	0	2	24
55	Jackson, Pierre	4-11	1-3	7-10	0	3	3	2	16	9	3	0	4	34
01	Rose, L.J.	0-1	0-1	0-0	0	0	0	0	0	1	0	0	0	6
02	Gathers, Rico	3-6	0-0	1-3	2	1	3	4	7	0	1	1	0	14
04	Franklin, Gary	2-3	2-3	2-2	0	2	2	1	8	2	1	0	2	17
14	Bello, Deuce	0-1	0-0	0-0	0	1	1	0	0	0	0	0	0	4
20	Lowery, Logan	0-0	0-0	0-0	0	0	0	0	0	0	0	0	0	1
23	Neubert, Jacob	0-0	0-0	0-0	0	0	0	0	0	0	0	0	0	1
35	Prince, Taurean	0-0	0-0	0-0	0	0	0	0	0	0	0	0	0	1
	Team				2	1	3							
	Totals	27-60	9-18	16-25	13	29	42	15	79	19	11	6	9	200

FG % 1st Half: 12-29 41.4% 2nd half: 15-31 48.4% Game: 27-60 45.0% 3FG % 1st Half: 5-10 50.6% 2nd half: 4-8 50.0% Game: 9-18 50.0% FT % 1st Half: 11-17 64.7% 2nd half: 5-8 62.5% Game: 16-25 60.0%

Officials: Jimmy Casas, Daryl Gelinas, Casey McClellan Technical fouls: BYU-CUSICK, Craig. Baylor-Gathers, Rico. Attendance: 7239 Fouled Out: BYU #33 Austin 9:06

 Score by periods
 1st
 2nd
 Total

 BYU
 31
 33
 64

 Baylor
 40
 39
 79

Off 2nd Fast T/O Chance Break Bench 16 12 0 9 14 15 4 15

Last FG - BYU 2nd-01:08, BU 2nd-03:27. Largest lead - BYU by 11 1st-12:46, BU by 23 2nd-10:19. Score tied - 3 times. Lead changed - 2 times.

Official Basketball Box Score -- Game Totals -- Final Statistics Northern Arizona vs BYU

12/27/12 7:05 pm at Provo, Utah, Marriott Center

Northern Arizona 54 • 4-8, 1-1

			Total	3-Ptr											
##	Player		FG-FGA	FG-FGA	FT-FTA	Off	Def	Tot	PF	TP	Α	TO	Blk	Stl	Min
20	BEWERNICK, Gaellan	f	2-4	0-0	0-0	3	4	7	2	4	1	0	0	0	22
33	JACOBSEN, Max	f	3-6	0-0	0-0	1	1	2	1	6	0	2	0	2	21
11	ROGERS, Gabe	g	2-13	0-6	4-5	1	2	3	0	8	3	10	0	0	32
12	RUSSELL, DeWayne	g	4-14	1-3	0-0	0	0	0	3	9	1	4	0	1	27
21	SALDIVAR, Stallon	g	3-6	2-3	0-0	1	8	9	2	8	4	3	0	3	35
01	HAMILTON, Blake		0-1	0-1	0-0	0	0	0	0	0	0	0	0	0	0
02	DUNN, Michael		7-9	1-3	2-2	0	4	4	2	17	1	2	0	1	19
10	HEINE, Chris		0-0	0-0	0-0	0	0	0	0	0	0	0	0	1	2
23	FLORES, Luis		0-2	0-2	0-0	0	0	0	0	0	0	0	0	0	4
30	GOSAR, Bryce		0-0	0-0	0-0	0	0	0	0	0	0	1	0	0	2
34	MARTIN, Jordyn		0-1	0-0	0-1	0	4	4	5	0	0	2	1	0	22
42	EKANEM, Ephraim		1-4	0-0	0-2	0	8	8	0	2	0	0	1	2	14
	Team					3	1	4							
	Totals	7	22-60	4-18	6-10	9	32	41	15	54	10	24	2	10	200

FG % 1st Half: 9-30 30.0% 2nd half: 13-30 43.3% Game: 22-60 36.7% 3FG % 1st Half: 29-9 22.2% 2nd half: 2-9 22.2% Game: 4-18 22.2% FT% 1st Half: 3-3 10.00 2nd half: 3-7 42.9% Game: 6-10 60.2%

Total 3-Ptr

Deadball Rebounds

BYU 84 • 9-4, 0-0

##	Player		FG-FGA	FG-FGA	FT-FTA	Off	Def	Tot	PF	TP	Α	TO	Blk	Stl	Min
00	DAVIES, Brandon	f	13-16	0-1	1-1	1	9	10	2	27	1	2	1	3	26
12	SHARP, Josh	f	1-3	0-0	0-0	0	4	4	0	2	1	1	0	0	13
03	HAWS, Tyler	g	5-10	3-4	2-2	3	1	4	1	15	4	3	0	2	25
10	CARLINO, Matt	g	3-9	0-1	0-0	0	2	2	1	6	6	3	0	2	18
13	ZYLSTRA, Brock	g	2-4	0-1	2-3	2	2	4	1	6	2	0	1	3	19
01	DELGADO, Raul		4-7	3-5	0-0	0	0	0	0	11	2	0	2	1	17
02	CUSICK, Craig		0-3	0-3	0-0	0	2	2	2	0	0	1	0	2	13
05	AMBROSINO, Agustin		3-7	2-6	0-2	0	4	4	1	8	2	0	0	1	23
20	WINDER, Anson		0-2	0-2	1-2	0	3	3	2	1	2	1	0	1	17
23	CALVERT, Cory		1-4	0-2	1-3	1	0	1	0	3	0	1	0	0	12
33	AUSTIN, Nate		0-3	0-0	5-6	2	2	4	1	5	0	0	0	0	12
42	HARWARD, Ian		0-1	0-0	0-0	1	0	1	1	0	0	1	0	0	5
	Team					1	3	4							
	Totals		32-69	8-25	12-19	11	32	43	12	84	20	13	4	15	200

Rebounds

FG % 1st Half: 19-36 52.8% 2nd half: 13-33 39.4% Game: 32-69 46.4% 3FG % 1st Half: 4-12 33.3% 2nd half: 4-13 30.8% Game: 8-25 32.0% FT % 1st Half: 6-7 85.7% 2nd half: 6-12 50.0% Game: 12-19 63.2%

Official Basketball Box Score -- Game Totals -- Final Statistics

Deadball Rebounds 1

Officials: Michael Scyphers, Tony Padilla, Mark Cook Technical fouls: Northern Arizona-None. BYU-None. Attendance: 17342

Score by periods	1st	2nd	Total
Northern Arizona	23	31	54
BYU	48	36	84

Last FG - NAU 2nd-04:56, BYU 2nd-05:51. Largest lead - NAU by 2 1st-16:46, BYU by 38 2nd-10:16.

 In
 Off Paint
 2nd Fast
 Fast Break
 Bench Brech Bench 18
 6
 8
 6
 19

 40
 18
 11
 15
 28

Score tied - 1 time. Lead changed - 4 times.

Official Basketball Box Score -- Game Totals -- Final Statistics Virginia Tech vs BYU 12/29/12 12:05 pm at Salt Lake City, Utah, EnergySolutions

Virginia Tech 71 • 9-3, 0-0

		Total	3-Ptr		Rel	ooun	ids							
##	Player	FG-FGA	FG-FGA	FT-FTA	Off	Def	Tot	PF	TP	Α	TO	Blk	Stl	Min
01	Robert Brown *	5-12	0-4	3-4	0	5	5	3	13	1	2	0	1	28
04	Cadarian Raines *	0-2	0-0	0-6	2	3	5	4	0	0	1	0	1	22
11	Erick Green *	4-17	0-5	4-6	0	1	1	0	12	6	2	0	1	31
31	Jarell Eddie *	5-12	1-4	6-6	2	5	7	2	17	2	2	2	0	30
42	C.J. Barksdale *	1-1	0-0	0-0	0	0	0	1	2	0	1	1	0	8
02	Joey van Zegeren	3-4	0-0	1-4	3	1	4	4	7	0	3	1	2	18
05	Marcus Patrick	0-1	0-0	0-2	0	1	1	1	0	0	0	0	0	2
10	Marquis Rankin	0-2	0-2	2-2	0	0	0	2	2	0	0	0	0	14
14	Greg Donlon	0-0	0-0	1-2	0	0	0	0	1	0	0	0	0	2
22	Christian Beyer	4-6	0-0	1-2	6	5	11	2	9	2	3	0	0	23
24	Joey Racer	1-1	0-0	0-0	0	0	0	0	2	0	0	0	0	6
25	Will Johnston	1-5	1-5	3-4	0	1	1	0	6	0	1	0	1	16
	Team				4	0	4							
	Totals	24-63	2-20	21-38	17	22	39	19	71	11	15	4	6	200

FG % 1st Half: 10-33 30.3% 2nd half: 14-30 46.7% Game: 24-63 38.1% 3FG % 1st Half: 1-8 12.5% 2nd half: 1-12 8.3% Game: 2-20 10.0% FT % 1st Half: 10-19 5.2.6% 2nd half: 11-19 57.9% Game: 21-38 55.3%

Total 3-Ptr

BYU 97 • 9-4, 0-0

##	Player		FG-FGA	FG-FGA	FT-FTA	Off	Def	Tot	PF	TP	Α	то	Blk	Stl	Min
00	DAVIES, Brandon	*	5-7	0-0	7-9	1	3	4	2	17	4	3	0	1	25
03	HAWS, Tyler	*	14-25	6-8	8-9	0	3	3	2	42	1	1	0	2	35
10	CARLINO, Matt	*	3-7	0-1	3-4	2	2	4	3	9	2	2	0	1	20
12	SHARP, Josh	*	3-5	0-1	4-5	1	2	3	2	10	1	0	0	0	24
13	ZYLSTRA, Brock	*	1-5	0-2	0-0	2	2	4	1	2	4	1	0	0	17
01	DELGADO, Raul		2-4	1-3	0-0	1	2	3	3	5	0	1	0	1	17
02	CUSICK, Craig		0-2	0-2	0-0	0	2	2	1	0	3	1	0	0	12
05	AMBROSINO, Agustin		0-2	0-1	0-0	1	0	1	1	0	0	1	0	0	5
20	WINDER, Anson		0-1	0-0	0-0	0	1	1	2	0	1	1	0	0	4
23	CALVERT, Cory		1-2	0-0	2-2	1	2	3	2	4	2	2	0	1	16
33	AUSTIN, Nate		3-7	0-1	0-0	3	5	8	5	6	0	1	0	0	17
42	HARWARD, Ian		1-4	0-0	0-0	2	3	5	1	2	0	3	0	0	8
	Team					6	1	7							
	Totals		33-71	7-19	24-29	20	28	48	25	97	18	17	0	6	200

Rebounds

FG % 1st Half: 18-30 60.0% 2nd half: 15-41 36.6% Game: 33-71 46.5% 3FG % 1st Half: 7-14 50.0% 2nd half: 0-5 0.0% Game: 7-19 36.8% FT % 1st Half: 13-16 81.3% 2nd half: 11-13 84.6% Game: 42-29 82.8%

Deadball Rebounds

Officials: Tommy Nunez, Jimmy Casas, Horace Shields Technical fouls: Virginia Tech-TEAM. BYU-None. Attendance: 15684

Score by periods	1st	2nd	Total
Virginia Tech	31	40	71
BYU	56	41	97

Last FG - VT 2nd-00:06, BYU 2nd-02:00. Largest lead - VT None, BYU by 32 2nd-15:21.

Points Paint VT 30 BYU 40 Off 2nd Fast T/O Chance Break Bench 10 10 6 27 14 18 7 17 Score tied - 0 times. Lead changed - 0 times.

Official Basketball Box Score -- Game Totals -- Final Statistics

Loyola Marymount vs BYU 1/3/13 7:05 pm at Provo, Utah, Marriott Center Loyola Marymount 51 ● 7-7, 0-1 WCC

		Total	3-Ptr		Reb	ooun	ds							
##	Player	FG-FGA	FG-FGA	FT-FTA	Off	Def	Tot	PF	TP	Α	TO	Blk	Stl	Min
03	IRELAND, Anthony *	4-13	1-4	0-0	2	1	3	4	9	2	3	0	1	32
05	HAMILTON, Ashley *	5-15	3-4	3-3	3	1	4	1	16	2	4	0	1	34
15	OSBORNE, Alex *	1-4	0-0	0-0	2	1	3	3	2	0	0	1	2	19
23	FLINT, Chase *	0-0	0-5	0-0	1	6	7	1	0	2	2	0	0	29
24	EGBEYEMI, Ayodeji *	2-7	1-4	0-0	0	6	6	2	5	3	0	3	0	30
00	WALKER, Taylor	1-1	0-0	1-1	0	0	0	1	3	0	0	0	0	3
01	ENGLISH, Bruce	3-9	1-4	1-2	1	0	1	2	8	0	4	0	0	15
11	STOVER, Nick	2-6	0-1	0-1	0	0	0	0	4	0	0	0	0	10
21	DREXLER, Adam	0-0	0-0	0-0	0	0	0	0	0	0	1	0	0	2
22	OKONJI, Godwin	2-2	0-0	0-0	0	1	1	1	4	1	1	0	0	24
42	MORNAR, Marin	0-0	0-0	0-0	0	1	1	0	0	0	1	0	0	2
	Team				1	1	2							
	Totals	20-65	6-22	5-7	10	18	28	15	51	10	16	4	4	200

FG % 1st Half: 8-34 23.5% 2nd half: 12-31 38.7% Game: 20-65 30.8% 3FG % 1st Half: 3-12 25.0% 2nd half: 3-10 30.0% Game: 6-22 27.3% FT % 1st Half: 1-1 100.0 2nd half: 4-6 66.7% Game: 5-7 71.4%

BYU 92 • 11-4, 1-0 WCC

			Total	3-Ptr		Reb	ooun	ds							
##	Player		FG-FGA	FG-FGA	FT-FTA	Off	Def	Tot	PF	TP	Α	то	Blk	Stl	Min
00	DAVIES, Brandon	*	4-6	0-0	4-6	0	9	9	1	12	3	1	1	0	30
03	HAWS, Tyler	*	6-13	2-4	6-6	3	6	9	0	20	1	1	0	1	31
10	CARLINO, Matt	*	7-15	4-8	3-5	1	4	5	0	21	5	4	0	4	33
12	SHARP, Josh	*	3-5	0-0	1-2	8	4	12	1	7	2	2	0	2	27
13	ZYLSTRA, Brock	*	1-5	0-3	2-2	0	3	3	2	4	0	2	0	0	13
01	DELGADO, Raul		2-6	1-4	2-2	1	0	1	4	7	0	2	0	1	9
02	CUSICK, Craig		2-3	2-2	0-0	1	3	4	1	6	2	1	0	0	18
05	AMBROSINO, Agustin		2-3	1-1	0-0	1	3	4	1	5	1	1	0	1	9
20	WINDER, Anson		2-2	0-0	0-1	0	0	0	0	4	0	0	0	2	4
23	CALVERT, Cory		1-1	0-0	0-0	0	0	0	0	2	1	0	0	0	3
33	AUSTIN, Nate		1-4	0-1	0-0	3	4	7	1	2	1	0	0	0	17
42	HARWARD, Ian		0-0	0-0	0-0	0	0	0	2	0	0	0	0	1	4
44	KAUFUSI, Bronson		1-1	0-0	0-0	0	0	0	0	2	0	0	0	1	2
	Team					0	1	1							
	Totals		32-64	10-23	18-24	18	37	55	13	92	16	14	1	13	200

FG % 1st Half: 13-30 43.3% 2nd half: 19-34 55.9% Game: 32-64 50.0% 3FG % 1st Half: 5-13 38.5% 2nd half: 5-10 50.0% Game: 10-23 43.5% FT % 1st Half: 4-7 57.1% 2nd half: 14-17 82.4% Game: 18-24 75.0%

Officials: Kevin Brill, Ken Ditty, Deldre Carr Technical fouls: Loyola Marymount-None. BYU-None. Attendance: 18160

Score by periods	1st	2nd	Total
Loyola Marymount	20	31	51
BYU	35	57	92

Last FG - LMU 2nd-00:02, BYU 2nd-00:06. Largest lead - LMU by 6 1st-13:54, BYU by 44 2nd-00:06.

| In Off 2nd Fast | Points | Paint | T/O | Chance Break | Bench | LMU | 18 | 8 | 2 | 4 | 19 | BYU | 36 | 19 | 9 | 12 | 28 |

Score tied - 2 times. Lead changed - 3 times.

BYU vs San Francisco Dons 01/05/13 7:05 pm at San Francisco, CA (Memorial Gymnasium)

BYU 80 • 12-4 (2-0)

ы	0 80 4 12-4 (2-0)														
			Total	3-Ptr		Rel	ooun	ds							
##	Player		FG-FGA	FG-FGA	FT-FTA	Off	Def	Tot	PF	TP	Α	TO	Blk	Stl	Min
00	DAVIES, Brandon	*	2-8	0-1	2-3	1	1	2	5	6	3	3	0	0	17
03	HAWS, Tyler	*	9-20	1-2	3-6	0	4	4	1	22	1	1	0	0	37
10	CARLINO, Matt	*	8-15	2-6	4-6	1	6	7	2	22	4	1	0	5	38
12	SHARP, Josh	*	3-4	0-0	0-1	4	6	10	1	6	0	2	0	0	35
13	ZYLSTRA, Brock	*	6-8	3-4	1-2	1	6	7	2	16	1	1	1	2	34
01	DELGADO, Raul		0-1	0-1	0-0	0	0	0	0	0	1	0	0	0	6
02	CUSICK, Craig		1-3	1-3	1-2	0	4	4	1	4	0	0	0	0	17
20	WINDER, Anson		0-0	0-0	0-0	1	0	1	1	0	0	1	0	0	1
33	AUSTIN, Nate		1-3	0-1	0-0	1	1	2	1	2	0	0	0	0	10
42	HARWARD, Ian		0-0	0-0	0-0	0	0	0	2	0	0	0	0	0	1
44	KAUFUSI, Bronson		1-1	0-0	0-0	1	0	1	0	2	0	0	0	0	4
	Team					0	0	0							
	Totals		31-63	7-18	11-20	10	28	38	16	80	10	9	1	7	200

FG % 1st Half: 14-32 43.8% 2nd half: 17-31 54.8% Game: 31-63 49.2% 3FG % 1st Half: 5-11 45.5% 2nd half: 2-7 28.6% Game: 7-18 38.9% FT % 1st Half: 4-6 66.7% 2nd half: 7-14 50.0% Game: 11-20 55.0%

San Francisco Dons 76 ● 8-7 (0-2)

			Total	3-PLF		Rei	Journ	us .							
##	Player		FG-FGA	FG-FGA	FT-FTA	Off	Def	Tot	PF	TP	Α	TO	Blk	Stl	Min
10	ADAMS, Chris	*	3-6	3-6	0-0	0	1	1	1	9	0	0	0	0	29
15	XU, Tao	*	1-4	0-0	0-0	0	1	1	4	2	0	2	0	0	13
25	DICKERSON, Cole	*	8-13	3-4	3-6	3	6	9	3	22	2	3	0	1	36
32	DERKSEN, Tim	*	3-7	1-4	2-4	0	7	7	3	9	3	3	0	0	35
45	DOOLIN, Cody	*	8-13	2-4	4-5	0	4	4	2	22	10	4	0	1	38
03	CHRISTIANSEN, Matt		1-3	0-0	0-0	0	1	1	2	2	0	1	0	0	13
11	HOFFMANN, Gavin		0-0	0-0	0-0	0	0	0	1	0	0	0	0	0	1
12	HOLMES, Avry		1-4	1-2	0-0	1	2	3	2	3	0	1	0	1	17
23	TOLLEFSEN, Mark		3-6	1-4	0-0	0	5	5	1	7	0	0	0	0	18
31	ROGERS, Frank		0-0	0-0	0-0	0	0	0	0	0	0	0	0	0	0+
	Team					0	3	3							
	Totals		28-56	11-24	9-15	4	30	34	19	76	15	14	0	3	200

Doboundo

FG % 1st Half: 16-26 61.5% 2nd half: 12-30 40.0% Game: 28-56 50.0% 3FG % 1st Half: 9-13 69.2% 2nd half: 2-11 18.2% Game: 11-24 45.8% FT % 1st Half: 5-7 71.4% 2nd half: 4-8 50.0% Game: 9-15 60.0%

Deadball Rebounds 1

Officials: Tony Padilla, Deron White, Horace Shields Technical fouls: BYU-None. San Francisco Dons-None. Attendance: 2123

1	Score by periods	1st	2nd	Total
ı	BYU	37	43	80
ı	San Francisco Dons	46	30	76

Last FG - BYU 2nd-01:51, USF 2nd-00:25. Largest lead - BYU by 6 2nd-01:51, USF by 14 1st-03:30.

Off 2nd Fast T/O Chance Break Bench 19 12 2 8 13 3 0 12

Score tied - 0 times. Lead changed - 6 times.

Official Basketball Box Score -- Game Totals -- Final Statistics Pepperdine vs BYU

01/10/13 7:05 pm at Provo, Utah, Marriott Center

Pepperdine 51 • 9-7, 1-2

			Total	3-Ptr		Rel	boun	ıds ˌ							
##	Player		FG-FGA	FG-FGA	FT-FTA	Off	Def	Tot	PF	TP	Α	TO	Blk	Stl	Min
00	JACKSON, Lorne	*	3-8	1-5	1-2	0	0	0	2	8	0	3	0	0	21
01	BAKER, Jordan	*	7-12	2-3	4-4	1	4	5	2	20	3	6	0	0	33
05	DAVIS, Stacy	*	2-6	0-0	0-0	0	8	8	0	4	0	0	0	1	30
45	RAINES, Jett	*	1-3	0-0	0-0	0	4	4	2	2	0	3	0	0	24
55	MAEHLEN, Jan	*	1-1	0-0	0-0	2	2	4	3	2	0	0	0	0	13
11	RUSSELL, Atif		0-1	0-0	1-4	0	0	0	3	1	1	0	0	0	6
13	MILLS, Austin		1-7	1-5	1-2	0	1	1	1	4	2	1	0	0	25
31	SKOUEN, Nikolas		2-4	2-4	0-0	2	1	3	1	6	1	3	0	2	21
34	OCHENJE, Manny		1-2	0-0	0-0	0	0	0	2	2	0	0	0	0	5
50	DE FREITAS, Moriba		1-4	0-0	0-0	1	3	4	2	2	0	0	1	0	22
	Team					1	3	4							
	Totals		19-48	6-17	7-12	7	26	33	18	51	7	16	1	3	200

FG % 1st Half: 13-26 50.0% 2nd half: 6-22 27.3% Game: 19-48 39.6% 3FG % 1st Half: 5-9 55.6% 2nd half: 1-8 12.5% Game: 6-17 35.3% FT % 1st Half: 4-4 100.0 2nd half: 3-8 37.5% Game: 7-12 58.3% Deadball Rebounds

BYU 76 • 13-4, 3-0

			Total	3-Ptr		Rei	ooun	ıds į							
##	Player		FG-FGA	FG-FGA	FT-FTA	Off	Def	Tot	PF	TP	Α	TO	Blk	Stl	Min
00	DAVIES, Brandon	*	6-13	0-0	7-9	4	5	9	2	19	2	1	1	2	33
03	HAWS, Tyler	*	8-14	1-3	7-7	1	1	2	0	24	1	1	0	2	30
10	CARLINO, Matt	*	4-8	3-4	2-3	0	4	4	2	13	4	0	0	2	25
12	SHARP, Josh	*	0-3	0-0	0-0	4	1	5	0	0	0	0	0	0	19
13	ZYLSTRA, Brock	*	2-7	0-4	1-2	0	4	4	2	5	6	1	0	3	27
01	DELGADO, Raul		0-2	0-2	0-0	0	0	0	1	0	0	1	0	0	5
02	CUSICK, Craig		4-6	0-1	0-0	0	2	2	3	8	2	0	0	2	20
05	AMBROSINO, Agustin		1-3	1-1	0-0	2	3	5	0	3	0	1	0	0	10
20	WINDER, Anson		1-2	0-0	0-0	0	0	0	0	2	0	0	0	1	5
23	CALVERT, Cory		0-2	0-2	0-0	0	1	1	0	0	1	0	0	0	6
33	AUSTIN, Nate		1-3	0-0	0-1	2	4	6	3	2	2	1	0	0	15
44	KAUFUSI, Bronson		0-0	0-0	0-0	0	0	0	1	0	0	0	0	1	5
_	Team					1	0	1							
	Totals		27-63	5-17	17-22	14	25	39	14	76	18	6	1	13	200

FG % 1st Half: 9-32 28.1% 2nd half: 18-31 58.1% Game: 27-63 42.9% 3FG % 1st Half: 2-11 18.2% 2nd half: 3-6 50.0% Game: 5-17 29.4% FT % 1st Half: 10-12 83.3% 2nd half: 7-10 70.0% Game: 17-22 77.3%

Officials: Michael Eggers, Brett Nansel, Jimmy Casas Technical fouls: Pepperdine-None. BYU-None. Attendance: 14888

Score by periods	1st	2nd	Total
Pepperdine	35	16	51
BYU	30	46	76

Last FG - PEP 2nd-02:41, BYU 2nd-01:37. Largest lead - PEP by 9 1st-04:44, BYU by 25 2nd-01:37.

	In	Off	2nd	Fast	
Points	Paint	T/O	Chance	Break	Bench
PEP	22	2	10	0	15
BYU	26	23	14	16	15

Score tied - 1 time. Lead changed - 5 times.

Official Basketball Box Score -- Game Totals -- Final Statistics BYU vs Santa Clara 01/12/13 1:30 pm at Santa Clara, Calif.

BYU 82 • 14-4, 4-0 WCC

			Total	3-Ptr		Reb	ooun	ds							
##	Player		FG-FGA	FG-FGA	FT-FTA	Off	Def	Tot	PF	TP	Α	TO	Blk	Stl	Min
00	DAVIES, Brandon	f	4-8	0-0	5-8	0	8	8	2	13	2	7	1	2	33
12	SHARP, Josh	f	2-5	1-1	0-0	3	2	5	1	5	2	1	0	2	33
03	HAWS, Tyler	g	10-14	1-2	3-4	2	3	5	2	24	1	2	0	3	35
10	CARLINO, Matt	g	5-14	1-4	2-2	2	3	5	2	13	8	0	0	3	35
13	ZYLSTRA, Brock	g	6-8	3-4	0-0	0	2	2	4	15	3	0	0	0	23
01	DELGADO, Raul		0-0	0-0	0-0	0	0	0	0	0	0	0	0	0	0+
02	CUSICK, Craig		0-0	0-0	0-0	0	1	1	0	0	0	0	0	0	8
05	AMBROSINO, Agustin		0-0	0-0	0-0	0	0	0	1	0	0	1	0	0	5
20	WINDER, Anson		2-5	0-0	6-8	1	3	4	2	10	0	0	1	1	14
33	AUSTIN, Nate		1-2	0-1	0-0	1	3	4	1	2	2	0	0	1	13
42	HARWARD, Ian		0-0	0-0	0-0	0	0	0	0	0	0	0	0	0	0+
44	KAUFUSI, Bronson		0-0	0-0	0-0	0	0	0	0	0	0	0	0	0	1
	Team					3	0	3							
	Totals		30-56	6-12	16-22	12	25	37	15	82	18	11	2	12	200

FG % 1st Half: 17-32 53.1% 2nd half: 13-24 54.2% Game: 30-56 53.6% 3FG % 1st Half: 4-8 50.0% 2nd half: 2-4 50.0% Game: 6-12 50.0% FT % 1st Half: 3-4 75.0% 2nd half: 13-18 72.2% Game: 16-22 72.7%

Santa Clara 64 • 12-6, 1-3 WCC

Ju	11ta Clara 0-7 - 12 0, 1	•													
			Total	3-Ptr		Rel	ooun	ds							
##	Player		FG-FGA	FG-FGA	FT-FTA	Off	Def	Tot	PF	TP	Α	TO	Blk	Stl	Min
15	TRASOLINI, Marc	f	8-12	0-1	1-1	6	8	14	3	17	0	3	1	1	32
42	COWELS, Raymond III	f	5-13	4-7	0-0	4	4	8	4	14	1	1	0	4	26
35	GARRETT, Robert	С	0-2	0-0	0-0	1	1	2	3	0	0	0	1	1	13
00	ROQUEMORE, Evan	g	1-10	0-4	1-4	0	0	0	2	3	8	4	1	0	33
21	FOSTER, Kevin	g	9-19	3-8	1-2	0	1	1	1	22	3	4	1	1	38
03	CLARK, Brandon		0-2	0-1	0-0	0	2	2	0	0	3	2	1	1	18
20	JOHNSON, Denzel		0-0	0-0	0-0	0	0	0	0	0	0	0	0	0	2
24	CLARKE, Julian		0-1	0-1	0-0	0	0	0	0	0	0	0	0	0	4
25	McARTHUR, John		0-0	0-0	0-0	3	0	3	4	0	0	0	1	0	8
31	HARRISON, Niyi		0-1	0-0	3-4	0	2	2	1	3	0	1	1	1	15
44	ATANGA, Yannick		2-5	0-0	1-4	3	1	4	2	5	0	0	0	0	11
	Team					2	0	2							
	Totals		25-65	7-22	7-15	19	19	38	20	64	15	15	7	q	200

FG % 1st Half: 12-29 41.4% 2nd half: 13-36 36.1% Game: 25-65 38.5% 3FG % 1st Half: 4-10 40.0% 2nd half: 3-12 25.0% Game: 7-22 31.8% FT% 1st Half: 4-6 67.7% 2nd half: 3-9 33.3% Game: 7-15 46.7% Deadball Rebounds 4,1

Officials: Frank Harvey, Glen Mayberry, Jeff Ketchu Technical fouls: BYU-None. Santa Clara-None. Attendance: 2853 Kevin Foster broke the WCC record for career threes made at 10:44, 1st H

Score by periods	1st	2nd	Total
BYU	41	41	82
Santa Clara	32	32	64

| In Off 2nd Fast | Points | Points | Points | Points | T/O | Chance Break | Bench | BYU | 36 | 18 | 14 | 4 | 12 | SCU | 26 | 10 | 9 | 0 | 8 |

Last FG - BYU 2nd-03:02, SCU 2nd-00:18. Largest lead - BYU by 21 2nd-00:47, SCU by 2 1st-18:37.

Score tied - 4 times. Lead changed - 5 times.

Official Basketball Box Score -- Game Totals -- Final Statistics Saint Mary's vs BYU 01/16/13 9:05 pm at Provo, Utah, Marriott Center

Total 3-Ptr

Saint Mary's 70 • 14-4, 3-1

			Total	J-Ft1		IVE	Journ	ius ,							
##	Player		FG-FGA	FG-FGA	FT-FTA	Off	Def	Tot	PF	TP	Α	TO	Blk	Stl	Min
00	WALDOW, Brad	*	1-3	0-0	2-2	5	2	7	3	4	1	4	1	0	20
01	PAGE, Jorden	*	0-2	0-2	0-0	0	0	0	1	0	0	0	0	0	3
03	YOUNG, Mitchell	*	5-8	0-0	0-0	1	6	7	1	10	2	1	1	0	25
04	DELLAVEDOVA, Matthe	*	6-16	3-8	3-4	0	2	2	4	18	8	1	0	2	36
14	HOLT, Stephen	*	8-16	5-9	1-3	1	4	5	2	22	1	0	0	0	38
05	ROWLEY, Kyle		0-0	0-0	0-0	0	0	0	0	0	0	0	0	0	5
12	GIUSTI, Jordan		0-3	0-1	0-0	1	2	3	2	0	1	0	1	2	14
15	LEVESQUE, Beau		0-2	0-0	1-2	1	0	1	2	1	2	2	0	0	21
33	HODGSON, Matt		0-1	0-0	2-2	0	1	1	2	2	0	0	0	0	11
35	WALKER III, James		5-9	2-5	1-2	3	4	7	0	13	0	2	0	2	27
	Team					2	1	3							
	Totals		25-60	10-25	10-15	14	22	36	17	70	15	10	3	6	200

Rehounds

FG % 1st Half: 11-31 35.5% 2nd half: 14-29 48.3% Game: 25-60 41.7% 3FG % 1st Half: 3-14 21.4% 2nd half: 7-11 63.6% Game: 10-25 40.0% FT % 1st Half: 2-2 10.00 2nd half: 8-13 61.5% Game: 10-15 66.7%

BYU 69 • 14-5, 4-1

ъ.	0 05 4 14 5, 4 1														
			Total	3-Ptr		Rel	boun	ds							
##	Player		FG-FGA	FG-FGA	FT-FTA	Off	Def	Tot	PF	TP	Α	TO	Blk	Stl	Min
00	DAVIES, Brandon	*	6-14	0-1	0-0	0	0	0	5	12	2	2	1	0	24
03	HAWS, Tyler	*	8-16	0-2	7-8	1	6	7	2	23	1	1	0	1	38
10	CARLINO, Matt	*	6-12	2-4	2-3	0	4	4	2	16	5	6	0	0	34
12	SHARP, Josh	*	1-1	1-1	0-0	1	1	2	2	3	2	0	0	1	18
13	ZYLSTRA, Brock	*	2-2	2-2	0-0	0	4	4	0	6	3	2	1	0	33
02	CUSICK, Craig		0-0	0-0	0-0	0	1	1	0	0	3	0	0	0	11
05	AMBROSINO, Agustin		0-1	0-1	0-0	0	0	0	0	0	0	0	0	0	1
20	WINDER, Anson		1-1	1-1	0-0	0	4	4	1	3	1	0	0	0	14
33	AUSTIN, Nate		3-4	0-1	0-1	2	2	4	2	6	1	0	1	0	27
	Team					1	2	3							
	Totals		27-51	6-13	9-12	-5	24	29	14	69	18	11	3	2	200

FG % 1st Half: 15-28 53.6% 2nd half: 12-23 52.2% Game: 27-51 52.9% 3FG % 1st Half: 3-7 42.9% 2nd half: 3-6 50.0% Game: 6-13 46.2% FT % 1st Half: 1-3 33.3% 2nd half: 8-9 88.9% Game: 9-12 75.0% Deadball Rebounds

Officials: Michael Irving, Richard Cartmell, Michael Scyphers Technical fouls: Saint Mary's-None. BYU-None. Attendance: 14857

7 4	2	
/ 4	· >	70
4 3	5	69
	4 3	4 35

Last FG - SMC 2nd-00:00, BYU 2nd-00:02. Largest lead - SMC by 6 2nd-12:19, BYU by 16 1st-12:36.

Points	In Paint	Off T/O	2nd Chance	Fast Break	Bench
SMC	22	13	4	4	16
BYU	20	7	10	8	9

Official Basketball Box Score -- Game Totals -- Final Statistics San Diego vs BYU 01/19/13 7:05 pm at Provo, Utah, Marriott Center

San Diego 57 • 11-9, 4-1

		. 1	Total	3-Ptr		Rel	ooun	ds							
##	Player	FC	G-FGA	FG-FGA	FT-FTA	Off	Def	Tot	PF	TP	Α	TO	Blk	Stl	Min
00	ANDERSON, Chris	*	3-4	0-0	7-12	0	4	4	2	13	7	2	0	2	32
01	DEE, Johnny	* !	5-13	5-10	0-0	0	5	5	3	15	1	0	0	0	33
05	MANRESA, Chris	k	3-7	0-0	1-2	0	6	6	0	7	1	1	2	0	19
25	FAJEMISIN, Simi	*	1-2	0-0	3-4	2	2	4	3	5	1	3	0	0	18
32	RANCIFER, Ken	k	3-8	2-5	0-0	1	1	2	5	8	1	3	0	0	23
02	DAVIS, Mike		2-5	0-2	0-0	0	0	0	0	4	0	0	0	0	17
13	STACKHOUSE, Keith		0-0	0-0	0-0	0	0	0	0	0	0	1	0	0	4
20	MILES, Cameron		0-4	0-0	0-0	0	1	1	0	0	1	1	0	0	15
23	GUIDRY, Trey		0-1	0-0	0-0	0	0	0	0	0	0	0	0	0	3
31	SINIS, John		0-3	0-2	0-0	0	1	1	0	0	0	0	0	1	10
33	KOK, Jito		0-0	0-0	3-5	0	3	3	2	3	0	1	4	0	18
40	KRAMER, Dennis		1-2	0-1	0-0	0	1	1	3	2	0	1	0	0	8
	Team					0	2	2							
	Totals	1	18-49	7-20	14-23	3	26	29	18	57	12	13	6	3	200

FG % 1st Half: 9-25 36.0% 2nd half: 9-24 37.5% Game: 18-49 36.7% 3FG % 1st Half: 5-7 71.4% 2nd half: 2-13 15.4% Game: 7-20 35.0% FT% 1st Half: 8-11 72.7% 2nd half: 6-12 50.0% Game: 14-23 60.9%

Deadball Rebounds

Deadball Rebounds 1

BYU 74 • 15-5, 5-1

		Total	3-PLF		Rei	Jouri	us .							
##	Player	FG-FGA	FG-FGA	FT-FTA	Off	Def	Tot	PF	TP	Α	TO	Blk	Stl	Min
00	DAVIES, Brandon *	7-12	0-0	3-4	1	6	7	4	17	0	2	0	2	21
03	HAWS, Tyler *	8-20	0-3	9-9	1	1	2	0	25	1	2	0	0	34
10	CARLINO, Matt *	5-14	1-6	0-1	0	3	3	1	11	6	0	0	3	29
12	SHARP, Josh *	1-1	0-0	1-2	0	1	1	4	3	1	0	0	0	10
13	ZYLSTRA, Brock *	4-8	1-4	1-2	2	5	7	0	10	4	2	0	2	29
01	DELGADO, Raul	0-0	0-0	0-0	0	0	0	0	0	0	0	0	0	2
02	CUSICK, Craig	1-1	0-0	0-0	0	1	1	0	2	3	0	0	0	15
05	AMBROSINO, Agustin	0-0	0-0	0-0	0	2	2	1	0	0	0	0	0	6
20	WINDER, Anson	2-2	1-1	1-1	1	1	2	3	6	0	1	0	1	10
23	CALVERT, Cory	0-0	0-0	0-0	0	0	0	0	0	0	1	0	0	3
33	AUSTIN, Nate	0-2	0-0	0-0	2	7	9	4	0	1	1	2	1	32
42	HARWARD, Ian	0-1	0-0	0-0	0	0	0	1	0	0	0	0	0	2
44	KAUFUSI, Bronson	0-1	0-0	0-0	1	4	5	0	0	0	1	0	0	7
	Team				3	2	5							
	Totals	28-62	3-14	15-19	11	33	44	18	74	16	10	2	9	200

FG % 1st Half: 16-33 48.5% 2nd half: 12-29 41.4% Game: 28-62 45.2% 3FG % 1st Half: 1-7 14.3% 2nd half: 2-7 28.6% Game: 3-14 21.4% FT % 1st Half: 10-12 83.3% 2nd half: 5-7 71.4% Game: 15-19 78.9%

Officials: Dennis Flannery Jr., Sam Haddad, Klaus Endrissat Technical fouls: San Diego-RANCIFER, Ken; TEAM. BYU-None. Attendance: 17281

Score by periods	1st	2nd	Total
San Diego	31	26	57
BYU	43	31	74

Last FG - USD 2nd-02:21, BYU 2nd-02:54. Largest lead - USD by 5 1st-18:37, BYU by 19 1st-04:37.

Points Paint T/O Chance Break Bench USD 18 0 3 2 9 BYU 32 17 11 16 8

Official Basketball Box Score -- Game Totals -- Final Statistics BYU COUGARS vs GONZAGA BULLDOGS 01/24/13 8:00 pm at McCARTHEY ATHLEIC CENTER - SPOKANE, WA

BYU COUGARS 63 • 15-6; 5-2

			Total	3-Ptr		Rel	ooun	ds							
##	Player		FG-FGA	FG-FGA	FT-FTA	Off	Def	Tot	PF	TP	Α	TO	Blk	Stl	Min
00	DAVIES, Brandon	f	5-13	0-0	4-5	3	3	6	4	14	0	4	0	3	29
12	SHARP, Josh	f	5-6	0-1	4-6	0	1	1	4	14	0	0	0	0	18
03	HAWS, Tyler	g	0-9	0-1	1-2	1	3	4	2	1	0	2	0	1	33
10	CARLINO, Matt	g	4-11	1-7	2-2	0	1	1	2	11	4	4	0	4	32
13	ZYLSTRA, Brock	g	1-6	1-2	3-3	1	3	4	2	6	1	1	0	1	20
01	DELGADO, Raul		0-0	0-0	0-0	0	0	0	0	0	0	0	0	0	1
02	CUSICK, Craig		0-1	0-0	2-2	0	0	0	1	2	2	0	0	1	16
05	AMBROSINO, Agustin		0-0	0-0	0-0	0	0	0	0	0	0	0	0	0	1
20	WINDER, Anson		2-8	1-4	1-2	1	0	1	2	6	2	0	0	2	18
33	AUSTIN, Nate		4-5	1-2	0-0	5	0	5	3	9	0	2	3	2	27
44	KAUFUSI, Bronson		0-0	0-0	0-0	0	1	1	0	0	0	0	1	0	5
	Team					3	3	6				1			
	Totals		21-59	4-17	17-22	14	15	29	20	63	9	14	4	14	200

FG % 1st Half: 8-31 25.8% 2nd half: 13-28 46.4% Game: 21-59 35.6% 3FG % 1st Half: 1-10 10.0% 2nd half: 3-7 42.9% Game: 4-17 23.5% FT % 1st Half: 4-5 80.0% 2nd half: 13-17 75.5% Game: 17-22 73.5%

Deadball Rebounds

GONZAGA BULLDOGS 83 • 18-2; 5-0

			Total	3-Ptr		Ret	ooun	ıds							
##	Player		FG-FGA	FG-FGA	FT-FTA	Off	Def	Tot	PF	TP	Α	TO	Blk	Stl	Min
13	OLYNYK, Kelly	f	9-9	0-0	8-8	1	8	9	0	26	5	3	1	1	31
20	HARRIS, Elias	f	8-11	0-1	9-13	4	6	10	2	25	1	1	2	1	33
04	PANGOS, Kevin	g	4-9	4-8	0-0	1	2	3	4	12	2	4	0	3	38
05	BELL JR., Gary	g	2-10	1-6	0-0	0	2	2	3	5	4	5	0	1	27
30	HART, Mike	g	2-2	1-1	0-0	0	3	3	2	5	2	1	0	0	18
03	DRANGINIS, Kyle		0-0	0-0	0-0	0	0	0	0	0	0	1	0	1	5
10	EDI, Guy Landry		1-1	0-0	0-0	1	0	1	1	2	0	1	0	0	3
11	STOCKTON, David		1-1	0-0	2-2	0	0	0	3	4	3	1	0	2	18
24	KARNOWSKI, Przemek		1-3	0-0	0-0	0	1	1	1	2	0	1	0	0	6
35	DOWER, Sam		0-2	0-0	0-0	2	1	3	2	0	0	1	2	0	10
43	BARHAM, Drew		1-3	0-2	0-0	0	1	1	0	2	0	0	0	0	11
	Team					1	3	4							
	Totals		29-51	6-18	19-23	10	27	37	18	83	17	19	5	9	200

FG % 1st Half: 15-29 51.7% 2nd half: 14-22 63.6% Game: 29-51 56.9% 3FG % 1st Half: 2-9 22.2% 2nd half: 4-9 44.4% Game: 6-18 33.3% FT % 1st Half: 8-10 80.0% 2nd half: 11-13 84.6% Game: 19-23 82.6%

Officials: Michael Reed, Michael Scyphers, Jimmy Casas Technical fouls: BYU COUGARS-SHARP, Josh. GONZAGA BULLDOGS-None. Attendance: 6000

Score by periods	1st	2nd	Total
BYU COUGARS	21	42	63
GONZAGA BULLDOGS	40	43	83

Last FG - BYU 2nd-02:59, GON 2nd-00:26. Largest lead - BYU None, GON by 23 2nd-19:36.

Score tied - 0 times. Lead changed - 0 times.

Official Basketball Box Score -- Game Totals -- Final Statistics BYU vs Portland 01/26/13 7:30 PM at Portland, Ore. (Chiles Center)

BYU 85 • 16-6, 6-2 WCC

			Total	3-Ptr		Rel	ooun	ds							
##	Player		FG-FGA	FG-FGA	FT-FTA	Off	Def	Tot	PF	TP	Α	TO	Blk	Stl	Min
00	DAVIES, Brandon	f	7-14	0-0	6-11	3	8	11	3	20	1	3	1	2	34
12	SHARP, Josh	f	3-4	0-0	0-0	4	1	5	3	6	2	1	0	0	27
03	HAWS, Tyler	g	5-14	2-4	7-10	1	2	3	3	19	2	2	0	3	35
10	CARLINO, Matt	g	10-17	2-2	2-3	1	1	2	1	24	6	2	0	4	37
13	ZYLSTRA, Brock	g	2-6	1-4	0-0	0	3	3	5	5	3	2	0	2	24
02	CUSICK, Craig		1-1	1-1	0-0	0	1	1	2	3	1	0	0	0	12
05	AMBROSINO, Agustin		0-0	0-0	0-0	0	0	0	0	0	0	0	0	0	1
20	WINDER, Anson		2-3	0-1	2-3	1	2	3	2	6	1	1	0	1	15
33	AUSTIN, Nate		1-1	0-0	0-0	0	2	2	5	2	0	0	2	0	15
	Team					0	0	0							
	Totals		31-60	6-12	17-27	10	20	30	24	85	16	11	3	12	200

FG % 1st Half: 15-29 51.7% 2nd half: 16-31 51.6% Game: 31-60 51.7% 3FG % 1st Half: 1-5 20.0% 2nd half: 5-7 71.4% Game: 6-12 50.0% FT% 1st Half: 8-12 66.7% 2nd half: 9-15 60.0% Game: 17-27 63.0%

Portland 67 • 8-14, 1-6 WCC

			Total	3-Ptr		Rel	boun	ds							
##	Player		FG-FGA	FG-FGA	FT-FTA	Off	Def	Tot	PF	TP	Α	TO	Blk	Stl	Min
00	BAILEY, Kevin	f	5-9	0-1	2-3	1	0	1	5	12	0	3	0	1	21
12	VAN DER MARS, Thoma	f	3-6	0-0	1-2	1	3	4	2	7	1	1	1	0	20
32	NICHOLAS, Ryan	С	6-11	2-3	2-4	1	10	11	3	16	1	3	0	2	32
15	RODGERS, Derrick	g	2-2	0-0	2-2	0	0	0	0	6	4	5	0	0	28
45	REINFELDS, Oskars	g	1-5	1-3	3-7	1	5	6	2	6	4	2	0	0	28
01	PRESSLEY, Bryce		3-5	0-1	0-0	1	2	3	1	6	4	0	0	3	27
03	RILEY, Tanner		1-1	1-1	0-0	0	1	1	1	3	0	0	0	0	1
11	EHLERS, Jake		0-1	0-0	1-2	1	0	1	2	1	1	1	0	0	11
14	BARKER, Riley		1-5	0-1	2-4	1	3	4	2	4	0	2	2	1	17
21	THIELEKE, Korey		1-4	0-2	4-6	2	0	2	1	6	0	0	2	1	15
	Team					1	2	3							
	Totals		23-49	4-12	17-30	10	26	36	19	67	15	17	5	8	200

FG % 1st Half: 12-25 48.0% 2nd half: 11-24 45.8% Game: 23-49 46.9% 3F6 % 1st Half: 2-4 50.0% 2nd half: 2-8 25.0% Game: 4-12 33.3% FT% 1st Half: 3-8 37.5% 2nd half: 14-22 63.6% Game: 17-30 56.7%

Officials: Michael Greenstein, Milton Stowe, Scott Harris Technical fouls: BYU-None. Portland-RILEY, Tanner. Attendance: 3078 POR No. 3 Tanner Riley Ejected

Score by periods	1st	2nd	Total
BYU	39	46	85
Portland	29	38	67

Last FG - BYU 2nd-00:41, POR 2nd-03:14. Largest lead - BYU by 21 2nd-14:53, POR None.

Off 2nd Fast T/O Chance Break Bench 24 11 8 11 4 10 4 20

Score tied - 1 time. Lead changed - 0 times

Official Basketball Box Score -- Game Totals -- Final Statistics Brigham Young vs Pepperdine 01/31/13 7:03 p.m. at Malibu, Calif. (Firestone Fieldhouse)

Brigham Young 63 • 17-6, 7-2 WCC

			Total	3-Ptr		. Kei	boun	ias ,							
##	Player		FG-FGA	FG-FGA	FT-FTA	Off	Def	Tot	PF	TP	Α	TO	Blk	Stl	Min
00	DAVIES, Brandon	f	10-17	0-1	0-2	4	8	12	3	20	3	1	1	0	33
12	SHARP, Josh	f	0-1	0-0	0-0	0	2	2	1	0	0	0	0	0	10
03	HAWS, Tyler	g	9-18	3-6	0-2	0	2	2	1	21	3	3	0	0	36
10	CARLINO, Matt	g	3-11	1-3	5-5	2	3	5	1	12	4	3	0	3	31
13	ZYLSTRA, Brock	g	0-3	0-3	0-0	0	2	2	2	0	1	2	0	0	25
02	CUSICK, Craig		0-1	0-0	0-0	0	0	0	1	0	1	0	0	0	6
05	AMBROSINO, Agustin		0-0	0-0	0-0	0	0	0	0	0	0	0	0	0	2
20	WINDER, Anson		2-4	2-3	0-0	0	1	1	2	6	1	0	0	3	25
23	CALVERT, Cory		0-1	0-0	0-0	0	1	1	0	0	0	0	0	0	5
33	AUSTIN, Nate		1-3	0-0	2-2	3	3	6	4	4	0	1	0	1	22
44	KAUFUSI, Bronson		0-1	0-0	0-0	2	1	3	1	0	1	1	0	0	5
	Team					0	2	2							
	Totals		25-60	6-16	7-11	11	25	36	16	63	14	11	1	7	200

FG % 1st Half: 10-32 31.3% 2nd half: 15-28 53.6% Game: 25-60 41.7% 3FG % 1st Half: 0-9 0.0% 2nd half: 6-7 85.7% Game: 6-16 37.5% FT % 1st Half: 0-2 0.0% 2nd half: 7-9 77.8% Game: 7-11 63.75% Deadball Rebounds

Pepperdine 61 • 10-11, 2-6 WCC

			Total	3-Ptr		Rel	oour	ds							
##	Player		FG-FGA	FG-FGA	FT-FTA	Off	Def	Tot	PF	TP	Α	TO	Blk	Stl	Min
45	RAINES, Jett	f	4-6	0-0	0-0	1	7	8	1	8	1	1	1	1	29
50	DE FREITAS, Moriba	f	0-3	0-0	0-0	5	2	7	1	0	2	2	2	1	21
00	JACKSON, Lorne	g	3-12	0-7	2-2	0	2	2	3	8	7	4	0	5	32
01	BAKER, Jordan	g l	4-10	2-4	2-5	0	2	2	2	12	2	2	0	1	24
31	SKOUEN, Nikolas	9	6-9	4-7	0-0	0	3	3	3	16	0	2	0	0	38
05	DAVIS, Stacy		5-9	0-0	7-8	1	6	7	1	17	2	1	0	0	32
11	RUSSELL, Atif		0-2	0-1	0-0	0	0	0	2	0	1	1	0	0	14
13	MILLS, Austin		0-1	0-1	0-0	0	0	0	0	0	0	0	0	0	4
55	MAEHLEN, Jan		0-0	0-0	0-0	0	0	0	2	0	0	1	0	0	6
	Team					0	4	4							
	Totals	1	22-52	6-20	11-15	7	26	33	15	61	15	14	3	8	200

FG % 1st Half: 11-28 39.3% 2nd half: 11-24 45.8% Game: 22-52 42.3% 3FG % 1st Half: 3-11 27.3% 2nd half: 3-9 33.3% Game: 6-20 30.0% FT % 1st Half: 6-6 10.00 2nd half: 5-9 55.6% Game: 11-15 73.3%

Officials: Richard Batsell, Daryl Gelinas, Deldre Carr Technical fouls: Brigham Young-None. Pepperdine-None. Attendance: 1824

Score by periods	1st	2nd	Total
Brigham Young	20	43	63
Pepperdine	31	30	61

Last FG - BYU 2nd-00:14, PEP 2nd-01:12. Largest lead - BYU by 4 2nd-04:36, PEP by 12 2nd-19:07.

	In	Off	2nd	Fast	
Points	Paint	T/O	Chance	Break	Bench
BYU	26	21	11	4	10
PEP	20	9	4	10	17

Score tied - 5 times. Lead changed - 5 times.

Official Basketball Box Score -- Game Totals -- Final Statistics Santa Clara vs BYU 02/02/13 7:05 p.m. at Marriott Center, Provo, Utah

Total 3-Ptr

Santa Clara 79 • 17-7, 6-3

						J								
##	Player	FG-FGA	FG-FGA	FT-FTA	Off	Def	Tot	PF	TP	Α	TO	Blk	Stl	Min
00	ROQUEMORE, Evan *	4-10	1-4	5-5	0	1	1	3	14	2	1	0	3	23
15	TRASOLINI, Marc *	5-10	0-0	5-6	4	4	8	1	15	0	0	0	0	32
21	FOSTER, Kevin	6-18	3-9	3-4	0	4	4	4	18	9	4	0	1	36
42	COWELS, Raymond III	3-9	3-8	4-4	0	3	3	2	13	0	1	0	2	31
44	ATANGA, Yannick	1-3	0-0	0-3	4	5	9	3	2	0	2	0	0	18
03	CLARK, Brandon	4-9	1-2	2-3	0	2	2	1	11	2	1	0	0	23
04	PERRICONE, Kyle	0-0	0-0	0-0	0	0	0	0	0	0	0	0	0	1
20	JOHNSON, Denzel	0-0	0-0	2-2	0	1	1	0	2	0	0	0	0	1
24	CLARKE, Julian	1-2	1-1	0-0	1	0	1	1	3	1	0	0	0	7
25	McARTHUR, John	0-0	0-0	0-0	0	0	0	2	0	0	0	0	0	10
31	HARRISON, Niyi	0-1	0-0	1-2	2	0	2	3	1	0	2	0	0	13
35	GARRETT, Robert	0-1	0-0	0-0	0	0	0	3	0	0	0	1	0	5
	Team				1	1	2							
	Totals	24-63	9-24	22-29	12	21	33	23	79	14	11	1	6	200

Rehounds

FG % 1st Half: 15-34 44.1% 2nd half: 9-29 31.0% Game: 24-63 38.1% 3FG % 1st Half: 7-12 58.3% 2nd half: 2-12 16.7% Game: 9-24 37.5% FT% 1st Half: 9-9 100.0 2nd half: 13-20 65.0% Game: 22-29 75.9%

Deadball Rebounds 3

BYU 96 • 18-6, 8-2

		lotai	3-Ptr		. Kei	ooun	ıas							
##	Player	FG-FGA	FG-FGA	FT-FTA	Off	Def	Tot	PF	TP	Α	TO	Blk	Stl	Min
00	DAVIES, Brandon *	5-10	0-0	6-13	2	9	11	3	16	2	3	1	2	34
03	HAWS, Tyler *	11-17	0-2	2-4	1	1	2	1	24	5	2	0	1	35
10	CARLINO, Matt *	10-17	3-6	5-5	0	3	3	1	28	6	4	1	2	33
13	ZYLSTRA, Brock *	3-4	1-1	1-2	0	8	8	1	8	3	0	0	2	32
20	WINDER, Anson *	0-0	0-0	0-0	0	0	0	1	0	0	0	0	0	12
01	DELGADO, Raul	0-1	0-1	0-0	0	0	0	0	0	0	0	1	0	2
02	CUSICK, Craig	1-1	1-1	0-0	0	0	0	2	3	2	0	0	0	9
05	AMBROSINO, Agustin	0-1	0-0	2-2	0	0	0	1	2	0	0	0	0	3
12	SHARP, Josh	5-7	0-0	4-4	4	2	6	4	14	1	0	0	1	24
23	CALVERT, Cory	0-0	0-0	0-0	0	0	0	1	0	0	1	0	0	1
33	AUSTIN, Nate	0-1	0-0	1-2	1	4	5	3	1	0	0	0	0	10
42	HARWARD, Ian	0-1	0-0	0-0	0	0	0	1	0	0	0	0	0	1
44	KAUFUSI, Bronson	0-0	0-0	0-0	0	1	1	1	0	0	0	0	0	4
	Team				2	3	5							
	Totals	35-60	5-11	21-32	10	31	41	20	96	19	10	3	8	200

FG % 1st Half: 15-27 55.6% 2nd half: 20-33 60.6% Game: 35-60 58.3% 3FG % 1st Half: 25-4 40.0% 2nd half: 3-6 50.0% Game: 5-11 45.5% FT% 1st Half: 15-21 71.4% 2nd half: 6-11 54.5% Game: 21-32 65.0%

Officials: Tommy Nunez, Brett Nansel, Marc Beasley Technical fouls: Santa Clara-None. BYU-None. Attendance: 17228

Score by periods	1st	2nd	Total
Santa Clara	46	33	79
BYU	47	49	96

Last FG - SCU 2nd-00:32, BYU 2nd-02:00. Largest lead - SCU by 3 1st-17:21, BYU by 23 2nd-05:20.

Score tied - 10 times. Lead changed - 8 times.

Deadball Rebounds

Official Basketball Box Score -- Game Totals -- Final Statistics BYU vs San Diego 2/7/13 7:05 pm at San Diego, CA (Jenny Craig Pavilion)

BYU 68 • 18-7 (8-3 WCC)

			Total	3-Ptr		Rel	ooun	ids							
##	Player		FG-FGA	FG-FGA	FT-FTA	Off	Def	Tot	PF	TP	Α	TO	Blk	Stl	Min
00	DAVIES, Brandon	f	8-14	0-0	4-10	4	6	10	3	20	2	1	0	3	34
12	SHARP, Josh	f	0-0	0-0	0-0	0	0	0	2	0	2	0	0	0	9
03	HAWS, Tyler	g	10-17	2-2	5-7	2	1	3	2	27	0	3	0	3	40-
10	CARLINO, Matt	g	4-14	1-7	0-0	0	3	3	4	9	4	5	0	4	37
13	ZYLSTRA, Brock	g	0-7	0-4	0-0	2	4	6	4	0	2	2	0	0	28
02	CUSICK, Craig		1-1	1-1	0-0	0	1	1	1	3	0	2	0	1	13
05	AMBROSINO, Agustin		1-2	1-2	0-0	0	0	0	0	3	0	1	0	0	1
20	WINDER, Anson		1-3	0-1	0-0	0	1	1	3	2	0	0	0	0	13
33	AUSTIN, Nate		1-4	0-1	1-3	2	6	8	0	3	0	1	1	1	21
42	HARWARD, Ian		0-0	0-0	0-0	0	0	0	0	0	0	0	0	0	1
44	KAUFUSI, Bronson		0-0	0-0	1-2	1	0	1	0	1	0	0	0	0	3
	Team					1	0	1							
	Totals		26-62	5-18	11-22	12	22	34	19	68	10	15	1	12	200

FG % 1st Half: 15-29 51.7% 2nd half: 11-33 33.3% Game: 26-62 41.9% 3FG % 1st Half: 3-10 30.0% 2nd half: 2-8 25.0% Game: 5-18 27.8% FT % 1st Half: 3-7 42.9% 2nd half: 8-15 53.3% Game: 11-22 50.0%

San Diego 74 • 13-12 (6-4 WCC)

			Total	3-Ptr		Rel	ooun	ıds .							
##	Player		FG-FGA	FG-FGA	FT-FTA	Off	Def	Tot	PF	TP	Α	ТО	Blk	Stl	Min
05	MANRESA, Chris	f	5-11	0-0	0-0	3	7	10	1	10	1	2	0	0	28
32	RANCIFER, Ken	f	6-13	3-6	1-2	1	1	2	5	16	6	1	2	0	31
40	KRAMER, Dennis	f	4-7	0-1	0-2	2	8	10	4	8	2	3	1	0	19
00	ANDERSON, Chris	g	2-6	0-1	2-2	0	4	4	1	6	5	6	0	4	36
01	DEE, Johnny	g	6-10	3-6	4-5	1	1	2	2	19	0	3	0	0	36
13	STACKHOUSE, Keith		0-0	0-0	0-0	0	0	0	0	0	0	0	0	0	2
20	MILES, Cameron		1-2	0-1	2-2	0	4	4	0	4	0	3	0	0	15
25	FAJEMISIN, Simi		2-2	0-0	3-3	1	1	2	1	7	0	1	0	0	10
31	SINIS, John		0-2	0-2	0-0	1	1	2	1	0	2	1	0	0	11
33	KOK, Jito		2-3	0-0	0-0	0	2	2	2	4	0	0	2	0	12
	Team					0	3	3							
	Totals		28-56	6-17	12-16	9	32	41	17	74	16	20	5	4	200

FG % 1st Half: 16-33 48.5% 2nd half: 12-23 52.2% Game: 28-56 50.0% 3FG % 1st Half: 16- 16.7% 2nd half: 5:11 45.5% Game: 17-1 35.3% FT % 1st Half: 7-7 10.00 2nd half: 5-9 55.6% Game: 12-16 75.0%

Deadball

Officials: Jimmy Casas, Kurt Walker, Ronald Brokenbrough Technical fouls: BYU-None. San Diego-None. Attendance: 3296

Score by periods	1st	2nd	Total
BYU	36	32	68
San Diego	40	34	74

Last FG - BYU 2nd-00:13, USD 2nd-03:02. Largest lead - BYU by 8 1st-13:50, USD by 11 2nd-13:56.

In	Off	2nd	Fast		
Paint	T/O	Chance	Break	Bench	
38	23	2	8	12	
32	15	7	4	15	
	Paint 38	Paint T/O 38 23	Paint T/O Chance 38 23 2	Paint T/O Chance Break 38 23 2 8	Paint T/O Chance Break Bench 38 23 2 8 12

Score tied - 5 times. Lead changed - 8 times.

Official Basketball Box Score -- Game Totals -- Final Statistics San Francisco vs BYU 02/09/13 7:05 pm at Provo, Utah, Marriott Center

San Francisco 99 • 11-13, 4-7

		Total	3-Ptr		Re	bour	ıds							
##	Player	FG-FGA	FG-FGA	FT-FTA	Off	Def	Tot	PF	TP	Α	TO	Blk	Stl	Min
10	ADAMS, Chris	6-8	5-6	0-2	0	3	3	3	17	3	1	0	2	28
25	DICKERSON, Cole	6-9	1-4	1-2	1	10	11	4	14	3	2	1	0	31
3	CHRISTIANSEN, Matt	1 2	0-0	1-2	0	3	3	5	3	0	2	0	0	12
32	DERKSEN, Tim	0-5	0-2	0-0	1	4	5	0	0	1	1	1	0	13
45	DOOLIN, Cody	6-8	2-3	2-4	0	3	3	1	16	8	1	0	1	28
12	HOLMES, Avry	3-7	3-5	8-10	0	1	1	2	17	1	1	0	1	28
15	XU, Tao	1-3	0-0	1-2	3	1	4	0	3	0	2	0	0	7
21	PARKER, De'End	8-11	3-3	4-6	1	2	3	2	23	4	1	0	0	30
23	TOLLEFSEN, Mark	0-0	0-0	2-2	0	1	1	0	2	1	0	0	0	7
31	ROGERS, Frank	1-3	0-0	2-4	1	1	2	5	4	0	1	0	0	16
	Team				1	1	2							
	Totals	32-56	14-23	21-34	8	30	38	22	99	21	12	2	4	200

FG % 1st Half: 14-31 45.2% 2nd half: 18-25 72.0% Game: 32-56 57.1% 3FG % 1st Half: 5-13 38.5% 2nd half: 9-10 90.0% Game: 14-23 60.9% FT % 1st Half: 6-13 46.2% 2nd half: 15-21 71.4% Game: 21-34 61.8%

Total 3-Dtr

Deadball Rebounds

BYU 87 • 18-8, 8-4

		Total	3-PLF		Rei	ooun	us .							
##	Player	FG-FGA	FG-FGA	FT-FTA	Off	Def	Tot	PF	TP	Α	TO	Blk	Stl	Min
00	DAVIES, Brandon *	4-12	0-0	5-7	2	7	9	4	13	3	3	0	1	31
03	HAWS, Tyler *	4-16	0-4	8-8	1	3	4	4	16	4	1	0	0	38
10	CARLINO, Matt *	4-12	1-4	1-2	0	0	0	2	10	3	1	0	0	23
12	SHARP, Josh *	2-3	0-0	2-2	3	3	6	2	6	1	1	0	1	23
13	ZYLSTRA, Brock *	6-12	2-6	4-4	0	3	3	2	18	1	0	0	1	31
02	CUSICK, Craig	4-5	3-3	1-2	0	3	3	3	12	3	0	0	4	25
05	AMBROSINO, Agustin	0-0	0-0	0-0	0	0	0	0	0	0	0	0	0	0+
20	WINDER, Anson	0-0	0-0	2-2	0	0	0	1	2	0	0	0	0	6
23	CALVERT, Cory	1-3	0-2	1-1	0	0	0	1	3	1	0	0	0	8
33	AUSTIN, Nate	1-1	0-0	0-0	0	1	1	2	2	0	1	0	0	10
44	KAUFUSI, Bronson	2-2	0-0	1-1	1	0	1	2	5	0	0	0	1	5
	Team				3	0	3							
	Totals	28-66	6-19	25-29	10	20	30	23	87	16	7	0	8	200

FG % 1st Half: 17-35 48.6% 2nd half: 11-31 35.5% Game: 28-66 42.4% 3FG % 1st Half: 2-9 22.2% 2nd half: 410 40.0% Game: 61-9 31.6% FT% 1st Half: 12-12 10.00 2nd half: 13-17 76.5% Game: 25-29 86.2%

Officials: Michael Irving, Ken Ditty, Justin Van Duyne Technical fouls: San Francisco-None. BYU-HAWS, Tyler. Attendance: 15477

Score by periods	1st	2nd	Total
San Francisco	39	60	99
BYU	48	39	87

Last FG - USF 2nd-00:23, BYU 2nd-00:08. Largest lead - USF by 16 2nd-00:45, BYU by 15 2nd-18:13.

Score tied - 4 times. Lead changed - 3 times.

Official Basketball Box Score -- Game Totals -- Final Statistics Portland vs BYU 02/16/13 7:05 pm at Provo, Utah, Marriott Center

Total 3-Ptr

Portland 72 • 10-18, 3-10

##	Player		FG-FGA	FG-FGA	FT-FTA	Off	Def	Tot	PF	TP	Α	TO	Blk	Stl	Min
00	BAILEY, Kevin	*	3-8	0-2	0-0	1	1	2	3	6	1	2	0	0	19
01	PRESSLEY, Bryce	*	1-4	0-3	0-0	0	3	3	0	2	8	1	0	4	34
12	VAN DER MARS, Thoma	*	7-10	0-0	5-7	1	3	4	3	19	2	2	0	1	22
15	RODGERS, Derrick	*	2-9	0-2	0-0	0	1	1	0	4	5	2	0	1	28
32	NICHOLAS, Ryan	*	3-7	1-1	0-0	0	3	3	3	7	0	1	0	0	26
03	RILEY, Tanner		5-8	4-6	1-2	0	1	1	0	15	2	1	0	0	19
11	EHLERS, Jake		3-4	2-3	0-0	1	3	4	0	8	1	1	0	1	18
14	BARKER, Riley		0-2	0-0	1-2	0	1	1	2	1	0	1	1	0	14
25	AHERN, David		0-0	0-0	0-1	0	0	0	0	0	0	0	0	0	0
45	REINFELDS, Oskars		4-8	2-5	0-2	2	1	3	2	10	3	1	0	0	20
	Team					5	1	6							
	Totals		28-60	9-22	7-14	10	18	28	13	72	22	12	1	7	200

Rehounds

FG % 1st Half: 10-30 33.3% 2nd half: 18-30 60.0% Game: 28-60 46.7% 3FG % 1st Half: 3-11 27.3% 2nd half: 6-11 54.5% Game: 9-22 40.9% FT % 1st Half: 2-5 40.0% 2nd half: 5-9 55.6% Game: 7-14 50.0%

BYU 86 • 19-8, 9-4

		Lotal	3-Ptr		Rel	boun	ids .							
##	Player	FG-FGA	FG-FGA	FT-FTA	Off	Def	Tot	PF	TP	Α	TO	Blk	Stl	Min
00	DAVIES, Brandon	8-12	0-0	7-8	1	3	4	1	23	5	3	3	0	29
02	CUSICK, Craig	3-7	3-5	1-2	0	3	3	2	10	7	1	0	0	36
03	HAWS, Tyler	13-19	1-2	1-2	2	6	8	0	28	3	0	0	2	35
10	CARLINO, Matt	4-6	1-1	1-1	0	2	2	1	10	7	2	1	2	32
13	ZYLSTRA, Brock	3-6	1-3	2-2	0	6	6	2	9	0	2	0	1	25
01	DELGADO, Raul	0-1	0-1	0-0	0	0	0	0	0	0	0	0	0	2
05	AMBROSINO, Agustin	0-0	0-0	0-0	0	0	0	3	0	0	0	0	0	1
12	SHARP, Josh	0-1	0-0	0-0	1	0	1	2	0	1	0	0	0	12
20	WINDER, Anson	1-2	0-1	0-0	0	0	0	0	2	3	0	0	0	10
23	CALVERT, Cory	0-1	0-0	0-0	0	0	0	1	0	0	0	0	0	2
33	AUSTIN, Nate	1-1	0-0	0-1	2	0	2	1	2	0	0	0	0	8
44	KAUFUSI, Bronson	1-1	0-0	0-0	1	0	1	1	2	0	0	0	0	8
	Team				0	4	4							
	Totals	34-57	6-13	12-16	7	24	31	14	86	26	8	4	5	200

FG % 1st Half: 17-28 60.7% 2nd half: 17-29 58.6% Game: 34-57 59.6% 3FG % 1st Half: 4-8 50.0% 2nd half: 2-5 40.0% Game: 13-1 46.2% FT % 1st Half: 8-11 72.7% 2nd half: 4-5 80.0% Game: 12-16 75.0%

Deadball Rebounds 2

Officials: Richard Cartmell, Richard Batsell, James Giron Technical fouls: Portland-None. BYU-None. Attendance: 17009

Score by periods	1st	2nd	Total
Portland	25	47	72
BYU	46	40	86

Last FG - POR 2nd-00:43, BYU 2nd-02:40. Largest lead - POR None, BYU by 24 2nd-09:17.

	In	Off	2nd	Fast	
Points	Paint	T/O	Chance	Break	Bench
POR	24	8	9	6	34
BYU	34	14	6	6	6

Score tied - 1 time. Lead changed - 0 times.

Official Basketball Box Score -- Game Totals -- Final Statistics Utah State vs BYU 02/19/13 7:05 pm at Provo, Utah, Marriott Center

Utah State 68 • 18-7, 9-5 WAC

	0														
			Total	3-Ptr		Rel	bour	ıds							
##	Player		FG-FGA	FG-FGA	FT-FTA	Off	Def	Tot	PF	TP	Α	TO	Blk	Stl	Min
00	Davis, Marcel	*	2-6	0-3	1-2	0	2	2	4	5	0	3	0	1	34
01	Clifford, Ben	*	2-3	0-0	0-0	0	2	2	4	4	2	2	1	0	27
)5	Shaw, Jarred	*	6-11	0-0	1-4	0	8	8	5	13	0	4	2	1	28
15	Jean, Marvin	*	4-11	2-8	1-2	2	2	4	1	11	4	5	1	2	37
21	Butterfield, Spencer	*	6-16	2-8	7-8	4	10	14	4	21	5	3	0	1	36
04	Lopez, Matt		0-0	0-0	0-0	0	0	0	1	0	0	0	0	0	0+
20	Roland, TeNale		1-2	1-2	2-2	1	1	2	4	5	1	1	0	0	13
25	Stone, Jordan		2-3	0-0	5-9	3	0	3	1	9	2	0	4	0	25
	Team					3	1	4							
	Totals		23-52	5-21	17-27	13	26	39	24	68	14	18	8	5	200

FG % 1st Half: 11-25 44.0% 2nd half: 12-27 44.4% Game: 23-52 44.2% 3FG % 1st Half: 2-13 15.4% 2nd half: 3-18 37.5% Game: 5-21 23.8% FT % 1st Half: 8-15 53.3% 2nd half: 9-12 75.0% Game: 17-27 63.0%

BYU 70 • 20-8, 9-4 WCC

	•		Total	3-Ptr		Rel	our	ıds							
##	Player		FG-FGA	FG-FGA	FT-FTA	Off	Def	Tot	PF	TP	Α	TO	Blk	Stl	Min
00	DAVIES, Brandon	*	2-5	0-0	6-6	0	4	4	4	10	1	3	0	3	24
02	CUSICK, Craig	*	1-7	0-4	2-2	3	2	5	3	4	2	2	0	3	27
03	HAWS, Tyler	*	7-19	1-5	12-14	1	1	2	2	27	0	1	0	3	36
10	CARLINO, Matt	*	3-12	1-7	2-2	0	3	3	3	9	5	2	0	1	32
13	ZYLSTRA, Brock	*	4-6	2-4	0-1	1	2	3	4	10	1	1	0	1	20
01	DELGADO, Raul		0-0	0-0	0-0	0	0	0	2	0	0	0	0	0	2
05	AMBROSINO, Agustin		0-0	0-0	0-0	0	0	0	0	0	0	0	0	0	1
12	SHARP, Josh		0-1	0-0	2-2	1	1	2	1	2	0	1	0	1	13
20	WINDER, Anson		0-0	0-0	4-6	1	3	4	0	4	0	0	0	0	11
23	CALVERT, Cory		1-3	0-1	0-0	0	0	0	1	2	1	1	0	1	8
33	AUSTIN, Nate		0-0	0-0	0-0	2	1	3	4	0	0	1	0	1	11
44	KAUFUSI, Bronson		1-1	0-0	0-0	1	2	3	3	2	0	0	2	0	15
	Team					2	2	4							
	Totals		19-54	4-21	28-33	12	21	33	27	70	10	12	2	14	200

Officials: Larry Spaulding, Eric Curry, Tom O'Neil Technical fouls: Utah State-None. BYU-None. Attendance: 16569

Score by periods	1st	2nd	Total
Utah State	32	36	68
BYU	41	29	70

Last FG - USU 2nd-01:33, BYU 2nd-00:01. Largest lead - USU by 2 1st-18:55, BYU by 11 2nd-19:04.

In Off 2nd Fast
Paint T/O Chance Break Bench
28 14 15 6 14
14 18 12 5 10

Score tied - 3 times. Lead changed - 5 times.

Official Basketball Box Score -- Game Totals -- Final Statistics BYU vs Saint Mary's (CA) 2/21/13 8pm at Moraga, Calif.

BYU 57 • 20-9, 9-5 WCC

			Total	3-Ptr		Reb	oun	ds .							
##	Player		FG-FGA	FG-FGA	FT-FTA	Off	Def	Tot	PF	TP	Α	TO	Blk	Stl	Min
00	DAVIES, Brandon	f	10-16	0-1	5-7	2	7	9	4	25	4	3	0	1	38
02	CUSICK, Craig	g	1-4	1-2	0-0	0	1	1	5	3	0	0	0	0	16
03	HAWS, Tyler	g	4-10	0-0	4-4	0	6	6	4	12	1	2	0	1	36
10	CARLINO, Matt	g	1-5	0-3	0-2	0	1	1	2	2	2	5	0	0	35
13	ZYLSTRA, Brock	g	2-3	1-2	1-2	0	0	0	2	6	1	0	0	1	25
01	DELGADO, Raul		1-1	1-1	0-0	0	1	1	0	3	0	0	0	0	7
12	SHARP, Josh		0-0	0-0	0-0	0	0	0	1	0	0	1	0	0	1
20	WINDER, Anson		0-0	0-0	0-0	0	0	0	1	0	0	0	0	0	4
23	CALVERT, Cory		0-0	0-0	0-0	0	0	0	0	0	0	1	0	0	3
33	AUSTIN, Nate		2-2	0-0	2-2	1	1	2	3	6	1	2	1	1	25
44	KAUFUSI, Bronson		0-0	0-0	0-2	0	2	2	1	0	0	0	0	0	10
	Team					2	2	4							
	Totals		21-41	3-9	12-19	5	21	26	23	57	9	14	1	4	200

FG % 1st Half: 13-22 59.1% 2nd half: 8-19 42.1% Game: 21-41 51.2% 3FG % 1st Half: 2-5 40.0% 2nd half: 1-4 25.0% Game: 3-9 33.3% FT % 1st Half: 4-6 66.7% 2nd half: 8-13 61.5% Game: 12-19 63.2%

Deadball

Saint Mary's (CA) 64 • 23-5, 12-2 WCC

			IULai	. J=PU		Rei	Journ	us .							
##	Player		FG-FGA	FG-FGA	FT-FTA	Off	Def	Tot	PF	TP	Α	TO	Blk	Stl	Min
00	WALDOW, Brad	f	3-5	0-0	2-4	4	2	6	4	8	1	0	0	1	25
03	YOUNG, Mitchell	f	1-4	0-0	3-4	1	1	2	1	5	0	0	0	0	13
01	PAGE, Jorden	g	0-2	0-2	0-0	0	1	1	0	0	0	0	0	1	10
04	DELLAVEDOVA, Matthe	g	6-14	3-9	5-6	1	3	4	0	20	4	3	0	1	40
14	HOLT, Stephen	g	2-9	0-6	3-3	2	2	4	2	7	2	1	0	2	38
05	ROWLEY, Kyle		0-1	0-0	0-0	0	1	1	0	0	0	0	0	0	5
12	GIUSTI, Jordan		1-4	0-2	2-2	1	2	3	2	4	2	0	0	2	27
15	LEVESQUE, Beau		4-8	2-3	7-7	1	7	8	4	17	0	2	0	1	30
33	HODGSON, Matt		0-0	0-0	0-0	1	0	1	2	0	0	0	2	0	7
35	WALKER III, James		1-3	1-2	0-0	1	1	2	0	3	0	0	0	0	5
	Team					1	0	1				4			
	Totals		18-50	6-24	22-26	13	20	33	15	64	9	10	2	8	200

FG % 1st Half: 9-26 34.6% 2nd half: 9-24 37.5% Game: 18-50 36.0% 3F6 % 1st Half: 4-14 28.6% 2nd half: 2-10 20.0% Game: 6-24 25.0% FT % 1st Half: 6-9 66.7% 2nd half: 16-17 94.1% Game: 22-26 84.6%

Officials: Michael Reed, Gregory Nixon, Tommy Nunez Technical fouls: BYU-DAVIES, Brandon. Saint Mary's (CA)-WALDOW, Brad; YOUNG, Mitchell.

Attendance: 3500

Score by periods	1st	2nd	Total
BYU	32	25	57
Saint Mary's (CA)	28	36	64

sst FG - BYU 2nd-02:07, SMC 2nd-02:22. argest lead - BYU by 7 1st-14:25, SMC by 7 2nd-00:03.

Points	In Paint	Off T/O	2nd Chance	Fast Break	Bench
BYU	33	9	4	3	9
SMC	16	12	9	0	24

Official Basketball Box Score -- Game Totals -- Final Statistics Gonzaga vs BYU 02/28/13 9:05 pm at Provo, Utah, Marriott Center

Gonzaga 70 • 28-2, 15-0

				Total	3-Ptr		Rel	ooun	ids							
#	##	Player		FG-FGA	FG-FGA	FT-FTA	Off	Def	Tot	PF	TP	Α	TO	Blk	Stl	Min
0)4	PANGOS, Kevin	*	2-13	1-12	2-2	1	2	3	3	7	1	0	0	1	35
C)5	BELL JR., Gary	*	5-10	4-8	1-2	1	1	2	3	15	2	1	0	0	33
1	13	OLYNYK, Kelly	*	7-10	0-1	5-9	1	2	3	3	19	2	2	2	0	35
2	20	HARRIS, Elias	*	3-6	0-1	5-8	1	8	9	2	11	4	2	0	1	26
3	30	HART, Mike	*	0-1	0-1	0-1	2	6	8	2	0	0	2	0	2	28
C	3	DRANGINIS, Kyle		1-1	1-1	0-2	0	0	0	0	3	0	0	0	0	4
1	10	EDI, Guy Landry		0-0	0-0	0-0	0	0	0	0	0	0	0	0	0	1
1	1	STOCKTON, David		1-5	0-3	2-3	0	4	4	2	4	4	0	0	1	16
2	24	KARNOWSKI, Przemek		0-1	0-0	0-2	0	0	0	0	0	0	0	0	0	3
3	35	DOWER, Sam		3-3	0-0	2-2	1	1	2	3	8	1	0	0	0	11
4	13	BARHAM, Drew		0-3	0-3	3-3	0	4	4	0	3	1	0	0	0	8
		Team					3	1	4							
		Totals		22-53	6-30	20-34	10	29	39	18	70	15	7	2	5	200

FG % 1st Half: 10-27 37.0% 2nd half: 12-26 46.2% Game: 22-53 41.5% 3F6 % 1st Half: 3-16 18.8% 2nd half: 3-14 21.4% Game: 62-30 20.0% FT % 1st Half: 12-18 66.7% 2nd half: 8-16 50.0% Game: 20-34 58.8%

BYU 65 • 20-10.9-6

ъ.	0 05 4 20 20,5 0														
			Total	3-Ptr		Rel	ooun	ds							
##	Player		FG-FGA	FG-FGA	FT-FTA	Off	Def	Tot	PF	TP	Α	TO	Blk	Stl	Min
00	DAVILS, DIANGON	*	4-11	0-0	4-4	2	9	11	4	12	3	2	0	0	29
02	CUSICK, Craig	*	2-6	2-4	4-6	0	4	4	2	10	3	1	0	0	30
03	HAWS, Tyler	*	8-18	0-0	3-5	1	5	6	1	19	0	0	0	0	37
10	CARLINO, Platt	*	3-11	1-3	0-0	1	3	4	1	7	2	2	0	1	23
13	ZILSIKA, DIUCK	*	3-8	3-5	1-2	2	3	5	1	10	2	2	0	0	34
01	DELGADO, Raul		0-1	0-1	0-0	0	2	2	2	0	0	0	0	0	3
05	AMBROSINO, Agustin		0-1	0-1	0-0	0	0	0	1	0	0	0	0	0	3
12	SHARP, Josh		0-0	0-0	0-0	0	0	0	0	0	0	0	0	0	1
20	WINDER, Anson		1-3	0-2	0-0	1	0	1	1	2	2	0	0	0	7
23	CALVERT, Cory		0-1	0-0	0-0	0	0	0	0	0	0	1	0	1	3
33	AUSTIN, Nate		1-2	0-1	0-1	3	0	3	5	2	0	0	0	1	18
42	HARWARD, Ian		0-0	0-0	0-0	1	0	1	0	0	0	0	0	0	2
44	KAUFUSI, Bronson		1-1	0-0	1-4	2	0	2	5	3	1	0	0	1	10
	Team					3	1	4							
	Totals		23-63	6-17	13-22	16	27	43	23	65	13	8	0	4	200

FG % 1st Half: 12-34 35.3% 2nd half: 11-29 37.9% Game: 23-63 36.5% 3FG % 1st Half: 2-9 22.2% 2nd half: 4-8 50.0% Game: 6-17 35.3% FT % 1st Half: 5-11 45.5% 2nd half: 8-11 72.7% Game: 13-22 59.1%

Official Basketball Box Score -- Game Totals -- Final Statistics

Total 3-Ptr

San Diego vs BYU 03/08/13 8:30 pm at Orleans Arena (Las Vegas, NV)

Deadball Rebounds

Officials: Michael Greenstein, Michael Irving, Kevin Brill Technical fouls: Gonzaga-None. BYU-None. Attendance: 19731

Score by periods	1st	2nd	Total
Gonzaga	35	35	70
BYU	31	34	65

Off 2nd Fast T/O Chance Break Bench 12 16 4 18 7 19 2 7

Last FG - GON 2nd-00:43, BYU 2nd-02:49. Largest lead - GON by 11 2nd-10:51, BYU None.

Score tied - 1 time. Lead changed - 0 times.

Official Basketball Box Score -- Game Totals -- Final Statistics BYU vs Loyola Marymount 03/02/13 8:00 p.m. at Los Angeles, CA (Gersten Pavilion)

BYU 73 • 21-10,10-6 WCC

		lotal	. 3-Ptr		Rel	boun	ıds							
##	Player	FG-FGA	FG-FGA	FT-FTA	Off	Def	Tot	PF	TP	Α	TO	Blk	Stl	Min
00	DAVIES, Brandon	4-6	0-0	3-5	2	6	8	4	11	0	2	0	3	21
02	CUSICK, Craig	1-3	1-1	0-0	2	3	5	2	3	1	1	0	0	28
03	HAWS, Tyler	4-12	2-4	14-14	1	5	6	1	24	0	3	0	0	32
10	CARLINO, Matt	4-6	2-3	1-3	0	3	3	3	11	7	9	0	0	28
13	ZYLSTRA, Brock	3-7	1-5	1-2	1	0	1	2	8	1	2	0	0	27
01	DELGADO, Raul	0-1	0-1	0-0	0	0	0	2	0	0	0	0	0	2
05	AMBROSINO, Agustin	1-2	0-1	1-2	0	3	3	1	3	0	0	0	0	8
12	SHARP, Josh	1-2	0-0	2-2	1	3	4	4	4	1	1	0	1	19
20	WINDER, Anson	0-0	0-0	0-0	0	0	0	1	0	0	1	0	0	2
23	CALVERT, Cory	1-4	0-1	2-2	2	0	2	0	4	0	0	0	0	10
33	AUSTIN, Nate	1-1	0-0	1-2	1	1	2	3	3	0	0	0	1	11
44	KAUFUSI, Bronson	1-3	0-0	0-2	3	3	6	1	2	0	0	0	1	12
	Team				1	2	3							
	Totals	21-47	6-16	25-34	14	29	43	24	73	10	19	0	6	200

FG % 1st Half: 14-31 45.2% 2nd half: 7-16 43.8% Game: 21-47 44.7% 3F6 % 1st Half: 2-9 22.2% 2nd half: 4-7 57.1% Game: 6-16 37.5% FT % 1st Half: 4-5 80.0% 2nd half: 21-29 72.4% Game: 25-34 73.5%

San Diego 72 • 16-17

Player

03

13

05

00 DAVIES, Brandon

HAWS, Tyler CARLINO, Matt

ZYLSTRA, Brock

DELGADO, Raul CUSICK, Craig AMBROSINO, Agustin

os AMBROSINO, AGUSTIN SHARP, Josh WINDER, Anson CALVERT, Cory KAUFUSI, Bronson

33 AUSTIN, Nate

##	Player	FG-FGA	FG-FGA	FT-FTA	Off	Def	Tot	PF	TP	Α	TO	Blk	Stl	Min
05	MANRESA, Chris f	1-4	0-0	1-4	0	10	10	3	3	2	2	1	0	31
32	RANCIFER, Ken f	5-9	3-5	2-4	1	2	3	2	15	3	1	0	1	32
40	KRAMER, Dennis f	0-1	0-0	0-0	0	0	0	2	0	0	0	0	0	7
00	ANDERSON, Chris g	5-11	2-4	4-4	0	3	3	0	16	6	2	1	2	33
01	DEE, Johnny g	7-17	3-10	8-11	0	2	2	0	25	1	3	0	2	33
02	DAVIS, Mike	2-3	0-1	2-2	1	1	2	3	6	0	0	0	1	14
20	MILES, Cameron	0-2	0-1	0-0	0	1	1	0	0	2	1	0	1	7
25	FAJEMISIN, Simi	0-1	0-0	0-0	0	3	3	4	0	0	1	0	0	17
31	SINIS, John	0-1	0-0	0-1	1	1	2	1	0	0	1	0	0	7
33	KOK, Jito	3-4	0-0	1-2	4	1	5	3	7	0	1	2	0	19
	Team				1	3	4							
	Totals	23-53	8-21	18-28	8	27	35	18	72	14	12	4	7	200

FG-FGA FG-FGA FT-FTA Off Def Tot PF

5-9 2-2

5-6

0-0

0-0

0-0 0-0 0-0

Rebounds

Rebounds

9 29 38 21

Total 3-Ptr

7-15 2-6 7-13

5-11 2-5

0-0 2-3

0-0 1-1 0-2 0-1 0-1

0-1

1-2

2-5 0-2 1-2 0-0

0-0 0-0

0-0 0-0

0-0

0-0 26-58 4-11 13-19

29

34 28

1 19

4 5 7

4 200

TP A TO Blk Stl Min

69 12 13

BYU 69 • 21-11

Loyola Marymount 70 • 8-22, 1-15 WCC

		Total	3-Ptr		Rel	bour	ıds							
##	Player	FG-FGA	FG-FGA	FT-FTA	Off	Def	Tot	PF	TP	Α	TO	Blk	Stl	Min
05	HAMILTON, Ashley f	5-14	1-3	7-10	2	4	6	2	18	2	4	0	2	39
15	OSBORNE, Alex f	3-5	0-0	2-2	2	2	4	5	8	0	1	0	2	19
00	WALKER, Taylor g	1-4	1-3	0-0	0	0	0	5	3	0	0	0	0	12
03	IRELAND, Anthony g	9-22	4-10	2-3	0	2	2	2	24	5	2	0	0	38
23	FLINT, Chase g	1-7	0-5	0-0	0	3	3	2	2	5	0	0	4	33
01	ENGLISH, Bruce	0-3	0-1	0-0	0	1	1	0	0	0	1	0	0	12
11	STOVER, Nick	3-3	2-2	0-0	0	0	0	3	8	0	0	0	0	10
21	DREXLER, Adam	1-1	0-0	0-0	0	0	0	1	2	0	0	1	0	9
22	OKONJI, Godwin	0-0	0-0	2-4	4	3	7	5	2	0	0	3	2	15
42	MORNAR, Marin	1-3	1-1	0-0	2	0	2	1	3	0	1	3	0	13
	Team				1	1	2							
	Totals	24-62	9-25	13-19	11	16	27	26	70	12	9	7	10	200

FG % 1st Half: 11-31 35.5% 2nd half: 13-31 41.9% Game: 24-62 38.7% 3FG % 1st Half: 2-11 18.2% 2nd half: 7-14 50.0% Game: 9-25 36.0% FT % 1st Half: 4-8 50.0% 2nd half: 9-11 81.8% Game: 13-19 68.4% Deadball Rebounds 3,1

Officials: Tommy Nunez, Tom Spitznagel, Bruce Hicks Technical fouls: BYU-CUSICK, Craig. Loyola Marymount-HAMILTON, Ashley. Attendance: 1911

Score by periods	1st	2nd	Total
BYU	34	39	73
Loyola Marymount	28	42	70

Last FG - BYU 2nd-02:42, LMU 2nd-00:02. Largest lead - BYU by 15 2nd-05:49, LMU by 6 1st-14:08.

Score tied - 5 times. Lead changed - 2 times.

FG % 1st Half: 11-31 35.5% 2nd half: 15-27 55.6% Game: 26-58 44.8% 3FG % 1st Half: 1-6 16.7% 2nd half: 3-5 60.0% Game: 4-11 36.4% FT % 1st Half: 5-8 62.5% 2nd half: 8-11 72.7% Game: 13-19 68.4% Officials: Tony Padilla, Richard Batsell, James Giron Technical fouls: San Diego-None. BYU-None. Attendance: 7896

Score by periods 1st 2nd Total 35 37 **72** 28 41 **69**

Last FG - USD 2nd-02:12, BYU 2nd-00:08. Largest lead - USD by 11 1st-04:18, BYU by 2 1st-19:47. Score tied - 7 times. Lead changed - 9 times.

2012-13 SEASON STATISTICS BYU Combined Team Statistics (as of Mar 09, 2013) All games

RECORD:	OVERALL	HOME	AWAY	NEUTRAL
ALL GAMES	21-11	13-3	6-5	2-3
CONFERENCE	10-6	5-3	5-3	0-0
NON-CONFERENCE	11-5	8-0	1-2	2-3

					Total		3-Poir	nt	F-Thro	W		Rebou	ınds									
##	Player	gp-gs	min	avg	fg-fga	fg%	3fg-fga	3fg%	ft-fta	ft%	off	def	tot	avg	pf	dq	а	to	blk	stl	pts	avg
03	HAWS, Tyler	32-32	1083	33.8	233-493	.473	39-101	.386	164-189	.868	43	105	148	4.6	48	0	62	62	3	43	669	20.9
00	DAVIES, Brandon	32-32	926	28.9	204-383	.533	4-13	.308	152-225	.676	61	189	250	7.8	96	2	81	86	32	45	564	17.6
10	CARLINO, Matt	32-28	898	28.1	132-319	.414	38-124	.306	41-59	.695	20	83	103	3.2	51	0	139	85	2	59	343	10.7
13	ZYLSTRA, Brock	32-29	796	24.9	82-193	.425	37-107	.346	29-41	.707	18	104	122	3.8	69	2	62	36	4	30	230	7.2
12	SHARP, Josh	32-22	592	18.5	55-97	.567	2-6	.333	28-39	.718	60	64	124	3.9	68	0	21	21	7	13	140	4.4
02	CUSICK, Craig	32-12	645	20.2	45-114	.395	29-70	.414	18-27	.667	9	69	78	2.4	53	1	69	28	0	28	137	4.3
33	AUSTIN, Nate	32-3	510	15.9	44-98	.449	3-15	.200	21-37	.568	63	71	134	4.2	79	5	15	19	17	17	112	3.5
20	WINDER, Anson	28-1	242	8.6	19-50	.380	5-20	.250	20-31	.645	8	23	31	1.1	27	0	16	7	2	13	63	2.3
01	DELGADO, Raul	25-0	170	6.8	18-52	.346	8-31	.258	4-5	.800	6	18	24	1.0	28	0	12	8	3	9	48	1.9
23	CALVERT, Cory	24-0	167	7.0	17-48	.354	4-18	.222	8-10	.800	4	13	17	0.7	15	0	12	13	0	4	46	1.9
05	AMBROSINO, Agustin	29-1	180	6.2	20-50	.400	11-32	.344	4-8	.500	9	31	40	1.4	22	0	8	12	2	3	55	1.9
44	KAUFUSI, Bronson	16-0	103	6.4	8-13	.615	0-0	.000	3-11	.273	13	15	28	1.8	18	1	2	3	3	5	19	1.2
42	HARWARD, lan	21-0	88	4.2	8-24	.333	0-0	.000	6-9	.667	11	10	21	1.0	29	1	1	9	2	3	22	1.0
	Team										53	53	106					2				
	Total	32	6400		885-1934	.458	180-537	.335	498-691	.721	378	848	1226	38.3	603	12	500	391	77	272	2448	76.5
	Opponents	32	6400		770-1820	.423	216-654	.330	458-682	.672	323	797	1120	35.0	594	15	443	456	110	204	2214	69.2

TEAM STATISTICS	BYU	OPP		Date	Opponent		Score	Att.
SCORING	2448	2214	_	11/09/12	TENNESSEE STATE	W	81-66	16283
Points per game	76.5	69.2		11/13/12	GEORGIA STATE	W	80-62	13181
Scoring margin	+7.3	-		11/16/12	vs Florida State	L	70-88	6433
FIELD GOALS-ATT	885-1934	770-1820		11/17/12	vs Notre Dame	L	68-78	5502
Field goal pct	.458	.423		11/21/12	UTSA	W	81-62	16475
3 POINT FG-ATT	180-537	216-654		11/24/12	CAL STATE NORTHRIDGE	W	87-75	20900
3-point FG pct	.335	.330		11/28/12	vs Montana	W	85-60	12378
3-pt FG made per game	5.6	6.8		12/01/12	at Iowa State	L	62-83	13739
FREE THROWS-ATT	498-691	458-682		12/08/12	UTAH	W	61-58	16109
Free throw pct	.721	.672		12/15/12	at Weber State	W	78-68	8695
F-Throws made per game	15.6	14.3		12/18/12	EASTERN NEW MEXICO	W	95-62	15820
REBOUNDS	1226	1120		12/21/12	at Baylor	L	64-79	7239
Rebounds per game	38.3	35.0		12/27/12	NORTHERN ARIZONA	W	84-54	17342
Rebounding margin	+3.3	-		12/29/12	vs Virginia Tech	W	97-71	15684
ASSISTS	500	443	*	01/03/13	LOYOLA MARYMOUNT	W	92-51	18160
Assists per game	15.6	13.8	*	01/05/13	at San Francisco Dons	W	80-76	2123
TURNOVERS	391	456	*	01/10/13	PEPPERDINE	W	76-51	14888
Turnovers per game	12.2	14.3	*	01/12/13	at Santa Clara	W	82-64	2853
Turnover margin	+2.0	-	*	01/16/13	SAINT MARY'S	L	69-70	14857
Assist/turnover ratio	1.3	1.0	*	01/19/13	SAN DIEGO	W	74-57	17281
STEALS	272	204	*	01/24/13	at GONZAGA BULLDOGS	L	63-83	6000
Steals per game	8.5	6.4	*	01/26/13	at Portland	W	85-67	3078
BLOCKS	77	110	*	01/31/13	at Pepperdine	W	63-61	1824
Blocks per game	2.4	3.4	*	02/02/13	SANTA CLARA	W	96-79	17228
ATTENDANCE	267310	102151	*	02/07/13	at San Diego	L	68-74	3296
Home games-Avg/Game	16-16707	11-4933	*	02/09/13	SAN FRANCISCO	L	87-99	15477
Neutral site-Avg/Game	-	5-9579	*	02/16/13	PORTLAND	W	86-72	17009
				02/19/13	UTAH STATE	W	70-68	16569
Score by Periods 1s			*	2/21/13	at Saint Mary's (CA)	L	57-64	3500
	2 1246 2448		*	02/28/13	GONZAGA	L	65-70	19731
Opponents 1059	1155 2214		*	03/02/13	at Loyola Marymount	W	73-70	1911
				03/08/13	vs San Diego	L	69-72	7896

^{* -} Conference game

2012-13 SEASON STATISTICS BYU Combined Team Statistics (as of Mar 02, 2013) Conference games

RECORD:	OVERALL	HOME	AWAY	NEUTRAL
ALL GAMES	10-6	5-3	5-3	0-0
CONFERENCE	10-6	5-3	5-3	0-0
NON-CONFERENCE	0-0	0-0	0-0	0-0

					Total		3-Poi	nt	F-Thro	w		Rebou	nds									
##	Player	gp-gs	min	avg	fg-fga	fg%	3fg-fga	3fg%	ft-fta	ft%	off	def	tot	avg	pf	dq	а	to	blk	stl	pts	avg
03	HAWS, Tyler	16-16	562	35.1	117-247	.474	15-41	.366	80-98	.816	18	55	73	4.6	24	0	24	26	0	18	329	20.6
00	DAVIES, Brandon	16-16	470	29.4	94-186	.505	0-4	.000	65-102	.637	31	95	126	7.9	52	2	35	41	10	21	253	15.8
10	CARLINO, Matt	16-16	505	31.6	82-188	.436	26-71	.366	30-43	.698	8	44	52	3.3	27	0	77	48	2	37	220	13.8
13	ZYLSTRA, Brock	16-16	430	26.9	44-100	.440	20-56	.357	18-25	.720	9	56	65	4.1	33	1	32	21	2	15	126	7.9
02	CUSICK, Craig	16-4	280	17.5	22-43	.512	16-24	.667	9-14	.643	3	28	31	1.9	26	1	30	6	0	8	69	4.3
12	SHARP, Josh	16-11	286	17.9	26-43	.605	2-3	.667	14-19	.737	33	27	60	3.8	32	0	15	9	0	8	68	4.3
20	WINDER, Anson	16-1	160	10.0	17-35	.486	5-14	.357	12-17	.706	6	12	18	1.1	21	0	10	4	1	11	51	3.2
33	AUSTIN, Nate	16-0	281	17.6	20-39	.513	1-8	.125	7-15	.467	29	39	68	4.3	41	2	8	9	10	9	48	3.0
44	KAUFUSI, Bronson	14-0	81	5.8	7-11	.636	0-0	.000	3-11	.273	12	12	24	1.7	13	1	2	2	1	5	17	1.2
05	AMBROSINO, Agustin	14-0	51	3.6	5-13	.385	3-7	.429	3-4	.750	3	11	14	1.0	9	0	1	4	0	1	16	1.1
01	DELGADO, Raul	11-0	39	3.5	3-14	.214	2-12	.167	2-2	1.000	1	3	4	0.4	9	0	1	3	1	1	10	0.9
23	CALVERT, Cory	10-0	44	4.4	3-13	.231	0-5	.000	3-3	1.000	2	2	4	0.4	3	0	3	4	0	1	9	0.9
42	HARWARD, lan	7-0	11	1.6	0-2	.000	0-0	.000	0-0	.000	1	0	1	0.1	6	0	0	0	0	1	0	0.0
	Team										23	22	45					1				
	Total	16	3200		440-934	.471	90-245	.367	246-353	.697	179	406	585	36.6	296	7	238	178	27	136	1216	76.0
	Opponents	16	3200		385-895	.430	122-345	.354	216-327	.661	157	386	543	33.9	293	8	230	215	54	97	1108	69.2

TEAM STATISTICS	BYU	OPP
SCORING	1216	1108
Points per game	76.0	69.2
Scoring margin	+6.8	-
FIELD GOALS-ATT	440-934	385-895
Field goal pct	.471	.430
3 POINT FG-ATT	90-245	122-345
3-point FG pct	.367	.354
3-pt FG made per game	5.6	7.6
FREE THROWS-ATT	246-353	216-327
Free throw pct	.697	.661
F-Throws made per game	15.4	13.5
REBOUNDS	585	543
Rebounds per game	36.6	33.9
Rebounding margin	+2.6	-
ASSISTS	238	230
Assists per game	14.9	14.4
TURNOVERS	178	215
Turnovers per game	11.1	13.4
Turnover margin	+2.3	-
Assist/turnover ratio	1.3	1.1
STEALS	136	97
Steals per game	8.5	6.1
BLOCKS	27	54
Blocks per game	1.7	3.4
ATTENDANCE	134631	24585
Home games-Avg/Game	8-16829	8-3073
Neutral site-Avg/Game	-	0-0

Score by Periods	1st	2nd	Totals
BYU	574	642	1216
Opponents	532	576	1108

	Date	Opponent		Score	Att.
*	01/03/13	LOYOLA MARYMOUNT	W	92-51	18160
*	01/05/13	at San Francisco Dons	W	80-76	2123
*	01/10/13	PEPPERDINE	W	76-51	14888
*	01/12/13	at Santa Clara	W	82-64	2853
*	01/16/13	SAINT MARY'S	L	69-70	14857
*	01/19/13	SAN DIEGO	W	74-57	17281
*	01/24/13	at GONZAGA BULLDOGS	L	63-83	6000
*	01/26/13	at Portland	W	85-67	3078
*	01/31/13	at Pepperdine	W	63-61	1824
*	02/02/13	SANTA CLARA	W	96-79	17228
*	02/07/13	at San Diego	L	68-74	3296
*	02/09/13	SAN FRANCISCO	L	87-99	15477
*	02/16/13	PORTLAND	W	86-72	17009
*	2/21/13	at Saint Mary's (CA)	L	57-64	3500
*	02/28/13	GONZAGA	L	65-70	19731
*	03/02/13	at Loyola Marymount	W	73-70	1911

^{* -} Conference game

2013 NATIONAL INVITATION TOURNAMENT®



© Copyright 2013 NIT, L.L.C.