

2011-12 BYU BASKETBALL GAME NOTES No. 14 BYU (26-8, 12-4) vs. No. 3 Marquette (25-7, 14-4 Big East) 2012 NCAA Tournament • Second Round

> Louisville, Ky. • KFC Yum! Center (22,090) • March 15, 2012 • 1:45 p.m. ET TV: CBS

TV Talent: Verne Lundquist (play-by-play), Bill Raftery (analyst), Leslie Visser (sideline)

Live Video: www.ncaa.com/march-madness

Radio: KSL 102.7 FM / 1160 AM • BYU Radio - Sirius XM 143 Radio Talent: Greg Wrubell (play-by-play), Mark Durrant (analyst)

Live Audio: dialglobalsports.com/player

Live Stats: BYUcougars.com

## **2011-12 SCHEDULE**

All times local to site

OCT	OBER	
26	Wed	

29	Sat	Midwestern State (Exh-BYUtv)	W,	91-74
NΟ\	/EMBER			
4	Fri	Dixie State (Exh-BYUtv)	W,	96-85
11	Fri	@ Utah State (KCSG)	L,	62-69
15	Tue	BYU-Hawaii (BYUtv)	W,	73-52
18	Fri	Longwood (BYUtv)*	W,	92-60
22	Tue	Prairie View A&M (BYUtv)*	W,	90-51
25	Fri	vs. Nevada (BYUtv)*	W,	76-55
26	Sat	vs. Wisconsin*	L,	56-73
30	Wed	vs. Northern Arizona (BYUtv) ^	W,	87-52
		Tim's Toyota Center		

Cougar Tipoff (Exhibition)

## DECEMBER

3	Sat	vs. Oregon (ESPNU)	W,	79-65
		EnergySolutions Arena		
7	Wed	Weber State (BYUtv)	W,	94-66
10	Sat	@ Utah (FSN)	W.	61-42
17	Sat	Baylor (BYUtv)	L,	83-86
20	Tue	Buffalo (BYUtv)	W,	93-78
22	Thu	UC Santa Barbara (BYUtv)	W,	89-75
27	Tue	Cal State San Marcos (BYUtv)	W,	79-51
29	Thu	@ Saint Mary's (ESPN2)	L,	82-98
31	Sat	San Diego (BYUtv)	W,	88-52

## **JANUARY**

5	Thu	@ Loyola Marymount	W, /3-65
7	Sat	San Francisco (BYUtv)	W, 81-56
14	Sat	Santa Clara (ESPNU)	W, 95-78
16	Mon	@ San Diego (BYUtv)	W, 82-63
19	Thu	Loyola Marymount (BYUtv)	L, 68-82
21	Sat	@ Pepperdine (BYUtv)	W, 77-64
25	Wed	@ Virginia Tech (ESPN3)	W, 70-68
28	Sat	Saint Mary's (ESPNU)	L, 66-80
		•	

#### **FEBRUARY** Thu

	31107111		
2	Thu	Gonzaga (ESPN2)	W, 83-73
4	Sat	@ Portland (BYUtv)	W, 79-60
11	Sat	Pepperdine (BYUtv)	W, 86-48
16	Thu	@ San Francisco (ESPNU)	W, 85-84
18	Sat	@ Santa Clara (ESPNU)	W, 82-67
23	Thu	@ Gonzaga (ESPN2)	L, 63-74
25	Sat	Portland (BYUtv)	W, 76-66

## MARCH

2	Fri	San Diego (ESPNU)#	W, 73-68
3	Sat	Gonzaga (ESPN2)#	L, 58-77
13	Tue	vs. No. 14 Iona (truTV)~	W, 78-72
15	Thu	vs. No. 3 Marguette (CBS)~	2:45 p.m.

- Chicago Invitational Challenge
- Lumberjack Classic
- # 2012 Zappos.com WCC Championships
- NCAA Tournament

## BYU ATHLETIC COMMUNICATIONS

30 Smith Fieldhouse • Provo, Utah 84602 • BYUcougars.com • (801) 422-8948 MBB Contact: Kyle Chilton • O: (801) 422-4909 • C: (801) 372-2080 • kyle\_chilton@byu.edu

No. 14 BYU Cougars	No. 3 Marquette	Series Information	Up Next
2011-12 Record 26-8	2011-12 Record 25-7	Series tied 2-2	NCAA Third Round
WCC Record 12-4	Big East Record 14-4	Last Meeting	BYU/Marquette vs
Head Coach Dave Rose	Head Coach Buzz Williams	. Marquette won 81-70, 1/2/67	Murray State/Colorado State
Alma Mater Houston, 1983	Alma Mater . Oklahoma City, 1994	In Provo 1-0	March 17, Louisville
Career Record 185-53 (7th)	Career Record 108-61 (5th)	At Marquette 1-2	TV TBD
Record at BYU Same	Record at Marquette 94-44 (4th)	Neutral	Radio TBD

## **QUICK HITS**

2 ۷

- · BYU defeated Iona 78-72 in the first round of the NCAA Tournament in Dayton. The Cougars tralled by as many as 25 in the first half at 49-24 and by 18 (62-44) in the seocond half. BYU's come back was the largest deficit overcome in NCAA Tournament history. Noah Hartsock led the way with 23 points, including the go ahead three with 2:25 remaining.
- Four Cougars earned West Coast Conference honors: Noah Hartsock (All-WCC), Brandon Davies (All-WCC), Matt Carlino (All-WCC Honorable Mention and All-Freshman) and Craig Cusick (All-Academic).

#### PROJECTED STARTERS



6-2 • 175 • Fr. Scottsdale, Ariz. Bloomington South HS Pts Reb Ast Stl

12.4 3.0 4.6 1.4

6-3 • 195 • Fr. Las Vegas, Nev. Bishop Gorman HS Pts Reb Ast

4.5 1.7 1.6 1.1

> 6-5 • 215 • Sr. Abidjan, Cote d'Ivoire Brewster Academy Pts Reh Ast Stl

11.2 6.3 2.6 1.1



#34 • Noah Hartsock • F 6-8 • 230 • Sr. Bartlesville, Okla. Bartlesville HS Blk

Pts Reb Ast 16.9 5.2 1.5

Provo HS Pts Reb Ast 15.1 7.6 2.1 1.3

6-9 • 235 • Jr.

Provo, Utah

#10 • Matt Carlino • G Has scored in double figures in 15 games ... has hit a 3-pointer in 18 of 24 games  $\dots$  has posted 6-plus assists nine times ... had career-bests of 30 points and 4 steals at San Francisco ... posted a double-double against Buffalo with 10 points, 11 assists ... had 21 points, 8 assists vs. SCU ... posted 18 points, 5 assists vs. Gonzaga

#20 • Anson Winder • G Has started 15 games, including 6 at point guard and 9 at shooting guard ... has scored in double figures 5 times ... has posted 3-plus steals 7 times ... hit 6 of 7 threes vs. Buffalo, tied for the second-best single-game percentage at BYU ... scored a career-best 20 points vs. the Bulls ... had 10 points, 5 assists and 3 steals vs. Gonzaga

#1 • Charles Abouo • G Has started all 34 games ... shooting .439 from the field, .366 from 3 ... has scored in double figures 20 times this season ... had a double-double w/19 points, 16 rebounds vs. Longwood ... posted a double-double w/23 points, 12 boards vs. Pepperdine ... has posted 4-plus assists 11 times and 2-plus steals 12 times

> Leads the team in scoring and blocked shots ... is shooting .571 from the field and .841 from the free throw line ... has scored in double figures 30 times ... has scored 20-plus points 12 times ... has shot .500 or better in all but seven games and .600 or better in 13 games ... WCC Player of the Month for

#0 • Brandon Davies • F In WCC play was first in scoring (18.0) and fourth in rebounding (8.1) ... has eight double-doubles ... averaging at least one of everything (pts, reb, ast, stl, blk) ... shooting .518 from the field and .673 from the free throw line ... has scored in double figures in 20 of 21 games ... two-time WCC Player of the Week (Jan. 2 and Feb. 6)

## OFF THE BYU BENCH

2	Craig Cusick	G	6-2	185	lr	29	1.5	Orem. Utah (Utah)
5	Chris Collinsworth	F	6-9	235				Provo, Utah (Provo HS)
12	Josh Sharp	F	6-7	185	Fr.	1.3	1.4	Highland, Utah (Utah)
13	Brock Zylstra	G	6-6	210	Jr.	8.3	4.3	La Verne, Calif. (Bonita HS)
14	Nick Martineau	G	6-0	170	Jr.	0.8	0.4	Fruit Heights, Utah (Davis HS)
21	Stephen Rogers	F	6-8	195	Jr.	6.4	1.7	Mesa, Ariz. (Mesa CC)
24	Damarcus Harrison	G	6-5	190	Fr.	3.3	1.0	Greenwood, S.C. (Christ School)
33	Nate Austin	F/C	6-10	215	Fr.	4.1	3.7	Alpine, Utah (Lone Peak HS)
Rec	Ishirts							
3	Austin Nelson	G	6-0	160	Fr.	_	_	Henderson, Nev. (Coronado HS)
15	Jaren Sweeney	G/F	6-5	190	Fr.	_	_	Mesa, Ariz. (Mountain View HS)
42	lan Harward	F/C	6-10	215	Fr.	_	_	Orem, Utah (Orem HS)

Had 8 assists, 5 rebounds and 2 steals vs. Iona

Out with a knee injury

Did not play vs. Iona

Totaled 6 points, 4 rebounds, 3 assists and 1 block vs. Iona

Did not play vs. Iona

Out with a knee injury

Scored a career-best 12 points, hit 2 threes vs. Iona Had 3 points, 2 rebounds, 1 assist and 1 block vs. Iona

Coronado's all-time leader in scoring and assists

Earned first-team all-state honors and helped Mountain View to a state title Prepped at Orem High School where he averaged 14.0 points as a senior



## **COUGARS IN THE NCAA TOURNAMENT**

- The 2011-12 season marks BYU's 27th NCAA Tournament appearance in the program's history. The Cougars have a 15-29 record in the NCAA Tournament.
- BYU's 78-72 win over Iona set several marks. The Cougars trailed by 25 in the first half (49-25) before coming back to win, making it the biggest comeback in NCAA Tournament history. It also gave BYU a postseason win in three-straight seasons for the first time in program history.
- · With an 89-67 win over Gonzaga in the third round in 2011, BYU advanced to the Regional Semifinals for the first time since 1981.
- This is BYU's first time as a No. 14 seed in the NCAA Tournament and BYU's first time playing in Dayton and Louisville in the NCAA Tournament.
- BYU has gone to the NCAA Tournament nine out of the last 12 seasons (2001, 2003, 2004, 2007, 2008, 2009, 2010, 2011, 2012). BYU has earned a postseason tournament invite in 12 of the last 13 years (NIT in 2000, 2002, 2006).
- By earning a No. 3 seed in 2011, the Cougars matched their best seed in program history. BYU was also a No. 3 seed in 1980. BYU was a No. 4 seed in 1988. Other single-digit seeds included being a No. 5 seed in 1979, a No. 6 seed in 1981 (the year the Cougars advanced to the Elite Eight), a No. 7 seed in 1993 and 2010, and No. 8 seeds in 1984, 1995, 2007, 2008 and 2009. BYU has been a No. 12 seed in 2001, 2003 and 2004.
- BYU's 99-92 win over Florida in double overtime in 2010 was the program's first NCAA Tournament victory since 1993 when the No. 7 seed Cougars defeated SMU, 80-71, in Chicago. BYU lost to No. 2-seed Kansas, 90-76, in the second round that year.
- BYU is 10-17 in its opening round games in NCAA Tournament play.
- In 2010-11, BYU won two games in the NCAA Tournament for the first time since 1981 when the Cougars (as a No. 6 seed), defeated Princeton, 60-51 before upsetting No. 3-seed UCLA 78-55. BYU went on to defeat No. 2-seed Notre Dame on Danny Ainge's last-second, length-of-the-court dash, 51-50, to advance to the Regional Finals before losing to Ralph Sampson and No. 1-seed Virginia, 74-60.
- Current Cougar head coach Dave Rose is 4-5 in five NCAA Tournament appearances. Legendary BYU coach Stan Watts has the most NCAA Tournament wins with a 4-10 record in seven appearances followed by Frank Arnold (3-3 in three appearances), Ladell Andersen (2-3 in three appearances), Roger Reid (2-5 in five appearances) and Steve Cleveland (0-3 in three appearances).
- BYU head coach Dave Rose played in the NCAA Championship game for Houston's "Phi Slamma Jamma" team that lost to North Carolina State at the final buzzer in 1983.

## **BYU NCAA RESULTS**

Overall NC	AA Record:		
1950	Western Regional Semis (Kansas City) Baylor 56, BYU 55 Western Consolation (Kansas City) BYU 83, UCLA 62	1988	Mideast Regional (Birmingham, Ala.) (4) BYU 98, (13) NC-Charlotte 92 (OT) (5) Louisville 97, (4) BYU 76
1951	West First Round (Kansas City)	1990	East First Round (Hartford, Conn.) (5) Clemson 49, (12) BYU 47
	BYU 68, San Jose State 61 West Regional Semifinals (Kansas City) Kansas State 64, BYU 54 West Regional Consolation (Kansas City) Washington 80, BYU 67	1991	West First Round (Salt Lake) (10) BYU 61, (7) Virginia 48 West Second Round (Salt Lake) (2) Arizona 76, (10) BYU 61
1957	West Regional Semifinals (Corvallis, Ore.) California 86, BYU 59 West Regional Consolation (Convallis Ore.)	1992	West First Round (Boise, Idaho) (7) LSU 94, (10) BYU 83
1965	West Regional Consolation (Corvallis, Ore.) BYU 65, Idaho State 54 West Regional Semifinals (Provo) UCLA 100, BYU 76	1993	Midwest First Round (Chicago) (7) BYU 80, (10) SMU 71 Midwest Second Round (Chicago) (2) Kansas 90, (7) BYU 76
	West Regional Consolation (Provo) Oklahoma City 112, BYU 102	1995	Midwest First Round (Memphis,Tenn) (9) Tulane 76, (8) BYU 70
1969	West First Round (Las Cruces, N.M.) New Mexico State 74, BYU 62	2001	West First Round (San Diego, Calif.) (5) Cincinnati 84, (12) BYU 59
1971	West First Round (Logan, Utah) BYU 91, Utah State 82 West Reg. Semifinals (Salt Lake) UCLA 91, BYU 73	2003	South First Round (Spokane, Wash.) (5) Connecticut 58, (12) BYU 53
	West Reg. Consolation (Salt Lake) Pacific 84, BYU 81	2004	Phoenix Region First Round (Denver, Colo.) (5) Syracuse 80, (12) BYU 75
1972	West First Round (Pocatello, Idaho) Long Beach State 95, BYU 90	2007	South Region First Round (Lexington, Ky.) (9) Xavier 79, (8) BYU 77
1979	West Second Round (Tuscon, Ariz.) (4) San Francisco 86 (5) BYU 63	2008	West Region First Round (Anaheim, Calif.) (9) Texas A&M 67, (8) BYU 62
1980	West First Round (Ogden, Utah) (6) Clemson 71 (3) BYU 66	2009	West Region First Round (Philadelphia, Pa.) (9) Texas A&M 79, (8) BYU 66
1981	East Regional (Providence, R.I.) (6) BYU 60, (11) Princeton 51 (6) BYU 78, (3) UCLA 55 East Regional Semifinals (Atlanta)	2010	West Region First/Second Round (Oklahoma City, Okla.) (7) BYU 99, (10) Florida 92, 20T (2) Kansas State 84, (7) BYU 72
	(6) BYU 51, (2) Notre Dame 50 East Regional Finals (Atlanta) (1) Virginia 74, (6) BYU 60	2011	Southeast Region Second/Third Round (Denver) (3) BYU 74, (14) Wofford 66 (3) BYU 89, (11) Gonzaga 67 (3) BYU 74, (2) Florida 83, OT
1984	Mideast Regional (Birmingham, Ala.) (8) BYU 84, (9) UAB 68 (1) Kentucky 93, (8) BYU 68	2012	West Region First Round (Dayton (14) BYU 78, (14) Iona 72
1987	SE First Round (Birmingham, Ala.) (7) New Orleans 83, (10) BYU 79		(14 BYU) vs. (3) Marquette



- POINTS
  37, Jimmer Fredette vs Florida (3/18/10)-20T
  37, Danny Ainge vs UCLA (3/14/81)
  34, Jimmer Fredette vs. Gonzaga (3/19/11)
  32, Jimmer Fredette vs. Florida (3/24/11)-0T
  32, Jimmer Fredette vs. Wofford (3/17/11)
  30, Kresimir Cosic vs Utah State (3/13/71)
  29, Michael Smith vs NC Charlotte (3/17/88)
  27, Kresimir Cosic vs Long Beach (3/11/72)
  27, Alan Taylor vs Clemson (3/8/80)
  26, Michael Loyd, Jr. (3/18/10)-20T
  26, Gary Trost vs SMU (3/18/93)
  25, Jeff Chatman vs New Orleans (3/12/87)
  25, Mekeli Wesley vs Cincinnati (3/15/61)
  24, Steve Kelly vs UCLA (3/18/71)
  24, Riok Sanderson vs Kansas (3/20/93)
  24, Rafael Araujo vs. Syracuse (3/18/04)
  24, Keena Young vs Xavier (3/15/07)
  23, John Fairchild vs UCLA (3/12/65)
  23, Noah Hartsock vs. Iona (3/13/12)
  21, Jimmer Fredette vs. Kansas State (3/20/10)
  21, Danny Ainge vs Princeton (3/12/81)
  21, Travis Hansen vs. UConn (3/20/03)
  20, Russell Larson vs Tulane (3/16/95)
  FIELD GOALS
- FIELD GOALS
- FIELD GOALS

  14, Danny Ainge vs UCLA (3/14/81)

  13, Jimmer Fredette vs. Florida (3/18/10)-20T

  11, Jimmer Fredette vs. Florida (3/18/10)-20T

  11, Jimmer Fredette vs. Florida (3/24/11)-0T

  11, Jimmer Fredette vs. Florida (3/24/11)-0T

  11, Jeff Chatman vs New Orleans (3/12/87)

  11, Jimmer Fredette vs. Gonzaga (3/19/11)

  10, Bob Quinney vs OCU (3/13/65)

  10, Kresimir Cosic vs Utah State (3/13/71)

  10, Kenenth Roberts vs Tulane (3/16/95)

  10, Keena Young vs Xavier (3/15/07)

  10, Jimmer Fredette vs Wofford (3/17/11)

  10, Noah Hartsock vs. Iona (3/13/12)

  9, Steve Kelly vs UCLA (3/18/71)

  9, Kresimir Cosic vs Long Beach (3/11/72)

  9, Doug Richards vs Long Beach (3/11/72)

  9, Russell Larson vs SMU (3/18/93)

  9, Rafael Araujo vs. Syracuse (3/18/04)

  8, John Fairchild vs UCLA (3/12/65)

  8, Michael Smith vs Louisville (3/19/88)

  Mekeli Wesley vs Cincinnati (3/15/01)

  8, Travis Hansen vs. UConn (3/20/03)

  8, Brandon Davies vs. Iona (3/13/12)

  7, Kair Liimo vs NMSU (3/8/69)

  7, Jim Miller vs Pacific (3/20/71)

  7, Scott Runia vs San Francisco (3/10/79)

  7, Danny Ainge vs Princeton (3/12/81)

  FIELD GOALS ATTEMPED

- 7, Nick Sanderson vs Kansas (3/20/93)

  FIELD GOALS ATTEMPTED

  29, Jimmer Fredette vs. Florida (3/24/11)-OT
  26, Jimmer Fredette vs. Florida (3/18/10)-20T
  25, Michael Smith vs New Orleans (3/12/87)
  25, Jimmer Fredette vs. Wofford (3/17/11)
  23, Dick Nemelka vs OCU (3/13/65)
  23, Keena Young vs Xavier (3/15/07)
  23, Jimmer Fredette vs. Gonzaga (3/19/11)
  22, Danny Ainge vs UCLA (3/14/81)
  21, Steve Kelly vs Pacific (3/20/71)
  21, Travis Hansen vs. UConn (3/20/03)
  20, Kresimir Cosic vs Long Beach (3/11/72)
  20, Michael Smith vs Louisville (3/19/88)
  19, Kresimir Cosic vs Utah State (3/13/71)
  18, Bevin Fiyer vs UCLA (3/18/71)
  18, Bevin Rivon vs Louisiana State (3/13/9/22)
  17, John Fairchild vs UCLA (3/12/65)
  17, Alan Taylor vs San Francisco (3/10/79)
  17, Michael Smith vs NC Charlotte (3/17/88)

- 17, Michael Smith vs NC Charlotte (3/17/88)
  3-POINT FIELD GOALS
  7, Jimmer Fredette vs. Gonzaga (3/19/11)
  6, Nick Sanderson vs Kansas (3/20/93)
  5, Nick Sanderson vs Louisiana State (3/19/92)
  5, Mike Rose vs Xavier (3/15/07)
  4, Michael Smith vs Louisville (3/19/88)
  4, Luiz Lemes vs. Syracuse (3/18/04)
  4, Luiz Lemes vs. Syracuse (3/18/04)
  5, Jimmer Fredette vs. Florida (3/24/11)-OT
  6, Jackson Emery vs. Florida (3/24/11)-OT
  7, Jackson Emery vs. Kansas State (3/20/10)
  8, Jimmer Fredette vs. Florida (3/18/10)-2OT
  9, Michael Loyd, Jr. vs. Florida (3/18/10)-2OT
  1, Michael Loyd, Jr. vs. Flor

- 3-POINT FIELD GOALS ATTEMPTED
- 3-POINT FIELD GOALS ATTEMPTED
  15, Nick Sanderson vs Kanass (3/20/93)
  15, Jimmer Fredette vs. Florida (3/24/11)-OT
  13, Nick Sanderson vs Louisiana State (3/19/92)
  12, Jimmer Fredette vs. Gonzaga (3/19/11)
  10, Mark Bigelow vs. Syracuse (3/18/04)
  9, Michael Smith vs Louisville (3/19/84)
  9, Jonathan Tavernari vs. Texas A&M (3/20/08)
  9, Jimmer Fredette vs. Wofford (3/17/11)

- 8, Jimmer Fredette vs. Florida (3/18/10)-20T 8, Trent Whiting vs Cincinnati (3/15/01) 8, Jimmer Fredette vs. Texas A&M (3/20/08) 8, Jackson Emery vs. Gonzaga (3/19/11) 7, Jackson Emery vs. Florida (3/24/11)-0T 7, Mark Bigelow vs. UConn (3/20/03) 7, Luiz Lemes vs. Syracuse (3/18/04) 7, Austin Ainge vs Xavier (3/15/07) 7, Jonathan Tavernari vs. Texas A&M (3/19/09) 6, Jackson Emery vs. Kansas State (3/20/10) 6, Andy Toolson vs Clemson (3/15/90) 6, Robbie Reid vs Tulane (3/16/95) 6, Mike Rose vs Xavier (3/15/07)

#### FREE THROWS

- FREE THROWS

  13, Bernie Fryer vs Utah State (3/13/71)
  10, Jimmer Fredette vs. Kansas State (3/20/10)
  10, Jimmer Fredette vs. Wofford (3/17/11)
  9, Michael Loyd, Jr. vs. Florida (3/18/10)-20T
  9, Kresimir Cosic vs Long Beach (3/11/72)
  9, Danny Ainge vs UCLA (3/14/81)
  9, Jim Usevitch vs Louisville (3/19/88)
  8, Jimmer Fredette vs. Florida (3/18/10)-20T
  8, John Fairchild vs OCU (3/13/65)
  8, Marty Haws vs NC Charlotte (3/17/88)
  8, Mekeli Wesley vs Cincinnati (3/15/01)
  7, Jimmer Fredette vs. Florida (3/12/61)
  7, Jimmer Fredette vs. Florida (3/12/61)
  7, Janny Ainge vs. Princeton (3/12/81)
  7, Gany Trost vs SMU (3/18/93)
  6, Steve Kelly vs UCLA (3/18/71)
  6, Randy Reid vs Kansas (3/20/93)
  6, Rafael Araujo vs. Syracuse (3/18/04)

## FREE THROWS ATTEMPTED

- FREE THROWS ATTEMPTED
  15, Bernie Fryer vs Utah State (3/13/71)
  12, John Fairchild vs OCU (3/13/65)
  12, Jimmer Fredette vs. Wofford (3/17/11)
  11, Jimmer Fredette vs. Wofford (3/18/10)
  10, Michael Loyd, Jr. vs. Florida (3/18/10)-20T
  10, Jimmer Fredette vs. Florida (3/18/10)-20T
  10, Fred Roberts vs Princeton (3/12/81)
  10, Danny Ainge vs UCLA (3/14/81)
  10, Jim Usevitch vs Louisville (3/19/88)
  10, Gary Trost vs SMU (3/18/93)
  10, Jimmer Fredette vs. Texas A&M (3/19/09)
  9, Kresimir Cosic vs Long Beach (3/11/72)
  9, Marty Haws vs NC Charlotte (3/17/88)
  9, Mekeli Wesley vs Cincinnati (3/15/01)

## REBOUNDS

- REBOUNDS
  23, Kresimir Cosic vs UCLA (3/18/71)
  21, John Fairchild vs OCU (3/13/65)
  15, Kyle Collinsworth vs. Florida (3/24/11)-OT
  15, Michael Smith vs New Orleans (3/12/87)
  15, Brandon Davies vs. Iona (3/13/12)
  13, John Fairchild vs UCLA (3/12/65)
  13, Paul Ruffner vs NMSU (3/8/69)
  13, Kresimir Cosic vs Pacific (3/20/71)
  13, Kresimir Cosic vs Pacific (3/20/71)
  13, Kresimir Cosic vs Long Beach (3/11/72)
  13, Steve Trumbo vs UCLA (3/14/81)
  13, Michael Smith vs NC Charlotte (3/17/88)
  12, Steve Kramer vs Temple (3/14/66)
  12, Rafael Araujo vs. Syracuse (3/18/04)
  11, Kresimir Cosic vs Utah State (3/13/71)
  11, Michael Smith vs Louisville (3/19/88)
  11, Gary Trost vs Virginia (3/16/91)
  11, Gary Trost vs Virginia (3/16/91)
  11, Kyle Collinsworth vs Wofford (3/17/11)
  10, Steve Trumbo vs Washington (3/10/82)
  10, Jared Miller vs Kansas (3/20/93)
  10, Keena Young vs Xavier (3/15/07)

- ASSISTS
  9, Luiz Lemes vs. Syracuse (3/18/04)
  8, Randy Reid vs SMU (3/18/93)
  8, Gary Trost vs Kansas (3/20/93)
  8, Caraj Cusick vs. Iona (3/13/12)
  7, Steve Craig vs UCLA (3/14/81)
  7, Nathan Call vs Arizona (3/16/91)
  7, Nathan Call vs Louisiana State (3/19/92)
  7, Jimmer Fredette vs. Wofford (3/17/11)
  6, Bernie Fryer vs UCLA (3/18/71)
  6, Steve Kelly vs Pacific (3/20/71)
  6, Brian Taylor vs NC Charlotte (3/17/88)
  6, Robbie Reid vs Tulane (3/16/95)
  6, Lee Cummard vs. Texas A&M (3/19/09)
  6, Jimmer Fredette vs. Gonzaga (3/19/11)
- BLOCKED SHOTS

  10, Shawn Bradley vs Virginia (3/14/91)
  4, Greg Kite vs UCLA (3/14/81)
  2, Jeff Chatman vs Louisville (3/19/88)
  2, Kenneth Roberts vs Arizona (3/16/91)
  2, Steve Schreiner vs Arizona (3/16/91)
  2, Shawn Bradley vs Arizona (3/16/91)
  2, Jared Miller vs Arizona (3/16/91)
  2, Travis Hansen vs. UConn (3/20/03)
  2, James Anderson vs. Gonzaga (3/19/11)
  2, Noah Hartsock vs. Iona (3/13/12)
  2, Brandon Davies vs. Iona (3/13/12) **BLOCKED SHOTS**

## STFALS.

- 5, Robbie Reid vs Tulane (3/16/95) 4, Michael Loyd, Jr. vs. Florida (3/18/10)-20T 4, Nathan Call vs Louisiana State (3/19/92)

- Jimmer Fredette vs. Texas A&M (3/19/09) Kyle Collinsworth vs. Wofford (3/17/11) Noah Hartsock vs. Florida (3/24/11)-OT
- 3, Noah Hartsock vs. Florida (3/24/11)-0T
  3, Jonathan Tavernari vs. Florida (3/18/10)-20T
  3, Alan Taylor vs San Francisco (3/10/79)
  3, Danny Ainge vs UCLA (3/14/81)
  3, Danny Ainge vs Notre Dame (3/19/81)
  3, Andy Toolson vs Clemson (3/15/90)
  3, Travis Hansen vs. UConn (3/20/03)
  4, Jackson Emery vs. Gonzaga (3/19/11)
  3, Kyle Collinsworth vs. Gonzaga (3/19/11)
  3, Brandon Davies vs. Iona (3/13/12)

- MINUTES
  46, Jimmer Fredette vs. Florida (3/18/10)-20T
  44, Jimmer Fredette vs. Florida (3/24/11)-0T
  42, Noah Hartsock vs. Florida (3/24/11)-0T
  42, Michael Smith vs NC Charlotte (3/17/88)-0T
  40, Jackson Emery vs. Florida (3/18/10)-20T
  40, Fred Roberts vs Princeton (3/12/81)
  40, Danny Ainge vs Princeton (3/12/81)
  40, Danny Ainge vs Princeton (3/19/81)
  40, Danny Ainge vs Notre Dame (3/19/81)
  40, Andy Toolson vs Clemson (3/15/90)
  40, Cary Trost vs SMU (3/18/93)
  40, Luiz Lemes vs. Syracuse (3/16/04)
  40, Jimmer Fredette vs. Wofford (3/17/11)
  40, Jackson Emery vs. Wofford (3/17/11)

## CAREER POINTS

Jimmer Fredette - 18 Danny Ainge – 107 Kresimir Cosic – 89 184

Noah Hartsock – 81 Michael Smith – 80 Bernie Fryer – 75 Fred Roberts – 75

Devin Durrant – 67 Jim Usevitch – 63 Jackson Emery – 62 Jeff Chatman – 61

Jackson Emery – 62 Jeff Chatman – 61 Steve Kelly – 58 Russell Larson – 57 Nick Sanderson – 52 Gary Trost – 46 Alan Taylor – 43 Nate Call – 40 Mark Bigelow – 39 John Fairchild – 39 Steve Craig – 38 Marty Haws – 37 Jonathan Tavernari

Jonathan Tavernari Lee Cummard – 36 Charles Abouo – 34 Phil Tollestrup – 32 Rafael Araujo – 30 Mike Gardner – 30 Jared Miller – 30 Jim Miller – 30

Jared Miller – 30
Jim Miller – 30
Steve Kramer – 28
Bob Quinney – 28
Michael Loyd, Jr. – 28
Andy Toolson – 27
Mark Heslop – 26
Steve Schreiner – 26
Steve Schreiner – 26
Steve Schreiner – 26
Kevin Nixon – 24
Doug Richards – 24
Kenneth Roberts – 24
Scott Runia – 24
Brian Taylor – 24
Keena Young – 24
Tyler Haws – 24
Brandon Davies – 23
Trent Plaisted – 22
Greg Kite – 20
Stephen Rogers – 17
Logan Magnusson – 16
Kyle Collinsworth – 13
Damarcus Harrison – Anson Winder – 8
Chris Miles – 8
Sam Burgess – 6
Brock Zylstra – 6
Matt Carlino – 6
James Anderson – 4
Nate Austris – 28

James Anderson Nate Austin – 3



Official Basketball Box Score -- Game Totals -- Final Statistics San Diego vs BYU 03/02/12 8:30pm at Zappos.com WCC Championships

## San Diego 68 • 13-18

			Total	3-Ptr		Rei	oun	ias							
##	Player		FG-FGA	FG-FGA	FT-FTA	Off	Def	Tot	PF	TP	Α	TO	Blk	Stl	Min
00	ANDERSON, Christopher	*	6-9	1-2	1-1	2	4	6	0	14	6	2	0	4	34
01	DEE, Johnny	*	3-11	2-7	1-2	0	0	0	2	9	1	1	0	0	29
25	FAJEMISIN, Simi	*	0-0	0-0	1-2	0	2	2	4	1	0	2	0	1	14
32	RANCIFER, Ken	*	1-5	0-2	0-0	0	0	0	1	2	1	1	1	0	25
40	KRAMER, Dennis	*	5-13	1-7	6-8	1	8	9	2	17	2	4	0	0	32
03	NORRIS, Darian		2-5	1-3	0-0	0	1	1	1	5	0	2	0	2	24
20	MILES, Cameron		1-2	0-0	0-0	0	1	1	0	2	3	1	0	0	10
31	SINIS, John		2-4	1-2	0-0	1	1	2	2	5	0	0	0	0	9
34	MANRESA, Chris		6-6	0-0	1-3	1	5	6	4	13	1	5	0	0	23
	Team					2	1	3							
	Totals		26-55	6-23	10-16	7	23	30	16	68	14	18	1	7	200

FG % 1st Half: 13-26 50.0% 2nd half: 13-29 44.8% 3FG % 1st Half: 1-9 11.1% 2nd half: 5-14 35.7% FT % 1st Half: 7-10 70.0% 2nd half: 3-6 50.0% Game: 26-55 47.3%

Total 3-Ptr

#### BYU 73 • 25-7

							JO 411	٠.							
##	Player		FG-FGA	FG-FGA	FT-FTA	Off	Def	Tot	PF	TP	Α	TO	Blk	Stl	Min
00	DAVIES, Brandon	*	6-9	1-1	3-8	0	5	5	4	16	1	1	0	1	25
01	ABOUO, Charles	*	4-4	1-1	2-2	3	4	7	4	11	1	2	1	0	25
10	CARLINO, Matt	*	3-9	2-4	0-0	0	1	1	4	8	7	9	1	1	29
13	ZYLSTRA, Brock	*	5-8	2-3	0-0	0	6	6	2	12	2	1	1	4	35
20	WINDER, Anson	*	1-5	1-4	0-0	0	2	2	1	3	0	2	0	2	20
02	CUSICK, Craig		1-2	0-1	0-0	0	2	2	0	2	3	2	0	1	24
12	SHARP, Josh		0-1	0-0	0-0	0	0	0	0	0	0	0	0	0	1
21	ROGERS, Stephen		0-0	0-0	0-0	0	0	0	0	0	0	0	0	0	1
33	AUSTIN, Nate		1-2	0-0	0-0	1	1	2	2	2	3	0	0	1	13
34	HARTSOCK, Noah		8-13	0-1	3-4	1	4	5	0	19	0	0	2	0	27
	Team					1	0	1							
	Totals		29-53	7-15	8-14	6	25	31	17	73	17	17	5	10	200
3FC	6 % 1st Half: 14-28 50.0% 6 % 1st Half: 4-9 44.4% 7 % 1st Half: 2-2 100.0	2nd	t half: 15 t half: 3	-6 50.0	% Gan	ne: 2	7-15	46	.7% .7%						Deadball tebounds

Rebounds

FG % 1st Half: 14-28 50.0% 2nd half: 15-25 60.0% Game: 29-53 54.7% 3FG % 1st Half: 4-9 44.4% 2nd half: 3-6 50.0% Game: 7-15 46.7% FT% 1st Half: 2-2 10.00 2nd half: 6-12 50.0% Game: 8-14 57.1%

Officials: Scott Harris, Sam Haddad, Mike Peterson Technical fouls: San Diego-None. BYU-None. Attendance: 5037

Score by periods	1st	2nd	Total
San Diego	34	34	68
BYU	34	39	73

Last FG - USD 2nd-01:40, BY 2nd-05:38. Largest lead - USD by 2 2nd-19:51, BY by 9 2nd-05:38.

Points	In Paint 34	Off T/O 15	2nd Chance 10	Fast Break 6	Bench 25
BY	24	6	4	2	23

# Score tied - 5 times. Lead changed - 4 times

## **COUGARS DEFEAT SAN DIEGO**

LAS VEGAS - In its first ever West Coast Conference tournament game, the BYU men's basketball team survived a close one against the San Diego Toreros and moved on to the WCC semi-finals with a 73-68 win Thursday at the Orleans Arena.

The game came down to the wire, as San Diego refused to let BYU pull away in the final minutes. After the Toreros narrowed the lead to three at 71-68, the Cougars held USD scoreless for the final 1:37 to preserve the victory. Senior Noah Hartsock hit two key free throws with 6.5 seconds remaining to put the game out of San Diego's reach. Hartsock led the Cougars with 19 points, including 15 in the second half, in his first game back from a knee injury.

Junior Brandon Davies added 16 points, including 12 in the second half, while junior Brock Zylstra scored 12 and grabbed a team-high six rebounds. Senior Charles Abouo also hit double digits with 11 points on 4-of-4 shooting. Zylstra helped the Cougars jump out to an early lead by hitting his first three shots and scoring the first seven BYU points. Davies added four points following Zylstra's strong opening to put BYU up 11-4 within the first four minutes.

San Diego tied the game for the first time at the 6:40 mark with a steal and a fast break layup. The Toreros scored nine points on eight first-half BYU turnovers. The Cougars responded to San Diego's outburst with a 7-0 run before the Toreros ended the half with six straight points to tie the game at 34. Zylstra and Abouo scored 10 and nine points, respectively, to lead BYU in the opening half.

The Toreros took their first lead of the game with the first bucket of the second half to go up 36-34. Hartsock and Davies then combined to hit their next eight field goals to put BYU up 53-46 with 14:00 remaining. The post duo scored 18 of the Cougars' first 20 second-half points.

BYU pushed the lead to a game-high nine points at 68-59 with a 9-2 run with just over five minutes remaining. The Toreros slowly chipped away at the lead and had a shot to tie the game at 71 with less than 10 seconds remaining but missed a 3-pointer from the top of the key.

Official Basketball Box Score -- Game Totals -- Final Statistics BYU COUGARS vs GONZAGA BULLDOGS 03/03/12 8:30pm at LAV VEGAS, NV - ORLEANS ARENA

#### BYU COUGARS 58 • 25-8

			IULai	3-FU		Kei	Jour	lus							
##	Player		FG-FGA	FG-FGA	FT-FTA	Off	Def	Tot	PF	TP	Α	TO	Blk	Stl	Min
00	DAVIES, Brandon	f	7-11	0-0	3-8	0	2	2	4	17	1	3	2	0	30
01	ABOUO, Charles	f	3-9	1-5	5-7	4	6	10	3	12	1	1	0	0	36
10	CARLINO, Matt	g	4-12	2-6	2-2	0	3	3	2	12	4	5	0	1	33
13	ZYLSTRA, Brock	g	1-5	0-2	1-2	1	4	5	1	3	0	0	0	1	31
20	WINDER, Anson	g	0-1	0-1	0-0	0	0	0	2	0	0	1	0	1	8
02	CUSICK, Craig		0-2	0-1	0-0	0	1	1	1	0	0	0	0	0	10
12	SHARP, Josh		0-0	0-0	0-0	0	1	1	0	0	0	0	0	0	2
14	MARTINEAU, Nick		0-0	0-0	0-0	0	0	0	0	0	0	0	0	0	1
21	ROGERS, Stephen		0-1	0-1	0-0	0	1	1	0	0	0	1	0	0	5
24	HARRISON, Damarcus		0-0	0-0	0-0	0	0	0	0	0	0	0	0	0	1
33	AUSTIN, Nate		1-3	0-1	0-0	2	2	4	5	2	1	0	0	0	13
34	HARTSOCK, Noah		4-9	0-1	4-5	0	1	1	1	12	1	2	2	1	30
_	Team					1	2	3							
	Totals		20-53	3-18	15-24	8	23	31	19	58	8	13	4	4	200

FG % 1st Half: 8-25 32.0% 2nd half: 12-28 42.9% Game: 20-53 37.7% \$FG % 1st Half: 1-10 10.0% 2nd half: 2-8 25.0% Game: 3-18 16.7% FT % 1st Half: 9-11 81.8% 2nd half: 6-13 46.2% Game: 15-24 62.5%

### GONZAGA BULLDOGS 77 • 25-5

90	NEAGA DOLLDOGS 77	٠.													
			Total	3-Ptr		. Rel	boun	ıds							
##	Player		FG-FGA	FG-FGA	FT-FTA	Off	Def	Tot	PF	TP	Α	TO	Blk	Stl	Min
10	EDI, Guy Landry	f	4-8	1-4	2-3	1	0	1	2	11	1	0	0	2	37
0.	HARRIS, Elias	f	4-8	1-2	1-2	1	14	15	3	10	3	3	1	0	33
10	SACRE, Robert	С	3-5	0-0	1-3	2	3	5	3	7	0	3	0	1	28
4	PANGOS, Kevin	g	10-17	5-9	5-6	1	2	3	3	30	4	1	0	1	33
15	BELL JR., GARY	g	3-8	0-0	1-2	0	5	5	1	7	4	2	0	0	33
2	CARTER, Marquise		2-2	0-0	1-1	0	1	1	0	5	1	1	0	0	7
1	STOCKTON, David		0-0	0-0	1-2	0	0	0	0	1	1	1	0	0	6
5	SPANGLER, Ryan		1-1	0-0	0-0	0	0	0	1	2	0	0	0	0	3
2	MOENINGHOFF, Mathis		0-0	0-0	0-0	0	1	1	0	0	0	1	0	0	1
15	KEITA, Mathis		0-0	0-0	0-0	0	0	0	0	0	0	0	1	0	1
0	HART, Mike		1-1	0-0	0-0	1	2	3	0	2	0	1	0	0	9
35	DOWER, Sam		1-3	0-0	0-0	0	1	1	4	2	1	0	0	0	9
	Team					1	1	2							
	Totals		29-53	7-15	12-19	7	30	37	17	77	15	13	2	4	200
EC	04 1ct Half: 15-27 55 604	200	l bolfe 14	-26 53 6	10/ Can	no: .	20-51		70/						Sondha

Officials: Ken Ditty, Gregory Nixon, Michael Eggers
Technical fouls: BYU COUGARS-TEAM. GONZAGA BULLDOGS-None.
Attendance: 78288
Mest Gonzaga in WCC title game for 15th straight year...Will play Saint Mary's in
the championship for the fourth straight season Monday at 6 p.m. PT...GU has
won 2 of last 3 meetings, GU winning in 2009 and 2011.

Score by periods	1st	2nd	Total
BYU COUGARS	26	32	58
GONZAGA BULLDOGS	38	39	77

Last FG - BY 2nd-02:10, GON 2nd-03:45. Largest lead - BY None, GON by 21 2nd-04:15.

## **COUGARS FALL TO GONZAGA**

LAS VEGAS - Four Cougars scored in double figures as the BYU men's basketball team fell 77-58 to the Gonzaga Bulldogs in the West Coast Conference tournament semifinals on Saturday.

Junior Brandon Davies led the way for BYU with 17 points on 7-for-11 shooting. Charles Abouo, Noah Hartsock and Matt Carlino scored 12 points apiece. Abouo also grabbed 10 rebounds to finish with a double-

The Cougars went 3 of 18 from beyond the arc, 20 of 53 from the field and 15 of 24 from the free-throw line. Freshman Kevin Pangos paced the Bulldogs with 30 points and five treys. Gonzaga finished the game 29 of 53 from the field and 7 of 15 from beyond the 3-point line.

Gonzaga jumped out to a 19-5 lead in the first six minutes of the half as BYU was unable to hit shots on the offensive end. The Cougars shot 8 for 25 and 1 for 10 from three in the opening 20 minutes.

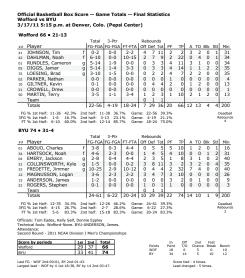
After falling behind 30-12 following a technical foul at the 7:40 mark, the Cougars fought back to get within 10 at 34-24 with just over two minutes to play. About keyed the run with back-to-back three-point plays.

Abouo and Davies each scored seven points to lead BYU in the first half. The Cougars trailed 38-26 heading into the locker room.

Davies scored eight of the first 10 for the Cougars in the second half to keep BYU within 10 points. Despite Davies' efficiency, BYU was unable to get within single digits for the remainder of the game.

Carlino hit two 3s in just over two minutes to get BYU within 11 with 9:54 left in the game. Gonzaga responded every time the Cougars narrowed the deficit and expanded the lead to 20 at 69-49 with an 11-2 run with 5:45 left in the game.





## BYU VS. WOFFORD, NCAA SECOND ROUND

DENVER, Colo. (Mar. 17, 2011) - For the secondstraight year, the No. 3 seeded BYU men's basketball team advanced in the NCAA Tournament, defeating No. 14 seed Wofford 74-66 Thursday at the Pepsi Center in Denver.

Senior guard Jimmer Fredette scored a game-high 32 points on 10-of-25 shooting, adding eight assists and five rebounds. Charles Abouo, Noah Hartsock and Logan Magnusson each joined Fredette in double figures, posting 10 points apiece, with Magnusson adding seven rebounds and Abouo and Hartsock adding five boards each.

The Cougars grabbed the early 7-6 lead on a Fredette layup in the first four minutes of play. Hartsock scored three points and added a block during that stretch. Hartsock's block moved him into fourth place all-time at BYLL with the 120th of his career.

However, the Terriers fought back and would tie the score at 17 with 8:03 remaining in the first half on the heels of a 7-0 run. The Cougars would retake the lead after finishing the first half with a 12-4 run to give BYU a 33-29 edge.

Fredette led the Cougars in the first half with 15 points on 5-of-12 shooting and five assists, while Hartsock added 10 points on 4-of-5 shooting, with four rebounds, two steals and two blocks. Freshman Kyle Collinsworth grabbed seven rebounds in the first half, just three shy of his career high. He would set a new career high in the second half, finishing with 11 rebounds on the night.

BYU went on a 6-2 run to begin the second half and take a 39-32 lead. Fredette continued to lead the Cougars, starting the second half with eight points in the first six minutes of the second frame.

A three-pointer by Magnusson at the 7:56 mark gave the cougars a 55-47 lead and Fredette his seventh assist of the game. Magnusson scored eight of his 10 points in the second half.

Before fouling out at the 1:51 mark, Abouo scored 10 points, all in the second half, while adding five rebounds and one steal on the night.

A free throw at the 2:58 mark added to Fredette's game-high total of 32 and gave the Cougars their biggest lead of the night, a 14-point 67-53 advantage. Fredette now has 1,002 points this season to become the first BYU player with 1,000 points in one season.

Go	nzaga 67 • 25-10														
	P.I		Total FG-FGA	3-Ptr	FT-FTA		oun		PF	TP	٠.		Blk		١,
::	Player	f	8-12	0-1	7-7		Def '		2	18	Α 0		DIK 1	1	
20	HARRIS, Elias		5-9	0-1	7-9	2	5	7	3	17	1	5	4	1	
00	SACRE, Robert	c				1	4	5	2	1/	4	1	- 4	0	
02	CARTER, Marquise GOODSON, Demetri	9	0-6	0-1	0-0 1-2	1	0	1	2	1	2	2	0	1	
41	GRAY, Steven	9	6-16	2-5	4-4	0	3	3	4	18	7	3	0	1	
10	AROP, Mangisto	q	0-10	0-0	0-0	0	0	0	0	10	0	0	0	0	
	STOCKTON, David		0-0	0-0	0-0	0	2	2	2	0	4	0	0	0	
11	OLYNYK, Kelly		2-3	0-2	1-2	0	2	2	0	5	0	0	0	0	
22	MOENNINGHOFF, Mathi		0-0	0-0	0-0	0	1	1	2	0	0	0	0	0	
25	KEITA, Mathis		0-0	0-0	0-0	0	0	0	0	0	0	0	0	0	
30	HART. Mike		0-1	0-0	0-0	1	0	1	0	0	0	0	0	0	
35	DOWER, Sam		3-6	0-0	2-2	3	1	4	2	8	0	1	0	0	
33	Team		3.0	0-0	2.2	1 3	0	2	2	0	0	1	0	0	
_	Totals		24-57	2-9	17-21	12	24	36	19	67	18	15	5	4	2
вч	'U 89 • 32-4	2nd	half: 6	-2 50.0 i-8 75.0	1% Gar	ne: 1	ouni	81							
BY	<b>'U 89 • 32-4</b> Player		Total	3-Ptr FG-FGA	FT-FTA	Reb Off	7-21 ouni Def	81 ds Tot	.0% PF	TP			Blk	Stl	L
## 01	Player ABOUO, Charles	f	Total FG-FGA 3-7	3-Ptr FG-FGA 0-2	FT-FTA	Ret Off	7-21 louni Def	sis Tot 4	.0% PF 3	8	1	2	1	Stl 2	ŀ
## 01 34	Player ABOUO, Charles HARTSOCK, Noah	f	Total FG-FGA 3-7 5-5	3-Ptr FG-FGA 0-2 3-3	FT-FTA 2-2 0-0	Ret Off 0	7-21 louni Def	ss Tot 4	.0% PF 3	8	1 2	2	1	Sti 2	
## 01 34 04	Player ABOUO, Charles HARTSOCK, Noah EMERY, Jackson	f f g	Total FG-FGA 3-7 5-5 6-11	3-Ptr FG-FGA 0-2 3-3 3-8	FT-FTA 2-2 0-0 1-2	Ret Off 0 1 0	7-21 louni Def '	is Tot 4 3	PF 3 3 3 3	8 13 16	1 2 4	0 0	1 0	Sti 2 1	
## 01 34 04 31	Player ABOUO, Charles HARTSOCK, Noah EMERY, Jackson COLLINSWORTH, Kyle	f f g	Total FG-FGA 3-7 5-5 6-11 2-5	3-Ptr FG-FGA 0-2 3-3 3-8 0-1	FT-FTA 2-2 0-0 1-2 2-3	Ret Off 0 1 0	7-21 louni Def ' 4 2 3 6	1s Tot 4 3 3 7	PF 3 3 3 1	8 13 16 6	1 2 4 2	0 0 2	1 1 0	Stl 2 1 3 3 3	
## 01 34 04 31 32	Player ABOUO, Charles HARTSOCK, Noah EMERY, Jackson COLLINSWORTH, Kyle FREDETIE, Jimmer	f f g	Total FG-FGA 3-7 5-5 6-11 2-5 11-23	3-Ptr FG-FGA 0-2 3-3 3-8 0-1 7-12	FT-FTA 2-2 0-0 1-2 2-3 5-5	Ret Off 0 1 0	7-21 louni Def 1 4 2 3 6 2	ss Tot 4 3 7 2	PF 3 3 3 1 0	8 13 16 6 34	1 2 4 2 6	0 0 2 3	1 0 1 0	Stl 2 1 3 3 1	
## 01 34 04 31 32 12	Player ABOUO, Charles HARTSOCK, Noah EMERY, Jackson COLLINSWORTH, Kyle FREDETTE, Jimmer MAGNUSSON, Logan	f f g	Total FG-FGA 3-7 5-5 6-11 2-5 11-23 0-1	3-Ptr FG-FGA 0-2 3-3 3-8 0-1 7-12 0-0	FT-FTA 2-2 0-0 1-2 2-3 5-5 0-0	Ret Off 0 1 0 0 0 0	7-21 louni Def 2 3 6 2	ss Tot 4 3 7 2	PF 3 3 3 1 0 4	8 13 16 6 34 0	1 2 4 2 6	2 0 0 2 3 1	1 0 1 0 0	Stl 2 1 3 3 1 0	
## 01 34 04 31 32 12	Player ABOUO, Charles HARTSOCK, Noah EMERY, Jackson COLLINSWORTH, Kyle FREDETTE, Jimmer MAGRUSSON, Logan ZYLSTRA, Brock	f f g	Total FG-FGA 3-7 5-5 6-11 2-5 11-23 0-1 0-0	3-Ptr FG-FGA 0-2 3-3 3-8 0-1 7-12 0-0 0-0	FT-FTA  2-2  0-0  1-2  2-3  5-5  0-0  0-0	Ret Off 0 1 0 0 0 0 0	7-21 Def 4 2 3 6 2 1	sis Tot 4 3 7 2 1	PF 3 3 3 1 0 4 0	8 13 16 6 34 0	1 2 4 2 6 1	2 0 0 2 3 1	1 0 1 0 0 0	Stl 2 1 3 3 1 0 0	
## 01 34 04 31 32 12 13	Player ABOUO, Charles HARTSOCK, Noah EMERY, Jackson COLLINSWORTH, Kyle FREDETTE, Jimmer MAGRUSSON, Logan ZYLSTRA, Brock MARTINEAU, Nick	f f g	Total FG-FGA 3-7 5-5 6-11 2-5 11-23 0-1 0-0 0-1	3-Ptr FG-FGA 0-2 3-3 3-8 0-1 7-12 0-0 0-0	FT-FTA 2-2 0-0 1-2 2-3 5-5 0-0 0-0	Ret Off 0 1 0 1 0 0 0	7-21 louni Def 4 2 3 6 2 1 0	sis Tot 4 3 7 2 1 0	PF 3 3 3 1 0 4 0 0	8 13 16 6 34 0 0	1 2 4 2 6 1 0	2 0 0 2 3 1 0	1 0 1 0 0 0 0	Stl 2 1 3 3 1 0 0	
## 01 34 04 31 32 12	Player ABOUO, Charles HARTSOCK, Noah EMERY, Jackson COLLINSWORTH, Kyle FREDETTE, Jimmer MAGNUSSON, Logan ZYLSTRA, Brock MARTINEAU, Nick ANDERSON, James	f f g	Total FG-FGA 3-7 5-5 6-11 2-5 11-23 0-1 0-0 0-1 1-2	3-Ptr FG-FGA 0-2 3-3 3-8 0-1 7-12 0-0 0-0 0-0	FT-FTA  2-2  0-0  1-2  2-3  5-5  0-0  0-0	Ret Off 0 1 0 0 0 0 0	7-21 Def 4 2 3 6 2 1	sis Tot 4 3 7 2 1 0 0	PF 3 3 3 1 0 4 0	8 13 16 6 34 0	1 2 4 2 6 1	2 0 0 2 3 1	1 0 1 0 0 0	Stl 2 1 3 3 1 0 0	
## 01 34 04 31 32 12 13 14	Player ABOUO, Charles HARTSOCK, Noah EMERY, Jackson COLLINSWORTH, Kyle FREDETTE, Jimmer MAGNUSSON, Logan 2YLSTRA, Brock MARTINEAU, Nick ANDERSON, James ROGERS, Stephen	f f g	Total FG-FGA 3-7 5-5 6-11 2-5 11-23 0-1 0-0 0-1	3-Ptr FG-FGA 0-2 3-3 3-8 0-1 7-12 0-0 0-0	FT-FTA 2-2 0-0 1-2 2-3 5-5 0-0 0-0 0-0 0-0	Ret Off 0 1 0 1 0 0 0	7-21 Def 4 2 3 6 2 1 0	sis Tot 4 3 7 2 1 0	PF 3 3 3 1 0 4 0 0 4	8 13 16 6 34 0 0 0	1 2 4 2 6 1 0 0	2 0 0 2 3 1 0 0	1 0 1 0 0 0 0	Stil 2 1 3 3 1 0 0 0 0 0 0 0	
## 01 34 04 31 32 12 13 14	Player ABOUO, Charles HARTSOCK, Noah EMERY, Jackson COLLINSWORTH, Kyle FREDETTE, Jimmer MAGNUSSON, Logan ZYLSTRA, Brock MARTINEAU, Nick ANDERSON, James	f f g	Total FG-FGA 3-7 5-5 6-11 2-5 11-23 0-1 0-0 0-1 1-2	3-Ptr FG-FGA 0-2 3-3 3-8 0-1 7-12 0-0 0-0 0-0 1-2	FT-FTA 2-2 0-0 1-2 2-3 5-5 0-0 0-0 0-0 0-0	Ret Off 0 1 0 0 0 0 0 0 2	7-21 sound 00 4 2 3 6 2 1 0 0 0 3 2	sis Tot 4 3 3 7 2 1 0 0 0 3	PF 3 3 3 1 0 4 0 0 4	8 13 16 6 34 0 0 0	1 2 4 2 6 1 0 0 1	2 0 0 2 3 1 0 0	1 0 1 0 0 0 0	Stil 2 1 3 3 1 0 0 0 0 0 0 0	
## 01 34 04 31 32 12 13 14 15 21	U 89 • 32-4  Player  ABOUO, Charles HARTSOCK, Noah EMERY, Jackson COLLINSWORTH, Kyle FREDETTE, Jimmer MAGNUSSON, Logan ZYLSTRA, Brock MARTINEAU, Nick ANDERSON, James ROGEKS, Stephen Team	f f g g	Total FG-FGA 3-7 5-5 6-11 2-5 11-23 0-1 0-0 0-1 1-2 3-4	3-Ptr FG-FGA 0-2 3-3 3-8 0-1 7-12 0-0 0-0 0-0 1-2	% Gar 2-2 0-0 1-2 2-3 5-5 0-0 0-0 0-0 3-3	Reb Off 0 1 0 0 0 0 0 0 0 0 0 0 0 0 0 0 0 0 0	7-21 pound 4 2 3 6 2 1 0 0 0 3 2 2 2	81 Tot 4 3 7 2 1 0 0 0 3 4 27	PF 3 3 3 1 0 4 0 0 4 1	8 13 16 6 34 0 0 2 10	1 2 4 2 6 1 0 0 1	2 0 2 3 1 0 0 0	1 0 1 0 0 0 0 2	Stil 2 1 3 3 3 1 0 0 0 0 0 0 1 1 0	2
## 01 34 04 31 32 12 13 14 15 21	U 89 • 32-4  Player ABOUO, Charles HARTSOCK, Noah EMERY, Jackson COLLINSWORTH, Kyle COLLINSWORTH, Kyle COLLINSWORTH, Kyle MAGNUSSON, Loga TCISTRA, Brock MATTINEAU, Nick ANDERSON, James ROGERS, Stephen Team Totals  Totals  **Signature** **	f f g g	Total FG-FGA 3-7 5-5 6-11 2-5 11-23 0-1 0-0 0-1 1-2 3-4 31-59	3-Ptr FG-FGA 0-2 3-3 3-8 0-1 7-12 0-0 0-0 0-0 1-2	FT-FTA 2-2 0-0 1-2 2-3 5-5 0-0 0-0 0-0 3-3 13-15	Ret Off 0 1 0 0 0 0 0 0 2	7-21 round Def 4 2 3 6 2 1 0 0 0 3 2 2 3 1-59	81 4 3 3 7 2 1 0 0 0 3 4 27	PF 3 3 3 3 1 0 4 4 1 1 19 .5%	8 13 16 6 34 0 0 2 10	1 2 4 2 6 1 0 0 1	2 0 2 3 1 0 0 0	1 0 1 0 0 0 0 2	Stil 2 1 3 3 1 0 0 0 0 0 0 0 0 10	De.
## 01 34 04 31 32 12 13 14 15 21	U 89 • 32-4  Player ABOUQO, Charles HABOUQO, Machine HABOUQO, Limmer HABOUQO, James HABOUQOO, James HABOUQOO, Ja	f f g g g	Total FG-FGA 3-7 5-5 6-11 2-5 11-23 0-1 0-0 1 1-2 3-4 31-59 thalf: 16 half: 16 half: 16 half: 16 half: 16	3-Ptr FG-FGA 0-2 3-3 3-8 0-1 7-12 0-0 0-0 0-0 1-2 14-28	FT-FTA  2-2 0-0 1-2 2-3 5-5 0-0 0-0 0-0 3-3  13-15 % Gar	Reb Off 0 1 0 0 0 0 0 0 0 0 0 0 0 0 0 0 0 0 0	7-21 Def 4 2 3 6 2 1 0 0 0 3 2 2 3 1-59 4-28	81 4 3 3 7 2 1 0 0 0 3 4 27 52 52 52 53 54 55 56 57 57 57 57 57 57 57 57 57 57	PF 3 3 3 1 0 4 0 0 4 1 1 19 5% 0%	8 13 16 6 34 0 0 2 10	1 2 4 2 6 1 0 0 1	2 0 2 3 1 0 0 0	1 0 1 0 0 0 0 2	Stil 2 1 3 3 1 0 0 0 0 0 0 0 0 10	De.
## 01 34 04 31 32 12 13 14 15 21	U 89 • 32-4  Player ABOUO, Charles HARTSOCK, Noah EMERY, Jackson COLLINSWORTH, Kyle COLLINSWORTH, Kyle COLLINSWORTH, Kyle COLLINSWORTH, Kyle MAGNUSSON, Logan ZYLSTRA, Brock MARTINEAU, Nick ANDERSON, James ROGERS, Stephen Todals Todals % 1st Haif: 15-18 53.6% % 1st Haif: 15-17 52.9% % 1st Haif: 15-17 52.9%	f f g g g	Total FG-FGA 3-7 5-5 6-11 2-5 11-23 0-1 0-0 1-2 3-4 31-59 thalf: 16 thalf: 5 thalf: 5 thalf: 7	3-Ptr FG-FGA 0-2 3-3 3-8 0-1 7-12 0-0 0-0 1-2 14-28 i-31 51.6	FT-FTA  2-2 0-0 1-2 2-3 5-5 0-0 0-0 0-0 3-3  13-15 % Gar	Reb Off 0 1 1 0 0 0 0 0 0 0 2 4 4 ne: 3 ne: 1 1	7-21 Def 4 2 3 6 2 1 0 0 0 3 2 2 3 1-59 4-28	81 4 3 3 7 2 1 0 0 0 3 4 27 52 52 52 53 54 55 56 57 57 57 57 57 57 57 57 57 57	PF 3 3 3 1 0 4 0 0 4 1 1 19 5% 0%	8 13 16 6 34 0 0 2 10	1 2 4 2 6 1 0 0 1	2 0 2 3 1 0 0 0	1 0 1 0 0 0 0 2	Stil 2 1 3 3 1 0 0 0 0 0 0 0 0 10	Des Reb
## 01 34 04 31 32 12 13 14 15 21 From Series	U 89 • 32-4  Player ABOUQO, Charles HABOUQO, Machine HABOUQO, Limmer HABOUQO, James HABOUQOO, James HABOUQOO, Ja	f f g g g	Total FG-FGA 3-7 5-5 6-11 2-5 11-23 0-1 1-2 3-4 31-59 thalf: 16 thalf: 5 Greene	3-Ptr FG-FGA 0-2 3-3 3-8 0-1 7-12 0-0 0-0 1-2 14-28 i-31 51.6	FT-FTA  2-2 0-0 1-2 2-3 5-5 0-0 0-0 0-0 3-3  13-15 % Gar	Reb Off 0 1 1 0 0 0 0 0 0 0 2 4 4 ne: 3 ne: 1 1	7-21 Def 4 2 3 6 2 1 0 0 0 3 2 2 3 1-59 4-28	81 4 3 3 7 2 1 0 0 0 3 4 27 52 52 52 53 54 55 56 57 57 57 57 57 57 57 57 57 57	PF 3 3 3 1 0 4 0 0 4 1 1 19 5% 0%	8 13 16 6 34 0 0 2 10	1 2 4 2 6 1 0 0 1	2 0 2 3 1 0 0 0	1 0 1 0 0 0 0 2	Stil 2 1 3 3 1 0 0 0 0 0 0 0 0 10	Des Reb
88 01 34 04 31 32 12 13 14 15 21 Fit offit Tesc Attic	U 89 • 32-4  Player  ABOUO, Charles  HARTSOCK, Noah  EMRRY, Jacksock, Noah  EMRRY, Jacksock, Noah  EMRRY, Jacksock, Noah  MARTINEAU, Nick  ANDERSON, James  ROGERS, Stephen  Totals  % 1st Hair 15-78 53-6%  % 1st Hair 15-78 52-7%  Solaki Lish Jones, Tom Bades, To  Calabi Lish Jones, Tom Bades, To  Calabi Lish Jones, Tom Bades, To	f f g g g g g g g g g g g g g g g g g g	Total FG-FGA 3-7 5-5 6-11 2-5 11-23 0-1 0-0 0-1 1-2 3-4 31-59 half: 16 1 half: 5 6 half: 7 Greene wone.	3-Ptr FG-FGA 0-2 3-3 3-8 0-1 7-12 0-0 0-0 0-0 1-2 14-28 3-3 151.6 14-58 87.5	FT-FTA 2-2 0-0 1-2 2-3 5-5 0-0 0-0 0-0 3-3 13-15 % Gar % Gar	Reb Off 0 1 1 0 0 0 0 0 0 0 2 4 4 ne: 3 ne: 1 1	7-21 Def 4 2 3 6 2 1 0 0 0 3 2 2 3 1-59 4-28	81 4 3 3 7 2 1 0 0 0 3 4 27 52 52 52 53 54 55 56 57 57 57 57 57 57 57 57 57 57	PF 3 3 3 1 0 4 0 0 4 1 1 19 5% 0%	8 13 16 6 34 0 0 2 10	1 2 4 2 6 1 0 0 1	2 0 2 3 1 0 0 0	1 0 1 0 0 0 0 2	Stil 2 1 3 3 1 0 0 0 0 0 0 0 0 10	Des Reb
88 01 34 04 31 32 12 13 14 15 21 Fit offit Tesc Attic	U 89 • 32-4  Player  ABGUO, Charles  HARTSOCK, Noah  EMERY, Jacks, Noah  EMERY, Jacks, No  COLLINSWORTH, Kyle  MAGNUSSON, Logan  MAGNUSSON, Logan  MAGNUSSON, Logan  MAGNUSSON, John  MAGNUSSON,	f f g g g g g g g g g g g g g g g g g g	Total FG-FGA 3-7 5-5 6-11 2-5 11-23 0-1 0-0 0-1 1-2 3-4 31-59 half: 16 1 half: 5 6 half: 7 Greene wone.	3-Ptr FG-FGA 0-2 3-3 3-8 0-1 7-12 0-0 0-0 0-0 1-2 14-28 3-3 151.6 14-58 87.5	FT-FTA 2-2 0-0 1-2 2-3 5-5 0-0 0-0 0-0 3-3 13-15 % Gar % Gar	Reb Off 0 1 1 0 0 0 0 0 0 0 2 4 4 ne: 3 ne: 1 1	7-21 Def 4 2 3 6 2 1 0 0 0 3 2 2 3 1-59 4-28	81 4 3 3 7 2 1 0 0 0 3 4 27 52 52 52 53 54 55 56 57 57 57 57 57 57 57 57 57 57	PF 3 3 3 1 0 4 0 0 4 1 1 19 5% 0%	8 13 16 6 34 0 0 2 10	1 2 4 2 6 1 0 0 1	2 0 2 3 1 0 0 0	1 0 1 0 0 0 0 2	Stil 2 1 3 3 1 0 0 0 0 0 0 0 0 10	Des Reb
## 01 34 04 31 12 13 14 15 21 FG 3FG F Thir	U 89 + 32-4  Player ABOUJO, Charles HARTSOCK, Noah HARTSOCK, Noah PEREY, Jacksock, Noah PEREY, Taksock, Noah RANGER, Brock MARTINEAU, Brock AMORESON, James COCIES, Stephen Totals September 15-28  Size Hart 15-2	f f g g g g g g g g g g g g g g g g g g	Total FG-FGA 3-7 5-5 6-11 2-5 11-23 0-1 0-0 1-2 3-4 31-59 6 half: 16 half: 5 d half: 5 Greene wone.	3-Ptr FG-FGA 0-2 3-3 3-8 0-1 7-12 0-0 0-0 1-2 14-28 6-31 51.6 6-31 45.5 7-8 87.5	FT-FTA 2-2 0-0 1-2 2-3 5-5 0-0 0-0 0-0 3-3 13-15 % Gar % Gar	Reb Off 0 1 1 0 0 0 0 0 0 0 2 4 4 ne: 3 ne: 1 1	7-21 round Def ' 4 2 3 6 2 1 0 0 0 3 2 23 1-59 4-28 3-15	81 43 3 7 2 1 0 0 0 3 4 27 52 50 86	PF 3 3 3 3 1 0 4 0 0 0 4 1 1 19 .5% .0% .7%	8 13 16 6 34 0 0 0 2 10	1 2 4 2 6 1 0 0 1 0	2 0 0 2 3 1 0 0 0 0 0 8	1 1 0 0 0 0 0 0 2 1	Stil 2 1 3 3 3 1 0 0 0 0 0 0 10 10	Des Reb
## 01 34 04 31 12 13 14 15 21 FG 3FG F Thir	U 89 - 32-4  Player AGOUQ, Charles HARTSOCK, Noah PEREY, Jacksock, Noah HARTSOCK, Noah HARTSOCK, Noah PEREY, Jacksock, Noah AGOUG, Noah AG	f f g g g g 2nd	Total FG-FGA 3-7 5-5 6-11 2-5 11-23 0-1 0-0 0-1 1-2 3-4 31-59 6 half: 16 6 half: 5 6 half: 7 6 Greene Wone.	3-Ptr FG-FGA 0-2 3-3 3-8 0-1 7-12 0-0 0-0 0-0 1-2 14-28 i-31 51.6 5-11 45.5 87.5	FT-FTA 2-2 0-0 1-2 2-3 5-5 0-0 0-0 0-0 3-3 13-15 % Gar % Gar	Reb Off 0 1 1 0 0 0 0 0 0 0 2 4 4 ne: 3 ne: 1 1	7-21 Def 4 2 3 6 2 1 0 0 0 3 2 2 3 1-59 4-28	81 43 3 7 2 1 0 0 0 3 4 27 52 50 86	PF 3 3 3 1 0 4 0 0 4 1 1 19 55% .7%	8 13 16 6 34 0 0 0 2 10	1 2 4 2 6 1 0 0 1 1 0 0 1 1 7	2 0 0 2 3 1 0 0 0 0 0 8	1 1 0 1 0 0 0 0 0 2 1	Stil 2 1 3 3 3 1 0 0 0 0 0 0 10 10	

## BYU VS. GONZAGA, NCAA THIRD ROUND DENVER, Colo. (Mar. 19, 2011) - BYU men's basketball advanced to the Sweet 16 in the NCAA tournament

for the first time since 1981 with a convincing 89-67 victory over Gonzaga in Denver on Saturday.

Jimmer Fredette led the Cougars with 34 points and six assists. Three other players contributed double-digit points as Jackson Emery and Noah Hartsock scored 16 and 13 points, respectively, while Stephen Rogers added 10. Hartsock shot a perfect 5-for-5 from the field and 3-for-3 from long-range. Meanwhile, it was the freshman Kyle Collinsworth who led the BYU rebounding effort with seven.

Despite trailing 2-0 off an early bucket by the Bulldogs, the Cougars proceeded to go on a 5-0 run to take an 8-4 lead off an Emery three followed by a Charles Abouo basket. Emery would go on to hit two more treys in the first half and Fredette converted 4-for-6 from behind the arc.

BYU's post presence was plagued early as Hartsock got called for two fouls in the first five minutes of play. Rogers and James Anderson came into the game and played valuable minutes as Rogers scored 10 first half points and Anderson added two blocks.

BYU took their largest lead of the first half with 1:10 remaining as Collinsworth made a jumper to give the Cougars a nine-point advantage. Gonzaga would score two more from the free throw line to make the halftime score 45-38

The Cougars opened up the second half with an 11-2 run to extend their lead to 17. The Bulldogs battled back, and with 12:24 remaining, Steven Gray hit a three-pointer to cut the BYU lead to eight and cap a 7-0 run while forcing Cougar head coach Dave Rose to call a timeout. BYU came out of the huddle and immediately stopped the Gonzaga run with an Emery jumper.

Fredette and Hartsock hit back-to-back threes to give the Cougars a 20-point lead with 8:17 remaining. BYU never let up and with 4:41 to play, an and-one lay up by Fredette followed by a Hartsock steal and dish to Emery for a layup gave the Cougars their largest lead of the night, 82-59.

After another Hartsock three-pointer, and with just over a minute to play, Rose cleared the BYU bench en route to an 89-67 win.

### A TO BILL 3-PP* Rebounds ### A TO BILL 3-	34 I	HARTSOCK, Noah													
34 HARTSOCK, Noah   f   3-9   1-4   2-2   3   5   8   1   9   2   1   3	34 I	HARTSOCK, Noah	lec.	otal	3-Ptr		Reb	oun	ds						
34 HARTSOCK, Noah   f   3-9   1-4   2-2   3   5   8   1   9   2   1   1   3	34 I	HARTSOCK, Noah		-FGA	FG-FGA	FT-FTA	Off	Def	Tot	PF	TP	Α	TO	Blk	Sti
02 ABOUD, Charles 9 2-9 -9 -3 -2 -2 2 0 2 3 6 1 0 0 0 0 0 0 0 0 0 0 0 0 0 0 0 0 0 0	01 /		f '	3-9	1-4	2-2	3	5	8	1	9	2	1	1	-3
06 EMERY, Jackson 9 3-8 3-7 0-0 1 2 3 3 9 1 1 0 2  COLLINSWORTH, Kyle 9 2-4 0-0 1-2 3 12 15 3 3 2 5 6 0 1  28 FREDETTE, Immer 9 11-29 3-15 7-7 0 2 2 3 32 5 6 0 1  28 FREDETTE, Immer 9 11-29 3-15 7-7 0 2 2 3 32 5 6 0 1  28 FREDETTE, Immer 9 11-29 3-15 7-7 0 2 2 3 32 5 6 0 1  29 FREDETTE, Immer 9 11-29 3-15 7-7 0 2 2 3 32 5 6 0 1  20 FREDETTE, Immer 9 11-29 3-15 7-7 0 2 2 3 32 5 6 0 1  20 FREDETTE, Immer 9 11-29 3-15 7-7 0 2 2 3 32 5 6 0 1  20 FREDETTE, Immer 9 11-29 3-15 7-7 0 2 2 3 32 5 6 0 1  20 FREDETTE, Immer 9 11-29 3-15 7-7 0 2 2 3 32 5 6 0 1  20 FREDETTE, Immer 9 11-29 3-15 7-7 0 2 2 3 32 5 6 0 1  20 FREDETTE, Immer 9 11-29 3-15 7-7 0 2 2 3 32 5 6 0 1  20 FREDETTE, Immer 9 11-29 3-15 7-7 0 0 0 0 1  20 FREDETTE, Immer 9 11-29 3-15 7-7 0 0 0 0 1  20 FREDETTE, Immer 9 11-29 3-15 7-7 0 0 0 0 1  20 FREDETTE, Immer 9 1-2 1-2 1 1 1 1 1 1 1 1 1 1 1 1 1 1 1 1		ABOUO, Charles	0	2-9	0-3	2-2	2	0		3	6	1	0	0	
31 COLINSWORTH, Kyke   6 2-4   0-0   1-2   3 12 15   3 5   1 2 0 1				3-8	3-7	0-0	1	2				1	1	0	2
12   FREDETTE, Jimmer				2-4	0-0	1-2	3	12			5	1	2	0	
22				1-20	3-15	7-7	0	2				5	6	0	- 1
32 TVISTRA, Brock   0-0   0-0   0-0   0   0   0   0   0			7   7	2-4	1-2	1-1	1	2		4	6	2	2	0	1
15 ANDERSON, James   0-1   0-0   0-0   1   1   2   0   0   0   0   0   1				0-0			0			0				0	0
22   ROGERS, Stephen     2-7   2-6   1-2   0   4   4   2   7   0   0   0   2   Team				0-1	0-0	0-0	1	1	2	0	0		0	0	1
Team 25-71 [10-37] [14-16] [12 30 42] [19 74] [13 12 1 11] [76 % Isi Hafi: \$4-35 40,0% 25-71] [10-37] [14-16] [12 30 42] [19 74] [13 12 1 11] [76 % Isi Hafi: \$4-35 40,0% 25-hafi: 9-10 20.0% 07: \$2-6 33,3% 08me: 25-71 35-2% 0.77 (% Isi Hafi: \$4-15 20.0% 07: \$4-15 20.0% 08me: 25-71 35-2% 0.77 (% Isi Hafi: \$4-15 20.0% 07: \$4-15 20.0% 08me: 44-16 20.75 (% Isi Hafi: \$4-15 20.0% 08me: 44-16 20.0% 08me: 44-1				2-7		1-2	0	4		2		0	0	0	2
Fig. 48 is 1467: 14-135 40.00%, 2nd haft - 9-10 3.00%, 0T: 2-6 33.3%, 6 ame: 25-71 35.2%, 12-70%, 12-7				.			1	2	3			-	_	_	_
\$76 % is their. \$17 \ 28.4% \ 20 hahr. \$-16 \ 21.1% \ 07: 04 \ 0.0% \ 6ame: 10-37 \ 20.0% \ No. \$10.00 \ 20 hahr. \$-16 \ 21.1% \ 07: 04 \ 0.0% \ 6ame: 10-37 \ 20.0% \ No. \$10.00 \ 20 hahr. \$-16 \ 21.1% \ 07: 04 \ 0.0% \ 6ame: 10-37 \ 20.0% \ No. \$10.00 \ 20 hahr. \$-16 \ 21.00 \ 0.0 \ 10.00 \ 20 hahr. \$-16 \ 21.00 \ 0.0 \ 10.00 \ 20 hahr. \$-16 \ 21.00 \ 0.0 \ 10.00 \ 20 hahr. \$-16 \ 21.00 \ 0.0 \ 10.00 \ 20 hahr. \$-16 \ 21.00 \ 0.0 \ 10.00 \ 20 hahr. \$-16 \ 21.00 \ 0.0 \ 10.00 \ 20 hahr. \$-16 \ 21.00 \ 0.00 \ 10.00 \ 20 hahr. \$-16 \ 21.00 \ 0.00 \ 10.00 \ 20 hahr. \$-16 \ 21.00 \ 0.00 \ 10.00 \ 20 hahr. \$-16 \ 21.00 \ 0.00 \ 10.00 \ 20 hahr. \$-16 \ 21.00 \ 0.00 \ 10.00 \ 20 hahr. \$-16 \ 21.00 \ 0.00 \ 10.00 \ 20 hahr. \$-16 \ 21.00 \ 0.00 \ 20 hahr. \$-16 \ 20 hahr. \$-16 \ 20 hahr. \$-16 \ 20 hahr. \$-16 \ 21.00 \ 0.00 \ 20 hahr. \$-16 \ 20	_	Totals	2	5-71	10-37	14-16	12	30	42	19	74	13	12	1	11
22 TVLS, Alex	3FG FT	% 1st Half: 5-17 29.4% 2 % 1st Half: 3-3 100.0 2	2nd ha 2nd ha	alf: 5- alf: 9-	16 31.3 11 81.8	1% OT:	0-4 2-2		0.0%	. G	ame:	10-	37 2	27.09	% F
zs PARSÓNS, Chandler     f     6-15     3-10     1-2     1     8     9     1     6     7     4     1     0       zs MACKLIN, Vernon     c     4-5     0-0     1-5     0     5     5     1     9     3     1     3       os     BOYNTON, Kenny     g     5-14     4-13     3-4     0     0     0     0     2     17     5     2     1     1       vis     WALKER, Erving     g     5-13     3-7     3-6     2     4     6     2     6     5     3     0     1     1       vis     YOUNG, Patric     1-2     0-0     0-2     2     2     4     3     2     0     0     1     1	FI or	% 1st Half: 5-17 29.4% 2 % 1st Half: 3-3 100.0 2 rida 83 • 29-7	2nd ha 2nd ha	otal	16 31.3 11 81.8 3-Ptr	1% OT: 1% OT:	0-4 2-2 Reb	oun	0.0% 100.0	G	iame: iame:	10- 14-	37 2 16 8	27.09 37.59	% I
01 BOYNTON, Kenny g 5-14 4-13 3-4 0 0 0 0 2 17 5 2 1 1 11 WALKER, Eving g 5-13 3-7 3-6 2 4 6 2 16 5 3 0 1 04 YOUNG, Patric 1-2 0-0 0-2 2 2 4 3 2 0 0 1	Flor	% 1st Half: 5-17 29.4% 2 % 1st Half: 3-3 100.0 2 rida 83 • 29-7 Player	2nd ha 2nd ha T FG	olf: 5- olf: 9- otal	16 31.3 11 81.8 3-Ptr FG-FGA	% OT:	0-4 2-2 Reb	oun Def	0.0% 100.0 ds	PF	iame: iame:	10- 14-	37 2 16 8	27.09 37.59 Blk	% StI
11 WALKER, Erving g 5-13 3-7 3-6 2 4 6 2 16 5 3 0 1 04 YOUNG, Patric 1-2 0-0 0-2 2 2 4 3 2 0 0 1 1	Flor	% 1st Half: S-17 29.4% 2 % 1st Half: 3-3 100.0 2 rida 83 • 29-7 Player TYUS, Alex	2nd ha 2nd ha T FG	off: 5- off: 9- otal G-FGA 8-9	3-Ptr FG-FGA	% OT: % OT: FT-FTA 2-3	Ret Off	oun Def	0.09 100.0 ds Tot 17	PF 3	TP	10- 14- A 2	37 2 16 8	27.09 37.59 Blk 1	% Sti
04 YOUNG, Patric 1-2 0-0 0-2 2 2 4 3 2 0 0 1 1	3FG FT	% 1st Half: 5-17 29.4% 2 % 1st Half: 3-3 100.0 2 rida 83 • 29-7 Player TYUS, Alex PARSONS, Chandler	2nd ha 2nd ha T FG f 1	otal 6-FGA 8-9	3-Ptr FG-FGA 1-1 3-10	FT-FTA 2-3 1-2	0-4 2-2 Reb Off	oun Def 15 8	0.09 100.0 ds Tot 17	PF 3 1	TP 19	10- 14- A 2 7	37 2 16 8	87.09 87.59 Blk 1	% Sti
	3FG FT FIor 23 25 1 32	% 1st Half: 5-17 29.4% 2 % 1st Half: 3-3 100.0 2 rida 83 • 29-7 Player TYUS, Alex PARSONS, Chandler MACKLIN, Vernon	2nd ha 2nd ha T FG f f f 6	otal 6-FGA 8-9 6-15	3-Ptr FG-FGA 1-1 3-10 0-0	FT-FTA 2-3 1-2 1-5	0-4 2-2 Ret Off 2 1	Def 15 8 5	0.0% 100.0 ds Tot 17 9	PF 3 1 1	TP 19 16 9	10- 14- A 2 7 3 5	TO 1 4 3	27.09 37.59 Blk 1 1	Stl 0 0 3
	##   Flor ##   23 25   32   01	% 1st Half: 5-17 29.4% 2 % 1st Half: 3-3 100.0 2 rida 83 • 29-7 Player TYUS, Alex PARSONS, Chandler MACKLIN, Vernon BOYNTON, Kenny	2nd ha 2nd ha FG f 6 G 7 g 5	off: 5- off: 9- otal 6-FGA 8-9 6-15 4-5	3-Ptr FG-FGA 1-1 3-10 0-0 4-13	FT-FTA 2-3 1-2 1-5 3-4	0-4 2-2 Ret Off 2 1 0 0	Def 15 8 5 0 4	0.0% ds Tot 17 9 5	PF 3 1 1 2 2 2	TP 19 16 9 17	10- 14- A 2 7 3 5	TO 1 4 3 2	87.09 87.59 Blk 1 1 1	Sti 0 0 3 1
	##   Flor ##   23   25   32   11   04	% 1st Half: 5-17 29.4% 2 rida 83 • 29-7 Player TYUS, Alex PARSONS, Chandler MACKLIN, Vernon BOYNTON, Kenny WALKER, Erving YOUNG, Patric	2nd ha 2nd ha 2nd ha FG f 6 c 4 g 5 g 5	otal G-FGA 8-9 6-15 4-5 6-14	3-Ptr FG-FGA 1-1 3-10 0-0 4-13 3-7	FT-FTA 2-3 1-2 1-5 3-4 3-6	0-4 2-2 Ret Off 2 1 0 0	Def 15 8 5 0 4	0.09 100.0 ds Tot 17 9 5 0 6 4	PF 3 1 1 2 2 3	TP 19 16 9 17 16	10- 14- A 2 7 3 5	TO 1 4 3 2 3	87.09 87.59 Blk 1 1 1 0	Sti 0 0 3 1 1 1 1
	##   Flor ##   23   25   32   11   04	% 1st Half: 5-17 29.4% 2 % 1st Half: 3-3 100.0 2 rida 83 • 29-7  Player  TYUS, Alex  PARSONS, Chandler  MACKLIN, Vernon  BOYNTON, Kenny  WALKER, Erving	2nd ha 2nd ha 2nd ha 7 FG f 1 f 6 c 4 g 5 g 5	otal i-FGA 8-9 i-15 4-5 i-14 i-13 1-2	3-Ptr FG-FGA 1-1 3-10 0-0 4-13 3-7	FT-FTA 2-3 1-2 1-5 3-4 3-6	0-4 2-2 Ret Off 2 1 0 0 2 2 2	15 8 5 0 4 2	0.09 100.0 ds Tot 17 9 5 0 6 4 0	PF 3 1 1 2 2 3 0	TP 19 16 9 17 16 2 0	10- 14- 2 7 3 5 5 0	TO 1 4 3 2 3 0 1	Blk 1 1 1 0 0	Stil 0 0 3 1 1 1 1 1 1
	3FG FT Flor	% 1st Half: 5-17 29,4% 2 ist Half: 3-3 100.0 2 rida 83 • 29-7 Player TYUS, Alex PARSONS, Chandler MACKLIN, Vernon BOYNTON, Kenny WALKER, Evring YOUNG, Patric WILBEKIN, Scottle	2nd ha 2nd ha 2nd ha 7 FG 6 C 4 9 5 9 5	otal i-FGA 8-9 i-15 4-5 i-14 i-13 1-2 0-4	3-Ptr FG-FGA 1-1 3-10 0-0 4-13 3-7 0-0 0-3	9% OT: 9% OT: 2-3 1-2 1-5 3-4 3-6 0-2 0-0 0-0	0-4 2-2 Reb Off 2 1 0 0 2 2	Def 15 8 5 0 4 2	0.09 100.0 ds Tot 17 9 5 0 6 4 0 1	PF 3 1 1 2 2 3 0 0	TP 19 16 9 17 16 2 0	A 2 7 3 5 0 1	TO 1 4 3 2 3 0	Blk 1 1 1 0 0 0	Sti 0 0 0 3 1 1 1 1 1 1 1 1 1 1 1 1 1 1 1 1
33 MURPHY, Erik 1-1 0-0 0-0 0 0 0 2 0 1 0 0	##   Flor ##   23 25   32   01   11   04   15   33	% 1st Half: 5-17 29,4% 2 ist Half: 3-3 100.0 2 rida 83 • 29-7 Player TYUS, Alex PARSONS, Chandler MACKLIN, Vernon BOYNTON, Kenny WALKER, Erving YOUNG, Patric WILBEKIN, Scottle YEGUETE, Will MIRPHY, Erik	2nd ha 2nd ha 2nd ha f 6 c 4 g 5 g 5	otal G-FGA 8-9 i-15 4-5 i-14 i-13 1-2 0-4 1-2	3-Ptr FG-FGA 1-1 3-10 0-0 4-13 3-7 0-0 0-3 0-0	9% OT: 9% OT: 2-3 1-2 1-5 3-4 3-6 0-2 0-0 0-0	0-4 2-2 Ret Off 2 1 0 0 2 2 0 1 0	00un 00un 15 8 5 0 4 2 0 0	ds Tot 17 9 5 0 6 4 0 1	PF 3 1 1 2 2 3 0 0	TP 19 16 9 17 16 2 0	A 2 7 3 5 0 1	TO 1 4 3 2 3 0 1 0	Blk 1 1 1 0 0 0	Sti 0 0 0 3 1 1 1 1 1 1 1 1 1 1 1 1 1 1 1 1
	3FG FT	% 1st Mel: 5-17 29.4% 2 % 1st Mel: 3-17 29.4% 2 rida 83 • 29-7 Player TYUS, Alex PARSONS, Chandler MACKLIN, Vernon BOYNTON, Kenny WALKER, Erving VOLNG, Patric WILBEKIN, Scottle YEGUETE, Will MURPHY, Erik Team	2nd ha 2nd ha T FG f 6 c 4 g 5 g 5	otal i-FGA 8-9 i-15 4-5 i-14 i-13 1-2 0-4 1-2 1-1	3-Ptr FG-FGA 1-1 3-10 0-0 4-13 3-7 0-0 0-3 0-0 0-0	PT-FTA 2-3 1-2 1-5 3-4 3-6 0-2 0-0 0-0	0-4 2-2 Ret Off 2 1 0 0 2 2 2 0 1 0 2	00un 00un 15 8 5 0 4 2 0 0 0 1	ds Tot 17 9 5 0 6 4 0 1 0 3	PF 3 1 1 2 2 3 0 0 0 0	TP 19 16 9 17 16 2 0 2	A 2 7 3 5 5 0 0	TO 1 4 3 2 3 0 1 1 0 1 1	Blk 1 1 1 0 0 0	Stil 0 0 3 1 1 1 1 1 1 1 0 0
	3FG FT	% 1st Half: 5-17 29.4% 2 % 1st Half: 3-3 100.0 2 rida 83 • 29-7 Player TYUS, Alex PARSONS, Chandler	2nd ha 2nd ha T FG f 1	otal 6-FGA 8-9	3-Ptr FG-FGA 1-1 3-10	FT-FTA 2-3 1-2	0-4 2-2 Reb Off	oun Def 15 8	0.09 100.0 ds Tot 17	PF 3 1	TP 19	10- 14- A 2 7	37 2 16 8	87.09 87.59 Blk 1	% % SI
15 YEGUETE, WIII   1-2   0-0   0-0   1 0 1 0 2 0 0 0 1	3FG FT Flor	% 1st Half: 5-17 29,4% 2 ist Half: 3-3 100.0 2 rida 83 • 29-7 Player TYUS, Alex PARSONS, Chandler MACKLIN, Vernon BOYNTON, Kenny WALKER, Evring YOUNG, Patric WILBEKIN, Scottle	2nd ha 2nd ha 2nd ha 7 FG 6 C 4 9 5 9 5	otal i-FGA 8-9 i-15 4-5 i-14 i-13 1-2 0-4	3-Ptr FG-FGA 1-1 3-10 0-0 4-13 3-7 0-0 0-3	FT-FTA  2-3  1-2  1-5  3-4  3-6  0-2  0-0	0-4 2-2 Ret Off 2 1 0 0 2 2 2	15 8 5 0 4 2	0.09 100.0 ds Tot 17 9 5 0 6 4 0	PF 3 1 1 2 2 3 0	TP 19 16 9 17 16 2 0	10- 14- 2 7 3 5 5 0	TO 1 4 3 2 3 0 1	Blk 1 1 1 0 0	Stil 0 0 3 1 1 1 1 1 1
	##   Flor ##   23 25   32   32 11   11   10   11   10   11   10   10	% 1st Half: 5-17 29,4% 2 rida 83 • 29-7  Player TYUS, Alex PARSONS, Chandler MACKLIN, Vernon BOYNTON, Kenny WALKER, Erving YOUNG, Patrict WILBEKIN, Scottle YEGUETE, Will	2nd ha 2nd ha 2nd ha f 6 c 4 g 5 g 5	otal G-FGA 8-9 i-15 4-5 i-14 i-13 1-2 0-4 1-2	3-Ptr FG-FGA 1-1 3-10 0-0 4-13 3-7 0-0 0-3 0-0	9% OT: 9% OT: 2-3 1-2 1-5 3-4 3-6 0-2 0-0 0-0	0-4 2-2 Ret Off 2 1 0 0 2 2 0	15 8 5 0 4 2 0	0.09 100.0 ds Tot 17 9 5 0 6 4 0 1	PF 3 1 1 2 2 3 0 0	TP 19 16 9 17 16 2 0	A 2 7 3 5 0 1	TO 1 4 3 2 3 0 1 0	Blk 1 1 1 0 0 0	Sti 0 0 0 3 1 1 1 1 1 1 1 1 1 1 1 1 1 1 1 1
	##   Flor ##   23 25   32   32 11   11   10   11   10   11   10   10	% 1st Half: 5-17 29,4% 2 rida 83 • 29-7  Player TYUS, Alex PARSONS, Chandler MACKLIN, Vernon BOYNTON, Kenny WALKER, Erving YOUNG, Patrict WILBEKIN, Scottle YEGUETE, Will	2nd ha 2nd ha 2nd ha f 6 c 4 g 5 g 5	otal G-FGA 8-9 i-15 4-5 i-14 i-13 1-2 0-4 1-2	3-Ptr FG-FGA 1-1 3-10 0-0 4-13 3-7 0-0 0-3 0-0	9% OT: 9% OT: 2-3 1-2 1-5 3-4 3-6 0-2 0-0 0-0	0-4 2-2 Ret Off 2 1 0 0 2 2 0	15 8 5 0 4 2 0	0.09 100.0 ds Tot 17 9 5 0 6 4 0 1	PF 3 1 1 2 2 3 0 0	TP 19 16 9 17 16 2 0	A 2 7 3 5 0 1	TO 1 4 3 2 3 0 1 0	Blk 1 1 1 0 0 0	Sti 0 0 0 3 1 1 1 1 1 1 1 1 1 1 1 1 1 1 1 1
33 MURPHY, Erik 1-1 0-0 0-0 0 0 0 2 0 1 0 0	##   Flor ##   23 25   32   01   11   04   15   33	% 1st Half: 5-17 29,4% 2 ist Half: 3-3 100.0 2 rida 83 • 29-7 Player TYUS, Alex PARSONS, Chandler MACKLIN, Vernon BOYNTON, Kenny WALKER, Erving YOUNG, Patric WILBEKIN, Scottle YEGUETE, Will MIRPHY, Erik	2nd ha 2nd ha 2nd ha f 6 c 4 g 5 g 5	otal G-FGA 8-9 i-15 4-5 i-14 i-13 1-2 0-4 1-2	3-Ptr FG-FGA 1-1 3-10 0-0 4-13 3-7 0-0 0-3 0-0	9% OT: 9% OT: 2-3 1-2 1-5 3-4 3-6 0-2 0-0 0-0	0-4 2-2 Ret Off 2 1 0 0 2 2 0 1 0	00un 00un 15 8 5 0 4 2 0 0	ds Tot 17 9 5 0 6 4 0 1	PF 3 1 1 2 2 3 0 0	TP 19 16 9 17 16 2 0	A 2 7 3 5 0 1	TO 1 4 3 2 3 0 1 0	Blk 1 1 1 0 0 0	Sti 0 0 0 3 1 1 1 1 1 1 1 1 1 1 1 1 1 1 1 1

## **BYU VS. FLORIDA, SWEET 16**

Last FG - BY OT-00:27, UF OT-01:11. Largest lead - BY by 3 1st-00:52, UF by 11 OT-00:36.

NEW ORLEANS -- The winningest season in BYU basketball history came to an end Thursday as the No. 3-seed Cougars fell to No. 2-seed Florida 83-74 in a Sweet 16 overtime thriller in the New Orleans Arena.

A missed Florida jumper as time expired in the second half preserved a 68-68 score and sent the Cougars and the Gators into overtime for the second-straight year. In the extra period, the Gators jumped out to a four-point, 72-68 lead and would extend that lead by sinking 2-of-3 three pointers.

For the 24th time of his BYU career, the nation's leading scorer Jimmer Fredette scored more than 30 points. totaling 32 while adding five assists, two rebounds and one steal. In his final game as a Cougar, Jackson Emery scored nine points on 3-of-8 shooting, with three rebounds and two steals. Freshman Kyle Collinsworth led the Cougars with a career-high 15 rebounds to go along with five points, one assist and one steal.

Scoring started early for both teams with the Gators taking an early 14-8 lead on 6-of-7 shooting in the first four minutes. Emery led the Cougars with six points off of two treys in the early going.

After the Gators extended their lead to nine at 17-8. The Cougars went on a 8-3 run to pull within four at 20-16 when Logan Magnusson converted a three-point play at the 12:25 mark. In the first half, BYU forced Florida to turn the ball over 10 times, making good on those turnovers by turning them into eight points.

The Cougars took their first lead of the game at the 2:53 mark after a Fredette layup made the score 32-30. Fredette scored six points in the last three minutes of the first half to help tie the score at 36 going into the break.

Fredette continued to lead BYU in the second half, scoring eight points in the first five minutes to cut into the Gators' temporary lead and make the score 46-44.

The back-and-forth pace continued through the midway point of the second half, with the Gators leading by as much as six with 7:46 remaining.

A deep three-pointer from Fredette tied the score at 63 with 4:59 remaining. The final three minutes of regulation saw four tie scores.

The Cougars finish with a program-record 32 wins, advancing to the sweet 16 for the first time since Danny Ainge guided BYU to the Elite 8 in 1981.



## BYU SERIES VS. MARQUETTE

Overall Series Record: Series tied at 2-2 BYU Record in Provo: 1-0 BYU Record at Marquette: 1-2 BYU Record at Neutral Sites: N/A BYU Record Under Dave Rose: 0-0

12-22-30	at Marquette	31-35	L
12-14-31	at Marquette	39-32	W
2-4-65	Marquette	91-64	W
1-2-67	at Marquette	70-81	- 1

## **COMPARING THE STATS**

Season Averages Overall	BYU	Marquette
Points Scored/Game	78.2	75.9
Points Allowed/Game	66.8	66.2
FG Percentage	.468	.459
FG Percentage Defense	.413	.406
3FG Percentage	.342	.337
3FG/Game	6.6	5.7
3FG Percentage Defense	.308	.321
FT Percentage	.701	.721
Rebounds/Game	38.6	35.8
Rebounds Allowed/Game	34.3	36.1
Assists/Game	17.1	16.8
Turnovers	13.7	16.7
Steals/Game	8.5	8.8
Blocks/Game	4.4	3.5

### BY THE NUMBERS

- 6 The number of times a BYU freshman has scored 30 points in a game. Danny Ainge owns the freshman record with 36 points (at Idaho State, 12/3/77) and he also had a 33-point game (Arizona State, 1/21/78) his first season as a Cougar. Mark Bigelow scored 33 at Washington State (12/8/98), Mekeli Wesley scored 31 vs. Washington (12/9/97) and UTEP (2/28/98) and Matt Carlino joined the club with 30 points at San Francisco on Feb. 16, 2012.
- **6** The number of different players who have scored 20-plus points in a single game this season. Brandon Davies eight times including a career-best 29 at Pepperdine; Charles Abouo twice with a season-best 23 vs. Pepperdine; Noah Hartsock 12 times with a career-high 28 vs. LMU; Brock Zylstra four times with a career-best 26 vs. Buffalo; Anson Winder 20 vs. Buffalo and Matt Carlino three times with a career-high and team season-high 30 at San Francisco.
- **7** The number of 20-win seasons for BYU head coach Dave Rose, including this season. He is the only coach in BYU history to begin his career with seven-straight 20-win seasons and the only coach with a total of seven 20-win seasons. Rose also has six 25-win seasons, a program record.
- **8** The number of double-doubles for Brandon Davies this season. His latest was a 23-point, 10-rebound effort at Gonzaga. The seven double-doubles also include BYU's first 20-20 game since 1975 when he posted 21 points and 22 rebounds vs. San Diego. He had 18 points and 15 boards vs. Iona in the First Round of the NCAA Tournament.
- 25 The deficit BYU overcame to defeat Iona in the first round of the NCAA Tournament, the biggest comeback in NCAA Tournament history. The Cougars trailed 49-24 in the first half and came back to win 78-72.
- **53** The number of free throw attempts for BYU at Portland, a program record. The previous mark was 52 vs. Weber State in 1997. The Cougars hit 38 free throws at Portland, two off the record of 40 made against Weber State in 1997.
- **61.1** The percentage of field goals BYU has assisted on this season (583 assists on 954 field goals). The Cougars set their season best ratio with assists on 93.1 percent of their field goals against San Francisco (27 assists on 29 field goals) the third-best ratio in program history.
- 113 BYU's win total the last four seasons (25 in 2008-09, 30 in 2009-10, 32 in 2010-11, 26 this season). Having played in all 113 of those wins, Charles Abouo has played in more victories than anyone in program history. Jimmer Fredette is second with 112, Noah Hartsock is third with 107 and he is followed by Jackson Emery (106) and Jonathan Tavernari (103).
- 176 The number of career blocks for senior Noah Hartsock, third all-time in program history. Hartsock had a season-best four blocks vs. Wisconsin, vs. Oregon and at Utah. Greg Kite is first with 208 blocks, Shawn Bradley is second with 177 and Russell Larson is fourth with 166.
- **185** BYU head coach Dave Rose's win total. He is second all-time in career wins at BYU behind Stan Watts (371 victories from 1949-72), a member of the Basketball Hall of Fame. Rose is first all-time in winning percentage at .777.

## LAST TIME OUT: BYU VS. IONA

DAYTON, Ohio – After trailing by 25 points in the first half, senior Noah Hartsock led the BYU men's basketball team to the greatest comeback in NCAA Tournament history to secure a 78-72 win against the Iona Gaels in the First Four opening round of the NCAA Tournament.

Hartsock scored 17 of his 23 points in the second half to lead BYU to the victory, including giving the Coguars their first lead of the game on a 3-pointer with 2:26 left in the game. Senior Brandon Davies scored 18 and snagged 15 boards, while Damarcus Harrison came of the bench to add 12 points. The three combined to shoot 22 of 34 from the field.

After Iona shot 24 of 41 (59 percent) in the first half and scored 55 points, the Cougar defense held the Gaels to just 7 of 29 (24 percent) in the second half and just 17 points. BYU held Iona scoreless for 9:16 in the second half during a 17-0 run to get back in the game.

lona jumped out to a dominating 49-24 first half lead with sharp shooting and strong defense that forced BYU into 13 first half turnovers. The Cougars began their comeback by closing the half with nine-straight points to put make the score 55-40 heading into the break.

The Gaels extended the lead back to 18 at 60-42 early in the second before BYU shut down the lona attack. BYU went on a 19-2 run keyed by Hartsock to get within one point at 62-61 with 8:42 left. The Cougars held the Gaels scoreless from the 17:20 mark until lona nailed a three with 8:04 left in the game.

BYU narrowed the lead back to one at 65-64 with a Harrison trey with 6:51 left. Iona again refused to relent the lead and extended it back to six at 70-64. Hartsock then went on a personal 7-0 run to give the Cougars their first lead of the game at 71-70 with 2:24 remaining.

Davies helped seal the game with a two free throws and a blocked shot, which led to a breakaway three-point play for Brock Zylstra to put BYU up 76-70. Matt Carlino iced the game with two more free throws following a made lona basket.



## 2011-12 BYU QUICK FACTS

## UNIVERSITY INFO

Location: Provo, Utah 84602 Elevation: 4,553 feet Enrollment: 32,955 (Daytime) Founded: October 15, 1875

Owned: The Church of Jesus Christ of Latter-day Saints

Nickname: Cougars Mascot: Cosmo Colors: Blue and White

Arena (capacity): Marriott Center (22,700) Conference: West Coast Conference President: Cecil O. Samuelson (Utah, 1966) Athletic Director: Tom Holmoe (BYU, 1983) Athletic Website: byucougars.com Tickets: 422-BYU1 or 1-800-322-BYU1

## BYU COACHING STAFF

Head Coach: Dave Rose

Alma Mater (year): Houston (1983)
Record at School (years): 185-53 (7th year)
Career Division I Record (years): same
Basketball Office Fax: (801) 422-5965
Assistant Coaches (Alma Mater, year)
Terry Nashif (BYU, 2005)
Tim LaComb (Utah, 2006)
Mark Pope (Kentucky, 1996)

Dir. of Basketball Operations: Mike Hall (BYU, 2005)

## 2010-11 REVIEW

2010-11 Overall Record: 32-5
Conference Record/Finish: 14-2 (T-1st MWC)
2011 Postseason: (2-1) Lost, NCAA Regional Semifinals (New Orleans) vs. Florida, 74-83 (OT)
2011 Final National Ranking: 10/13

## 2011-12 PREVIEW

Lettermen Returning/Lost: 7/5 Newcomers: 7 Returning Redshirt Freshmen: 2 Starters Returning/Lost: 3/3

Returning Scoring: 38.6% (1162 of 3,012 pts)
Returning Rebounding: 60.0% (856 of 1,425 reb)
Returning Assists: 33.3% (179 of 538 ast)
Returning Blocks: 82.0% (123 of 150)
Returning Minutes: 45.2% (3,379 of 7,474)

## **BYU HISTORY**

First Year of Basketball: 1903

Overall All-Time Record: 1666-1013 (.622)

Winning Seasons: 84 (last 2011)

Regular Season Conf. Championships: 29 (last 2011) Postseason Appearances (record): 36 (26-37) Total NCAA Appearances (record): 27 (15-29) Last NCAA Appearance: 2012

First Round: W vs. Iona, 78-72 Second Round: vs. No. 3 seed Marquette Total NIT Appearances (Record): 10 (12-8)

Last NIT Appearance: 2006 Result: (0-1) lost at Houston, 77-67

### 1.000 AND COUNTING

Brandon Davies and Noah Harsock both reached 1,000 career points this season. On Jan. 21, 2012, Hartsock scored 20 points at Pepperdine and became the 43rd BYU player to score 1,000 career points while Davies reached the mark against Gonzaga in the WCC semifinals.

<ul><li>25. Eldon Brinley (1927-31)</li><li>26. Joe Richey (1950-52)</li><li>27. Noah Hartsock (2008-present)</li></ul>	1,195 1,177 <b>1,176</b>
41. Scott Runia (1976-80)	1,051
42. Bernie Fryer (1970-72)	1,030
43. Brandon Davies (2009-present)	<b>1,024</b>

## **OLD RELIABLE**

Since the seventh game of his sophomore season (2009-10), Noah Hartsock has started 97 of 100 games, including 31 of 34 this season. Along the way, Hartsock has climbed the rankings into BYU's top-three shot blockers and recently became the 43rd member of BYU's 1,000-point club and the fifth Cougar to play in 100 victories. He has also scored in double figures in 29 of 34 games this season.

## NO. I WON'T GET OUT OF YOUR WAY

Junior forward Brandon Davies has made a habit of making the opposition pay when they drive to the basket. On the season he has taken 31 charges, including a season-best four at Utah State. He took three charges against BYU-Hawaii, at Saint Mary's and vs. Loyola Marymount and two charges three times. Nate Austin has taken his fair share of charges as well with a total of 27. He took three charges against Longwood, Buffalo and Saint Mary's and two four times.

## **ALL-TIME BLOCKS LEADERS**

Noah Hartsock has established himself as one of the best shot blockers in BYU history. He is currently fourth all-time in program history.

Blocks	Seasons	GP	Blocks	Blocks/G
1. Greg Kite	1979-83	112	208	1.9
2. Shawn Bradley	1990-91	34	177	5.2
3. Noah Hartsock	2008-present	133	176	1.3
4. Russell Larson	1991-95	129	166	1.3

## THE OTHER SHOT BLOCKER

Brandon Davies has emerged as a shot blocker this season, with 45 blocks in 34 games for an average of 1.3 per game. He has registered a block in 24 of the last 27 games.

## **NEW HOME**

The 2011-12 season is BYU's first as a member of the West Coast Conference. See below for BYU's all-time record vs. its new conference and its record under Dave Rose vs. those teams.

Opponent	All-time	Rose vs.	In 11-12
Gonzaga	2-3	2-2	1-2
LMU	2-3	2-2	1-1
Pepperdine	6-4	4-0	2-0
Portland	7-0	5-0	2-0
St. Mary's	8-4	1-2	0-2
San Diego	5-0	3-0	3-0
USF	7-5	3-0	2-0
Santa Clara	17-5	2-0	2-0
Total	54-24	22-6	13-5

## WINNINGEST ACTIVE COACHES

Dave Rose is third in career winning percentage among active coaches. See below. (as of 3/11/12)

	Coach	Yrs.	W	L	Pct.
1.	Roy Williams	24	672	168	.800
2.	Mark Few	13	341	89	.793
3.	John Calipari	20	537	153	.778
4.	Dave Rose	7	185	53	.777
5.	Thad Matta	12	319	95	.771
6.	Mike Krzyzewski	37	926	288	.763
7.	Bo Ryan	28	649	203	.762
8.	Jamie Dixon	9	233	76	.754
9.	Bill Self	19	471	157	.750
10.	Jim Boeheim	36	887	303	.745
	2. 3. 4. 5. 6. 7. 8. 9.	<ol> <li>Roy Williams</li> <li>Mark Few</li> <li>John Calipari</li> <li>Dave Rose</li> <li>Thad Matta</li> <li>Mike Krzyzewski</li> <li>Bo Ryan</li> <li>Jamie Dixon</li> </ol>	1. Roy Williams       24         2. Mark Few       13         3. John Calipari       20         4. Dave Rose       7         5. Thad Matta       12         6. Mike Krzyzewski       37         7. Bo Ryan       28         8. Jamie Dixon       9         9. Bill Self       19	1. Roy Williams     24     672       2. Mark Few     13     341       3. John Calipari     20     537       4. Dave Rose     7     185       5. Thad Matta     12     319       6. Mike Krzyzewski     37     926       7. Bo Ryan     28     649       8. Jamie Dixon     9     233       9. Bill Self     19     471	1. Roy Williams     24     672     168       2. Mark Few     13     341     89       3. John Calipari     20     537     153       4. Dave Rose     7     185     53       5. Thad Matta     12     319     95       6. Mike Krzyzewski     37     926     288       7. Bo Ryan     28     649     203       8. Jamie Dixon     9     233     76       9. Bill Self     19     471     157



## BYU BASKETBALL ON KSL NEWSRADIO/BYU RADIO

(102.7 FM and 1160 AM; SiriusXM 143)

The "Voice of the Cougars" is KSL Newsradio's Greg Wrubell, in his 16th season as the play-by-play broadcaster for BYU Basketball. Joining Wrubell on the broadcasts is former Cougar letterman Mark Durrant, in his 15th year as game analyst. All game broadcasts start one hour prior to tipoff with "Cougar Pregame Live."

### Other Wavs to Listen

Fans can listen to the radio broadcasts via ksl.com and byuradio.org, and via the KSL and KSLGameCenter apps for iPhone and Android. Those in the Marriott Center can listen to home game broadcasts by tuning their portable radios to KSL's delay-free and static-free in-arena translator at 1100 AM.

#### **Network Affiliates**

KMGR 95.9 FM - Manti, Utah KDXU 890 AM - St. George, Utah KSUB 590 AM – Cedar City, UT KTHK 105.5 FM - Blackfoot, Idaho Falls, Pocatello, Idaho

## "BYU BASKETBALL WITH HEAD COACH DAVE ROSE" ON KSL NEWSRADIO/BYU RADIO

Dave Rose's weekly radio show is broadcast live from Legends Grille on the BYU campus, Tuesdays from 7 to 8 p.m. MST. The show will feature appearances by BYU players and coaches, and a question-and-answer segment with Coach Rose.

## "BYU BASKETBALL WITH HEAD COACH DAVE ROSE" ON KSL 5 TV

Dave Rose's weekly television show airs Sunday evenings at 11 p.m. MST. The show will include weekly features on BYU players and coaches, and an "X's and O's" segment with Coach Rose.

## #winning

BYU has achieved a high level of success under Dave Rose. See some of the accomplishments below.

- 7-consecutive 20-win seasons a program record
- 6-consecutive 25-win seasons a program record
- 2-consecutive 30-win seasons a program record
- 114 wins from 2007 to 2011 most wins in a four-year stretch in program history
- From the 2008-09 season to now, BYU has won 113 games and Charles About has played in every victory the most in BYU history and every game
  during that stretch
- Noah Hartsock has played in 107 of the 113 victories from 2008-09 to now (he missed six games in 2008-09 due to an ankle sprain and BYU was 5-1 in those games; he missed one game this season a home win against Portland)
- Abouo (113) and Noah Hartsock (107) have joined Jimmer Fredette (112), Jackson Emery (106) and Jonathan Tavernari (103) as the only Cougars in program
  history to have played in 100 victories
- BYU advanced to the Sweet 16 in 2011 for the first time since 1981

1.287

- $\bullet \ \ \mathsf{BYU} \ \mathsf{has} \ \mathsf{won} \ \mathsf{a} \ \mathsf{game} \ \mathsf{in} \ \mathsf{the} \ \mathsf{postseason} \ \mathsf{for} \ \mathsf{three-straight} \ \mathsf{seasons} \ \mathsf{---} \ \mathsf{the} \ \mathsf{first} \ \mathsf{time} \ \mathsf{in} \ \mathsf{program} \ \mathsf{history}$
- Under Rose, BYU has won four conference titles, finished second twice and third once
- BYU has won 12-plus conference games for seven-straight years, the longest streak in program history
- Rose is the only BYU coach to win 20-plus games in each of his first seven seasons
- · BYU basketball has 11 25-win seasons in its 110-year history and Rose has been the head coach of six of those teams
- BYU played in the NCAA Tournament for six-straight seasons (2007-2012) a program record
- · BYU and Kansas are the only NCAA Division I programs to win at least 25 games in each of the last six seasons

## **RECORDS SET IN 2011-12**

#### **CAREER RECORDS** SEASON RECORDS Consecutive 3-Point FG Made 1. Nathan Call 3/2/91. Utah 6 (6/6) 1. Jonathan Tayemari 1/10/07 6 (6/7) Consecutive Games Played **Blocks** 1. Brock Zylstra 1/7/12, USF 1. Shawn Bradley (1990-91) 1. Charles Abouo (2008-2012) 140 177 2. Lee Cummard (2005-09) 2. Greg Kite (1982-83) 81 131 Free Throw Percentage 3. Mark Durrant (1989-90, 92-95) 128 3. Greg Kite (1980-81) 71 9. Noah Hartsock\* 2/4/12, at Portland 1.000 (12/12) 4. Noah Hartsock (2010-11) 61 \*Tied with eight others for the ninth most free Games Played 5. Noah Hartsock (2011-12) 54 throw attempts without a miss 1. Charles Abouo (2008-12) 52 140 6. Alan Taylor (1979-80) 2. Jimmer Fredette (2007-11) 139 7. Noah Hartsock (2009-10) 46 Free Throws Made 3. Jackson Emery (2005-06, 08-11) 133 7. Trent Plaisted (2006-07) 46 6. Brandon Davies\* 1/21/12, at Pepperdine 15 (15/18) 3 Noah Hartsock (2008-12) 133 \*Tied with six others for the sixth most free throw 5. Jonathan Tavernari (2006-10) 132 SINGLE GAME 6. Lee Cummard (2005-09) made in a single game 6. Chris Miles (2004-05, 07-10) 131 Points by a Freshman Free Throw Attempts 12/3/77, at Idaho State 36 1. Danny Ainge Consecutive starts 6. Brandon Davies\* 1/21/12, at Pepperdine 18 (15/18) Danny Ainge 1/21/78, ASU 33 \*Tied with three others for the sixth most free 8. Mekeli Wesley (1997-2001) 2. Mark Bigelow 12/8/98, at WSU 33 throw attempts in a single game 9. Chris Miles (2004-05, 07-10) 66 12/9/97, Washington 2/28/98, UTEP 4. Mekeli Wesley 31 9. Noah Hartsock (2008-12) 66 4. Mekeli Wesley 31 Rebounds 6. Matt Carlino 2/16/12, at USF 30 10. Brandon Davies\* 12/31/11, San Diego 22 1. Greg Kite (1979-83) \*Tied with four others for the 10th most rebounds 208 3-Point FG Percentage in a single game 2. Shawn Bradley (1990-91) 177 1. Nathan Call 3/2/91, Utah 1.000 (6/6) 3. Noah Hartscok (2008-12) 176 1. Brock Zylstra 1/7/12, USF 1.000 (6/6) 3. Jonathan Tavernari 2/11/09, CSU 1.000 (5/5) 1. Mark Bigelow 11/28/98, Arizona 9 Blocks Per Game 3. Danny Bower 1/15/98, Wyoming 1.000 (5/5) 1. Shawn Bradley (1990-91) 5.2 2. Brandon Davies 2/4/12, at Portland 8 1/10/07, TCU 5. Jonathan Tavemari 2. Greg Kite (1979-83) 1.9 5. Anson Winder 12/20/11, Buffalo .857 (6/7) 3. Noah Hartscok (2008-12) 1.323

## SINGLE GAME TEAM RECORDS

	3-Pointers Ma 15 15 15	vs. UNLV, 2007 at Air Force, 2011 Longwood, 2011	
	Free Throws A 53 52	Attempted at Portland, 2012 Weber State, 1997	
) 'S	Free Throws I 40 39 38	Wade Weber State, 1997 Utah State, 1968 at Portland, 2012	
)	<b>Steals</b> 18 17	at Portland, 2012 Three times	
2	TEAM SIN	IGLE SEASON RECO	ORDS
5	Steals 1. 2009-10 2. 2010-11 3. 2011-12		307 298 288
	Steals Per Ga 1. 2009-10 2. 2011-12 3. 2010-11	me	8.528 8.471 8.1



Russell Larson (1991-95)

## BYU'S 2011-12 RECORD WHEN

At home	13-3
On the road	<u>8-3</u>
On a neutral floor On Television	<u>5-2</u> 25-8
On BYUtv	17-2
On ESPN2	1-3
On ESPNU	5-1
On FSN	1-0
On KCSG	0-1
On Big Ten Network	0-1
On truTV	1-0
On Monday	1-0
On Tuesday	5-0
On Wednesday	3-0
On Thursday	4-2
On Friday	3-1
On Saturday	10-4
Coming off a win	18-6
Coming off a loss	8-0
Had two or more days between last game	18-4
Had only one day between last game	8-1
Playing the next day after a game	0-2
BYU scores 100 or more points	0-0
BYU scores between 90-99 points	5-0
BYU scores between 80-89 points	9-2
BYU scores between 70-79 points	11-0
BYU scores between 60-69 points	1-4
BYU scores below 60 points	0-2
Opponent scores 90 or more points	0-1
Opponent scores between 80-89 points	1-3
Opponent scores between 70-79 points	5-3
Opponent scores between 60-69 points	11-1
Opponent scores between 50-59 points	7-0
Opponent scores below 50 points	<u>2-0</u> 23-1
BYU leads at half Opponent leads at half	1-8
Score tied at half	2-0
BYU leads with 5 minutes left	24-0
Opponent leads with 5 min. left	1-8
Score tied with 5 minutes left	1-0
BYU leads with 1 minute left	26-0
Opponent leads with 1 min. left	0-8
Score tied with 1 minute left	0-0
Game goes into overtime	0-0
BYU shoots 50 % or better	12-0
Opponent shoots 50 % or better	0-5
BYU outshoots opponent	23-1
Opponent outshoots BYU	3-7
Teams shoot equal from the field	0-0
BYU outrebounds opponent	19-2
Opponent outrebounds BYU	5-6
BYU and opponent tie in rebounds	2-0
vs. top-25 ranked opponent	1-3
vs. 2011 regular-season conference champions	1-5
vs. 2011 postseason teams	12-6

# PLAYERS IN DOUBLE FIGURES	11-12	CONF
One Player	0-1	0-0
Two Players	3-0	1-0
Three Players	9-5	4-4
Four Players	11-2	6-0
Five Players	2-0	1-0
Six Players	1-0	0-0

LATE FREE THROWS	5:00-2:00	2:00-0:00/OT
Charles Abouo	12-16 (.750)	8-8 (1.000)
Noah Hartsock	11-12 (.917)	6-6 (1.00)
Brandon Davies	12-21 (.571)	9-14 (.643)
Nick Martineau	_	1-2 (.500)
Josh Sharp	2-4 (.500)	7-10 (.700)
Nate Austin	2-5 (.400)	5-8 (.625)
Damarcus Harrison	_	1-2 (.500)
Anson Winder	2-3 (.667)	7-9 (.778)
Craig Cusick	_	13-15 (.867)
Matt Carlino	4-8 (.500)	10-14 (.714)
Brock Zylstra	1-2 (.500)	5-8 (.625)
Team	46-71 (.648)	72-96 (.750)

DUNKS	11-12	CAREER
Charles Abouo	3	16
Brandon Davies	32	56
Chris Collinsworth	0	4
Noah Hartsock	5	9
Brock Zylstra	1	2
Stephen Rogers	1	2
Josh Sharp	1	1
Anson Winder	1	1
Nate Austin	4	4
Damarcus Harrison	3	3
BYU	51	
Opponents	37	

BYU STARTING L	INEUPS				
OPPONENT	(1)	(2)	(3)	(4)	(5)
at Utah State	Żylstra	Rogers	Abouo	Hartsock	Davies
BYU-Hawaii	Zylstra	Rogers	Abouo	Hartsock	Davies
Longwood	Cusick	Zylstra	Abouo	Hartsock	Davies
Prairie View A&M	Cusick	Zylstra	Abouo	Hartsock	Davies
vs. Nevada	Winder	Zylstra	Abouo	Hartsock	Davies
vs. Wisconsin	Winder	Zylstra	Abouo	Hartsock	Davies
vs. Northern Arizona	Winder	Zylstra	Abouo	Hartsock	Davies
vs. Oregon	Winder	Zylstra	Abouo	Hartsock	Davies
Weber State	Winder	Zylstra	Abouo	Hartsock	Davies
at Utah	Winder	Zylstra	Abouo	Hartsock	Davies
Baylor	Cusick	Zylstra	Abouo	Hartsock	Davies
Buffalo	Carlino	Zylstra	Abouo	Hartsock	Davies
UC Santa Barbara	Carlino	Zylstra	Abouo	Hartsock	Davies
Cal State San Marcos	Carlino	Zylstra	Abouo	Hartsock	Davies
at Saint Mary's	Carlino	Zylstra	Abouo	Hartsock	Davies
San Diego	Carlino	Zylstra	Abouo	Hartsock	Davies
at Loyola Marymount	Carlino	Zylstra	Abouo	Hartsock	Davies
San Francisco	Carlino	Zylstra	Abouo	Hartsock	Davies
Santa Clara	Carlino	Zylstra	Abouo	Hartsock	Davies
at San Diego	Carlino	Zylstra	Abouo	Hartsock	Davies
Loyola Marymount	Carlino	Zylstra	Abouo	Hartsock	Davies
at Pepperdine	Carlino	Zylstra	Abouo	Hartsock	Davies
at Virginia Tech	Carlino	Zylstra	Abouo	Hartsock	Davies
Saint Mary's	Carlino	Zylstra	Abouo	Hartsock	Davies
Gonzaga	Carlino	Winder	Abouo	Hartsock	Davies
at Portland	Carlino	Winder	Abouo	Hartsock	Davies
<u>Pepperdine</u>	Carlino	Winder	Abouo	Hartsock	Davies
at San Francisco	Carlino	Winder	Abouo	Hartsock	Davies
at Santa Clara	Carlino	Winder	Abouo	Hartsock	Davies
Gonzaga	Carlino	Winder	Abouo	Hartsock	Davies
Portland	Carlino	Winder	Abouo	Austin	Davies
vs. San Diego	Carlino	Winder	Abouo	Zylstra	Davies
vs. Gonzaga	Carlino	Winder	Abouo	Zylstra	Davies
vs. Iona	Carlino	Zylstra	Abouo	Hartsock	Davies

WON-LOSS RECORDS/STARTING LINEUPS						
RECORD	(1)	(2)	(3)	(4)	(5)	
1-1	Carlino	Winder	Abouo	Zylstra	Davies	
1-0	Carlino	Winder	Abouo	Austin	Davies	
5-1	Carlino	Winder	Abouo	Hartsock	Davies	
1-1	Zylstra	Rogers	Abouo	Hartsock	Davies	
2-1	Cusick	Zylstra	Abouo	Hartsock	Davies	
5-1	Winder	Zylstra	Abouo	Hartsock	Davies	_
11_3	Carlino	7vlstra	Ahouo	Hartsock	Davies	

<b>FREE</b>	<b>THROW</b>	<b>STREAKS</b>
	1 10	0 10 11 0

FREE TH	IROW	STREAKS			
Hartsock	19	2/2/12 - 2/11/12	Hartsock	8	11/11/11 - 11/18/11
Abouo	14	12/31/11 - 1/19/12	Hartsock	8	12/3/11 - 12/7/11
Davies	11	11/22/11 - 12/10/11	Abouo	8	11/22/11 - 12/7/11
Hartsock	10	11/25/11 - 12/3/11	Hartsock	8	12/22/11 - 12/27/11
Hartsock	10	12/7/11 - 12/20/11	Winder	8	12/22/11 - 1/25/12
Hartsock	9	1/14/12 - 1/19/12	Davies	7	11/11/11 - 11/15/11
Hartsock	9	1/19/12 - 1/25/12	Davies	7	12/10/11 - 12/17/11
Hartsock	9	1/25/12 - 2/2/12	Davies	7	1/21/12
Abouo	9	12/22/11 - 12/27/11	Davies	7	2/11/12
Davies	8	1/25/12	Carlino	7	2/2/12 - 2/4/12

MARGIN O	F VICTORY WINS	LOSSES
1 point	1	
2 points	1	
3 points		1
4 points		
5 points	1	
6 points	1	
7 points		11
8 points	1	
9 points		
10 points	2	
11 points		11
12 points		
13 points	1	
14 points	2	2
15 points	2	
16-19 points	4 (19, 17, 19, 19)	3 (17, 16, 19)
20-24 points	2 (21, 21)	
25-29 points	3 (28, 28, 25)	
30-plus points	5 (32 35 36 39 38)	

STREAKS		
STREAK	11-12	OVERALL
Current won/loss streak	1 win	same
At home	3 wins	same
On the road	1 loss	same
On a neutral floor	1 win	same
At home vs. Nonconference	3 wins	same
At home vs. WCC	3 wins	same
On the road vs. Nonconference	2 wins	same
On the road vs. WCC	1 loss	same
On a neutral floor vs. Nonconferen	ce3 wins	same
On a neutral floor vs. WCC	1 loss	same
at regular-season tournament	1 loss	same
at WCC Tournament	1 loss	same
at NCAA Tournament	1 win	same
at NIT	_	2 losses
Games With a Three-Point Make	34	509

## **GAMES PLAYED**

	2011-12	CAREER
Charles Abouo	34 (26-8)	140 (113-27
Noah Hartsock	33 (25-8)	133 (107-26)
Brandon Davies	34 (26-8)	98 (83-15)
Brock Zylstra	33 (25-8)	82 (67-15)
Nick Martineau	18 (16-2)	64 (57-7)
Stephen Rogers	18 (13-5)	54 (44-10)
Chris Collinsworth	2 (1-1)	46 (36-10)
Craig Cusick	34 (26-8)	same
Josh Sharp	27 (20-7)	same
Damarcus Harrison	29 (21-8)	same
Nate Austin	34 (26-8)	same
Anson Winder	33 (26-7)	same
Matt Carlino	24 (18-6)	same

## GAMES STARTED

	2011-12	CAREER
Noah Hartsock	31 (24-7)	97 (80-17)
Brandon Davies	34 (26-8)	61 (50-11)
Charles Abouo	34 (26-8)	60 (49-11)
Brock Zylstra	27 (20-7)	same
Matt Carlino	23 (18-5)	same
Anson Winder	15 (12-3)	same
Craig Cusick	3 (2-1)	same
Stephen Rogers	2 (1-1)	same
Nate Austin	1 (1-0)	same



2011-12 SCORIN	G BY HA	LF (BYU	-OPPONENT									
	1ST HALF	(MARGIN)	FG %	2ND HALF	(MARGIN)	FG %	OT	(MARGIN)	FG %	FINAL	(MARGIN)	FG %
at Utah State	28-30	-2	50.0-47.6	34-39	-5	44.0-44.4				62-69	-7	46.8-45.8
BYU-Hawaii	40-17	+23	50.0-19.4	33-35	-2	47.8-40.5				73-52	+21	49.1-30.9
Longwood	35-29	+6	44.0-39.3	57-31	+26	63.6-42.9				92-60	+32	55.2-41.1
Prairie View A&M	34-25	+9	43.5-32.3	56-26	+30	67.9-26.3				90-51	+39	56.9-29.0
vs. Nevada	34-27	+7	46.7-34.5	42-28	+14	63.0-40.7				76-55	+21	54.4-37.5
vs. Wisconsin	32-34	-2	50.0-42.9	24-39	-15	36.0-60.0	_	_	_	56-73	-17	43.1-50.9
vs. Northern Arizona	44-21	+23	48.5-33.3	43-31	+12	54.5-41.4	_	_	_	87-52	+35	51.5-37.7
vs. Oregon	38-31	+7	37.8-41.7	41-34	+7	41.2-36.4	_	_	_	79-65	+14	39.4-38.6
Weber State	47-34	+13	40.9-32.4	47-32	+15	63.6-34.5	_		_	94-66	+28	50.6-33.3
at Utah	25-17	+8	26.9-18.2	36-25	+11	52.2-33.3	_			61-42	+19	38.8-26.9
Baylor	42-38	+4	45.7-46.4	41-48	-7	48.5-54.3	_	_	_	83-86	-3	47.1-50.8
Buffalo	47-39	+8	51.4-53.8	46-39	+7	55.2-52.8	_	_	_	93-78	+15	53.1-52.8
UC Santa Barbara	38-32	+6	48.6-50.0	51-43	+8	47.8-50.0		_		89-75	+14	48.3-50.0
Cal State San Marcos	s 32-23	+9	44.8-34.5	47-28	+19	54.5-38.5				79-51	+28	50.0-36.4
at Saint Mary's	43-53	-10	54.3-57.1	39-45	-6	42.4-53.6	_	_	_	82-98	-16	48.5-55.4
San Diego	34-24	+10	38.7-22.2	54-28	+26	60.7-23.5			_	88-52	+36	49.2-23.0
at Loyola Marymount	34-34	0	35.1-37.5	39-31	+8	53.8-31.4	_			73-65	+8	42.9-34.3
San Francisco	42-20	+22	61.5-25.8	39-36	+3	46.4-40.7				81-56	+25	53.7-32.8
Santa Clara	45-42	+3	53.6-51.7	50-36	+14	60.0-41.4		_		95-78	+17	56.9-46.6
at San Diego	37-29	+8	41.2-40.0	45-34	+11	50.0-41.2	_	_	_	82-63	+19	45.2-40.7
Loyola Marymount	28-34	-6	35.5-41.9	40-48	-8	41.4-45.5	_		_	68-82	-14	38.3-43.4
at Pepperdine	42-29	+13	50.0-35.5	35-35	0	42.1-50.0	_	_	_	77-64	+13	46.9-42.6
at Virginia Tech	29-25	+4	30.0-25.8	41-43	-2	36.1-64.0		_		70-68	+2	33.3-42.9
Saint Mary's	28-40	-12	37.0-53.6	38-40	-2	44.1-60.0	_		_	66-80	-14	41.0-55.8
Gonzaga	38-24	+14	44.4-26.9	45-49	-4	54.5-51.4	_	_	_	83-73	+10	49.3-41.0
at Portland	32-27	+5	38.5-45.8	47-33	+14	32.1-44.0	_	_	_	79-60	+19	35.2-44.9
Pepperdine	46-25	+21	43.8-29.4	40-23	+17	39.4-37.9	_		_	86-48	+38	41.5-33.3
at San Francisco	49-44	+5	57.1-56.7	36-40	-4	50.0-40.0		_		85-84	+1	53.7-47.1
at Santa Clara	34-31	+3	59.1-46.2	48-36	+12	58.1-36.7				82-67	+15	58.5-41.1
at Gonzaga	27-37	-10	25.0-35.7	36-37	-1	38.2-46.2	_	_	_	63-74	-11	30.8-39.0
Portland	42-29	+13	46.9-39.4	34-37	-3	50.0-48.3			_	76-66	+10	48.1-43.5
vs. San Diego	34-34	0	50.0-50.0	39-34	+5	60.0-44.8		_		73-68	+5	54.7-47.3
vs. Gonzaga	26-38	-12	32.0-55.6	32-39	-7	42.9-53.8	_	_	_	58-77	-19	37.7-54.7
vs. Iona	40-55	-15	45.9-58.5	38-17	+21	52.0-24.1		_		78-72	+6	48.4-44.3
vs. Marguette												
SEASON TOTALS	36.6-31.5	+5.1	44.0-40.0	41.6-35.3	+6.3	49.8-42.6		_	_	78.2-66.8	+11.4	46.8-41.3

	PTS/PAINT (MARGIN)	PTS OFF T.O. (MARGIN)	2ND CHANCE PTS	(MARGIN)	FASTBREAK PTS	(MARGIN)	BENCH PTS (	MARGIN)	BIG RUN	BIG LEAD
at Utah State	22-20 +2	15-21 -6	7-9	-2	0-0	0	6-11	-5	5-0/11-0	4/11
BYU-Hawaii	30-22 +8	15-4 +11	11-8	+3	6-0	+6	18-13	+5	13-0/5-0	26/
Longwood	26-12 +14	16-4 +12	25-3	+22	4-2	+2	44-16	+28	9-0/7-0	32/6
Prairie View A&M	30-24 +6	14-7 +7	12-10	+2	10-4	+6	41-19	+22	18-0/4-0	41/3
vs. Nevada	40-28 +12	22-10 +12	13-7	+6	16-2	+14	6-5	+1	16-0/9-0	24/2
vs. Wisconsin	30-24 +6	11-20 -9	12-9	+3	11-2	+9	19-23	-4	7-0/11-0	4/22
vs. Northern Arizona	28-26 +2	28-10 +18	10-2	+8	10-6	+4	27-24	+3	15-0/5-0	37/4
vs. Oregon	27-22 +5	17-9 +9	19-8	+11	6-0	+6	25-16	+9	13-0/8-0	21/8
Weber State	42-22 +20	14-9 +6	15-11	+4	10-2	+8	34-20	+14	8-0/10-0	34/3
at Utah	12-20 -8	8-2 +6	12-6	+6	2-0	+2	21-9	+12	10-0/5-0	22/4
Baylor	41-24 +17	20-26 -6	24-12	+12	11-2	+9	27-19	+8	11-0/6-0	13/9
Buffalo	28-34 -6	20-21 -1	17-9	+8	14-0	+14	31-15	+16	8-0/9-0	21/11
UC Santa Barbara	34-37 -3	18-19 -1	4-9	-5	8-3	+5	4-9	-5	9-0/7-0	15/5
Cal State San Marcos	46-24 +22	28-9 +19	12-6	+6	14-6	+8	20-17	+3	10-0/7-0	28/
at Saint Mary's	33-32 +1	18-22 -4	18-13	+5	11-8	+3	15-13	+2	7-0/13-0	3/22
San Diego	32-14 +18	16-7 +9	9-10	-1	13-0	+13	21-29	-8	13-0/5-0	36/2
at Loyola Marymount	20-24 -4	16-20 -4	12-13	-1	0-4	-4	21-14	+7	8-0/12-0	13/8
San Francisco	21-24 -3	15-21 -6	9-2	+7	7-4	+3	19-24	-5	14-0/6-0	31/
Santa Clara	50-30 +20	17-14 +3	9-6	+3	16-0	+16	10-9	+1	7-0/6-0	17/2
at San Diego	2-8 -6	16-15 +1	18-12	+6	0-0	0	18-17	+1	9-0/7-0	22/7
Loyola Marymount	28-18 +10	17-13 +4	7-10	-3	4-4	0	4-12	-8	6-0/11-0	4/14
at Pepperdine	30-30 0	10-8 +2	7-5	+2	7-6	+1	8-10	-2	12-0/6-0	15/9
at Virginia Tech	20-26 -6	23-6 +17	11-6	+5	6-7	-1	12-25	-13	11-0/9-0	12/6
Saint Mary's	34-32 +2	18-17 +1	14-12	+2	2-4	-2	15-22	-7	7-0/10-0	2/23
Gonzaga	44-36 +8	22-11 +11	6-8	-2	10-4	+6	12-37	-25	8-0/8-0	19/3
at Portland	24-22 +2	25-9 +16	8-9	-1	2-2	0	29-18	+11	11-0/5-0	19/4
Pepperdine	16-26 -10	23-8 +15	11-5	+6	6-4	+2	21-20	+1	10-0/9-0	46/
at San Francisco	38-42 -4	12-14 -2	10-12	-2	0-0	0	10-10	0	7-0/7-0	11/1
at Santa Clara	44-16 +28	20-13 +7	7-10	-3	14-0	+14	18-24	-6	9-0/7-0	19/3
at Gonzaga	26-18 +8	15-13 +2	15-12	+3	0-2	-2	7-12	-5	7-0/8-0	3/17
Portland	38-26 +12	20-13 +7	6-10	-4	10-0	+10	23-23	0	8-0/6-0	17/
vs. San Diego	24-34 -10	6-15 -9	4-10	-6	2-6	-4	23-25	-2	7-0/8-0	9/2
vs. Gonzaga	18-38 -20	9-15 -6	7-9	-2	2-6	-4	14-12	+2	6-0/7-0	/21
vs. Iona	30-41 -11	22-19 +3	10-7	+3	24-33	-9	23-20	+3	17-0/15-0	6/25
vs. Marquette										
SEASON TOTALS TIMES LED, RECORD (W/L/T)	1088-876 +132 14-7/11-1/1-0	586-444 +142 20-3/6-5/0-0	391-290 17-5/9-3/0-0	+101	258-123 19-3/5-3/2-2	+135	646-592 16-3/8-5/2-0	+54		





## 2011-12 WCC STANDINGS (AS OF 3/13/12)

	WCC	Pct	Overall
Saint Mary's	14-2	.875	27-5
Gonzaga	13-3	.812	25-6
BYU	12-4	.750	26-8
Loyola Marymount	11-5	.688	19-12
San Francisco	8-8	.500	20-13
San Diego	7-9	.438	13-18
Pepperdine	4-12	.250	10-19
Portland	3-13	.188	7-24
Santa Clara	0-16	.000	8-22

## 2011-12 WCC PLAYERS OF THE WEEK

2011-12	WCC PLATERS OF THE WEEK
Nov. 14	Ashley Hamilton, Loyola Marymount
Nov. 21	Kevin Pangos, Gonzaga
Nov. 28	Evan Roquemore, Santa Clara
Dec. 5	Noah Hartsock, BYU
Dec. 12	Angelo Caloiaro, San Francisco
Dec. 19	Elias Harrris, Gonzaga
Dec. 26	Kevin Pangos, Gonzaga
Jan. 2	Brandon Davies, BYU
Jan. 9	Rob Jones, Saint Mary's
Jan. 16	Matthew Dellavedova, Saint Mary's
Jan. 23	Anthony Ireland, Loyola Marymount
Jan. 30	Perris Blackwell, San Francisco
Feb. 6	Brandon Davies, BYU
Feb. 13	Kevin Pangos, Gonzaga
Feb. 20	Anthony Ireland, Loyola Marymount
Feb. 27	Elias Harris, Gonzaga

## 2011-12 WCC PLAYER OF THE YEAR

Matthew Dellavedova, Jr., G, Saint Mary's

## 2011-12 WCC DEFENSIVE PLAYER OF THE YEAR

Rob Sacre, Sr., C, Gonzaga

## 2011-12 WCC NEWCOMER OF THE YEAR

Kevin Pangos, Fr., G, Gonzaga

## 2011-12 WCC COACH OF THE YEAR

Max Good, Loyola Marymount

## 2011-12 ALL-WCC TEAM

Player	School	Yr.	Pos.
Angelo Caloiaro	San Francisco	Sr.	F
Brandon Davies	BYU	Jr.	F
Matthew Dellavedova	Saint Mary's	Jr.	G
Elias Harris	Gonzaga	Jr.	F
Noah Hartsock	BYU	Sr.	F
Anthony Ireland	Loyola Marymount	So.	G
Rob Jones	Saint Mary's	Sr.	F
Kevin Pangos	Gonzaga	Fr.	G
Robert Sacre	Gonzaga	Sr.	С
Drew Viney	Loyola Marymount	Sr.	F

## 2011-12 ALL-WCC HONORABLE MENTION

Perris Blackwell (San Francisco); Matt Carlino (BYU); Johnny Dee (San Diego); Rashad Green (San Francisco); Stephen Holt (Saint Mary's); Corbin Moore (Pepperdine)

## 2011-12 ALL-WCC FRESHMAN TEAM

Player	School	Pos.
Gary Bell, Jr.	Gonzaga	G
Matt Carlino	BYU	G
Johnny Dee	San Diego	G
Kevin Pangos	Gonzaga	G
Brad Waldow	Saint Mary's	F

## **TEAM**

WCC STATS (3/5/12)	ALL	CONF
Scoring Offense	1st	1st
Scoring Defense	4th	5th
Scoring Margin	2nd	3rd
FT Percentage	6th	4th
FG Percentage	4th	4th
FG Percentage Defense	1st	2nd
3FG Percentage	7th	7th
3FG Percentage Defense	2nd	2nd
3-Point FG Made/Game	4th	6th
Rebounding Offense	1st	1st
Rebounding Defense	6th	6th
Rebounding Margin	3rd	3rd
Blocked Shots	1st	3rd
Assists	1st	1st
Steals	1st	1st
Turnover Margin	2nd	2nd
Assist/Turnover Ratio	2nd	2nd
Offensive Rebounds	5th	3rd
Defensive Rebounds	1st	T1st
Defensive Reb Pct	1st	2nd
Offensive Reb Pct	6th	6th

NCAA STATS (3/8/12)	RANK	ACTUAL
Won-Lost Percentage	38	75.8
Scoring Offense	13	78.2
Scoring Defense	166	66.6
Scoring Margin	16	11.6
Field-Goal Percentage	43	46.8
Field-Goal Pct Defense	80	41.2
3-Point Field Goals/Game	112	6.6
3-Point Field-Goal Pct	165	34.2
Three Pt FG Defense	44	31.1
Free-Throw Percentage	114	70.5
Rebound Margin	49	4.3
Assists Per Game	6	17.0
Assist Turnover Ratio	17	1.29
Blocked Shots Per Game	64	4.3
Steals Per Game	20	8.5
Turnovers Per Game	139	13.2
Turnover Margin	38	2.5
Personal Fouls Per Game	184	18.2

## **INDIVIDUAL**

WCC (3/5/12)	TOP BYU PLAYER - ALL	TOP BYU PLAYER - CONF
Scoring	Noah Hartsock - 1st	Brandon Davies - 1st
Rebounding	Brandon Davies - 5th	Brandon Davies - 4th
FG Percentage	Noah Hartsock - 3rd	Noah Hartsock - 8th
Assists	Charles Abouo - 12th	Matt Carlino - 4th
FT Percentage	Noah Hartsock - 5th	Noah Hartsock - 5th
Steals	Brandon Davies - 8th	Brandon Davies - 4th
3FG Percentage	Brock Zylstra - 7th	Brock Zylstra - 15th
3FG Made/Game	Brock Zylstra - 9th	Matt Carlino - T12th
Blocked Shots	Noah Hartsock - 1st	Brandon Davies - T1st
Assist/TO Ratio	_	Matt Carlino - 3rd
Offensive Rebounds	Brandon Davies - 9th	Brandon Davies - 7th
Defensive Rebounds	Brandon Davies - 5th	Brandon Davies - 5th
Minutes Played	Noah Hartsock - 8th	

BYU PLAYER - RANK	ACTUAL
Noah Hartsock - 94	16.7
Brandon Davies - 187	15.0
Noah Hartsock - 22	56.5
Brandon Davies - 59	51.6
Noah Hartsock - 67	83.9
Brandon Davies - 143	7.3
Charles Abouo - 246	6.5
Noah Hartsock - 85	1.6
Brandon Davies - 152	1.3
Brandon Davies - 225	1.4
	Noah Hartsock - 94 Brandon Davies - 187 Noah Hartsock - 22 Brandon Davies - 59 Noah Hartsock - 67 Brandon Davies - 143 Charles Abouo - 246 Noah Hartsock - 85 Brandon Davies - 152

Click/scan to view the NCAA Division I Men's Basketball statistics





## 2011-12 NUMERICAL ROSTER

No.	Name	Pos.	Ht.	Wt.	Yr.	Hometown (Previous School)
0	Brandon Davies	F	6-9	235	Jr.	Provo, Utah (Provo HS)
1	Charles Abouo	G/F	6-5	215	Sr.	Abidjan, Cote d'Ivoire (Brewster Academy)
2	Craig Cusick	G	6-2	185	Jr.	Orem, Utah (Utah)
3	Austin Nelson	G	6-0	160	Fr.	Henderson, Nev. (Coronado HS)
5	Chris Collinsworth	F	6-9	235	So.	Provo, Utah (Provo HS)
10	Matt Carlino	G	6-2	175	Fr.	Scottsdale, Ariz. (Bloomington South HS)
12	Josh Sharp	F	6-7	185	Fr.	Highland, Utah (Utah)
13	Brock Zylstra	G/F	6-6	210	Jr.	La Verne, Calif. (Bonita HS)
14	Nick Martineau	G	6-0	170	Jr.	Fruit Heights, Utah (Davis HS)
<u>15</u>	Jaren Sweeney	G/F	6-5	190	Fr.	Mesa, Ariz. (Mountain View HS)
20	Anson Winder	G	6-3	195	Fr.	Las Vegas, Nev. (Bishop Gorman HS)
21	Stephen Rogers	F	6-8	195	Jr.	Mesa, Ariz. (Mesa CC)
24	Damarcus Harrison	G	6-5	190	Fr.	Greenwood, S.C. (Christ School)
33	Nate Austin	F/C	6-10	215	Fr.	Alpine, Utah (Lone Peak HS)
34	Noah Hartsock	F	6-8	230	Sr.	Bartlesville, Okla. (Bartlesville HS)
42	Ian Harward	F/C	6-10	215	Fr.	Orem, Utah (Orem HS)

Head Coach: Dave Rose, 7th year (Houston, 1983)

Assistant Coaches: Terry Nashif (BYU, 2005); Tim LaComb (Utah, 2006), Mark Pope (Kentucky, 1996)

Director of Basketball Operations: Mike Hall (BYU, 2005)

Team Trainer: Robert Ramos (BYU, 1995)

Click/scan to view the BYU men's basketball roster on BYUcougars.com



## **PRONUNCIATION GUIDE**

CHARLES ABOUO a–BOO–oh ANSON WINDER AN-son WINE-der

MATT CARLINO car-LEE-no

BROCK ZYLSTRA ZIL-stra

DAMARCUS HARRISON duh-MARCUS

TERRY NASHIF NASH-if

IAN HARWARD har-WORD

ROBERT RAMOS

RAY-mus

NICK MARTINEAU MART-in-oh

		2011-12 \$	EASON / CAREER HIGHS	
#	PLAYER	POINTS	REBOUNDS	ASSISTS
0	DAVIES, Brandon Career:	29 at Pepperdine same	22 vs. San Diego same	6 vs. San Francisco 6 at Air Force (10-11), vs. USF (11-12)
1	ABOUO, Charles Career:	23 vs. Pepperdine 25 vs. Wyoming (10-11)	16 vs. Longwood same	7 vs. San Francisco, at San Diego same
2	CUSICK, Craig Career:	12 at Portland same	5 vs. Iona same	8 vs. Weber State, vs. Iona same
5	COLLINSWORTH, Chris Career:	— 15 vs. Chicago State	1 vs. BYU-Hawaii 11 at UNLV (07-08)	1 at Utah State 3 four times, last vs. Chicago State (10-11)
10	CARLINO, Matt Career:	30 at San Francisco same	7 vs. Buffalo, at San Diego same	11 vs. Buffalo same
12	SHARP, Josh Career:	5 vs. BYU-Hawaii, vs. PVAMU same	6 vs. BYU-Hawaii, vs. PVAMU same	3 vs. Longwood same
13	ZYLSTRA, Brock Career:	26 vs. Buffalo same	9 vs. Portland same	5 vs. UC Santa Barbara same
14	MARTINEAU, Nick Career:	5 vs. Pepperdine 6 vs. Loyola Marymount (07-08)	3 vs. CSUSM same	2 vs. PVAMU, vs. CSUSM 4 vs. Loyola Marymount (07-08)
20	WINDER, Anson Career:	20 vs. Buffalo same	6 at San Francisco same	9 vs. Northern Arizona same
21	ROGERS, Stephen Career:	18 vs. PVAMU same	6 vs. Northern Arizona 8 vs. UNLV (10-11)	3 at USU, vs. Longwood, vs. NAU, vs. SCU same
24	HARRISON, Damarcus Career:	12 vs. Iona same	3, four times, last vs. Iona same	2, five times, last vs. Gonzaga same
33	AUSTIN, Nate Career:	15 vs. Weber State same	10 at Gonzaga same	3 vs. San Diego same
34	HARTSOCK, Noah Career:	28 vs. Loyola Marymount same	14 vs. Gonzaga same	5 vs. BYU-Hawaii 6 vs. Eastern New Mexico (09-10)



## **CAREER HIGHLIGHTS**

- 185-53 overall record for a BYU record .777 winning percentage
- Fourth among active coaches for career winning percentage
- With 159 victories in his first six seasons is tied for third all-time for best career starts (through six seasons) by wins in NCAA history and second in BYU history for career victories
- · Four Mountain West Conference regular season titles, a BYU and MWC record
- Three-time MWC Coach of the Year (2006, 2007, 2011)
- Two-time USBWA District VIII Coach of the Year (2006, 2011)
- Honorable Mention for National Coach of the Year by Scout.com (2006)
- · Five-consecutive trips to the NCAA Tournament, a BYU record
- · Five-consecutive 25-win seasons, a BYU record
- Holds top two spots for wins in a season in BYU history with 32 in 2010-11 and 30 in 2009-10
- . Took BYU to the Sweet 16 in 2011 for the first time since 1981
- Coached Jimmer Fredette, the 2011 Consensus National Player of the Year (received the Wooden Award, Naismith Trophy, Oscar Robertson Trophy and other national awards)
- · Naismith Coach of the Year Finalist in 2011
- Finalist for the Clair Bee Award in 2010

## **COACHING EXPERIENCE**

- BYU Head Coach (2005-present)
- BYU Associate Head Coach (2000-2005)
- BYU Assistant Coach (1997-2000)
- Dixie State Head Coach (1990-1997)
- Dixie State Assistant Coach (1987-1990)
- · Assistant coach at Pine View High School (1986-87)
- · Head coach at Millard High School (1983-86)

## **SERVICE**

- NABC Game Pillar Award for Service in 2008
- 63rd recipient of the Dale Rex Memorial Award
- Honorary Chair of the Children with Cancer Christmas Foundation
- Was the first coach in the state of Utah to participate in the American Cancer Society's nationwide Coaches vs.
   Cancer campaign
- Lobbied before Congress for more funding for cancer research in September 2010

## **EDUCATION**

• Houston (1983, B.A.)

## PLAYING CAREER

- Played baseball and basketball at Dixie State College
- Played for Houston from 1980-83 (played in 1980-81 and 82-82, redshirted in 1981-82)
- · Co-Captain on the famous "Phi-Slamma Jamma" team that featured Hakeem Olajuwon and Clyde Drexler
- Helped Houston achieve a No. 1 ranking and reach the national championship game in 1983

## MISSION

Manchester England (1977-79)

## PERSONAL/FAMILY

- · Wife: Cheryl
- Children: Daughter Chanell and husband Brock Reichner, son Garrett and wife Brooke, daughter Taylor
- Dave and Cheryl Rose have five grandchildren

ROSE DIVIS	ION I COACHIN	G LEDGER					
SCHOOL	SEASON	OVERALL	PCT.	MWC/WCC	PCT.	MWC/WCC TOURNEY	NCAA/NIT
BYU	2005-06	20-9	.690	12-4	.750	0-1	0-1 NIT
BYU	2006-07	25-9	.735	13-3	.813	2-1	0-1 NCAA
BYU	2007-08	27-8	.771	14-2	.875	2-1	0-1 NCAA
BYU	2008-09	25-8	.758	12-4	.750	1-1	0-1 NCAA
BYU	2009-10	30-6	.833	13-3	.813	1-1	1-1 NCAA
BYU	2010-11	32-5	.865	14-2	.875	2-1	2-1 NCAA
BYU	2011-12	26-8	.765	12-4	.750	1-1	1-0 NCAA
TOTAL		185-53	.777	90-22	.804	9-7 (.563)	4-6



Click/scan to view Dave Rose's profile on BYUcougars.com





0 — BRANDON DAVIES 6-9 • 235 • Junior • Forward Provo, Utah (Provo HS)

11-12 SEASON HIGHS
Points: 29, at Pepperdine – 1/21/12
Points 1st half: 15, at SMC -- 12/29/11, Portland 2/25/12
Points 2nd half: 17, at Pepperdine – 1/21/12
Rebounds: 22, San Diego – 12/31/11
Assists: 6, vs. San Francisco – 1/7/12
Steals: 8, at Portland – 2/4/12
Blocks: 3, Weber State – 12/7/11
FG made: 11, at Saint Mary's – 12/29/11, SMC – 1/28/12

3FG made: 1, vs. San Diego -3/2/12

FT made: 15, at Pepperdine -1/21/12FT attempts: 18, at Pepperdine -1/21/12

CAREER HIGHS
Points: 29, at Pepperdine – 1/21/12
Rebounds: 22, San Diego – 12/31/11

Steals: 8, at Portland - 2/4/12

3FG attempts: 1, Baylor – 12/17/11, vs. San Diego – 3/2/12

Assists: 6, at Air Force -- 02/09/11, vs. USF - 1/7/12

3FG attempts: 1, 3 times, last vs. San Diego -3/2/12

Blocks: 3, four times, last, Weber State -12/7/11 FG made: 11, at Saint Mary's -- 12/29/11 FG attempts: 18, at Saint Mary's -- 12/29/11 3FG made: 1, vs. San Diego -3/2/12

FT made: 15, at Pepperdine -1/21/12FT attempts: 18, at Pepperdine -1/21/12

**MISCELLANEOUS** 

## **DAVIES NOTES**

#### Last time out

• Posted a double-double with 18 points and 15 rebounds vs. Iona and had 3 steals, 2 blocks and 2 assists

## In 2011-12

- · Has started every game, scored in double figures 28 times
- WCC Player of the Week for Feb. 6, averaging 16.5 points, 9 rebounds and 4.5 steals
- WCC Player of the Week for Jan. 2, averaging 21.0 points and 14.0 boards with two double-doubles
- Eight double-doubles this season (Pts/Reb); vs. Baylor (18/13), vs. CSUSM (14/13), vs. San Diego (21/22), at LMU (15/10), at San Diego (12/12), at Portland (18/13), at Gonzaga (23/10), vs. Iona (18/15)
- Set career-high of 22 rebounds and added 21 points vs. San Diego in Provo
- Averages 15.1 points, 7.6 rebounds, 2.1 assists, 1.5 steals and 1.3 blocks
- 51.8 percent FG shooting and 67.3 percent FT shooting
- Named to the All-WCC Preseason team

#### Other

- Mother is Linda Kathleen Davies and has one brother and one sister
- · Also recruited by Utah, Gonzaga, Utah State, Cal Berkeley, Washington State, Penn State and Santa Clara
- Played for Craig Drury at Provo High School where he helped lead the Bulldogs to state titles as a sophomore and junior and a second-place finish as a senior

## 2011-12 GAME-BY-GAME

_	Opponent	Date	GS	Min	FG	FGA	Pct	3FG	FGA	Pct	FT	FTA	Pct	0ff	Def	TR	Avg	PF	F0	A	T0	Blk	Stl	Pts	Avg
	at Utah State	11/11/11	*	24	4	10	.400	0	0	.000	5	9	.556	2	3	5	5.0	3	0	1	3	1	2	13	13.0
	BYU-HAWAII	11/15/11	*	28	10	13	.769	0	0	.000	5	6	.833	3	6	9	7.0	3	0	3	5	2	1	25	19.0
	LONGWOOD	11/18/11	*	20	1	3	.333	0	0	.000	0	0	.000	2	2	4	6.0	3	0	4	5	0	0	2	13.3
	PRAIRIE VIEW A&M	11/22/11	*	26	4	8	.500	0	0	.000	5	6	.833	3	5	8	6.5	3	0	3	4	2	1	13	13.3
	vs Nevada	11/25/11	*	25	4	8	.500	0	0	.000	2	2	1.000	0	3	3	5.8	5	1	4	0	1	0	10	12.6
	vs Wisconsin	11/26/11	*	30	4	10	.400	0	0	.000	1	1	1.000	0	4	4	5.5	2	0	1	4	0	3	9	12.0
	vs Northern Arizona	11/30/11	*	28	6	9	.667	0	0	.000	2	2	1.000	2	7	9	6.0	1	0	3	0	0	1	14	12.3
	vs Oregon	12/03/11	*	20	2	10	.200	0	0	.000	2	2	1.000	1	4	5	5.9	5	1	2	1	1	0	6	11.5
	WEBER STATE	12/07/11	*	22	5	11	.455	0	0	.000	1	1	1.000	3	6	9	6.2	4	0	0	2	3	1	11	11.4
2	at Utah	12/10/11	*	25	1	4	.250	0	0	.000	1	2	.500	3	6	9	6.5	3	0	1	1	1	1	3	10.6
	BAYLOR	12/17/11	*	36	6	15	.400	0	1	.000	6	9	.667	5	8	13	7.1	3	0	1	1	1	1	18	11.3
	BUFFAL0	12/20/11	*	22	1	3	.333	0	0	.000	0	2	.000	3	1	4	6.8	3	0	1	0	2	1	2	10.5
	UC SANTA BARBARA	12/22/11	*	32	7	16	.438	0	0	.000	3	3	1.000	2	4	6	6.8	2	0	1	2	0	4	17	11.0
_	CS SAN MARCOS	12/27/11	*	26	7	11	.636	0	0	.000	0	0	.000	4	9	13	7.2	1	0	2	2	1	0	14	11.2
	at Saint Mary's (CA)	12/29/11	*	30	11	18	.611	0	0	.000	6	8	.750	3	4	7	7.2	4	0	0	3	1	5	28	12.3
	SAN DIEGO	12/31/11	*	35	8	13	.615	0	0	.000	5	8	.625	6	16	22	8.1	3	0	4	3	2	1	21	12.9
	at Loyola Marymount	01/05/12	*	29	6	12	.500	0	0	.000	3	5	.600	0	10	10	8.2	4	0	2	6	2	0	15	13.0
	SAN FRANCISCO	01/07/12	*	22	5	9	.556	0	0	.000	2	4	.500	2	4	6	8.1	4	0	6	2	2	1	12	12.9
	SANTA CLARA	01/14/12	*	29	9	13	.692	0	0	.000	5	7	.714	0	5	5	7.9	4	0	2	2	1	2	23	13.5
	at San Diego	01/16/12	*	32	3	9	.333	0	0	.000	6	10	.600	6	6	12	8.2	2	0	2	2	2	1	12	13.4
	LOYOLA MARYMOUNT	Γ01/19/12	*	31	4	8	.500	0	0	.000	6	8	.750	2	7	9	8.2	5	1	2	2	2	0	14	13.4
	at Pepperdine	01/21/12	*	35	7	14	.500	0	0	.000	15	18	.833	0	6	6	8.1	3	0	4	3	2	0	29	14.1
	at Virginia Tech	01/25/12	*	24	3	9	.333	0	0	.000	11	12	.917	2	3	5	8.0	4	0	4	3	1	1	17	14.3
	SAINT MARY'S	01/28/12	*	32	6	18	.333	0	0	.000	2	4	.500	4	3	7	7.9	4	0	1	6	1	2	14	14.3
	GONZAGA	02/02/12	*	31	7	12	.583	0	0	.000	1	3	.333	2	3	5	7.8	4	0	1	4	1	1	15	14.3
	at Portland	02/04/12	*	38	7	13	.538	0	0	.000	4	10	.400	5	8	13	8.0	2	0	4	4	1	8	18	14.4
r	PEPPERDINE	02/11/12	*	27	3	7	.429	0	0	.000	7	8	.875	2	5	7	8.0	0	0	2	4	2	0	13	14.4
)	at San Francisco	02/16/12	*	21	3	7	.429	0	0	.000	0	0	.000	0	5	5	7.9	4	0	2	2	2	1	6	14.1
)	at Santa Clara	02/18/12	*	26	6	7	.857	0	0	.000	8	11	.727	0	3	3	7.7	4	0	0	4	2	0	20	14.3
)	at Gonzaga	02/23/12	*	36	8	18	.444	0	0	.000	7	10	.700	4	6	10	7.8	5	1	1	4	2	6	23	14.6
)	PORTLAND	02/25/12	*	37	10	13	.769	0	0	.000	5	7	.714	1	1	2	7.6	2	0	2	4	0	1	25	14.9
)	vs San Diego	03/02/12	*	25	6	9	.667	1	1	1.000	3	8	.375	0	5	5	7.5	4	0	1	1	0	1	16	14.9
)	vs GONZAGA	03/03/12	*	30	7	11	.636	0	0	.000	3	8	.375	0	2	2	7.3	4	0	1	3	2	0	17	15.0
)	vs Iona	3/13/12	*	35	8	14	.571	0	0	.000	2	5	.400	3	12	15	7.6	3	0	2	7	2	3	18	15.1
)	Totals		34	969	189	365	.518	1	2	.500	134	199	.673	75	182	257	7.6	110	4	70	99	45	50	513	15.1

Double-Figure Pts:	28 (21-7)	54 (45-9)
20-plus Pts:	8 (6-2)	11 (9-2)
Double-Figure Reb:	8 (6-2)	12 (10-2)
Double-Doubles:	8 (6-2)	12 (10-2)
3-plus Steals:	6 (3-3)	7 (4-3)
3-plus Blocks:	1 (1-0)	4 (4-0)
3-plus 3-point FGs:	0 (0-0)	0 (0-0)
Scoring Leader:	10 (6-4)	11 (7-4)
Rebound Leader:	15 (10-5)	29 (22-7)
Assist Leader:	3 (3-0)	5 (5-0)

CAREER	STA	TIST	TICS (	(ALL	GAM	ES)																			
Year	GP	GS	Min	Avg	FG	FGA	Pct	3FG	FGA	Pct	FT	FTA	Pct	Off	Def	TR	Avg	PF	F0	Α	TO	Blk	Stl	Pts	Avg
2009-10	35	1	474	13.5	69	128	.539	0	1	.000	50	88	.568	30	74	104	3.0	91	1	9	47	14	13	188	5.4
2010-11	29	26	721	24.9	115	219	.525	0	0	.000	93	138	.674	63	117	180	6.2	90	4	43	44	27	20	323	11.1
2011-12	34	34	969	28.5	189	365	.518	1	2	.500	134	199	.673	75	182	257	7.6	110	4	70	99	45	50	513	15.1
TOTAL	98	61	2164	22.1	373	712	.524	1	3	.333	277	425	.652	168	373	541	5.5	291	9	122	190	86	83	1024	10.4

## **CAREER STATISTICS (CONFERENCE GAMES)**

Career

Year	GP	GS	Min	Avg	FG	FGA	Pct	3FG	FGA	Pct	FT	FTA	Pct	Off	Def	TR	Avg	PF	FO	Α	TO	Blk	Stl	Pts	Avg
2009-10	15	0	187	12.5	29	63	.460	0	1	.000	22	41	.537	13	35	48	3.2	35	0	3	21	5	6	80	5.3
2010-11	14	14	395	28.2	54	111	.486	0	0	.000	51	74	.689	30	72	102	7.3	46	2	29	25	16	13	159	11.4
2011-12	16	16	491	30.7	103	191	.539	0	0	.000	82	121	.678	37	92	129	8.1	54	2	35	55	25	29	288	18.0
TOTAL	45	30	1073	23.8	186	365	.510	0	1	.000	155	236	.657	80	199	279	6.2	135	4	67	101	46	48	527	11.7





1 — CHARLES ABOUO
6-5 • 215 • Senior • Guard/Forward
Abidjan, Cote d'Ivoire (Brewster Academy)

11-12 SEASON HIGHS

Points: 22, vs Nevada -- 11/25/11

Points 1st half: 17, Pepperdine - 2/11/12

Points 2nd half: 16 vs Nevada -- 11/25/11

Rebounds: 16, Longwood -- 11/18/11

Assists: 7, vs. USF - 1/7/12, at San Diego - 1/16/12

Steals: 3, BYU-H - 11/15/11, vs. Nevada -- 11/25/11

Blocks: 2 Longwood -- 11/18/11 FG made: 8 vs. Nevada -- 11/25/11 FG attempts: 15. vs, Oregon - 12/3/11 3FG attempts: 8, Pepperdine - 2/11/12 3FG attempts: 8, Pepperdine - 2/11/12 FT made: 9, UCSB -- 12/22/11 FT attempts: 10, San Diego - 12/31/11

CAREER HIGHS
Points: 25, Wyoming -- 03/05/11
Rebounds: 16, Longwood -- 11/18/11

FG made: 9, Wyoming -- 03/05/11 FG attempts: 15, vs. Oregon - 12/3/11 3FG made: 5, Pepperdine - 2/11/12 3FG attempts: 8, Pepperdine FT made: 9. UCSB -- 12/22/11

**MISCELLANEOUS** 

Double-Figure Pts:

Double-Figure Reb:

3-plus 3-point FGs:

Scoring Leader:

Rebound Leader:

Assist Leader:

Double-Doubles:

3-plus Steals:

3-nlus Blocks:

20-plus Pts:

Assists: 7, vs. USF – 1/7/12, at San Diego – 1/16/12 Steals: 3, three times, last, vs. Nevada – 11/25/11 Blocks: 2, CSU – 02/23/11; Longwood – 11/18/11

FT attempts: 10, vs Arizona -- 12/11/10, San Diego -- 12/31/11

11-12

20 (15-5)

2 (2-0)

4 (3-1)

4 (2-2)

2 (2-0)

0(0-0)

5 (4-1)

3 (3-0)

11 (9-2)

6 (6-0)

Career 34 (28-6)

5 (5-0)

6 (5-1)

5 (3-2)

3 (3-0) 0 (0-0)

7 (6-1)

3 (3-0)

20 (18-2)

## **ABOUO NOTES**

#### Last time out

· Had 2 points, 2 rebounds, 2 assists, 1 block and 1 steal vs. Iona in 14 minutes

#### In 2011-12

- · Has started every game and scored in double figures 20 times
- Averages 11.2 points, 6.3 rebounds, 2.6 assists and 1.1 steals
- Has 4 double-doubles on the season, vs. Longwood (19/16), vs. Pepperdine (23/12), at Gonzaga (10/10), vs. Gonzaga (12/10)
- · Posted a double-double with 19 points on 6 of 9 shooting and a career-best 16 rebounds, 4 assists and 2 blocks vs. Longwood
- · Scored a season-high 22 points, tied a career high with four 3s and added 8 boards, 4 assists and 3 steals against Nevada
- 43.9 percent FG shooting, 36.6 percent 3-point FG shooting and 73.9 percent FT shooting

#### Other

- Parents are Ernest and Yvonne Abouo
- · Also recruited by San Diego State, Wichita State, Utah State, Loyola, Montana, Tulsa and Virginia Commonwealth
- Played for the Cote d'Ivoire Senior National Team during the summers of 2009 and 2010
- Played in the 2010 World Championships in Turkey with the Cote d'Ivoire National Team.
- · Helped Brewster Academy (Wolfeboro, N.H.) set a school record with a 31-4 overall record in 2007-08

## 2011-12 GAME-BY-GAME

2011-12 GAIVIE-B																							
Opponent Date			FG			3FG		Pct	FT	FTA	Pct	0ff		TR	Avg	PF	F0	Α	T0	Blk	Stl	Pts	Avg
at Utah State 11/11/11	*	36	4	6	.667	3	5	.600	5	7	.714	3	3	6	6.0	4	0	3	3	0	0	16	16.0
BYU-HAWAII 11/15/11	*	20	1	4	.250	0	0	.000	2	5	.400	0	6	6	6.0	4	0	3	4	0	3	4	10.0
LONGWOOD 11/18/11	*	27	6	9	.667	2	3	.667	5	8	.625	5	11	16	9.3	0	0	4	1	2	0	19	13.0
PRAIRIE VIEW A&M 11/22/11	*	24	4	6	.667	2	3	.667	3	5	.600	2	5	7	8.8	0	0	3	1	0	2	13	13.0
vs Nevada 11/25/11	*	38	8	12	.667	4	5	.800	2	2	1.000	2	6	8	8.6	2	0	4	5	0	3	22	14.8
vs Wisconsin 11/26/11	*	34	2	6	.333	0	2	.000	2	2	1.000	1	3	4	7.8	3	0	2	4	1	0	6	13.3
vs Northern Arizona 11/30/11	*	14	3	8	.375	1	3	.333	2	2	1.000	0	3	3	7.1	2	0	1	2	0	1	9	12.7
vs Oregon 12/03/11	*	31	3	15	.200	2	6	.333	0	0	.000	5	7	12	7.8	2	0	3	1	0	1	8	12.1
WEBER STATE 12/07/11	*	23	6	10	.600	3	4	.750	0	1	.000	0	4	4	7.3	2	0	4	0	0	2	15	12.4
at Utah 12/10/11	*	25	4	6	.667	1	2	.500	2	2	1.000	2	4	6	7.2	3	0	0	2	1	1	11	12.3
BAYLOR 12/17/11	*	22	7	10	.700	1	4	.250	2	2	1.000	6	3	9	7.4	4	0	2	5	1	0	17	12.7
BUFFALO 12/20/11	*	24	3	10	.300	1	3	.333	1	2	.500	2	4	6	7.3	4	0	4	4	0	2	8	12.3
UC SANTA BARBARA 12/22/11	*	26	3	7	.429	1	1	1.000	9	9	1.000	2	4	6	7.2	4	0	2	2	0	2	16	12.6
CS SAN MARCOS 12/27/11	*	21	1	7	.143	0	4	.000	1	4	.250	3	2	5	7.0	2	0	4	2	0	0	3	11.9
at Saint Mary's (CA) 12/29/11	*	20	4	9	.444	1	2	.500	0	1	.000	2	2	4	6.8	4	0	0	2	0	0	9	11.7
SAN DIEGO 12/31/11	*	30	3	8	.375	1	4	.250	8	10	.800	1	3	4	6.6	2	0	3	1	0	1	15	11.9
at Loyola Marymount 01/05/12	*	33	3	13	.231	1	4	.250	0	0	.000	2	5	7	6.6	3	0	4	0	0	1	7	11.6
SAN FRANCISCO 01/07/12	*	26	1	5	.200	0	1	.000	0	0	.000	0	2	2	6.4	0	0	7	0	0	2	2	11.1
SANTA CLARA 01/14/12	*	21	3	6	.500	1	2	.500	6	6	1.000	0	1	1	6.1	4	0	3	1	0	1	13	11.2
at San Diego 01/16/12	*	34	6	13	.462	0	3	.000	2	2	1.000	1	6	7	6.2	2	0	7	0	0	0	14	11.4
LOYOLA MARYMOUNT01/19/12	*	24	3	9	.333	0	4	.000	4	5	.800	1	1	2	6.0	5	1	2	3	0	2	10	11.3
at Pepperdine 01/21/12	*	37	5	8	.625	2	4	.500	3	4	.750	2	7	9	6.1	1	0	4	1	0	0	15	11.5
at Virginia Tech 01/25/12	*	31	3	13	.231	1	7	.143	2	2	1.000	3	5	8	6.2	2	0	2	1	0	1	9	11.3
SAINT MARY'S 01/28/12	*	23	2	3	.667	0	0	.000	2	4	.500	2	0	2	6.0	5	1	1	1	0	1	6	11.1
GONZAGA 02/02/12	*	19	1	4	.250	0	1	.000	2	2	1.000	0	1	1	5.8	4	0	1	1	0	0	4	10.8
at Portland 02/04/12	*	17	1	6	.167	1	4	.250	4	6	.667	2	5	7	5.8	4	0	0	1	1	2	7	10.7
PEPPERDINE 02/11/12	*	27	7	11	.636	5	8	.625	4	4	1.000	2	10	12	6.1	0	0	2	0	1	2	23	11.1
at San Francisco 02/16/12	*	34	6	11	.545	3	6	.500	0	0	.000	2	4	6	6.1	2	0	4	2	0	1	15	11.3
at Santa Clara 02/18/12	*	34	6	10	.600	0	2	.000	2	2	1.000	2	6	8	6.1	2	0	4	1	0	1	14	11.4
at Gonzaga 02/23/12	*	37	4	13	.308	1	4	.250	1	3	.333	6	4	10	6.3	3	0	0	2	0	2	10	11.3
PORTLAND 02/25/12	*	32	5	11	.455	1	4	.250	5	8	.625	2	6	8	6.3	1	0	1	1	0	2	16	11.5
vs San Diego 03/02/12	*	25	4	4	1.000	1	1	1.000	2	2	1.000	3	4	7	6.3	4	0	1	2	1	0	11	11.5
vs GONZAGA 03/03/12	*	36	3	9	.333	1	5	.200	5	7	.714	4	6	10	6.5	3	0	1	1	0	0	12	11.5
vs Iona 3/13/12	*	14	1	5	.200	0	1	.000	0	0	.000	1	1	2	6.3	1	0	2	0	1	1	2	11.2
Totals	34	919	126	287	.439	41	112	.366	88	119	.739	71	144	215	6.3	88	2	88	57	9	37	381	11.2

CAREER	STA	TIST	ics (	ALL	GAM	ES)																			
Year	GP	GS	Min	Avg	FG	FGA	Pct	3FG	FGA	Pct	FT	FTA	Pct	Off	Def	TR	Avg	PF	FO	Α	TO	Blk	Stl	Pts	Avg
2008-09	33	1	354	10.7	30	75	.400	9	21	.429	27	42	.643	13	49	62	1.9	33	1	13	22	3	9	96	2.9
2009-10	36	2	464	12.9	57	122	.467	11	27	.407	39	55	.709	40	70	110	3.1	56	1	31	29	9	19	164	4.6
2010-11	37	22	772	20.9	88	212	.415	24	83	.289	68	90	.756	52	127	179	4.8	83	2	30	40	11	29	268	7.2
2011-12	34	34	919	27.0	126	287	.439	41	112	.366	88	119	.739	71	144	215	6.3	88	2	88	57	9	37	381	11.2
TOTAL	140	59	2509	17.9	301	696	.432	85	243	.350	222	306	.725	176	390	566	4.0	260	6	162	148	32	94	909	6.5

Avg
2.4
5.1
8.4
11.3
6.8



bio on BYUcougars.com



2 — CRAIG CUSICK 6-2 • 185 • Junior • Guard Orem, Utah (Utah)

Points: 12, at Portland -2/4/12

Steals: 4, at Portland -2/4/12

FG made: 4, at Portland - 2/4/12

FT made: 4, at Utah -12/10/11

**MISCELLANEOUS** 

Double-Figure Pts:

Double-Figure Reb:

3-plus 3-point FGs:

Scoring Leader:

Rebound Leader:

Assist Leader:

**Double-Doubles:** 

3-plus Steals:

3-plus Blocks:

20-plus Pts:

FG attempts: 9, at Portland -2/4/12

3FG attempts: 5, at Gonzaga -- 2/23/12

FT attempts: 6, at Pepperdine -1/21/12

3FG made: 3, at Loyola Marymount - 1/5/12

Blocks: -

Points 1st half: 10, at Portland -2/4/12 Points 2nd half: 9, at Loyola Marymount -1/5/12

Rebounds: 4, at Loyola Marymount - 1/5/12, Portland

Assists: 8, Weber State - 12/7/11, vs. lona - 3/13/12

11-12

2 (2-0)

0(0-0)

0 (0-0)

0(0-0)

1 (1-0)

0(0-0)

1 (1-0)

0 (0-0)

0 (0-0)

6 (3-3)

Career

2 (2-0)

0 (0-0)

0 (0-0)

0(0-0)

1 (1-0)

0(0-0)

1 (1-0)

0(0-0)

0 (0-0)

6 (3-3)

## **CUSICK NOTES**

#### Last time out

• Dished out 8 assists to tie a career high vs. Iona while grabbing 5 rebounds and 2 steals

#### In 2011-12

- · Has played in every game of the season and started three
- Averages 2.9 points, 2.1 assists and 1.5 rebounds
- Made 14 of 28 treys (50.0 percent) in conference play
- 36.7 percent FG shooting and 35.8 percent 3-point FG shooting
- Scored 10 points at Utah with two 3-pointers
- · Career-high 8 assists vs. Weber State and followed up with 6 at Utah
- · Hit career-high 3 treys at Loyola Marymount

## Other

- A member of the BYU practice squad in 2010-11
- · Named first-team all-state by the Salt Lake Tribune as a junior and senior
- Named first-team all-state by the Deseret News as a senior and second team as a junior
- Leading scorer in 4A and 5A in 2005-06
- Averaged 22 points, 6.5 rebounds and 5 assists per game as a senior
- · Orem High School's all-time leading scorer

## 11-12 SEASON/CAREER HIGHS 2011-12 GAME-BY-GAME Page 65 Min E6

	2011-12 GA	INIF-R	<u> Y-G</u>	ıAlV	1E																				
_	Opponent	Date	GS	Min	FG	FGA	Pct	3FG	FGA	Pct	FT	FTA	Pct	0ff	Def	TR	Avg	PF	F0	Α	T0	Blk	Stl	Pts	Avg
	at Utah State	11/11/11		9	0	0	.000	0	0	.000	2	2	1.000	0	0	0	0.0	1	0	1	0	0	1	2	2.0
	BYU-HAWAII	11/15/11		23	2	5	.400	1	4	.250	1	2	.500	0	3	3	1.5	1	0	0	0	0	1	6	4.0
	LONGWOOD	11/18/11	*	16	1	3	.333	1	3	.333	0	0	.000	0	2	2	1.7	3	0	1	0	0	0	3	3.7
	PRAIRIE VIEW A&M	11/22/11	*	19	1	2	.500	1	2	.500	0	0	.000	0	3	3	2.0	0	0	2	0	0	0	3	3.5
	vs Nevada	11/25/11		2	0	0	.000	0	0	.000	0	1	.000	0	0	0	1.6	0	0	0	0	0	1	0	2.8
	vs Wisconsin	11/26/11		20	1	1	1.000	0	0	.000	0	0	.000	1	0	1	1.5	3	0	4	1	0	1	2	2.7
	vs Northern Arizona	11/30/11		13	1	3	.333	0	2	.000	0	0	.000	0	1	1	1.4	0	0	2	2	0	1	2	2.6
	vs Oregon	12/03/11		3	0	0	.000	0	0	.000	0	0	.000	0	1	1	1.4	0	0	0	0	0	0	0	2.3
	WEBER STATE	12/07/11		21	0	1	.000	0	0	.000	0	0	.000	0	2	2	1.4	4	0	8	0	0	1	0	2.0
	at Utah	12/10/11		28	2	5	.400	2	4	.500	4	5	.800	0	3	3	1.6	3	0	6	2	0	0	10	2.8
	BAYLOR	12/17/11	*	18	1	3	.333	0	2	.000	0	0	.000	0	0	0	1.5	1	0	4	1	0	0	2	2.7
	BUFFAL0	12/20/11		13	0	1	.000	0	1	.000	0	0	.000	0	0	0	1.3	1	0	3	1	0	0	0	2.5
	UC SANTA BARBARA	12/22/11		8	0	0	.000	0	0	.000	1	2	.500	0	0	0	1.2	0	0	0	1	0	0	1	2.4
	CS SAN MARCOS	12/27/11		15	2	3	.667	0	1	.000	1	1	1.000	0	1	1	1.2	0	0	1	1	0	1	5	2.6
	at Saint Mary's (CA)	12/29/11		15	2	2	1.000	1	1	1.000	0	0	.000	0	1	1	1.2	4	0	3	1	0	1	5	2.7
r	SAN DIEGO	12/31/11		19	1	1	1.000	1	1	1.000	0	0	.000	0	1	1	1.2	0	0	3	1	0	1	3	2.8
)	at Loyola Marymount	01/05/12		18	3	6	.500	3	3	1.000	0	0	.000	0	4	4	1.4	1	0	0	2	0	1	9	3.1
)	SAN FRANCISCO	01/07/12		10	1	3	.333	1	2	.500	0	0	.000	0	1	1	1.3	0	0	1	1	0	0	3	3.1
)	SANTA CLARA	01/14/12		19	1	1	1.000	1	1	1.000	0	0	.000	0	0	0	1.3	2	0	0	1	0	0	3	3.1
)	at San Diego	01/16/12		18	3	3	1.000	2	2	1.000	0	0	.000	0	1	1	1.3	0	0	0	0	0	0	8	3.4
)	LOYOLA MARYMOUNT	Г01/19/12		17	0	3	.000	0	2	.000	0	0	.000	0	0	0	1.2	1	0	4	1	0	2	0	3.2
)	at Pepperdine	01/21/12		23	0	0	.000	0	0	.000	4	6	.667	0	2	2	1.2	1	0	2	0	0	1	4	3.2
)	at Virginia Tech	01/25/12		5	0	0	.000	0	0	.000	0	0	.000	0	0	0	1.2	1	0	0	0	0	0	0	3.1
)	SAINT MARY'S	01/28/12		13	1	2	.500	1	2	.500	0	0	.000	0	0	0	1.1	0	0	1	0	0	1	3	3.1
)	GONZAGA	02/02/12		15	0	3	.000	0	1	.000	0	0	.000	0	3	3	1.2	1	0	2	0	0	2	0	3.0
,	at Portland	02/04/12		29	4	9	.444	2	4	.500	2	4	.500	1	2	3	1.3	1	0	0	2	0	4	12	3.3
	PEPPERDINE	02/11/12		27	1	4	.250	1	2	.500	0	0	.000	0	1	1	1.3	1	0	5	1	0	1	3	3.3
	at San Francisco	02/16/12		13	0	2	.000	0	1	.000	1	2	.500	0	0	0	1.2	1	0	2	0	0	1	1	3.2
	at Santa Clara	02/18/12		19	0	1	.000	0	1	.000	0	0	.000	1	1	2	1.2	1	0	5	1	0	1	0	3.1
	at Gonzaga	02/23/12		14	1	5	.200	1	5	.200	0	0	.000	1	1	2	1.3	2	0	0	0	0	0	3	3.1
	PORTLAND	02/25/12		17	0	4	.000	0	2	.000	3	4	.750	1	3	4	1.4	1	0	1	1	0	1	3	3.1
	vs San Diego	03/02/12		24	1	2	.500	0	1	.000	0	0	.000	0	2	2	1.4	0	0	3	2	0	1	2	3.1
	vs GONZAGA	03/03/12		10	0	2	.000	0	1	.000	0	0	.000	0	1	1	1.4	1	0	0	0	0	0	0	3.0
	vs Iona	3/13/12		26	0	4	.000	0	2	.000	0	1	.000	0	5	5	1.5	2	0	8	1	0	2	0	2.9
	Totals		3	559	30	84	.357	19	53	.358	19	30	.633	5	45	50	1.5	38	0	72	24	0	27	98	2.9

## **CAREER STATISTICS (ALL GAMES)**

1	Year	GP	GS	Min	Avg	FG	FGA	Pct	3FG	FGA	Pct	FT	FTA	Pct	Off	Def	TR	Avg	PF	FO	Α	TO	Blk	Stl	Pts	Avg
	2011-12	34	3	559	16.4	30	84	.357	19	53	.358	19	30	.633	5	45	50	1.5	38	0	72	24	0	27	98	2.9
	TOTAL	34	3	559	16.4	30	84	.357	19	53	.358	19	30	.633	5	45	50	1.5	38	0	72	24	0	27	98	2.9

Year	GP	GS	Min	Avg	FG	FGA	Pct	3FG	FGA	Pct	FT	FTA	Pct	Off	Def	TR	Avg	PF	FO	Α	TO	Blk	Stl	Pts	Avg
2011-12	16	0	286	17.9	18	49	.367	14	30	.467	10	16	.625	4	21	25	1.6	17	0	29	12	0	17	60	3.8
TOTAL	16	0	286	17.9	18	49	.367	14	30	.467	10	16	.625	4	21	25	1.6	17	0	29	12	0	17	60	3.8





5 — CHRIS COLLINSWORTH 6-9 • 235 • Sophomore • Forward Provo, Utah (Provo HS)

## **COLLINSWORTH NOTES**

#### Last time out

· Did not play vs. Iona

## In 2011-12

- · Played in first two games of 2011-12 season
- · Is currently out with a knee injury

#### Other

- Parents are Jeff and Alisa and has two sisters and two brothers, brother Kyle played as a freshman for BYU in 2010-11 and is currently serving a mission in Russia
- Served a mission for The Church of Jesus Christ of Latter-day Saints in Australia
- Named the 2007 Gatorade Utah Boys' Basketball Player of the Year and helped Provo win the state title with 27 points in the title game
- As a senior was first-team all-state and received Deseret News 4A and All-Valley MVP honors
- Averaged 16.6 points and 12 rebounds per game despite playing most of the season with a fracture in his right index finger
- Averaged 14.1 points, 6.5 rebounds and 3.3 assists per game to go along with 38 steals and 28 blocks as a junior

## 2011-12 GAME-BY-GAME

Points 1st half:—	11 12 CEACON I	ПСПС		2011 12 0/																						
Points 2nd half:		пипэ		• •						FGA							TR	_	PF	F0	Α					Avg
Pints   Pint				at Utah State	11/11/11	5	0			1		0	0		0	0	0		3	0	1	2	0	0	0	0.0
Rebounds 1, BVII-Hawaii = 11/15/11				BYU-HAWAII	11/15/11	7	0	1 .00	0 0	0	.000	0	0	.000	0	1	1	0.5	0	0	0	1	1	0	0	0.0
Assists:   at Uhah State - 11/11/11   Steals: -		11/15/11		LONGWOOD	11/18/11	DNP																				
Steals: _   Vis.   Wisknows   11/25/11   DNP   Vis.   Vi	,			PRAIRIE VIEW A&M	11/22/11	DNP																				
Signates   1.1   1.1   1.1   1.1   1.2   1.1   1.2   1.1   1.2   1.1   1.2   1.1   1.2		1/11/11		vs. Nevada	11/25/11	DNP																				
FG attempts: 1 at Utah State 11/11/11		15/11		vs. Wisconsin	11/26/11	DNP																				
FG attempts: 1 at Utah State 11/11/11 97. Soregon 12/03/11 DNP 97. Statempts: 1 at Utah State 11/11/11 97. Soregon 12/03/11 DNP 97. Statempts: 1 at Utah State 11/11/11 97. Soregon 12/03/11 DNP 97. Soregon 12/03/1		10/11		vs. Northern Arizona	11/30/11	DNP																				
3FG attempts: 1 Utah State 11/11/11   BAYLOR   12/10/11   DNP   FT attempts:		11/11/11		vs. Oregon	12/03/11	DNP																				
FT attempts:—  BAYLOR 12/17/11 DNP BUFFALO 12/20/11 DNP  CAREER HIGHS  COSANTA BARBARA 12/22/11 DNP  CAREER HIGHS  COSANTA BARBARA 12/22/11 DNP  COSANTA BARBARA 12/22/11 DNP  COSANTA BARBARA 12/22/11 DNP  COSANTA BARBARA 12/22/11 DNP  Assists: 3, 4 times  SAN DIEGO 12/31/11 DNP  SAN DIEGO 12/31/11 DNP  SAN DIEGO 12/31/11 DNP  At Suploa Marymount 10/05/12 DNP  SAN FARANCISCO 01/07/12 DNP  SANTA CLARA 01/14/12 DNP  SANTA CLARA 01/14/12 DNP  ATS CHARBARA 12/21/10 FT attempts: 8, 4 Weber State — 11/20/10  FT attempts: 8, at Weber State — 12/21/10  FT attempts: 8, at Weber State — 1		,,			12/07/11	DNP																				
FT attempts:—  BAYLOR 12/17/11 DNP BUFFALO 12/20/11 DNP  CAREER HIGHS  COSANTA BARBARA 12/22/11 DNP  CAREER HIGHS  COSANTA BARBARA 12/22/11 DNP  COSANTA BARBARA 12/22/11 DNP  COSANTA BARBARA 12/22/11 DNP  COSANTA BARBARA 12/22/11 DNP  Assists: 3, 4 times  SAN DIEGO 12/31/11 DNP  SAN DIEGO 12/31/11 DNP  SAN DIEGO 12/31/11 DNP  At Suploa Marymount 10/05/12 DNP  SAN FARANCISCO 01/07/12 DNP  SANTA CLARA 01/14/12 DNP  SANTA CLARA 01/14/12 DNP  ATS CHARBARA 12/21/10 FT attempts: 8, 4 Weber State — 11/20/10  FT attempts: 8, at Weber State — 12/21/10  FT attempts: 8, at Weber State — 1		te 11/11/11		at Utah		DNP																				
FT attempts:																										
CAREER HIGHS	FT attempts: —																									
CAREER HIGHS  Points: 15, Chicago State — 11/20/10 Rebounds: 11, at UNLV — 01/15/08  Assists: 3, 4 times  Steals: 2, twice, last vs. Chicago State — 11/20/10 FG attempts: 8, 4 times  FT made: 7, at Weber State — 12/21/10 FT attempts: 8, at Weber State — 12/21/10 FT attempts: 9, at Weber State — 12/21/10 FT attempts: 11-12  Career  PEPERDINE  20-plus Pts: 0 (0-0) 0 4 (4-0) 20-plus Pts: 0 (0-0) 0 3 (2-1) 20-plus Pts: 0 (0-0) 0 1 (1-0) 0 00-0) at Santa Clara 0 20/18/12 0 NP  Double-Figure Reb: 0 (0-0) 0 1 (0-0) 3 -2-plus States: 0 (0-0) 0 1 (0-0) 0 00-0) vs. San Diego 0 30/23/12 0 NP  3-plus States: 0 (0-0) 0 (0-0) 0 (0-0) 4 (3-0) 0 (0-0)																										
A Saint Mary's (CA) 12/29/11   DNP	CAREER HIGHS																									
Rebounds: 11, at UNLV 01/15/08 Assists: 3, 4 times Stals: 2, 4 twice, last vs. Chicago State 11/20/10 Blocks: 2, 3 times, last vs. Chicago State 11/20/10 FG attempts: 8, Chicago State 11/20/10 FG attempts: 8, Chicago State 11/20/10 FG attempts: 8, Chicago State 11/20/10 FT attempts: 8, at Weber State 12/21/10 FT attempts: 8, at Weber State 12/		11/20/10																								
Assists: 3, 4 times Steals: 2, twice, last vs. Chicago State 11/20/10 FG attempts: 8, At Weber State 12/21/10 FT attempts: 8, at Weber State 12/21/10 FT attempts: 8, at Weber State 12/21/10 FT attempts: 8, at Weber State 12/21/10 FD attempts: 8, at Weber State 12/21/10 FT attempts: 8, at Weber State 12/21/10 FD attempts: 8, at Weber State 12/21/10 FT attempts: 8, at Weber State 12/21/10 FD attempts: 8, at Weber State 12/21/10 FT attempts: 8, at Weber State 12/21/10 F																										
Steals: 2, twice, last vs. Chicago State 11/20/10   SAN FRANCISCO   01/07/12   DNP   SATA CLARA   01/14/12   DNP   SATE CHARA   01/14/12   DNP   O1/14/12   ONP   O1/14/12   ONP   O1/14/12   ONP   O1/14/12   ONP   O1/14/14/14/14/14/14/14/14/14/14/14/14/14	Assists: 3, 4 times																									
Slocks: 2, 3 times, last vs Colorado State 03/13/08   FG made: 5, Chicago State 11/20/10   SFG made: 1, 7 times   SFG attempts: 8, Chicago State 12/21/10   SANTA CLARA   01/14/12   DNP   DNP   SFG made: 1, 7 times   SFG attempts: 8, 4 times   SFG attempts: 8, at Weber State 12/21/10   SANTA MARY'S   01/28/12   DNP   STATE CLARA   01/14/12   DNP   SANTA CLARA   01/14/14   DNP   D	Steals: 2, twice, last vs. Chic	ago State 11	/20/10	, ,																						
FG attempts: 8, Chicago State 11/20/10 FG attempts: 3, 4 times FF made: 1, 7 times 3FG attempts: 3, 4 times FF made: 7, at Weber State 12/21/10 FT attempts: 8, at Weber State 12/21/10 FT attempts: 8, at Weber State 12/21/10 FT attempts: 8, at Weber State 12/21/10  MISCELLANEOUS    MISCELLANEOUS	Blocks: 2, 3 times, last vs Co	olorado State	03/13/08																							
Content   Cont																										
At Pepperdine 01/21/12 DNP  FT attempts: 8, at Weber State 12/21/10  FT attempts: 8, at Weber State 12/21/10  MISCELLANEOUS  11-12 Career  Double-Figure Pts: 0 (0-0) 4 (4-0) at Sant Clara 02/18/12 DNP  Double-Figure Reb: 0 (0-0) 0 (0-0) at Sant Clara 02/18/12 DNP  Double-Figure Reb: 0 (0-0) 0 (0-0) at Sant Clara 02/18/12 DNP  Double-Figure Reb: 0 (0-0) 0 (0-0) at Sant Clara 02/23/12 DNP  Double-Boubles: 0 (0-0) 0 (0-0) vs. San Diego 03/02/12 DNP  3-plus Steals: 0 (0-0) 0 (0-0) vs. San Diego 03/03/12 DNP  3-plus 3-point FGs: 0 (0-0) 0 (0-0) vs. Ina 03/13/12 DNP  Rebound Leader: 0 (0-0) 0 (0-0) 11 (8-3) Totals  At Pepperdine 01/21/12 DNP  DNP  DNP  DNP  DNP  At Portland 02/04/12 DNP  DNP  DNP  DNP  DNP  DNP  DNP  DNP		e 11/20/10																								
At Virginia Tech O1/25/12 DNP FT attempts: 8, at Weber State 12/21/10 FT attempts: 8, at Weber State 12/21/10  MISCELLANEOUS  11-12 Career At Portland O2/04/12 DNP PEPPERDINE O1/11/12 DNP PEPPERDINE O2/11/12 DNP Double-Figure Pts: 0 (0-0) 0 (0-0) at Sant Francisco O2/16/12 DNP Double-Figure Reb: 0 (0-0) 3 (2-1) at Gonzaga O2/23/12 DNP Double-Doubles: 0 (0-0) 1 (1-0) PORTLAND O2/25/12 DNP 3-plus Steals: 0 (0-0) 0 (0-0) vs. San Diego O3/02/12 DNP 3-plus Blocks: 0 (0-0) 1 (1-0) vs. Gonzaga O3/03/12 DNP Scoring Leader: 0 (0-0) 0 (0-0) (0-0) vs. Iona O3/13/12 DNP Rebound Leader: 0 (0-0) 0 (0-0) 1 (16-3) Totals  At Virginia Tech O1/25/12 DNP																										
FT attempts: 8, at Weber State 12/21/10  MISCELLANEOUS  11-12  Career  Double-Figure Pts: 0 (0-0) 4 (4-0) at Santa Clara 02/18/12 DNP  Double-Figure Reb: 0 (0-0) 3 (2-1) at Gonzaga 02/23/12 DNP  Double-Doubles: 0 (0-0) 1 (1-0) PORTLAND 02/25/12 DNP  3-plus Steals: 0 (0-0) 0 (0-0) vs. San Diego 03/02/12 DNP  3-plus Blocks: 0 (0-0) 0 (0-0) vs. San Diego 03/03/12 DNP  Scoring Leader: 0 (0-0) 0 (0-0) 0 (0-0) Rebound Leader: 0 (0-0) 1 (1-0) vs. Iona 03/13/12 DNP																										
MISCELLANEOUS	,			•																						
MISCELLANEOUS	F1 attempts: 8, at Weber Sta	te 12/21/10																								
Double-Figure Pts:   0 (0-0)   4 (4-0)   4 (		_																								
Double-Figure Pts:   0 (0-0)   4 (4-0)   at San Francisco   02/16/12   DNP	MISCELLANEOU																									
Color   Colo																										
Double-Figure Reb:         0 (0-0)         3 (2-1)         at Gonzaga         02/23/12         DNP           Double-Doubles:         0 (0-0)         1 (1-0)         PORTLAND         02/25/12         DNP           3-plus Steals:         0 (0-0)         0 (0-0)         vs. San Diego         03/02/12         DNP           3-plus Blocks:         0 (0-0)         0 (0-0)         vs. Gonzaga         03/03/12         DNP           3-plus 3-point FGs:         0 (0-0)         1 (1-0)         vs. Iona         03/13/12         DNP           Scoring Leader:         0 (0-0)         0 (0-0)         0 (0-0)         0 (0-0)         0 (0-0)           Rebound Leader:         0 (0-0)         11 (8-3)         7otals         0 12 0 2 000 0 1 000 0 0 000 0 0 000 0 1 1 0.00 0 0 0.00 0 0 1 1 0.5 3 0 1 3 1 0 0 0.00																										
Double-Doubles:         0 (0-0)         1 (1-0)         PORTLAND         02/25/12         DNP           3-plus Steals:         0 (0-0)         0 (0-0)         vs. San Diego         03/02/12         DNP           3-plus Blocks:         0 (0-0)         0 (0-0)         vs. Gonzaga         03/03/12         DNP           3-plus 3-point FGs:         0 (0-0)         1 (1-0)         vs. Iona         03/13/12         DNP           Scoring Leader:         0 (0-0)         1 (1-0)         vs. Iona         03/13/12         DNP           Rebound Leader:         0 (0-0)         11 (8-3)         Totals         0 12  0  2  000  0  1  000  0  0  00  0  0  0  0																										
3-plus Steals: 0 (0-0) 0 (0-0) vs. San Diego 03/02/12 DNP 3-plus Blocks: 0 (0-0) 0 (0-0) vs. Gonzaga 03/03/12 DNP 3-plus 3-point FGs: 0 (0-0) 1 (1-0) vs. Iona 03/13/12 DNP Scoring Leader: 0 (0-0) 0 (0-0) 1 (18-3) Totals 0 12 0 2 000 0 1 000 0 0 0 0 0 1 1 0.5 3 0 1 3 1 0 0 0.	•			-																						
3-plus Blocks: 0 (0-0) 0 (0-0) vs. Gonzaga 03/03/12 DNP 3-plus 3-point FGs: 0 (0-0) 1 (1-0) vs. Iona 03/13/12 DNP Scoring Leader: 0 (0-0) 0 (0-0)  Rebound Leader: 0 (0-0) 11 (8-3) Totals 0 12 0 2 000 0 1 000 0 0 000 0 1 1 0.5 3 0 1 3 1 0 0 0.			,																							
3-plus 3-point FGs: 0 (0-0) 1 (1-0) vs. lona 03/13/12 DNP Scoring Leader: 0 (0-0) 0 (0-0)  Rebound Leader: 0 (0-0) 11 (8-3) Totals 0 12 0 2 .000 0 1 .000 0 0 .000 0 1 1 0.5 3 0 1 3 1 0 0 0.	•			· ·																						
Scoring Leader:         0 (0-0)         0 (0-0)         0 (0-0)           Rebound Leader:         0 (0-0)         11 (8-3)         Totals         0 12 0 2 .000 0 1 .000 0 0 .000 0 1 1 0.5 3 0 1 3 1 0 0 0.																										
Rebound Leader: 0 (0-0) 11 (8-3) Totals 0 12 0 2 000 0 1 000 0 0 000 0 1 1 0.5 3 0 1 3 1 0 0 0.				vs. Iona	03/13/12	DNP																				
0 1 3 1 0 0 0 0 0 0 0 0 0 0 0 0 0 0 0 0																										
NOSIGN EMBRUT. 0 (0 0) 1 (0 1)				Iotals		0 12	0	2 .00	U O	1	.000	0	0	.000	0	1	1	0.5	3	0	1	3	1	0	0	0.0
	noorot Loudor.	0 (0 0)	1 (0 1)																							

						,																			
Year	GP	GS	Min	Avg	FG	FGA	Pct	3FG	FGA	Pct	FT	FTA	Pct	Off	Def	TR	Avg	PF	FO	Α	TO	Blk	Stl	Pts	Avg
2007-08	35	6	557	15.9	42	112	.375	6	33	.182	22	51	.431	47	122	169	4.8	53	0	19	32	14	9	112	3.2
2010-11	9	4	147	16.3	16	39	.410	1	8	.125	20	27	.741	16	34	50	5.6	16	1	12	8	0	4	53	5.9
2011-12	2	0	12	6.0	0	2	.000	0	1	.000	0	0	.000	0	1	1	0.5	3	0	1	3	1	0	0	0.0
TOTAL	16	10	716	15.6	5.9	152	270	7	12	167	12	79	538	63	157	220	1 2	72	1	33	13	15	12	165	3.6

Year	r	GP	GS	Min	Avg	FG	FGA	Pct	3FG	FGA	Pct	FT	FTA	Pct	Off	Def	TR	Avg	PF	FO	Α	TO	Blk	Stl	Pts	Avg
200	7-08	16	1	242	15.1	20	57	.351	3	15	.200	7	20	.350	23	61	84	5.3	19	0	6	9	5	4	50	3.1
тот	AL	16	1	242	15.1	20	57	.351	3	15	.200	7	20	.350	23	61	84	5.3	19	0	6	9	5	4	50	3.1





10 — MATT CARLINO
6-2 • 175 • Freshman • Guard
Scottsdale, Ariz. (Bloomington South HS)

11-12 SEASON/CAREER HIGHS

Points: 30, at San Francisco -2/16/12Points 1st half: 22, at San Francisco -2/16/12Points 2nd half: 16, CSUSM -12/27/11Rebounds: 7, Buffalo --12/20/11, at San Diego -

Assists: 11, Buffalo -- 12/20/11
Steals: 4, at San Francisco - 2/16/12
Blocks: 1, six times, last, vs. San Diego - 3/2/12
FG made: 13, at San Francisco - 2/16/12
FG attempts: 23, at Gonzaga -- 2/23/12
3FG made: 4, Baylor -- 12/17/11, at USF - 2/16/12
3FG attempts: 9, at Gonzaga -- 2/23/12
FT made: 7, at Portland - 2/4/12
FT attempts: 8, at Portland - 2/4/12

MISCELLANEOUS

**Double-Figure Pts:** 

Double-Figure Reb:

3-plus 3-point FGs:

Scoring Leader:

Rebound Leader:

Assist Leader:

Double-Doubles:

3-plus Steals:

3-plus Blocks:

20-plus Pts:

1/16/12

## **CARLINO NOTES**

#### Last time out

• Had 6 points, 2 assists, 1 rebound and 1 steal vs. Iona

#### In 2011-12

- · Averaging 12.4 points, 4.6 assists, 3.0 rebounds and 1.4 steals
- · Scored in double figures in 15 games
- Shooting 40.9 percent from the field and 75.0 percent from the free throw line
- Posted BYU's first 30-point game of the season with 30 points, including the game-winner, at USF
- Went for 18 points and 5 assists vs. No. 24 Gonzaga in Provo
- Scored 22 points and added 6 assists, 1 block and 2 steals vs. UC Santa Barbara
- · Posted a double-double vs. Buffalo with 10 points and 11 assists and added 7 rebounds and 3 steals
- Totaled 22 points, 8 assists, 1 block and 1 steal vs. Santa Clara

#### Other

- Redshirted at BYU in 2010-11 after transferring from UCLA
- · Lists former Utah Jazz great, John Stockton, and New York Yankees' closer Mariano Rivera as his sports heroes
- Led Bloomington South to a 23-1 record while averaging 13.4 points, 5.9 rebounds and 4.3 assists per game
- Led Bloomington South to the 4A State Regional Finals and a No. 1 ranking for much of the season

## 2011-12 GAME-BY-GAME

<u> </u>	Opponent	Date	GS	Min	FG	FGA	Pct	3FG	FGA	Pct	FT	FTA	Pct	0ff	Def	TR	Avg	PF	F0	Α	T0	Blk	Stl	Pts	Avg
	at Utah State	11/11/11		DNP																					
	BYU-HAWAII	11/15/11		DNP																					
	LONGWOOD	11/18/11		DNP																					
	PRAIRIE VIEW A&M	11/22/11		DNP																					
	vs. Nevada	11/25/11		DNP																					
	vs. Wisconsin	11/26/11		DNP																					
	vs. Northern Arizona	11/30/11		DNP																					
	vs. Oregon	12/03/11		DNP																					
	WEBER STATE	12/07/11		DNP																					
	at Utah	12/10/11		DNP																					
	BAYLOR	12/17/11		24	7	14	.500	4	8	.500	0	0	.000	0	1	1	1.0	4	0	2	4	1	1	18	18.0
	BUFFALO	12/20/11	*	29	3	9	.333	2	5	.400	2	2	1.000	1	6	7	4.0	3	0	11	5	0	3	10	14.0
	UC SANTA BARBARA	12/22/11	*	32	8	14	.571	3	5	.600	3	5	.600	0	2	2	3.3	1	0	6	3	1	2	22	16.7
	CS SAN MARCOS	12/27/11	*	21	6	7	.857	3	4	.750	4	4	1.000	0	2	2	3.0	2	0	0	2	0	3	19	17.3
_	at Saint Mary's (CA)	12/29/11	*	27	5	15	.333	3	6	.500	0	0	.000	1	3	4	3.2	4	0	6	3	0	0	13	16.4
r	SAN DIEGO	12/31/11	*	20	3	7	.429	2	5	.400	0	0	.000	0	6	6	3.7	5	1	3	2	1	3	8	15.0
)	at Loyola Marymount	01/05/12	*	24	2	9	.222	1	7	.143	4	6	.667	1	1	2	3.4	0	0	7	1	0	1	9	14.1
)	SAN FRANCISCO	01/07/12	*	31	4	6	.667	2	3	.667	2	2	1.000	0	1	1	3.1	1	0	4	2	0	2	12	13.9
)	SANTA CLARA	01/14/12	*	33	7	12	.583	3	6	.500	4	6	.667	0	3	3	3.1	2	0	8	2	1	1	21	14.7
)	at San Diego	01/16/12	*	25	5	9	.556	2	4	.500	2	2	1.000	1	6	7	3.5	2	0	2	4	1	0	14	14.6
)	LOYOLA MARYMOUNT	01/19/12	*	30	2	10	.200	1	7	.143	0	0	.000	1	3	4	3.5	4	0	3	3	0	0	5	13.7
)	at Pepperdine	01/21/12	*	20	0	4	.000	0	1	.000	0	0	.000	0	1	1	3.3	1	0	2	0	0	0	0	12.6
)	at Virginia Tech	01/25/12	*	35	3	15	.200	1	8	.125	0	0	.000	1	5	6	3.5	2	0	5	1	0	0	7	12.2
)	SAINT MARY'S	01/28/12	*	28	6	15	.400	0	5	.000	3	4	.750	1	2	3	3.5	5	1	3	0	0	0	15	12.4
)	GONZAGA	02/02/12	*	28	7	13	.538	1	2	.500	3	4	.750	0	0	0	3.3	3	0	5	3	0	3	18	12.7
	at Portland	02/04/12	*	27	3	11	.273	0	4	.000	7	8	.875	1	3	4	3.3	2	0	4	2	1	1	13	12.8
	PEPPERDINE	02/11/12	*	20	4	11	.364	1	7	.143	1	1	1.000	0	3	3	3.3	0	0	6	3	0	3	10	12.6
	at San Francisco	02/16/12	*	37	13	19	.684	4	7	.571	0	1	.000	0	4	4	3.3	1	0	3	3	0	4	30	13.6
	at Santa Clara	02/18/12	*	22	1	4	.250	0	1	.000	0	0	.000	1	2	3	3.3	2	0	7	2	0	2	2	12.9
	at Gonzaga	02/23/12	*	33	7	23	.304	3	9	.333	1	3	.333	0	2	2	3.3	4	0	3	4	0	2	18	13.2
	PORTLAND	02/25/12	*	32	3	8	.375	0	2	.000	2	4	.500	0	3	3	3.2	1	0	8	2	0	0	8	13.0
	vs San Diego	03/02/12	*	29	3	9	.333	2	4	.500	0	0	.000	0	1	1	3.1	4	0	7	9	1	1	8	12.7
	vs GONZAGA	03/03/12	*	33	4	12	.333	2	6	.333	2	2	1.000	0	3	3	3.1	2	0	4	5	0	1	12	12.7
	vs Iona	3/13/12	*	20	2	7	.286	0	3	.000	2	2	1.000	0	1	1	3.0	1	0	2	5	0	1	6	12.4

23 660 108 264 .409 40 120 .333 42 56 .750 9 64 73 3.0 56 2 111 70 7 34 298 12.4

## **CAREER STATISTICS (ALL GAMES)**

11-12

15 (10-5)

3 (3-0)

0 (0-0)

1 (1-0)

6 (6-0)

0 (0-0)

7 (4-3)

4 (2-2)

0 (0-0)

15 (11-4)

Career

3 (3-0)

0 (0-0)

1 (1-0)

6 (6-0)

0 (0-0)

7 (4-3)

4 (2-2)

0 (0-0)

Totals


15 (11-4)

15 (10-5)

Year	GP	GS	Min	Avg	FG	FGA	Pct	3FG	FGA	Pct	FT	FTA	Pct	Off	Def	TR	Avg	PF	FO	Α	TO	Blk	Stl	Pts	Avg
2011-12	24	23	660	27.5	108	264	.409	40	120	.333	42	56	.750	9	64	73	3.0	56	2	111	70	7	34	298	12.4
TOTAL	24	23	660	27.5	108	264	.409	40	120	.333	42	56	.750	9	64	73	3.0	56	2	111	70	7	34	298	12.4

Year	GP	GS	Min	Avg	FG	FGA	Pct	3FG	FGA	Pct	FT	FTA	Pct	Off	Def	TR	Avg	PF	FO	Α	TO	Blk	Stl	Pts	Avg
2011-12	16	16	437	27.3	72	177	.407	23	77	.299	29	41	.707	7	43	50	3.1	37	2	74	36	4	22	196	12.3
TOTAL	16	16	437	27.3	72	177	.407	23	77	.299	29	41	.707	7	43	50	3.1	37	2	74	36	4	22	196	12.3





6-7 • 185 • Freshman • Forward Highland, Utah (Utah)

Points: 5, BYU-Hawaii – 11/15/11 Points 1st half: 4, Buffalo -- 12/20/11 Points 2nd half: 5, BYU-Hawaii -11/15/11, PVAMU

Assists: 3, Longwood -- 11/18/11

FT made: 3, Pepperdine -2/11/12

**MISCELLANEOUS** 

**Double-Figure Pts:** 

Double-Figure Reb:

3-plus 3-point FGs:

Scoring Leader:

Rebound Leader:

Assist Leader:

Double-Doubles:

3-plus Steals:

3-plus Blocks:

20-plus Pts:

-- 11/22/11

11/22/11

2/11/12

11-12 SEASON/CAREER HIGHS

Rebounds: 6, BYU-Hawaii -- 11/15/11; PVAMU --

Steals: 1, three times, last, San Diego -12/31/11Blocks: 1, three times, last at Gonzaga -- 2/23/12 FG made: 2, three times, last, Buffalo -- 12/20/11 FG attempts: 4, at Utah State -- 11/11/11 3FG made: 1, Prairie View A&M -- 11/22/11 3FG attempts: 1, four times, last, CSUSM -- 1/27/11

FT attempts: 4, CSUSM -- 12/27/11, Pepperdine -

11-12

0 (0-0)

0 (0-0)

0 (0-0)

0 (0-0)

0 (0-0)

0 (0-0)

0 (0-0)

0 (0-0)

0 (0-0)

0 (0-0)

Career

0 (0-0)

0 (0-0)

0 (0-0)

0 (0-0)

0 (0-0)

0 (0-0)

0 (0-0)

0 (0-0)

0 (0-0)

0 (0-0)

## **SHARP NOTES**

## Last time out

· Did not play vs. Iona

## In 2011-12

- · Has played in 27 games this year
- · Has had at least 1 offensive rebound in 11 games
- Averages 1.2 points and 1.4 rebounds
- Knocked down first career 3-pointer vs. Prairie View A&M
- 39.1 percent FG shooting

- · Parents are Joe and Debbie Sharp
- Served a mission for The Church of Jesus Christ of Latter-day Saints in Houston
- Played for Quincy Lewis at Lone Peak High School
- Helped the Knights to back-to-back state titles in 2007-08
- Named first-team all-state by the Deseret News and Salt Lake Tribune
- A team captain as a senior
- Averaged 13.5 points and 6.3 rebounds as a senior
- Redshirted the 2008-09 season at Utah

## 2011-12 GAME-BY-GAME

	2011-12 GF																							
_	Opponent		GS Min	FG	FGA		3FG		Pct		FTA	Pct	0ff	Def	TR	Avg	PF	F0	Α	T0	Blk	Stl	Pts	Avg
	at Utah State	11/11/11	15	1	4	.250	0	0	.000	0	0	.000	2	2	4	4.0	2	0	0	0	0	0	2	2.0
	BYU-HAWAII	11/15/11	12	2	3	.667	0	0	.000	1	3	.333	2	4	6	5.0	2	0	1	0	0	1	5	3.5
	LONGWOOD	11/18/11	17	0	1	.000	0	0	.000	1	2	.500	1	3	4	4.7	3	0	3	1	0	0	1	2.7
	PRAIRIE VIEW A&M	11/22/11	22	2	2	1.000	1	1	1.000	0	0	.000	1	5	6	5.0	2	0	1	1	0	0	5	3.3
	vs Nevada	11/25/11	10	0	0	.000	0	0	.000	0	0	.000	0	1	1	4.2	1	0	0	2	0	0	0	2.6
	vs Wisconsin	11/26/11	1	0	0	.000	0	0	.000	0	0	.000	1	0	1	3.7	0	0	0	0	0	0	0	2.2
	vs Northern Arizona	11/30/11	16	1	2	.500	0	1	.000	0	0	.000	1	0	1	3.3	3	0	2	3	0	0	2	2.1
	vs Oregon	12/03/11	2	0	0	.000	0	0	.000	0	0	.000	0	0	0	2.9	1	0	0	1	0	0	0	1.9
	WEBER STATE	12/07/11	3	0	0	.000	0	0	.000	0	0	.000	0	0	0	2.6	0	0	0	1	0	0	0	1.7
	at Utah	12/10/11	DNP																					
	BAYLOR	12/17/11	DNP																					
	BUFFALO	12/20/11	14	2	3	.667	0	1	.000	0	0	.000	0	0	0	2.3	0	0	1	0	0	0	4	1.9
	UC SANTA BARBARA	12/22/11	3	0	0	.000	0	0	.000	0	0	.000	0	0	0	2.1	0	0	0	0	0	0	0	1.7
	CS SAN MARCOS	12/27/11	15	1	3	.333	0	1	.000	2	4	.500	2	2	4	2.3	0	0	1	1	0	1	4	1.9
	at Saint Mary's (CA)	12/29/11	1	0	0	.000	0	0	.000	2	2	1.000	1	0	1	2.2	0	0	0	0	0	0	2	1.9
	SAN DIEGO	12/31/11	5	0	0	.000	0	0	.000	0	0	.000	1	1	2	2.1	0	0	1	1	1	1	0	1.8
_	at Loyola Marymount	01/05/12	DNP																					
٢	SAN FRANCISCO	01/07/12	11	0	1	.000	0	0	.000	1	2	.500	0	0	0	2.0	1	0	0	0	1	0	1	1.7
)	SANTA CLARA	01/14/12	2	0	0	.000	0	0	.000	2	2	1.000	0	1	1	1.9	0	0	0	0	0	0	2	1.8
)	at San Diego	01/16/12	6	0	0	.000	0	0	.000	1	2	.500	0	0	0	1.8	1	0	0	0	0	0	1	1.7
)	LOYOLA MARYMOUN	T01/19/12	2	0	0	.000	0	0	.000	0	0	.000	0	1	1	1.8	0	0	0	1	0	0	0	1.6
١	at Pepperdine	01/21/12	DNP																					
/ \	at Virginia Tech	01/25/12	DNP																					
)	SAINT MARY'S	01/28/12	1	0	0	.000	0	0	.000	0	0	.000	1	0	1	1.7	0	0	0	0	0	0	0	1.5
)	GONZAGA	02/02/12	DNP																					
)	at Portland	02/04/12	5	0	0	.000	0	0	.000	1	2	.500	0	0	0	1.7	0	0	0	0	0	0	1	1.5
)	PEPPERDINE	02/11/12	7	0	1	.000	0	1	.000	3	4	.750	0	0	0	1.6	1	0	1	0	0	0	3	1.6
	at San Francisco	02/16/12	2	0	1	.000	0	0	.000	0	0	.000	0	0	0	1.5	1	0	0	0	0	0	0	1.5
	at Santa Clara	02/18/12	2	0	0	.000	0	0	.000	0	0	.000	0	1	1	1.5	1	0	0	0	0	0	0	1.4
	at Gonzaga	02/23/12	18	0	1	.000	0	0	.000	0	0	.000	3	0	3	1.5	2	0	1	0	1	1	0	1.4
	PORTLAND	02/25/12	1	0	0	.000	0	0	.000	0	0	.000	0	0	0	1.5	0	0	0	0	0	0	0	1.3
	vs San Diego	03/02/12	1	0	1	.000	0	0	.000	0	0	.000	0	0	0	1.4	0	0	0	0	0	0	0	1.3
	vs GONZAGA	03/03/12	2	0	0	.000	0	0	.000	0	0	.000	0	1	1	1.4	0	0	0	0	0	0	0	1.2
	vs. Iona	03/13/12	DNP																					
	Totals		0 196	9	23	.391	1	5	.200	14	23	.609	16	22	38	1.4	21	0	12	12	3	4	33	1.2

## **CAREER STATISTICS (ALL GAMES)**

Year	GP	GS	Min	Avg	FG	FGA	Pct	3FG	FGA	Pct	FT	FTA	Pct	Off	Def	TR	Avg	PF	FO	Α	TO	Blk	Stl	Pts	Avg
2011-12	27	0	196	7.3	9	23	.391	1	5	.200	14	23	.609	16	22	38	1.4	21	0	12	12	3	4	33	1.2
TOTAL	27	0	196	7.3	9	23	.391	1	5	.200	14	23	.609	16	22	38	1.4	21	0	12	12	3	4	33	1.2

Year	GP	GS	Min	Avg	FG	FGA	Pct	3FG	FGA	Pct	FT	FTA	Pct	Off	Def	TR	Avg	PF	FO	Α	TO	Blk	Stl	Pts	Avg
2011-12	13	0	63	4.8	0	4	.000	0	1	.000	10	14	.714	6	4	10	0.8	7	0	3	2	3	2	10	0.8
TOTAL	13	0	63	4.8	0	4	.000	0	1	.000	10	14	.714	6	4	10	0.8	7	0	3	2	3	2	10	8.0







13 — BROCK ZYLSTRA 6-6 • 210 • Junior • Guard La Verne, Calif. (Bonita HS)

11-12 SEASON HIGHS Points: 26, Buffalo -- 12/20/11

FG made: 9, Buffalo -- 12/20/11 FG attempts: 16, Buffalo -- 12/20/11 3FG made: 6, vs. San Francisco - 1/7/12 3FG attempts: 10, Buffalo -- 12/20/11 FT made: 4. Buffalo -- 12/20/11. Portland -- 2/25/12

FT attempts: 6. Portland – 2/25/12

**CAREER HIGHS** Points: 26, Buffalo -- 12/20/11 Rebounds: 9, Portland - 2/25/12 Assists: 5. UCSB -- 12/22/11

FG made: 9, Buffalo -- 12/20/11 FG attempts: 16, Buffalo -- 12/20/11 3FG made: 6, vs. San Francisco -1/7/123FG attempts: 10, Buffalo -- 12/20/11 FT made: 4, Buffalo -- 12/20/11 FT attempts: 6, Portland - 2/25/12 **MISCELLANEOUS** 

**Double-Figure Pts:** 

Double-Figure Reb:

3-plus 3-point FGs:

Scoring Leader:

Rebound Leader:

Assist Leader:

Double-Doubles:

3-plus Steals:

3-plus Blocks:

20-plus Pts:

Points 1st half: 15, vs. Northern Arizona - 11/30/11 Points 2nd half: 14, at San Diego -1/16/12Rebounds: 9, Portland -2/25/12Assists: 5, UCSB -- 12/22/11

Steals: 4, Buffalo -- 12/20/11, vs. San Diego - 3/2/12 Blocks:  $\dot{1}$ , three times, last, vs. San Diego -3/2/12

Steals: 4, Buffalo -- 12/20/11, vs. San Diego - 3/2/12Blocks: 1, four times, last, vs. San Diego -3/2/12

## **ZYLSTRA NOTES**

#### Last time out

· Scored 6 points and had 4 rebounds, 3 assists and 1 block vs. Iona

## In 2011-12

- · Played in every game but 1 and has started 27
- Shot a perfect 8 of 8 from the field and made 6 treys vs. San Francisco. The six consecutive threes made ties a BYU record for consecutive 3-pointers in a single game (Jonathan Tavernari 2007, Nate Call 1991)
- Scored a career-high 26 points against Buffalo to go with 4 assists and 4 steals
- Averages 8.3 points, 4.3 rebounds, 1.9 assists and 1.2 steals
- Has at least 1 steal in 25 games
- 45.9 percent FG shooting and 38.2 percent 3-point FG shooting

## Other

- Parents are Dave and Maxine Zylstra
- Wife's name is Sarah and they have a daughter, Sophia
- Served a mission for The Church of Jesus Christ of Latter-day Saints in New Zealand
- Recruited by Yale, Harvard, UC Davis, UC Irvine, UC Santa Barbara and Dartmouth
- Averaged 22 points, 12 rebounds, three steals and one block per game as a senior at Bonita HS

## 2011-12 GAME-BY-GAME

	2011-12 GA	VINIE-D	<u> 1 - C</u>	<u>amiv</u>																					
-	Opponent	Date	GS	Min	FG	FGA	Pct	3FG	FGA	Pct	FT	FTA	Pct	0ff	Def	TR	Avg	PF	F0	Α	T0	Blk	Stl	Pts	Avg
	at Utah State	11/11/11	*	31	1	4	.250	0	3	.000	0	0	.000	0	3	3	3.0	3	0	3	5	0	1	2	2.0
	BYU-HAWAII	11/15/11	*	32	3	9	.333	1	4	.250	0	0	.000	3	3	6	4.5	2	0	1	5	0	1	7	4.5
	LONGWOOD	11/18/11	*	18	2	5	.400	2	3	.667	0	0	.000	1	0	1	3.3	1	0	1	0	0	1	6	5.0
	PRAIRIE VIEW A&M	11/22/11	*	14	2	4	.500	2	4	.500	2	2	1.000	1	3	4	3.5	3	0	1	2	0	1	8	5.8
	vs Nevada	11/25/11	*	30	3	7	.429	2	5	.400	0	0	.000	1	1	2	3.2	1	0	2	0	0	1	8	6.2
	vs Wisconsin	11/26/11	*	22	2	7	.286	0	4	.000	0	0	.000	1	4	5	3.5	1	0	0	0	0	1	4	5.8
	vs Northern Arizona	11/30/11	*	26	8	10	.800	5	6	.833	2	2	1.000	1	2	3	3.4	3	0	1	1	0	1	23	8.3
	vs Oregon	12/03/11	*	26	2	6	.333	1	4	.250	2	3	.667	0	0	0	3.0	1	0	3	0	0	2	7	8.1
	WEBER STATE	12/07/11	*	27	6	11	.545	3	5	.600	0	0	.000	0	6	6	3.3	1	0	2	0	1	1	15	8.9
	at Utah	12/10/11	*	28	2	6	.333	2	5	.400	0	0	.000	1	1	2	3.2	1	0	4	1	0	0	6	8.6
	BAYLOR	12/17/11	*	38	1	4	.250	1	2	.500	1	2	.500	0	7	7	3.5	1	0	3	3	0	1	4	8.2
	BUFFALO	12/20/11	*	36	9	16	.563	4	10	.400	4	4	1.000	0	2	2	3.4	1	0	4	2	0	4	26	9.7
	UC SANTA BARBARA	12/22/11	*	32	3	5	.600	2	4	.500	1	4	.250	1	6	7	3.7	3	0	5	4	1	1	9	9.6
_	CS SAN MARCOS	12/27/11	*	21	1	2	.500	1	2	.500	0	0	.000	1	3	4	3.7	0	0	2	1	0	2	3	9.1
	at Saint Mary's (CA)	12/29/11	*	32	2	3	.667	0	1	.000	0	1	.000	1	1	2	3.6	4	0	3	1	0	0	4	8.8
	SAN DIEGO	12/31/11	*	28	2	6	.333	1	5	.200	3	4	.750	1	5	6	3.8	2	0	3	1	0	0	8	8.8
	at Loyola Marymount	01/05/12	*	29	0	1	.000	0	1	.000	0	0	.000	1	4	5	3.8	4	0	3	2	0	0	0	8.2
	SAN FRANCISCO	01/07/12	*	25	8	8	1.000	6	6	1.000	0	0	.000	0	6	6	3.9	2	0	3	3	0	1	22	9.0
		01/14/12	*	29	3	6	.500	1	3	.333	0	0	.000	0	4	4	3.9	2	0	2	1	0	1	7	8.9
	at San Diego	01/16/12	*	33	6	11	.545	5	8	.625	0	0	.000	0	7	7	4.1	0	0	1	2	0	3	17	9.3
	LOYOLA MARYMOUNT	Γ01/19/12	*	35	2	7	.286	1	5	.200	2	4	.500	3	3	6	4.2	3	0	0	1	0	2	7	9.2
	at Pepperdine	01/21/12	*	36	1	6	.167	0	4	.000	3	5	.600	2	5	7	4.3	1	0	1	1	0	2	5	9.0
	at Virginia Tech	01/25/12	*	27	1	5	.200	1	5	.200	0	0	.000	0	0	0	4.1	4	0	2	0	0	0	3	8.7
	SAINT MARY'S	01/28/12	*	28	0	5	.000	0	4	.000	1	2	.500	3	1	4	4.1	1	0	3	2	1	3	1	8.4
	GONZAGA	02/02/12		25	2	3	.667	0	1	.000	0	0	.000	0	4	4	4.1	2	0	1	1	0	2	4	8.2
	at Portland	02/04/12		28	3	5	.600	0	2	.000	6	9	.667	2	3	5	4.2	3	0	0	1	0	1	12	8.4
-	PEPPERDINE	02/11/12		DNP																					
	at San Francisco	02/16/12		18	1	5	.200	0	3	.000	1	2	.500	1	3	4	4.1	0	0	1	1	0	1	3	8.2
	at Santa Clara	02/18/12		26	5	6	.833	2	3	.667	0	0	.000	0	5	5	4.2	1	0	1	1	1	0	12	8.3
	at Gonzaga	02/23/12		17	0	5	.000	0	4	.000	0	0	.000	0	0	0	4.0	2	0	0	0	0	0	0	8.0
	PORTLAND	02/25/12		37	6	12	.500	4	8	.500	4	6	.667	3	6	9	4.2	0	0	1	1	0	1	20	8.4
	vs San Diego	03/02/12	*	35	5	8	.625	2	3	.667	0	0	.000	0	6	6	4.3	2	0	2	1	1	4	12	8.5
	vs GONZAGA	03/03/12	*	31	1	5	.200	0	2	.000	1	2	.500	1	4	5	4.3	1	0	0	0	0	1	3	8.4
	vs Iona	3/13/12	*	27	2	5	.400	1	3	.333	1	3	.333	2	2	4	4.3	1	0	3	1	1	0	6	8.3
	Totals		27	927	95	207	.459	50	131	.382	34	55	.618	31	110	141	4.3	57	0	62	45	6	40	274	8.3

## **CAREER STATISTICS (ALL GAMES)**

11-12

8 (8-0)

4 (4-0)

0(0-0)

0 (0-0)

3 (2-1)

0 (0-0)

6 (6-0)

4 (4-0)

2 (2-0)

1 (0-1)

Career 9 (9-0)

4 (4-0)

0(0-0)

0 (0-0)

3 (2-1)

0 (0-0)

7 (7-0)

4 (4-0)

2 (2-0)

Year	GP	GS	Min	Avg	FG	FGA	Pct	3FG	FGA	Pct	FT	FTA	Pct	Off	Def	TR	Avg	PF	FO	Α	TO	Blk	Stl	Pts	Avg
2009-10	20	0	63	3.2	7	18	.389	0	3	.000	5	8	.625	2	11	13	0.7	4	0	2	4	1	1	19	1.0
2010-11	29	0	150	5.2	10	32	.313	6	22	.273	7	12	.583	5	19	24	8.0	13	0	9	4	0	8	33	1.1
2011-12	33	27	927	28.1	95	207	.459	50	131	.382	34	55	.618	31	110	141	4.3	57	0	62	45	6	40	274	8.3
ΤΟΤΔΙ	82	27	1140	13 9	112	257	436	56	156	359	46	75	613	38	140	178	22	74	0	73	53	7	49	326	4.0

Year	GP	GS	Min	Avg	FG	FGA	Pct	3FG	FGA	Pct	FT	FTA	Pct	Off	Def	TR	Avg	PF	FO	Α	TO	Blk	Stl	Pts	Avg
2009-10	8	0	24	3.0	3	7	.429	0	1	.000	2	4	.500	1	1	2	0.3	2	0	1	2	0	0	8	1.0
2010-11	11	0	40	3.6	2	7	.286	0	3	.000	3	7	.429	2	5	7	0.6	4	0	2	0	0	2	7	0.6
2011-12	15	9	426	28.4	41	88	.466	20	57	.351	20	33	.606	17	57	74	4.9	27	0	23	19	2	17	122	8.1
TOTAL	34	9	490	14.4	46	102	.451	20	61	.328	25	44	.568	20	63	83	2.4	33	0	26	21	2	19	137	4.0



bio on BYUcougars.com



14 — NICK MARTINEAU 6-0 • 170 • Junior • Guard Fruit Heights, Utah (Davis HS)

11-12 SEASON HIGHS

Rebounds: - 3, CSUSM -- 12/27/11

FG made: — 2, Pepperdine -2/11/12

FG attempts: — 2, CSUSM -- 12/27/11

FT made: 1, BYU-Hawaii - 11/15/11

**CAREER HIGHS** 

Rebounds: 3, CSUSM - 12/27/11

Steals: 2, Chicago State -- 11/20/10

FT attempts: 2, BYU-Hawaii - 11/15/11

Points: 6, Loyola Marymount -- 01/03/08

Assists: 4, Loyola Marymount -- 01/03/08

3FG attempts: — 2, Pepperdine – 2/11/12

Points 2nd half: 3, Longwood - 11/18/11, San Diego - 12/31/11

Assists: --- 2, Prairie View A&M -- 11/22/11, CSUSM -- 12/27/11

3FG made: — 1, three times, last, Pepperdine -2/11/12

FG made: 2, Miss. Valley -- 11/23/10, Pepperdine -2/11/12

FG attempts: 3, twice, last vs Hawaii -- 12/04/10

3FG made: 1, 7 times, last, Pepperdine - 2/11/12

FT made: 4. Lovola Marymount -- 01/03/08

**MISCELLANEOUS** 

Double-Figure Pts:

Double-Figure Reb:

3-plus 3-point FGs:

Double-Doubles:

3-plus Steals:

3-plus Blocks:

Scoring Leader:

Rebound Leader:

20-plus Pts:

FT attempts: 4, Loyola Marymount -- 01/03/08

3FG attempts: 2 4 times last Pennerdine - 2/11/12

11-12

0(0-0)

0(0-0)

0(0-0)

0 (0-0)

0 (0-0)

0 (0-0)

0(0-0)

0(0-0)

0(0-0)

Career

0 (0-0)

0 (0-0)

0(0-0)

0 (0-0)

0(0-0)

0 (0-0)

0(0-0)

0(0-0)

0(0-0)

0(0-0)

Points: 5, Pepperdine – 2/11/12

Points 1st half- -

Blocks: -

Blocks: --

## **MARTINEAU NOTES**

#### Last time out

· Did not play vs. Iona

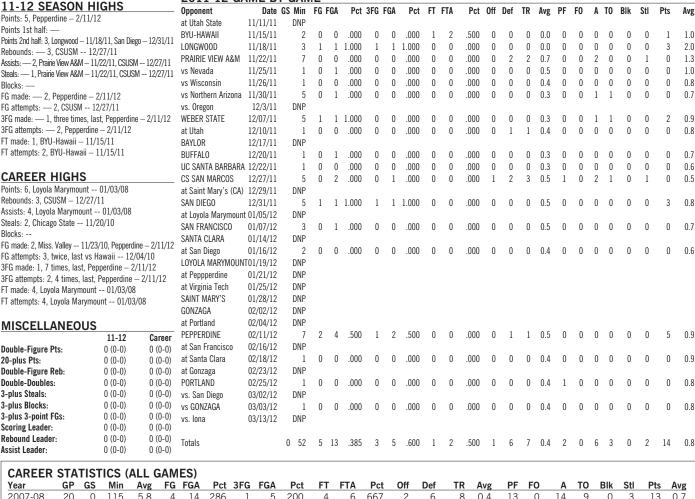
#### In 2011-12

- · Had 3 rebounds, 2 assists and 1 steal vs. CSUSM
- Posted 5 points and 1 rebound vs. Pepperdine
- Played 7 minutes vs. Prairie View A&M and tallied 2 rebounds, 2 assists and 1 steal
- Played 2 minutes vs. BYU-Hawaii and scored 1 point (1-2 FT)
- Made one 3-pointer vs. Longwood and vs. San Diego

#### Other

- · Parents are Chris and Sherrie and has three brothers and one sister
- Wife's name is Karli
- Served a mission for The Church of Jesus Christ of Latter-day Saints in Chile
- Also recruited by Southern Utah, Penn, Columbia, Princeton, Stanford, Air Force, Utah State and Utah
- Averaged 15 points and six assists per game at Davis High School, earning first-team all-state honors as a senior
- Named Salt Lake Tribune second-team all-state and Deseret News third-team all-state his junior season Earned first-team all-state accolades as a wide receiver in football
- Honored by the National Football Foundation Hall of Fame

## **2011-12 GAME-BY-GAME**



CAREER	STA	TIST	ics (	ALL (	GAM	ES)																			
Year	GP	GS	Min	Avg	FG	FGA	Pct	3FG	FGA	Pct	FT	FTA	Pct	Off	Def	TR	Avg	PF	FO	Α	TO	Blk	Stl	Pts	Avg
2007-08	20	0	115	5.8	4	14	.286	1	5	.200	4	6	.667	2	6	8	0.4	13	0	14	9	0	3	13	0.7
2010-11	25	0	121	4.8	6	22	.273	3	12	.250	2	2	1.000	0	11	11	0.4	7	0	14	4	0	5	17	0.7
2011-12	18	0	52	2.9	5	13	.385	3	5	.600	1	2	.500	1	6	7	0.4	2	0	6	3	0	2	14	0.8
TOTAL	63	0	288	4.6	15	49	.306	7	22	.318	7	10	.700	3	23	26	0.4	22	0	34	16	0	10	44	0.7

Year	GP	GS	Min	Avg	FG	FGA	Pct	3FG	FGA	Pct	FT	FTA	Pct	Off	Def	TR	Avg	PF	FO	Α	TO	Blk	Stl	Pts	Avg
2007-08	7	0	24	3.4	0	4	.000	0	2	.000	0	2	.000	0	1	1	0.1	2	0	0	3	0	2	0	0.0
2010-11	8	0	11	1.4	0	3	.000	0	1	.000	0	0	.000	0	0	0	0.0	2	0	1	0	0	0	0	0.0
2011-12	6	0	19	3.2	3	6	.500	2	3	.667	0	0	.000	0	1	1	0.2	1	0	0	0	0	0	8	1.3
TOTAL	21	0	54	2.6	3	13	.231	2	6	.333	0	2	.000	0	2	2	0.1	5	0	1	3	0	2	8	0.4



bio on BYUcougars.



20 — ANSON WINDER 6-3 • 195 • Freshman • Guard Las Vegas, Nev. (Bishop Gorman HS)

Points: 20, Buffalo -- 12/20/11
Points 1st half: 17, Buffalo -- 12/20/11
Points 2nd half: 7 vs. Oregon - 12/3/11
Rebounds: 4, vs Nevada - 11/25/11, Gonzaga - 2/2/12
Rsists: 9, vs Northern Arizona -- 11/30/11
Steals: 4, vs Nevada -- 11/25/11
Blocks: 2, vs Northern Arizona -- 11/30/11
FG made: 7, Buffalo -- 12/20/11
FG attempts: 9, vs Nevada -- 11/25/11
3FG attempts: 7, Buffalo -- 12/20/11
FG attempts: 7, Buffalo -- 12/20/11
FT made: 3, Prairie View A&M -- 11/22/11, UCSB

FT attempts: 5, Longwood -- 11/18/11

11-12

5 (5-0)

1 (1-0)

0(0-0)

0 (0-0)

7 (5-2)

0 (0-0)

2 (2-0)

0(0-0)

1 (1-0)

7 (7-0)

Career

5 (5-0)

1 (1-0)

0 (0-0)

0 (0-0)

7 (5-2)

0 (0-0)

2 (2-0)

0(0-0)

1 (1-0)

7 (7-0)

Totals

**MISCELLANEOUS** 

**Double-Figure Pts:** 

Double-Figure Reb:

3-plus 3-point FGs:

Double-Doubles:

3-plus Steals:

3-plus Blocks:

Scoring Leader:

Rebound Leader:

Assist Leader:

20-plus Pts:

-- 12/22/11

11-12 SEASON/CAREER HIGHS

## **WINDER NOTES**

#### Last time out

• Posted 8 points, 2 rebounds and 1 assist vs. Iona

## In 2011-12

- · Started 15 games and has played in 33 games
- BYU's assist leader in 7 games
- Got first start in 14 games vs. Gonzaga and posted 10 points, 5 assists, 4 boards and 3 steals
- Hit 7 of 8 from the field and 6 of 7 from downtown for a career-best 20 points vs. Buffalo
- Had 9 points, 4 rebounds, 4 assists and 4 steals against Nevada, his first career start
- Averages 4.5 points, 1.7 assists, 1.6 rebounds and 1.1 steals

#### Other

- Parents are Chuck Winder and Teresa Williams
- Also recruited by Nevada, SMU, Portland, UC Riverside and Idaho
- Helped lead Bishop Gorman to back-to-back Nevada 4A state titles
- · Averaged 17 points and seven boards as a senior and led Bishop Gorman to a 30-2 record
- · Earned first-team all-Southwest League and first-team all-Sunset Division honors
- As a junior averaged 13.8 points, 8.2 rebounds and 3.0 assists and helped Bishop Gorman to a 28-5 record
- Earned all-tournament honors at the Wyoming Energy Classic

## 2011-12 GAME-BY-GAME

_	Opponent	Date	GS	Min	FG	FGA	Pct	3FG	FGA	Pct	FT	FTA	Pct	0ff	Def	TR	Avg	PF	F0	Α	T0	Blk	Stl	Pts	Avg
	at Utah State	11/11/11		DNP																					
	BYU-HAWAII	11/15/11		2	0	0	.000	0	0	.000	0	0	.000	0	1	1	1.0	0	0	0	0	0	0	0	0.0
2	LONGWOOD	11/18/11		25	2	5	.400	2	4	.500	2	5	.400	0	1	1	1.0	1	0	5	0	0	0	8	4.0
_	PRAIRIE VIEW A&M	11/22/11		21	3	5	.600	2	4	.500	3	3	1.000	0	3	3	1.7	2	0	4	2	0	0	11	6.3
	vs Nevada	11/25/11	*	38	4	9	.444	0	4	.000	1	2	.500	0	4	4	2.3	2	0	4	3	0	4	9	7.0
	vs Wisconsin	11/26/11	*	21	0	0	.000	0	0	.000	0	0	.000	0	0	0	1.8	0	0	3	1	0	0	0	5.6
	vs Northern Arizona	11/30/11	*	22	1	3	.333	0	1	.000	1	2	.500	0	2	2	1.8	1	0	9	3	2	3	3	5.2
	vs Oregon	12/03/11	*	37	4	8	.500	2	5	.400	0	1	.000	1	1	2	1.9	0	0	6	3	0	1	10	5.9
	WEBER STATE	12/07/11	*	19	0	3	.000	0	3	.000	0	0	.000	0	1	1	1.8	1	0	1	0	1	0	0	5.1
	at Utah	12/10/11	*	12	0	5	.000	0	4	.000	1	2	.500	1	1	2	1.8	1	0	0	2	0	0	1	4.7
	BAYLOR	12/17/11		3	0	0	.000	0	0	.000	1	2	.500	0	0	0	1.6	0	0	0	0	0	0	1	4.3
	BUFFALO	12/20/11		19	7	8	.875	6	7	.857	0	0	.000	0	0	0	1.5	0	0	2	3	0	1	20	5.7
	UC SANTA BARBARA	12/22/11		13	0	2	.000	0	2	.000	3	4	.750	0	3	3	1.6	0	0	0	0	0	0	3	5.5
	CS SAN MARCOS	12/27/11		14	0	6	.000	0	4	.000	0	0	.000	0	1	1	1.5	1	0	1	0	0	0	0	5.1
_	at Saint Mary's (CA)	12/29/11		21	3	7	.429	2	3	.667	0	0	.000	0	1	1	1.5	0	0	1	0	0	3	8	5.3
	SAN DIEGO	12/31/11		16	0	2	.000	0	2	.000	0	0	.000	0	0	0	1.4	1	0	5	2	0	1	0	4.9
	at Loyola Marymount	01/05/12		9	0	2	.000	0	2	.000	2	2	1.000	0	1	1	1.4	1	0	0	1	0	3	2	4.8
	SAN FRANCISCO	01/07/12		9	1	2	.500	1	1	1.000	2	2	1.000	0	2	2	1.4	4	0	2	2	0	0	5	4.8
	SANTA CLARA	01/14/12		4	0	0	.000	0	0	.000	0	0	.000	0	1	1	1.4	0	0	0	1	0	1	0	4.5
	at San Diego	01/16/12		5	0	0	.000	0	0	.000	0	0	.000	0	1	1	1.4	0	0	0	0	0	0	0	4.3
	LOYOLA MARYMOUNT	01/19/12		9	1	5	.200	0	4	.000	0	0	.000	0	0	0	1.3	0	0	0	0	0	1	2	4.2
	at Pepperdine	01/21/12		4	0	1	.000	0	1	.000	0	0	.000	0	0	0	1.2	0	0	0	0	0	0	0	4.0
	at Virginia Tech	01/25/12		14	1	3	.333	0	1	.000	1	2	.500	0	1	1	1.2	0	0	0	0	0	3	3	3.9
	SAINT MARY'S	01/28/12		25	3	5	.600	1	2	.500	1	2	.500	1	3	4	1.3	3	0	0	0	0	3	8	4.1
	GONZAGA	02/02/12	*	27	4	8	.500	1	4	.250	1	2	.500	0	4	4	1.5	2	0	5	0	0	3	10	4.3
	at Portland	02/04/12	*	16	0	2	.000	0	2	.000	0	0	.000	0	0	0	1.4	2	0	1	0	0	1	0	4.2
	PEPPERDINE	02/11/12	*	19	3	8	.375	3	7	.429	1	2	.500	0	3	3	1.5	3	0	1	1	0	0	10	4.4
	at San Francisco	02/16/12	*	22	3	5	.600	0	0	.000	2	2	1.000	0	6	6	1.6	2	0	2	1	0	1	8	4.5
	at Santa Clara	02/18/12	*	14	3	8	.375	1	4	.250	0	0	.000	0	0	0	1.6	2	0	2	1	0	1	7	4.6
	at Gonzaga	02/23/12	*	12	2	5	.400	1	3	.333	0	0	.000	0	1	1	1.6	4	0	0	1	0	1	5	4.6
	PORTLAND	02/25/12	*	26	0	2	.000	0	1	.000	2	2	1.000	0	3	3	1.6	2	0	0	1	0	1	2	4.5
	vs San Diego	03/02/12	*	20	1	5	.200	1	4	.250	0	0	.000	0	2	2	1.6	1	0	0	2	0	2	3	4.5
	vs GONZAGA	03/03/12	*	8	0	1	.000	0	1	.000	0	0	.000	0	0	0	1.6	2	0	0	1	0	1	0	4.3
	vs Iona	3/13/12		15	2	5	.400	2	3	.667	2	4	.500	0	2	2	1.6	1	0	1	1	0	0	8	4.5

15 541 48 130 .369 25 83 .301 26 41 .634 3 49 52 1.6 39 0 55 32 3 35 147

## **CAREER STATISTICS (ALL GAMES)**

Year	GP	GS	Min	Avg	FG	FGA	Pct	3FG	FGA	Pct	FT	FTA	Pct	Off	Def	TR	Avg	PF	FO	Α	TO	Blk	Stl	Pts	Avg
2011-12	33	15	541	16.4	48	130	.369	25	83	.301	26	41	.634	3	49	52	1.6	39	0	55	32	3	35	147	4.5
TOTAL	33	15	541	16.4	48	130	.369	25	83	.301	26	41	.634	3	49	52	1.6	39	0	55	32	3	35	147	4.5

Year	GP	GS	Min	Avg	FG	FGA	Pct	3FG	FGA	Pct	FT	FTA	Pct	Off	Def	TR	Avg	PF	FO	Α	TO	Blk	Stl	Pts	Avg
2011-12	16	7	238	14.9	23	62	.371	10	36	.278	11	14	.786	1	26	27	1.7	26	0	19	11	0	20	67	4.2
TOTAL	16	7	238	14.9	23	62	.371	10	36	.278	11	14	.786	1	26	27	1.7	26	0	19	11	0	20	67	4.2





21 — STEPHEN ROGERS 6-8 • 195 • Junior • Forward Mesa, Ariz. (Mesa CC)

11-12 SEASON HIGHS Points: 18, Prairie View A&M - 11/22/11 Points 1st half: 8, Prairie View A&M - 11/22/11 Points 2nd half: 14, Longwood -11/18/11Rebounds: 6, vs. Northern Arizona -11/30/11Assists: 3, four times, last, Santa Clara -- 01/14/12

Steals: 3, Longwood -11/18/11Blocks: 2 BYU-Hawaii - 11/15/11 FG made: 7, Longwood -11/18/11

3FG made: 4, vs. Oregon - 12/3/113FG attempts: 7, vs. Oregon - 12/3/11FT made: 3. Prairie View A&M – 11/22/11 FT attempts: 4. Prairie View A&M - 11/22/11

**CAREER HIGHS** Points: 18, Prairie View A&M -- 11/22/11 Rebounds: 8, UNLV -- 02/05/11

Steals: 3, Longwood -- 11/18/11

3FG made: 4, vs. Oregon - 12/3/113FG attempts: 7, vs. Oregon - 12/3/11 FT made: 11, Fresno Pacific -- 01/01/11 FT attempts: 11, Fresno Pacific -- 01/01/11

**MISCELLANEOUS** 

**Double-Figure Pts:** 20-plus Pts:

Double-Figure Reb:

Double-Doubles:

3-plus Steals:

3-nlus Blocks: 3-plus 3-point FGs:

Scoring Leader:

Rebound Leader:

Assist Leader:

FG attempts: 10, vs. Oregon - 12/3/11, Weber State - 12/7/11

Assists: 3. four times, last, Santa Clara -- 01/14/12

Blocks: 2, three times, last , Weber State, 12/7/11 FG made: 7, Longwood -- 11/18/11

FG attempts: 10, three times, last, Weber State - 12/7/11

## **ROGERS NOTES**

#### Last time out

· Did not play vs. Iona

## In 2011-12

- · Has played in 18 games and started two
- Scored 15 points in 18 minutes vs. Weber State
- Had 17 points vs. Longwood and 18 vs. Prairie View A&M
- Averages 6.0 points, 1.7 rebounds and 1.3 assists
- 46.6 percent FG shooting
- Has missed significant time due to a knee injury

- Parents are Kimball and Sharon Rogers and is the youngest of seven children
- Wife's name is Ginny
- Served a mission for The Church of Jesus Christ of Latter-day Saints in Cleveland, Ohio
- Earned junior college All-America honors while leading Mesa CC to a 25-7 record (2009-10)
- Averaged 21.3 points, 5.3 rebounds, 1.5 assists and 1.3 steals and made 85 threes and shot .499 from the field, .427 from three and .810 from the free throw line
- Redshirted one season at Arizona State prior to playing at Mesa

## 2011-12 GAME-BY-GAME

	LUII IL GA	11111		-																				
_	Opponent	Date	GS Min	FG	FGA	Pct	3FG	FGA	Pct	FT	FTA	Pct	0ff	Def	TR	Avg	PF	F0	Α	T0	Blk	Stl	Pts	Avg
	at Utah State	11/11/11	* 29	3	7	.429	0	4	.000	1	2	.500	0	0	0	0.0	5	1	3	1	1	1	7	7.0
	BYU-HAWAII	11/15/11	* 22	2	5	.400	1	2	.500	0	0	.000	0	2	2	1.0	3	0	1	2	2	0	5	6.0
	LONGWOOD	11/18/11	18	7	9	.778	3	5	.600	0	0	.000	2	0	2	1.3	0	0	3	0	0	3	17	9.7
	PRAIRIE VIEW A&M	11/22/11	21	6	9	.667	3	5	.600	3	4	.750	0	2	2	1.5	1	0	2	0	1	1	18	11.8
	vs Nevada	11/25/11	11	1	4	.250	0	1	.000	0	0	.000	0	4	4	2.0	0	0	2	2	0	0	2	9.8
	vs Wisconsin	11/26/11	12	3	6	.500	0	1	.000	0	0	.000	0	2	2	2.0	0	0	0	2	0	0	6	9.2
	vs Northern Arizona	11/30/11	27	3	6	.500	2	5	.400	0	0	.000	0	6	6	2.6	2	0	3	0	0	0	8	9.0
	vs Oregon	12/03/11	21	5	10	.500	4	7	.571	2	3	.667	0	1	1	2.4	1	0	2	2	0	2	16	9.9
	WEBER STATE	12/07/11	18	6	10	.600	1	3	.333	2	2	1.000	0	0	0	2.1	0	0	0	1	0	1	15	10.4
	at Utah	12/10/11	19	2	8	.250	1	5	.200	0	2	.000	0	3	3	2.2	2	0	2	1	1	0	5	9.9
	BAYLOR	12/17/11	DNP																					
	BUFFALO	12/20/11	DNP																					
	UC SANTA BARBARA	12/22/11	DNP																					
	CS SAN MARCOS	12/27/11	DNP																					
_	at Saint Mary's (CA)	12/29/11	DNP																					
	SAN DIEGO	12/31/11	DNP																					
	at Loyola Marymount	01/05/12	7	0	3	.000	0	2	.000	2	2	1.000	1	0	1	2.1	1	0	1	0	0	0	2	9.2
	SAN FRANCISCO	01/07/12	8	1	1	1.000	1	1	1.000	0	0	.000	0	3	3	2.2	3	0	1	1	0	0	3	8.7
	SANTA CLARA	01/14/12	12	1	6	.167	0	3	.000	0	0	.000	0	3	3	2.2	0	0	3	0	0	1	2	8.2
	at San Diego	01/16/12	5	1	1	1.000	0	0	.000	0	0	.000	0	0	0	2.1	0	0	0	0	0	0	2	7.7
l	LOYOLA MARYMOUN	T01/19/12	DNP																					
	at Pepperdine	01/21/12	DNP																					
	at Virginia Tech	01/25/12	DNP																					
	SAINT MARY'S	01/28/12	3	0	1	.000	0	0	.000	0	0	.000	0	0	0	1.9	1	0	0	1	1	0	0	7.2
	GONZAGA	02/02/12	DNP																					
	at Portland	02/04/12	DNP																					
r	PEPPERDINE	02/11/12	DNP																					
)	at San Francisco	02/16/12	DNP																					
)	at Santa Clara	02/18/12	DNP																					
)	at Gonzaga	02/23/12	6	0	1	.000	0	1	.000	0	0	.000	0	0	0	1.8	0	0	0	0	0	0	0	6.8
)	PORTLAND	02/25/12	DNP																					
)	vs San Diego	03/02/12	1	0	0	.000	0	0	.000	0	0	.000	0	0	0	1.7	0	0	0	0	0	0	0	6.4
)	vs GONZAGA	03/03/12	5	0	1	.000	0	1	.000	0	0	.000	0	1	1	1.7	0	0	0	1	0	0	0	6.0
)	vs. Iona	03/13/12	DNP																					
)																								
)	Totals		2 245	41	88	.466	16	46	.348	10	15	.667	3	27	30	1.7	19	1	23	14	6	9	108	6.0

## **CAREER STATISTICS (ALL GAMES)**

11-12

4 (4-0)

0 (0-0)

0(0-0)

0 (0-0)

1 (1-0)

0 (0-0)

3 (3-0)

1 (1-0)

0(0-0)

0 (0-0)

Career

0 (0-0)

0(0-0)

0 (0-0)

1 (1-0)

0 (0-0)

6 (6-0)

2 (2-0)

1 (1-0)

0 (0-0)

10 (10-0)

Year	GP	GS	Min	Avg	FG	FGA	Pct	3FG	FGA	Pct	FT	FTA	Pct	Off	Def	TR	Avg	PF	F0	Α	TO	Blk	Stl	Pts	Avg
2010-11	36	0	368	10.2	43	105	.410	21	61	.344	41	48	.854	17	61	78	2.2	26	0	12	22	8	10	148	4.1
2011-12	18	2	245	13.6	41	88	.466	16	46	.348	10	15	.667	3	27	30	1.7	19	1	23	14	6	9	108	6.0
TOTAL	54	2	613	11.4	84	193	.435	37	107	.346	51	63	.810	20	88	108	2.0	45	1	35	36	14	19	256	4.7

Year		GP	GS	Min	Avg	FG	FGA	Pct	3FG	FGA	Pct	FT	FTA	Pct	Off	Def	TR	Avg	PF	FO	Α	TO	Blk	Stl	Pts	Avg
2010-	11	16	0	172	10.8	23	53	.434	10	30	.333	10	10 1	.000	7	26	33	2.1	14	0	5	11	2	5	66	4.1
2011-	12	6	0	41	6.8	3	13	.231	1	7	.143	2	2 1	.000	1	6	7	1.2	5	0	5	2	1	1	9	1.5
TOTA	L	22	0	213	9.7	26	66	.394	11	37	.297	12	12 1	.000	8	32	40	1.8	19	0	10	13	3	6	75	3.4







24 — DAMARCUS HARRISON 6-5 • 190 • Freshman • Guard Greenwood, S.C. (Christ HS)

Points: 12, vs. Iona - 3/13/12 Points 1st half: 8, Baylor -12/17/11Points 2nd half: 7, vs. lona - 3/13/12Rebounds: 3, three times, last, vs. lona - 3/13/12Assists: 2, Four times, last, CSUSM -- 12/27/11 Steals: 2, three times, last, Pepperdine - 2/11/12

Blocks: 1, Baylor – 12/17/11

**MISCELLANEOUS** 

**Double-Figure Pts:** 

Double-Figure Reb:

3-plus 3-point FGs:

Double-Doubles:

3-plus Steals:

3-plus Blocks:

Scoring Leader:

Rebound Leader:

Assist Leader:

20-plus Pts:

- 2/11/12

11-12 SEASON/CAREER HIGHS

FG made: 4, CSUSM -- 12/27/11, vs. Iona - 3/13/12 FG attempts: 10, Pepperdine -2/11/123FG made: 3, Longwood -11/18/11

3FG attempts: 5, Longwood -11/18/11, Pepperdine

FT made: 2, Longwood – 11/18/11, vs. lona – 3/13/12 FT attempts: 4, Baylor – 12/17/11

11-12

2 (2-0)

0(0-0)

0 (0-0)

0 (0-0)

0 (0-0)

0 (0-0)

1 (1-0)

0(0-0)

0 (0-0)

0 (0-0)

Career

2 (2-0) 0 (0-0)

0 (0-0)

0 (0-0)

0 (0-0)

0 (0-0)

1 (1-0)

0(0-0)

0 (0-0)

0 (0-0)

## **HARRISON NOTES**

#### Last time out

• Scored a career-high 12 points on 4 of 6 shooting vs. Iona and had 3 rebounds, 1 assist and 1 steal

### In 2011-12

- · Has played in 29 of 34 games this season
- Helped provide spark off the bench with back-to-back buckets including a trey vs. Gonzaga
- Scored 8 points off the bench vs. Baylor
- Scored 11 points vs. Longwood, draining 3 of 5 three-pointers Scored 9 points vs. Wisconsin
- Averages 3.3 points

- Also recruited by Clemson, Florida State, Marquette and Wisconsin
- As a senior helped Christ School to a 32-5 overall record, a 12-0 league record and the NCISAA State Title
- Named NCISAA 3A All-State
- Earned first-team Asheville Citizen-Times All-WNC honors
- Shared team MVP honors with Marshall Plumlee (Duke)
- A Jordan Brand Classic Regional All-Star
- Named CAA All-Conference and CAA Player of the Year

## 2011-12 GAME-BY-GAME

_	Opponent	Date	GS Min	FG	FGA	Pct	3FG	FGA	Pct	FT	FTA	Pct	0ff	Def	TR	Avg	PF	F0	Α	T0	Blk	Stl	Pts	Avg
	at Utah State	11/11/11	4	0	1	.000	0	0	.000	0	0	.000	0	0	0	0.0	1	0	0	1	0	0	0	0.0
	BYU-HAWAII	11/15/11	15	2	6	.333	1	2	.500	1	1	1.000	1	1	2	1.0	1	0	2	3	0	0	6	3.0
	LONGWOOD	11/18/11	13	3	7	.429	3	5	.600	2	2	1.000	0	0	0	0.7	0	0	1	1	0	0	11	5.7
	PRAIRIE VIEW A&M	11/22/11	14	2	5	.400	0	2	.000	1	3	.333	0	1	1	0.8	3	0	2	1	0	1	5	5.5
	vs Nevada	11/25/11	8	2	4	.500	0	1	.000	0	0	.000	1	1	2	1.0	1	0	0	1	0	0	4	5.2
	vs Wisconsin	11/26/11	19	3	7	.429	1	2	.500	2	2	1.000	0	1	1	1.0	1	0	0	1	0	1	9	5.8
	vs Northern Arizona	11/30/11	14	2	8	.250	0	2	.000	0	0	.000	0	1	1	1.0	0	0	0	0	0	1	4	5.6
	vs Oregon	12/03/11	5	0	1	.000	0	1	.000	0	2	.000	0	1	1	1.0	0	0	0	1	0	2	0	4.9
	WEBER STATE	12/07/11	11	1	6	.167	0	3	.000	0	0	.000	0	0	0	0.9	0	0	1	0	0	0	2	4.6
	at Utah	12/10/11	8	1	5	.200	1	4	.250	0	0	.000	0	0	0	0.8	1	0	0	0	0	0	3	4.4
	BAYLOR	12/17/11	15	3	7	.429	1	3	.333	1	4	.250	1	2	3	1.0	2	0	1	1	1	1	8	4.7
	BUFFAL0	12/20/11	DNP																					
	UC SANTA BARBARA		8	0	2	.000	0	2	.000	0	0	.000	0	0	0	0.9	0	0	2	0	0	1	0	4.3
	CS SAN MARCOS	12/27/11	21	4	8	.500	0	4	.000	0	1	.000	1	2	3	1.1	0	0	2	3	0	2	8	4.6
_	at Saint Mary's (CA)		5	0	2	.000	0	0	.000	0	0	.000	0	0	0	1.0	0	0	1	2	0	0	0	4.3
٢	SAN DIEGO	12/31/11	5	3	4	.750	0	0	.000	0	0	.000	0	2	2	1.1	0	0	0	0	0	0	6	4.4
)	at Loyola Marymount		DNP																					
) \	SAN FRANCISCO	01/07/12	9	1	5	.200	1	3	.333	0	0	.000	0	1	1	1.1	1	0	0	1	0	0	3	4.3
<i>'</i>	SANTA CLARA	01/14/12	2	0	2	.000	0	1	.000	0	0	.000	0	1	1	1.1	0	0	0	0	0	0	0	4.1
)	at San Diego	01/16/12	1	0	0	.000	0	0	.000	0	0	.000	0	1	1	1.1	0	0	0	1	0	0	0	3.8
)	LOYOLA MARYMOUN	- , -,	5	0	1	.000	0	0	.000	0	0	.000	0	0	0	1.0	1	0	0	0	0	0	0	3.6
)	at Pepperdine	01/21/12	DNP																					
)	at Virginia Tech	01/25/12	9	1	2	.500	1	2	.500	0	0	.000	0	1	1	1.0	3	0	0	0	0	0	3	3.6
)	SAINT MARY'S	01/28/12	2	0	0	.000	0	0	.000	0	0	.000	0	0	0	1.0	1	0	0	1	0	0	0	3.4
)	GONZAGA	02/02/12	8	2	2	1.000	1	1	1.000	0	0	.000	1	2	3	1.0	0	0	2	2	0	1	5	3.5
	at Portland	02/04/12	5	0	0	.000	0	0	.000	0	0	.000	0	0	0	1.0	0	0	0	0	0	0	0	3.3
	PEPPERDINE	02/11/12	20	2	10	.200	1	5	.200	1	1	1.000	1	1	2	1.0	3	0	0	1	0	2	6	3.5
	at San Francisco	02/16/12	DNP																					
	at Santa Clara	02/18/12	5	0	1	.000	0	0	.000	0	0	.000	0	0	0	1.0	1	0	0	1	0	0	0	3.3
	at Gonzaga	02/23/12	3	0	2	.000	0	0	.000	0	0	.000	0	0	0	1.0	0	0	0	0	0	0	0	3.2
	PORTLAND	02/25/12	1	0	0	.000	0	0	.000	0	0	.000	0	0	0	0.9	0	0	0	0	0	0	0	3.1
	vs. San Diego	03/02/12	DNP																_					
	vs GONZAGA	03/03/12	1	0	0	.000	0	0	.000	0	0	.000	0	0	0	0.9	0	0	0	0	0	0	0	3.0
	vs Iona	3/13/12	21	4	6	.667	2	4	.500	2	3	.667	0	3	3	1.0	3	0	1	2	0	1	12	3.3
	Totals		0 257	36	104	.346	13	47	.277	10	19	.526	6	22	28	1.0	23	0	15	24	1	13	95	3.3

## **CAREER STATISTICS (ALL GAMES)**

Year	GP	GS	Min	Avg	FG	FGA	Pct	3FG	FGA	Pct	FT	FTA	Pct	Off	Def	TR	Avg	PF	FO	Α	TO	Blk	Stl	Pts	Avg
2011-12	29	0	257	8.9	36	104	.346	13	47	.277	10	19	.526	6	22	28	1.0	23	0	15	24	1	13	95	3.3
TOTAL	20	0	257	9 0	36	104	3/16	12	17	277	10	10	526	6	22	28	1.0	23	0	15	2/	1	12	95	3 3

Year	GP	GS	Min	Avg	FG	FGA	Pct	3FG	FGA	Pct	FT	FTA	Pct	Off	Def	TR	Avg	PF	FO	Α	TO	Blk	Stl	Pts	Avg
2011-12	13	0	71	5.5	8	29	.276	3	10	.300	1	1 :	1.000	2	8	10	0.8	7	0	3	9	0	3	20	1.5
TOTAL	13	0	71	5.5	8	29	.276	3	10	.300	1	1 :	1.000	2	8	10	0.8	7	0	3	9	0	3	20	1.5



bio on BYUcougars.com



33 — NATE AUSTIN 6-10 • 215 • Freshman • Forward/Center

11-12 SEASON/CAREER HIGHS

Alpine, Utah (Lone Peak HS)

Points: 15, Weber State -- 12/07/11 Points 1st half: 9, vs. Oregon -- 12/3/11 Points 2nd half: 13, Weber State -- 12/7/11 Rebounds: 10, at Gonzaga -- 2/23/12 Assists: 3, vs. San Diego -- 3/2/12 Steals: 1, nine times, last, San Diego -- 3/2/12

Blocks: 2, CSUSM -- 12/27/11 FG made: 7, Weber State -- 12/07/11 FG attempts: 8, Weber State -- 12/07/11 3FG made: 1, 7 times, last, vs. Iona - 3/13/12 3FG attempts: 2, 8 times, last, vs. Iona - 3/13/12

FT made: 3. Buffalo -- 12/20/11

**MISCELLANEOUS** 

**Double-Figure Pts:** 

Double-Figure Reb:

3-plus 3-point FGs:

Double-Doubles:

3-plus Steals:

3-plus Blocks:

Scoring Leader: Rebound Leader:

Assist Leader:

20-plus Pts:

FT attempts: 4, three times, last, LMU - 1/19/12

11-12

2 (2-0)

0 (0-0)

0 (0-0)

0 (0-0)

0 (0-0)

0 (0-0)

0 (0-0)

0 (0-0)

4 (3-1)

0 (0-0)

Career

2 (2-0)

0 (0-0)

0 (0-0)

0 (0-0)

0 (0-0)

0 (0-0)

0 (0-0)

0 (0-0)

4 (3-1)

0 (0-0)

Totals

## **AUSTIN NOTES**

#### Last time out

• Drained a 3-pointer and had 2 rebounds, 1 assist and 1 block vs. Iona

## In 2011-12

- · Has played in every game this season and started 1
- Career-high 15 points came on 7 of 8 shooting vs. Weber State
- Hit 3-pointers in four-straight games (Northern Arizona, Oregon, Weber State, Utah)
- Averages 4.1 points and 3.7 rebounds
- 55.3 percent FG shooting

## Other

- Served a mission for The Church of Jesus Christ of Latter-day Saints in McAllen, Texas
- · Also recruited by Boise State and Utah State
- Helped Lone Peak to a 22-3 record as a senior
- Averaged 11.5 points while helping the Knights to a trip to the state title game in 2009
- · Helped Lone Peak win the 2008 state title
- Played with fellow Cougars Tyler Haws and Josh Sharp at Lone Peak
- Played for Salt Lake Metro club team directed by Dave Hammer and coached by Marty Haws
- · At Las Vegas Spring Showcase scored 24 points and grabbed 22 rebounds in a gold bracket quarterfinal game

## 2011-12 GAME-BY-GAME

_	Opponent	Date	GS Min	FG	FGA	Pct	3FG	FGA	Pct	FT	FTA	Pct	0ff	Def	TR	Avg	PF	F0	Α	T0	Blk	Stl	Pts	Avg
	at Utah State	11/11/11	11	1	1	1.000	0	0	.000	0	0	.000	1	2	3	3.0	1	0	0	1	1	0	2	2.0
	BYU-HAWAII	11/15/11	5	0	0	.000	0	0	.000	0	0	.000	1	1	2	2.5	3	0	0	2	0	0	0	1.0
	LONGWOOD	11/18/11	13	2	4	.500	0	0	.000	0	0	.000	2	1	3	2.7	3	0	1	2	1	0	4	2.0
	PRAIRIE VIEW A&M	11/22/11	8	0	1	.000	0	0	.000	2	4	.500	0	0	0	2.0	2	0	0	1	0	1	2	2.0
	vs Nevada	11/25/11	4	0	0	.000	0	0	.000	0	0	.000	0	0	0	1.6	1	0	0	0	1	1	0	1.6
	vs Wisconsin	11/26/11	1	0	0	.000	0	0	.000	2	2	1.000	0	0	0	1.3	0	0	0	0	0	0	2	1.7
	vs Northern Arizona	11/30/11	9	5	6	.833	1	2	.500	0	0	.000	1	3	4	1.7	3	0	1	0	0	0	11	3.0
	vs Oregon	12/03/11	18	4	7	.571	1	2	.500	0	0	.000	2	4	6	2.3	5	1	0	0	0	0	9	3.8
	WEBER STATE	12/07/11	21	7	8	.875	1	2	.500	0	3	.000	2	7	9	3.0	3	0	0	0	1	0	15	5.0
	at Utah	12/10/11	18	1	1	1.000	1	1	1.000	0	0	.000	0	5	5	3.2	3	0	1	0	0	0	3	4.8
	BAYLOR	12/17/11	7	0	1	.000	0	0	.000	0	0	.000	1	2	3	3.2	2	0	0	0	1	0	0	4.4
	BUFFALO	12/20/11	24	2	4	.500	0	1	.000	3	4	.750	2	7	9	3.7	4	0	1	1	0	1	7	4.6
	UC SANTA BARBARA	12/22/11	8	0	1	.000	0	1	.000	0	2	.000	0	0	0	3.4	2	0	0	3	0	0	0	4.2
	CS SAN MARCOS	12/27/11	13	1	3	.333	0	0	.000	1	2	.500	0	2	2	3.3	3	0	1	0	2	0	3	4.1
	at Saint Mary's (CA)	12/29/11	12	0	1	.000	0	0	.000	0	2	.000	2	2	4	3.3	1	0	2	0	0	0	0	3.9
	SAN DIEGO	12/31/11	14	3	6	.500	1	2	.500	2	2	1.000	0	1	1	3.2	5	1	0	0	1	1	9	4.2
	at Loyola Marymount	01/05/12	15	4	5	.800	0	0	.000	0	0	.000	4	2	6	3.4	2	0	0	0	0	0	8	4.4
	SAN FRANCISCO	01/07/12	16	2	4	.500	0	1	.000	0	2	.000	2	7	9	3.7	1	0	1	0	1	0	4	4.4
	SANTA CLARA	01/14/12	16	1	1	1.000	0	0	.000	1	2	.500	4	3	7	3.8	2	0	2	0	0	0	3	4.3
	at San Diego	01/16/12	10	2	4	.500	1	1	1.000	2	3	.667	3	2	5	3.9	2	0	1	2	0	0	7	4.5
	LOYOLA MARYMOUNT	01/19/12	10	0	2	.000	0	2	.000	2	4	.500	0	2	2	3.8	1	0	0	0	0	0	2	4.3
	at Pepperdine	01/21/12	9	2	2	1.000	0	0	.000	0	1	.000	2	3	5	3.9	3	0	0	0	0	0	4	4.3
	at Virginia Tech	01/25/12	17	3	7	.429	0	0	.000	0	0	.000	3	1	4	3.9	2	0	0	1	0	0	6	4.4
	SAINT MARY'S	01/28/12	14	2	3	.667	0	0	.000	0	1	.000	2	1	3	3.8	3	0	0	1	0	1	4	4.4
	GONZAGA	02/02/12	12	1	5	.200	0	2	.000	1	1	1.000	0	2	2	3.8	4	0	0	0	0	1	3	4.3
	at Portland	02/04/12	11	1	2	.500	0	0	.000	2	2	1.000	1	0	1	3.7	3	0	0	1	0	0	4	4.3
	PEPPERDINE	02/11/12	23	2	4	.500	0	0	.000	0	0	.000	6	2	8	3.8	3	0	0	1	1	1	4	4.3
	at San Francisco	02/16/12	18	3	4	.750	0	0	.000	0	0	.000	1	2	3	3.8	5	1	0	0	1	1	6	4.4
	at Santa Clara	02/18/12	17	2	2	1.000	0	0	.000	2	2	1.000	0	1	1	3.7	5	1	1	1	0	0	6	4.4
	at Gonzaga	02/23/12	17	2	5	.400	0	2	.000	0	0	.000	5	5	10	3.9	5	1	2	1	0	0	4	4.4
	PORTLAND	02/25/12	* 16	1	2	.500	0	0	.000	0	0	.000	1	1	2	3.8	3	0	0	1	1	0	2	4.3
	vs San Diego	03/02/12	13	1	2	.500	0	0	.000	0	0	.000	1	1	2	3.8	2	0	3	0	0	1	2	4.3
	vs GONZAGA	03/03/12	13	1	3	.333	0	1	.000	0	0	.000	2	2	4	3.8	5	1	1	0	0	0	2	4.2
	vs Iona	3/13/12	4	1	2	.500	1	2	.500	0	0	.000	1	1	2	3.7	0	0	1	1	1	0	3	4.1

 $1\ 437\ 57\ 103\ .553\ 7\ 22\ .318\ 20\ 39\ .513\ 52\ 75\ 127\ 3.7\ 92\ 6\ 19\ 20\ 13\ 9\ 141\ 4.1$ 

## **CAREER STATISTICS (ALL GAMES)**

ı	Year	GP	GS	Min	Avg	FG	FGA	Pct	3FG	FGA	Pct	FT	FTA	Pct	Off	Def	TR	Avg	PF	FO	Α	TO	Blk	Stl	Pts	Avg
	2011-12	34	1	437	12.9	57	103	.553	7	22	.318	20	39	.513	52	75	127	3.7	92	6	19	20	13	9	141	4.1
	TOTAL	34	1	437	12.9	57	103	.553	7	22	.318	20	39	.513	52	75	127	3.7	92	6	19	20	13	9	141	4.1

Year	GP	GS	Min	Avg	FG	FGA	Pct	3FG	FGA	Pct	FT	FTA	Pct	Off	Def	TR	Avg	PF	FO	Α	TO	Blk	Stl	Pts	Avg
2011-12	16	1	230	14.4	28	52	.538	2	10	.200	12	22	.545	33	36	69	4.3	48	4	9	8	5	5	70	4.4
TOTAL	16	1	230	14.4	28	52	.538	2	10	.200	12	22	.545	33	36	69	4.3	48	4	9	8	5	5	70	4.4





34 — NOAH HARTSOCK 6-8 • 230 • Senior • Forward Bartlesville, Okla. (Bartlesville HS)

# 11-12 SEASON HIGHS

Points: 28, Loyola Marymount - 1/19/12 Points 1st half: 15, Loyola Marymount - 1/19/12 Points 2nd half: 17, at LMU -1/5/12, vs. lona -3/13/12Rebounds: 14, Gonzaga – 2/2/12 Assists: 5, vs. BYU-Hawaii - 11/15/11 Steals: 2, five times, last, CSUSM -- 12/27/11 Blocks: 4, three times, last, at Utah - 12/10/11FG made: 11, Loyola Marymount -1/19/12FG attempts: 19, Gonzaga - 2/2/123FG made: 2, vs. Nevada - 11/25/11 3FG attempts: 6, at San Diego -1/16/12FT made: 12, at Portland - 2/4/12 FT attempts: 12, at Portland -2/4/12

## **CAREER HIGHS**

Points: 28, Loyola Marymount - 1/19/12 Rebounds: 14, Gonzaga -2/2/12Assists: 6, Eastern New Mexico -- 01/02/10 Steals: 3, vs Florida -- 03/24/11 Blocks: 5, at Creighton -- 12/01/10 FG made: 11, Loyola Marymount – 1/19/12 FG attempts: 19, Gonzaga -2/2/123FG made: 3, three times, last, vs. Gonzaga -- 03/19/11 3FG attempts: 6, at San Diego -1/16/12FT made: 12, at Portland -2/4/12FT attempts: 12, at Portland -2/4/12

## **MISCELLANEOUS**

	11-12	Career
Double-Figure Pts:	30 (23-7)	55 (45-10)
20-plus Pts:	11 (10-1)	12 (11-1)
Double-Figure Reb:	3 (3-0)	7 (7-0)
Double-Doubles:	3 (3-0)	6 (6-0)
3-plus Steals:	0 (0-0)	1 (0-1)
3-plus Blocks:	9 (8-1)	24 (22-2)
3-plus 3-point FGs:	0 (0-0)	3 (3-0)
Scoring Leader:	14 (10-4)	15 (11-4)
Rebound Leader:	5 (4-1)	29 (24-5)
Assist Leader:	2 (1-1)	7 (5-2)

## **HARTSOCK NOTES**

#### Last time out

 Posted a game-high 23 points, including 17 in the second half vs. Iona and had 5 boards, 2 blocks, 1 assist and 1 steal

#### In 2011-12

- Earned a spot on the All-WCC Team
- Has started every game this season but 2 and scored in double figures in all but 4
- WCC Player of the Month (December)
- Posted double-double vs. Gonzaga with 24 points and a career-high 14 rebounds
- Recorded back-to-back double-double games vs. Oregon and Weber State (23 pts/12 reb vs. Oregon and 19 pts/12 reb vs. Weber State)
- Has had 3 or more blocks in 9 games (three with 4 blocks)
- Averages 16.9 points, 5.2 rebounds, 1.6 blocks and 1.5 assists
- 57.1 percent FG shooting and 84.1 percent FT shooting

#### Other

- Parents are David and Leslie Hartsock and has five brothers and one sister
- Wife Kendalyn plays volleyball at BYU
- Served a mission for The Church of Jesus Christ of Latter-day Saints in Salt Lake City
- McDonald's High School All-America nominee at Bartlesville High School

## 2011-12 GAME-BY-GAME

Opponent	Date	GS	Min	FG	FGA	Pct	3FG	FGA	Pct	FT	FTA	Pct	0ff	Def	TR	Avg	PF	F0	Α	T0	Blk	Stl	Pts	Avg
at Utah State	11/11/11	*	36	8	13	.615	0	1	.000	2	2	1.000	1	4	5	5.0	3	0	4	3	1	2	18	18.0
BYU-HAWAII	11/15/11	*	32	4	7	.571	0	1	.000	6	6	1.000	2	7	9	7.0	0	0	5	0	2	2	14	16.0
LONGWOOD	11/18/11	*	30	7	11	.636	1	2	.500	3	6	.500	0	5	5	6.3	0	0	0	0	1	1	18	16.7
PRAIRIE VIEW A&M	11/22/11	*	24	5	9	.556	1	1	1.000	1	2	.500	0	3	3	5.5	2	0	0	1	3	0	12	15.5
vs Nevada	11/25/11	*	33	9	12	.750	2	2	1.000	1	2	.500	0	6	6	5.6	4	0	2	2	1	1	21	16.6
vs Wisconsin	11/26/11	*	39	7	14	.500	0	1	.000	4	4	1.000	3	3	6	5.7	3	0	1	1	4	0	18	16.8
vs Northern Arizona	11/30/11	*	26	4	10	.400	1	3	.333	2	2	1.000	2	2	4	5.4	1	0	2	0	3	2	11	16.0
vs Oregon	12/03/11	*	37	8	14	.571	0	1	.000	7	8	.875	4	8	12	6.3	4	0	2	1	4	0	23	16.9
WEBER STATE	12/07/11	*	30	7	16	.438	0	0	.000	5	6	.833	4	8	12	6.9	1	0	3	2	3	0	19	17.1
at Utah	12/10/11	*	36	6	9	.667	1	2	.500	6	6	1.000	2	5	7	6.9	2	0	1	1	4	0	19	17.3
BAYLOR	12/17/11	*	37	7	14	.500	0	1	.000	1	1	1.000	3	2	5	6.7	2	0	1	1	1	2	15	17.1
BUFFALO	12/20/11	*	18	7	9	.778	0	1	.000	2	3	.667	0	1	1	6.3	3	0	2	0	0	1	16	17.0
UC SANTA BARBARA	12/22/11	*	37	7	11	.636	0	0	.000	7	8	.875	1	4	5	6.2	3	0	1	0	1	0	21	17.3
CS SAN MARCOS	12/27/11	*	28	8	10	.800	0	0	.000	4	5	.800	1	3	4	6.0	0	0	2	1	1	2	20	17.5
at Saint Mary's (CA)	12/29/11	*	37	6	11	.545	0	0	.000	1	2	.500	2	3	5	5.9	3	0	0	3	1	1	13	17.2
SAN DIEGO	12/31/11	*	23	5	11	.455	0	0	.000	5	6	.833	0	3	3	5.8	2	0	0	2	0	1	15	17.1
at Loyola Marymount	01/05/12	*	36	9	12	.750	0	1	.000	3	5	.600	1	6	7	5.8	2	0	1	4	1	1	21	17.3
SAN FRANCISCO	01/07/12	*	30	5	9	.556	0	1	.000	4	4	1.000	0	6	6	5.8	2	0	2	2	1	0	14	17.1
SANTA CLARA	01/14/12	*	33	8	11	.727	1	1	1.000	4	6	.667	2	3	5	5.8	3	0	1	3	0	0	21	17.3
at San Diego	01/16/12	*	29	2	12	.167	1	6	.167	2	2	1.000	0	1	1	5.6	2	0	3	3	1	0	7	16.8
LOYOLA MARYMOUN	T01/19/12	*	37	11	15	.733	0	1	.000	6	7	.857	1	4	5	5.5	4	0	2	1	0	0	28	17.3
at Pepperdine	01/21/12	*	36	8	14	.571	0	1	.000	4	4	1.000	0	3	3	5.4	1	0	1	3	3	1	20	17.5
at Virginia Tech	01/25/12	*	38	7	12	.583	1	1	1.000	7	8	.875	2	5	7	5.5	1	0	1	1	3	2	22	17.7
SAINT MARY'S	01/28/12	*	31	5	9	.556	0	0	.000	5	5	1.000	1	2	3	5.4	3	0	0	3	0	2	15	17.5
GONZAGA	02/02/12	*	35	10	19	.526	0	0	.000	4	5	.800	2	12	14	5.7	3	0	3	1	2	1	24	17.8
at Portland	02/04/12	*	24	0	6	.000	0	0	.000	12	12	1.000	2	2	4	5.7	3	0	0	1	1	1	12	17.6
PEPPERDINE	02/11/12	*	23	3	5	.600	0	0	.000	3	4	.750	1	4	5	5.6	1	0	3	1	3	1	9	17.3
at San Francisco	02/16/12	*	35	7	13	.538	0	0	.000	2	2	1.000	1	1	2	5.5	2	0	1	3	2	0	16	17.2
at Santa Clara	02/18/12	*	34	8	14	.571	0	1	.000	5	7	.714	0	5	5	5.5	2	0	3	1	1	2	21	17.3
at Gonzaga	02/23/12	*	7	0	0	.000	0	0	.000	0	0	.000	0	1	1	5.3	1	0	0	1	0	0	0	16.8
PORTLAND	02/25/12		DNP																					
vs San Diego	03/02/12		27	8	13	.615	0	1	.000	3	4	.750	1	4	5	5.3	0	0	0	0	2	0	19	16.8
vs GONZAGA	03/03/12		30	4	9	.444	0	1	.000	4	5	.800	0	1	1	5.2	1	0	1	2	2	1	12	16.7
vs Iona	3/13/12	*	38	10	14	.714	1	2	.500	2	2	1.000	2	3	5	5.2	2	0	1	2	2	1	23	16.9
Totals		31	1026	210	368	.571	10	33	.303	127	151	.841	41	130	171	5.2	66	0	49	50	54	28	557	16.9

CAREER	SIA	1121	162	(ALL	GAIVIES	))
Year	GP	GS	Min	Avg	FG F	GΑ

Year	GP	GS	Min	Avg	FG	FGA	Pct	3FG	FGA	Pct	FT	FTA	Pct	Off	Def	TR	Avg	PF	FO	Α	TO	Blk	Stl	Pts	Avg
2008-09	27	0	304	11.3	25	43	.581	0	0	.000	16	27	.593	25	38	63	2.3	43	0	7	14	15	6	66	2.4
2009-10	36	30	878	24.4	97	175	.554	1	4	.250	38	44	.864	56	128	184	5.1	78	1	42	21	46	18	233	6.5
2010-11	37	36	1100	29.7	123	247	.498	26	60	.433	48	58	.828	72	148	220	5.9	84	0	59	35	61	21	320	8.6
2011-12	33	31	1026	31.1	210	368	.571	10	33	.303	127	151	.841	41	130	171	5.2	66	0	49	50	54	28	557	16.9
TOTAL	133	97	3308	24.9	455	833	.546	37	97	.381	229	280	.818	194	444	638	4.8	271	1	157	120	176	73	1176	8.8

Year	GP	GS	Min	Avg	FG	FGA	Pct	3FG	FGA	Pct	FT	FTA	Pct	Off	Def	TR	Avg	PF	FO	Α	TO	Blk	Stl	Pts	Avg
2008-09	15	0	162	10.8	10	19	.526	0	0	.000	7	14	.500	15	19	34	2.3	21	0	4	9	7	5	27	1.8
2009-10	16	16	391	24.4	41	82	.500	0	3	.000	21	23	.913	22	56	78	4.9	33	0	18	9	23	6	103	6.4
2010-11	16	16	513	32.1	42	94	.447	12	33	.364	22	26	.846	30	75	105	6.6	43	0	30	15	23	4	118	7.4
2011-12	15	15	450	30.0	87	161	.540	2	12	.167	60	71	.845	13	56	69	4.6	34	0	20	32	16	11	236	15.7
TOTAL	62	47	1516	24.5	180	356	.506	14	48	.292	110	134	.821	80	206	286	4.6	131	0	72	65	69	26	484	7.8



**5 PLAYERS SCORED IN DOUBLE FIGURES** 2/4/12 at Portland, 79-60 W, Davies - 18, Carlino - 13, Hartsock - 12, Cusick - 12, Zylstra - 12

6 PLAYERS SCORED IN DOUBLE FIGURES 12/7/11 vs. Weher State OA COW!

2/7/11 vs. Weber State, 94-66 W, Hartsock - 19, Austin 15, Abouo - 15, Rogers - 15, Zylstra - 15, Davies - 11

NO PLAYERS SCORED IN DOUBLE FIGURES at Air Force, 39-70 L

Vs. Iona Brandon Davies, 18 points, 15 rebounds

TWO PLAYERS RECORD A DOUBLE-DOUBLE
2/23/12 at Gonzaga
Brandon Davies, 23 points, 10 rebounds
Charles Abouo, 10 points, 10 rebounds

TWO DOUBLE-DIGIT REBOUNDERS 2/23/12 at Gonzaga

at Gonzaga Davies, Abouo and Austin - 10 rebounds

SIX PLAYERS HAD 5 OR MORE REBOUNDS
1/1/11 vs. Fresno Pacific, C. Collinsworth-8, Rogers-5, Emery-5, Hartsock-5, Abouo-5, Davies-5

FIVE PLAYERS HAD 6 OR MORE REBOUNDS 11/20/10 vs. Chicago State, Abouc-8, K. Collinsworth-7, Rogers-7, Anderson-6, C. Collinsworth-6, Davies-6

FOUR PLAYERS HAD 9 OR MORE REBOUNDS

vs. Seton Hall, Cummard-12, Plaisted-9 Young-9, Ainge-9

TWO PLAYERS FOULED OUT 2/23/12 vs. Saint Mary's Bradon Davies, Nate Austin

THREE OR MORE PLAYERS FOULED OUT

vs. Wake Forest Chris Miles, Gavin MacGregor, Charles Abouo

A BYU PLAYER RECEIVED A TECHNICAL FOUL 2/23/12 at Gonzaga - Brandon Davies

AN OPPONENT PLAYER RECEIVED A TECHNICAL FOUL 12/29/11 vs. Saint Mary's - Stephen Holt

A BYU COACH RECEIVED A TECHNICAL FOUL 3/8/12 vs. Gonzaga - Dave Rose

AN OPPONENT COACH RECEIVED A TECHNICAL FOUL 12/20/11 vs. Buffalo - Reggie Witherspoon

A BYU PLAYER EJECTED FROM A GAME

vs. Kansas State Travis Hansen (2 technical fouls)

AN OPPONENT PLAYER EJECTED FROM A GAME

vs. Utah - Marshall Henderson (flagrant foul)

A COACH EJECTED FROM THE GAME
11/30/05 vs. Lamar (at Delta Center)
Lamar coach Billy Tubbs (2 tech. fouls)

AT LEAST TWO PLAYERS SCORED 20+ POINTS

vs. Portland, Davies 25, Zvlstra 20

THREE PLAYERS SCORED 20+ POINTS
1/14/12 vs. Santa Clara, Davies 23, Carlino 21, Hartsock 21

FOUR PLAYERS SCORED 20+ POINTS
1/13/79 vs. UNM, D. Ainge-27, Scott Runia-25, Devin Durrant-20, Alan Taylor-20

TWO PLAYERS SCORED 25+ POINTS 3/18/10 vs. Florida-NCAA 1st Round Jimmer Fredette 37, Michael Loyd, Jr. 26

A PLAYER SCORED 30+ POINTS 2/16/12 at San Francisco, Matt Carlino, 30

A PLAYER ATTEMPTED 20 OR MORE FIELD GOALS 2/23/12 at Gonzaga, Matt Carlino, 23

A PLAYER WITH 5 OR MORE STEALS 2/23/12 at Gonzaga, Brandon Davies, 6

A PLAYER HAD DOUBLE-DIGIT ASSISTS 12/20/11 vs. Buffalo, Matt Carlino, 11

A PLAYER MADE DOUBLE-DIGIT FREE THROWS at Pepperdine, Brandon Davies (15-18)

A PLAYER 100% AT FT LINE (MIN. 8 ATTS) 2/4/12 at Portland, Noah Hartsock (12-12)

A PLAYER 100% FROM FLOOR (MIN. 5 ATTS) 1/7/12 vs. San Francisco, Brock Zylstra (8-8)

A PLAYER 100% ON TREYS (MIN. 3 ATTS) 1/7/12 vs. San Francisco, Brock Zylstra (6-6)

DID NOT MAKE A THREE 11/22/96 vs. CS Fullerton (0-9)

LAST TIME OPPONENT DID NOT MAKE A TREY 2/2/08 at Wyoming (0-15)

BYU HAD SIX OR FEWER TURNOVERS 1/11/11 at Utah, 5

**BYU COMMITTED 25-PLUS TURNOVERS** 12/15/07 vs. Pepperdine, 86-67 W (29)

BYU COMMITTED 11 OR LESS TEAM FOULS IN A GAME

**BYU SCORED 90 POINTS** 

vs. Santa Clara, 95-78 W

BYU SCORED 100 POINTS 3/5/11 vs. Wyoming, 102-78 W

BYU SCORED 110 POINTS 12/22/09 vs. Nevada 110-104 W

BYU SCORED LESS THAN 50 POINTS IN A GAME 1/15/08 at UNLV 41-70 L

HELD OPPONENT TO LESS THAN 50 POINTS IN A GAME 12/10/11 at Utah  $61-42~\mathrm{W}$ 

BYU SCORED LESS THAN 40 POINTS IN A GAME 2/21/05 at Air Force 39-70 L

HELD OPPONENT TO LESS THAN 40 POINTS IN A GAME 11/23/10 vs. Mississippi Valley State 83-36 W

**SHOT 60% FG** 3/6/10 at TCU, (.623), 38-61

**OPPONENT SHOT 60% FG** 12/22/05 at Utah State, (.600), 36-60

**SHOT 70% FG IN A HALF** 3/6/10 at TCU, (.720), 18-25

DID NOT MISS A 2-POINT ATTEMPT IN A HALF 2/23/04 vs. Air Force, 13-13 inside the arc, (14-17, .824 overall)

**SHOT LESS THAN 30% FG** 2/21/05 at Air Force, (.280), 14-50

**SHOT 100% FT** 11/26/11 vs. Wisconsin (11-11)

**SHOT 90% FT (AT LEAST 10 ATTEMPTS)** 11/30/11 vs. Northern Arizona, (.900), 9-10

**SHOT LESS THAN 50% FT** 11/20/08 vs. North Florida, (.400), 4-10

**SHOT 60% THREE-POINTERS** 1/7/12 vs. San Francisco, (.632), 12-19

SHOT 70% THREE-POINTERS vs. New Mexico, (.813), 13-16

OPPONENT SCORED LESS THAN 20 POINTS IN 1ST HALF 12/10/11 at Utah, 17 (25-17, 61-42 W)

**OPPONENT SCORED LESS THAN 20 POINTS IN 2ND HALF** 3/13/12 vs. lona, 17 (38-17, 78-72 W)

BYU SCORED LESS THAN 20 POINTS IN THE FIRST HALF 2/21/05 at Air Force, 13 (BYU trailed 13-37)

BYU SCORED LESS THAN 20 POINTS IN THE 2ND HALF

**OPPONENT SCORED 50 OR MORE POINTS IN A HALF** 3/13/12 vs. lona, 55 (first half)

BYU SCORED 50 OR MORE POINTS IN FIRST HALF 1/11/11 at Utah, 53

BYU SCORED 50 OR MORE POINTS IN SECOND HALF 1/14/12 vs. Santa Clara, 50 (second half)

BYU SCORED 60 OR MORE POINTS IN FIRST HALF

11/20/10 vs. Chicago State, 60

BYU SCORED 60 OR MORE POINTS IN SECOND HALF 12/22/09 vs. Nevada, 64

WON BY 50 OR MORE POINTS (LARGEST MARGIN EVER) 12/22/06 vs. W. Oregon (62) 102-40

WON BY 50 OR MORE POINTS 11/23/10 vs. Mississippi Valley State (50) 86-36

WON BY 40 OR MORE POINTS 11/23/10 vs. Mississippi Valley State (50) 86-36

vs. San Francisco (25) 81-56

**WON BY 30 OR MORE POINTS** 2/11/12 vs. Pepperdine (38) 86-48

WON BY 25 OR MORE POINTS

LOST BY 35-PLUS POINTS

11/22/04 vs. North Carolina (36) 86-50

**LOST BY 30-PLUS POINTS** 2/21/05 at Air Force (31) 39-70

LOST BY 25-PLUS POINTS 1/15/08 at UNLV (29) 70-41

PLAYED AN OVERTIME GAME 3/24/11 vs. Florida, 74-83 (OT)

WON IN SINGLE OVERTIME 2/26/08 at New Mexico, 70-69

LOST IN OVERTIME

vs. Florida, 74-83 (OT) PLAYED A DOUBLE OT GAME

vs. South Florida, 77-75 (20T)

PLAYED A TRIPLE OT GAME 2/28/98 at UTEP 76-75 W 30T

WON 15 STRAIGHT GAMES 2009-10 (15)

WON 10 STRAIGHT GAMES 2010-11 (10)

LOST 3 STRAIGHT GAMES

2004-05 (three times)
last time - @ New Mexico, @ Air Force, @ Utah

LOST 4 STRAIGHT GAMES 2004-05 @ New Mexico, @ Air Force, @ Utah, UNLV

LOST 5 STRAIGHT

2004-05 @ UNM, @ AFA, @ Utah, UNLV, vs. UNM (at MWC)

LOST 9 STRAIGHT 1997-98

LOST 10 STRAIGHT GAMES 1996-97 (21) - school record

PLAYED AN NCAA TOURNAMENT GAME 3/13/12 vs. Iona-NCAA 1st Round, 78-72

WON AN NCAA TOURNAMENT GAME

vs. Iona-NCAA 1st Round, 78-72

 WON TWO
 NCAA TOURNAMENT GAMES

 1980-81
 Princeton 60-51, UCLA 78-55, Notre Dame

 51-50, then lost to Virginia 60-74

 2010-11
 Wofford 74-66, Gonzaga 89-67

WON THREE NCAA TOURNAMENT GAMES

Princeton 60-51, UCLA 78-55, Notre Dame 51-50, then lost to Virginia 60-74

WON FOUR NCAA TOURNAMENT GAMES

PLAYED IN THE NIT 3/15/06 at Houston 67-77 L

WON AN NIT GAME 3/14/02 vs. UC Irvine 78-55 W

WON TWO NIT GAMES

1999-00 Bowling Green 81-54, So. Illinois 82-57 Then lost to Notre Dame in quarterfinals

WON THREE NIT GAMES

1965-66 NIT CHAMPIONS 1950-51 NIT CHAMPIONS

WON CONFERENCE TOURNEY

WON CONFERENCE REGULAR SEASON

vs. Gonzaga (24/RV), 83-73

WON CONFERENCE REGULAR SEASON OUTRIGHT 2007-08

DEFEATED A RANKED TEAM 2/2/12 vs. Gonzaga (24/RV), 83-73

DEFEATED A RANKED TEAM AT HOME

**DEFEATED A RANKED TEAM ON THE ROAD** 2/26/11 at SDSU (6/4), 80-67

WAS RANKED IN THE TOP 25 AP POLL 3/14/11 Ranked 10th

WAS RANKED IN THE TOP 25 COACHES POLL

FINISHED SEASON RANKED IN THE TOP 25 POLLS 2010-11 10th (AP), 13th (Coaches)

LOTT IL DIO DAOREIDALL		BOX GOOTIEG
Official Basketball Box Score Game Totals Final Statistics Brigham Young vs Utah State 11/11/11 7:05 p.m. at Dec Gien Smith Spectrum Brigham Young 62 • 0-1	Official Basketball Box Score Game Totals Final Statistics Prairie View ABM vs BYU 11/22/11 7:05 pm at Provo, Utah, Marriott Center Prairie View ABM S1 * 2 - 23, 0-0	Official Basketball Box Score Game Totals Final Statistics Brigham Young vs Northern Arizona 11/39/117-05 p.m. at time's Toyota Center Brigham Young 87 * 5-2
Total 3-Ptr Rebounds Rebounds Rebounds Rebounds Rebounds Resource	Total 3-7FV	Total 3-Pep
Payer	BYU 90 • 3-1, 0-0   Total 3-Ptr   Rebounds	Separate
Attendence: 10270    Score by periods	Officials: Michael Egyers, 4F Metchu, Coben Lopez Technical Roise: A Prince Verw AMA-BELCOTTEN; 8TU-2*LSTRA, Brock.    Secure by periode	Attendance: 215  Lumberjack Clastic (Prescott, Art.)  Score by periods  Sore by period by Sore by So
Official Basketball Box Score Game Totals Final Statistics BYU-Hawaii ve BYU 11/15/117:05 pm at Provo, Utah, Marriott Center BYU-Hawaii S2 • 0-1	Official Basketball Box Score — Game Totals — Final Statistics Nevada Wolf Pack vs BYU Cougars 11-25-11 5:00 pm at Sears Centre Hoffman Estates, IL Nevada Wolf Pack SS * 3-3	Official Basketball Box Score Game Totals Final Statistics Oregon vs BYU 12/03/11 3:05 pm at EnergySolutions Arena, Salt Lake City Oregon 65 • 4-2, 0-0
Total 3-Pt   Rebounds   Section	Total 3-Pt Rebounds  ### Player    10   Nyeko, Patrick   0-0   0-0   0-0   0-1   1   0   0   1   2   0   1	Total   3-Ptr   Rebounds   Rebo
Pilyer	Fig.	### Player   FG-FCA FF-FCA  OFF   PA TO BIK SIJ   Min
Technical fouls: BYL-Howel-Hone, BYL-Hone.  Attendance: 13	2011 OHCAGO INVITATIONAL CHALLENGE-GAME 3	Score by periods   1st   2nd   Total
Official Baskethall Box Score Game Totals Final Statistics Longwood vs BYU 11/18/11 7:05 pm at Provo, Utah, Marriott Center Longwood 60 • 1-3	Official Basketball Box Score — Game Totals — Final Statistics Wisconsin vs BYU Cougars 11/26/11 7:00 pm at Hoffman Estates, Ill., Sears Centre Wisconsin 73 8 6-0	Official Basketball Box Score Game Totals Final Statistics Weber State vs BYU 12/07/11 7:05 pm at Provo, Utah, Marriott Center
Total 3-Ptr Resbounds  sr Player  Total 3-Ptr Resbounds  FF-FCA[FG-FGA]  01 Bowman, Jeremiah * 3-8 0-1 0-0 0 1 1 2 6 7 77 A TO Bik St0 Min  20 Washington, Maritz * 2-5 1-4 2-2 0 0 0 1 1 2 6 3 3 0 0 2 7  21 Washington, Maritz * 1-25 1-4 2-2 0 0 0 1 1 7 4 0 0 1 1 2 1  22 Garter, Antwan * 8-12 2-3 0-0 0 4 4 2 18 2 3 2 0 35  23 Neil, Durani Jan  23 Taylor, Anthony  24 0-0 0 0 0 0 0 0 0 0 0 0 0 0 0 0 0 1 5  25 Shoelly, Stephen  26 0-0 0 0 0 0 0 0 0 0 0 0 0 0 0 0 0 0 1 5  27 Garey, Tristan  27 Jan Robinson, David  28 Parker, Mark  29 2-2 2-2 0 0 0 0 0 0 0 0 1 5 0 0 0 0 1 3  28 Parker, Mark  29 2-2 2-2 0 0 0 0 0 0 0 0 0 0 0 0 0 0 0 0	Total 3-Ptr   Rebounds   Ref   Rebounds   Ref   Rebounds   Ref	Weber State 66 • 5-2, 0-0   Total   3-Ptr   Rebounds   Ft - Ft
Total 3-Ptr   Rebounds   Total 3-Ptr   Tota	Total 3-Per   Review	Fig. Player
Officials: Daryl Gellmas, Mark Cook, Jeffrey Kork Technical foolist Longwood-Norm. BVI Norm. Attendance: 10173    Score by periods	Aftendance: 264  Aftend	Secretary   Secr



Official Basketball Box Score — Game Totals — Final Statistics BYU vs Utah 12/10/11 12:00 pm at Salt Lake City, UT (Huntsman Center) BYU 61 = 8-2	Official Basketball Box Score Game Totals Final Statistics UC Santa Barbara vs BYU 12/22/11 7:05 pm at Provo, Utah, Marriott Center UC Santa Barbara 75 • 5-5, 0-0	Official Basketball Box Score Game Totals Final Statistics San Diego vs BYU 12/31/114:05 Pm at Provo, Utah, Marriott Center San Diego 52 e 5-8, 0-1
Total   3-Ptr   Rebounds   Rebo	Total 3-Ptr   Rebounds   Reboun	Total 3-PEP   Resources   Total 3-PEP   Re
Factor   F	Total 3-Ptr   Rebounds   Reboun	Total 3-Ptp
Lat FG = 87 Znd-00:59, UU Znd-00:12. Score Sed = 1 time. Largest lead = 87 by 22 Znd-00:59, UU by 4 Lst-17:33. Lead changed = 2 times.	Secret by periods   1st   Zand   Total	San Dilego 24 28 52 Points Palet 7/0 Clared Break Berch 1970 34 54 88 BF 1970 1970 1970 1970 1970 1970 1970 1970
Official Basketball Box Score Game Totals Final Statistics Baylor vs BYU 12/17/11 12:05 pm at Provo, Utah, Marriott Center Baylor 86 • 9-0, 0-0	Official Basketball Box Score Game Totals Final Statistics Cal State San Marcos vs BYU 12/27/11 7:05 pm at Provo, Utah, Marriott Center Cal State San Marcos 51 6 6-8	Official Basketball Box Score Game Totals Final Statistics BYU vs Loyola Marymount 01/05/12 6:00 p.m. at Los Angeles, CA (Gersten Pavilion) BYU 73 • 13-4, 2-1 WCC
Total   3-Ptr   Rebounds   Rebo	Total   3-Ptr   Rebounds   Rebo	Total 3-Ptr   Rebounds   February   Total 3-Ptr   Rebounds   February   Total 3-Ptr   Rebounds   February
Total   3-PrV   Rebounds   Rebo	Total 3-Ptr   Rebounds   Total 3-Ptr   Total 3	## Player
Score by periods   1st   3mt   Total	Attendance: 13007   Score by periods   1st   2std   Total	Second by periods   Let   Zeld   Total
Official Basketball Box Score — Game Totals — Final Statistics Buffalo ve BYU 12/20/117:05 pm at Provo, Utah, Marriott Center Buffalo 78 e 6-2, 0-0	Largest lead - CSSM hore, BY by 28 2nd 04:13.  Official Basketball Box Score Game Totals Final Statistics BYU vs Saint Mary's (CA) 12/29/11 8:00 PM at Moraga, Calif. (McKeon Pavillon) BYU 82 e 11-4	Official Basketball Box Score Game Totals Final Statistics San Francisco vs BYU 01/07/12 4:05 pm at Provo, Utah, Marriott Center San Francisco 56 • 10-7.0-3
Total   3-Ptr   Rebounds   Rebo	Total 3-Ptr   Rebounds   Reboun	Total 3-PF  Rebounds   Response   Response
BYU 93 • 8-3, 0-0  Total 3-Ptr Rebounds  ### Player    FG-FCA FG-FCA  FT-FTA    FT-FTA	2   Player	Total 3-PF  Rebounds   Response   Response
Attendance: 9632    Score by periods	Attendance: 3500    Score by seriods   Int.   Zud   Total     DITU   43 3 99   82     But   43 3 99   82     Sum there's (2A)   53 45   98     Samt there's (2A)   53 45   98     Samt there's (2A)   53 45   98     Samt there's (2A)   54 5   98     Samt there's (2A)   54 5   98     Socre the distinct of the same than the sam	Attendance: 14823



Official Basketball Box Score Game Totals Final Statistics Santa Clara vs BYU 01/14/12 6:05 pm at Provo, Utah, Marriott Center Santa Clara 78 - 8-9, 0-4	Official Basketball Box Score — Game Totals — Final Statistics Brigham Young vs Pepperdine 01/21/12 5:05 p.m. at Malibu, Calif. (Firestone Fieldhouse) Brigham Young 77 = 17-5, 6-2 WCC	Official Basketball Box Score Game Totals Final Statistics Gonzaga vs BYU 02/02/12 9:05 pm at Provo, Utah, Marriott Center Gonzaga 73 = 17-4, 7-2
## Player   Total 3-Ptr   Total 5-Ptr   Tota	Total   3-Ptr   Febounds   Febo	Total 3 - Park   Rebounds   Total 3 - Park   Rebounds
Total 3-Pt	41 DARBY, Taylor f 10-18 0-0 1-1 3 5 8 4 21 1 1 1 0 35 4 MOORE, Corbin c 6-10 1-2 1-2 1 6 7 3 14 2 0 0 0 35 1 1 1 1 1 1 1 1 1 1 1 1 1 1 1 1 1 1	BYU 83 • 19-6, 7-3   Total 3-Pt   Rebounds
Officials: Risk Bastell, Randy Burkhart, Mile Peterson   Technical Foots Series Clare-Novae, Birl-Novae,   Account Clare   Account Clare-Novae, Birl-Novae,   Account Clare   Account Clare-Novae, Birl-Novae,   Account Clare   Account Cla	Secons by periods   1st   2nd   Total	Officials: Dick Certmell, Rick Batzell, Jimmy Casas  Transport Control of Con
Official Baskethall Box Score Game Totals Final Statistics BYU vs San Diego 01/16/12 7:05pm at San Diego, CA (Jenny Craig Pavilion) BYU 82 - 16-4 (5-1 WCC)	Official Baskethall Box Score Game Totals Final Statistics BYU vs Virginia Tech 01/25/12 7:00 PM at Cassell Coliseum, Blacksburg, Va. BYU 70 • 18-5	Official Basketball Box Score Game Totals Final Statistics BYU vs Portland 02/04/12 7:00 PM at Portland, Ore. (Chiles Center) BYU 79 * 20-6, 8-3 WCC
Total   3-Per   3-Pe	Total 3-Ptr   Rebounds   Reboun	Total 3-Ptr
San Diego 63 • 6-11 (1-4 WCC)   Far Player	Fig. Player	Te-Frod   Te-F
Attendance: 3044    Score by perfode   Set   2nd   Tobs      107   37   45   82     108   208   208   208     108   208   208   208     108   208   208   208     108   208   208     108   208   208     108   208   208     108   208   208     108   208   208     108   208   208     108   208   208     108   208   208     108   208   208     108   208   208     108   208   208     108   208     108   208     108   208     108   208     108   208     108   208     108   208     108   208     108   208     108   208     108   208     108   208     108   208     108   208     108   208     108   208     208     208   208     208     208   208     20	Last ET - BY 2nd 60/26, VT 2nd 60/10. Score Sed - 10 Smes. Largest lead - BY by 12 1st 10-s8, VT by 6 2nd -11:14. Lead changed - 6 times.	Secret by periods   1st 2sed   Total
Official Basketball Box Score Game Totals Final Statistics Loyola Marymount vs BYU 01/19/12 6:35 pm at Provo, Utah, Marriott Center Loyola Marymount 82 e 11-8, 4-2	Official Basketball Box Score Game Totals Final Statistics Saint Mary's vs BYU 01/28/12 7:05 pm at Provo, Utah, Marriott Center Saint Mary's 80 e 2:1-2, 10-0	Official Basketball Box Score Game Totals Final Statistics Pepperdine vs BYU 02/11/12 4:05 pm at Provo, Utah, Marriott Center Pepperdine 8 8 17, 2-12
Total 3-Per Rebounds   ### Rebounds    ### Rebounds   ### Rebounds   ### Rebounds   ### Rebounds    ### Rebounds	Total   3-Ptr   Recounds   Reco	Total 3-Ptr   Rebounds   Research   Resear
Total 3-Pty Rebounds  ### Rebounds  #### Rebounds  ##### Rebounds  ##### Rebounds  ##### Rebounds  ##### Rebounds  ###### Rebounds  ###### Rebounds  ###### Rebounds  ###### Rebounds  ###################################	Total   3-Pt   Recounds   Total   3-Pt   Recounds   Total   3-Pt   Recounds   Total   T	Total   3-Ptr   Rebounds   1   1   2   3   2   2   2   2   2   2   2   2
Score by periods		Score by periods



LOTT IL DIO DAGREIDALE	
Official Basketball Box Score Game Totals Final Statistics BYU vs San Francisco	Official Basketball Box Score Game Totals Final Statistics Portland vs BYU
02/16/12 7:00 PM at San Francisco, CA; War Memorial Gym	02/25/12 4:05 pm at Provo, Utah, Marriott Center
BYU 85 • 22-6,10-3 WCC  Total 3-Ptr Rebounds  ## Player   FG-FGA FG-FGA FT-FTA Off Def Tot  PF TP  A TO BIK Stil Min	Portland 66 • 6-23, 3-13  Total 3-Ptr Rebounds  ## Plaver   FG-FGA FG-FGA FT-FTA Off Def Tot  PF TP  A TO BIK St  Min
sx         Player         FG-FGA         FG-FGA         FT-FTA         Off Def Tot         FF         TP         A         TO         Blk         Stl         Min           00         DAVIES, Brandon         *         3-7         0-0         0-0         0         5         5         4         6         2         2         2         1         21           01         ABOUO, Charles         *         6-11         3-6         0-0         2         4         6         2         1         3-1         3-4	## Player   FG-FGA   FG-FGA   FT-FTA   Off Def Tot,   PF   TP   A TO Blk Stl   Min   TO BAILEY, Kevin   1-4   0-2   0-0   0 3 3 4 2   0 3 0 0 17   0 3 RILEY, Tanner   6-12   4-9   0-0   0 2 2   5   16   1 1 1 0   25
10 CARLINO, Matt * 13-19 4-7 0-1 0 4 4 1 30 3 3 0 4 37 20 WINDER, Anson * 3-5 0-0 2-2 0 6 6 2 8 2 1 0 1 22	12 VAN DER MARS Thoma #   2-6   0-0   0-1   2 1 4   2 6   0 1 0 0 10
34 HARTSOCK, Noah * 7-13 0-0 2-2 1 1 2 2 16 1 3 2 0 35 02 CUSICK, Craig 0-2 0-1 1-2 0 0 0 1 1 2 0 0 1 13	35 CARR, David * 0-8 0-3 0-0 0 1 1 2 0 2 1 0 1 25 05 BAILEY, John 1-2 0-0 0-0 1 4 5 0 2 3 1 0 1 9
13 ZYLSTRA, Brock   1-5   0-3   1-2   1 3 4 0 3 1 1 0 1 18	15 RODGERS, Derrick   1-1   0-0   1-2   0 0 0   0 3   2 0 0 0   8
33 AUSTIN, Nate Team 3-4 0-0 0-0 1 2 3 5 6 0 0 1 1 1 8 Team 2 0 2 1 7 25 10 200	22 CASON, Dorian 3-4 0-1 0-1 1 0 1 5 6 1 1 0 1 17 33 MITROVIC, Nemanja 1-5 0-2 0-0 1 3 4 1 2 2 3 0 1 21 Team 3 1 4
FG % 1st Half: 20-35 57.1% 2nd half: 16-32 50.0% Game: 36-67 53.7% Deadball	Totals 27-62 7-23 5-9 12 26 38 28 66 17 17 1 4 200
3FG % 1st Half: 6-10 60.0% 2nd half: 1-7 14.3% Game: 7-17 41.2% Rebounds FT % 1st Half: 3-5 60.0% 2nd half: 3-4 75.0% Game: 6-9 66.7% 2	FG % 1st Half: 13-33 39.4% Znd half: 14-29 48.3% Garne: 27-62 43.5% Daadball 3FG % 1st Half: 3-11 27.3% Znd half: 4-12 33.3% Garne: 7-23 30.4% Rabounds FT % 1st Half: 0-2 0.0% Znd half: 5-7 71.4% Garne: 5-9 55.6% I
Total 3-Ptr Rebounds  ### Player   FG-FGA FG-FGA FT-FTA Off Def Tot   PF TP   A TO Blk Stl   Min	BYU 76 • 24-7, 12-4  Total 3-Ptr Rebounds
os WILLIAMS, Michael * 2-10   1-6   0-4   0   1   1   0   5   1   1   0   0   26   13   GREEN, Rashad   * 5-14   1-4   1-1   2   5   7   4   12   1   3   0   1   34	## Player   FG-FGA FG-FGA FT-FTA Off Def Tot   FF   TP   A TO BIK Stl   Min   TO DAVIES, Brandon   # 10-13   0-0   5-7   1   1   2   2   25   2   4   0   1   37
22 BLACKWELL, Perris * 9-11 0-0 0-3 5 6 11 3 18 1 5 0 1 34 32 CALOJARO, Angelo * 7-13 3-8 6-6 1 5 6 1 23 5 1 2 2 38 45 DOOLIN, Cody * 6-11 4-8 0-0 1 5 6 1 16 7 2 0 0 35	01 ABOUO, Charles * 5-11 1-4 5-8 2 6 8 1 16 1 1 0 2 32 10 CARLINO, Matt * 3-8 0-2 2-4 0 3 3 1 8 8 2 0 0 3 3 2 2 0 WINDER, Anson * 0-2 0-1 2-2 0 3 3 2 2 0 1 0 1 26
02 JOHNSON, Avery 0-1 0-1 0-0 0 0 0 2 0 1 0 0 0 7	33 AUSTIN, Nate * 1-2 0-0 0-0 1 1 2 3 2 0 1 1 0 16 02 CUSICK, Craig 0-4 0-2 3-4 1 3 4 1 3 1 1 0 1 17
31 HOFFMANN, Gavin 0-1 0-1 0-0 0 0 0 0 0 0 0 1	12 SHARP, Josh 0-0 0-0 0-0 0 0 0 0 0 0 0 0 1 13 ZYLSTRA, Brock 6-12 4-8 4-6 3 6 9 0 20 1 1 0 1 37
Team 4 1 5 7 10-32 8-15 17 25 42 11 84 17 14 4 5 200	14 MARTINEAU, Nick 0-0 0-0 0-0 0 0 0 1 1 0 0 0 0 0 1 1 2 4 HARRISON, Damarcus 0-0 0-0 0-0 0 0 0 0 0 0 0 0 0 1 1 2 4 HARRISON, Damarcus 0-0 0-0 0-0 0 0 0 0 0 0 0 0 0 1 1 2 4 4 4 4 4 4 4 4 4 4 4 4 4 4 4 4 4
FG % 1st Half: 17-30 56.7% 2nd half: 16-40 40.0% Game: 33-70 47.1% Deadball 3FG % 1st Half: 6-1 42.9% 2nd half: 41-8 22.2% Game: 10-32 31.3% Rebounds FT % 1st Half: 6-7 57.1% 2nd half: 4-8 50.0% Game: 8-15 53.3% 2	Totals 25-52 5-17 21-31 8 26 34 11 76 13 11 1 6 200
Officials: Dick Cartmell, Tony Padilla, Deron White fechnical fouls: 8TU-None. San Francisco-None. kttendance: 2875	FG % 1st Half: 15-32 46.9% 2nd half: 10-20 50.0% Game: 25-52 48.1% Deadball 3FG % 1st Half: 4-12 33.3% 2nd half: 1-5 20.0% Game: 5-17 29.4% Rebounds FT % 1st Half: 8-12 66.7% 2nd half: 13-19 68.4% Game: 21-31 67.7% 3
Score by periods 1st 2nd Total In Off 2nd Sart	Officials: Tom Wood, Mike Peterson, Milt Stowe Technical fouls: Portland-None, BVI-None
Secretary   Secr	Attendance: 22700 Marriott Center sellout.
Last FG - BY 2nd-00:21, USF 2nd-00:47. Score tied - 0 times.  Largest lead - BY by 11 1st-12:11, USF by 1 2nd-00:47. Lead changed - 2 times.	Score by periods   1st   2nd   Total
	BYU
	Largest lead - POR None, BY by 17 2nd-18:10. Lead changed - 0 times.
Official Basketball Box Score Game Totals Final Statistics Brigham Young vs Santa Clara	Official Basketball Box Score Game Totals Final Statistics San Diego vs BYU
Brigham Young 82 • 23-6, 11-3	03/02/12 8:30pm at Zappos.com WCC Championships
Total 3-Ptr Rebounds ## Player   FG-FGA FG-FGA FT-FTA Off Def Tot  PF TP  A TO BIK Stil Min	San Diego 68 • 13-18   Total 3-Ptr Rebounds   ## Player   FG-FGA   FG-FGA   FT-FTA   Off Def Tot  PF TP   A TO BIK Stil Min.
00 DAVIES, Brandon	00 ANDERSON,Christopher * 6-9 1-2 1-1 2 4 6 0 14 6 2 0 4 34 01 DEE, Johnny * 3-11 2-7 1-2 0 0 0 2 9 1 1 0 0 29
1st HARTSOCK, Noah     f     8-14     0-1     5-7     0     5     5     2     21     3     1     1     2     34       O GARLINO, Matt     g     1-4     0-1     0-0     1     2     3     2     2     7     2     0     2     22       20     WINDER, Anson     g     3-8     1-4     0-0     0     0     0     2     7     2     1     0     1     4       2     USICK, Craig     0-1     0-1     0-1     0-1     1     1     1     0     1     1     1     1     1     1     1     1	25 FAJEMISIN, Simi * 0-0 0-0 1-2 0 2 2 4 1 0 2 0 1 14 32 RANCIFER, Ken * 1-5 0-2 0-0 0 0 0 1 2 1 1 1 0 25
02 CUSICK, Craig	ns NORRIS Darian   2-5   1-3   0-0   0 1 1 1 1 5 0 2 0 2 24
14 MARTINEAU, Nick   0-0   0-0   0 0 0 0 0 0 0 0 0 1	20 MILES, Cameron 1-2 0-0 0-0 0 1 1 0 2 3 1 0 0 10 31 SINIS, Johnson 4-6 0-0 1-3 1 5 6 4 13 1 5 0 0 2 3 34 MANRESA, Chris 6-6 0-0 1-3 1 5 6 4 13 1 5 0 0 2 3
Team 1 1 1 2	Team 2 1 3 0 10-16 7 23 30 16 68 14 18 1 7 200
Totals   31-53   3-12   17-22   5 25 30   21   82   23 13   4   7   200   FG % 1st Half: 13-22   59.1%   2nd half: 18-31   58.1%   Game: 31-53   58.5%   Deadball	FG % 1st Half: 13-26 50.0% 2nd half: 13-29 44.8% Game: 26-55 47.3% Deadball 3FG % 1st Half: 1-9 11.1% 2nd half: 5-14 35.7% Game: 6-23 26.1% Rebounds FT % 1st Half: 7-10 70.0% 2nd half: 3-6 50.0% Game: 10-16 62.5% 3
3FG % 1st Half: 2-7 28.6% 2nd half: 1-5 20.0% Game: 3-12 25.0% Rebounds FT % 1st Half: 6-8 75.0% 2nd half: 11-14 78.6% Game: 17-22 77.3% 3	BYU 73 ◆ 25-7
Santa Clara 67 • 8-19, 0-14 WCC  Total 3-Ptr Rebounds  ≠ Player   FG-FGA   FG-FGA   FT-FTA   Off Def Tot   PF TP   A TO BIK Sti   Min_	## Player   Total 3-Ptr Rebounds   ## Repounds   ## Repoun
### Player   FG-FGA FG-FGA FT-FTA   Off Def Tot   PF   TP   A TO Blk Stl   Min   TG   TG   TG   TG   TG   TG   TG   T	oo DAVIES, Brandon * 6-9 1-1 3-8 0 5 5 4 16 1 1 0 1 25 1 ABOUO, Charles * 4-4 1-1 2-2 3 4 7 4 11 1 2 1 0 25 10 CARLINO, Matt * 3-9 2-4 0-0 0 1 1 4 8 7 9 1 1 29
25 McARTHUR, John c   1-3   0-0   0-0   2 3 5 3 2 0 0 0 0 14 10 ROOUEMORE, Evan g   2-10   1-4   1-2 0 1 1 1 6 6 2 0 1 34	13 ZYLSTRA, Brock * 5-8 2-3 0-0 0 6 6 2 12 2 1 1 4 35 20 WINDER, Anson * 1-5 1-4 0-0 0 2 2 1 3 0 2 0 2 20
20 JOHNSON, Denzel g 0-5 0-3 2-2 0 1 1 0 2 1 2 0 0 22 03 CLARK, Brandon 7-12 3-6 2-2 0 2 2 0 19 2 2 0 1 29 0-PERRICONE, Kyle 0-0 0-0 0-0 0 0 0 0 0 0 0 1	02 CUSICK, Craig 1-2 0-1 0-0 0 2 2 0 0 2 3 2 0 1 24 125 SHARP, Josh 0-1 0-0 0-0 0 0 0 0 0 0 0 0 0 0 1 1 24 121 ROGERS, Stephen 0-0 0-0 0-0 0 0 0 0 0 0 0 0 0 0 0 1
05 AKWENUKE, Jordan 0-0 0-0 1-2 2 1 3 4 1 0 2 0 0 10 24 CLARKE, Julian 0-0 0-0 0-0 0 0 0 0 0 0 0 1	33 AUSTIN, Nate 1-2 0-0 0-0 1 1 2 2 2 3 3 0 0 1 1 3 3 4 HARTSOCK, Noah 8-13 0-1 3-4 1 4 5 0 19 0 0 2 0 27
33 BACH, Phillip 1-1 0-0 0-0 0 0 0 0 2 0 0 0 0 1 3 5 GARRETT, Robert 0-0 0-0 0-2 0 2 2 2 0 0 1 1 0 4 4 4 ATANGA, Yannick 0-2 0-0 2-2 1 2 3 2 2 0 1 1 0 21	Team         1         0         1         7         1
Team   1 1 2   Totals   23-56   5-17   16-24   11 19 30   18 67   10 14 2 3   200	FG % 1st Half: 14-28 50.0% 2nd half: 15-25 60.0% Game: 29-53 54.7% Deadball 3FG % 1st Half: 4-9 44.4% 2nd half: 3-6 50.0% Game: 7-15 46.7% Rebounds FT % 1st Half: 2-2 10.00. 2nd half: 6-12 50.0% Game: 8-14 57.1% 1
FG % 1st Half: 12-26 46.2% 2nd half: 11-30 36.7% Game: 23-56 41.1% Deadball 3RG % 1st Half: 3-9 33.3% 2nd half: 2-8 25.0% Game: 5-17 29.4% Rebounds FT % 1st Half: 4-8 50.0% 2nd half: 12-16 75.0% Game: 16-24 66.7% 5	Officials: Scott Harris, Sam Haddad, Mike Peterson Technical fouls: San Diego-None. BYU-None.
Officials: Brett Nansel, Donald Harris, Marc Beasley Technical fouls: Brigham Young-None. Santa Clara-None.	Attendance: 5037
Attendance: 4700	Score by periods   1st 2nd   Total   In 0ff 2nd Faat   San Diego   34   34   68   BYU   34   39   73   BY 24   64   2 23   BY 24   64   2 25   BY 24   64   2 25   BY 24   64   2 25   BY 24   65   65   65   65   65   65   65   6
Santa Clara 31 36 67 SCU 16 13 10 0 24	Last FG - USD 2nd-01:40, BY 2nd-05:38. Score tied - 5 times.  Largest lead - USD by 2 2nd-19:51, BY by 9 2nd-05:38. Lead changed - 4 times.
Last FG - BY 2nd-01:46, SCU 2nd-00:24. Score tied - 1 time. Largest lead - BY by 19 2nd-02:43, SCU by 3 1st-15:05. Lead changed - 4 times.	
Official Basketball Box Score Game Totals Final Statistics	Official Basketball Box Score Game Totals Final Statistics
BYU COUGARS vs GONZAGA BULLDOGS 02/23/12 8:00 pm at McCARTHEY ATHLETIC CENTER - SPOKANE, WA	BYU COUGARS vs GONZAGA BULLDOGS 03/03/12 8:30pm at LAV VEGAS, NV - ORLEANS ARENA
BYU COUGARS 63 • 23-7, 11-4 Total 3-Ptr Rebounds	BYU COUGARS 58 ◆ 25-8  Total 3-Ptr Rebounds  ## Player   FG-FGA   FG-FGA   FT-FTA   Off Def Tot   PF   TP   A   TO   Bik   Sti   Min
## Player   FG-FGA   FG-FGA   FT-FTA   Off Def Tot   PF   TP   A TO   Bik   Sti   Min	on DAVIES, Brandon
01 ABOUO, Charles f 4-13 1-4 1-3 6 4 10 3 10 0 2 0 2 37 34 HARTSOCK, Noah f 0-0 0-0 0-0 0 1 1 1 0 0 1 0 0 7 10 CARLINO, Matt a 7-23 3-9 1-3 0 2 2 4 18 3 4 0 2 33	10 CARLINO, Matt 9 4-12 2-6 2-2 0 3 3 2 12 4 5 0 1 33 13 ZYLSTRA, Brock 9 1-5 0-2 1-2 1 4 5 1 3 0 0 0 1 31
20 WINDER, Anson g 2-5   1-3   0-0   0 1 1 4 5 0 1 0 1 12	02 CUSICK, Craig 0-2 0-1 0-0 0 1 1 1 0 0 0 0 0 10 12 SHARP, Josh 0-0 0-0 0-0 0 1 1 0 0 0 0 0 2
12 SHARP, Josh	14 MARTINEAU, Nick 0-0 0-0 0-0 0 0 0 0 0 0 0 1 21 ROGERS, Stephen 0-1 0-1 0-0 0 1 1 0 0 0 1 0 0 5
21 ROGERS, Stephen	33 AUSTIN, Nate 1-3 0-1 0-0 2 2 4 5 2 1 0 0 0 13 34 HARTSOCK, Noah 4-9 0-1 4-5 0 1 1 1 12 1 2 2 1 30
Team	Team 1 2 3 Totals 20-53 3-18 15-24 8 23 31 19 58 8 13 4 4 200 FG % 1st Half: 8-25 32.0% 2nd half: 12-28 42.9% Game: 20-53 37.7% Deadsall
FG % 1st Half: 11-44 25.0% 2nd half: 13-34 38.2% Game: 24-78 30.8% Deadball 3FG % 1st Half: 3-14 21.4% 2nd half: 3-14 21.4% Game: 6-28 21.4% Rebounds	FG % Let Half: 8-25 32.0% 2nd half: 12-38 42.9% Game: 26-52 32.7% Daufhalf 38'6% 1st Half: 1-10 10.0% 2nd half: 28 12.0% Game: 318 16.7% Bebounds FT % 1st Half: 9-11 81.8% 2nd half: 6-13 46.2% Game: 15-24 62.5% 4
GONZAGA BULLDOGS 74 • 22-5, 12-3	GONZAGA BULLDOGS 77 • 25-5   Total 3-Ptr   Rebounds   STATE
Total 3-Ptr   Rebounds   FG-FGA FG-FGA FT-FTA  Off Def Tot   PF   TP   A TO Bik Stil   Min   10   EDI, Guy Landry   f   2-4   0-0   1-1   1   1   2   0   5   1   1   0   2   14	10 EDI, Guy Landry
20 HARRIS, Elias	64 PANGOS, Kevin 9 10-17 5-9 5-6 1 2 3 3 30 4 1 0 1 33 65 BELL JR., GARY 9 3-8 0-0 1-2 0 5 5 1 7 4 2 0 0 33
04 PANGOS, Kevin g 3-10 2-5 10-13 0 3 3 3 18 3 4 0 2 32 05 BELL JR., GARY g 3-7 2-3 4-6 0 2 2 3 12 1 4 0 0 35	11 STOCKTON, David   0-0   0-0   1-2   0 0 0 0 1 1 1 1 0 0 6
02 CARTER, Marquise	22 MOENINGHOFF, Mathis 0-0 0-0 0-0 0 1 1 0 0 0 1 0 0 1 2 5 KEITA Mathis 0-0 0-0 0-0 0-0 0 0 0 0 0 1 0 1
22 MOENINGHOFF, Mathis 1-4 1-3 0-0 0 0 0 2 3 0 0 0 0 8 30 HART, Mike 0-1 0-0 2-2 0 1 1 2 2 0 0 0 1 16	36 HART, Mike 1-1 0-0 0-0 1 2 3 0 2 0 1 0 0 9 5 5 5 5 5 5 5 5 5 5 5 5 5 5 5 5 5
Team 1-3 0-0 3-4 0 5 5 2 5 0 2 0 1 19	Totals   29-53   7-15   12-19   7 30 37   17 77   15 13 2 4 200   FG % 1st Half: 15-27 55.6% 2nd half: 14-26 53.8% Game: 29-53 54.7%   Deadball
Totals 16-41 6-13 36-44 7 34 41 20 74 8 20 1 9 200 1 7 50 14 14 12 0 74 8 20 1 9 200 1	FT % 1st Half: 4-7 57.1% 2nd half: 8-12 66.7% Game: 12-19 63.2%
#G % Lat Half: 5-9 55.6% 2nd half: 1-4 25.0% Game: 6-13 46.2% Rebounds FT % lat Half: 12-15 80.0% 2nd half: 24-29 82.8% Game: 36-44 81.8% 3 #fficials: Mike Reed, Frank Harvey, Michael Greenstein	Officials: Ken Ditty, Gregory Nixon, Michael Eggers Technical fouls: BYU COUGARS-TEAM. GONZAGA BULLDOGS-None. Attendance: 7828 Semificial Zanoes com West Crost Conference Championoshin
echnical fouls: BYU COUGARS-DAVIES, Brandon. GONZAGA BULLDOGS-None. ttendance: 6000	Semininal Zappos.com West Coast Conference Championarily Gonzaga in Wet Citie game for Eith straight; year, "Mill play Saint Marry's in the championship for the fourth straight season Monday at 6 p.m. PTGU has won 2 of last. 3 meetings, GU winning in 2009 and 2011.
Score by periods         1st         2nd         Yotal         In         Off         2nd         Fast           BNI COUGARS         27         36         63         Points         Paints         Paint         10         Chance         10         0.0         2         7         2         7         30         7         30         7         4         60         18         13         12         2         12         12         12         12         12         12         12         12         12         12         12         12         12         12         13         12         2         13         12         12         13         12         12         12         12         12         12         12         12         12 <td>  Score by periods   1st   2nd   Total   In Off   2nd   Fast    </td>	Score by periods   1st   2nd   Total   In Off   2nd   Fast
GONZAGA BULLDOGS 37 37 74 BY 26 15 15 0 7 GNN 18 13 12 2 12 12 12 12 12 12 12 12 12 12 12 1	GONZAGA BULLDOGS 38 39 77 GON 38 15 9 6 12
Largest lead - BY by 3 1st-17:51, GON by 17 2nd-13:14. Lead changed - 1 time.	Last FG - BY 2nd-02:10, GON 2nd-03:45. Score tied - 1 time.  Largest lead - BY None, GON by 21 2nd-04:15. Lead changed - 0 times.

01 Glover, Mike 1	Ior	na 72 • 25-8														
0 Glover, Mike   f   6-13   0-0   0-2   3   6   9   5   12   1   3   2   1   20 Dezouver, Randy   f   4-7   0-0   1-3   0   1   1   5   9   1   2   1   20 Janes, Lamont   g   3-14   0-6   0-0   1-6   7   1   6   10   2   0   3   30 Machado, Scott   g   69   1-4   2-2   0   2   2   2   1   10   3   0   30 Machado, Scott   g   69   1-4   2-2   0   2   2   2   10   10   3   0   30 Machado, Scott   g   69   1-4   2-2   0   2   2   2   10   10   3   0   30 Ridley, Taaj   0-1   0-0   0-0   0-1   1   2   10   0   1   0   30 Ridley, Taaj   0-1   0-0   0-0   0   1   1   2   0   1   0   0   30 James, RaS'had   3-6   0-1   1-1   2   3   5   1   7   2   0   0   30 James, RaS'had   3-6   0-1   1-1   2   3   5   1   7   2   0   0   30 James, RaS'had   3-6   0-1   1-1   2   3   5   1   0   1   0   0   30 James, RaS'had   3-6   0-1   1-1   2   3   5   1   0   1   0   1   30 James, RaS'had   3-6   0-1   1-1   2   3   5   1   0   1   0   1   30 James, RaS'had   3-6   0-1   1-1   2   3   5   1   0   1   0   1   30 James, RaS'had   3-6   0-1   1-1   2   3   4   1   0   1   0   1   30 James, RaS'had   3-6   0-1   1-1   2   3   4   1   0   1   30 James, RaS'had   3-7   0-2   0-1   0-1   0   0   1   1   0   1   30 James, RaS'had   3-7   0-2   0-1   0-1   0   0   30 James, RaS'had   3-7   0-2   0-1   0   0   0   0   0   0   30 James, RaS'had   3-7   0-2   0-1   0   0   0   0   0   0   0   30 James, RaS'had   3-7   0-2   0-2   0   0   0   0   0   0   0   0   30 James, RaS'had   3-7   0-2   0-2   0   0   0   0   0   0   0   0   0				Total	3-Ptr		Reh	noun	ds							
0 Glover, Mike   f   6-13   0-0   0-2   3   6   9   5   12   1   3   2   1   20 Dezouver, Randy   f   4-7   0-0   1-3   0   1   1   5   9   1   2   1   20 Janes, Lamont   g   3-14   0-6   0-0   1-6   7   1   6   10   2   0   3   30 Machado, Scott   g   69   1-4   2-2   0   2   2   2   1   10   3   0   30 Machado, Scott   g   69   1-4   2-2   0   2   2   2   10   10   3   0   30 Machado, Scott   g   69   1-4   2-2   0   2   2   2   10   10   3   0   30 Ridley, Taaj   0-1   0-0   0-0   0-1   1   2   10   0   1   0   30 Ridley, Taaj   0-1   0-0   0-0   0   1   1   2   0   1   0   0   30 James, RaS'had   3-6   0-1   1-1   2   3   5   1   7   2   0   0   30 James, RaS'had   3-6   0-1   1-1   2   3   5   1   7   2   0   0   30 James, RaS'had   3-6   0-1   1-1   2   3   5   1   0   1   0   0   30 James, RaS'had   3-6   0-1   1-1   2   3   5   1   0   1   0   1   30 James, RaS'had   3-6   0-1   1-1   2   3   5   1   0   1   0   1   30 James, RaS'had   3-6   0-1   1-1   2   3   5   1   0   1   0   1   30 James, RaS'had   3-6   0-1   1-1   2   3   4   1   0   1   0   1   30 James, RaS'had   3-6   0-1   1-1   2   3   4   1   0   1   30 James, RaS'had   3-7   0-2   0-1   0-1   0   0   1   1   0   1   30 James, RaS'had   3-7   0-2   0-1   0-1   0   0   30 James, RaS'had   3-7   0-2   0-1   0   0   0   0   0   0   30 James, RaS'had   3-7   0-2   0-1   0   0   0   0   0   0   0   30 James, RaS'had   3-7   0-2   0-2   0   0   0   0   0   0   0   0   30 James, RaS'had   3-7   0-2   0-2   0   0   0   0   0   0   0   0   0		Player		FG-FGA	FG-FGA	FT-FTA	Off	Def	Tot	PF	TP	A	TO	Blk	Stl	Ιм
23 Dezouvre, Randy   f   4-7   0-0   1-3   0   1   1   5   9   2   1   1			f													
22 Jones, Lamont   g 3.14   0-6   0-0   1 6 7   1 6 0 2 0 3 0 3 0 Machado, Scott   g 6-9   1-4   2-2 0 2 2 2   15 10 5 0 3 0 2 0 3 Machado, Scott   g 6-9   1-4   2-2 0 2 2 2   10 2 3 0 0 0 0 Ridley, Tanhand, Sean   g 4-8   2-6   0-0   0 2 2   2   10   2 3 0 0 0 0 0 0 0 0 0 0 0 0 0 0 0 0 0 0																
23 Marchado, Scott   9   6-9   1-4   2-2   0   2   2   2   15   10   5   0   2   2   2   2   2   2   2   3   3   0																1
22 Armand, Sean																3
00 Ridley, Tasj         0-1         0-0         0-0         0 1         1         1         2         0         1         0         0         0         0         0         1         1         2         0																1
0s James, RarShad  3-6 0-1 1-1 2 3 5 1 7 2 0 0 0 0  Jamkins, Jammel  5-10 3-7 0-0 0 4 4 0 13 2 1 0 2  33 Smyth, Kyle  0-2 0-1 0-0 0 1 4 1 0 1 3 2 1 0 2  35 Smyth, Kyle  10 2 0 1 0-0 0 1 4 1 0 1 0 0 1  Team  Team  Team  Team  10 2 0 1 0 0 0 1 4 1 0 0 1 0 0 1  Team  Team  Team  10 2 0 1 0 0 0 0 1 4 1 0 0 0 1  Team  Team  Team  10 2 0 1 0 0 0 0 1 1 1 1 0 0 0 1  Team  Team  10 2 0 1 0 0 0 0 0 1 1 1 0 0 0 1  Team  Team  Team  Team  Total  3-Rebounds  ### Player    FG-FGA    FG-FGA    FF-FTA    Off Def Tot    FP    Team  T			9													-
10   Jenkins, Jermel																١,
33 Smyth, Kyle																
Team																-
Totals	33			0-2	0-1	0-0				1	U	1		U	1	_
FG % Iz Half: 24-41. 58.5% Inchest: 7-32 24.1% Game: 31.70 44.3% Red State of Sta																_
3FG % Lst Maif: \$-10   500 %   2nd half: 1-15   6.7%   6ame: 4-5   54.0%   7ebc   7ff % Lst Maif: \$-24   50.0%   6ame: 4-5   50.0%   8eme: 4-5		Totals		31-70	6-25	4-8	8	28	36	19	72	19	18	3	10	20
### Player   F-GAS   F-GFAS	BY	U 78 • 26-8		Total	2.00-		n-1									
00 DAVIES, Brandon         f         81-14         0-0         2-5         3 12 15         3 18         2 7         2 3           01 ABOUD, Charles         f         5 0-1         0-0         1 1         2 1         2 0         1         2 2         0 1         1         2 2         0 1         1         1 2         2 0         1         1 1         6 2 5         0 1         1         2 2         1         1 6         3 1         0 1         1         2 2         4 1         6 3 1         1 0         1         2 2         2 3         5 2 23         1 2         2 4         1 6         3 1         1 2 2         1 2         2 1         2 2         2 1         2 2         2 1         2 2         2 1         2 2         2 1         2 2         2 1         2 2         2 1         2 2         2 1         2 2         2 1         2 2         2 1         2 2         2 1         2 2         2 1         2 2         2 1         2 2         2 1         2 2         2 1         2 2         2 1         2 2         2 1         2 2         2 1         2 2         2 2         2 2         1 8         1 0         0 2         2 2         2 2         1 8         1 0																
on ABOUD, Charles         f         1-5         0-1         0-0         1         1         2         1         2         0         1         1         2         2         0         1         1         2         1         2         0         1         1         2         2         0         1         1         2         2         0         1         1         2         2         0         1         1         3         1         1         0         3         1         1         3         1         1         3         1         1         2         2         2         3         5         2         2         3         1         2         2         1         2         2         2         3         1         2         2         2         3         3         2         2         3         1         2         2         2         3         3         2         2         3         5         2         2         3         1         2         2         2         3         3         3         3         3         3         3         3         3         3         3         3		-														i
10 CARINO, Matt   0 2-7   0-3   2-2   0 1   1   1   6   2   5   0 1     32 YLISTAR, BORCK   2   5   1-3   1-3   2   2   4   1   6   3   1   1     34 HARTSOCK, Moah   0 10-14   1-2   2-2   2   3   5   2   23   1   2   2   1     35 USISTAC, Graig   0 4   0-2   0-1   0   5   5   2   8   1   0     36 WINDER, Anson   2-5   2-3   2-4   0   2   2   1   8   1   0   0     37 HARRISON, Damarcus   4-6   2-4   2-3   0   3   3   3   1   1   0     38 HARRISON, Mate   1-2   1-2   0-0   1   1   2   0   3   1   1   0     38 HARRISON, BORDER   1-2   1-2   1   3   4   1   1   0     39 HARRISON, BORDER   1-2   1-2   1   3   4   1   1   0     30 HARRISON, BORDER   1-2   1-2   1   3   4   1   1   0     30 HARRISON, BORDER   1-2   1   1   1   0     31 HARRISON, BORDER   1-2   1   1   1   0     31 HARRISON, BORDER   1-2   1   1   1   0     32 HARRISON, BORDER   1-2   1   1   1   0     33 HARRISON, BORDER   1-2   1   1   1   0     34 HARRISON, BORDER   1-2   1   1   1   0     35 HARRISON, BORDER   1-2   1   1   1   0     35 HARRISON, BORDER   1-2   1   1   1   0     35 HARRISON, BORDER   1-2   1   1   1   0     36 HARRISON, BORDER   1-2   1   1   1   0     36 HARRISON, BORDER   1-2   1   1   1   0     37 HARRISON, BORDER   1-2   1   1   1   0     38 HARRISON, BORDER   1-2   1   1   1   1   1   0     38 HARRISON, BORDER   1-2   1   1   1   1   1   1     39 HARRISON, BORDER   1-2   1   1   1   1   1   1   1   1     30 HARRISON, BORDER   1-2   1   1   1   1   1   1   1   1   1     30 HARRISON, BORDER   1-2   1   1   1   1   1   1   1   1   1				FG-FGA	FG-FGA		Off	Def	Tot							
13 ZYLSTRÁ, Brock   0   2-5   1-3   1-3   2   2   4   1   6   3   1   1   0   1   1   1   2   2   2   3   1   2   2   1   2   1   2   2   3   3   2   2   3   1   2   2   1   2   2   3   3   2   2   3   3   2   2	00	DAVIES, Brandon		FG-FGA 8-14	FG-FGA 0-0	2-5	Off	Def 12	Tot 15	3	18	2	7	2	3	
34 HARTSOK, Noah     0     10-14     1-2     2-2     2     3     5     2     2     1     2     2     1       20 CUSICK, Craig     4     0-2     0-1     0     5     5     2     8     1     0     1       20 WINDER, Anson     2-5     2-3     2-4     0     2     2     1     8     1     1     0     0       34 HARRISON, Damarcus     4-6     2-4     2-3     3     3     3     3     1     2     0     0       33 AUSTIN, Nate     1-2     1-2     0-0     1     3     4     0     0     1     1     3     4     1     1     0	00 01	DAVIES, Brandon ABOUO, Charles	f	FG-FGA 8-14 1-5	FG-FGA 0-0 0-1	2-5 0-0	Off 3	Def 12 1	Tot 15 2	3	18 2	2	7	2	3	1
02 CUSICK, Craig     0-4     0-2     0-1     0     5     5     2     0     8     1     0     0       2-6 WINDER, Anson     2-5     2-3     2-4     0     2     2     1     8     1     1     0     0       2-4 HARRISON, Damarcus     4-6     2-4     2-3     0     3     3     3     12     1     2     0     1       33 AUSTIN, Nate     1-2     1-2     0-0     1     1     2     0     3     1     1     1     1       Team     1     3     4     4     3     1     1     1     0	00 01 10	DAVIES, Brandon ABOUO, Charles CARLINO, Matt	f g	FG-FGA 8-14 1-5 2-7	0-0 0-1 0-3	2-5 0-0 2-2	Off 3 1 0	Def 12 1	Tot 15 2 1	3 1 1	18 2 6	2 2 2	7 0 5	2 1 0	3 1 1	11
20     WINDER, Anson     2-5     2-3     2-4     0     2     1     8     1     1     0     0       24     HARRISON, Damarcus     4-6     2-3     0     3     3     3     12     1     2     0     1       33     AUSTIN, Nate     1-2     1-2     1-2     0     1     1     2     0     3     1     1     1     0       Team	00 01 10 13	DAVIES, Brandon ABOUO, Charles CARLINO, Matt ZYLSTRA, Brock	f 9	FG-FGA 8-14 1-5 2-7 2-5	0-0 0-1 0-3 1-3	2-5 0-0 2-2 1-3	0 off 0 2	Def 12 1 1 2	Tot 15 2 1 4	3 1 1	18 2 6 6	2 2 2 3	7 0 5	1 0 1	3 1 1 0	
24 HARRISON, Damarcus	00 01 10 13 34	DAVIES, Brandon ABOUO, Charles CARLINO, Matt ZYLSTRA, Brock HARTSOCK, Noah	f 9	8-14 1-5 2-7 2-5 10-14	0-0 0-1 0-3 1-3 1-2	2-5 0-0 2-2 1-3 2-2	Off 3 1 0 2 2	Def 12 1 1 2 3	Tot 15 2 1 4 5	3 1 1 1 2	18 2 6 6 23	2 2 2 3	7 0 5 1 2	2 1 0 1 2	3 1 1 0	
33 AUSTIN, Nate 1-2 1-2 0-0 1 1 2 0 3 1 1 1 0 Team	00 01 10 13 34	DAVIES, Brandon ABOUO, Charles CARLINO, Matt ZYSTRA, Brock HARTSOCK, Noah CUSICK, Craig	f 9	8-14 1-5 2-7 2-5 10-14 0-4	0-0 0-1 0-3 1-3 1-2 0-2	2-5 0-0 2-2 1-3 2-2 0-1	Off 3 1 0 2 2 0	Def 12 1 1 2 3 5	Tot 15 2 1 4 5	3 1 1 1 2 2	18 2 6 6 23 0	2 2 2 3 1 8	7 0 5 1 2	1 0 1 2 0	3 1 1 0 1 2	11 14 14 17
Team 1 3 4	00 01 10 13 34 02 20	DAVIES, Brandon ABOUO, Charles CARLINO, Matt ZYLSTRA, Brock HARTSOCK, Noah CUSICK, Craig WINDER, Anson	f 9	FG-FGA 8-14 1-5 2-7 2-5 10-14 0-4 2-5	FG-FGA 0-0 0-1 0-3 1-3 1-2 0-2 2-3	2-5 0-0 2-2 1-3 2-2 0-1 2-4	Off 3 1 0 2 2 2 0 0	Def 12 1 1 2 3 5	Tot 15 2 1 4 5 5	3 1 1 2 2 1	18 2 6 6 23 0 8	2 2 2 3 1 8	7 0 5 1 2 1	2 1 0 1 2 0 0	3 1 1 0 1 2 0	1
	00 01 10 13 34 02 20 24	DAVIES, Brandon ABOUO, Charles CARLINO, Matt ZYLSTRA, Brock HARTSOCK, Noah CUSICK, Craig WINDER, Anson HARRISON, Damarcus	f 9	FG-FGA 8-14 1-5 2-7 2-5 10-14 0-4 2-5 4-6	FG-FGA 0-0 0-1 0-3 1-3 1-2 0-2 2-3 2-4	2-5 0-0 2-2 1-3 2-2 0-1 2-4 2-3	0 1 0 2 2 0 0 0 0	Def 12 1 1 2 3 5 2	Tot 15 2 1 4 5 5 2	3 1 1 1 2 2 2 1 3	18 2 6 6 23 0 8 12	2 2 2 3 1 8 1	7 0 5 1 2 1 1	2 1 0 1 2 0 0 0	3 1 1 0 1 2 0 1	1
Totals   30-62   7-20   11-20   10 33 43   14 78   21 20 7 9 2	00 01 10 13 34 02 20 24	DAVIES, Brandon ABOUO, Charles CARLINO, Matt ZYLSTRA, Brock HARTSOCK, Noah CUSICK, Craig WINDER, Anson HARRISON, Damarcus AUSTIN, Nate	f 9	FG-FGA 8-14 1-5 2-7 2-5 10-14 0-4 2-5 4-6	FG-FGA 0-0 0-1 0-3 1-3 1-2 0-2 2-3 2-4	2-5 0-0 2-2 1-3 2-2 0-1 2-4 2-3	0 1 0 0 0 1	Def 12 1 1 2 3 5 2 3	Tot 15 2 1 4 5 5 2 3	3 1 1 1 2 2 2 1 3	18 2 6 6 23 0 8 12	2 2 2 3 1 8 1	7 0 5 1 2 1 1	2 1 0 1 2 0 0 0	3 1 1 0 1 2 0 1	1
FG % 1st Half: 17-37 45.9% 2nd half: 13-25 52.0% Garne: 30-62 48.4% Dea 3FG % 1st Half: 4-13 30.8% 2nd half: 3-7 42.9% Garne: 7-20 35.0% Reb: FT % 1st Half: 2-6 33.3% 2nd half: 9-14 64.3% Garne: 17-20 55.0%	00 01 10 13 34 02 20 24	DAVIES, Brandon ABOUO, Charles CARLINO, Matt ZYLSTRA, Brock HARTSOCK, Noah CUSICK, Craig WINDER, Anson HARRISON, Damarcus AUSTIN, Nate Team	f 9	FG-FGA 8-14 1-5 2-7 2-5 10-14 0-4 2-5 4-6 1-2	FG-FGA 0-0 0-1 0-3 1-3 1-2 0-2 2-3 2-4 1-2	2-5 0-0 2-2 1-3 2-2 0-1 2-4 2-3 0-0	3 1 0 2 2 0 0 0 1 1	Def 12 1 1 2 3 5 2 3 1 3	Tot 15 2 1 4 5 5 2 3 2 4	3 1 1 1 2 2 1 3 0	18 2 6 6 23 0 8 12 3	2 2 3 1 8 1 1	7 0 5 1 2 1 1 2	2 1 0 1 2 0 0 0	3 1 0 1 2 0 1 0	
	00 01 10 13 34 02 20 24 33 FG 3FG FT Offich Atter 2012 First	DAVIES, Brandon ABOUO, Charles CARLINO, Matt AROUG, Charles CARLINO, Mot VISTRA, Brock HARTSOCK, Noah CUSICK, Craig WINDER, Anson WINDER, Anson Totals % 12 Harif: 17-37, 45-9% % 12 Harif: 14-3 08.8% % 12 Harif: 14-3 08.8% % 15 Harif: 14-3 08.8% including 18-3 0	g g g g g 2nd 2nd 2nd 2nd 2nd 2nd 2nd 2nd 2nd 2nd	FG-FGA 8-14 1-5 2-7 2-5 10-14 0-4 2-5 4-6 1-2 30-62 3 half: 13 3 half: 9 an Corbin	FG-FGA 0-0 0-1 0-3 1-3 1-2 0-2 2-3 2-4 1-2 7-20 1-7 42.9 1-14 64.3	2-5 0-0 2-2 1-3 2-2 0-1 2-4 2-3 0-0 11-20	Off 3 1 0 2 2 0 0 0 1 1 10 ne: 3	Def 12 1 1 2 3 5 2 3 1 3 3 3 3 10-62	Tot 15 2 1 4 5 5 2 3 2 4 43 43	3 1 1 2 2 1 3 0	18 2 6 6 23 0 8 12 3	2 2 2 3 1 8 1 1 1 1	7 0 5 1 2 1 1 2 1 2 1	2 1 0 1 2 0 0 0 0 1	3 1 1 0 1 2 0 1 0 9	20
Iona 55 17 72 Points Paint T/O Chance Break Be	00 01 10 13 34 02 20 24 33 FG FT Offich Tech Atter 2012 First	DAVIES, Brandon ABOUD, Charles CARLINO, Matt ZYLSTRA, Brockh HARTSOCK, Noah HARTSOCK, Noah HARTSOCK, Noah HARTSOCK, Noah HARTSOCK, Noah HARTSON, Damarcus AUSTIN, Nate Team  % 1st Haff: 17-37 45-9% % 1st Haff: 26-33-3% % 1st Haff: 26-33-3% mick lower before North- mickl flouis- Sona- Home: North- mickl flouis- Sona- Home: North- mickl flouis- Sona- Home: North- Mickle Sona- Home:	g g g g g g g g g g g g g g g g g g g	FG-FGA 8-14 1-5 2-7 2-5 10-14 0-4 2-5 4-6 1-2 30-62 3 half: 3 1 half: 3 1 half: 9 2 half: 9	FG-FGA 0-0 0-1 0-3 1-3 1-2 0-2 2-3 2-4 1-2 7-20 1-25 52.0 1-7 42.9 1-14 64.5	2-5 0-0 2-2 1-3 2-2 0-1 2-4 2-3 0-0 11-20	Off 3 1 0 2 2 0 0 0 1 1 1 1 1 1 1 1 1 1 1 1 1	Def 12 1 1 2 3 5 2 3 1 3 3 3 10-622 7-20 1-20	Tot 15 2 1 4 5 5 2 3 2 4 43 43 555	3 1 1 1 2 2 1 3 0 14 .4% .0%	18 2 6 6 6 23 0 8 12 3	2 2 2 3 1 8 1 1 1 1 21	7 0 5 1 2 1 1 2 1 2 1 2 2 1	2 1 0 1 2 0 0 0 1 1 7	3 1 1 0 1 2 0 1 0 9	20 Dead tebo



# 2011-12 SEASON STATS BYU Combined Team Statistics (as of Mar 13, 2012) All games

RECORD:	OVERALL	HOME	AWAY	NEUTRAL
ALL GAMES	26-8	13-3	8-3	5-2
CONFERENCE	12-4	6-2	6-2	0-0
NON-CONFERENCE	14-4	7-1	2-1	5-2

					Total		3-Poir	nt	F-Thro	W		Rebou	ınds									
##	Player	gp-gs	min	avg	fg-fga	fg%	3fg-fga	3fg%	ft-fta	ft%	off	def	tot	avg	pf	dq	а	to	blk	stl	pts	avg
34	HARTSOCK, Noah	33-31	1026	31.1	210-368	.571	10-33	.303	127-151	.841	41	130	171	5.2	66	0	49	50	54	28	557	16.9
00	DAVIES, Brandon	34-34	969	28.5	189-365	.518	1-2	.500	134-199	.673	75	182	257	7.6	110	4	70	99	45	50	513	15.1
10	CARLINO, Matt	24-23	660	27.5	108-264	.409	40-120	.333	42-56	.750	9	64	73	3.0	56	2	111	70	7	34	298	12.4
01	ABOUO, Charles	34-34	919	27.0	126-287	.439	41-112	.366	88-119	.739	71	144	215	6.3	88	2	88	57	9	37	381	11.2
13	ZYLSTRA, Brock	33-27	927	28.1	95-207	.459	50-131	.382	34-55	.618	31	110	141	4.3	57	0	62	45	6	40	274	8.3
21	ROGERS, Stephen	18-2	245	13.6	41-88	.466	16-46	.348	10-15	.667	3	27	30	1.7	19	1	23	14	6	9	108	6.0
20	WINDER, Anson	33-15	541	16.4	48-130	.369	25-83	.301	26-41	.634	3	49	52	1.6	39	0	55	32	3	35	147	4.5
33	AUSTIN, Nate	34-1	437	12.9	57-103	.553	7-22	.318	20-39	.513	52	75	127	3.7	92	6	19	20	13	9	141	4.1
24	HARRISON, Damarcus	29-0	257	8.9	36-104	.346	13-47	.277	10-19	.526	6	22	28	1.0	23	0	15	24	1	13	95	3.3
02	CUSICK, Craig	34-3	559	16.4	30-84	.357	19-53	.358	19-30	.633	5	45	50	1.5	38	0	72	24	0	27	98	2.9
12	SHARP, Josh	27-0	196	7.3	9-23	.391	1-5	.200	14-23	.609	16	22	38	1.4	21	0	12	12	3	4	33	1.2
14	MARTINEAU, Nick	18-0	52	2.9	5-13	.385	3-5	.600	1-2	.500	1	6	7	0.4	2	0	6	3	0	2	14	0.8
05	COLLINSWORTH, Chri	2-0	12	6.0	0-2	.000	0-1	.000	0-0	.000	0	1	1	0.5	3	0	1	3	1	0	0	0.0
	Team										59	64	123		1			3				
	Total	34	6800		954-2038	.468	226-660	.342	525-749	.701	372	941	1313	38.6	615	15	583	456	148	288	2659	78.2
	Opponents	34	6773		811-1963	.413	220-714	.308	428-645	.664	332	833	1165	34.3	647	-	465	538	91	215	2270	66.8

TEAM STATISTICS	ВҮ	OPP	_	Date	Opponent		Score	Att.
SCORING	2659	2270		11/11/11	at Utah State	L	62-69	10270
Points per game	78.2	66.8		11/15/11	BYU-HAWAII	W	73-52	13435
Scoring margin	+11.4	-		11/18/11	LONGWOOD	W	92-60	10173
FIELD GOALS-ATT	954-2038	811-1963		11/22/11	PRAIRIE VIEW A&M	W	90-51	11760
Field goal pct	.468	.413		11/25/11	vs Nevada	W	76-55	3424
3 POINT FG-ATT	226-660	220-714		11/26/11	vs Wisconsin	L	56-73	2634
3-point FG pct	.342	.308		11/30/11	vs Northern Arizona	W	87-52	3215
3-pt FG made per game	6.6	6.5		12/03/11	vs Oregon	W	79-65	12845
FREE THROWS-ATT	525-749	428-645		12/07/11	WEBER STATE	W	94-66	11676
Free throw pct	.701	.664		12/10/11	at Utah	W	61-42	10327
F-Throws made per game	15.4	12.6		12/17/11	BAYLOR	L	83-86	22700
REBOUNDS	1313	1165		12/20/11	BUFFALO	W	93-78	9632
Rebounds per game	38.6	34.3		12/22/11	UC SANTA BARBARA	W	89-75	10670
Rebounding margin	+4.4	-		12/27/11	CAL STATE SAN MARCOS	W	79-51	13007
ASSISTS	583	465	*	12/29/11	at Saint Mary's (CA)	L	82-98	3500
Assists per game	17.1	13.7	*	12/31/11	SAN DIEGO `	W	88-52	16369
TURNOVERS	456	538	*	01/05/12	at Loyola Marymount	W	73-65	3073
Turnovers per game	13.4	15.8	*	01/07/12	SAN FRANCISCO	W	81-56	14823
Turnover margin	+2.4	-	*	01/14/12	SANTA CLARA	W	95-78	16116
Assist/turnover ratio	1.3	0.9	*	01/16/12	at San Diego	W	82-63	3204
STEALS	288	215	*	01/19/12	LOYOLA MARYMOUNT	L	68-82	12751
Steals per game	8.5	6.3	*	01/21/12	at Pepperdine	W	77-64	3104
BLOCKS	148	91		01/25/12	at Virginia Tech	W	70-68	9231
Blocks per game	4.4	2.7	*	01/28/12	SAINŤ MARY'S	L	66-80	22700
ATTENDANCE	246777	103936	*	02/02/12	GONZAGA	W	83-73	19257
Home games-Avg/Game	16-15424	11-5495	*	02/04/12	at Portland	W	79-60	4159
Neutral site-Avg/Game	-	7-6213	*	02/11/12	PEPPERDINE	W	86-48	19008
			*	02/16/12	at San Francisco	W	85-84	2875
Score by Periods 1st			*	02/18/12	at Santa Clara	W	82-67	4700
	1413 2659		*	02/23/12	at GONZAGA BULLDOGS	L	63-74	6000
Opponents 1071	1199 2270		*	02/25/12	PORTLAND	W	76-66	22700
				03/02/12	vs San Diego	W	73-68	5037
				03/03/12	vs GONZAĞA BULLDOGS	L	58-77	7828
				0/40/40	1		70.70	0540



3/13/12

vs Iona

8510

78-72

# 2011-12 SEASON STATS BYU Combined Team Statistics (as of Mar 08, 2012) Conference games

RECORD:	OVERALL	HOME	AWAY	NEUTRAL
ALL GAMES	12-4	6-2	6-2	0-0
CONFERENCE	12-4	6-2	6-2	0-0
NON-CONFERENCE	0-0	0-0	0-0	0-0

					Total		3-Poir	nt	F-Thro	w	ļ	Rebou	ınds									
##	Player	gp-gs	min	avg	fg-fga	fg%	3fg-fga	3fg%	ft-fta	ft%	off	def	tot	avg	pf	dq	а	to	blk	stl	pts	avg
00	DAVIES, Brandon	16-16	491	30.7	103-191	.539	0-0	.000	82-121	.678	37	92	129	8.1	54	2	35	55	25	29	288	18.0
34	HARTSOCK, Noah	15-15	450	30.0	87-161	.540	2-12	.167	60-71	.845	13	56	69	4.6	34	0	20	32	16	11	236	15.7
10	CARLINO, Matt	16-16	437	27.3	72-177	.407	23-77	.299	29-41	.707	7	43	50	3.1	37	2	74	36	4	22	196	12.3
01	ABOUO, Charles	16-16	448	28.0	60-140	.429	17-53	.321	43-57	.754	27	63	90	5.6	42	2	43	17	2	18	180	11.3
13	ZYLSTRA, Brock	15-9	426	28.4	41-88	.466	20-57	.351	20-33	.606	17	57	74	4.9	27	0	23	19	2	17	122	8.1
33	AUSTIN, Nate	16-1	230	14.4	28-52	.538	2-10	.200	12-22	.545	33	36	69	4.3	48	4	9	8	5	5	70	4.4
20	WINDER, Anson	16-7	238	14.9	23-62	.371	10-36	.278	11-14	.786	1	26	27	1.7	26	0	19	11	0	20	67	4.2
02	CUSICK, Craig	16-0	286	17.9	18-49	.367	14-30	.467	10-16	.625	4	21	25	1.6	17	0	29	12	0	17	60	3.8
24	HARRISON, Damarcus	13-0	71	5.5	8-29	.276	3-10	.300	1-1	1.000	2	8	10	0.8	7	0	3	9	0	3	20	1.5
21	ROGERS, Stephen	6-0	41	6.8	3-13	.231	1-7	.143	2-2	1.000	1	6	7	1.2	5	0	5	2	1	1	9	1.5
14	MARTINEAU, Nick	6-0	19	3.2	3-6	.500	2-3	.667	0-0	.000	0	1	1	0.2	1	0	0	0	0	0	8	1.3
12	SHARP, Josh	13-0	63	4.8	0-4	.000	0-1	.000	10-14	.714	6	4	10	0.8	7	0	3	2	3	2	10	0.8
	Team										34	26	60		1			2				
	Total	16	3200		446-972	.459	94-296	.318	280-392	.714	182	439	621	38.8	306	10	263	205	58	145	1266	79.1
	Opponents	16	3173		378-918	.412	100-344	.291	254-370	.686	165	401	566	35.4	324	-	218	251	40	110	1110	69.4

TEAM STATISTICS	ВҮ	OPP
SCORING	1266	1110
Points per game	79.1	69.4
Scoring margin	+9.8	-
FIELD GOALS-ATT	446-972	378-918
Field goal pct	.459	.412
3 POINT FG-ATT	94-296	100-344
3-point FG pct	.318	.291
3-pt FG made per game	5.9	6.3
FREE THROWS-ATT	280-392	254-370
Free throw pct	.714	.686
F-Throws made per game	17.5	15.9
REBOUNDS	621	566
Rebounds per game	38.8	35.4
Rebounding margin	+3.4	-
ASSISTS	263	218
Assists per game	16.4	13.6
TURNOVERS	205	251
Turnovers per game	12.8	15.7
Turnover margin	+2.9	-
Assist/turnover ratio	1.3	0.9
STEALS	145	110
Steals per game	9.1	6.9
BLOCKS	58	40
Blocks per game	3.6	2.5
ATTENDANČE	143724	30615
Home games-Avg/Game	8-17966	8-3827
Neutral site-Avg/Game	-	0-0

Score by Periods	1st	2nd	Totals
BYU	601	665	1266
Opponents	522	588	1110

	Date	Opponent		Score	Att.
*	12/29/11	at Saint Mary's (CA)	L	82-98	3500
*	12/31/11	SAN DIEGO	W	88-52	16369
*	01/05/12	at Loyola Marymount	W	73-65	3073
*	01/07/12	SAN FRANCISCO	W	81-56	14823
*	01/14/12	SANTA CLARA	W	95-78	16116
*	01/16/12	at San Diego	W	82-63	3204
*	01/19/12	LOYOLA MARYMOUNT	L	68-82	12751
*	01/21/12	at Pepperdine	W	77-64	3104
*	01/28/12	SAINT MARY'S	L	66-80	22700
*	02/02/12	GONZAGA	W	83-73	19257
*	02/04/12	at Portland	W	79-60	4159
*	02/11/12	PEPPERDINE	W	86-48	19008
*	02/16/12	at San Francisco	W	85-84	2875
*	02/18/12	at Santa Clara	W	82-67	4700
*	02/23/12	at GONZAGA BULLDOGS	L	63-74	6000
*	02/25/12	PORTLAND	W	76-66	22700

<sup>\* =</sup> Conference game

