

Kyle Chilton, BYU Athletic Communications | O: (801) 422-4909 | C: (801) 372-2080 | kyle_chilton@byu.edu | facebook.com/byubasketball, @byubasketball

	B	/U 2012-13 9	CHEDIII.	F
024	Wed	Cougar Tipoff (Ex)	OHLDON	84 -70
024	Fri	SE Okla. State (Ex)	BYUtv	W, 103-57
N3	Sat	Findlay (Ex)	BYUtv	W. 90-61
N9	Fri	Tennessee State#	BYUtv	W, 81-66
N13	Tue	Georgia State#	BYUtv	W, 80-62
N16	Fri	vs. Florida State#	truTV	L, 70-88
N17	Sat	vs. Notre Dame#	truTV	L, 68-78
N21	Wed	UT-San Antonio	BYUtv	W, 81-62
N24	Sat	Cal State Northridge	BYUtv	W, 87-75
N28	Wed	vs. Montana^	BYUtv	W, 85-60
D1	Sat	at Iowa State	Cyclones.tv	L, 62-83
D8	Sat	Utah	BYUtv	W, 61-58
D15	Sat	at Weber State	BYUtv	W, 78-68
D18	Tue	Eastern New Mexico	BYUtv	W, 95-62
D21	Fri	at Baylor	ESPN2	L, 64-79
D27	Thu	Northern Arizona	BYUtv	W, 84-54
D29	Sat	vs. Virginia Tech^	ESPNU	W, 97-71
J3	Thu	Loyola Marymount*	BYUtv	W, 92-51
J5	Sat	at San Francisco*	BYUtv	W, 80-76
J10	Thu	Pepperdine*	BYUtv	W, 76-51
J12	Sat	at Santa Clara*	TWC/Root	W, 82-64
J16	Wed	Saint Mary's*	ESPNU	L, 69-70
J19	Sat	San Diego*	BYUtv	W, 74-57
J24	Thu	at Gonzaga*	ESPN2	L, 63-83
J26	Sat	at Portland*	ESPNU	W, 85-67
<u>J31</u>	Thu	at Pepperdine*	TWC/Root	W, 63-61
F2	Sat	Santa Clara*	BYUtv	W, 96-79
F7	Thu	at San Diego*	BYUtv	L, 68-74
F9	Sat	San Francisco*	BYUtv	L, 87-99
F16	Sat	Portland*	BYUtv	W, 86-72
F19	Tue	Utah State	BYUtv	7 p.m.
F21	Thu	at Saint Mary's*	ESPN2	8 p.m.
F28	Thu	Gonzaga*	ESPN2	9 p.m.
M2	Sat	at Loyola Marymount*	ESPNU	8 p.m.
M6-1	1 WCC	Championships	ESPNU/ESPN2/E	SPN

M6-11 WCC Championships

All times local to site

Acura Coaches vs. Cancer Classic

^ at EnergySolutions Arena

OFF THE BENGH

* West Coast Conference game



UTAH STATE (18-6, 9-5 WAC) **AGGIES**

GAME INFORMATION

SERIES INFORMATION

Series Record BYU leads 136-92 Last Meeting . Utah State won 69-62, 11/11/11 H/A/N 83-32/52-60/1-0



BYU (19-8, 9-4 WCC) **COUGARS**

Head Coach.....Dave Rose
Alma Mater.....Houston, 1983
Division I Career Record . . 204-62 (8th)
Record at BYU....Same

BYU STORYLINES

- BYU improved to 19-8 overall and 9-4 in WCC play with an 86-72 win against Portland on Saturday. Tyler Haws scored a game-high 28 points and added 8 boards, Brandon Davies had 23 points, 5 assists and 3 blocks and Matt Carlino and Craig Cusick each registered 10 points and 7 assists.
- Tyler Haws has scored 20-plus points in 18 games and Matt Carlino has scored in double figures in 12 of 13 conference games. Brandon Davies has 8 double-doubles this season.
- BYU leads the all-time series with Utah State 136-92. The Cougars were scheduled to host the Aggies on Dec. 5, 2012, but the game was postponed due to the serious medical situation of USU student-athlete Danny Berger that occurred during practice on Dec. 4.

BYU'S PROJECTED STARTING LINEUP



#10 | Matt Carlino
Guard
6-2 | 175 | So.
Scottsdale, Ariz.
Bloomington South HS

#70 | Matt Carlino
27/2
8 | Notes
11 tim



#2 | Craig Cusick Guard 6-2 | 185 | Sr. Orem, Utah Orem HS



#3 | Tyler Haws Guard 6-5 | 200 | So. Alpine, Utah Lone Peak HS



#13 | Brock Zylstra Guard 6-6 | 210 | Sr. La Verne, Calif. Bonita HS



#0 | Brandon Davies Forward 6-9 | 235 | Sr. Provo, Utah

Provo HS

 GP/GS
 MPG
 Pts
 Reb
 Ast
 Stl
 FG%
 3PT%
 FT%

 27/23
 27.6
 11.1
 3.1
 4.5
 2.1
 .423
 .311
 .740

Last Game: Had 10 points, 7 assists, 1 block and 2 steals against Portland **Notes:** Has scored in double figures in 12 of 13 league games ... has totaled 3-plus steals 11 times this season, including 8 times in the last 13 games ... Feb. 4 WCC Player of the

GP/GS	MPG	Pts	Reb	Ast	Stl	FG%	3PT%	FT%
27/8	19.4	4.2	2.3	2.3	0.9	.418	.424	.632

Last Game: Scored 10 points and added 7 assists and 3 rebounds vs. Portland, his first start since Dec. 21, 2012

Notes: Has hit 9 of 11 (.818) from three in BYU's last 6 games

GP/GS	MPG	Pts	Reb	Ast	Stl	FG%	3PT%	FT%
27/27	33.8	21.0	4.7	2.3	1.4	.482	.389	.863

 $\textbf{Last Game:} Scored\ 28 \ points\ on\ 13\ of\ 19\ shooting\ and\ added\ 8\ boards,\ 3\ assists\ and\ 2\ steals\ vs.\ Portland$

Notes: Has scored 20-plus points 18 times and has led the team in scoring 14 times ... two-time WCC Player of the Week (Dec. 31, Jan. 14)

GP/GS	MPG	Pts	Reb	Ast	Stl	FG%	3PT%	FT%
27/24	24.5	7.1	4.0	2.1	1.0	.415	.337	.765

Last Game: Had 9 points, 6 boards and 1 steal vs. Portland

Notes: Has collected 2-plus steals 9 times this season, including a season-high 4 against Florida State and 3 against NAU and Pepperdine ... has started games at both shooting guard and power forward this season

GP/GS	MPG	Pts	Reb	Ast	Blk	FG%	3PT%	FT%
27/27	28.7	18.0	7.7	2.4	1.2	.536	.273	.665

 $\textbf{Last Game:} \ \ \text{Had 23 points, 5 assists and 3 blocks vs.} \ \ \text{Portland} \ \dots \ \text{shot 8 of 12 from the field and 7 of 8 from the free throw line vs.} \ \ \text{Portland}$

Notes: Is averaging at least one of everything (points, rebounds, assists, blocks, steals) and has 8 double-doubles this season ... Dec. 17 WCC Player of the Week

OFF THE BENCH									
No	. Name	Pos.	Ht.	Wt.	Yr.	Pts.	Reb.	Hometown (Previous School)	Notes
1	Raul Delgado	G	6-2	195	Jr.	2.3	1.1	Chihuahua, Mexico (Western Neb. CC)	Played 2 minutes against Portland
5	Agustin Ambrosino	F	6-8	225	Jr.	2.1	1.4	Cordoba, Argentina (Salt Lake CC)	Played 1 minute against Portland
12	Josh Sharp	F	6-7	185	So.	4.9	4.3	Highland, Utah (Utah)	Had 1 assist and 1 rebound against Portland
20	Anson Winder	G	6-3	195	So.	2.5	1.1	Las Vegas, Nev. (Bishop Gorman HS)	Had 2 points and 3 assists against Portland
23	Cory Calvert	G	6-3	185	Fr.	2.1	0.7	Parker, Colo. (Chaparral HS)	Played 2 minutes against Portland
30	Cooper Ainge	G	6-0	175	Fr.	_	_	Wellesley, Mass. (Wellesley HS)	Is redshirting in 2012-13
33	Nate Austin	F	6-11	230	So.	3.5	4.4	Alpine, Utah (Lone Peak HS)	Had 2 points and 2 rebounds against Portland
42	lan Harward	С	6-11	215	Fr.	1.1	1.0	Orem, Utah (Orem HS)	Did not play against Portland
44	Bronson Kaufusi	F	6-7	260	Fr.	1.1	1.3	Provo. Utah (Timpview HS)	Had 2 points and 1 rebound against Portland

UTAH STATE

Overall Series Record: BYU leads 136-92

BYU Record in Provo: 84-32 BYU Record in Logan: 51-60 BYU Record at Neutral Sites: 1-0 BYU Record under Daye Rose: 3-3

Last 10 games vs. Utah State

12-14-02	Utah State	66-56	W	
12-23-03	at Utah State	74-76	L	
12-1-04	at Utah State	57-71	L	
12-18-04	Utah State	62-84	L	
12-22-05	at Utah State	80-91	L	
12-16-06	Utah State	75-62	W	
12-6-08	vs. Utah State	68-63	W	
12-2-09	at Utah State	61-71	L	
11-17-10	Utah State	78-72	W	
11-11-11	at Utah State	62-69	L	

Utah State's projected starting lineup

No.	Name	Ht.	Pos.	Ppg	Rpg
1	Ben Clifford	6-7	F	3.9	3.6
15	Marvin Jean	6-4	F	4.4	2.5
5	Jarred Shaw	6-10	С	14.1	8.3
00	Marcel Davis	6-2	G	7.0	2.1
21	Spencer Butterfield	6-3	G/F	11.6	6.0

Utah State's last game

W, 73-69 vs. New Mexico State, 2/16/13

BYU	CATEGORY	UTAH STATE
19-8, 9-4	W-L	18-6, 9-5
6-4	Last 10	5-5
3-2	Last 5	4-1
78.3	PPG	68.9
69.3	Opp PPG	62.1
+9.0	Margin	+6.8
.464	FG%	.477
.426	FG% Def	.415
.339	3FG%	.378
5.8	3FG/Game	5.7
.341	Opp 3FG%	.333
.722	FT%	.716
38.6	RPG	36.9
35.1	Opp RPG	27.6
+3.6	Margin	+9.3
16.5	Assist/Game	14.8
12.0	TO/Game	12.7
14.8	Opp TO/Game	9.6
+2.8	Margin	-3.1
8.9	Steals/Game	4.8
2.7	Blocks/Game	3.8

BY THE NUMBERS

Dave Rose and the Cougars have the second-longest current streak of consecutive 25-win campaigns in the country at six (2006-07 to 2011-12). Only Bill Self and Kansas, owners of seven-consecutive 25-win seasons (2005-06 to 2011-12), have a longer current streak. BYU has also advanced to the NCAA Tournament for six-straight seasons.

Brandon Davies has taken 18 charges through 27 games, including a season high of three vs. Tennessee State. He has now taken 49 charges the last two seasons, including 31 in 2011-12. Nate Austin has taken seven charges this season after drawing 29 offensive fouls last season.

Brandon Davies has eight double-doubles this season, with 22 points and 10 rebounds vs. UTSA, 21 and 10 vs. Montana, 26 and 17 at Baylor, 27 and 10 vs. Northern Arizona, 20 and 10 at Portland, 20 and 12 at Pepperdine, 16 and 11 vs. Santa Clara and 20 and 10 at San Diego. He now has 21 career double-doubles, including nine last season.

The number of points Tyler Haws scored against Virginia Tech, a career high and the second-most scored by an individual in the NCAA Division I this season. The 42 points are also a BYU sophomore record and tied for the eighth most in program history. Haws also broke the family record of 40 set by his father Marty Haws in 1989.

Dave Rose (2005 to present) is second all-time in BYU basketball history with 204 career victories, behind only the great Stan Watts, who coached the Cougars to 371 wins from 1949 to 1972 and was inducted into the Naismith Memorial Basketball Hall of Fame in 1986.

CARLINO NAMED WCC PLAYER OF THE WEEK - FEB. 2, 2013

Matt Carlino was named WCC Player of the Week after leading BYU to wins over Pepperdine and Santa Clara while averaging 20.0 points, 5.0 assists and 2.5 steals while shooting .464 on FGs, .444 from three and 1.000 on FTs.

HAWS NAMED WCC PLAYER OF THE WEEK - JAN. 14, 2013

Tyler Haws was named WCC Player of the Week after leading BYU to wins over Pepperdine and Santa Clara while averaging 24.0 points and shooting .643 from the field, .400 from three and .909 from the free throw line.

HAWS NAMED WCC, SI.COM, NBC SPORTS PLAYER OF THE WEEK - DEC. 31, 2012

Tyler Haws was named player of the week by the WCC, Sl.com and NBC Sports after leading BYU to wins over Northern Arizona and Virginia Tech. Haws averaged 28.5 points, 3.5 rebounds, 2.5 assists and 2.0 steals.

DAVIES NAMED WCC PLAYER OF THE WEEK - DEC. 17, 2012

The WCC named Brandon Davies the Men's Basketball Player of the Week for his career-high 33 points and added eight rebounds and one block in BYU's 78-68 victory at Weber State.

BYU BASKETBALL ON KSL NEWSRADIO, 102.7 FM AND 1160 AM; SIRIUSXM 143

The "Voice of the Cougars" is KSL's Greg Wrubell, in his 17th season as the play-by-play broadcaster for BYU Basketball. Joining Wrubell on the broadcasts is former Cougar letterman Mark Durrant, in his 16th year as game analyst. All game broadcasts start one hour prior to tipoff with "Cougar Pregame Live."

Other Ways to Listen

Fans can listen to the radio broadcasts via ksl.com and byuradio.org, and via the KSL and KSLGameCenter apps for iPhone and Android. Those in the Marriott Center can listen to home game broadcasts by tuning their portable radios to KSL's delay-free and static-free in-arena translator at 1100 AM.

Network Affiliates

KMGR 95.9 FM - Manti, Utah KSUB 590 AM - Cedar City, UT KDXU 890 AM - St. George, Utah KTHK 105.5 FM - Idaho Falls, Idaho

"BYU Basketball with Head Coach Dave Rose" on KSL Newsradio/BYU Radio

Dave Rose's weekly radio show is broadcast live from Legends Grille on the BYU campus, Tuesdays from 7 to 8 p.m. MST. The show will feature appearances by BYU players and coaches, and a question-and-answer segment with Coach Rose.

"BYU Basketball with Head Coach Dave Rose" on KSL 5 TV

Dave Rose's weekly television show airs Sunday evenings at 11:05 p.m. MST. The show will include game recaps and previews, and an "X's and O's" segment with Coach Rose.

LAST TIME OUT - BYU SOARS OVER PILOTS IN 86-72 VICTORY

PROVO, Utah – Four players scored in double figures as the BYU men's basketball team grounded the Portland Pilots 86-72 on Saturday night at the Marriott Center.

"I'm really pleased with how we shared the ball on offense," BYU head coach Dave Rose said. "Our emphasis in the last week was to try to get our guys to compete together as a group on both ends of floor. Defensively we were really together as a group in man and zone. The guys came to play and trusted each other."

BYU (19-8, 9-4) shot 59.6 percent for the game on 34 of 57 shots – the team's best shooting night of the season – while Portland (10-18, 3-10) went 28 of 60 for 46.7 percent.

Former Cougar greats Mel Hutchins and Roland Minson were honored at halftime with a special jersey retirement ceremony. Hutchins was an All-American, NBA Rookle of the Year and with Minson, led the Cougars to the 1951 NIT Championship. Minson was BYU's all-time leading scorer with 1,407 career points for 22 years until the record was broken in 1973 and was the MVP of the NIT.

BYU opened the game with a 10-6 lead, six points coming from Haws and four from Davies. Cusick added a triple to make it a 13-6 lead with 13:00 to play in the first half.

The trey was part of a 9-3 run that built the Cougar lead to 17-9 over the next two minutes. Cusick added another 3-pointer with 11:10 to go until the break.

A 10-0 Cougar run had the Pilots trailing at 27-12 with 8:20 left until halftime. Portland broke up the run with a made free throw but Haws quickly responded with a long two on the next possession.

Brock Zylstra drilled a three and Haws added a short jumper around the three-minute mark to build the Cougar lead to 41-22.

Down the stretch of the first half, Carlino added one more trey for BYU to push the lead to 46-25 at the break. The Cougars shot over 60 percent for the first half and Haws led with 15 points while Davies added 11.

In the opening minutes of the second half, Cusick drained his third trey of the game to put the Cougars up 52-32. Davies banked in a jumpshot to make it 60-38 with 13:48 to go but Portland had some fight left, knocking down their sixth 3-pointer to keep the lead under 20. A short 7-2 run by the Pilots made it 62-45 with 11:39 on the clock.

BYU wouldn't have anything to do with a Pilot comeback however, putting together a 6-0 stretch to push the lead back to 24 at 71-47 with 9:17 to go.

With 4:30 left in the game Portland's Tanner Riley knocked down a triple but Zylstra answered with a spinning layup on the next trip down for BYU. Riley tried to spark the Pilots with another trey in return but Haws was right back at it with a 3-pointer of his own to make it 82-62. The Cougars would go on to win 86-72.

BYU hosts Utah State on Tuesday, Feb. 19 at 7 p.m MST in the Marriott Center. The game will be televised on BYUtv and broadcast on KSL Newsradio 102.7 FM and 1160 AM.

BYU BASKETBALL NOTES

QUICK FACTS

University Information

Location: Provo, Utah 84602 Elevation: 4,553 feet Enrollment: 32,955 (Daytime) Founded: October 15, 1875

Owned: The Church of Jesus Christ of Latter-day Saints

Nickname: Cougars Mascot: Cosmo Colors: Blue and White

Arena (capacity): Marriott Center (20,900) Conference: West Coast Conference President: Cecil O. Samuelson (Utah, 1966) Athletic Director: Tom Holmoe (BYU, 1983) Athletic Website: BYUcougars.com Tickets: (801) 422-BYU1 or (800) 322-BYU1

2012-13 Preview

Lettermen Returning/Lost: 8/6

Newcomers: 4

Returning Redshirt Freshmen: 1 Starters Returning/Lost: 4/2*

Returning Points: 56.9% (1,552 of 2,727 points)
Returning Rebounds: 66.1% (890 of 1,347 rebounds)
Returning Assists: 69.1% (414 of 599 assists)
Returning Blocks: 53.2% (82 of 154 blocks)
Returning Minutes: 63.4% (4,439 of 7,000 minutes)
*Includes Tyler Haws, who started as a freshman

2011-12 Review

Overall Record: 26-9

Conference Record/Finish: 12-4 (3rd)

2012 Postseason: (1-1) Lost, NCAA Second Round (Louisville) vs. Marquette, 68-882012 Final National Ranking: NR/NR

BYU Coaching Staff

Head Coach: Dave Rose Alma Mater (year): Houston (1983)

Record at School (years): 204-62 (8th year) Career Division I Record (years): same Basketball Office Fax: (801) 422-5965 Assistant Coaches (Alma Mater, year)

Terry Nashif (BYU, 2005) Tim LaComb (Utah, 2006) Mark Pope (Kentucky, 1996)

Dir. of Basketball Operations: Mike Hall (BYU, 2005) Coord. of Player Development: Garrett Faucette (BYU, 2008)

BYU History

First Year of Basketball: 1903

Overall All-Time Record: 1685-1022 (.622)

Winning Seasons: 85 (last 2012)

Regular Season Conf. Championships: 29 (last 2011) Postseason Appearances (record): 37 (26-37)

Total NCAA Appearances (record): 27 (15-29) Last NCAA Appearance: 2012

First Round: W vs. No. 14 seed Iona, 78-72 Second Round: L vs. No. 3 seed Marquette, 68-88

Total NIT Appearances (Record): 10 (12-8)

Last NIT Appearance: 2006 Result: (0-1) lost at Houston, 77-67

Name	Opponent	Date	Pts
Nate Wolters, SDSU	IPFW	2/7/13	53
Travis Bader, Oakland	IUPUI	1/24/13	47
Michael Lyons, Air Force	Colorado St.	2/16/13	45
Sam Prescott, Mt. St. Mary's	Bryant	2/14/13	44
Tyler Haws, BYU	Virginia Tech	12/29/12	42
Kyle Vinales, Central Conn. St.	Wagner	2/14/13	42
Preston Blackman, Savannah St.	Morgan St.	1/14/13	41
Andre Hollins, Minnesota	Memphis	11/23/12	41
Trevis Simpson, UNC Greensboro	Chattanooga	1/27/13	41

2012-13 STORYLINES AND NOTES

Player and team notes

- Dave Rose earned his 200th career victory with a 74-57 win over San Diego on Jan. 19, 2013. Stan Watts is
 the only other coach in BYU history with 200-plus wins. Watts won his 200th game during his 12th season at
 the helm on Feb. 2, 1961 at New Mexico. It was his 329th career game (Watts' career record was 371-254 in
 23 seasons). Rose is in his eighth season and earned win number 200 in his 259th game.
- Tyler Haws has scored 20-plus points 18 times this season. He opened the year with six-straight 20-point games and later had a streak of seven-consecutive 20-point games.
- Matt Carlino has scored in double figures in 12 of 13 WCC games. During that stretch he is averaging 15.4 points, 3.4 rebounds, 5.1 assists and 2.8 steals. His assist to turnover ratio during that time is 2.1 to 1.
- BYU has completed four comebacks after trailing at the half this season. The Cougars trailed Utah and San Francisco by nine at the half and won 61-58 and 80-76. BYU trailed Pepperdine by five at the half at home and came back to win 76-51. The Cougars trailed at Pepperdine 31-20 but bounced back in the second half to win 63-61.
- BYU shot a season-best .596 from the field against Portland on Feb. 16, surpassing the .583 the Cougars shot at home against Santa Clara on Feb. 2. BYU has shot .500 of better 12 times this season and is 11-1 in those games. The Cougars also had 26 assists against the Pilots, one off the season high of 27 set against Eastern New Mexico. BYU did set a season best with a 3.3 to 1 assist to turnover ratio against Portland.
- BYU has been a better shooting team since starting league play. The Cougars are shooting better from the field (.479 in WCC play to .450 in nonconference games) and from three (.369 to .315). BYU has also shown big improvements in the steals category, increasing its per game average from 8.4 per game in non-league games to 9.4 per game in WCC games. At 8.9 steals per game in all games, the Cougars are on pace to set the program record for steals per game and steals in a season.
- Tyler Haws has shot 100 percent from the line while attempting at least 10 free throws in three games this season, tied with Russell Larson (1993-94) and Ken Roberts (1994-95) for most perfect days from the line (minimum of 10 attempts). Haws has four such games in his career, tied for the most in BYU history with Jimmer Fredette. Danny Ainge, Lee Cummard, Larson and Roberts are tied for second on the career list with three.

Haws's big day

On Dec. 29, 2012, Tyler Haws scored a career-high 42 points against Virginia Tech as he hit 14 of 25 from the field, 6 of 8 from three and 8 of 9 from the free throw line. See below for some of the records Haws set in his breakout game:

- Most points scored by a BYU sophomore
- Tied for eighth-most points scored by an individual in BYU history
- · Most points scored by a BYU player not named Jimmer Fredette since 1961 (Bob Skousen, 47 vs. UCLA)
- Gives BYU a father-son duo in the 40-point club (Haws's father Marty scored 40 vs. Siena in 1989)

Haws the closer

Tyler Haws has played some of his best basketball in the final five minutes of games this season. Against Cal State Northridge, BYU trailed 74-73 with less than four minutes remaining. Haws hit a jumper with 3:44 to go to give BYU the lead and had 10 of the Cougars' final 14 points to help secure the 87-75 win. Against Utah, BYU trailed 58-56 before Haws completed a three-point play with 2:47 to go. He added two free throws with 16 seconds remaining to secure the 61-58 win. After struggling from the field the first 35 minutes at Weber State, Haws scored nine points in the last five minutes on 3 of 3 shooting from the field and 2 of 2 from the free throw line. Against Saint Mary's he scored six points in the final five minutes, including four in the last 41 seconds. For the season, Haws is 31 of 46 from the field, 7 of 9 from three and 20 of 22 from the free throw line in the last five minutes of games.

Fast start for Tyler Haws

Tyler Haws opened 2012-13 with six-straight 20-point games, the second best such streak in program history. Only Devin Durrant started a season with more consecutive 20-point games, seven in 1983-84. Danny Ainge, Kresimir Cosic and Michael Smith started seasons with five-straight 20-point games.

Davies does it all

Brandon Davies has stuffed the stat sheet this season, averaging 18.0 points, 7.7 rebounds, 2.4 assists, 1.2 blocks and 1.4 steals in 27 games. Last season he became the second Cougar in program history to average at least one of everything (points, rebounds, assists, steals and blocks). Russell Larson is the only other BYU player to produce a 'one of everything' season and did so twice, in 1993-94 and 1994-95 (blocks and steals were not tracked until the 1977-78 season).

Dave Rose

BYU head coach Dave Rose has led BYU to its most successful eight-year run since taking over in 2005. His career record of 204-62 ranks him second in BYU history in total victories and first in winning percentage (.767). Rose has been named conference coach of the year three times, district coach of the year twice and has guided the Cougars to four conference titles, six NCAA Tournament appearances and six 25-win seasons. In 2010 he led BYU to its first NCAA Tournament win in 17 years and the Cougars have also won at least one tournament game in the two seasons since, including a trip to the Sweet 16 in 2011.

Rose among the nation's best

Da	Dave Rose is sixth in career winning percentage among active NCAA Division I head coaches (as of 2/17/13).												
	Coach	Yrs.	W	L	Pct.	Co	ach	Yrs.	W	L	Pct.		
1	Mark Few, Gonzaga	14	367	92	.800	6	John Calipari, Kentucky	21	522	160	.765		
2	Roy Williams, UNC	25	692	177	.796	7	Mike Krzyzewski, Duke	38	949	294	.763		
3	Brad Stevens, Butler	6	160	45	.780	8	Bo Ryan, Wisconsin	29	668	212	.759		
4	Thad Matta, Ohio State	13	341	102	.770	9	Jamie Dixon, Pittsburgh	10	258	83	.757		
5	Dave Rose, BYU	8	204	62	.767	10	Bill Self, Kansas	20	497	162	.754		

HONORS CANDIDATES

Brandon Davies • All-WCC Candidate

- Has scored in double figures 26 times and shot .500 or better in 17 of 27 games
- WCC Player of the Week Dec. 17
- Had four-consecutive double-doubles with 20 and 11 at Portland, 20 and 12 at Pepperdine, 16 and 11 vs. Santa Clara and 20 and 10 at San Diego
- Posted 27 points and 10 rebounds vs. Northern Arizona for his fourth double-double of the season
- Had 33 points on 14 of 17 shooting at Weber State and added 8 boards
- At Baylor had 26 points and a season-high 17 rebounds
- Totaled 21 points, 10 boards, 6 assists, 2 blocks and 4 steals vs. Montana
- Registered a double-double with 22 points and 10 rebounds vs. UTSA and added 3 assists and a block
- Posted 28 points, 9 boards, 3 assists, 3 blocks and 2 steals vs. Georgia State
- Earned a spot on the Wooden Award Preseason Top 50 and the Lute Olson Award Preseason All-America team
- Named preseason All-WCC by the league's coaches

Tyler Haws • All-WCC Candidate

- Has scored 20-plus points in 18 of 27 games and double figures in 25 of 27 games
- WCC Player of the Week Dec. 31 and Jan. 14
- Scored a career-high 42 points vs. Virginia Tech, the second-most scored in NCAA Division I this season
- Had 28 points, 8 boards, 3 assists and 2 steals against Portland
- Scored 27 points at San Diego on 10 of 17 shooting from the field and 2 of 2 from three
- Had 24 points on 8 of 14 shooting from the field and 7 of 7 from the FT line against Pepperdine
- Had 24 points on 10 of 14 shooting and added 5 rebounds and 3 steals at Santa Clara
- Totaled 23 points and 7 boards vs. Saint Mary's
- Had 23 points, 6 rebounds and 3 assists at Weber State
- Scored 32 points vs. CSUN
- Had 21 points, 8 rebounds, 4 assists and 2 steals vs. Notre Dame and earned a spot on the Acura CVC Classic All-Tournament Team
- Totaled 22 points and 4 boards and hit 8 of 9 free throws in season opener vs. Tennessee State

Matt Carlino • All-WCC Candidate

- In league games is averaging 15.4 points, 3.4 rebounds, 5.1 assists and 2.8 steals per game
- Has posted 3-plus steals in 8 of 13 conference games
- Named WCC Player of the Week, Feb. 4
- Scored 28 and added 6 assists and 2 steals vs.
 Pepperdine
- Scored 20-plus points in consecutive games for the first time in his career (vs. LMU and at San Francisco)
- At Santa Clara had 13 points, 8 assists, 5 rebounds and 3 steals
- Had 12 points, 5 rebounds, 4 assists and 3 steals at Pepperdine
- Totaled 13 points, 4 assists, 4 rebounds and 2 steals vs. Pepperdine
- At San Francisco scored a season-high 22 points and added 7 rebounds, 4 assists and 5 steals
 Had 21 points, 5 rebounds, 5 assists and 4 steals
- in the WCC opener vs. LMU
- Against Utah had 19 points, hit 5 3-pointers and added 5 assists and 3 steals

2012-13 BYU STARTI	NG LINEUPS				
Opponent	(1)	(2)	(3)	(4)	(5)
Tennessee State	Carlino	Zylstra	Haws	Sharp	Davies
Georgia State	Carlino	Zylstra	Haws	Sharp	Davies
vs. Florida State	Carlino	Zylstra	Haws	Sharp	Davies
vs. Notre Dame	Carlino	Zylstra	Haws	Sharp	Davies
UTSA	Carlino	Zylstra	Haws	Sharp	Davies
Cal State Northridge	Cusick	Zylstra	Haws	Ambrosino	Davies
vs. Montana	Cusick	Zylstra	Haws	Sharp	Davies
at Iowa State	Cusick	Zylstra	Haws	Sharp	Davies
Utah	Cusick	Zylstra	Haws	Sharp	Davies
at Weber State	Carlino	Cusick	Haws	Sharp	Davies
Eastern New Mexico	Carlino	Cusick	Haws	Austin	Davies
at Baylor	Carlino	Cusick	Haws	Austin	Davies
Northern Arizona	Carlino	Zylstra	Haws	Sharp	Davies
vs. Virginia Tech	Carlino	Zylstra	Haws	Sharp	Davies
Loyola Marymount	Carlino	Zylstra	Haws	Sharp	Davies
at San Francisco	Carlino	Zylstra	Haws	Sharp	Davies
Pepperdine	Carlino	Zylstra	Haws	Sharp	Davies
at Santa Clara	Carlino	Zylstra	Haws	Sharp	Davies
Saint Mary's	Carlino	Zylstra	Haws	Sharp	Davies
San Diego	Carlino	Zylstra	Haws	Sharp	Davies
at Gonzaga	Carlino	Zylstra	Haws	Sharp	Davies
at Portland	Carlino	Zylstra	Haws	Sharp	Davies
at Pepperdine	Carlino	Zylstra	Haws	Sharp	Davies
Santa Clara	Carlino	Winder	Haws	Zylstra	Davies
at San Diego	Carlino	Zylstra	Haws	Sharp	Davies
San Francisco	Carlino	Zylstra	Haws	Sharp	Davies
Portland	Carlino	Cusick	Haws	Zylstra	Davies
Utah State					
at Saint Mary's					
Gonzaga					
at Loyola Marymount					
Won-Loss Records	(1)	(2)	(3)	(4)	(5)
12-6	Carlino	Zylstra	Haws	Sharp	Davies
2-1	Cusick	Zylstra	Haws	Sharp	Davies
1-1	Carlino	Cusick	Haws	Austin	Davies
1-0	Carlino	Cusick	Haws	Sharp	Davies
1-0	Cusick	Zylstra	Haws	Ambrosino	Davies
1-0	Carlino	Cusick	Haws	Zylstra	Davies
1-0	Carlino	Winder	Haws	Zylstra	Davies

GAMES PLAYED						
	2012-13	Career				
Brandon Davies	27 (19-8)	126 (102-24)				
Brock Zylstra	27 (19-8)	110 (86-24)				
Tyler Haws	27 (19-8)	62 (49-13)				
Craig Cusick	27 (19-8)	62 (45-17)				
Nate Austin	27 (19-8)	62 (45-17)				
Anson Winder	23 (16-7)	57 (42-15)				
Josh Sharp	27 (19-8)	55 (39-16)				
Matt Carlino	27 (19-8)	52 (37-15)				
Agustin Ambrosino	25 (17-8)	same				
Raul Delgado	20 (16-4)	same				
Cory Calvert	19 (14-5)	same				
Ian Harward	20 (15-5)	same				
Bronson Kaufusi	11 (8-3)	same				

GAMES STARTED	D	
	2012-13	Career
Brandon Davies	27 (19-8)	89 (69-20)
Tyler Haws	27 (19-8)	60 (47-13)
Brock Zylstra	24 (17-7)	52 (37-15)
Matt Carlino	23 (16-7)	47 (34-13)
Anson Winder	1 (1-0)	16 (13-3)
Craig Cusick	8 (6-2)	11 (8-3)
Josh Sharp	22 (15-7)	same
Nate Austin	2 (1-1)	3 (2-1)
Agustin Ambrosino	1 (1-0)	same

Streak	12-13	Overall
Current won/loss streak	1 win	same
At home	1 win	same
On the road	1 loss	same
On a neutral floor	2 wins	same
At home vs. Nonconference	7 wins	10 wins
At home vs. WCC	1 win	same
On the road vs. Nonconference	1 loss	same
On the road vs. WCC	1 loss	same
On a neutral floor vs. Nonconference	2 wins	same
On a neutral floor vs. WCC	_	1 loss
At regular season tournament	2 losses	same
At WCC Tournament	_	1 loss
NCAA Tournament	_	1 loss
At NIT	_	2 losses
Games with a 3-point make	27	537

_		
	LEADS AND DEFICIT	S, BYU'S BIGGEST
	halftime lead	25 (twice, last vs. VT, 12/29/12)
ļ	halftime lead lost in defeat	9 (48-39 vs. USF, 2/9/13)
ļ	halftime deficit	19 (21-40 at Gonzaga, 1/24/13)
ļ	halftime deficit erased in victory	11 (20-31 at Pepperdine, 1/31/13)
ļ	overall lead	44 (92-48 vs. LMU, 1/3/13)
1	margin of victory	41 (92-51 vs. LMU, 1/3/13)
1	margin of defeat	21 (62-83 at Iowa State, 12/1/12)
1	lead lost in defeat	16 (20-4 vs. SMC, 1/16/13)
1	overall deficit	27 (50-77 vs. Florida St., 11/16/12)
	deficit overcome in victory	12 (19-31 vs. Utah, 12/8/12) 12 (32-44 at USF, 1/5/13) 12 (22-34 at Pepperdine, 1/31/13)

BYU BASKETBALL NOTES

	74.												11012	
BYU CARE	ER AND S	SEASC	N RA	NKINGS										
CAREER				O4 Daney Daylor	1007.00	77 011	200	E Markellaura 10	000 00 10	0 500 41	40 Providen Pari	0000 40	~	_
CAREER Points				24. Danny Bower 25. Travis Hansen	1997-99 2000-03	77-211 76-206		5. Marty Haws 19	986-90 12	3 502 4.1	12. Brandon David 15. Fred Roberts	es 2009-13 1978-82	21 20	
Name	Years	GP	Points			73-227		Blocks			16. Greg Kite	1976-62	18	
1. Jimmer Fredette	2007-11	139	2599		9-10. 12-13			Name	Years	GP Blocks	16. Steve Kramer	1963-66	18	
2. Danny Ainge	1977-81	118	2467	.,				1. Greg Kite	1979-83	112 208	18. Trent Plaisted	2004-08	17	
3. Michael Smith	83-84, 86-89	122	2319	Rebounds				2. Shawn Bradley	1990-91	34 177	18. Ken Roberts	90-91, 93-96	17	
4. Devin Durrant	78-80, 82-84	117	2285	Name	Years	GP R	ebounds	Noah Hartsock	2008-11	129 177	20. Jim Eakins	1965-68	16	
Russell Larson	1991-95	129	1885		33-84, 86-89	122	922	 Russell Larson 	1991-95	100 166	20. Tom Gneiting	1984-87	16	
6. Fred Roberts	1978-82	119	1841	Kresimir Cosic	1970-73	79	919	5. Alan Taylor	1976-80	110 119				
7. Jeff Chatman	1984-88	122	1824	2. Alan Taylor	1976-80	110	919	6. Brandon Davies		126 120	SEASON			
8. Mekeli Wesley	1997-01 98-99. 01-04	115 120	1740 1715	Greg Kite Fred Roberts	1979-83 1978-82	112 119	847 838	7. Jeff Chatman 7. Trent Plaisted	1984-88 2004-08	122 107 103 107	Points Per Game	e Season Gl	P Points	A.,
Mark Bigelow Roberts	90-99, 01-04	126	1652	6. Steve Trumbo	1976-62	116	835	9. Lee Cummard	2004-06	131 106	1. Jimmer Fredette	2010-11 3		28.9
11. Lee Cummard	2005-09	131	1569	7. Russell Larson	1991-95	129	821	9. Lee Guilliadu	2000-09	131 100	2. Devin Durrant	1983-84 3		27.9
12. Brandon Davi		126	1529	8. John Benson	1954-57	78	803	Steals			3. Michael Smith	1988-89 29		26.4
13. Jonathan Tavernar		132	1519	9. Mark Handy	1973-77	96	801	Name	Years	GP Steals	Danny Ainge	1980-81 32		24.4
14. Kresimir Cosic	1970-73	79	1513	10. Bruce Burton	1960-63	78	776	1. Jackson Emery 0	5-06, 08-11	133 249	5. Dick Nemelka	1965-66 25	5 599 2	24.0
15. Jay Cheesman	1973-77	103	1408	Brandon Davies	2009-13	126	762	Danny Ainge	1977-81	118 195	Devin Durrant	1982-83 29		22.8
16. Roland Minson	1948-51	106	1407		90-91, 93-96	126	753	Marty Haws	1986-90	123 182	Kresimir Cosic	1971-72 26		22.3
17. Andy Toolson	84-85, 87-90	117	1388		1953-56	73	721	4. Jimmer Fredette	2007-11	139 167	8. Jimmer Fredette	2009-10 34		22.1
18. Trent Plaisted	2004-08	103	1372	14. Jay Cheesman	1973-77	103	712	5. Jonathan Tavernari	2006-10	132 165	9. Timo Saarelainen	1984-85 29		22.0
19. Joe Nelson	1947-50	89	1360	15. Jeff Chatman	1984-88	122	696	6. Scott Sinek	1981-85	115 140	10. John Fairchild	1964-65 28		21.5
20. Marty Haws	1986-90	123	1337	16. Lee Cummard	2005-09	131	686		6-88, 90-92	129 138	11. Michael Smith	1987-88 32		21.2
21. Dick Nemelka	1963-66	78	1299	16. Trent Plaisted	2004-08	103	686	8. Russell Larson	1991-95	129 131	12. Danny Ainge	1977-78 30		21.1
22. Alan Taylor 23. Jackson Emery	1976-80 05-06, 08-11	110 133	1284 1235	18. John Fairchild 19. Nick Mateljan	1963-65 1951-54	53 77	678 673	9. Lee Cummard 10. Matt Montague 9	2005-09 6-97, 99-02	131 129 122 124	13. Tyler Haws 14. John Fairchild	2012-13 2 3 1963-64 25		21.0 20.3
24. Doug Richards	1971-74	78	1218	20. Jonathan Tavernari	2006-10	132	660	11. Brandon Davies 2		126 122	15. Doug Richards	1903-04 2		20.3
25. Gary Trost	87-88, 90-93	114	1205	21. Kari Liimo	1966-69	76	655	12. Randy Reid	1992-96	125 118	ro. Doug monardo	101017 20	J JLI 4	_0.0
26. Eldon Brinley	1927-31	_	1195		78-80, 82-84	117	643	,	18-99, 01-04	120 116	Steals Per Game)		
27. Noah Hartsock	2008-12	134	1191	23. Mekeli Wesley	1997-01	115	617	•	0-91, 93-96	126 104	Name	Season Gl	P Steals	Avg
28. Joe Richey	1950-53		1177						1-92, 95-98	85 102	1. Jackson Emery	2010-11 3		2.73
29. Randy Reid	1992-96	125	1170	Offensive Rebound	ds			Terrell Lyday	1999-01	66 99	Jackson Emery	2009-10 3	5 91 2	2.60
30. Kari Liimo	1966-69	76	1156	Name	Years		Off Reb	Mekeli Wesley	1997-01	115 97	Marty Haws	1989-90 30		2.20
31. Elwood Romney	1929-33	_	1150		90-91, 93-96	126	268	18. Robbie Reid	1993-95	64 94	4. Matt Carlino	2012-13 2		2.07
32. Doug Howard	1967-70	79	1143	Russell Larson	1991-95	129	245	19. Scott Runia	1976-80	110 92	5. Danny Ainge	1977-78 30		2.00
33. Travis Hansen	2000-03	86	1137	3. Trent Plaisted	2004-08	103	231		2011-13	52 92	6. Robbie Reid	1994-95 32		1.91
34. Steve Schreiner	1988-91	93	1128	4. Brandon Davies		126	227	21. Mike Hall	2003-05	60 89	7. Terrell Lyday	1999-00 3		1.88
35. Mel Hutchins	47-48, 49-51	95 53	1123 1109	,	37-88, 90-93	114	210 202	22. Rafael Araujo	2002-04	62 88 128 87	8. Danny Ainge	1978-79 21 1988-89 29		1.70 1.66
36. John Fairchild 37. Gary Earnest	1963-65 1958-61	55 77	1108	6. Lee Cummard 7. Keena Young	2005-09 2004-07	131 188	202		9-90, 92-95 11-02, 04-07	115 85	 Marty Haws Brett Applegate 	1988-89 29 1983-84 3		1.45
38. Terrell Lyday	1999-01	66	1105	7. Noona roung	2004-07	100	201		2-84, 86-88	118 84	To. Drett Applegate	1300-04 0	1 31	1.40
39. Mark Handy	1973-77	96	1098	Assists					4-85, 87-90	117 84	SINGLE GAME			
40. Bruce Burton	1960-63	78	1089	Name	Years	GP	Assists	27. Marty Perry	1982-85	85 83	Points			
41. Keena Young	2004-07	88	1068	Matt Montague 9	96-97, 99-02	122	570	, ,	1-83, 85-87	97 82	Name	Date, Opponen	t P	oints
42. Scott Runia	1976-80	110	1051	2. Danny Ainge	1977-81	118	539	28. Jeff Chatman	1984-88	122 82	1. Jimmer Fredette	3/11/11, vs. Nev	v Mexico	52
43. Bernie Fryer	1970-72	55	1030	3. Nathan Call 8	86-88, 90-92	129	528	30. Fred Roberts	1978-82	119 81	Jimmer Fredette	12/28/09, at Ariz		49
44. Dave Eastis	1958-61	69	1015	Jimmer Fredette	2007-11	139	515		8-80, 82-84	117 77	Jimmer Fredette	1/11/11, at Utah		47
 Tyler Haws 	09-10, 12-13	62	964	5. Marty Haws	1986-90	123	502	•	2009-13	110 77	3. Bob Skousen	12/2/61, UCLA		47
				6. Randy Reid	1992-96	125	458	•	5-76, 78-81	112 76	5. Jimmer Fredette	3/11/10, vs. TCL		45
Free Throw Perc				7. Scott Runia	1976-80	110	405		1000.03	122 76 88 76	6. Dave Eastis	2/5/60, New Me		44
Name 1. Tyler Haws	Years 09-10, 12-13	FTM-FTA		8. Lee Cummard 9. Austin Ainge	2005-09 2003-07	131 101	372 355	33. Jared Miller 36. Austin Ainge	1990-93 2003-07	88 76 101 75	7. Jimmer Fredette 8. Jimmer Fredette	1/26/11, San Die 1/22/11, at Colo		43 42
2. Jimmer Fredette	2007-11	627-711		10. Fred Roberts	1978-82	119	341	37. Brett Applegate	1982-84	60 74	8. Tyler Haws	12/29/12, vs.		
3. Michael Smith	83-84, 86-89				32-84, 86-88	118	330	or. Brottr pplogato	1002 0 1	00 71	o. Tylor ridino	12/20/12, 10		
4. Lee Cummard	2005-09	294-349		,	75-76, 78-81	112	329	Steals Per Game						
5. Reid, Randy	1992-96	338-407			33-84, 86-89	122	317		Years GF	Steals Avg				
6. Mark Heslop	1988-92	101-122	.828		05-06, 08-11	133	312	1. Jackson Emery 05-0	06, 08-11 13	3 249 1.87				
7. Brian Taylor	82-84, 86-88	229-277	.827	Scott Sinek	1981-85	115	311	2. Matt Carlino 20	11-13 52	2 92 1.77				
8. Nick Sanderson	1991-93	181-219		Marty Perry	1982-85	85	299		977-81 11					
9. Gary Batchelor	1960-63	251-304			90-91, 93-96	126	272		999-01 66					
10. Scott Runia	1976-80	161-195	.826		78-80, 82-84	117	268		003-05 60					
2 Daint Field Co	ala Mada				98-99, 01-04	120	260	6. Marty Haws 19	986-90 12	3 182 1.48				
3-Point Field Go		ECM SEC	ΔDot		39-90, 92-95	128	258	Wine Played In						
Name 1. Jimmer Fredette	Years 3 2007-11	3 FGM-3FG 296-752		21. Chris Nikchevich 22. Matt Carlino	1982-85 2011-13	88 52	250 236	Wins Played In Name	Years	GP Wins				
2. Jonathan Tavernari	2007-11	265-698			2011-13 31-83, 85-87	97	235	1. Charles Abouo	2008-12	141 113				
Jackson Emery	05-06, 08-11			24. Robbie Reid	1993-95	64	226	2. Jimmer Fredette	2007-11	139 112				
Mark Bigelow	98-99, 01-04				95-96, 98-01	122	208	3. Noah Hartsock	2008-12	134 107				
5. Mike Rose	2003-07	163-381	.428	26. Andy Toolson 8	34-85, 87-90	117	198	4. Jackson Emery 0	5-06, 08-11	133 106				
6. Lee Cummard	2005-09	153-355	.431	27. Steve Trumbo	1978-82	116	195	Jonathan Tavernari	2006-10	132 103				
7. Andy Toolson	84-85, 87-90			28. Kevin Santiago	1988-90	59	193	6. Brandon Davies	2009-13	126 102				
8. Nick Sanderson	1991-93	129-350		29. Brandon Davies		126	190							
9. Terrell Lyday	1999-01	127-321			37-88, 90-93	114	186	Double-Doubles	.,					
10. Mark Heslop	1988-92	126-283			2006-10	132	182	Name	Years	DDs				
11. Michael Smith	83-84, 86-89				96-97, 98-00	63	171	Kresimir Cosic Iohn Fairabild	1970-73	47				
12. Randy Reid	1992-96	114-355			7-78, 79-82	106	168	John Fairchild Alan Taylor	1964-65	38				
13. Austin Ainge 14. Nathan Call	2003-07 86-88, 90-92	113-281		34. Brian Dignan 34. Ben Murdock	1997-99	55 66	157 157	Alan Taylor Steve Trumbo	1976-80	34 30				
15. Jimmy Balderson	01-02, 04-07			34. Beri Murdock 36. Mekeli Wesley	2006-08 1997-01	115	154		1978-82 3-84, 86-89	29				
16. Todd Christensen		109-294		37. Travis Hansen	2000-03	86	150	6. Brett Applegate	1982-84	28				
17. Robbie Reid	1993-95	96-265		or. naviorianosti	2000 00	00	100	7. Russell Larson	1991-95	27				
18. Mekeli Wesley	1997-01	91-257		Assists Per Game				8. Jay Cheesman	1973-77	26				
19. Brock Zylstra		86-247			Years G	GP As	t Avg	9. Rafael Araujo	2002-04	24				
20. Sam Burgess	04-05, 06-08	81-196				22 570		9. Kari Liimo	1966-69	24				
21. Shane Knight	1991-95	80-245	.327	2. Danny Ainge 19	977-81 1	18 539	9 4.6	11. Mark Handy	1973-77	22				
22. Mike Hall	2003-05	78-228		3. Matt Carlino 20		230		12. Bruce Burton	1960-63	21				
22. Michael Vranes	96-97, 98-00	78-201	.388	4. Nathan Call 86-8	38, 90-92 1	29 528	3 4.1	12. Paul Ruffner	1968-70	21				

BYU BASKETBALL

BYU'S RECORD WHEN		
Venue	2012-13	Under Rose
Overall	19-8	204-62
Home	12-2	114-10
Away	5-4	61-34
Neutral	2-2	29-18
Lead at the half/end of game	2012-13	Under Rose
BYU leads at the half	15-3	172-18
Opponent leads at the half	4-5	27-40
Score tied at the half	0-0	5-4
BYU leads w/5 min left	18-1	193-6
Opponent leads w/5 min left	1-7	9-55
Score tied w/5 min left	0-0	2-1
BYU leads w/1 min left	19-0	199-0
Opponent leads w/1 min left	0-7	3-58
Score tied w/1 min left	0-1	2-4
Game goes into overtime	0-0	6-3
BYU scores	2012-13	Under Rose
100-plus points	0-0	9-0
90-99 points	4-0	34-0
80-89 points	10-1	67-7
70-79 points	3-1	72-20
60-69 points	2-6	19-30
60 or less points	0-0	3-5
Opponent scores	2012-13	Under Rose
	0-0	1-0
100-plus points 90-99 points	0-0	3-6
	0-1	
80-89 points	5-4	9-22 36-29
70-79 points	9-0	
60-69 points		91-5
50-59 points	5-0	47-0 18-0
50 or less points	0-0	
BYU double figure scorers	2012-13	Under Rose
One player in double figures	0-0	1-4
Two players in double figures	2-3	24-17
Three players in double figures	12-3	80-28
Four players in double figures	4-1 1-1	67-11
Five players in double figures		26-2
Six players in double figures	0-0	6-0
Shooting and rebounding	2012-13	Under Rose
BYU shoots 50% or better	11-1	92-8
Opponent shoots 50% or better	1-4	13-25
BYU outshoots opponent	16-1	167-11
Opponent outshoots BYU	3-7	36-49
Teams shoot equal FG%	0-0	1-2
BYU outrebounds opponent	16-1	156-14
Opponent outrebounds BYU	2-7	39-45
BYU, opponent tie in rebounds	1-0	9-3
Wins, losses and rest	2012-13	Under Rose
Coming off a win	12-6	152-51
Coming off a loss	7-2	52-11
Two-plus days between games	14-6	176-49
One day between games	5-1	19-3
Playing the next day	0-1	9-10
Days	2012-13	Under Rose
Monday	0-0	2-0
monday		20.2
Tuesday	2-0	30-3
,	2-0 2-1	47-11
Tuesday		
Tuesday Wednesday	2-1	47-11


6	#BYUhoops	
---	-----------	--

On television	2012-13	Under Rose
All games on TV	19-7	168-55
On BYUtv	15-2	51-6
On ESPN	0-0	0-1
On ESPN2	0-2	2-8
On ESPNU	2-1	7-2
On TWC/Root Sports	2-0	2-0
On truTV	0-2	1-2
On CBS	0-0	4-5
Top 25	2012-13	Under Rose
vs. a top 25 opponent	0-2	8-18
as a top 25 team	0-0	57-16
Months	2012-13	Under Rose
November	5-2	38-8
December	5-2	49-13
January	7-2	49-17
February	2-2	44-9
March	0-0	24-15
Margin of victory/defeat	2012-13	Under Rose
1-4 points	3-1	19-13
5-9 points	0-1	35-14
10-15 points	3-3	50-20
16-19 points	6-1	25-11
20-29 points	4-2	46-4
30-39 points	2-0	18-0
40-49 points	1-0	7-0
50+ points	0-0	4-0

DUNKS		
	2012-13	Career
Brandon Davies	25	82
Nate Austin	4	8
Brock Zylstra	_	2
Tyler Haws	4	6
Josh Sharp	10	11
Anson Winder	1	2
Raul Delgado	1	1
Matt Carlino	1	1
BYU	46	
Opponents	32	

FREE THROW STREAKS					
Haws	50	2/13/10 - 11/9/12			
Haws	26	12/8/12 - 12/29/12			
Haws	19	11/21/12 - 11/28/12			
Haws	15	11/9/12 - 11/17/12			
Haws	15	1/16/13 - 1/25/13			
Haws	14	12/29/12 - 1/5/13			
Davies	12	11/21/12 - 11/28/12			
Haws	12	2/7/12 - 2/16/12			
Zylstra	11	3/13/12 - 11/24/12			

LATE GAME FREE THROWS							
Player	5:00-2:00	2:00-0:00					
Brandon Davies	13-20 (.650)	2-2 (1.000)					
Matt Carlino	7-9 (.778)	6-7 (.857)					
Tyler Haws	12-13 (.923)	6-7 (.857)					
Craig Cusick	0-0 (.000)	3-6 (.500)					
Anson Winder	2-3 (.667)	4-8 (.500)					
Josh Sharp	1-2 (.500)	0-0 (.000)					
lan Harward	0-0 (.000)	1-2 (.500)					
Agustin Ambrosino	0-0 (.000)	2-5 (.400)					
Cory Calvert	1-2 (.500)	2-2 (1.000)					
Raul Delgado	0-0 (.000)	2-2 (1.000)					
Nate Austin	0-1 (.000)	1-2 (.500)					
Totals	36-50 (.720)	29-43 (.674)					
Under Rose	469-652 (.719)	594-785 (.757)					





2012-13 SCOR	ING BY I	HALF (BYU-OP	PONENT	Γ)							
Opponent	1st half	Margin	FG %	2nd half	Margin	FG %	OT	Margin	FG %	Final	Margin	FG %
TENNESSEE STATE	34-28	+6	48.3-38.5	47-38	+9	61.5 -31.0	_	_	_	81-66	+15	54.5-33.8
GEORGIA STATE	44-26	+18	58.1-26.5	36-36	0	44.8-45.2	_	_	_	80-62	+18	51.7-35.4
vs. Florida State	35-44	-9	36.1-60.0	35-44	-9	30.8-56.0	_	_	_	70-88	-18	33.3-58.0
vs. Notre Dame	32-31	+1	42.3-35.5	36-47	-11	40.6-63.6	_	_	_	68-78	-10	38.1-52.1
UTSA	48-28	+20	55.9-39.3	33-34	-1	46.2-39.4	_	_	_	81-62	+19	51.7-39.3
CS NORTHRIDGE	46-40	+6	42.4-46.4	41-35	+6	51.6-38.9	_	_	_	87-75	+12	46.9-42.2
vs. Montana	42-31	+11	62.5 -48.0	43-29	+14	44.1-29.2	_	_	_	85-60	+25	51.7-38.8
at Iowa State	37-48	-11	42.4-51.7	25-35	-10	31.3-44.8	_	_	_	62-83	-21	36.9-48.3
UTAH	26-35	-9	29.0-46.4	35-23	+12	33.3- 25.0	_	_	_	61-58	+3	31.1-36.5
at Weber State	36-26	+10	48.0-40.7	42-42	0	58.6-48.3	_	_	_	78-68	+10	53.7-44.6
EASTERN NM	44-29	+15	48.6-37.5	51-33	+18	58.3-35.3	_	_	_	95-62	+33	53.5-36.4
at Baylor	31-40	-9	41.9-41.4	33-39	-6	35.5-48.4	_	_	_	64-79	-15	38.7-45.0
NORTHERN ARIZONA	48-23	+25	52.8-30.0	36-31	+5	39.4-43.3	_	_	_	84-54	+30	46.4-36.7
vs. Virginia Tech	56 -31	+25	60.0-30.3	41-40	+1	36.6-46.7	_	_	_	97 -71	+26	46.5-38.1
LMU	35- 20	+15	43.3- 23.5	57 -31	+26	55.9-38.7	_	_	_	92- 51	+41	50.0- 30.8
at San Francisco	37-46	-9	43.8-61.5	43-30	+13	54.8-40.0	_	_	_	80-76	+4	49.2-50.0
PEPPERDINE	30-35	-5	28.1-50.0	46- 16	+30	58.1-27.3	_	_	_	76-51	+25	42.9-39.6
at Santa Clara	41-32	+9	53.1-41.4	42-31	+9	54.2-36.1	_		_	82-64	+18	53.6-38.5
SAINT MARY'S	34-27	+7	53.6-35.5	35-43	-8	52.2-48.3	_	_	_	69-70	-1	52.9-41.7
SAN DIEGO	43-31	+12	48.5-36.0	31-26	+5	41.4-37.5	_	_	_	74-57	+17	45.2-36.7
at Gonzaga	21-40	-19	25.8-51.7	42-43	-1	46.4-63.6	_	_	_	63-83	-20	35.6-56.9
at Portland	39-29	+10	51.7-48.0	46-38	+8	51.6-45.8	_	_	_	85-67	+18	51.7-46.9
at Pepperdine	20-31	-11	31.3-39.3	43-30	+13	53.6-45.8	_	_	_	63-61	+2	41.7-42.3
SANTA CLARA	47-46	+1	55.6-44.1	49-33	+16	60.6-31.0	_	_	_	96-79	+17	58.3-38.1
at San Diego	36-40	-4	51.7-48.5	32-34	-2	33.3-52.2	_	_	_	68-74	-6	41.9-50.0
SAN FRANCISCO	48-39	+9	48.6-45.2	39-60	-21	35.5-72.0	_	_	_	87-99	-12	42.4-57.1
PORTLAND	46-25	+21	60.7-33.3	40-47	-7	58.6-60.0	_	_	_	86-72	+14	59.6 -46.7
UTAH STATE												
at Saint Mary's												
GONZAGA												
at LMU												
Season Totals	38.4-33.4	+5.0	46.2-41.6	39.9-35.9	+4.0	46.5-43.6				78.3-69.3	+9.0	46.4-42.6
* Cuparlativas in hald												

^{*} Superlatives in bold

2012-13 OFFENSIVE TRENDS (BYU-OPPONENT)												
Opponent	Pts/F	Paint	Pts 0	ff TO	2nd Cha	ance Pts	Fastbre	eak Pts	Bend	h Pts	Big Run	Big Lead
TENNESSEE STATE	40-18	+22	17-17	0	2-11	-9	18-2	+16	16-13	+3	9-0/7-0	19/5
GEORGIA STATE	42-24	+18	20-15	+5	7-8	-1	14-4	+10	7-6	+1	16-0/9-0	29/-
vs. Florida State	25-34	-9	15-20	-5	15-6	+9	15-4	+11	18-37	-19	12-0/13-0	-/27
vs. Notre Dame	28-30	-2	13-8	+5	19 -4	+15	4-4	0	16-10	+6	7-0/12-0	7/10
UTSA	34-22	+12	15-9	+6	11-5	+6	12-2	+10	24-6	+18	8-0/7-0	23/2
CS NORTHRIDGE	42-32	+10	14-13	+1	13-17	-4	16-0	+16	22-16	+6	12-0/8-0	12/4
vs. Montana	32-16	+16	26 -7	+19	9-7	+2	4-0	+4	19-18	+1	12-0/6-0	25/-
at Iowa State	30-32	-2	13-21	-8	8-12	-4	4-4	0	25-19	+6	5-0/12-0	2/22
UTAH	18-22	-4	13-6	+7	9-8	+1	4-0	+4	26-23	+3	6-0/7-0	3/12
at Weber State	36-30	+6	14-18	-4	6-6	0	0-0	0	14-22	-8	8-0/9-0	15/2
EASTERN NM	45-22	+23	15-11	+4	11-12	-1	17-2	+15	43 -28	+15	10-0/9-0	37/2
at Baylor	42-34	+8	16-14	+2	12-15	-3	0-4	-4	9-15	-6	9-0/12-0	11/23
NORTHERN ARIZONA	40-18	+22	18-6	+12	11-8	+3	15-6	+9	28-19	+9	18-0 /12-0	38/2
vs. Virginia Tech	40-30	+10	14-10	+4	18-10	+8	7-6	+1	17-27	-10	9-0/12-0	32/-
LMU	36-18	+18	19-8	+11	9-2	+7	12-4	+8	28-19	+9	16-0/8-0	44 /6
at San Francisco	34-28	+6	19-13	+6	12-3	+9	2-0	+2	8-12	-4	9-0/9-0	6/12
PEPPERDINE	26-22	+4	23-2	+21	14-10	+4	16-0	+16	15-15	0	12-0/8-0	25/9
at Santa Clara	36-26	+10	18-10	+8	14-9	+5	4-0	+4	12-8	+4	18-0 /6-0	21/2
SAINT MARY'S	20-22	-2	7-13	-6	10-4	+6	8-4	+4	9-16	-7	9-0/7-0	16/6
SAN DIEGO	32-18	+14	17-0	+17	11-3	+8	16-2	+14	8-9	-1	8-0/6-0	19/5
at Gonzaga	28-42	-14	19-17	+2	13-12	+1	6-5	+1	17-10	+7	7-0/12-0	-/23
at Portland	36-24	+12	24-4	+20	11-10	+1	8-4	+4	11-20	-9	7-0/5-0	21/-
at Pepperdine	26-20	+6	21-9	+12	11-4	+7	4-10	-6	10-17	-7	9-0/6-0	4/12
SANTA CLARA	50 -20	+30	17-11	+6	15-15	0	20 -4	+16	20-17	+3	9-0/5-0	23/3
at San Diego	38-32	+6	23-15	+8	2-7	-5	8-4	+4	12-15	-3	8-0/7-0	8/11
SAN FRANCISCO	32-28	+4	12-13	-1	6-5	+1	0-2	-2	24-49	-25	9-0/12-0	15/16
PORTLAND	34-24	+10	14-8	+6	6-9	-3	6-6	0	6-34	-28	10-0/8-0	24/-
UTAH STATE												
at Saint Mary's												
GONZAGA												
at LMU												
Season Totals	918-692	+226	456-298	+158	285-222	+63	240-83	+157	464-500	-36		
Times Led, Record (W/L/T)	18-3/1	-5/0-0	17-4/1	-4/1-0	12-5/5	-3/2-0	16-4/1	-2/2-2	11-3/7	'-5/1-0		
Under Rose (W/L/T)	136-21/58	8-39/10-2	160-23/3	7-37/7-2	128-22/63	3-37/13-3	146-30/38	3-20/20-12	116-29/8	32-32/6-1		
* C ! ! ! ! !												

^{*} Superlatives in bold



2012-13 WCC Standings (as of 2/16/13)

	Overall	Pct	WCC	Pct
Gonzaga	25-2	.926	12-0	1.000
Saint Mary's	22-5	.815	11-2	.846
BYU	19-8	.704	9-4	.692
Santa Clara	19-8	.704	7-5	.583
San Diego	13-14	.481	6-6	.500
Pepperdine	12-14	.462	4-9	.308
San Francisco	11-15	.423	4-9	.308
Portland	10-18	.357	3-10	.231
Loyola Marymount	8-18	.308	1-12	.077

WCC Players of the Week

Nov. 12	Kevin Foster, Santa Clara
Nov. 19	Johnny Dee, San Diego
Nov. 26	Elias Harris, Gonzaga
Dec. 3	Cole Dickerson, San Francisco
Dec. 10	Johnny Dee, San Diego
Dec. 17	Brandon Davies, BYU
Dec. 24	Marc Trasolini, Santa Clara
Dec. 31	Tyler Haws, BYU
Jan. 7	Kelly Olynyk, Gonzaga
Jan. 14	Tyler Haws, BYU
Jan. 21	Kevin Foster, Santa Clara
Jan. 28	Beau Levesque, Saint Mary's
Feb. 4	Matt Carlino, BYU
Feb. 11	De'End Parker, San Francisco
Feb. 18	Kelly Olynyk, Gonzaga

2012-13 WCC Preseason Poll

Team (First Place Votes)							
Gonzaga (7)	63						
BYU (1)	55						
Saint Mary's (1)	52						
Loyola Marymount	37						
San Diego	36						
Santa Clara	35						
San Francisco	19						
Portland	15						
	Gonzaga (7) BYU (1) Saint Mary's (1) Loyola Marymount San Diego Santa Clara San Francisco						

2012-13 Preseason All-WCC Team

Player	School	Yr.	Pos.
Gary Bell, Jr.	Gonzaga	So.	G
Brandon Davies	BYU	Sr.	F
Johnny Dee	San Diego	So.	G
Matthew Dellavedova	Saint Mary's	Sr.	G
Sam Dower	Gonzaga	Jr.	С
Kevin Foster	Santa Clara	Sr.	G
Elias Harris	Gonzaga	Sr.	F
Stephen Holt	Saint Mary's	Jr.	G
Anthony Ireland	Loyola Marymount	Jr.	G
Kevin Pangos	Gonzaga	So.	G

TEAM		
WCC Stats (2/16/13)	All	Conf
Scoring Offense	T1st	1st
Scoring Defense	7th	5th
Scoring Margin	T3rd	3rd
FT Percentage	1st	5th
FG Percentage	T3rd	2nd
FG Percentage Defense	5th	5th
3FG Percentage	7th	4th
3FG Percentage Defense	3rd	7th
3-Point FG Made/Game	7th	6th
Rebounding Offense	1st	1st
Rebounding Defense	8th	T5th
Rebounding Margin	3rd	3rd
Blocked Shots	6th	9th
Assists	1st	1st
Steals	1st	1st
Turnover Margin	2nd	1st
Assist/Turnover Ratio	1st	1st
Offensive Rebounds	3rd	6th
Defensive Rebounds	1st	1st
Defensive Reb Pct	2nd	2nd
Offensive Reb Pct	6th	7th
NCAA Stats (2/17/13)	Rank	Actual
Won-Lost Percentage	64	70.4
Scoring Offense	4	78.3
Scoring Defense	239	69.3
Scoring Margin	53	9.0
Field-Goal Percentage	41	46.4
Field-Goal Pct Defense	173	42.6
3-Point Field Goals/Game	207	5.8
3-Point Field-Goal Pct	162	33.9
3-Point FG Defense	205	34.1
Free-Throw Percentage	71	72.2
Rebound Margin	80	3.6
Assists Per Game	11	16.5
Assist Turnover Ratio	15	1.37
Blocked Shots Per Game	254	2.7
Steals Per Game	19	8.9
Turnovers Per Game	59	12.0
Turnover Margin	40	2.8
Personal Fouls Per Game	202	18.0

INDIVIDUAL		
WCC (2/16/13)	Top BYU player - All	Top BYU player - Conf
Scoring	Tyler Haws - 1st	Tyler Haws - 1st
Rebounding	Brandon Davies - 4th	Brandon Davies - 5th
FG Percentage	Brandon Davies - 5th	Brandon Davies - 6th
Assists	Matt Carlino - 5th	Matt Carlino - 4th
FT Percentage	Tyler Haws - 3rd	Tyler Haws - 9th
Steals	Matt Carlino - 3rd	Matt Carlino - 1st
3FG Percentage	Tyler Haws - 11th	Matt Carlino - 12th
3FG Made/Game	_	Matt Carlino - T8th
Blocked Shots	Brandon Davies - 5th	Brandon Davies - T9th
Assist/TO Ratio	Matt Carlino - 6th	Matt Carlino - 5th
Offensive Rebounds	Josh Sharp - 10th	Josh Sharp - 6th
Defensive Rebounds	Brandon Davies - 3rd	Brandon Davies - 3rd
Minutes Played	Tyler Haws - 3rd	Tyler Haws - 2nd
NCAA Stats (2/17/13)	BYU Player - Rank	Actual
Points Per Game	Tyler Haws - 9	21.0
	Brandon Davies - 47	17.8
Field Goal Percentage	Brandon Davies - 47	53.6
	Tyler Haws - 105	48.2
Free Throw Percentage	Tyler Haws - 33	86.3
Rebounds Per Game	Brandon Davies - 124	7.7
Assists Per Game	Matt Carlino - 98	4.5
Blocked Shots Per Game	Brandon Davies - 203	1.19
Steals Per Game	Matt Carlino - 47	2.07
Assist/Turnover Ratio	Matt Carlino - 101	1.92
Double-Doubles	Brandon Davies - 52	8

BYU BASKETBALL						ROSTER	R AND CAREER HIGHS
No. Name	Pos.	Ht.	Wt.	Yr.	Hometown (Previous School)	Pronunciations	
0 Brandon Davies	F	6-9	235	Sr.	Provo, Utah (Provo HS)	- AGUSTIN AMBROSINO	ANSON WINDER
1 Raul Delgado	G	6-2	195	Jr.	Chihuahua, Mexico (Western Neb. CC)	- AH-go-steen ahm-bro-	ANSON WINDER AN-sun WINE-der
2 Craig Cusick	G	6-2	185	Sr.	Orem, Utah (Utah)	SEE-no	7 II V Sail VVIIVE aci
3 Tyler Haws	G	6-5	200	So.	Alpine, Utah (Lone Peak HS)	_	BROCK ZYLSTRA
5 Agustin Ambrosino	F	6-8	225	Jr.	Cordoba, Argentina (Salt Lake CC)	MATT CARLINO	ZIL-stra
10 Matt Carlino	G	6-2	175	So.	Scottsdale, Ariz. (Bloomington South HS)	car-LEE-no	
12 Josh Sharp	F	6-7	185	So.	Highland, Utah (Utah)	- RAUL DELGADO	TERRY NASHIF
13 Brock Zylstra	G	6-6	210	Sr.	La Verne, Calif. (Bonita HS)	rah-OOL del-GAH-doh	NASH-if
20 Anson Winder	G	6-3	195	So.	Las Vegas, Nev. (Bishop Gorman HS)	_	
23 Cory Calvert	G	6-3	185	Fr.	Parker, Colo. (Chaparral HS)	IAN HARWARD	ROBERT RAMOS
30 Cooper Ainge	G	6-0	175	Fr.	Wellesley, Mass. (Wellesley HS)	- HAR-word	RAY-mus
33 Nate Austin	F	6-10	230	So.	Alpine, Utah (Lone Peak HS	_	
42 Ian Harward	С	6-11	215	Fr.	Orem, Utah (Orem HS)	_	
44 Bronson Kaufusi	F	6-7	260	Fr.	Provo, Utah (Timpview HS)		
Head Cooch, Davis Doog, 9th year (Heysten, 1999)							

Head Coach: Dave Rose, 8th year (Houston, 1983)

Assistant Coaches: Terry Nashif (BYU, 2005); Tim LaComb (Utah, 2006); Mark Pope (Kentucky, 1996)

Director of Basketball Operations: Mike Hall (BYU, 2005)

Coordinator of Player Development: Garrett Faucette (BYU, 2008)

Team Trainer: Robert Ramos (BYU, 1995)

201	2-13 SEASON ANI	D CAREE	R HIGHS		
#	Player		Points	Rebounds	Assists
0	Brandon Davies	Season: Career:	33 at Weber State same	17 at Baylor 22 vs. San Diego (11-12)	6 vs. Montana 6, 3 times, last vs. Montana (12-13)
1	Raul Delgado	Season: Career:	11 vs. NAU same	6 vs. ENMU same	3 vs. ENMU same
2	Craig Cusick	Season: Career:	12 vs. San Francisco 12, 3 times, last vs. USF (12-13)	8 vs. UTSA same	7 vs. Portland 8 vs. Weber State (11-12), vs. Iona (11-12)
3	Tyler Haws	Season: Career:	42 vs. Virginia Tech same	9 vs. FSU, vs. LMU 11, twice, last at UTEP (09-10)	5 vs. GSU, vs. FSU, vs. SCU 6 vs. Idaho State (09-10)
5	Agustin Ambrosino	Season: Career:	14 vs. ENMU same	8 vs. ENMU same	2 vs. UTSA, vs. ENMU, vs. NAU same
10	Matt Carlino	Season: Career:	28 vs. Santa Clara 30 at San Francisco (11-12)	7 at San Francisco 7, 3 times, last at USF (12-13)	10 vs. TSU 11 vs. Buffalo (11-12)
12	Josh Sharp	Season: Career:	14 at Gonzaga, vs. Santa Clara same	12 vs. LMU same	2, 5 times, last at San Diego 3 vs. Longwood (11-12)
13	Brock Zylstra	Season: Career:	18 vs. San Francisco 26 vs. Buffalo (11-12)	8 vs. Santa Clara 9 vs. Portland (11-12)	6 vs. Pepperdine same
20	Anson Winder	Season: Career:	10 at Santa Clara 20 vs. Buffalo (11-12)	4 at Santa Clara, vs. Saint Mary's 6 at San Francisco (11-12)	3 vs. ENMU, vs. Portland 9 vs. Northern Arizona (11-12)
23	Cory Calvert	Season: Career:	10 vs. ENMU same	3 vs. Virginia Tech same	2 vs. FSU, vs. ENMU, vs. Virginia Tech same
33	Nate Austin	Season: Career:	9 at Gonzaga 15 vs. Weber State (11-12)	9 vs. San Diego 10 at Gonzaga (11-12)	4 vs. ENMU same
42	Ian Harward	Season: Career:	7 vs. Notre Dame same	5 vs. Virginia Tech same	1 vs. Montana same
44	Bronson Kaufusi	Season: Career:	5 vs. San Francisco same	5 vs. San Diego same	1 at Pepperdine same

GEOGRAPHIC BREAKDOWN						
Argentina	Agustin Ambrosino					
Mexico	Raul Delgado					
Arizona	Matt Carlino					
California	Brock Zylstra					
Colorado	Cory Calvert					
Massachusetts	Cooper Ainge					
Nevada	Anson Winder					
Utah	Nate Austin, Brandon Davies, Craig Cusick, Ian Harward, Tyler Haws, Josh Sharp					

CLASS BREAKDOWN									
Seniors	Juniors	Sophomores	Freshmen						
Craig Cusick Brandon Davies Brock Zylstra	Agustin Ambrosino Raul Delgado	Nate Austin Matt Carlino Tyler Haws Josh Sharp Anson Winder	Cooper Ainge* Cory Calvert Ian Harward						
*Redshirting in 2012-13									

BYU BASKETBALL DAVE ROSE

CAREER HIGHLIGHTS

- 204-62 overall record (second all-time at BYU in wins) for a BYU record .767 winning percentage
- · With 185 victories through first seven seasons is fourth all-time for best career starts by wins in NCAA history
- · With 159 victories through first six seasons is tied for third all-time for best career starts by wins in NCAA history
- Fourth among active coaches in career winning percentage, behind Roy Williams, Mark Few and John Calipari and ahead of Thad Matta and Mike Krzyzewski
- Four Mountain West Conference regular season titles, a BYU and MWC record
- Three-time MWC Coach of the Year (2006, 2007, 2011)
- Two-time USBWA District VIII Coach of the Year (2006, 2011)
- · Naismith Coach of the Year Finalist in 2011
- Finalist for the Clair Bee Award in 2010
- · Honorable Mention for National Coach of the Year by Scout.com (2006)
- · Six-consecutive trips to the NCAA Tournament, a BYU record
- · Six-consecutive 25-win seasons, a BYU record
- BYU basketball has 11 25-win seasons in its 110-year history and Rose has been the head coach of six
 of those teams
- · Holds top two spots for wins in a season in BYU history with 32 in 2010-11 and 30 in 2009-10
- · Only BYU coach to win at least 20 games in each of his first seven seasons
- Took BYU to the Sweet 16 in 2011 for the first time since 1981
- Coached Jimmer Fredette, the 2011 Consensus National Player of the Year (received the Wooden Award, Naismith Trophy, Oscar Robertson Trophy and other national awards)

COACHING EXPERIENCE

- BYU Head Coach (2005-present)
- BYU Associate Head Coach (2000-2005)
- BYU Assistant Coach (1997-2000)
- Dixie State Head Coach (1990-1997)
- Dixie State Assistant Coach (1987-1990)
- · Assistant coach at Pine View High School (1986-87)
- · Head coach at Millard High School (1983-86)

SERVICE

- A member of the National Coaches vs. Cancer Council that includes Mike Krzyzewski (Duke), Roy Williams (North Carolina), Jim Boeheim (Syracuse) and Mike Brey (Notre Dame)
- · Assisting with the Hope Lodge, a facility to be constructed in Salt Lake City to house families of cancer patients
- · NABC Game Pillar Award for Service in 2008
- 63rd recipient of the Dale Rex Memorial Award
- Honorary Chair of the Children with Cancer Christmas Foundation
- Was the first coach in the state of Utah to participate in the American Cancer Society's nationwide Coaches vs. Cancer campaign
- Lobbied before Congress for more funding for cancer research in September 2010

EDUCATION

• Houston (1983, B.A.)

PLAYING CAREER

- · Played baseball and basketball at Dixie State College
- Played for Houston from 1980-83 (played in 1980-81 and 82-83, redshirted in 1981-82)
- Co-Captain on the famous "Phi-Slamma Jamma" team that featured Hakeem (then Akeem) Olajuwon and Clyde Drexler
- Helped Houston achieve a No. 1 ranking and reach the national championship game in 1983

MISSION

• Manchester England (1977-79)

PERSONAL/FAMILY

- Wife: Cheryl
- · Children: Daughter Chanell and husband Brock Reichner, son Garrett and wife Brooke, daughter Taylor
- Dave and Cheryl Rose have seven grandchildren

ROSE'	S BYU	COACH	HING LE	DGER								
Season	Overall	Pct.	Home	Pct.	Away	Pct.	Neutral	Pct.	Conf.	Pct.	Tourney	NCAA/NIT
05-06	20-9	.690	14-1	.933	5-7	.417	1-2	.500	12-4	.750	0-1	0-1 NIT
06-07	25-9	.735	17-0	1.000	6-7	.462	2-2	.500	13-3	.813	2-1	0-1 NCAA
07-08	27-8	.771	16-0	1.000	9-3	.615	3-3	.500	14-2	.875	2-1	0-1 NCAA
08-09	25-8	.758	14-2	.875	8-5	.750	2-3	.400	12-4	.750	1-1	0-1 NCAA
09-10	30-6	.833	15-1	.938	10-4	.714	5-1	.833	13-3	.813	1-1	1-1 NCAA
10-11	32-5	.865	13-1	.929	10-1	.909	9-3	.750	14-2	.875	2-1	2-1 NCAA
11-12	26-9	.743	13-3	.813	8-3	.727	5-3	.625	12-4	.750	1-1	1-1 NCAA
12-13	19-8	.704	12-2	.857	5-4	.556	2-2	.500	9-4	.692	0-0	_
Totals	204-62	.767	114-10	.919	61-34	.642	29-18	.617	99-26	.792	9-7	4-7



Scan to view Rose's profile on BYUcougars.com



TOP CAREER START BASED ON CURRENT NUMBER OF YEARS (THROUGH 2011-12) Coach, School Yrs. W L. P

Coach, School	Yrs.	W	L	Pct.
Steve Prohm, Murray State	1	31	2	.939
Andy Toole, Robert Morris	2	44	25	.638
Shaka Smart, VCU	3	84	28	.750
John Groce, Illinois	4	85	56	.603
Brad Stevens, Butler	5	139	40	.777
Anthony Grant, Alabama	6	139	64	.685
Dave Rose, BYU	7	185	54	.774
Sean Miller, Arizona	8	189	82	.697
Jamie Dixon, Pittsburgh	9	238	77	.756
Mike Anderson, Arkansas	10	218	112	.661
Randy Bennett, Saint Mary's	11	235	118	.666
Thad Matta, Ohio State	12	323	96	.771
Mark Few, Gonzaga	13	342	90	.792
Bruce Weber, Kansas State	14	313	155	.669
Mark Gottfried, NC State	15	303	167	.645

BEST CAREER STA	ARTS BY WI	NS, 7	SEAS	ONS
Coach, School	Date	W	L	Pct.
Mark Few, Gonzaga	2000-06	188	41	.821
Jamie Dixon, Pittsburgh	2004-10	188	54	.777
Everett Case, NC State	1947-53	187	45	.806
Dave Rose, BYU	2006-12	185	54	.774
Roy Williams, Kansas	1989-95	184	51	.783
Thad Matta, Butler, Xavier, OSU	2001-07	183	53	.775
Larry Brown, UCLA & Kansas	1980-81, 84-88	172	60	.741

RO	SE'S MIL	ESTONE VICTO	DRIES	
Win	Date	Opponent	Score	Record
25	12/06/06	San Jose State	81-69	25-11 (.694)
50	11/23/07	vs. No. 6 Louisville	78-76	50-18 (.735)
75	11/20/08	North Florida	74-41	75-26 (.743)
100	11/20/09	at Hawaii	83-65	100-34 (.746)
125	03/06/10	at TCU	107-77	125-38 (.767)
150	02/09/11	at Air Force	90-52	150-42 (.781)
175	01/16/12	at San Diego	82-63	175-49 (.781)
200	01/19/12	San Diego	74-57	200-59 (.772)

BRANDON DAVIES BRANDON DAVIES

0 — BRANDON DAVIES

6-9 • 235 • SENIOR • FORWARD • PROVO, UTAH (PROVO HS)

BYUcougars.com

2012-13 SEASON - PPG: 18.0 RPG: 7.7 APG: 2.4 SPG: 1.4 BPG: 1.2 FG%: .536 3FG%: .273 FT%: .665

Last Time Out

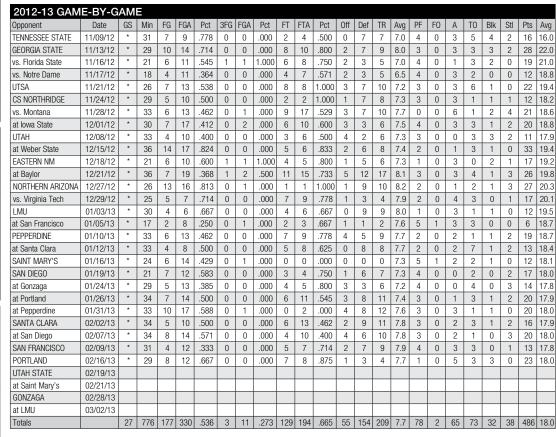
In 2012-13

• Finished with 23 points, 5 assists, 4 rebounds and 3 blocks against Portland

- Has scored in double figures in 26 of 27 games and shot .500 or better in 17 of 27 games
 Has 8 double-doubles this season including 4-straight against Portland, Pepperdine, Santa Clara and San Diego
- Had 27 points, 10 rebounds and 3 steals vs. Northern Arizona
- Totaled 26 points, 17 rebounds, 3 assists, 1 blocks and 3 steals at Baylor ... hit 11 of 15 from the free throw line
- Posted a career-high 33 points, including 18 in the first half, against Weber State
- · Has dished out 3 or more assists 12 different times this season
- · Scored 21 points and added 10 rebounds, 6 assists, 2 blocks and 4 steals vs. Montana
- Scored 22 points on 10 of 14 shooting from the field and 8 of 10 from the free throw line and added 9 boards, 3 assists, 3 blocks and 2 steals vs. Georgia State
- · Named to the Wooden Award Preseason Top 50 list, the Lute Olson Preseason All-America team and the preseason All-WCC Team

Other

- Mother is Linda Kathleen Davies and has one brother and one sister
- Played for Craig Drury at Provo High School where he helped lead the Bulldogs to state titles as a sophomore and junior and a second-place finish as a senior



2012-13 SEASON HIGHS

PIS	33, Weber State – 12/15/12
1st H	18, WSU – 12/15/12, NAU 12/27/12
2nd H	17, at Baylor – 12/21/12
REB	17, at Baylor - 12/21/12
AST	6, vs. Montana – 11/28/12
STL	4, vs. Montana – 11/28/12
BLK	4, Tennessee State – 11/9/12
FGM	14, Weber State – 12/15/12
FGA	19, at Baylor – 12/21/12
3PM	1, 3 times, last at Baylor – 12/21/12
3PA	2, twice, last at Baylor - 12/21/12
FTM	11, at Baylor -12/21/12
FTA	17, vs. Montana – 11/28/12

CAREER HIGHS

PTS	33, Weber State – 12/15/12
REB	22, San Diego – 12/31/11
AST	6, 3 times, last vs. Montana – 11/28/12
STL	8, at Portland – 2/4/12
BLK	4, Tennessee State – 11/9/12
FGM	14, Weber State - 12/15/12
FGA	19, at Baylor – 12/21/12
3PM	1, four times, last at Baylor – 12/21/12
3PA	2, twice, last at Baylor - 12/21/12
FTM	15, at Pepperdine – 1/21/12
FTA	18, at Pepperdine - 1/21/12

MISCELLANE	OUS	
	12-13	Career
Double-Figure PTS	26 (19-7)	80 (63-17)
20-plus Pts	11 (8-3)	23 (17-5)
Double-Figure REB	8 (6-2)	21 (16-5)
Double-Doubles	8 (6-2)	21 (16-5)
3-plus STL	5 (2-3)	12 (6-6)
3-plus BLK	4 (4-0)	7 (7-0)
3-plus 3-point FG	0 (0-0)	0 (0-0)
Scoring Leader	8 (5-3)	20 (12-8)
Rebound Leader	17 (12-5)	47 (34-13)
Assist Leader	4 (2-2)	9 (7-2)

CAREE	R STA	TIST	ICS (A	LL G	AME	S)																			
Year	GP	GS	Min	Avg	FG	FGA	Pct	3FG	FGA	Pct	FT	FTA	Pct	Off	Def	TR	Avg	PF	FO	Α	TO	Blk	Stl	Pts	Avg
2009-10	35	1	474	13.5	69	128	.539	0	1	.000	50	88	.568	30	74	104	3.0	91	1	9	47	14	13	188	5.4
2010-11	29	26	721	24.9	115	219	.525	0	0	.000	93	138	.674	63	117	180	6.2	90	4	43	44	27	20	323	11.1
2011-12	35	35	1002	28.6	196	380	.516	1	3	.333	139	210	.662	79	190	269	7.7	114	4	73	100	47	51	532	15.2
2012-13	27	27	776	28.7	177	330	.536	3	11	.273	129	194	.665	55	154	209	7.7	78	2	65	73	32	38	486	18.0
TOTAL	126	89	2973	23.6	557	1057	.527	4	15	.267	411	630	.652	227	535	762	6.0	373	11	190	264	120	122	1529	12.1

CAREE	R STA	TIST	CS (C	ONF	EREN	ICE G	AME	S)																	
Year	GP	GS	Min	Avg	FG	FGA	Pct	3FG	FGA	Pct	FT	FTA	Pct	Off	Def	TR	Avg	PF	FO	Α	ТО	Blk	Stl	Pts	Avg
2009-10	15	0	187	12.5	29	63	.460	0	1	.000	22	41	.537	13	35	48	3.2	35	0	3	21	5	6	80	5.3
2010-11	14	14	395	28.2	54	111	.486	0	0	.000	51	74	.689	30	72	102	7.3	46	2	29	25	16	13	159	11.4
2011-12	16	16	491	30.7	103	191	.539	0	0	.000	82	121	.678	37	92	129	8.1	54	2	35	55	25	29	288	18.0
2012-13	13	13	382	29.4	76	153	.497	0	3	.000	53	86	.616	25	73	98	7.5	40	2	28	34	10	17	205	15.8
TOTAL	58	43	1455	25.1	262	518	.506	0	4	.000	208	322	.646	105	272	377	6.5	175	6	95	135	56	65	732	12.6

BYU BASKETBALL RAUL DELGADO



1 - RAUL DELGADO

6-2 • 195 • JUNIOR • GUARD • CHIHUAHUA, MEXICO (WESTERN NEBRASKA CC)

2012-13 SEASON - PPG: 2.3 RPG: 1.1 APG: 0.6 SPG: 0.5 BPG: 0.2 FG%: .347 3FG%: .250 FT%: .800

Last Time Out

· Played 2 minutes against Portland

In 2012-13

- Scored a career-best points in back-to-back games against Baylor and Northern Arizona with 7 and 11 points, respectively
- · Scored a career-high 11 points against NAU while hitting 3 3-pointers, also a career high, and adding 2 blocks
- Scored 4 points and added 6 rebounds, 3 assists and 2 steals in 16 minutes against Eastern New Mexico
- · Played 12 minutes and contributed 2 points, 2 rebounds, 2 assists and 2 steals against Weber State

BYUcougars.con

Refore RYU

- Played two seasons at Western Nebraska Community College for Russell Beck and was a team captain
- As a sophomore in 2011-12 led WNCC to a 26-7 record, averaged 18.3 points, 3.2 rebounds and 1.8 steals per game while shooting .485 from the field, .433 from three and .768 from the free throw line

- Parents are Luis Raul Delgado Torres and Maria de Los Angeles Cruz Muños and has one sister
- · Lived with his adoptive family, David and Cheri Erekson and their five children, when he came to the United States

2012-13 GAM	E-BY-G	AMI																						
Opponent	Date	GS	Min	FG	FGA	Pct	3FG	FGA	Pct	FT	FTA	Pct	Off	Def	TR	Avg	PF	F0	Α	TO	Blk	Stl	Pts	Avg
TENNESSEE STATE	11/09/12		5	0	0	.000	0	0	.000	0	0	.000	0	0	0	0.0	0	0	0	0	0	1	0	0.0
GEORGIA STATE	11/13/12		10	0	1	.000	0	1	.000	0	0	.000	1	3	4	2.0	2	0	1	0	0	0	0	0.0
vs. Florida State	11/16/12		7	0	2	.000	0	1	.000	0	0	.000	0	0	0	1.3	1	0	1	0	0	0	0	0.0
vs. Notre Dame	11/17/12	DNP																						
UTSA	11/21/12		6	1	3	.333	0	0	.000	0	0	.000	0	0	0	1.0	1	0	1	0	0	0	2	0.5
CS NORTHRIDGE	11/24/12	DNP																						
vs. Montana	11/28/12		10	2	3	.667	1	2	.500	0	0	.000	0	0	0	0.8	2	0	1	0	0	1	5	1.4
at Iowa State	12/01/12		10	1	4	.250	0	1	.000	0	0	.000	1	1	2	1.0	1	0	0	1	0	0	2	1.5
UTAH	12/08/12		1	0	1	.000	0	1	.000	0	0	.000	1	0	1	1.0	0	0	0	0	0	0	0	1.3
at Weber State	12/15/12		12	1	2	.500	0	1	.000	0	0	.000	0	2	2	1.1	2	0	2	0	0	2	2	1.4
EASTERN NM	12/18/12		16	2	6	.333	0	2	.000	0	1	.000	1	5	6	1.7	3	0	3	3	0	2	4	1.7
at Baylor	12/21/12		17	2	5	.400	1	2	.500	2	2	1.000	0	2	2	1.7	2	0	0	0	0	0	7	2.2
NORTHERN ARIZONA	12/27/12		17	4	7	.571	3	5	.600	0	0	.000	0	0	0	1.5	0	0	2	0	2	1	11	3.0
vs. Virginia Tech	12/29/12		17	2	4	.500	1	3	.333	0	0	.000	1	2	3	1.7	3	0	0	1	0	1	5	3.2
LMU	01/03/13		9	2	6	.333	1	4	.250	2	2	1.000	1	0	1	1.6	4	0	0	2	0	1	7	3.5
at San Francisco	01/05/13		6	0	1	.000	0	1	.000	0	0	.000	0	0	0	1.5	0	0	1	0	0	0	0	3.2
PEPPERDINE	01/10/13		5	0	2	.000	0	2	.000	0	0	.000	0	0	0	1.4	1	0	0	1	0	0	0	3.0
at Santa Clara	01/12/13		0	0	0	.000	0	0	.000	0	0	.000	0	0	0	1.3	0	0	0	0	0	0	0	2.8
SAINT MARY'S	01/16/13	DNP																						
SAN DIEGO	01/19/13		2	0	0	.000	0	0	.000	0	0	.000	0	0	0	1.2	0	0	0	0	0	0	0	2.6
at Gonzaga	01/24/13		1	0	0	.000	0	0	.000	0	0	.000	0	0	0	1.2	0	0	0	0	0	0	0	2.5
at Portland	01/26/13	DNP																						
at Pepperdine	01/31/13	DNP																						
SANTA CLARA	02/02/13		2	0	1	.000	0	1	.000	0	0	.000	0	0	0	1.1	0	0	0	0	1	0	0	2.4
at San Diego	02/07/13	DNP																•						
SAN FRANCISCO	02/09/13	DNP																						
PORTLAND	02/16/13		2	0	1	.000	0	1	.000	0	0	.000	0	0	0	1.1	0	0	0	0	0	0	0	2.3
UTAH STATE	02/19/13																							
at Saint Mary's	02/21/13																							
GONZAGA	02/28/13																							
at LMU	03/02/13																							
Totals		0	155	17	49	.347	7	28	.250	4	5	.800	6	15	21	1.1	22	0	12	8	3	9	45	2.3

CAREE	R STA	TIST	ICS (A	LL G	AMES	S)																			
Year	GP	GS	Min	Avg	FG	FGA	Pct	3FG	FGA	Pct	FT	FTA	Pct	Off	Def	TR	Avg	PF	FO	Α	TO	Blk	Stl	Pts	Avg
2012-13	20	0	155	7.8	17	49	.347	7	28	.250	4	5	.800	6	15	21	1.1	22	0	12	8	3	9	45	2.3
2012-13	20	0	155	7.8	17	49	.347	7	28	.250	4	5	.800	6	15	21	1.1	22	0	12	8	3	9	45	2.3

CAREE	R ST/	ATIST	ics (c	CONF	EREN	ICE G	AME	S)																	
Year	GP	GS	Min	Avg	FG	FGA	Pct	3FG	FGA	Pct	FT	FTA	Pct	Off	Def	TR	Avg	PF	FO	Α	TO	Blk	Stl	Pts	Avg
2012-13	8	0	27	3.4	2	11	.182	1	9	.111	2	2	1.000	1	0	1	0.1	5	0	1	3	1	1	7	0.9
2012-13	8	0	27	3.4	2	11	.182	1	9	.111	2	2	1.000	1	0	1	0.1	5	0	1	3	1	1	7	0.9

2012	-13 SEASON HIGHS
PTS	11, NAU – 12/27/12
1st H	5, VT - 12/29/12
2nd H	8, NAU - 12/27/12
REB	6, ENMU – 12/18/12
AST	3, ENMU - 12/18/12
STL	2, twice, last vs. ENMU - 12/18/12
BLK	2, NAU - 12/27/12
FGM	4, NAU - 12/27/12
FGA	7, NAU – 12/27/12
3PM	3, NAU - 12/27/12
3PA	5, NAU - 12/27/12
FTM	2, Baylor – 12/21/12, LMU – 1/3/13
FTA	2, Baylor - 12/21/12, LMU - 1/3/13

MISCELLANE	:005	
	12-13	Career
Double-Figure PTS	1 (1-0)	1 (1-0)
20-plus Pts	0 (0-0)	0 (0-0)
Double-Figure REB	0 (0-0)	0 (0-0)
Double-Doubles	0 (0-0)	0 (0-0)
3-plus STL	0 (0-0)	0 (0-0)
3-plus BLK	0 (0-0)	0 (0-0)
3-plus 3-point FG	1 (1-0)	0 (0-0)
Scoring Leader	0 (0-0)	0 (0-0)
Rebound Leader	0 (0-0)	0 (0-0)
Assist Leader	0 (0-0)	0 (0-0)

MISCELLANEOUS

BYU BASKETBALL CRAIG CUSICK

2 - CRAIG CUSICK

6-2 • 185 • SENIOR • GUARD • OREM, UTAH (UTAH)

2012-13 SEASON - PPG: 4.2 RPG: 2.3 APG: 2.3 SPG: 0.9 BPG: 0.0 FG%: .418 3FG%: .424 FT%: .632

Last Time Out

· Had his second-straight double figure game with 10 points, a season-high 7 assists and 3 rebounds vs. Portland

In 2012-13

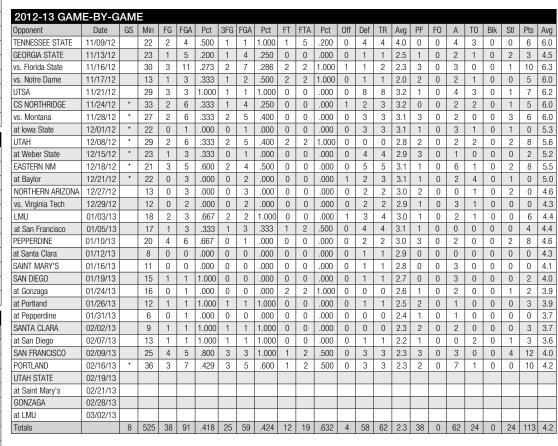
- · Has hit a three in 16 of 27 games, and posted 2-plus assists in 20 of 27 games this season
- Tied his career highs with 12 points, 4 steals and 3 threes against San Francisco
- Contributed a season-high 6 assists, 8 points, 5 rebounds and 2 steals against Eastern New Mexico
- Totaled 6 points, 3 rebounds, 2 assists and 3 steals vs. Montana
- · Posted 7 points on 3 of 3 shooting, a career-high 8 rebounds, 4 assists and 1 steal vs. UTSA
- Scored 10 points and added 2 rebounds and 3 assists vs. Florida State

In 2011-12

- · Named Academic All-WCC and to the NABC Honors Court and received Silver Honors on the WCC Commissioner's Honor Roll
- Posted season highs of 12 points, 4 rebounds, 8 assists and 4 steals

Other

- Parents are Randy and Debbie Cusick
- · Wife's name is Sadie



2012-13 SEASON HIGHS

PTS	12, San Francisco – 2/9/13
1st H	6, Portland - 2/16/13
2nd H	10, vs. Florida State – 11/16/12
REB	8, vs. UTSA - 11/21/12
AST	7, Portland - 2/16/13
STL	4, San Francisco – 2/9/13
BLK	_
FGM	4, Pepp - 1/10/13, USF - 2/9/13
FGA	11, vs. Florida State – 11/16/12
3PM	3, USF - 2/9/13, Portland - 2/16/13
3PA	7, vs. Florida State – 11/16/12
FTM	2, 4 times, last vs. Gonzaga - 1/24/13
FTA	5. Tennessee State – 11/9/12

CAREER HIGHS

PT	S	12, 3 times, last vs. USF - 2/9/13
RE	В	8, vs. UTSA - 11/21/12
AS	T	8, 2 times, last vs. lona – 3/13/12
ST	L	4, at Portland - 2/4/12, USF - 2/9/13
BL	K	_
FG	iM	4, 3 times, last vs. USF - 2/9/13
FG	iΑ	11, vs. Florida State – 11/16/12
3P	M	3, 3 times, last vs. USF - 2/9/13
3P	Ά	7, vs. Florida State – 11/16/12
FT	M	4, twice, last at Pepperdine - 1/21/12
FT.	Α	6, at Pepperdine - 1/21/12

MISCELLANE	OUS	
	12-13	Career
Double-Figure PTS	3 (1-2)	6 (3-3)
20-plus Pts	0 (0-0)	0 (0-0)
Double-Figure REB	0 (0-0)	0 (0-0)
Double-Doubles	0 (0-0)	0 (0-0)
3-plus STL	2 (1-1)	3 (2-1)
3-plus BLK	0 (0-0)	0 (0-0)
3-plus 3-point FG	2 (1-1)	4 (2-2)
Scoring Leader	0 (0-0)	0 (0-0)
Rebound Leader	0 (0-0)	0 (0-0)
Assist Leader	4 (3-1)	10 (6-4)

CAREE	R STA	TIST	ICS (A	ALL G	AME:	S)																			
Year	GP	GS	Min	Avg	FG	FGA	Pct	3FG	FGA	Pct	FT	FTA	Pct	Off	Def	TR	Avg	PF	FO	Α	TO	Blk	Stl	Pts	Avg
2011-12	35	3	588	16.8	33	89	.371	22	58	.379	22	34	.647	5	47	52	1.5	39	0	74	25	0	29	110	3.1
2012-13	27	8	525	19.4	38	91	.418	25	59	.424	12	19	.632	4	58	62	2.3	38	0	62	24	0	24	113	4.2
TOTAL	62	11	1113	18.0	71	180	.394	47	117	.402	34	53	.642	9	105	114	1.8	77	0	136	49	0	53	223	3.6

CAREER STATISTICS (CONFERENCE GAMES) Year GP GS Min Avg FG FGA Pct 3FG FGA Pct FT FTA Pct Off Def TR Avg PF FO A TO Blk Sti Pts Avg																									
Year	GP	GS	Min	Avg	FG	FGA	Pct	3FG	FGA	Pct	FT	FTA	Pct	Off	Def	TR	Avg	PF	FO	Α	TO	Blk	Stl	Pts	Avg
2011-12	16	0	286	17.9	18	49	.367	14	30	.467	10	16	.625	4	21	25	1.6	17	0	29	12	0	17	60	3.8
2012-13	13	1	206	15.8	18	30	.600	12	17	.706	5	8	.625	1	20	21	1.6	17	0	26	4	0	8	53	4.1
TOTAL	29	1	492	17.0	36	79	.456	26	47	.553	15	24	.625	5	41	46	1.6	34	0	55	16	0	25	113	3.9



BYU BASKETBALL TYLER HAWS

3 - TYLER HAWS

6-5 • 200 • SOPHOMORE • GUARD • ALPINE, UTAH (LONE PEAK HS)

BYUcougars.con

2012-13 SEASON - PPG: 21.0 RPG: 4.7 APG: 2.3 SPG: 1.4 BPG: 0.1 FG%: .482 3FG%: .389 FT%: .863

Last Time Out

• Had 28 points, a high in WCC play this season, 8 rebounds, 3 assists and 2 steals against Portland

In 2012-13

- · Has scored 20-plus points in 18 of 27 games this season and scored in double figures in 25 of 27 games
- Scored 24 points in consecutive games against Pepperdine and at Santa Clara
- Scored a career-high 42 points vs. Virginia Tech including 29 in the first half and added 3 boards and 2 steals
- Has shot a perfect 100 percent from the free throw line 12 times this season
- · Scored 32 points and hit a career-best 12 of 12 from the free throw line vs. CSUN
- Named to the Acura Coaches vs. Cancer Classic All-Tournament Team
- · Posted a near double-double with 23 points, 9 rebounds, 5 steals, 1 block and 3 steals vs. Florida State

In 2009-10

• Named to All-MWC Third Team, averaged 11.3 points and 4.2 rebounds, shot .498 on FGs, .368 from three and .917 on FTs

Other

- · Named 5A state MVP as a junior and senior by the Salt Lake Tribune and as a sophomore by the Deseret News
- · Led Lone Peak to state titles as a sophomore and junior and a second-place finish as a senior

Opponent	Date	GS	Min	FG	FGA	Pct	3FG	FGA	Pct	FT	FTA	Pct	Off	Def	TR	Avg	PF	F0	Α	TO	Blk	Stl	Pts	Avg
TENNESSEE STATE	11/09/12	*	30	7	15	.467	0	2	.000	8	9	.889	0	4	4	4.0	1	0	1	1	0	0	22	22.0
GEORGIA STATE	11/13/12	*	32	8	12	.667	4	6	.667	2	2	1.000	1	6	7	5.5	0	0	5	4	0	2	22	22.0
vs. Florida State	11/16/12	*	35	10	20	.500	1	4	.250	2	2	1.000	6	3	9	6.7	3	0	5	3	1	3	23	22.3
vs. Notre Dame	11/17/12	*	40	8	20	.400	0	2	.000	5	6	.833	2	6	8	7.0	2	0	4	2	0	2	21	22.
UTSA	11/21/12	*	35	8	16	.500	2	4	.500	2	2	1.000	2	4	6	6.8	1	0	3	3	0	0	20	21.6
CS NORTHRIDGE	11/24/12	*	33	9	17	.529	2	4	.500	12	12	1.000	3	3	6	6.7	2	0	1	2	0	0	32	23.
vs. Montana	11/28/12	*	31	6	12	.500	1	4	.250	5	6	.833	0	2	2	6.0	0	0	3	3	1	1	18	22.
at Iowa State	12/01/12	*	29	4	13	.308	1	4	.250	0	0	.000	1	1	2	5.5	2	0	3	5	0	2	9	20.
UTAH	12/08/12	*	34	2	10	.200	0	3	.000	10	10	1.000	2	4	6	5.6	2	0	1	1	0	1	14	20.
at Weber State	12/15/12	*	38	6	15	.400	1	2	.500	10	10	1.000	2	4	6	5.6	2	0	3	1	1	2	23	20.4
EASTERN NM	12/18/12	*	26	9	15	.600	1	4	.250	0	0	.000	1	4	5	5.5	0	0	1	2	0	2	19	20.
at Baylor	12/21/12	*	33	6	14	.429	0	2	.000	1	1	1.000	1	3	4	5.4	2	0	3	2	0	1	13	19.
NORTHERN ARIZONA	12/27/12	*	25	5	10	.500	3	4	.750	2	2	1.000	3	1	4	5.3	1	0	4	3	0	2	15	19.
vs. Virginia Tech	12/29/12	*	35	14	25	.560	6	8	.750	8	9	.889	0	3	3	5.1	2	0	1	1	0	2	42	20.
LMU	01/03/13	*	31	6	13	.462	2	4	.500	6	6	1.000	3	6	9	5.4	0	0	1	1	0	1	20	20.9
at San Francisco	01/05/13	*	37	9	20	.450	1	2	.500	3	6	.500	0	4	4	5.3	1	0	1	1	0	0	22	20.9
PEPPERDINE	01/10/13	*	30	8	14	.571	1	3	.333	7	7	1.000	1	1	2	5.1	0	0	1	1	0	2	24	21.
at Santa Clara	01/12/13	*	35	10	14	.714	1	2	.500	3	4	.750	2	3	5	5.1	2	0	1	2	0	3	24	21.3
SAINT MARY'S	01/16/13	*	38	8	16	.500	0	2	.000	7	8	.875	1	6	7	5.2	2	0	1	1	0	1	23	21.4
SAN DIEGO	01/19/13	*	34	8	20	.400	0	3	.000	9	9	1.000	1	1	2	5.1	0	0	1	2	0	0	25	21.0
at Gonzaga	01/24/13	*	33	0	9	.000	0	1	.000	1	2	.500	1	3	4	5.0	2	0	0	2	0	1	1	20.
at Portland	01/26/13	*	35	5	14	.357	2	4	.500	7	10	.700	1	2	3	4.9	3	0	2	2	0	3	19	20.
at Pepperdine	01/31/13	*	36	9	18	.500	3	6	.500	0	2	.000	0	2	2	4.8	1	0	3	3	0	0	21	20.
SANTA CLARA	02/02/13	*	35	11	17	.647	0	2	.000	2	4	.500	1	1	2	4.7	1	0	5	2	0	1	24	20.
at San Diego	02/07/13	*	40	10	17	.588	2	2	1.000	5	7	.714	2	1	3	4.6	2	0	0	3	0	3	27	20.
SAN FRANCISCO	02/09/13	*	38	4	16	.250	0	4	.000	8	8	1.000	1	3	4	4.6	4	0	4	1	0	0	16	20.
PORTLAND	02/16/13	*	35	13	19	.684	1	2	.500	1	2	.500	2	6	8	4.7	0	0	3	0	0	2	28	21.
UTAH STATE	02/19/13																							
at Saint Mary's	02/21/13																							
GONZAGA	02/28/13																							
at LMU	03/02/13																							
Totals		27	913	203	421	.482	35	90	.389	126	146	.863	40	87	127	4.7	38	0	61	54	3	37	567	21.0



6, at VT - 12/29/12

8, at VT - 12/29/12

12, CSUN - 11/24/12

12, CSUN - 11/24/12

3PM

3PA

FTM

FTA

CAR	EER HIGHS
PTS	42, vs. VT – 12/29/12
REB	11, twice, last at UTEP - 1/9/10
AST	6, Idaho State – 11/17/09
STL	4, Air Force – 2/13/10
BLK	2, Idaho State – 11/17/09
FGM	14, at VT - 12/29/12
FGA	25, at VT – 12/29/12
3PM	6, at VT - 12/29/12
3PA	8, twice, last at VT - 12/29/12
FTM	12, CSUN - 11/24/12
FTA	12. CSUN - 11/24/12

MISCELLANE	OUS	
	12-13	Career
Double-Figure PTS	25 (20-5)	46 (39-7)
20-plus Pts	18 (14-4)	22 (18-4)
Double-Figure REB	0 (0-0)	2 (2-0)
Double-Doubles	0 (0-0)	2 (2-0)
3-plus STL	4 (2-2)	6 (4-2)
3-plus BLK	0 (0-0)	0 (0-0)
3-plus 3-point FG	4 (4-0)	8 (7-1)
Scoring Leader	14 (11-3)	19 (16-3)
Rebound Leader	3 (2-1)	11 (9-2)
Assist Leader	6 (1-5)	8 (3-5)

CAREE	R STA	TIST	ICS (A	ALL G	AME	S)																			
Year	GP	GS	Min	Avg	FG	FGA	Pct	3FG	FGA	Pct	FT	FTA	Pct	Off	Def	TR	Avg	PF	FO	Α	TO	Blk	Stl	Pts	Avg
2009-10	35	33	924	26.4	131	263	.498	25	68	.368	110	120	.917	49	97	146	4.2	53	0	54	41	5	26	397	11.3
2012-13	27	27	913	33.8	203	421	.482	35	90	.389	126	146	.863	40	87	127	4.7	38	0	61	54	3	37	567	21.0
TOTAL	62	60	1837	29.6	334	684	.488	60	158	.380	236	266	.887	89	184	273	4.4	91	0	115	95	8	63	964	15.5

CAREE	r sta	TIST	ICS (C	ONF	EREN	ICE G	AME	S)																	
Year	GP	GS	Min	Avg	FG	FGA	Pct	3FG	FGA	Pct	FT	FTA	Pct	Off	Def	TR	Avg	PF	FO	Α	TO	Blk	Stl	Pts	Avg
2009-10	16	16	424	26.5	57	129	.442	14	37	.378	51	55	.927	24	40	64	4.0	18	0	28	18	2	13	179	11.2
2012-13	13	13	457	35.2	101	207	.488	13	37	.351	59	75	.787	16	39	55	4.2	18	0	23	21	0	17	274	21.1
TOTAL	29	29	881	30.4	158	336	.470	27	74	.365	110	130	.846	40	79	119	4.1	36	0	51	39	2	30	453	15.6



BYU BASKETBALL AGUSTIN AMBROSINO



14, ENMU – 12/18/12 6, UTSA – 11/21/12

11, ENMU - 12/18/12

8, ENMU - 12/18/12

6. ENMU - 12/18/12

13, ENMU - 12/18/12

6. NAU - 12/27/12

MISCELLANEOUS

Double-Figure PTS

Double-Figure REB

Double-Doubles

3-plus 3-point FG

Scoring Leader

Rebound Leader

Assist Leader

20-plus Pts

3-plus STL

3-plus BLK

1, ENMU - 12/18/12

2, 3 times, last vs. NAU - 12/27/12

1. GSU - 11/13/12. FSU - 11/16/12

2, 3 times, last vs. NAU - 12/27/12

2, twice, last vs. NAU - 12/27/12

12-13

1 (1-0)

0(0-0)

0(0-0)

0(0-0)

0(0-0)

0(0-0)

0 (0-0)

0(0-0)

1 (1-0)

0(0-0)

Career

0 (0-0)

0(0-0)

0(0-0)

0(0-0)

0(0-0)

0(0-0)

0 (0-0)

0 (0-0)

0(0-0)

0(0-0)

1, 3 times, last vs. LMU - 1/3/13

1st H

2nd H

REB

AST

STL

BI K

FGM

FGA

3PM

3PA

FTM

FTA

5 — AGUSTIN AMBROSINO 6-8 • 225 • JUNIOR • FORWARD • CORDOBA, ARGENTINA (SALT LAKE CC)

2012-13 SEASON - PPG: 2.1 RPG: 1.4 APG: 0.3 SPG: 0.1 BPG: 0.1 FG%: .404 3FG%: .367 FT%: .500

Last Time Out

· Played 1 minute against Portland

In 2012-13

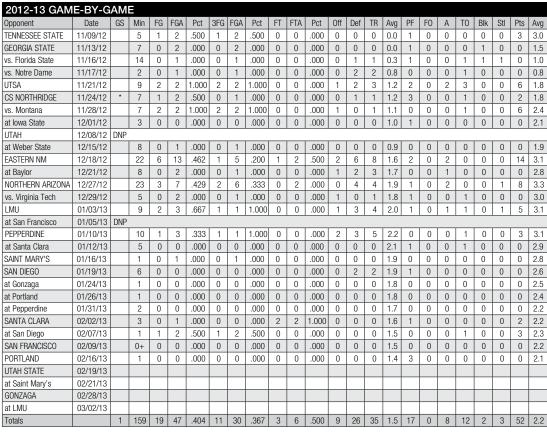
- Contributed career highs against Eastern New Mexico with 14 points and 8 rebounds
- Hit 2 of 2 from three for 6 points against Montana
- Posted career highs of 6 points, 2 made threes, 3 rebounds and 2 assists vs. UTSA
- Post 3 points in his BYU debut vs. Tennessee State

Before BYU

- Played at Salt Lake Community College for Todd Phillips in 2011-12
- Averaged 9.6 points and 5.3 rebounds while shooting .498 from the field, .438 from three and .778 from the free throw line as SLCC went 22-9
- · Earned All-SWAC honors

Other

- Parents are Nestor Ambrosino and Maria Alejandra Noriega and has two sisters
- · His father Nestor played minor league basketball in Argentina



CAREE	R STA	TIST	CS (A	LL G	AMES	S)																			
Year	GP	GS	Min	Avg	FG	FGA	Pct	3FG	FGA	Pct	FT	FTA	Pct	Off	Def	TR	Avg	PF	FO	Α	TO	Blk	Stl	Pts	Avg
2012-13	25	1	160	6.4	19	47	.404	11	30	.367	3	6	.500	9	26	35	1.4	20	0	8	12	2	3	52	2.1
TOTAL	25	1	160	6.4	19	47	404	11	30	367	3	6	500	9	26	35	14	20	0	8	12	2	3	52	21

CAREE	R STA	TIST	ics (C	CONF	EREN	ICE G	AME	S)																	
Year	GP	GS	Min	Avg	FG	FGA	Pct	3FG	FGA	Pct	FT	FTA	Pct	Off	Def	TR	Avg	PF	FO	Α	TO	Blk	Stl	Pts	Avg
2012-13	12	0	40	3.3	4	10	.400	3	5	.600	2	2	1.000	3	8	11	0.9	7	0	1	4	0	1	13	1.1
TOTAL	12	0	40	3.3	4	10	.400	3	5	.600	2	2	1.000	3	8	11	0.9	7	0	1	4	0	1	13	1.1



Scan for Ambrosino's bio on

BYU BASKETBALL MATT CARLINO

10 — MATT CARLINO 6-2 • 175 • SOPHOMORE • GUARD • SCOTTSDALE, ARIZ. (BLOOMINGTON SOUTH HS) 2012-13 SEASON — PPG: 11.1 RPG: 3.1 APG: 4.5 SPG: 2.1 BPG: 0.0 FG%: .423 3FG%: .311 FT%: .740

Last Time Out

• Finished with 10 points, 7 assists, 2 rebounds and 2 steals against Portland

In 2012-13

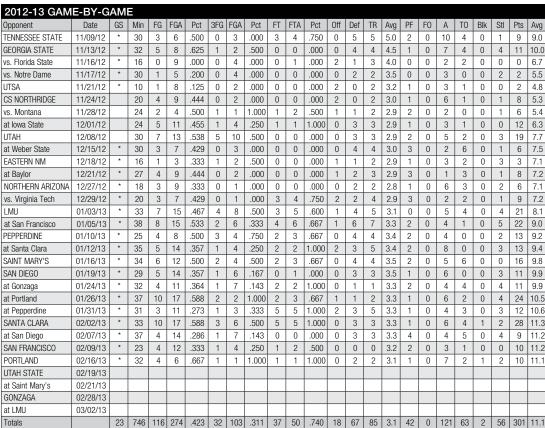
- · Has posted 3-plus assists 22 times, including the last 13 games
- Scored in double figures in the first 10-straight WCC games
- Is averaging 15.4 ppg and 5.1 apg through WCC action
- Put up a season-high 28 points against Santa Clara
- · Scored a season-high 24 points, shooting 10 for 17 from the field, at Portland
- · Scored back-to-back season-high points against LMU and USF with 21 and 22 points, respectively

In 2011-12

- Named All-WCC Honorable Mention and to the WCC All-Freshman Team
- · Averaged 12.2 points, 4.6 assists, 3.0 rebounds and 1.4 steals and started in 24 of 25 games played
- Posted season highs of 30 points, 7 rebounds, 11 assists and 4 steals

Other

- Redshirted at BYU in 2010-11 after transferring from UCLA
- · Led Bloomington South to a 23-1 record while averaging 13.4 points, 5.9 rebounds and 4.3 assists per game





PTS	28, Santa Clara – 2/2/13
1st H	12, LMU – 1/3/13
2nd H	16, at Portland – 1/26/13
REB	7, at USF - 1/5/13
AST	10, Tennessee State – 11/9/12
STL	5, at USF - 1/5/13
BLK	1, Santa Clara – 2/2/13
FGM	10, at Portland – 1/26/13
FGA	17, at Portland – 1/26/13
3PM	5, Utah - 12/8/12
3PA	10, Utah – 12/8/12
FTM	5, at Pepp - 1/31/13, SCU - 2/2/13
FTA	6, at USF - 1/5/13

CAR	133;	HIG	äHS

PTS	30, at San Francisco – 2/16/12
REB	7, 3 times, last at USF – 1/5/13
AST	11, Buffalo – 12/20/11
STL	5, at USF - 1/5/13
BLK	1, 7 times, last vs. San Diego - 3/2/12
FGM	13, at San Francisco – 2/16/12
FGA	23, at Gonzaga – 2/23/12
3PM	5, Utah - 12/8/12
3PA	10, Utah – 12/8/12
FTM	7, at Portland – 2/4/12
FTA	8, at Portland – 2/4/12

MISCELLANE	OUS	
	12-13	Career
Double-Figure PTS	15 (12-3)	29 (21-8)
20-plus Pts	4 (4-0)	7 (7-0)
Double-Figure REB	0 (0-0)	0 (0-0)
Double-Doubles	0 (0-0)	1 (1-0)
3-plus STL	11 (9-2)	16 (14-2)
3-plus BLK	0 (0-0)	0 (0-0)
3-plus 3-point FG	3 (3-0)	10 (7-3)
Scoring Leader	5 (5-0)	8 (6-2)
Rebound Leader	0 (0-0)	0 (0-0)
Assist Leader	17 (14-3)	30 (22-8)

CAREE	R STA	TIST	ICS (A	LL G	AMES	S)																			
Year	GP	GS	Min	Avg	FG	FGA	Pct	3FG	FGA	Pct	FT	FTA	Pct	Off	Def	TR	Avg	PF	FO	Α	TO	Blk	Stl	Pts	Avg
2011-12	25	24	692	27.7	110	274	.401	41	124	.331	44	58	.759	9	66	75	3.0	58	2	115	75	7	36	305	12.2
2012-13	27	23	746	27.6	116	274	.423	32	103	.311	37	50	.740	18	67	85	3.1	42	0	121	63	2	56	301	11.1
TOTAL	52	47	1438	27.7	226	548	.412	73	227	.322	81	108	.750	27	133	160	3.1	100	2	236	138	9	92	606	11.7

CAREE	R STA	TIST	ICS (C	CONF	EREN	ICE G	AME	S)																	
Year	GP	GS	Min	Avg	FG	FGA	Pct	3FG	FGA	Pct	FT	FTA	Pct	Off	Def	TR	Avg	PF	FO	Α	ТО	Blk	Stl	Pts	Avg
2011-12	16	16	437	27.3	72	177	.407	23	77	.299	29	41	.707	7	43	50	3.1	37	2	74	36	4	22	196	12.3
2012-13	13	13	419	32.2	74	166	.446	23	62	.371	29	38	.763	7	37	44	3.4	21	0	66	32	2	36	200	15.4
TOTAL	29	29	856	29.5	146	343	.426	46	139	.331	58	79	.734	14	80	94	3.2	58	2	140	68	6	58	396	13.7



BYU BASKETBALL JOSH SHARP

12 - JOSH SHARP

6-7 • 185 • SOPHOMORE • FORWARD • HIGHLAND, UTAH (UTAH)

2012-13 SEASON - PPG: 4.9 RPG: 4.3 APG: 0.7 SPG: 0.4 BPG: 0.3 FG%: .570 3FG%: .333 FT%: .686

Last Time Out

• Played 12 minutes against Portland, had 1 rebound and 1 assist

In 2012-13

- Scored a career-high 14 points on 5 of 6 shooting from the field and 4 of 6 shooting from the free throw line at Gonzaga
- Finished with 12 rebounds against LMU, 8 on the offensive end to tie for the 2nd most in BYU history
- Tied his career-high 14 points against Santa Clara, shooting 4 for 4 from the free throw line
- · Scored a career-high 13 points on 6 of 8 shooting and added 8 rebounds vs. Montana
- Scored a then career-best 9 points and added 3 rebounds and 2 blocks vs. CSUN
- · Totaled 7 points and 10 rebounds vs. Notre Dame

In 2011-12

• Played in 28 games and averaged 1.2 points and 1.4 rebounds ... received Bronze Honors on the WCC Commissioner's Honor Roll

Other

- · Parents are Joe and Debbie Sharp
- Wife's name is Jordan
- Served a mission for The Church of Jesus Christ of Latter-day Saints in Houston

Opponent	Date	GS	Min	FG	FGA	Pct	3FG	FGA	Pct	FT	FTA	Pct	Off	Def	TR	Avg	PF	F0	Α	TO	Blk	Stl	Pts	Αv
TENNESSEE STATE	11/09/12	*	26	3	5	.600	0	0	.000	1	2	.500	1	2	3	3.0	3	0	1	3	2	0	7	7.
GEORGIA STATE	11/13/12	*	25	2	4	.500	0	0	.000	0	0	.000	3	3	6	4.5	2	0	0	1	0	1	4	5.
vs. Florida State	11/16/12	*	9	0	0	.000	0	0	.000	0	0	.000	0	0	0	3.0	3	0	0	0	1	0	0	3.
vs. Notre Dame	11/17/12	*	38	2	6	.333	0	1	.000	3	3	1.000	7	3	10	4.8	3	0	1	1	0	0	7	4.
UTSA	11/21/12	*	30	4	5	.800	0	0	.000	0	0	.000	2	4	6	5.0	2	0	0	1	1	1	8	5.
CS NORTHRIDGE	11/24/12		23	4	7	.571	0	0	.000	1	2	.500	1	2	3	4.7	3	0	1	2	2	0	9	5.
vs. Montana	11/28/12	*	25	6	8	.750	0	0	.000	1	2	.500	5	3	8	5.1	3	0	0	1	0	0	13	6.
at Iowa State	12/01/12	*	12	0	0	.000	0	0	.000	0	0	.000	0	2	2	4.8	1	0	0	1	1	0	0	6.
UTAH	12/08/12	*	31	1	6	.167	0	1	.000	0	2	.000	3	6	9	5.2	4	0	0	0	0	2	2	5.
at Weber State	12/15/12	*	8	0	0	.000	0	0	.000	0	0	.000	0	2	2	4.9	4	0	1	0	0	0	0	5.
EASTERN NM	12/18/12		13	2	3	.667	0	0	.000	2	2	1.000	2	1	3	4.7	2	0	0	0	0	0	6	5.
at Baylor	12/21/12		10	0	0	.000	0	0	.000	0	0	.000	0	2	2	4.5	1	0	0	0	0	0	0	4.
NORTHERN ARIZONA	12/27/12	*	13	1	3	.333	0	0	.000	0	0	.000	0	4	4	4.5	0	0	1	1	0	0	2	4.
vs. Virginia Tech	12/29/12	*	24	3	5	.600	0	1	.000	4	5	.800	1	2	3	4.4	2	0	1	0	0	0	10	4.
LMU	01/03/13	*	27	3	5	.600	0	0	.000	1	2	.500	8	4	12	4.9	1	0	2	2	0	2	7	5.
at San Francisco	01/05/13	*	35	3	4	.750	0	0	.000	0	1	.000	4	6	10	5.2	1	0	0	2	0	0	6	5.
PEPPERDINE	01/10/13	*	19	0	3	.000	0	0	.000	0	0	.000	4	1	5	5.2	0	0	0	0	0	0	0	4.
at Santa Clara	01/12/13	*	33	2	5	.400	1	1	1.000	0	0	.000	3	2	5	5.2	1	0	2	1	0	2	5	4.
SAINT MARY'S	01/16/13	*	18	1	1	1.000	1	1	1.000	0	0	.000	1	1	2	5.0	2	0	2	0	0	1	3	4.
SAN DIEGO	01/19/13	*	10	1	1	1.000	0	0	.000	1	2	.500	0	1	1	4.8	4	0	1	0	0	0	3	4.
at Gonzaga	01/24/13	*	18	5	6	.833	0	1	.000	4	6	.667	0	1	1	4.6	4	0	0	0	0	0	14	5.
at Portland	01/26/13	*	27	3	4	.750	0	0	.000	0	0	.000	4	1	5	4.6	3	0	2	1	0	0	6	5.
at Pepperdine	01/31/13	*	10	0	1	.000	0	0	.000	0	0	.000	0	2	2	4.5	1	0	0	0	0	0	0	4.
SANTA CLARA	02/02/13		24	5	7	.714	0	0	.000	4	4	1.000	4	2	6	4.6	4	0	1	0	0	1	14	5.
at San Diego	02/07/13	*	9	0	0	.000	0	0	.000	0	0	.000	0	0	0	4.4	2	0	2	0	0	0	0	5.
SAN FRANCISCO	02/09/13	*	23	2	3	.667	0	0	.000	2	2	1.000	3	3	6	4.5	2	0	1	1	0	1	6	5.
PORTLAND	02/16/13		12	0	1	.000	0	0	.000	0	0	.000	1	0	1	4.3	2	0	1	0	0	0	0	4
UTAH STATE	02/19/13																							
at Saint Mary's	02/21/13																							
GONZAGA	02/28/13																							
at LMU	03/02/13																							
Totals		22	552	53	93	.570	2	6	.333	24	35	.686	57	60	117	4.3	60	0	20	18	7	11	132	4



CAR	EER HIGHS
PTS	14, at Gonzaga – 1/24/13, SCU – 2/2/13
REB	12, LMU – 1/3/13
AST	3, Longwood – 11/18/11
STL	2, Utah - 12/8/12, LMU - 1/3/13
BLK	2, twice, last CSUN - 11/24/12
FGM	6, vs. Montana – 11/28/12
FGA	8, vs. Montana – 11/28/12
3PM	1, 3 times, last vs. SMC - 1/16/13
3PA	1, 11 times, last at Gonzaga – 1/24/13
FTM	4, 3 times, last vs. Santa Clara – 2/2/13
FTA	6, at Gonzaga – 1/24/13

MISCELLANE	OUS	
	12-13	Career
Double-Figure PTS	4 (3-1)	4 (3-1)
20-plus Pts	0 (0-0)	0 (0-0)
Double-Figure REB	3 (2-1)	3 (2-1)
Double-Doubles	0 (0-0)	0 (0-0)
3-plus STL	0 (0-0)	0 (0-0)
3-plus BLK	0 (0-0)	0 (0-0)
3-plus 3-point FG	0 (0-0)	0 (0-0)
Scoring Leader	1 (0-1)	1 (0-1)
Rebound Leader	4 (3-1)	3 (2-1)
Assist Leader	0 (0-0)	0 (0-0)

CAREE	r sta	TIST	ICS (A	LL G	AMES	S)																			
Year	GP	GS	Min	Avg	FG	FGA	Pct	3FG	FGA	Pct	FT	FTA	Pct	Off	Def	TR	Avg	PF	FO	Α	ТО	Blk	Stl	Pts	Avg
2011-12	28	0	197	7.0	9	23	.391	1	5	.200	14	23	.609	16	22	38	1.4	21	0	12	12	3	4	33	1.2
2012-13	27	22	552	20.4	53	93	.570	2	6	.333	24	35	.686	57	60	117	4.3	60	0	20	18	7	11	132	4.9
TOTAL	55	22	749	13.6	62	116	.534	3	11	.273	38	58	.655	73	82	155	2.8	81	0	32	30	10	15	165	3.0

CAREE	CAREER STATISTICS (CONFERENCE GAMES)																								
Year	GP	GS	Min	Avg	FG	FGA	Pct	3FG	FGA	Pct	FT	FTA	Pct	Off	Def	TR	Avg	PF	FO	A	TO	Blk	Stl	Pts	Avg
2011-12	13	0	63	4.8	0	4	.000	0	1	.000	10	14	.714	6	4	10	0.8	7	0	3	2	3	2	10	0.8
2012-13	13	11	265	20.4	25	41	.610	2	3	.667	12	17	.706	32	24	56	4.3	27	0	14	7	0	7	64	4.9
TOTAL	26	11	328	12.6	25	45	.556	2	4	.500	22	31	.710	38	28	66	2.5	34	0	17	9	3	9	74	2.8



BYU BASKETBALL BROCK ZYLSTRA

13 - BROCK ZYLSTRA

6-6 • 210 • SENIOR • GUARD • LA VERNE, CALIF. (BONITA HS)

2012-13 SEASON - PPG: 7.1 RPG: 4.0 APG: 2.1 SPG: 1.0 BPG: 0.2 FG%: .415 3FG%: .337 FT%: .765

Last Time Out

• Contributed 9 points, 6 rebounds and 1 steal against Portland

In 2012-13

- Has hit a three in 18 of 27 games including 2+ threes in 10 games and has scored in double figures 8 times
- Posted season highs of 14 points, 7 rebounds, 5 assists and 1 block vs. CSUN
- · Scored season-high points in both meetings with San Francisco 16 points on the road and 18 at home.
- Had 10 points, 4 rebounds and 3 assists vs. Notre Dame
- · Against Florida State had 10 points, 3 rebounds, 4 assists and 4 steals
- Against Tennessee State posted 11 points, 4 rebounds and 1 assist and hit 2 threes

In 2011-12

- · Received the Most Improved Player Award at the team banquet and Bronze Honors on the WCC Commissioner's Honor Roll
- Posted season highs of 26 points, 9 rebounds, 5 assists and 4 steals

- Parents are Dave and Maxine Zylstra
- · Wife's name is Sarah and they have a daughter, Sophia

2012-13 GAM	E-BY-G	AM	Ξ																					
Opponent	Date	GS	Min	FG	FGA	Pct	3FG	FGA	Pct	FT	FTA	Pct	Off	Def	TR	Avg	PF	F0	Α	TO	Blk	Stl	Pts	Avg
TENNESSEE STATE	11/09/12	*	22	4	7	.571	2	4	.500	1	1	1.000	0	4	4	4.0	2	0	1	1	0	0	11	11.0
GEORGIA STATE	11/13/12	*	16	3	7	.429	2	5	.400	0	0	.000	0	2	2	3.0	3	0	1	1	0	1	8	9.5
vs. Florida State	11/16/12	*	31	3	10	.300	2	5	.400	2	2	1.000	1	2	3	3.0	3	0	4	0	0	4	10	9.7
vs. Notre Dame	11/17/12	*	35	4	9	.444	2	4	.500	0	0	.000	0	4	4	3.3	3	0	3	2	0	0	10	9.8
UTSA	11/21/12	*	32	2	5	.400	1	3	.333	0	0	.000	0	5	5	3.6	0	0	3	0	0	1	5	8.8
CS NORTHRIDGE	11/24/12	*	36	4	9	.444	2	5	.400	4	5	.800	0	7	7	4.2	4	0	5	2	1	2	14	9.7
vs. Montana	11/28/12	*	28	3	6	.500	2	5	.400	0	0	.000	1	4	5	4.3	4	0	2	1	0	1	8	9.4
at Iowa State	12/01/12	*	28	3	8	.375	1	5	.200	1	2	.500	1	2	3	4.1	2	0	2	1	0	2	8	9.3
UTAH	12/08/12	*	21	0	6	.000	0	4	.000	0	0	.000	0	5	5	4.2	1	0	1	3	0	0	0	8.2
at Weber State	12/15/12		11	0	2	.000	0	1	.000	0	0	.000	1	1	2	4.0	0	0	0	1	0	0	0	7.4
EASTERN NM	12/18/12		11	2	3	.667	1	1	1.000	1	2	.500	0	2	2	3.8	0	0	0	0	0	0	6	7.3
at Baylor	12/21/12		11	1	1	1.000	0	0	.000	0	0	.000	0	0	0	3.5	3	0	0	0	0	0	2	6.8
NORTHERN ARIZONA	12/27/12	*	19	2	4	.500	0	1	.000	2	3	.667	2	2	4	3.5	1	0	2	0	1	3	6	6.8
vs. Virginia Tech	12/29/12	*	17	1	5	.200	0	2	.000	0	0	.000	2	2	4	3.6	1	0	4	1	0	0	2	6.4
LMU	01/03/13	*	13	1	5	.200	0	3	.000	2	2	1.000	0	3	3	3.5	2	0	0	2	0	0	4	6.3
at San Francisco	01/05/13	*	34	6	8	.750	3	4	.750	1	2	.500	1	6	7	3.8	2	0	1	1	1	2	16	6.9
PEPPERDINE	01/10/13	*	27	2	7	.286	0	4	.000	1	2	.500	0	4	4	3.8	2	0	6	1	0	3	5	6.8
at Santa Clara	01/12/13	*	23	6	8	.750	3	4	.750	0	0	.000	0	2	2	3.7	4	0	3	0	0	0	15	7.2
SAINT MARY'S	01/16/13	*	33	2	2	1.000	2	2	1.000	0	0	.000	0	4	4	3.7	0	0	3	2	1	0	6	7.2
SAN DIEGO	01/19/13	*	29	4	8	.500	1	4	.250	1	2	.500	2	5	7	3.9	0	0	4	2	0	2	10	7.3
at Gonzaga	01/24/13	*	20	1	6	.167	1	2	.500	3	3	1.000	1	3	4	3.9	2	0	1	1	0	1	6	7.2
at Portland	01/26/13	*	24	2	6	.333	1	4	.250	0	0	.000	0	3	3	3.8	5	1	3	2	0	2	5	7.1
at Pepperdine	01/31/13	*	25	0	3	.000	0	3	.000	0	0	.000	0	2	2	3.7	2	0	1	2	0	0	0	6.8
SANTA CLARA	02/02/13	*	32	3	4	.750	1	1	1.000	1	2	.500	0	8	8	3.9	1	0	3	0	0	2	8	6.9
at San Diego	02/07/13	*	28	0	7	.000	0	4	.000	0	0	.000	2	4	6	4.0	4	0	2	2	0	0	0	6.6
SAN FRANCISCO	02/09/13	*	31	6	12	.500	2	6	.333	4	4	1.000	0	3	3	4.0	2	0	1	0	0	1	18	7.0
PORTLAND	02/16/13	*	25	3	6	.500	1	3	.333	2	2	1.000	0	6	6	4.0	2	0	0	2	0	1	9	7.1
UTAH STATE	02/19/13																							
at Saint Mary's	02/21/13																							
GONZAGA	02/28/13																							
at LMU	03/02/13																							
Totals		24	662	68	164	.415	30	89	.337	26	34	.765	14	95	109	4.0	55	1	56	30	4	28	192	7.1



10, Jan Handison – 2/3/13
13, at SCU - 1/12/13
9, CSUN - 11/24/12
8, Santa Clara – 2/2/13
6, Pepperdine – 1/10/13
4, vs. Florida State - 11/16/12
1, 4 times, last vs. SMC - 1/16/13
6, 3 times, last vs. USF - 2/9/13
12, USF - 2/9/13
3, at USF - 1/5/13, at SCU - 1/12/13
5, 5 times, last at lowa State - 12/1/12
4, CSUN - 11/24/12, USF - 2/9/13
5, CSUN - 11/24/12

CAREER HIGHS

EEN HIGHS
26, Buffalo – 12/20/11
9, Portland – 2/25/12
6, Pepperdine – 1/10/13
4, three times, last vs. FSU - 11/16/12
1, 11 times, last at USF - 1/5/13
9, Buffalo – 12/20/11
16, Buffalo – 12/20/11
6, vs. San Francisco – 1/7/12
10, Buffalo – 12/20/11
6, at Portland – 2/4/12
9, at Portland – 2/4/12

MISCELLANE	OUS	
	12-13	Career
Double-Figure PTS	8 (5-3)	17 (14-3)
20-plus Pts	0 (0-0)	4 (4-0)
Double-Figure REB	0 (0-0)	0 (0-0)
Double-Doubles	0 (0-0)	0 (0-0)
3-plus STL	3 (2-1)	6 (4-2)
3-plus BLK	0 (0-0)	0 (0-0)
3-plus 3-point FG	2 (2-0)	9 (9-0)
Scoring Leader	1 (0-1)	5 (4-1)
Rebound Leader	0 (0-0)	2 (2-0)
Assist Leader	2 (2-0)	3 (2-1)

CAREE	R STA	TIST	ICS (A	LL G	AMES	5)																			
Year	GP	GS	Min	Avg	FG	FGA	Pct	3FG	FGA	Pct	FT	FTA	Pct	Off	Def	TR	Avg	PF	FO	Α	TO	Blk	Stl	Pts	Avg
2009-10	20	0	63	3.2	7	18	.389	0	3	.000	5	8	.625	2	11	13	0.7	4	0	2	4	1	1	19	1.0
2010-11	29	0	150	5.2	10	32	.313	6	22	.273	7	12	.583	5	19	24	0.8	13	0	9	4	0	8	33	1.1
2011-12	34	28	959	28.2	97	213	.455	50	133	.376	38	59	.644	32	115	147	4.3	60	0	64	48	7	40	282	8.3
2012-13	27	24	662	24.5	68	164	.415	30	89	.337	26	34	.765	14	95	109	4.0	55	1	56	30	4	28	192	7.1
TOTAL	110	52	1834	16.7	182	427	.426	86	247	.348	76	113	.673	53	240	293	2.7	132	1	131	86	12	77	526	4.8

CAREE	R STA	ITSTI	ICS (C	ONF	EREN	ICE G	AME	S)																	
Year	GP	GS	Min	Avg	FG	FGA	Pct	3FG	FGA	Pct	FT	FTA	Pct	Off	Def	TR	Avg	PF	FO	Α	ТО	Blk	Stl	Pts	Avg
2009-10	8	0	24	3.0	3	7	.429	0	1	.000	2	4	.500	1	1	2	0.3	2	0	1	2	0	0	8	1.0
2010-11	11	0	40	3.6	2	7	.286	0	3	.000	3	7	.429	2	5	7	0.6	4	0	2	0	0	2	7	0.6
2011-12	15	9	426	28.4	41	88	.466	20	57	.351	20	33	.606	17	57	74	4.9	27	0	23	19	2	17	122	8.1
2012-13	13	13	344	26.5	36	82	.439	15	44	.341	15	19	.789	6	53	59	4.5	28	1	28	17	2	14	102	7.8
TOTAL	47	22	834	17.7	82	184	.446	35	105	.333	40	63	.635	26	116	142	3.0	61	1	54	38	4	33	239	5.1





BYU BASKETBALL ANSON WINDER

20 - ANSON WINDER

6-3 • 195 • SOPHOMORE • GUARD • LAS VEGAS, NEV. (BISHOP GORMAN HS)

2012-13 SEASON - PPG: 2.5 RPG: 1.1 APG: 0.5 SPG: 0.6 BPG: 0.1 FG%: .400 3FG%: .278 FT%: .640

Last Time Out

· Played 10 minutes against Portland, had 2 points and 3 assists

In 2012-13

- Scored a season-high 10 points and grabbed a season-high 4 rebounds at Santa Clara
- · Had four-straight games with 6 points against San Diego, Gonzaga, Portland and Pepperdine
- · Had 6 points, 1 rebound, 2 assists and 2 steals at Gonzaga
- · Had 10 points and 4 rebounds at Santa Clara
- · Had 6 points in 10 minutes vs. San Diego

In 2011-12

- Started 15 times and played in 34 games
- Posted season highs of 20 points, 4 rebounds, 9 assists, 4 steals and 2 blocks
- Was BYU's assist leader in 7 games, scored in double figures 5 times and had 3-plus steals 7 times

Other

SANTA CLARA

at San Diego

PORTLAND

UTAH STATE

GONZAGA

at LMU

Totals

at Saint Mary's

SAN FRANCISCO

02/02/13

02/07/13

02/09/13

02/16/13

02/19/13

02/21/13

02/28/13

03/02/13

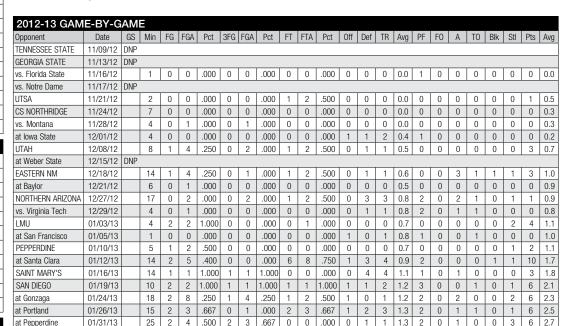
12 0 0 .000 0 0 .000 0 0 .000 0 0 0 1.2 1 0 0 0 0 0 0 2.6

13 1 3 .333 0 1 .000 0 0 .000 0 1 1 1.2 3 0 0 0 0 0 2 2.5

6 0 0 .000 0 0 .000 2 2 1.000 0 0 0 1.1 1 0 0 0 0 0 2 2.5

10 1 2 .500 0 1 .000 0 0 .000 0 0 0 1.1 0 0 3 0 0 0 2 2.5

- · Parents are Chuck Winder and Teresa Williams
- · Also recruited by Nevada, SMU, Portland, UC Riverside and Idaho



1 214 18 45 .400 5 18 .278 16 25 .640 6 19 25 1.1 24 0



10, at 500 - 1/12/13
4, at SCU - 1/12/13
6,3 times, last at Pepp - 1/31/13
4, at SCU - 1/12/13, SMC - 1/16/13
3, ENMU - 12/18/12, Port - 2/16/13
3, at Pepperdine - 1/31/13
1, ENMU – 12/18/12
2, 5 times, last at Pepp - 1/31/13
8, at Gonzaga - 1/24/13
2, at Pepperdine - 1/31/13
4, at Gonzaga - 1/24/13
6, at SCU - 1/12/13
8, at SCU - 1/12/13

CA	J	ı	ı		п	\sim L	

_	
PTS	20, Buffalo – 12/20/11
REB	6, at San Francisco – 2/16/12
AST	9, vs. Northern Arizona – 11/30/11
STL	4, vs. Nevada - 11/25/11
BLK	2, vs. Northern Arizona – 11/30/11
FGM	7, Buffalo – 12/20/11
FGA	9, vs. Nevada - 11/25/11
3PM	6, Buffalo – 12/20/11
3PA	7, twice, last, Pepperdine - 2/11/12
FTM	6, at SCU - 1/12/13
FTA	8, at SCU - 1/12/13

MISCELLANE	OUS	
	12-13	Career
Double-Figure PTS	1 (1-0)	6 (6-0)
20-plus Pts	0 (0-0)	1 (1-0)
Double-Figure REB	0 (0-0)	0 (0-0)
Double-Doubles	0 (0-0)	0 (0-0)
3-plus STL	1 (1-0)	8 (6-2)
3-plus BLK	0 (0-0)	0 (0-0)
3-plus 3-point FG	0 (0-0)	2 (2-0)
Scoring Leader	0 (0-0)	0 (0-0)
Rebound Leader	0 (0-0)	1 (1-0)
Assist Leader	0 (0-0)	7 (7-0)

CAREE	R STA	TISTI	ICS (A	LL G	AMES	S)																			
Year	GP	GS	Min	Avg	FG	FGA	Pct	3FG	FGA	Pct	FT	FTA	Pct	Off	Def	TR	Avg	PF	FO	Α	TO	Blk	Stl	Pts	Avg
2011-12	34	15	551	16.2	48	131	.366	25	84	.298	26	41	.634	3	50	53	1.6	40	0	57	32	3	35	147	4.3
2012-13	23	1	214	9.3	18	45	.400	5	18	.278	16	25	.640	6	19	25	1.1	24	0	14	6	2	13	57	2.5
TOTAL	57	16	765	13.4	66	176	.375	30	102	.294	42	66	.636	9	69	78	1.4	64	0	71	38	5	48	204	3.6

CAREE	R STA	TIST	ics (c	ONF	EREN	ICE G	AME	S)																	
Year	GP	GS	Min	Avg	FG	FGA	Pct	3FG	FGA	Pct	FT	FTA	Pct	Off	Def	TR	Avg	PF	FO	Α	ТО	Blk	StI	Pts	Avg
2011-12	16	7	238	14.9	23	62	.371	10	36	.278	11	14	.786	1	26	27	1.7	26	0	19	11	0	20	67	4.2
2012-13	13	1	147	11.3	16	32	.500	5	12	.417	12	17	.706	5	12	17	1.3	18	0	8	3	1	11	49	3.8
TOTAL	29	8	385	13.3	39	94	.415	15	48	.313	23	31	.742	6	38	44	1.5	44	0	27	14	1	31	116	4.0



13 57 2.5

14 6 2

BYU BASKETBALL **CORY CALVERT**



10, ENMU - 12/18/12 4, Weber State - 12/15/12 2nd H 10, ENMU – 12/18/12

REB 3, vs. VT - 12/29/12

23 - CORY CALVERT

6-3 • 185 • FRESHMAN • GUARD • PARKER, COLO. (CHAPARRAL HS)

2012-13 SEASON - PPG: 2.1 RPG: 0.7 APG: 0.6 SPG: 0.1 BPG: 0.0 FG%: .385 3FG%: .250 FT%: .750

Last Time Out

· Played 2 minutes against Portland

In 2012-13

- Against Virginia Tech had 4 points, 3 rebounds, 2 assists and 1 steal
- Has played in 16 of 23 games this season
- · Had his first double-figure point performance of the season against ENMU, tallying a carer-high 10 points and going 2 for 2 from the 3-point line
- Had 9 points on 3 of 4 shooting at Weber State

- Named the 2012 5A MVP in Colorado by the Denver Post and MaxPreps.com
- Named first-team all-state, Continental League Player of the Year and the Joint Effort Co-Player of the Year
- Led Chaparral to the 2012 5A state title and a 25-3 record while averaging 22.3 points, 6.0 rebounds and 5.1 assists

· Parents are Cory and Michelle and has three sisters



	0, 10. 1.	2,20,12	
AST	2, 3 times, la	ast vs. VT – 12	/29/12
STL	1, twice, last	t vs. VT - 12/2	9/12
BLK	_		
FGM	4, ENMU – 1	2/18/12	
FGA	5, twice, last	t vs. ENMU – 1	2/18/12
3PM	2, ENMU – 1	12/18/12	
3PA	2, 6 times, la	ast vs. USF – 2	2/9/13
FTM	2, twice, last	t vs. VT – 12/2	9/12
FTA	3, NAU - 12	/27/12	
MIS	CELLANE	ous	
		12-13	Career
Double	-Figure PTS	1 (1-0)	1 (1-0)
20-plu	s Pts	0 (0-0)	0 (0-0)
Double	-Figure REB	0 (0-0)	0 (0-0)
Double	-Doubles	0 (0-0)	0 (0-0)
3-plus	STL	0 (0-0)	0 (0-0)

MISCELLANE	OUS	
	12-13	Career
Double-Figure PTS	1 (1-0)	1 (1-0)
20-plus Pts	0 (0-0)	0 (0-0)
Double-Figure REB	0 (0-0)	0 (0-0)
Double-Doubles	0 (0-0)	0 (0-0)
3-plus STL	0 (0-0)	0 (0-0)
3-plus BLK	0 (0-0)	0 (0-0)
3-plus 3-point FG	0 (0-0)	0 (0-0)
Scoring Leader	0 (0-0)	0 (0-0)
Rebound Leader	0 (0-0)	0 (0-0)
Assist Leader	0 (0-0)	0 (0-0)

2012-13 GAM	E-BY-G	AMI	=																					
Opponent	Date	GS	Min	FG	FGA	Pct	3FG	FGA	Pct	FT	FTA	Pct	Off	Def	TR	Avg	PF	F0	Α	T0	Blk	Stl	Pts	Avg
TENNESSEE STATE	11/09/12		10	1	3	.333	1	2	.500	0	0	.000	0	1	1	1.0	0	0	0	0	0	0	3	3.0
GEORGIA STATE	11/13/12		8	0	1	.000	0	0	.000	0	0	.000	0	0	0	0.5	0	0	0	0	0	0	0	1.5
vs. Florida State	11/16/12		12	2	5	.400	0	1	.000	0	0	.000	0	0	0	0.3	3	0	2	1	0	0	4	2.3
vs. Notre Dame	11/17/12		2	0	0	.000	0	0	.000	0	0	.000	0	0	0	0.3	1	0	0	0	0	0	0	1.8
UTSA	11/21/12		6	1	3	.333	0	2	.000	0	0	.000	0	1	1	0.4	0	0	0	0	0	1	2	1.8
CS NORTHRIDGE	11/24/12	DNP								,													,	
vs. Montana	11/28/12		2	0	0	.000	0	0	.000	0	0	.000	0	0	0	0.3	1	0	1	0	0	0	0	1.5
at Iowa State	12/01/12		6	0	2	.000	0	1	.000	0	0	.000	0	1	1	0.4	1	0	0	1	0	0	0	1.3
UTAH	12/08/12	DNP																						
at Weber State	12/15/12		10	3	4	.750	1	1	1.000	2	2	1.000	0	1	1	0.5	1	0	0	1	0	0	9	2.3
EASTERN NM	12/18/12		16	4	5	.800	2	2	1.000	0	0	.000	0	2	2	0.7	1	0	2	0	0	0	10	3.1
at Baylor	12/21/12		10	0	2	.000	0	1	.000	0	0	.000	0	2	2	0.8	1	0	1	1	0	0	0	2.8
NORTHERN ARIZONA	12/27/12		12	1	4	.250	0	2	.000	1	3	.333	1	0	1	0.8	0	0	0	1	0	0	3	2.8
vs. Virginia Tech	12/29/12		16	1	2	.500	0	0	.000	2	2	1.000	1	2	3	1.0	2	0	2	2	0	1	4	2.9
LMU	01/03/13		3	1	1	1.000	0	0	.000	0	0	.000	0	0	0	0.9	0	0	1	0	0	0	2	2.8
at San Francisco	01/05/13	DNP																						
PEPPERDINE	01/10/13		6	0	2	.000	0	2	.000	0	0	.000	0	1	1	0.9	0	0	1	0	0	0	0	2.6
at Santa Clara	01/12/13	DNP																						
SAINT MARY'S	01/16/13	DNP																						
SAN DIEGO	01/19/13		3	0	0	.000	0	0	.000	0	0	.000	0	0	0	0.9	0	0	0	1	0	0	0	2.5
at Gonzaga	01/24/13	DNP																						
at Portland	01/26/13	DNP																						
at Pepperdine	01/31/13		5	0	1	.000	0	0	.000	0	0	.000	0	1	1	0.9	0	0	0	0	0	0	0	2.3
SANTA CLARA	02/02/13		1	0	0	.000	0	0	.000	0	0	.000	0	0	0	0.8	1	0	0	1	0	0	0	2.2
at San Diego	02/07/13	DNP																						
SAN FRANCISCO	02/09/13		8	1	3	.333	0	2	.000	1	1	1.000	0	0	0	0.8	1	0	1	0	0	0	3	2.2
PORTLAND	02/16/13		2	0	1	.000	0	0	.000	0	0	.000	0	0	0	0.7	1	0	0	0	0	0	0	2.1
UTAH STATE	02/19/13																							
at Saint Mary's	02/21/13																							
GONZAGA	02/28/13																							
at LMU	03/02/13																							
Totals		0	138	15	39	.385	4	16	.250	6	8	.750	2	12	14	0.7	14	0	11	9	0	2	40	2.1

CAREE	R STA	TIST	ICS (A	LL G	AME	S)																			
Year	GP	GS	Min	Avg	FG	FGA	Pct	3FG	FGA	Pct	FT	FTA	Pct	Off	Def	TR	Avg	PF	FO	Α	TO	Blk	Stl	Pts	Avg
2012-13	19	0	138	7.3	15	39	.385	4	16	.250	6	8	.750	2	12	14	0.7	14	0	11	9	0	2	40	2.1
2012-13	19	0	138	7.3	15	39	.385	4	16	.250	6	8	.750	2	12	14	0.7	14	0	11	9	0	2	40	2.1

CAREE	R STA	ATIST	ics (c	CONF	EREN	ICE G	AME	S)																	
Year	GP	GS	Min	Avg	FG	FGA	Pct	3FG	FGA	Pct	FT	FTA	Pct	Off	Def	TR	Avg	PF	FO	Α	TO	Blk	Stl	Pts	Avg
2012-13	7	0	28	4.0	2	8	.250	0	4	.000	1	1	1.000	0	2	2	0.3	3	0	3	2	0	0	5	0.7
2012-13	7	0	28	4.0	2	8	.250	0	4	.000	1	1	1.000	0	2	2	0.3	3	0	3	2	0	0	5	0.7

BYU BASKETBALL

33 - NATE AUSTIN

6-11 • 230 • SOPHOMORE • FORWARD • ALPINE, UTAH (LONE PEAK HS)

2012-13 SEASON - PPG: 3.5 RPG: 4.4 APG: 0.5 SPG: 0.5 BPG: 0.6 FG%: .437 3FG%: .231 FT%: .533

Last Time Out

· Finished with 2 points and 2 rebounds

In 2012-13

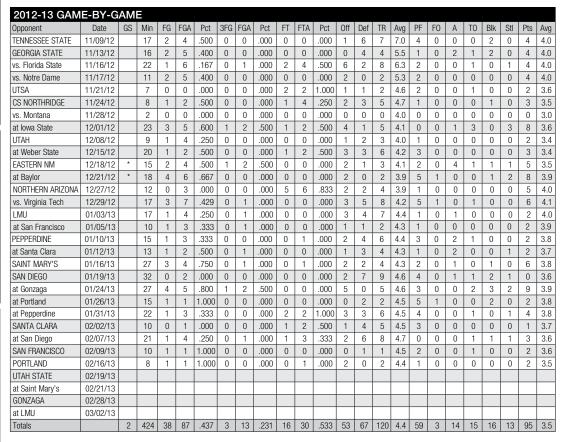
- Posted 6 points and 8 rebounds vs. Virginia Tech
- Had 8 points, 2 rebounds, 1 block and 2 steals at Baylor
- Made his first start of the season at ENMU; contributed 5 points, 3 rebounds and a career-high 4 assists
- Tallied a season-high 8 points and hit his first 3-pointer of the season against Iowa State
- Had 4 points, 8 rebounds and 1 steal vs. Florida State

In 2011-12

- Played in every game this season and started 1 game
- Posted season highs of 15 points, 10 rebounds, 3 assists and 2 blocks
- Career-high 15 points came on 7 of 8 shooting vs. Weber State

Other

- · Served a mission for The Church of Jesus Christ of Latter-day Saints in McAllen, Texas
- · Also recruited by Boise State and Utah State



2012-13 SEASON HIGHS

PTS	9, at Gonzaga – 1/24/13
1st H	6, at Baylor - 12/21/12
2nd H	7, at Gonzaga – 1/24/13
REB	9, vs. USD - 1/19/13
AST	4, ENMU – 12/18/12
STL	3, Iowa State - 12/01/12
BLK	3, at Gonzaga – 1/24/13
FGM	4, twice, last at Gonzaga – 1/24/13
FGA	7, vs. VT – 12/29/12
3PM	1, 3 times, last at Gonzaga – 1/24/13
3PA	2, 3 times, last at Gonzaga – 1/24/13
FTM	5, NAU – 12/27/12
FTA	6, NAU - 12/27/12

15, Weber State - 12/07/11

CAREER HIGHS

REB	10, at Gonzaga – 2/23/12
AST	4, ENMU – 12/18/12
STL	3, lowa State - 12/01/12
BLK	3, at Gonzaga – 1/24/13
FGM	7, Weber State - 12/07/11
FGA	8, Weber State - 12/07/11
3PM	1, 10 times, last at Gonzaga - 1/24/13
3PA	2, 11 times, last at Gonzaga - 1/24/13
FTM	5, NAU – 12/27/12

LIIN	3, NAU - 12/2//12
FTA	6, NAU - 12/27/12

MISCELLANE	OUS	
	12-13	Career
Double-Figure PTS	0 (0-0)	2 (2-0)
20-plus Pts	0 (0-0)	0 (0-0)
Double-Figure REB	0 (0-0)	0 (0-0)
Double-Doubles	0 (0-0)	0 (0-0)
3-plus STL	1 (0-1)	0 (0-0)
3-plus BLK	1 (0-1)	1 (0-1)
3-plus 3-point FG	0 (0-0)	0 (0-0)
Scoring Leader	0 (0-0)	0 (0-0)
Rebound Leader	3 (3-0)	7 (6-1)
Assist Leader	0 (0-0)	0 (0-0)

CAREE	R STA	TIST	ICS (A	LL G	AME	S)																			
Year	GP	GS	Min	Avg	FG	FGA	Pct	3FG	FGA	Pct	FT	FTA	Pct	Off	Def	TR	Avg	PF	FO	Α	ТО	Blk	Stl	Pts	Avg
2011-12	35	1	450	12.9	58	107	.542	7	23	.304	20	39	.513	53	79	132	3.8	95	6	19	20	15	9	143	4.1
2012-13	27	2	424	15.7	38	87	.437	3	13	.231	16	30	.533	53	67	120	4.4	59	3	14	15	16	13	95	3.5
TOTAL	62	3	874	14 1	96	194	495	10	36	278	36	69	522	106	146	252	41	154	9	33	35	31	22	238	3.8

CAREE	R STA	TIST	ics (c	ONF	EREN	ICE G	AME	S)																	
Year	GP	GS	Min	Avg	FG	FGA	Pct	3FG	FGA	Pct	FT	FTA	Pct	Off	Def	TR	Avg	PF	FO	Α	TO	Blk	Stl	Pts	Avg
2011-12	16	1	230	14.4	28	52	.538	2	10	.200	12	22	.545	33	36	69	4.3	48	4	9	8	5	5	70	4.4
2012-13	13	0	227	17.5	16	34	.471	1	7	.143	4	10	.400	24	37	61	4.7	30	1	7	7	9	6	37	2.8
TOTAL	29	1	457	15.8	44	86	.512	3	17	.176	16	32	.500	57	73	130	4.5	78	5	16	15	14	11	107	3.7



BYU BASKETBALL IAN HARWARD

2012-13 SEASON HIGHS

2, vs. VT - 12/29/12

5, vs. VT - 12/29/12

1, vs. Montana - 11/28/12

1, twice, last vs. Weber St. - 12/15/12

1, twice, last vs. Baylor - 12/21/12

2. twice, last UTSA - 11/21/12

4, twice, last vs. VT - 12/29/12

3, vs. Notre Dame - 11/17/12

4, vs. Notre Dame - 11/17/12

12-13

0 (0-0)

0(0-0)

0(0-0)

0(0-0)

0(0-0)

0(0-0)

0 (0-0)

0(0-0)

0 (0-0)

0(0-0)

Career

0 (0-0)

0(0-0)

0(0-0)

0(0-0)

0(0-0)

0(0-0)

0 (0-0)

0 (0-0)

0(0-0)

0(0-0)

MISCELLANEOUS

Double-Figure PTS

Double-Figure REB

Double-Doubles

3-plus 3-point FG

Scoring Leader

Rebound Leader

Assist Leader

20-plus Pts

3-plus STL

3-plus BLK

1st H

2nd H

REB

AST

STL

BI K

FGM

FGA

3PM

3PA

FTM

FTA

7, vs. Notre Dame - 11/17/12

7, vs. Notre Dame - 11/17/12

42 - IAN HARWARD

6-11 • 215 • FRESHMAN • CENTER • OREM, UTAH (OREM HS)

2012-13 SEASON - PPG: 1.1 RPG: 1.0 APG: 0.1 SPG: 0.2 BPG: 0.1 FG%: .333 3FG%: .000 FT%: .667

Last Time Out

· Did not play against Portland

In 2012-13

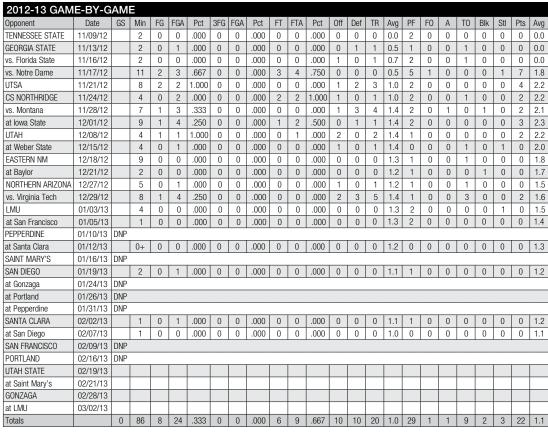
- Had 2 points and 5 rebounds vs. Virginia Tech
- · Had 2 points, a career-best 4 rebounds and his first career block and first career assist vs. Montana
- · Scored 4 points and added a career-best 3 boards vs. UTSA
- Scored 7 points vs. Notre Dame on 2 of 3 shooting from the field and 3 of 4 shooting from the free throw line and added 1 steal
- Had 1 rebound vs. Florida State and 1 vs. Georgia State

Before BYU

- Helped Orem to a 15-7 record and averaged 14.0 points per game
- · Played for the Pump 'N Run AAU team run by John Palica and coached by O'Connor and Todd Phillips

Other

- Parents are Brad and Alice Harward
- · Wife's name is Sarah




CAREER STATISTICS (ALL GAMES) GP GS Min Avg FG **FGA** Pct 3FG FGA Pct FT FTA Pct Off Def TR Avg PF FO Α TO Blk Stl Pts Avg 43 24 9 10 20 29 2 22 1.1 2012-13 20 Ω 86 8 333 Ω Ω 0006 667 10 10 1 1 9 3 2012-13 20 0 86 4.3 8 24 .333 0 0 .000 9 .667 10 10 20 1.0 29 9 2 3 22 1.1 6 1

CAREE	R STA	ATIST	ics (c	CONF	EREN	ICE G	AME:	S)																	
Year	GP	GS	Min	Avg	FG	FGA	Pct	3FG	FGA	Pct	FT	FTA	Pct	Off	Def	TR	Avg	PF	FO	Α	TO	Blk	Stl	Pts	Avg
2012-13	6	0	9	1.5	0	2	.000	0	0	.000	0	0	.000	0	0	0	0.0	6	0	0	0	0	1	0	0.0
2012-13	6	0	9	1.5	0	2	.000	0	0	.000	0	0	.000	0	0	0	0.0	6	0	0	0	0	1	0	0.0



BYU BASKETBALL BRONSON KAUFUSI



44 - BRONSON KAUFUSI

6-7 • 260 • FRESHMAN • FORWARD • PROVO, UTAH (TIMPVIEW HS)

2012-13 SEASON - PPG: 1.1 RPG: 1.3 APG: 0.0 SPG: 0.3 BPG: 0.1 FG%: .714 3FG%: .000 FT%: .667

Last Time Out

• Scored 2 points and had 1 rebound against Portland

In 2012-13

- Had 2 points and 1 steal in his collegiate basketball debut vs. LMU
- Scored a season-high 5 points against San Francisco

Before BYU

- Played basketball and football at Timpview High School
- Averaged 16.5 points per game as a sophomore and 15.0 points per game as a junior

Other

- Parents are Steve (an assistant coach on the BYU football team) and Michelle and has four siblings
- Also plays for the BYU football team
- Registered 23 tackles, 5.5 tackles for loss, 4.5 sacks, 1 pass breakup and 1 fumble recovery as a freshman in 2012
- Served a mission for The Church of Jesus Christ of Latter-day Saints in New Zealand



PTS	5, USF – 2/9/13
1st H	5, USF - 2/9/13
2nd H	2, LMU - 1/3/13, Portland - 2/16/13
REB	5, vs. USD - 1/19/13
AST	1, at Pepperdine – 1/31/13
STL	1, 3 times, last vs. USF - 2/9/13
BLK	1, at Gonzaga – 1/24/13
FGM	2, USF - 2/9/13
FGA	2, USF - 2/9/13
3PM	
3PA	
FTM	1, at USD - 2/7/13, USF - 2/9/13
FTA	2, at USD - 2/7/13

MISCELLANE	OUS	
	12-13	Career
Double-Figure PTS	0 (0-0)	0 (0-0)
20-plus Pts	0 (0-0)	0 (0-0)
Double-Figure REB	0 (0-0)	0 (0-0)
Double-Doubles	0 (0-0)	0 (0-0)
3-plus STL	0 (0-0)	0 (0-0)
3-plus BLK	0 (0-0)	0 (0-0)
3-plus 3-point FG	0 (0-0)	0 (0-0)
Scoring Leader	0 (0-0)	0 (0-0)
Rebound Leader	0 (0-0)	0 (0-0)
Assist Leader	0 (0-0)	0 (0-0)

2012-13 GAM	E-BY-G	AMI	=																					
Opponent	Date	GS	Min	FG	FGA	Pct	3FG	FGA	Pct	FT	FTA	Pct	Off	Def	TR	Avg	PF	F0	Α	T0	Blk	Stl	Pts	Avg
TENNESSEE STATE	11/09/12	DNP																						
GEORGIA STATE	11/13/12	DNP																						
vs. Florida State	11/16/12	DNP																						
vs. Notre Dame	11/17/12	DNP																						
UTSA	11/21/12	DNP																						
CS NORTHRIDGE	11/24/12	DNP																						
vs. Montana	11/28/12	DNP																						
at Iowa State	12/01/12	DNP																						
UTAH	12/08/12	DNP																						
at Weber State	12/15/12	DNP																						
EASTERN NM	12/18/12	DNP																						
at Baylor	12/21/12	DNP																						
NORTHERN ARIZONA	12/27/12	DNP																						
vs. Virginia Tech	12/29/12	DNP																						
LMU	01/03/13		2	1	1	1.000	0	0	.000	0	0	.000	0	0	0	0.0	0	0	0	0	0	1	2	2.0
at San Francisco	01/05/13		4	1	1	1.000	0	0	.000	0	0	.000	1	0	1	0.5	0	0	0	0	0	0	2	2.0
PEPPERDINE	01/10/13		5	0	0	.000	0	0	.000	0	0	.000	0	0	0	0.3	1	0	0	0	0	1	0	1.3
at Santa Clara	01/12/13		1	0	0	.000	0	0	.000	0	0	.000	0	0	0	0.3	0	0	0	0	0	0	0	1.0
SAINT MARY'S	01/16/13	DNP																						
SAN DIEGO	01/19/13		7	0	1	.000	0	0	.000	0	0	.000	1	4	5	1.2	0	0	0	1	0	0	0	0.8
at Gonzaga	01/24/13		5	0	0	.000	0	0	.000	0	0	.000	0	1	1	1.2	0	0	0	0	1	0	0	0.7
at Portland	01/26/13	DNP																						
at Pepperdine	01/31/13		5	0	1	.000	0	0	.000	0	0	.000	2	1	3	1.4	1	0	1	1	0	0	0	0.6
SANTA CLARA	02/02/13		4	0	0	.000	0	0	.000	0	0	.000	0	1	1	1.4	1	0	0	0	0	0	0	0.5
at San Diego	02/07/13		3	0	0	.000	0	0	.000	1	2	.500	1	0	1	1.3	0	0	0	0	0	0	1	0.6
SAN FRANCISCO	02/09/13		5	2	2	1.000	0	0	.000	1	1	1.000	1	0	1	1.3	2	0	0	0	0	1	5	1.0
PORTLAND	02/16/13		8	1	1	1.000	0	0	.000	0	0	.000	1	0	1	1.3	1	0	0	0	0	0	2	1.1
UTAH STATE	02/19/13																							
at Saint Mary's	02/21/13																							
GONZAGA	02/28/13																							
at LMU	03/02/13																							
Totals		0	49	5	7	.714	0	0	.000	2	3	.667	7	7	14	1.3	6	0	1	2	1	3	12	1.1

CAREE	R STA	TISTI	CS (A	LL G	AMES	S)																			
Year	GP	GS	Min	Avg	FG	FGA	Pct	3FG	FGA	Pct	FT	FTA	Pct	Off	Def	TR	Avg	PF	FO	Α	ТО	Blk	Stl	Pts	Avg
2012-13	11	0	49	4.5	5	7	.714	0	0	.000	2	3	.667	7	7	14	1.3	6	0	1	2	1	3	12	1.1
2012-13	11	0	49	4.5	5	7	.714	0	0	.000	2	3	.667	7	7	14	1.3	6	0	1	2	1	3	12	1.1

CAREE	R STA	TIST	ics (c	CONF	EREN	ICE G	AME	S)																	
Year	GP	GS	Min	Avg	FG	FGA	Pct	3FG	FGA	Pct	FT	FTA	Pct	Off	Def	TR	Avg	PF	FO	Α	ТО	Blk	Stl	Pts	Avg
2012-13	11	0	49	4.5	5	7	.714	0	0	.000	2	3	.667	7	7	14	1.3	6	0	1	2	1	3	12	1.1
2012-13	11	0	49	4.5	5	7	.714	0	0	.000	2	3	.667	7	7	14	1.3	6	0	1	2	1	3	12	1.1

BYU BASKETBALL THE LAST TIM

5 players scored in double figures 2/9/13 vs. San Francisco, 99-76 L, Zylstra - 18, Haws - 16, Davies - 13, Cusick - 12, Carlino - 10

6 players scored in double figures
12/7/11 vs. Weber State, 94-66 W, Hartsock - 19, Austin - 15, Abouo - 15, Rogers - 15, Zylstra - 15, Davies - 11

No players scored in double figures at Air Force, 39-70 I

One player recorded a double-double

at San Diego Brandon Davies, 20 points, 10 rebounds

Two players record a double-double

at Gonzaga Brandon Davies, 23 points, 10 rebounds Charles Abouo, 10 points, 10 rebounds

Two double-digit rebounders

at Gonzaga
Davies, Abouo and Austin - 10 rebounds

Six players had 5 or more rebounds 1/1/11 vs. Fresno Pacific, C. Collinsworth-8, Rogers-5, Emery-5, Hartsock-5, Abouo-5, Davies-5

Five players had 6 or more rebounds

vs. Chicago State, Abouo-8, K. Collinsworth-7, Rogers-7, Anderson-6, C. Collinsworth-6, Davies-6

Four players had 9 or more rebounds

vs. Seton Hall, Cummard-12, Plaisted-9 Young-9, Ainge-9

Two players fouled out

at Portland Brock Zylstra, Nate Austin

Three or more players fouled out
1/3/09 vs. Wake Forest
Chris Miles, Gavin MacGregor, Charles Abouo

A BYU player received a technical foul 2/16/13 vs. Portland, Bronson Kaufusi (Flagrant 1)

An opponent player received a technical foul 1/26/13 at Portland, Tanner Riley

BYU Coach received a technical foul 3/8/12 vs. Gonzaga - Dave Rose

An opponent Coach received a technical foul 1/19/13 vs. San Diego, Bill Grier

A BYU player ejected from a game 11/23/02 vs. Kansas State

Travis Hansen (2 technical fouls)

An opponent player ejected from a game 1/30/10 vs. Utah - Marshall Henderson (flagrant foul)

A coach ejected from the game
11/30/05 vs. Lamar (at Delta Center)
Lamar coach Billy Tubbs (2 technical fouls)

AT LEAST two players scored 20+ points 2/16/13 vs. Portland, Haws 28, Davies 20

Three players scored 20+ points 1/14/12 vs. Santa Clara, Davies 23, Carlino 21, Hartsock 21

Four players scored 20+ points
1/13/79 vs. UNM, D. Ainge-27, Scott Runia-25,
Devin Durrant-20, Alan Taylor-20

Two players scored 25+ points
3/18/10 vs. Florida-NCAA 1st Round
Jimmer Fredette 37, Michael Loyd, Jr. 26

A player scored 30+ points 12/29/12 vs. Virginia Tech, Tyler Haws, 42

A player attempted 20 or more field goals 1/5/13 at San Francisco, Tyler Haws, 20

A player with 5 or more steals 1/5/13 at San Francisco, Matt Carlino, 5

A player had double-digit assists 11/13/12 vs. Tennessee State, Matt Carlino, 10

A player made double-digit free throws 12/15/12 vs. Weber State, Tyler Haws (10-10)

A player shot 100% at the free throw line (min. 8 atts) 1/19/13 vs. USD, Tyler Haws (9-9)

A player shot 100% from the floor (min. 5 atts) 1/7/12 vs. San Francisco, Brock Zylstra (8-8)

A player shot 100% on threes (min. 3 atts) 1/7/12 vs. San Francisco, Brock Zylstra (6-6)

Did not make a three 11/22/96 vs. CS Fullerton (0-9)

Last time opponent did not make a three 2/2/08 at Wyoming (0-15)

BYU had six or fewer turnovers

BYU committed 25-plus turnovers 12/15/07 vs. Pepperdine, 86-67 W (29)

BYU committed 11 or less team fouls in a game

at Pepperdine, 11

BYU scored 90 points 2/2/13 vs. Santa Clara, 96-79 W

BYU scored 100 points

vs. Wyoming, 102-78 W

BYU scored 110 points 12/22/09 vs. Nevada 110-104 W

BYU scored less than 50 points in a game 1/15/08 at UNLV 41-70 L

Held opponent to less than 50 points in a game 12/10/11 at Utah 61-42 W

BYU scored less than 40 points in a game 2/21/05 at Air Force 39-70 L

Held opponent to less than 40 points in a game 11/23/10 vs. Mississippi Valley State 83-36 W

Shot 60% from the field 3/6/10 at TCU, (.623), 38-61

Opponent shot 60% from the field 12/22/05 at Utah State, (.600), 36-60

Shot 70% from the field in a half

Did not miss a 2-point FG attempt in a half 2/23/04 vs. Air Force, 13-13 inside the arc, (14-17, .824

overall)

Shot less than 30% from the field at Air Force, (.280), 14-50

Shot 100% from the free throw line

Shot 90% from the free throw line (at least 10 attempts) 12/15/12 vs. Weber State, (.900), 18-20

Shot less than 50% from the free throw line 11/20/08 vs. North Florida, (.400), 4-10

Shot 60% on 3-pointers 1/7/12 vs. San Francisco, (.632), 12-19

Shot 70% on 3-pointers 1/26/08 vs. New Mexico, (.813), 13-16

Opponent scored less than 20 points in the 1st half 12/10/11 at Utah, 17 (25-17, 61-42 W)

Opponent scored less than 20 points in the 2nd half 1/10/13 vs. Pepperdine, 16 (46-16, 76-51 W)

BYU scored less than 20 points in the 1st half 2/21/05 at Air Force, 13 (BYU trailed 13-37)

BYU scored less than 20 points in the 2nd half 1/15/00 vs. Utah, 19

Opponent scored 50 or more points in a half 2/9/13 vs. San Francisco, 60 (second half)

BYU scored 50 or more points in the first half 12/29/12 vs. Virginia Tech, 56

BYU scored 50 or more points in the second half 1/3/13 vs. LMU, 57

BYU scored 60 or more points in the first half 11/20/10 vs. Chicago State, 60

BYU scored 60 or more points in the second half vs. Nevada, 6

Won by 50 or more points (largest margin ever)

12/22/06 vs. W. Oregon (62) 102-40

Won by 50 or more points 11/23/10 vs. Mississippi Valley State (50) 86-36

Won by 40 or more points 1/3/13 vs. LMU (41) 92-51

Won by 30 or more points 1/3/13 vs. LMU (41) 92-51

Won by 25 or more points

vs. Pepperdine (25) 76-51

Lost by 35-plus points 11/22/04 vs. North Carolina (36) 86-50

Lost by 30-plus points 2/21/05 at Air Force (31) 39-70

Lost by 25-plus points at UNLV (29) 70-41 Played an overtime game

vs. Florida, 74-83 (OT)

Won in single overtime 2/26/08 at New Mexico, 70-69

Lost in overtime 3/24/11 vs. Fl

vs. Florida, 74-83 (OT)

Played a double OT game 11/26/10 vs. South Florida, 77-75 (2OT)

Played a triple OT game 2/28/98 at UTEP 76-75 W (3OT)

Won 15-straight games 2009-10 (15)

Won 10-straight games 2010-11 (10)

Lost 3-straight games 2004-05 (three times) last time - @ New Mexico, @ Air Force, @ Utah

Lost 4-straight games 2004-05 @ New Mexico, @ Air Force, @ Utah, UNLV

Lost 5-straight games 2004-05 @ UNM, @ AFA, @ Utah, UNLV, vs. UNM (at MWC)

Lost 9-straight games

Lost 10-straight games 1996-97 (21) - school record

Played an NCAA tournament game 3/15/12 vs. Marquette-NCAA 2nd Round, 68-88

Won an NCAA Tournament game 3/13/12 vs. lona-NCAA 1st Round, 78-72

 Won two NCAA Tournament games

 1980-81
 Princeton 60-51, UCLA 78-55, Notre Dame 51-50, then lost to Virginia 60-74

 2010-11
 Wofford 74-66, Gonzaga 89-67

Won three NCAA Tournament games 1980-81 Princeton 60-51, UCLA 78-55, Notre Dame

51-50, then lost to Virginia 60-74

Played in the NIT 3/15/06 at Houston 67-77 L

Won an NIT game 3/14/02 vs. UC Irvine 78-55 W

Won two NIT games
1999-00 Bowling Green 81-54, So. Illinois 82-57
Then lost to Notre Dame in quarterfinals

Won three NIT games 1965-66 NIT CHAMPIONS 1950-51 NIT CHAMPIONS

Won a conference tournament

Won a regular season conference title 2010-11

Won a conference regular season outright

Defeated a ranked team vs. Gonzaga (24/RV), 83-73

Defeated a ranked team at home 2/2/12 vs. Gonzaga (24/RV), 83-73

Defeated a ranked team on the road

at SDSU (6/4), 80-67

Was ranked in the top 25 AP Poll 3/14/11 Ranked 10th

Was ranked in the top 25 Coaches Poll 3/29/11 Ranked 13th

Finished season ranked in the top 25 polls 2010-11 10th (AP), 13th (Coaches)

Official Basketball Box Score -- Game Totals -- Final Statistics Tennessee State vs BYU

11/09/12 7:05 pm at Provo, Utah, Marriott Center

Tennessee State 66 ● 0-1, 0-0 OVC

			Total	3-Ptr		Rel	boun	ds							
##	Player		FG-FGA	FG-FGA	FT-FTA	Off	Def	Tot	PF	TP	Α	TO	Blk	Stl	Min
01	THORNTON, Kellen	*	9-18	2-5	0-0	4	4	8	2	20	1	3	0	1	31
02	MILLER, Patrick	*	3-10	2-3	4-4	0	4	4	4	12	9	3	0	3	33
04	RHETT, M.J.	*	1-3	0-0	3-5	3	5	8	3	5	0	2	0	1	17
33	COVINGTON, Robert	*	2-12	0-2	5-6	1	4	5	5	9	1	1	2	2	19
45	CYPHERS, Jordan	*	2-8	1-4	2-3	0	1	1	2	7	0	3	2	1	25
03	BUTCHER, Kharon		1-6	1-4	0-0	1	2	3	4	3	2	0	0	0	21
05	HARRIS, Jay		0-0	0-0	0-2	1	0	1	3	0	1	3	0	0	13
22	FREDRICK, Tashan		0-0	0-0	0-0	0	1	1	0	0	0	0	0	0	6
24	McCLUNG, Devante		1-2	0-0	0-1	0	2	2	1	2	0	2	0	0	10
32	WELLIAN, Chaed		0-2	0-1	0-0	0	0	0	0	0	0	0	0	0	5
44	GREEN, Michael		4-7	0-2	0-2	2	2	4	0	8	1	0	0	0	20
	Team					2	1	3							
	Totals		23-68	6-21	14-23	14	26	40	24	66	15	17	4	8	200

FG % 1st Half: 10-26 38.5% 2nd half: 13-42 31.0% Game: 23-68 33.8% 3FG % 1st Half: 4-11 36.4% 2nd half: 21-10 20.0% Game: 6-21 28.6% FT % 1st Half: 4-7 57.1% 2nd half: 10-16 62.5% Game: 14-23 60.9%

Deadball Rebounds 3

BYU 81 • 1-0, 0-0 WCC

			I Utai	J-F U		. IVE	Journ	us .							
##	Player		FG-FGA	FG-FGA	FT-FTA	Off	Def	Tot	PF	TP	Α	TO	Blk	Stl	Min
00	DAVIES, Brandon	*	7-9	0-0	2-4	0	7	7	4	16	3	5	4	2	31
03	HAWS, Tyler	*	7-15	0-2	8-9	0	4	4	1	22	1	1	0	0	30
10	CARLINO, Matt	*	3-6	0-3	3-4	0	5	5	2	9	10	4	0	1	30
12	SHARP, Josh	*	3-5	0-0	1-2	1	2	3	3	7	1	3	2	0	26
13	ZYLSTRA, Brock	*	4-7	2-4	1-1	0	4	4	2	11	1	1	0	0	22
01	DELGADO, Raul		0-0	0-0	0-0	0	0	0	0	0	0	0	0	1	5
02	CUSICK, Craig		2-4	1-1	1-5	0	4	4	0	6	4	3	0	0	22
05	AMBROSINO, Agustin		1-2	1-2	0-0	0	0	0	1	3	0	0	0	0	5
23	CALVERT, Cory		1-3	1-2	0-0	0	1	1	0	3	0	0	0	0	10
33	AUSTIN, Nate		2-4	0-0	0-0	1	6	7	4	4	0	0	2	0	17
42	HARWARD, Ian		0-0	0-0	0-0	0	0	0	2	0	0	0	0	0	2
	Team					1	4	5							
	Totals		30-55	5-14	16-25	3	37	40	19	81	20	17	8	4	200

FG % 1st Half: 14-29 48.3% 2nd half: 16-26 61.5% Game: 30-55 54.5% 3FG % 1st Half: 2-9 22.2% 2nd half: 3-5 60.0% Game: 5-14 35.7% FT % 1st Half: 4-5 80.0% 2nd half: 12-20 60.0% Game: 16-25 64.0%

Deadball Rebounds

Deadball Rebounds 1

Officials: James Giron, Marc Beasley, Jeffrey Kent Technical fouls: Tennessee State-None. BYU-None Attendance: 16283

Score by periods	1st	2nd	Total
Tennessee State	28	38	66
BYU	34	47	81

Last FG - TSU 2nd-01:13, BYU 2nd-00:49. Largest lead - TSU by 5 1st-12:52, BYU by 19 2nd-02:07.

7/0 Chance Break Bench 17 11 2 13 17 2 18 16

Score tied - 5 times. Lead changed - 8 times.

Official Basketball Box Score -- Game Totals -- Final Statistics Georgia State vs BYU 11/13/12 7:05 pm at Provo, Utah, Marriott Center

Georgia State 62 ● 0-2

			Total	3-Ptr		Rel	ooun	ıds ု							
##	Player		FG-FGA	FG-FGA	FT-FTA	Off	Def	Tot	PF	TP	Α	TO	Blk	Stl	Min
12	White, Devonta	*	5-17	0-6	4-4	1	4	5	0	14	3	5	0	3	36
22	Hunter, R.J.	*	2-9	0-5	8-9	2	5	7	1	12	2	2	1	2	34
23	Atkins, Manny	*	9-18	3-6	0-0	2	6	8	2	21	1	1	0	3	36
33	Crider, Markus	*	0-0	0-0	0-0	0	1	1	1	0	0	2	0	0	13
45	Burguillos, Denny	*	4-6	0-0	1-2	3	3	6	4	9	0	0	1	1	28
02	Green, Ryann		0-1	0-1	0-0	0	0	0	0	0	0	0	0	0	1
20	Travers, David		0-0	0-0	0-0	0	0	0	0	0	1	0	0	1	3
21	Solomon, Cameron		0-3	0-0	0-0	1	0	1	0	0	0	2	0	0	5
25	Richardson, Rashaad		3-9	0-4	0-0	0	2	2	4	6	2	1	0	3	32
31	Shipes, T.J.		0-2	0-0	0-0	1	0	1	2	0	0	1	0	0	8
50	Vincent, James		0-0	0-0	0-0	1	0	1	0	0	0	0	1	0	4
	Team					0	1	1							
	Totals		23-65	3-22	13-15	11	22	33	14	62	9	14	3	13	200

FG % 1st Half: 9-34 26.5% 2nd half: 14-31 45.2% Game: 23-65 35.4% 3F6 % 1st Half: 2-12 16.7% 2nd half: 1-10 10.0% Game: 3-22 13.6% FT% 1st Half: 6-6 10.00 2nd half: 7-9 7.8% Game: 13-15 86.7%

BYU 80 • 2-0

			TOLAI	3-PU		. Rei	Journ	us .							
##	Player		FG-FGA	FG-FGA	FT-FTA	Off	Def	Tot	PF	TP	Α	TO	Blk	Stl	Min
00	DAVIES, Brandon	*	10-14	0-0	8-10	2	7	9	3	28	3	3	3	2	29
03	HAWS, Tyler	*	8-12	4-6	2-2	1	6	7	0	22	5	4	0	2	32
10	CARLINO, Matt	*	5-8	1-2	0-0	0	4	4	1	11	7	4	0	4	32
12	SHARP, Josh	*	2-4	0-0	0-0	3	3	6	2	4	0	1	0	1	25
13	ZYLSTRA, Brock	*	3-7	2-5	0-0	0	2	2	3	8	1	1	0	1	16
01	DELGADO, Raul		0-1	0-1	0-0	1	3	4	2	0	1	0	0	0	10
02	CUSICK, Craig		1-5	1-4	0-0	0	1	1	1	3	2	1	0	2	23
05	AMBROSINO, Agustin		0-2	0-2	0-0	0	0	0	1	0	0	0	1	0	7
23	CALVERT, Cory		0-1	0-0	0-0	0	0	0	0	0	0	0	0	0	8
33	AUSTIN, Nate		2-5	0-0	0-0	0	4	4	1	4	2	1	2	0	16
42	HARWARD, Ian		0-1	0-0	0-0	0	1	1	1	0	0	1	0	0	2
	Team					1	2	3							
	Totals		31-60	8-20	10-12	8	33	41	15	80	21	16	6	12	200

Officials: Michael Reed, Gregory Nixon, Mark Cook Technical fouls: Georgia State-None. BYU-None. Attendance: 13181

Score by periods	1st	2nd	Total
Georgia State	26	36	62
BYU	44	36	80

Points GSU BYU

Last FG - GSU 2nd-00:23, BYU 2nd-02:00. Largest lead - GSU None, BYU by 29 1st-10:31.

Score tied - 0 times. Lead changed - 0 times.

Official Basketball Box Score -- Game Totals -- Final Statistics Florida State vs BYU 11/16/12 7:10 p.m. at Brooklyn, N.Y. (Barclays Center)

Total 3-Ptr

Florida State 88 • 2-1

		iotai	J-PU		Rei	Jour	ius .							
##	Player	FG-FGA	FG-FGA	FT-FTA	Off	Def	Tot	PF	TP	Α	TO	Blk	Stl	Min
10	White, Okaro f	5-6	1-2	6-7	0	6	6	2	17	2	2	2	0	23
11	Turpin, Kiel c	1-3	0-0	0-0	3	2	5	1	2	1	0	2	1	14
05	Brandon, Montay g	0-3	0-2	1-4	0	3	3	3	1	3	2	0	0	19
21	Snaer, Michael g	4-9	3-5	5-5	0	10	10	2	16	4	5	0	1	32
30	Miller, Ian g	6-8	3-5	0-0	2	1	3	3	15	2	2	0	0	27
01	Bookert, Devon	5-7	3-4	2-3	1	4	5	4	15	5	2	1	1	20
02	Shannon, Terrance	4-6	0-0	0-1	0	3	3	4	8	0	1	0	0	16
14	Gilchrist, Robert	0-1	0-0	0-0	0	0	0	0	0	0	0	1	0	5
15	Bojanovsky, Boris	1-1	0-0	2-2	0	2	2	1	4	2	1	2	1	18
25	Thomas, Aaron	2-4	0-0	2-4	1	1	2	1	6	1	2	0	0	14
31	Whisnant, Terry	1-2	1-2	1-1	0	0	0	1	4	0	1	0	0	10
50	Ojo, Michael	0-0	0-0	0-0	0	0	0	1	0	0	0	0	0	2
	Team				1	1	2				2			
	Totals	29-50	11-20	19-27	8	33	41	23	88	20	20	8	4	200

Rehounds

FG % 1st Half: 15-25 60.0% 2nd half: 14-25 56.0% Game: 29-50 58.0% 3FG % 1st Half: 4-8 50.0% 2nd half: 7-12 58.3% Game: 11-20 55.0% FT % 1st Half: 10-13 76.9% 2nd half: 9-14 64.3% Game: 19-27 70.4%

Official Basketball Box Score -- Game Totals -- Final Statistics BYU vs Notre Dame 11/17/12 7:00 p.m. at Brooklyn, N.Y. (Barclays Center)

Total 3-Ptr

BYU 68 • 2-2

			local	J-FU		. IVE	Journ	ius .							
##	Player		FG-FGA	FG-FGA	FT-FTA	Off	Def	Tot	PF	TP	Α	TO	Blk	Stl	Min
00	DAVIES, Brandon	f	4-11	0-0	4-7	2	3	5	4	12	3	2	0	0	18
12	SHARP, Josh	f	2-6	0-1	3-3	7	3	10	3	7	1	1	0	0	38
03	HAWS, Tyler	g	8-20	0-2	5-6	2	6	8	2	21	4	2	0	2	40-
10	CARLINO, Matt	g	1-5	0-4	0-0	0	2	2	0	2	3	0	0	2	30
13	ZYLSTRA, Brock	g	4-9	2-4	0-0	0	4	4	3	10	3	2	0	0	35
02	CUSICK, Craig		1-3	1-2	2-2	0	1	1	2	5	2	1	0	0	13
05	AMBROSINO, Agustin		0-1	0-1	0-0	0	2	2	0	0	0	1	0	0	2
23	CALVERT, Cory		0-0	0-0	0-0	0	0	0	1	0	0	0	0	0	2
33	AUSTIN, Nate		2-5	0-0	0-0	2	0	2	2	4	0	0	0	0	11
42	HARWARD, Ian		2-3	0-0	3-4	0	0	0	5	7	0	0	0	1	11
	Team					3	0	3							
	Totals		24-63	3-14	17-22	16	21	37	22	68	16	9	0	5	200

Rehounds

BYU 70 • 2-1

			Total	3-Ptr		Rel	ooun	ds							
##	Player		FG-FGA	FG-FGA	FT-FTA	Off	Def	Tot	PF	TP	Α	TO	Blk	Stl	Min
00	DAVIES, Brandon	f	6-11	1-1	6-8	2	3	5	4	19	1	3	2	0	21
12	SHARP, Josh	f	0-0	0-0	0-0	0	0	0	3	0	0	0	1	0	9
03	HAWS, Tyler	g	10-20	1-4	2-2	6	3	9	3	23	5	3	1	3	35
10	CARLINO, Matt	g	0-9	0-4	0-1	2	1	3	0	0	2	2	0	0	16
13	ZYLSTRA, Brock	g	3-10	2-5	2-2	1	2	3	3	10	4	0	0	4	31
01	DELGADO, Raul		0-2	0-1	0-0	0	0	0	1	0	1	0	0	0	7
02	CUSICK, Craig		3-11	2-7	2-2	1	1	2	3	10	3	0	0	1	30
05	AMBROSINO, Agustin		0-1	0-1	0-0	0	1	1	1	0	0	1	1	1	14
20	WINDER, Anson		0-0	0-0	0-0	0	0	0	1	0	0	0	0	0	1
23	CALVERT, Cory		2-5	0-1	0-0	0	0	0	3	4	2	1	0	0	12
33	AUSTIN, Nate		1-6	0-1	2-4	6	2	8	2	4	0	1	0	1	22
42	HARWARD, Ian		0-0	0-0	0-0	1	0	1	2	0	0	1	0	0	2
	Team					3	5	8							
	Totals		25-75	6-25	14-19	22	18	40	26	70	18	12	- 5	10	200

FG % 1st Half: 13-36 36.1% 2nd half: 12-39 30.8% Game: 25-75 33.3% 3FG % 1st Half: 3-12 25.0% 2nd half: 3-13 23.1% Game: 6-25 24.0% FT % 1st Half: 6-7 85.7% 2nd half: 8-12 66.7% Game: 14-19 73.7%

Officials: Karl Hess, Les Jones, Ray Natili Technical fouls: Florida State-None. BYU-None. Attendance:

Score by periods	1st	2nd	Total
Florida State	44	44	88
BYU	35	35	70

Last FG - FS 2nd-04:01, BYU 2nd-02:08. Largest lead - FS by 27 2nd-09:47, BYU None.

| In Off 2nd Fast Points | Paint T/O Chance Break Bench | FS 34 20 6 4 37 | BYU 25 15 15 18 |

Score tied - 1 time. Lead changed - 0 times.

Notre Dame 78 • 3-1

			Total	3-Ptr		Rel	boun	ids .							
##	Player		FG-FGA	FG-FGA	FT-FTA	Off	Def	Tot	PF	TP	Α	TO	Blk	Stl	Min
24	CONNAUGHTON, Pat	f	1-5	1-4	2-4	0	6	6	3	5	4	1	3	0	39
45	COOLEY, Jack	f	7-12	0-1	5-8	5	8	13	3	19	1	2	2	0	38
00	ATKINS, Eric	g	5-10	3-4	3-4	0	1	1	2	16	2	3	0	0	38
14	MARTIN, Scott	g	2-4	1-1	4-4	1	5	6	4	9	1	0	2	1	27
22	GRANT, Jerian	g	6-9	1-2	6-6	0	0	0	2	19	5	4	0	3	31
01	BIEDSCHEID, Cameron		2-5	0-1	2-2	0	1	1	0	6	0	0	0	0	12
11	SHERMAN, Garrick		2-3	0-0	0-0	0	2	2	2	4	1	3	0	0	15
	Team					1	4	5							
	Totals		25-48	6-13	22-28	7	27	34	16	78	14	13	7	4	200

FG % 1st Half: 1:1-26 42.3% 2nd half: 14-22 63.6% Game: 25-48 52.1% 3FG % 1st Half: 1-7 14.3% 2nd half: 5-6 83.3% Game: 6-13 46.2% FT % 1st Half: 8-10 80.0% 2nd half: 14-18 77.8% Game: 22-28 78.6%

Officials: Brian Dorsey, Tim Kelly, Jerry Heater Technical fouls: BYU-None. Notre Dame-None. Attendance:

 Score by periods
 1st
 2nd
 Total

 BYU
 32
 36
 68

 Notre Dame
 31
 47
 78

Last FG - BYU 2nd-00:36, ND 2nd-03:36. Largest lead - BYU by 7 2nd-14:45, ND by 10 2nd-00:02.

| In Off 2nd Fast | Points | Paint | T/O | Chance Break | Bench | BYU | 28 | 13 | 19 | 4 | 16 | ND | 30 | 8 | 4 | 4 | 10 | Score tied - 12 times

Lead changed - 10 times.

Official Basketball Box Score -- Game Totals -- Final Statistics UTSA vs BYU

11/21/12 7:05 pm at Provo, Utah, Marriott Center

UTSA 62 • 3-2, 0-0 WAC

UT	SA 62 • 3-2, 0-0 WAC														
			Total	3-Ptr		Rel	ooun	ids							
##	Player		FG-FGA	FG-FGA	FT-FTA	Off	Def	Tot	PF	TP	Α	TO	Blk	Stl	Min
03	Wilkins, Larry	*	2-6	0-0	0-0	0	1	1	3	4	3	2	0	0	26
11	Hale III, Michael	*	4-8	2-4	3-4	0	2	2	1	13	4	4	0	2	40-
12	Hill, Jeromie	*	5-17	1-4	1-2	0	6	6	4	12	0	1	0	1	37
22	Burrage, Kannon	*	9-21	0-4	4-4	0	3	3	1	22	2	1	0	1	37
32	Sims, Jordan	*	2-3	1-2	0-0	0	2	2	1	5	1	0	0	4	23
00	Price, A.J.		0-0	0-0	0-0	0	1	1	0	0	0	0	0	0	8
02	Thomas, Hyjii		1-2	0-0	0-1	0	2	2	1	2	0	1	0	0	11
10	Hines, Jeremy		0-0	0-0	0-0	0	0	0	0	0	0	0	0	0	0+
20	McGregor, Edrico		1-3	0-0	2-2	1	0	1	5	4	0	1	0	0	11
42	Wood, Tyler		0-1	0-1	0-0	0	0	0	0	0	0	1	0	1	7
	Team					2	1	3							
	Totals		24-61	4-15	10-13	3	18	21	16	62	10	11	0	9	200

FG % 1st Half: 11-28 39.3% 2nd half: 13-33 39.4% Game: 24-61 39.3% 3FG % 1st Half: 1-5 20.0% 2nd half: 3-10 30.0% Game: 4-15 26.7% FT % 1st Half: 5-8 62.5% 2nd half: 5-5 100.0 Game: 10-13 76.9% Deadball Rebounds

Rebounds

Total 3-Ptr

BYU 81 • 3-2, 0-0 WCC

##	Player		FG-FGA	FG-FGA	FT-FTA	Off	Def	Tot	PF	TP	Α	TO	Blk	Stl	Min
00	DAVIES, Brandon	*	7-13	0-0	8-8	3	7	10	3	22	3	6	1	0	26
03	HAWS, Tyler	*	8-16	2-4	2-2	2	4	6	1	20	3	3	0	0	35
10	CARLINO, Matt	*	1-8	0-2	0-0	2	0	2	1	2	3	1	0	0	10
12	SHARP, Josh	*	4-5	0-0	0-0	2	4	6	2	8	0	1	1	1	30
13	ZYLSTRA, Brock	*	2-5	1-3	0-0	0	5	5	0	5	3	0	0	1	32
01	DELGADO, Raul		1-3	0-0	0-0	0	0	0	1	2	1	0	0	0	6
02	CUSICK, Craig		3-3	1-1	0-0	0	8	8	1	7	4	3	0	1	29
05	AMBROSINO, Agustin		2-2	2-2	0-0	1	2	3	2	6	2	3	0	0	9
20	WINDER, Anson		0-0	0-0	1-2	0	0	0	0	1	0	0	0	0	2
23	CALVERT, Cory		1-3	0-2	0-0	0	1	1	0	2	0	0	0	1	6
33	AUSTIN, Nate		0-0	0-0	2-2	1	1	2	2	2	0	1	0	0	7
42	HARWARD, Ian		2-2	0-0	0-0	1	2	3	2	4	0	0	0	0	8
	Team					0	2	2							
	Totals		31-60	6-14	13-14	12	36	48	15	81	19	18	2	4	200

FG % 1st Half: 19-34 55.9% 2nd half: 12-26 46.2% Game: 31-60 51.7% 3FG % 1st Half: 4-8 50.0% 2nd half: 2-6 33.3% Game: 6-14 42.9% FT % 1st Half: 6-6 100.0 2nd half: 7-8 87.5% Game: 13-14 92.9%

Officials: Donald McAllister, Justin Van Duyne, Tom Nally Technical fouls: UTSA-None. BYU-None. Attendance: 16475

Score by periods	1st	2nd	Total
UTSA	28	34	62
BYU	48	33	81

Last FG - UTSA 2nd-00:39, BYU 2nd-02:30. Largest lead - UTSA by 2 1st-16:52, BYU by 23 1st-01:54.

Off 2nd Fast T/O Chance Break Bench 9 5 2 6 15 11 12 24

Score tied - 4 times. Lead changed - 8 times.

Official Basketball Box Score -- Game Totals -- Final Statistics Cal State Northridge vs BYU 11/24/12 7:05 pm at Provo, Utah, Marriott Center

Cal State Northridge 75 • 6-1, 0-0

		Lotal	3-Ptr		Ret	ooun	ıds							
##	Player	FG-FGA	FG-FGA	FT-FTA	Off	Def	Tot	PF	TP	Α	ТО	Blk	Stl	Min
00	Greene, Josh *	4-12	3-7	2-2	1	1	2	1	13	2	1	0	0	30
03	Hicks, Stephan *	7-13	2-2	9-11	3	5	8	3	25	1	1	0	1	33
21	Maxwell, Stephen *	8-13	0-0	1-2	2	3	5	4	17	3	3	0	1	24
25	Guei, Allan *	2-4	0-0	0-0	0	3	3	0	4	0	0	0	0	26
35	Hale-Edmerson, Tre *	0-2	0-1	0-1	2	1	3	2	0	5	2	0	3	26
02	Drew, Landon	2-6	0-1	0-0	0	1	1	4	4	3	2	0	0	14
12	Johnson, Donovan	0-3	0-0	0-0	1	0	1	1	0	0	1	0	0	12
22	Tilford, Morgan	0-0	0-0	0-2	0	4	4	2	0	0	2	0	0	7
30	Williams, Trevone	2-7	0-2	2-2	1	5	6	2	6	1	1	0	0	17
32	Perry, Brandon	2-4	0-0	2-2	1	0	1	4	6	0	0	0	0	11
	Team				2	1	3							
	Totals	27-64	5-13	16-22	13	24	37	23	75	15	13	0	5	200

FG % 1st Half: 13-28 46.4% 2nd half: 14-36 38.9% Game: 27-64 42.2% 3FG % 1st Half: 0-3 0.0% 2nd half: 5-10 50.0% Game: 5-13 38.5% FT% 1st Half: 14-18 77.8% 2nd half: 2-4 50.0% Game: 16-22 72.7%

Deadball Rebounds

BYU 87 • 4-2, 0-0

	· · · · -, · ·														
			Total	3-Ptr		Rel	boun	ds							
##	Player		FG-FGA	FG-FGA	FT-FTA	Off	Def	Tot	PF	TP	Α	TO	Blk	Stl	Min
00	DAVIES, Brandon	*	5-10	0-0	2-2	1	7	8	3	12	3	1	1	1	29
02	CUSICK, Craig	*	2-6	1-4	0-0	1	2	3	0	5	2	2	0	1	33
03	HAWS, Tyler	*	9-17	2-4	12-12	3	3	6	2	32	1	2	0	0	33
05	AMBROSINO, Agustin	*	1-2	0-1	0-0	0	1	1	3	2	0	1	0	0	7
13	ZYLSTRA, Brock	*	4-9	2-5	4-5	0	7	7	4	14	5	2	1	2	36
10	CARLINO, Matt		4-9	0-2	0-0	2	0	2	1	8	6	1	0	1	20
12	SHARP, Josh		4-7	0-0	1-2	1	2	3	3	9	1	2	2	0	23
20	WINDER, Anson		0-0	0-0	0-0	0	0	0	0	0	0	0	0	0	7
33	AUSTIN, Nate		1-2	0-0	1-4	2	3	5	1	3	0	0	1	0	8
42	HARWARD, Ian		0-2	0-0	2-2	1	0	1	2	2	0	1	0	0	4
	Team					1	2	3							
	Totals		30-64	5-16	22-27	12	27	39	19	87	18	12	5	5	200

FG % 1st Half: 14-33 42.4% 2nd half: 16-31 51.6% Game: 30-64 46.9% 3FG % 1st Half: 1-9 11.1% 2nd half: 4-7 57.1% Game: 5-16 31.3% FT % 1st Half: 17-19 89.5% 2nd half: 5-8 62.5% Game: 22-27 81.5%

Deadball Rebounds

Officials: Michael Greenstein, Kurt Walker, Milton Stowe Technical fouls: Cal State Northridge-Greene, Josh. BYU-ZYLSTRA, Brock; DAVIES, Brandon. Attendance: 2090 Marriott Center sellout

Score by periods
 1st
 2nd
 Total

 40
 35
 75

 46
 41
 87
 Cal State Northridge BYU

Last FG - CSUN 2nd-04:01, BYU 2nd-00:35. Largest lead - CSUN by 4 1st-12:24, BYU by 12 2nd-00:20.

Off 2nd Fast T/O Chance Break Bench 13 17 0 16 14 13 16 22 32 42

Score tied - 9 times. Lead changed - 4 times.

Official Basketball Box Score -- Game Totals -- Final Statistics

Montana vs BYU
11/28/12 7:05 pm at Salt Lake City UT Energy Solutions Arena

Montana 60 • 3-2, 0-0 Big Sky

			Total	3-Ptr		Reb	ooun	ds							
##	Player		FG-FGA	FG-FGA	FT-FTA	Off	Def	Tot	PF	TP	Α	TO	Blk	Stl	Min
02	HENDERSON, Kevin	*	0-2	0-1	0-0	0	0	0	0	0	0	0	0	0	14
20	DESHIELDS, Keron	*	3-8	1-1	5-5	1	2	3	2	12	2	3	0	0	26
32	JAMAR, Kareem	*	6-11	1-2	4-6	1	8	9	1	17	2	2	0	0	35
40	WARD, Macillas	*	3-8	0-3	1-2	0	1	1	5	7	0	3	0	0	19
41	MARTIN, Andy	*	0-2	0-0	6-6	1	2	3	5	6	0	2	1	0	19
10	GREGORY, Jordan		3-7	2-4	0-0	1	2	3	1	8	3	1	0	2	32
12	WILEY, Jake		0-1	0-0	0-0	0	2	2	2	0	0	1	0	0	11
15	EMERSON, Nick		0-0	0-0	0-0	0	0	0	0	0	0	0	0	0	2
24	COLEMAN, Spencer		1-5	1-3	0-2	0	2	2	5	3	1	2	0	1	18
33	WEISNER, Mike		3-5	1-2	0-0	0	2	2	1	7	0	3	1	1	24
	Team					5	0	5							
	Totals	T	19-49	6-16	16-21	9	21	30	22	60	8	17	2	4	200

FG % 1st Half: 12-25 48.0% 2nd half: 7-24 29.2% Game: 19-49 38.8% 3FG % 1st Half: 4-9 44.4% 2nd half: 2-7 28.6% Game: 6-16 37.5% FT % 1st Half: 3-4 75.0% 2nd half: 13-17 76.5% Game: 16-21 76.2%

Deadball Rebounds 6

BYU 85 • 5-2, 0-0 WCC

			rotai	3-Ptr		. Kei	ooun	as .							
##	Player		FG-FGA	FG-FGA	FT-FTA	Off	Def	Tot	PF	TP	Α	TO	Blk	Stl	Min
00	DAVIES, Brandon	*	6-13	0-1	9-17	3	7	10	0	21	6	1	2	4	33
02	CUSICK, Craig	*	2-6	2-5	0-0	0	3	3	3	6	2	0	0	3	27
03	HAWS, Tyler	*	6-12	1-4	5-6	0	2	2	0	18	3	3	1	1	31
12	SHARP, Josh	*	6-8	0-0	1-2	5	3	8	3	13	0	1	0	0	25
13	ZYLSTRA, Brock	*	3-6	2-5	0-0	1	4	5	4	8	2	1	0	1	28
01	DELGADO, Raul		2-3	1-2	0-0	0	0	0	2	5	1	0	0	1	10
05	AMBROSINO, Agustin		2-2	2-2	0-0	1	0	1	0	6	0	1	0	0	7
10	CARLINO, Matt		2-4	1-1	1-2	1	1	2	2	6	2	0	0	1	24
20	WINDER, Anson		0-1	0-1	0-0	0	0	0	0	0	0	0	0	0	4
23	CALVERT, Cory		0-0	0-0	0-0	0	0	0	1	0	1	0	0	0	2
33	AUSTIN, Nate		0-0	0-0	0-0	0	0	0	0	0	0	0	0	0	2
42	HARWARD, Ian		1-3	0-0	0-0	1	3	4	2	2	1	0	1	0	7
	Team					0	0	0							
	Totals		30-58	9-21	16-27	12	23	35	17	85	18	7	4	11	200

FG % 1st Half: 15-24 62.5% 2nd half: 15-34 44.1% Game: 30-58 51.7% 3FG % 1st Half: 6-10 60.0% 2nd half: 3-11 27.3% Game: 9-21 42.9% FT % 1st Half: 6-11 54.5% 2nd half: 10-16 62.5% Game: 16-27 59.3%

Officials: Michael Irving, Brett Nansel, Courtney Holmes Technical fouls: Montana-DESHIELDS, Keron. BYU-None. Attendance: 12378

Score by periods	1st	2nd	Total
Montana	31	29	60
BYU	42	43	85

Last FG - UM 2nd-02:09, BYU 2nd-00:48. Largest lead - UM None, BYU by 25 2nd-00:48.

Score tied - 1 time. Lead changed - 0 times.

Official Basketball Box Score -- Game Totals -- Final Statistics BYU vs Iowa State 12-01-12 1 p.m. at Ames, Iowa - Hilton Coliseum

Total 3-Ptr

BYU 62 • 5-3

							,,,,,,,,,,,,,,,,,,,,,,,,,,,,,,,,,,,,,,,								
##	Player		FG-FGA	FG-FGA	FT-FTA	Off	Def	Tot	PF	TP	Α	TO	Blk	Stl	Min
00	DAVIES, Brandon	*	7-17	0-2	6-10	3	3	6	4	20	3	3	1	2	30
02	CUSICK, Craig	*	0-1	0-1	0-0	0	3	3	1	0	3	1	0	1	22
03	HAWS, Tyler	*	4-13	1-4	0-0	1	1	2	2	9	3	5	0	2	29
12	SHARF, JUSH	*	0-0	0-0	0-0	0	2	2	1	0	0	1	1	0	12
13	ZYLSTRA, Brock	*	3-8	1-5	1-2	1	2	3	2	8	2	1	0	2	28
01	DELGADO, Raul		1-4	0-1	0-0	1	1	2	1	2	0	1	0	0	10
05	AMBROSINO, Agustin		0-0	0-0	0-0	0	0	0	1	0	0	0	0	0	3
10	CARLINO, Matt		5-11	1-4	1-1	0	3	3	1	12	3	1	0	0	24
20	WINDER, Anson		0-0	0-0	0-0	1	1	2	1	0	0	0	0	0	4
23	CALVERT, Cory		0-2	0-1	0-0	0	1	1	1	0	0	1	0	0	6
33	AUSTIN, Nate		3-5	1-2	1-2	4	1	5	0	8	1	3	0	3	23
42	HARWARD, Ian		1-4	0-0	1-2	0	1	1	2	3	0	0	0	0	9
	Team					4	3	7				1			
	Totals	T	24-65	4-20	10-17	15	22	37	17	62	15	18	2	10	200

Rehounds

FG % 1st Half: 14-33 42.4% 2nd half: 10-32 31.3% Game: 24-65 36.9% 3FG % 1st Half: 3-9 33.3% 2nd half: 1-11 9.1% Game: 4-20 20.0% FT % 1st Half: 6-9 66.7% 2nd half: 4-8 50.0% Game: 10-17 58.8%

Iowa State 83 ● 5-2

			Total	3-Ptr		Ret	ooun	ds							
##	Player	F	G-FGA	FG-FGA	FT-FTA	Off	Def	Tot	PF	TP	Α	TO	Blk	Stl	Min
02	Babb, Chris	k	2-6	1-5	0-0	0	0	0	1	5	0	0	0	1	32
03	Ejim, Melvin	k	5-8	1-2	2-2	4	4	8	1	13	2	4	1	1	28
13	Lucious, Korie	k	4-9	0-3	4-4	1	1	2	0	12	9	4	0	3	30
21	Clyburn, Will	k	9-16	4-7	10-11	1	4	5	0	32	0	2	2	2	30
22	Booker, Anthony	k	1-1	0-0	0-0	1	2	3	3	2	0	0	0	1	8
11	Okoro, Nkereuwem		0-0	0-0	0-0	0	0	0	0	0	0	0	0	0	2
12	McBeth, Austin		0-0	0-0	0-0	0	0	0	1	0	0	0	0	0	1
15	Long, Naz		0-0	0-0	0-0	0	0	0	1	0	1	1	0	0	4
24	Gibson, Percy		3-6	0-0	1-4	0	7	7	3	7	0	1	0	0	27
25	McGee, Tyrus		3-9	1-4	2-2	1	6	7	0	9	2	1	0	3	23
31	Niang, Georges		1-3	0-1	1-2	1	3	4	3	3	2	2	0	1	14
33	Ellerman, Tyler		0-0	0-0	0-0	0	0	0	0	0	0	0	0	0	1
	Team					1	3	4							
	Totals	2	28-58	7-22	20-25	10	30	40	13	83	16	15	3	12	200

FG % 1st Half: 15-29 51.7% 2nd half: 13-29 44.8% Game: 28-58 48.3% 3FG % 1st Half: 7-14 50.0% 2nd half: 0-8 0.0% Game: 7-22 31.8% FT % 1st Half: 11-15 73.3% 2nd half: 9-10 90.0% Game: 20-25 80.0%

Officials: Duke Edsall, Rick Crawford, Jeb Hartness Technical fouls: BYU-None. Iowa State-None. Attendance: 13739

Score by periods	1st	2nd	Total
BYU	37	25	62
Iowa State	48	35	83

Last FG - BYU 2nd-01:51, ISU 2nd-01:24. Largest lead - BYU by 2 1st-10:21, ISU by 22 2nd-02:54.

Off 2nd Fast T/O Chance Break Bench 13 8 4 25 21 12 4 19 Points Paint BYU 30 ISU 32

Score tied - 1 time. Lead changed - 8 times

Official Basketball Box Score -- Game Totals -- Final Statistics UTAH vs BYU

12/08/12 7:05 pm at Provo, Utah, Marriott Center

	, , ,		,,												
UT	AH 58 • 6-3, 0-0 Pac 1	2													
			Total	3-Ptr		Rel	oour	ıds							
##	Player		FG-FGA	FG-FGA	FT-FTA	Off	Def	Tot	PF	TP	Α	TO	Blk	Stl	Min
01	Dean, Glen	*	3-10	3-6	1-2	0	4	4	1	10	3	3	0	0	32
05	DuBois, Jarred	*	1-8	0-6	2-4	0	2	2	4	4	2	6	0	1	33
21	Loveridge, Jordan	*	5-11	1-2	3-3	0	0	0	1	14	1	0	1	0	36
31	Bachynski, Dallin	*	2-3	0-0	3-4	2	7	9	4	7	2	2	1	0	16
43	Martin, Cedric	*	0-4	0-2	0-0	2	4	6	3	0	2	0	0	2	25
02	Dotson, Aaron		2-3	0-1	0-0	0	0	0	1	4	2	1	0	0	9
03	Seymour, Justin		1-6	1-5	2-2	0	6	6	2	5	0	2	0	0	18
10	Lenz, Renan		1-2	1-1	2-2	0	1	1	3	5	0	0	0	0	8
42	Washburn, Jason		4-5	0-0	1-1	3	4	7	2	9	0	1	2	0	23
	Team					2	3	5							
	Totals		19-52	6-23	14-18	9	31	40	21	58	12	15	4	3	200

Deadball Rebounds 2

BYU 61 • 6-3, 0-0 WCC

			Total	3-Ptr		Rel	ooun	ds							
##	Player		FG-FGA	FG-FGA	FT-FTA	Off	Def	Tot	PF	TP	Α	TO	Blk	Stl	Min
00	DAVIES, Brandon	*	4-10	0-0	3-6	4	2	6	3	11	0	3	3	2	33
02	CUSICK, Craig	*	2-6	2-5	2-2	0	0	0	2	8	2	2	0	2	29
03	HAWS, Tyler	*	2-10	0-3	10-10	2	4	6	2	14	1	1	0	1	34
12	SHARP, Josh	*	1-6	0-1	0-2	3	6	9	4	2	0	0	0	2	31
13	ZYLSTRA, Brock	*	0-6	0-4	0-0	0	5	5	1	0	1	3	0	0	21
01	DELGADO, Raul		0-1	0-1	0-0	1	0	1	0	0	0	0	0	0	1
10	CARLINO, Matt		7-13	5-10	0-0	0	3	3	2	19	5	2	0	3	30
20	WINDER, Anson		1-4	0-2	1-2	0	1	1	0	3	0	0	0	0	8
33	AUSTIN, Nate		1-4	0-0	0-0	1	2	3	1	2	0	0	0	0	9
42	HARWARD, Ian		1-1	0-0	0-1	2	0	2	1	2	0	0	0	0	4
	Team					3	3	6							
	Totals		19-61	7-26	16-23	16	26	42	16	61	9	11	3	10	200

FG % 1st Half: 9-31 29.0% 2nd half: 10-30 33.3% Game: 19-61 31.1% 3FG % 1st Half: 3-14 21.4% 2nd half: 4-12 33.3% Game: 7-26 26.9% FT % 1st Half: 5-6 83.3% 2nd half: 11-17 64.7% Game: 16-23 96.6% Deadball Rebounds 2

Officials: Mike Scyphers, Randy McCall, Ken Ditty Technical fouls: UTAH-None. BYU-DAVIES, Brandon. Attendance: 16109

Score by periods	1st	2nd	Total
UTAH	35	23	58
BYU	26	35	61

Last FG - UTAH 2nd-07:05, BYU 2nd-02:47. Largest lead - UTAH by 12 1st-02:59, BYU by 3 2nd-00:16.

	Points UTAH BYU	In Paint 22 18	T/O 6 13	Chance 8 9	0	Bench 23 26
--	-----------------------	-------------------------	----------------	------------------	---	-------------------

Score tied - 6 times. Lead changed - 5 times.

Official Basketball Box Score -- Game Totals -- Final Statistics BYU vs Weber State 12/15/12 7:00 p.m. at Ogden, Utah (Dee Events Center)

BYU 78 • 7-3

			Total	3-Ptr		Rel	oour	ıds							
##	Player		FG-FGA	FG-FGA	FT-FTA	Off	Def	Tot	PF	TP	Α	TO	Blk	Stl	Min
03	HAWS, Tyler	f	6-15	1-2	10-10	2	4	6	2	23	3	1	1	2	38
12	SHARP, Josh	f	0-0	0-0	0-0	0	2	2	4	0	1	0	0	0	8
00	DAVIES, Brandon	С	14-17	0-0	5-6	2	6	8	2	33	1	3	1	0	36
02	CUSICK, Craig	g	1-3	0-1	0-0	0	4	4	3	2	1	0	0	0	23
10	CARLINO, Matt	g	3-7	0-3	0-0	0	4	4	3	6	2	6	0	1	30
01	DELGADO, Raul		1-2	0-1	0-0	0	2	2	2	2	2	0	0	2	12
05	AMBROSINO, Agustin		0-1	0-1	0-0	0	0	0	0	0	0	0	0	0	8
13	ZYLSTRA, Brock		0-2	0-1	0-0	1	1	2	0	0	0	1	0	0	11
23	CALVERT, Cory		3-4	1-1	2-2	0	1	1	1	9	0	1	0	0	10
33	AUSTIN, Nate		1-2	0-0	1-2	3	3	6	3	3	0	0	0	0	20
42	HARWARD, Ian		0-1	0-0	0-0	1	0	1	0	0	0	1	0	1	4
	Team					0	0	0							
	Totals		29-54	2-10	18-20	9	27	36	20	78	10	13	2	6	200

FG % 1st Half: 12-25 48.0% 2nd half: 17-29 58.6% Game: 29-54 53.7% 3FG % 1st Half: 0-4 0.0% 2nd half: 2-6 33.3% Game: 2-10 20.0% FT % 1st Half: 12-12 100.0 2nd half: 6-8 75.0% Game: 18-20 90.0%

Weber State 68 ● 4-3

			TOLAI	3=PU		. Rei	Journ	us .							
##	Player		FG-FGA	FG-FGA	FT-FTA	Off	Def	Tot	PF	TP	Α	TO	Blk	Stl	Min
13	OTIS, Frank	f	3-4	0-0	0-1	2	5	7	1	6	1	3	0	0	25
15	BERRY, Davion	f	10-14	1-4	4-5	0	2	2	3	25	2	2	0	2	30
44	TRESNAK, Kyle	С	1-4	0-0	2-5	1	1	2	3	4	0	2	0	0	17
04	BAMFORTH, Scott	g	1-8	1-5	0-2	0	1	1	2	3	3	1	0	0	28
05	RICHARDSON, Jordan	g	3-9	2-7	0-0	0	2	2	1	8	2	0	0	0	29
00	WHEELWRIGHT, Gelaun		4-9	0-3	4-4	1	1	2	3	12	3	1	0	1	20
21	BOLOMBOY, Joel		3-5	0-0	1-4	3	4	7	3	7	0	1	1	0	27
32	WILLIAMS, Royce		0-0	0-0	3-4	0	0	0	1	3	0	0	0	0	12
45	HAJEK, James		0-3	0-0	0-0	3	1	4	2	0	0	1	0	1	12
	Team					1	0	1							
	Totals	1	25-56	4-19	14-25	11	17	28	19	68	11	11	1	4	200

Deadball Rebounds

Officials: Horace Shields, Klaus Endrissat, Deldre Carr Technical fouls: BYU-None. Weber State-None. Attendance: 8695

Score by periods	1st	2nd	Total
BYU	36	42	78
Weber State	26	42	68

Last FG - BYU 2nd-00:40, WSU 2nd-00:32. Largest lead - BYU by 15 2nd-06:01, WSU by 2 1st-17:20.

Official Basketball Box Score -- Game Totals -- Final Statistics Eastern New Mexico vs BYU 12/18/12 7:05 pm at Provo, Utah, Marriott Center

Eastern New Mexico 62 • 5-6, 0-0 LSC

			lotai	. 3-Ptr		as .									
##	Player		FG-FGA	FG-FGA	FT-FTA	Off	Def	Tot	PF	TP	Α	TO	Blk	Stl	Min
01	BLACKMON, Rodney	*	5-12	2-3	2-2	0	1	1	3	14	6	6	0	0	32
04	LOVE, Rafael	*	1-6	1-6	0-0	1	3	4	0	3	0	1	0	1	29
10	LANTZ, Kyle	*	0-3	0-1	0-0	0	2	2	0	0	0	0	0	2	18
11	HARDWELL, Dennis	*	3-8	1-2	2-2	1	3	4	0	9	3	1	0	1	21
20	MCFARLAND, Greg	*	4-7	0-2	0-0	2	1	3	3	8	2	2	0	0	24
03	HOULIHAN, Dylan		0-2	0-2	0-0	0	2	2	2	0	1	0	0	0	7
22	ROMERO, Jordan		4-9	4-9	0-0	1	4	5	2	12	1	1	0	0	23
23	DE LA CERDA, Deyton		0-3	0-1	0-0	1	1	2	2	0	0	0	0	0	12
24	AWOYE, Jordan		0-3	0-1	0-0	0	1	1	3	0	1	0	0	0	10
30	DOMINGO, Lawrence		4-8	0-0	2-5	1	4	5	1	10	1	3	0	0	16
32	HENRY, Phil		3-5	0-0	0-1	0	1	1	3	6	0	1	0	0	8
	Team					4	3	7							
	Totals		24-66	8-27	6-10	11	26	37	19	62	15	15	0	4	200

FG % 1st Half: 12-32 37.5% 2nd half: 12-34 35.3% Game: 24-66 36.4% 3FG % 1st Half: 5-15 33.3% 2nd half: 3-12 25.0% Game: 8-27 29.6% FT% 1st Half: 0-4 0.0% 2nd half: 6-10 0.00 Game: 6-10 60.0%

Total 2 Dtr

Deadball

BYU 95 • 8-3, 0-0 WCC

		lotai	. 3-Ptr		. Kei	oour	ıas .							
##	Player	FG-FGA	FG-FGA	FT-FTA	Off	Def	Tot	PF	TP	Α	TO	Blk	Stl	Min
00	DAVIES, Brandon *	6-10	1-1	4-5	1	5	6	1	17	3	0	2	1	21
02	CUSICK, Craig *	3-5	2-4	0-0	0	5	5	1	8	6	1	0	2	21
03	HAWS, Tyler *	9-15	1-4	0-0	1	4	5	0	19	1	2	0	2	26
10	CARLINO, Matt *	1-3	1-2	0-0	1	1	2	1	3	3	2	0	3	16
33	AUSTIN, Nate *	2-4	1-2	0-0	2	1	3	2	5	4	1	1	1	15
01	DELGADO, Raul	2-6	0-2	0-1	1	5	6	3	4	3	3	0	2	16
05	AMBROSINO, Agustin	6-13	1-5	1-2	2	6	8	2	14	2	0	0	0	22
12	SHARP, Josh	2-3	0-0	2-2	2	1	3	2	6	0	0	0	0	13
13	ZYLSTRA, Brock	2-3	1-1	1-2	0	2	2	0	6	0	0	0	0	11
20	WINDER, Anson	1-4	0-1	1-2	0	1	1	0	3	3	1	1	1	14
23	CALVERT, Cory	4-5	2-2	0-0	0	2	2	1	10	2	0	0	0	16
42	HARWARD, Ian	0-0	0-0	0-0	0	0	0	1	0	0	1	0	0	9
	Team				0	1	1							
	Totals	38-71	10-24	9-14	10	34	44	14	95	27	11	4	12	200

Doboundo

FG % 1st Half: 17-35 48.6% 2nd half: 21-36 58.3% Game: 38-71 53.5% 3FG % 1st Half: 4-9 44.4% 2nd half: 6-15 40.0% Game: 10-24 41.7% FT % 1st Half: 6-8 75.0% 2nd half: 3-6 50.0% Game: 9-14 64.3%

Officials: Richard Batsell, Michael Eggers, Tom Spitznagel Technical fouls: Eastern New Mexico-None. BYU-None. Attendance: 15820

Score by periods	1st	2nd	Total
Eastern New Mexico	29	33	62
BYU	44	51	95

Last FG - ENMU 2nd-00:10, BYU 2nd-01:41. Largest lead - ENMU by 2 1st-19:27, BYU by 37 2nd-01:41.

Off 2nd Fast T/O Chance Break Bench 11 12 2 28 15 11 17 43

Score tied - 2 times. Lead changed - 3 times.

Official Basketball Box Score -- Game Totals -- Final Statistics BYU vs Baylor 12/21/12 8:00 pm at Ferrell Center; Waco, Texas

BYU 64 • 8-4

		Total	3-Ptr		Rel	boun	ds							
##	Player	FG-FGA	FG-FGA	FT-FTA	Off	Def	Tot	PF	TP	Α	TO	Blk	Stl	Min
00	DAVIES, Brandon f	7-19	1-2	11-15	5	12	17	3	26	3	4	1	3	36
33	AUSTIN, Nate f	4-6	0-0	0-0	2	0	2	5	8	0	0	1	2	18
02	CUSICK, Craig g	0-3	0-2	0-0	1	2	3	1	0	2	4	0	1	22
03	HAWS, Tyler g	6-14	0-2	1-1	1	3	4	2	13	3	2	0	1	33
10	CARLINO, Matt g	4-9	0-2	0-0	1	2	3	3	8	1	3	0	1	27
01	DELGADO, Raul	2-5	1-2	2-2	0	2	2	2	7	0	0	0	0	17
05	AMBROSINO, Agustin	0-2	0-1	0-0	1	2	3	0	0	1	0	0	0	8
12	SHARP, Josh	0-0	0-0	0-0	0	2	2	1	0	0	0	0	0	10
13	ZYLSTRA, Brock	1-1	0-0	0-0	0	0	0	3	2	0	0	0	0	11
20	WINDER, Anson	0-1	0-0	0-0	0	0	0	0	0	0	0	0	0	6
23	CALVERT, Cory	0-2	0-1	0-0	0	2	2	1	0	1	1	0	0	10
42	HARWARD, Ian	0-0	0-0	0-0	0	0	0	1	0	0	0	1	0	2
	Team				1	1	2							
	Totals	24-62	2-12	14-18	12	28	40	22	64	11	14	3	8	200

FG % 1st Half: 13-31 41.9% 2nd half: 11-31 35.5% Game: 24-62 38.7% 3FG % 1st Half: 1-3 33.3% 2nd half: 1-9 11.1% Game: 2-12 16.7% FT % 1st Half: 4-5 80.0% 2nd half: 10-13 76.9% Game: 14-18 77.8%

Baylor 79 • 8-3

			Total	3-Ptr		Rel	ooun	ds							
##	Player		FG-FGA	FG-FGA	FT-FTA	Off	Def	Tot	PF	TP	Α	TO	Blk	Stl	Min
34	Jefferson, Cory	f	5-10	0-0	3-5	4	12	16	2	13	0	1	0	1	33
21	Austin, Isaiah	c	5-15	1-3	3-5	4	6	10	4	14	2	3	5	0	32
05	Heslip, Brady	g	4-7	3-5	0-0	1	0	1	0	11	1	0	0	0	33
22	Walton, A.J.	g	4-6	2-3	0-0	0	3	3	2	10	4	2	0	2	24
55	Jackson, Pierre	g l	4-11	1-3	7-10	0	3	3	2	16	9	3	0	4	34
01	Rose, L.J.	1	0-1	0-1	0-0	0	0	0	0	0	1	0	0	0	6
02	Gathers, Rico		3-6	0-0	1-3	2	1	3	4	7	0	1	1	0	14
04	Franklin, Gary		2-3	2-3	2-2	0	2	2	1	8	2	1	0	2	17
14	Bello, Deuce		0-1	0-0	0-0	0	1	1	0	0	0	0	0	0	4
20	Lowery, Logan		0-0	0-0	0-0	0	0	0	0	0	0	0	0	0	1
23	Neubert, Jacob		0-0	0-0	0-0	0	0	0	0	0	0	0	0	0	1
35	Prince, Taurean		0-0	0-0	0-0	0	0	0	0	0	0	0	0	0	1
	Team					2	1	3							
	Totals	1	27-60	9-18	16-25	13	29	42	15	79	19	11	6	9	200

FG % 1st Half: 12-29 41.4% 2nd half: 15-31 48.4% Game: 27-60 45.0% 3FG % 1st Half: 5-10 50.6% 2nd half: 4-8 50.0% Game: 9-18 50.0% FT % 1st Half: 11-17 64.7% 2nd half: 5-8 62.5% Game: 16-25 60.0%

Officials: Jimmy Casas, Daryl Gelinas, Casey McClellan Technical fouls: BYU-CUSICK, Craig. Baylor-Gathers, Rico. Attendance: 7239 Fouled Out: BYU #33 Austin 9:06

 Score by periods
 1st
 2nd
 Total

 BYU
 31
 33
 64

 Baylor
 40
 39
 79
 Last FG - BYU 2nd-01:08, BU 2nd-03:27. Largest lead - BYU by 11 1st-12:46, BU by 23 2nd-10:19.

| In Off 2nd Fast | Points | Paint | T/O | Chance Break | Bench | BYU | 42 | 16 | 12 | 0 | 9 | BU | 34 | 15 | 15 |

Score tied - 3 times. Lead changed - 2 times.

Official Basketball Box Score -- Game Totals -- Final Statistics Northern Arizona vs BYU 12/27/12 7:05 pm at Provo, Utah, Marriott Center

Northern Arizona 54 • 4-8, 1-1

			Total	3-Ptr		Rel	ooun	ds							
##	Player		FG-FGA	FG-FGA	FT-FTA	Off	Def	Tot	PF	TP	Α	TO	Blk	Stl	Min
20	BEWERNICK, Gaellan	f	2-4	0-0	0-0	3	4	7	2	4	1	0	0	0	22
33	JACOBSEN, Max	f	3-6	0-0	0-0	1	1	2	1	6	0	2	0	2	21
11	ROGERS, Gabe	g	2-13	0-6	4-5	1	2	3	0	8	3	10	0	0	32
12	RUSSELL, DeWayne	g	4-14	1-3	0-0	0	0	0	3	9	1	4	0	1	27
21	SALDIVAR, Stallon	g	3-6	2-3	0-0	1	8	9	2	8	4	3	0	3	35
01	HAMILTON, Blake		0-1	0-1	0-0	0	0	0	0	0	0	0	0	0	0
02	DUNN, Michael		7-9	1-3	2-2	0	4	4	2	17	1	2	0	1	19
10	HEINE, Chris		0-0	0-0	0-0	0	0	0	0	0	0	0	0	1	2
23	FLORES, Luis		0-2	0-2	0-0	0	0	0	0	0	0	0	0	0	4
30	GOSAR, Bryce		0-0	0-0	0-0	0	0	0	0	0	0	1	0	0	2
34	MARTIN, Jordyn		0-1	0-0	0-1	0	4	4	5	0	0	2	1	0	22
42	EKANEM, Ephraim		1-4	0-0	0-2	0	8	8	0	2	0	0	1	2	14
	Team					3	1	4							
	Totals		22-60	4-18	6-10	9	32	41	15	54	10	24	2	10	200

FG % 1st Halfr 9-30 30.0% 2nd half: 13-30 43.3% Game: 22-60 36.7% 3FG % 1st Halfr 2-9 22.2% 2nd half: 2-9 22.2% Game: 4-18 22.2% FT % 1st Halfr 3-3 10.00 2nd half: 3-7 42.9% Game: 6-10 60.0%

BYU 84 • 9-4, 0-0

Team

Player FG-FGA FG-FGA FT-FTA Off Def Tot PF TP A TO Blk Stl Min 00 DAVIES, Brandon 12 SHARP, Josh 13-16 0-1 1-1 1-3 0-0 03 HAWS, Tyler g g 5-10 3-4 25 CARLINO, Matt ZYLSTRA, Brock 3-9 2-4 4-7 0-1 0-0 18 0-1 3-5 2-3 0-0 13 g DELGADO Raul 17 CUSICK, Craig AMBROSINO, Agustin 0-3 3-7 0-0 0-2 13 23 2-6 05 WINDER, Anson CALVERT, Cory 0-2 1-4 0-2 0-2 1-2 1-3 17 12 23 0-3 0-1 12 5 AUSTIN, Nate 0-0 5-6 HARWARD, Ian 0-0 0-0

32-69 8-25 12-19 11 32 43 12

FG % 1st Half: 19-36 52.8% 2nd half: 13-33 39.4% Game: 32-69 46.4% 3FG % 1st Half: 4-12 33.3% 2nd half: 4-13 30.8% Game: 8-25 32.0% FT % 1st Half: 6-7 85.7% 2nd half: 6-12 50.0% Game: 12-19 63.2%

Deadball Rebounds

Officials: Michael Scyphers, Tony Padilla, Mark Cook Technical fouls: Northern Arizona-None. BYU-None. Attendance: 17342

Score by periods	1st	2nd	Total
Northern Arizona	23	31	54
BYU	48	36	84

Last FG - NAU 2nd-04:56, BYU 2nd-05:51. Largest lead - NAU by 2 1st-16:46, BYU by 38 2nd-10:16.

| In Off 2nd Fast | Paint T/O Chance Break Bench 18 6 8 6 19 40 18 11 15 28

84 20 13 4 15 200

Score tied - 1 time. Lead changed - 4 times.

Deadball Rebounds

Total 3-Ptr Rebounds

Official Basketball Box Score -- Game Totals -- Final Statistics Loyola Marymount vs BYU 1/3/13 7:05 pm at Provo, Utah, Marriott Center

Total

Loyola Marymount 51 ● 7-7, 0-1 WCC

		· IOCUI				Journ	us.							
##	Player	FG-FGA	FG-FGA	FT-FTA	Off	Def	Tot	PF	TP	Α	TO	Blk	Stl	Min
03	IRELAND, Anthony *	4-13	1-4	0-0	2	1	3	4	9	2	3	0	1	32
05	HAMILTON, Ashley *	5-15	3-4	3-3	3	1	4	1	16	2	4	0	1	34
15	OSBORNE, Alex *	1-4	0-0	0-0	2	1	3	3	2	0	0	1	2	19
23	FLINT, Chase *	0-8	0-5	0-0	1	6	7	1	0	2	2	0	0	29
24	EGBEYEMI, Ayodeji *	2-7	1-4	0-0	0	6	6	2	5	3	0	3	0	30
00	WALKER, Taylor	1-1	0-0	1-1	0	0	0	1	3	0	0	0	0	3
01	ENGLISH, Bruce	3-9	1-4	1-2	1	0	1	2	8	0	4	0	0	15
11	STOVER, Nick	2-6	0-1	0-1	0	0	0	0	4	0	0	0	0	10
21	DREXLER, Adam	0-0	0-0	0-0	0	0	0	0	0	0	1	0	0	2
22	OKONJI, Godwin	2-2	0-0	0-0	0	1	1	1	4	1	1	0	0	24
42	MORNAR, Marin	0-0	0-0	0-0	0	1	1	0	0	0	1	0	0	2
	Team				1	1	2							
	Totals	20-65	6-22	5-7	10	18	28	15	51	10	16	4	4	200

Rehounds

Rehounds

FG % 1st Half: 8-34 23.5% 2nd half: 12-31 38.7% Game: 20-65 30.8% 3FG % 1st Half: 3-12 25.0% 2nd half: 3-10 30.0% Game: 6-22 27.3% FT % 1st Half: 1-1 100.0 2nd half: 4-6 66.7% Game: 5-7 71.4%

Total 3-Ptr

BYU 92 • 11-4, 1-0 WCC

##	Player		FG-FGA	FG-FGA	FT-FTA	Off	Def	Tot	PF	TP	Α	TO	Blk	Stl	Min
00	DAVIES, Brandon	*	4-6	0-0	4-6	0	9	9	1	12	3	1	1	0	30
03	HAWS, Tyler	*	6-13	2-4	6-6	3	6	9	0	20	1	1	0	1	31
10	CARLINO, Matt	*	7-15	4-8	3-5	1	4	5	0	21	5	4	0	4	33
12	SHARP, Josh	*	3-5	0-0	1-2	8	4	12	1	7	2	2	0	2	27
13	ZYLSTRA, Brock	*	1-5	0-3	2-2	0	3	3	2	4	0	2	0	0	13
01	DELGADO, Raul		2-6	1-4	2-2	1	0	1	4	7	0	2	0	1	9
02	CUSICK, Craig		2-3	2-2	0-0	1	3	4	1	6	2	1	0	0	18
05	AMBROSINO, Agustin		2-3	1-1	0-0	1	3	4	1	5	1	1	0	1	9
20	WINDER, Anson		2-2	0-0	0-1	0	0	0	0	4	0	0	0	2	4
23	CALVERT, Cory		1-1	0-0	0-0	0	0	0	0	2	1	0	0	0	3
33	AUSTIN, Nate		1-4	0-1	0-0	3	4	7	1	2	1	0	0	0	17
42	HARWARD, Ian		0-0	0-0	0-0	0	0	0	2	0	0	0	0	1	4
44	KAUFUSI, Bronson		1-1	0-0	0-0	0	0	0	0	2	0	0	0	1	2
	Team					0	1	1							
	Totals		32-64	10-23	18-24	18	37	55	13	92	16	14	1	13	200

FG % 1st Half: 13-30 43.3% 2nd half: 19-34 55.9% Game: 32-64 50.0% 3FG % 1st Half: 5-13 38.5% 2nd half: 5-10 50.0% Game: 10-23 43.5% FT % 1st Half: 4-7 57.1% 2nd half: 14-17 82.4% Game: 18-24 75.0%

Officials: Kevin Brill, Ken Ditty, Deldre Carr Technical fouls: Loyola Marymount-None. BYU-None. Attendance: 18160

Score by periods	1st	2nd	Total
Loyola Marymount	20	31	51
BYU	35	57	92

Last FG - LMU 2nd-00:02, BYU 2nd-00:06. Largest lead - LMU by 6 1st-13:54, BYU by 44 2nd-00:06.

Off 2nd Fast T/O Chance Break Bench 8 2 4 19 19 9 12 28

Score tied - 2 times. Lead changed - 3 times

Official Basketball Box Score -- Game Totals -- Final Statistics Virginia Tech vs BYU 12/29/12 12:05 pm at Salt Lake City, Utah, EnergySolutions

Virginia Tech 71 • 9-3, 0-0

		Total	3-Ptr		Rebounds									
##	Player	FG-FGA	FG-FGA	FT-FTA	Off	Def	Tot	PF	TP	Α	TO	Blk	Stl	Min
01	Robert Brown *	2 12	0-4	3-4	0	5	5	3	13	1	2	0	1	28
04	Cadarian Raines *	0-2	0-0	0-6	2	3	5	4	0	0	1	0	1	22
11	Erick Green *	4-17	0-5	4-6	0	1	1	0	12	6	2	0	1	31
31	Jarell Eddie *	5-12	1-4	6-6	2	5	7	2	17	2	2	2	0	30
42	C.J. Barksdale *	1-1	0-0	0-0	0	0	0	1	2	0	1	1	0	8
02	Joey van Zegeren	3-4	0-0	1-4	3	1	4	4	7	0	3	1	2	18
05	Marcus Patrick	0-1	0-0	0-2	0	1	1	1	0	0	0	0	0	2
10	Marquis Rankin	0-2	0-2	2-2	0	0	0	2	2	0	0	0	0	14
14	Greg Donlon	0-0	0-0	1-2	0	0	0	0	1	0	0	0	0	2
22	Christian Beyer	4-6	0-0	1-2	6	5	11	2	9	2	3	0	0	23
24	Joey Racer	1-1	0-0	0-0	0	0	0	0	2	0	0	0	0	6
25	Will Johnston	1-5	1-5	3-4	0	1	1	0	6	0	1	0	1	16
	Team				4	0	4							
	Totals	24-63	2-20	21-38	17	22	39	19	71	11	15	4	6	200

FG % 1st Half: 10-33 30.3% 2nd half: 14-30 46.7% Game: 24-63 38.1% 3FG % 1st Half: 1-8 12.5% 2nd half: 1-12 8.3% Game: 2-20 10.0% FT % 1st Half: 10-19 5.2.6% 2nd half: 11-19 57.9% Game: 21-38 55.3%

BYU 97 • 9-4, 0-0

			local	J-FU		. IVE	Journ	ius .							
##	Player		FG-FGA	FG-FGA	FT-FTA	Off	Def	Tot	PF	TP	Α	то	Blk	Stl	Min
00	DAVIES, Brandon	*	5-7	0-0	7-9	1	3	4	2	17	4	3	0	1	25
03	HAWS, Tyler	*	14-25	6-8	8-9	0	3	3	2	42	1	1	0	2	35
10	CARLINO, Matt	*	3-7	0-1	3-4	2	2	4	3	9	2	2	0	1	20
12	SHARP, Josh	*	3-5	0-1	4-5	1	2	3	2	10	1	0	0	0	24
13	ZYLSTRA, Brock	*	1-5	0-2	0-0	2	2	4	1	2	4	1	0	0	17
01	DELGADO, Raul		2-4	1-3	0-0	1	2	3	3	5	0	1	0	1	17
02	CUSICK, Craig		0-2	0-2	0-0	0	2	2	1	0	3	1	0	0	12
05	AMBROSINO, Agustin		0-2	0-1	0-0	1	0	1	1	0	0	1	0	0	5
20	WINDER, Anson		0-1	0-0	0-0	0	1	1	2	0	1	1	0	0	4
23	CALVERT, Cory		1-2	0-0	2-2	1	2	3	2	4	2	2	0	1	16
33	AUSTIN, Nate		3-7	0-1	0-0	3	5	8	5	6	0	1	0	0	17
42	HARWARD, Ian		1-4	0-0	0-0	2	3	5	1	2	0	3	0	0	8
	Team					6	1	7							
	Totals		33-71	7-19	24-29	20	28	48	25	97	18	17	0	6	200

FG % 1st Half: 18-30 60.0% 2nd half: 15-41 36.6% Game: 33-71 46.5% 3FG % 1st Half: 7-14 50.0% 2nd half: 0-5 0.0% Game: 7-19 36.8% FT % 1st Half: 13-16 81.3% 2nd half: 11-13 84.6% Game: 24-29 82.8%

Officials: Tommy Nunez, Jimmy Casas, Horace Shields Technical fouls: Virginia Tech-TEAM. BYU-None. Attendance: 15684

Score by periods	1st	2nd	Total
Virginia Tech	31	40	71
DVII	56	41	07

Last FG - VT 2nd-00:06, BYU 2nd-02:00. Largest lead - VT None, BYU by 32 2nd-15:21.

Off 2nd Fast T/O Chance Break Bench 10 10 6 27 14 18 7 17 Points VT BYU

Deadball Rebounds

Score tied - 0 times. Lead changed - 0 times.

Official Basketball Box Score -- Game Totals -- Final Statistics BYU vs San Francisco Dons 01/05/13 7:05 pm at San Francisco, CA (Memorial Gymnasium)

Total 3-Ptr

BYU 80 • 12-4 (2-0)

			Total	3-F LI		IVE	Journ	us .							
##	Player		FG-FGA	FG-FGA	FT-FTA	Off	Def	Tot	PF	TP	Α	TO	Blk	Stl	Min
00	DAVIES, Brandon	*	2-8	0-1	2-3	1	1	2	5	6	3	3	0	0	17
03	HAWS, Tyler	*	9-20	1-2	3-6	0	4	4	1	22	1	1	0	0	37
10	CARLINO, Matt	*	8-15	2-6	4-6	1	6	7	2	22	4	1	0	5	38
12	SHARP, Josh	*	3-4	0-0	0-1	4	6	10	1	6	0	2	0	0	35
13	ZYLSTRA, Brock	*	6-8	3-4	1-2	1	6	7	2	16	1	1	1	2	34
01	DELGADO, Raul		0-1	0-1	0-0	0	0	0	0	0	1	0	0	0	6
02	CUSICK, Craig		1-3	1-3	1-2	0	4	4	1	4	0	0	0	0	17
20	WINDER, Anson		0-0	0-0	0-0	1	0	1	1	0	0	1	0	0	1
33	AUSTIN, Nate		1-3	0-1	0-0	1	1	2	1	2	0	0	0	0	10
42	HARWARD, Ian		0-0	0-0	0-0	0	0	0	2	0	0	0	0	0	1
44	KAUFUSI, Bronson		1-1	0-0	0-0	1	0	1	0	2	0	0	0	0	4
	Team					0	0	0							
	Totals		31-63	7-18	11-20	10	28	38	16	80	10	9	1	7	200

Rehounds

FG % 1st Half: 14-32 43.8% 2nd half: 17-31 54.8% Game: 31-63 49.2% 3FG % 1st Half: 5-11 45.5% 2nd half: 2-7 28.6% Game: 7-18 38.9% FT% 1st Half: 4-6 66.7% 2nd half: 7-14 50.0% Game: 11-20 55.0%

San Francisco Dons 76 • 8-7 (0-2)

			IUtai	J-FU			Journ	us .							
##	Player		FG-FGA	FG-FGA	FT-FTA	Off	Def	Tot	PF	TP	Α	TO	Blk	Stl	Min
10	ADAMS, Chris	*	3-6	3-6	0-0	0	1	1	1	9	0	0	0	0	29
15	XU, Tao	*	1-4	0-0	0-0	0	1	1	4	2	0	2	0	0	13
25	DICKERSON, Cole	*	8-13	3-4	3-6	3	6	9	3	22	2	3	0	1	36
32	DERKSEN, Tim	*	3-7	1-4	2-4	0	7	7	3	9	3	3	0	0	35
45	DOOLIN, Cody	*	8-13	2-4	4-5	0	4	4	2	22	10	4	0	1	38
03	CHRISTIANSEN, Matt		1-3	0-0	0-0	0	1	1	2	2	0	1	0	0	13
11	HOFFMANN, Gavin		0-0	0-0	0-0	0	0	0	1	0	0	0	0	0	1
12	HOLMES, Avry		1-4	1-2	0-0	1	2	3	2	3	0	1	0	1	17
23	TOLLEFSEN, Mark		3-6	1-4	0-0	0	5	5	1	7	0	0	0	0	18
31	ROGERS, Frank		0-0	0-0	0-0	0	0	0	0	0	0	0	0	0	0+
	Team					0	3	3							
	Totals		28-56	11-24	0_15	1	30	3/1	10	76	15	1/1	0	'n	200

FG % 1st Half: 16-26 61.5% 2nd half: 12-30 40.0% Game: 28-56 50.0% 3FG % 1st Half: 9-13 69.2% 2nd half: 2-11 18.2% Game: 11-24 45.8% FT % 1st Half: 5-7 71.4% 2nd half: 4-8 50.0% Game: 9-15 60.0%

Deadball Rebounds 1

Deadball Rebounds

Officials: Tony Padilla, Deron White, Horace Shields Technical fouls: BYU-None. San Francisco Dons-None. Attendance: 2123

Score by periods	1st	2nd	Total
BYU	37	43	80
San Francisco Dons	46	30	76

Last FG - BYU 2nd-01:51, USF 2nd-00:25. Largest lead - BYU by 6 2nd-01:51, USF by 14 1st-03:30.

Off 2nd Fast T/O Chance Break Bench 19 12 2 8 13 3 0 12

Official Basketball Box Score -- Game Totals -- Final Statistics Pepperdine vs BYU 01/10/13 7:05 pm at Provo, Utah, Marriott Center

Pepperdine 51 • 9-7, 1-2

## Player FG-FGA FG-FGA FT-FTA Off Def Tot PF TP A TO Blk St St DF TF TT OFF OF	Pepperdine 51 • 9-7, 1-2															
00 JACKSON, Lorne * 3-8 1-5 1-2 0 0 0 2 8 0 3 0 0 01 BAKER, Jordan * 7-12 2-3 4-4 1 4 5 2 20 3 6 0 0 05 DAVIS, Stacy * 2-6 0-0 0-0 0 8 8 0 4 0 0 0 1								ds	boun	Re		3-Ptr	Total			
01 BAKER, Jordan	Min	Stl	Blk	TO	Α	TP	PF	Tot	Def	Off	FT-FTA	FG-FGA	FG-FGA		Player	##
05 DAVIS, Stacy * 2-6 0-0 0-0 0 8 8 0 4 0 0 0 1	21	0	0	3	0	8	2	0	0	0	1-2	1-5	3-8	*	JACKSON, Lorne	00
,,	33	0	0	6	3	20	2	5	4	1	4-4	2-3	7-12	*	BAKER, Jordan	01
	30	1	0	0	0		0	8	8	0	0-0	0-0	2-6	*	DAVIS, Stacy	05
45 RAINES, Jett * 1-3 0-0 0-0 0 4 4 2 2 2 0 3 0 0	24	0	0	3	0	2	2	4	4	0	0-0	0-0	1-3	*	RAINES, Jett	45
55 MAEHLEN, Jan * 1-1 0-0 0-0 2 2 4 3 2 0 0 0 0	13	0	0	0	0	2	3	4	2	2	0-0	0-0	1-1	*	MAEHLEN, Jan	55
11 RUSSELL, Atif 0-1 0-0 1-4 0 0 0 3 1 1 0 0 0	6	0	0	0	1	1	3	0	0	0	1-4	0-0	0-1		RUSSELL, Atif	11
13 MILLS, Austin 1-7 1-5 1-2 0 1 1 1 4 2 1 0 0	25	0	0	1	2	4	1	1	1	0	1-2	1-5	1-7		MILLS, Austin	13
31 SKOUEN, Nikolas 2-4 2-4 0-0 2 1 3 1 6 1 3 0 2	21	2	0	3	1	6	1	3	1	2	0-0	2-4	2-4		SKOUEN, Nikolas	31
34 OCHENJE, Manny 1-2 0-0 0-0 0 0 0 2 2 0 0 0 0	5	0	0	0	0	2	2	0	0	0	0-0	0-0	1-2		OCHENJE, Manny	34
50 DE FREITAS, Moriba 1-4 0-0 0-0 1 3 4 2 2 0 0 1 0	22	0	1	0	0	2	2	4	3	1	0-0	0-0	1-4		DE FREITAS, Moriba	50
Team								4	3	1					Team	
Totals 19-48 6-17 7-12 7 26 33 18 51 7 16 1 3	200	3	1	16	7	51	18	33	26	7	7-12	6-17	19-48		Totals	

FG % 1st Half: 13-26 50.0% 2nd half: 6-22 27.3% Game: 19-48 39.6% 3FG % 1st Half: 5-9 55.6% 2nd half: 1-8 12.5% Game: 6-17 35.3% FT % 1st Half: 4-4 100.0 2nd half: 3-8 37.5% Game: 7-12 58.3% Deadball Rebounds

Total 3-Ptr

BYU 76 • 13-4, 3-0

			TOLAI	J=PU		Rei	Journ	ius .							
##	Player		FG-FGA	FG-FGA	FT-FTA	Off	Def	Tot	PF	TP	Α	TO	Blk	Stl	Min
00	DAVIES, Brandon	*	6-13	0-0	7-9	4	5	9	2	19	2	1	1	2	33
03	HAWS, Tyler	*	8-14	1-3	7-7	1	1	2	0	24	1	1	0	2	30
10	CARLINO, Matt	*	4-8	3-4	2-3	0	4	4	2	13	4	0	0	2	25
12	SHARP, Josh	*	0-3	0-0	0-0	4	1	5	0	0	0	0	0	0	19
13	ZYLSTRA, Brock	*	2-7	0-4	1-2	0	4	4	2	5	6	1	0	3	27
01	DELGADO, Raul		0-2	0-2	0-0	0	0	0	1	0	0	1	0	0	5
02	CUSICK, Craig		4-6	0-1	0-0	0	2	2	3	8	2	0	0	2	20
05	AMBROSINO, Agustin		1-3	1-1	0-0	2	3	5	0	3	0	1	0	0	10
20	WINDER, Anson		1-2	0-0	0-0	0	0	0	0	2	0	0	0	1	5
23	CALVERT, Cory		0-2	0-2	0-0	0	1	1	0	0	1	0	0	0	6
33	AUSTIN, Nate		1-3	0-0	0-1	2	4	6	3	2	2	1	0	0	15
44	KAUFUSI, Bronson		0-0	0-0	0-0	0	0	0	1	0	0	0	0	1	5
	Team					1	0	1							
	Totals		27-63	5-17	17-22	14	25	39	14	76	18	6	1	13	200

FG % 1st Half: 9-32 28.1% 2nd half: 18-31 58.1% Game: 27-63 42.9% 3FG % 1st Half: 2-11 18.2% 2nd half: 3-6 50.0% Game: 5-17 29.4% FT % 1st Half: 10-12 83.3% 2nd half: 7-10 70.0% Game: 17-22 77.3%

Officials: Michael Eggers, Brett Nansel, Jimmy Casas Technical fouls: Pepperdine-None. BYU-None. Attendance: 14888

Score by periods	1st	2nd	Total
Pepperdine	35	16	51
BYU	30	46	76

Last FG - PEP 2nd-02:41, BYU 2nd-01:37. Largest lead - PEP by 9 1st-04:44, BYU by 25 2nd-01:37.

	In	Off	2nd	Fast	
Points	Paint	T/O	Chance	Break	Bench
PEP	22	2	10	0	15
BYU	26	23	14	16	15

Score tied - 1 time. Lead changed - 5 times.

Official Basketball Box Score -- Game Totals -- Final Statistics BYU vs Santa Clara 01/12/13 1:30 pm at Santa Clara, Calif.

BYU 82 • 14-4, 4-0 WCC

			Total	3-Ptr		Rel	ooun	ds .							
##	Player		FG-FGA	FG-FGA	FT-FTA	Off	Def	Tot	PF	TP	Α	TO	Blk	Stl	Min
00	DAVIES, Brandon	f	4-8	0-0	5-8	0	8	8	2	13	2	7	1	2	33
12	SHARP, Josh	f	2-5	1-1	0-0	3	2	5	1	5	2	1	0	2	33
03	HAWS, Tyler	g	10-14	1-2	3-4	2	3	5	2	24	1	2	0	3	35
10	CARLINO, Matt	g	5-14	1-4	2-2	2	3	5	2	13	8	0	0	3	35
13	ZYLSTRA, Brock	g	6-8	3-4	0-0	0	2	2	4	15	3	0	0	0	23
01	DELGADO, Raul		0-0	0-0	0-0	0	0	0	0	0	0	0	0	0	0+
02	CUSICK, Craig		0-0	0-0	0-0	0	1	1	0	0	0	0	0	0	8
05	AMBROSINO, Agustin		0-0	0-0	0-0	0	0	0	1	0	0	1	0	0	5
20	WINDER, Anson		2-5	0-0	6-8	1	3	4	2	10	0	0	1	1	14
33	AUSTIN, Nate		1-2	0-1	0-0	1	3	4	1	2	2	0	0	1	13
42	HARWARD, Ian		0-0	0-0	0-0	0	0	0	0	0	0	0	0	0	0+
44	KAUFUSI, Bronson		0-0	0-0	0-0	0	0	0	0	0	0	0	0	0	1
	Team					3	0	3							
	Totals		30-56	6-12	16-22	12	25	37	15	82	18	11	2	12	200

FG % 1st Half: 17-32 53.1% 2nd half: 13-24 54.2% Game: 30-56 53.6% 3FG % 1st Half: 4-8 50.0% 2nd half: 2-4 50.0% Game: 6-12 50.0% FT % 1st Half: 3-4 75.0% 2nd half: 13-18 72.2% Game: 16-22 72.7%

Santa Clara 64 • 12-6, 1-3 WCC

Ju	11ta Clara 0-7 - 12 0, 1	_													
			Total	3-Ptr		Rel	oun	ds							
##	Player		FG-FGA	FG-FGA	FT-FTA	Off	Def	Tot	PF	TP	Α	TO	Blk	Stl	Min
15	TRASOLINI, Marc	f	8-12	0-1	1-1	6	8	14	3	17	0	3	1	1	32
42	COWELS, Raymond III	f	5-13	4-7	0-0	4	4	8	4	14	1	1	0	4	26
35	GARRETT, Robert	С	0-2	0-0	0-0	1	1	2	3	0	0	0	1	1	13
00	ROQUEMORE, Evan	g	1-10	0-4	1-4	0	0	0	2	3	8	4	1	0	33
21	FOSTER, Kevin	g	9-19	3-8	1-2	0	1	1	1	22	3	4	1	1	38
03	CLARK, Brandon		0-2	0-1	0-0	0	2	2	0	0	3	2	1	1	18
20	JOHNSON, Denzel		0-0	0-0	0-0	0	0	0	0	0	0	0	0	0	2
24	CLARKE, Julian		0-1	0-1	0-0	0	0	0	0	0	0	0	0	0	4
25	McARTHUR, John		0-0	0-0	0-0	3	0	3	4	0	0	0	1	0	8
31	HARRISON, Niyi		0-1	0-0	3-4	0	2	2	1	3	0	1	1	1	15
44	ATANGA, Yannick		2-5	0-0	1-4	3	1	4	2	5	0	0	0	0	11
	Team					2	0	2							
	Totals		25-65	7-22	7-15	19	19	38	20	64	15	15	7	q	200

FG % 1st Half: 12-29 41.4% 2nd half: 13-36 36.1% Game: 25-65 38.5% 3F6 % 1st Half: 4-10 40.0% 2nd half: 3-12 25.0% Game: 7-22 31.8% Game: The 1st Half: 4-6 66.7% 2nd half: 3-9 33.3% Game: 7-15 46.7% Deadball Rebounds 4,1

Officials: Frank Harvey, Glen Mayberry, Jeff Ketchu Technical fouls: BYU-None. Santa Clara-None. Attendance: 2853 Kevin Foster broke the WCC record for career threes made at 10:44, 1st H

core by periods	1st	2nd	Total
BYU	41	41	82
Santa Clara	32	32	64

Last FG - BYU 2nd-03:02, SCU 2nd-00:18. Largest lead - BYU by 21 2nd-00:47, SCU by 2 1st-18:37.

Score tied - 4 times. Lead changed - 5 times.

Official Basketball Box Score -- Game Totals -- Final Statistics Saint Mary's vs BYU 01/16/13 9:05 pm at Provo, Utah, Marriott Center

Saint Mary's 70 • 14-4, 3-1

			Total	3-Ptr		Reb	oun	ds							
##	Player		FG-FGA	FG-FGA	FT-FTA	Off	Def	Tot	PF	TP	Α	TO	Blk	Stl	Min
00	WALDOW, Brad	*	1-3	0-0	2-2	5	2	7	3	4	1	4	1	0	20
01	PAGE, Jorden	*	0-2	0-2	0-0	0	0	0	1	0	0	0	0	0	3
03	YOUNG, Mitchell	*	5-8	0-0	0-0	1	6	7	1	10	2	1	1	0	25
04	DELLAVEDOVA, Matthe	*	6-16	3-8	3-4	0	2	2	4	18	8	1	0	2	36
14	HOLT, Stephen	*	8-16	5-9	1-3	1	4	5	2	22	1	0	0	0	38
05	ROWLEY, Kyle		0-0	0-0	0-0	0	0	0	0	0	0	0	0	0	5
12	GIUSTI, Jordan		0-3	0-1	0-0	1	2	3	2	0	1	0	1	2	14
15	LEVESQUE, Beau		0-2	0-0	1-2	1	0	1	2	1	2	2	0	0	21
33	HODGSON, Matt		0-1	0-0	2-2	0	1	1	2	2	0	0	0	0	11
35	WALKER III, James		5-9	2-5	1-2	3	4	7	0	13	0	2	0	2	27
	Team					2	1	3							
	Totals		25-60	10-25	10-15	14	22	36	17	70	15	10	3	6	200

BYU 69 • 14-5, 4-1

ы	0 09 • 14-3, 4-1														
			Total	3-Ptr		Rel	ooun	ds							
##	Player		FG-FGA	FG-FGA	FT-FTA	Off	Def	Tot	PF	TP	Α	TO	Blk	Stl	Min
00	DAVIES, Brandon	*	6-14	0-1	0-0	0	0	0	5	12	2	2	1	0	24
03	HAWS, Tyler	*	8-16	0-2	7-8	1	6	7	2	23	1	1	0	1	38
10	CARLINO, Matt	*	6-12	2-4	2-3	0	4	4	2	16	5	6	0	0	34
12	SHARP, Josh	*	1-1	1-1	0-0	1	1	2	2	3	2	0	0	1	18
13	ZYLSTRA, Brock	*	2-2	2-2	0-0	0	4	4	0	6	3	2	1	0	33
02	CUSICK, Craig		0-0	0-0	0-0	0	1	1	0	0	3	0	0	0	11
05	AMBROSINO, Agustin		0-1	0-1	0-0	0	0	0	0	0	0	0	0	0	1
20	WINDER, Anson		1-1	1-1	0-0	0	4	4	1	3	1	0	0	0	14
33	AUSTIN, Nate		3-4	0-1	0-1	2	2	4	2	6	1	0	1	0	27
	Team					1	2	3							
	Totals		27-51	6-13	9-12	- 5	24	29	14	69	18	11	3	2	200

FG % 1st Half: 15-28 53.6% 2nd half: 12-23 52.2% Game: 27-51 52.9% 3FG % 1st Half: 3-7 42.9% 2nd half: 3-6 50.0% Game: 6-13 46.2% FT % 1st Half: 1-3 33.3% 2nd half: 8-9 88.9% Game: 9-12 75.0% Deadball Rebounds

Officials: Michael Irving, Richard Cartmell, Michael Scyphers Technical fouls: Saint Mary's-None. BYU-None. Attendance: 14857

27	43	70
34	35	69
3	!7 34	., 13

Last FG - SMC 2nd-00:00, BYU 2nd-00:02. Largest lead - SMC by 6 2nd-12:19, BYU by 16 1st-12:36.

Points	In Paint	Off T/O	2nd Chance	Fast Break	Bench
SMC	22	13	4	4	16
BYU	20	7	10	8	9

Score tied - 7 times. Lead changed - 11 times.

Official Basketball Box Score -- Game Totals -- Final Statistics San Diego vs BYU 01/19/13 7:05 pm at Provo, Utah, Marriott Center

Total 3-Ptr

San Diego 57 • 11-9, 4-1

##	Player	FG-FGA	FG-FGA	FT-FTA	Off	Def	Tot	PF	TP	Α	TO	Blk	Stl	Min
00	ANDERSON, Chris *	3-4	0-0	7-12	0	4	4	2	13	7	2	0	2	32
01	DEE, Johnny *	5-13	5-10	0-0	0	5	5	3	15	1	0	0	0	33
05	MANRESA, Chris *	3-7	0-0	1-2	0	6	6	0	7	1	1	2	0	19
25	FAJEMISIN, Simi *	1-2	0-0	3-4	2	2	4	3	5	1	3	0	0	18
32	RANCIFER, Ken *	3-8	2-5	0-0	1	1	2	5	8	1	3	0	0	23
02	DAVIS, Mike	2-5	0-2	0-0	0	0	0	0	4	0	0	0	0	17
13	STACKHOUSE, Keith	0-0	0-0	0-0	0	0	0	0	0	0	1	0	0	4
20	MILES, Cameron	0-4	0-0	0-0	0	1	1	0	0	1	1	0	0	15
23	GUIDRY, Trey	0-1	0-0	0-0	0	0	0	0	0	0	0	0	0	3
31	SINIS, John	0-3	0-2	0-0	0	1	1	0	0	0	0	0	1	10
33	KOK, Jito	0-0	0-0	3-5	0	3	3	2	3	0	1	4	0	18
40	KRAMER, Dennis	1-2	0-1	0-0	0	1	1	3	2	0	1	0	0	8
	Team				0	2	2							
	Totals	18-49	7-20	14-23	3	26	29	18	57	12	13	6	3	200

Rebounds

FG % 1st Half: 9-25 36.0% 2nd half: 9-24 37.5% Game: 18-49 36.7% 3FG % 1st Half: 5-7 71.4% 2nd half: 2-13 15.4% Game: 7-20 35.0% FT% 1st Half: 8-11 72.7% 2nd half: 6-12 50.0% Game: 14-23 60.9%

Deadball Rebounds 4

BYU 74 • 15-5, 5-1

		Total	3-PLF		Rei	Jouri	us .							
##	Player	FG-FGA	FG-FGA	FT-FTA	Off	Def	Tot	PF	TP	Α	TO	Blk	Stl	Min
00	DAVIES, Brandon *	7-12	0-0	3-4	1	6	7	4	17	0	2	0	2	21
03	HAWS, Tyler *	8-20	0-3	9-9	1	1	2	0	25	1	2	0	0	34
10	CARLINO, Matt *	5-14	1-6	0-1	0	3	3	1	11	6	0	0	3	29
12	SHARP, Josh *	1-1	0-0	1-2	0	1	1	4	3	1	0	0	0	10
13	ZYLSTRA, Brock *	4-8	1-4	1-2	2	5	7	0	10	4	2	0	2	29
01	DELGADO, Raul	0-0	0-0	0-0	0	0	0	0	0	0	0	0	0	2
02	CUSICK, Craig	1-1	0-0	0-0	0	1	1	0	2	3	0	0	0	15
05	AMBROSINO, Agustin	0-0	0-0	0-0	0	2	2	1	0	0	0	0	0	6
20	WINDER, Anson	2-2	1-1	1-1	1	1	2	3	6	0	1	0	1	10
23	CALVERT, Cory	0-0	0-0	0-0	0	0	0	0	0	0	1	0	0	3
33	AUSTIN, Nate	0-2	0-0	0-0	2	7	9	4	0	1	1	2	1	32
42	HARWARD, Ian	0-1	0-0	0-0	0	0	0	1	0	0	0	0	0	2
44	KAUFUSI, Bronson	0-1	0-0	0-0	1	4	5	0	0	0	1	0	0	7
	Team				3	2	5							
	Totals	28-62	3-14	15-19	11	33	44	18	74	16	10	2	9	200

FG % 1st Half: 16-33 48.5% 2nd half: 12-29 41.4% Game: 28-62 45.2% 3FG % 1st Half: 1-7 14.3% 2nd half: 2-7 28.6% Game: 3-14 21.4% FT % 1st Half: 10-12 83.3% 2nd half: 5-7 71.4% Game: 15-19 78.9% Deadball Rebounds 1

Officials: Dennis Flannery Jr., Sam Haddad, Klaus Endrissat Technical fouls: San Diego-RANCIFER, Ken; TEAM. BYU-None. Attendance: 17281

Score by periods	1st	2nd	Total
San Diego	31	26	57
BYU	43	31	74

Last FG - USD 2nd-02:21, BYU 2nd-02:54. Largest lead - USD by 5 1st-18:37, BYU by 19 1st-04:37.

Off 2nd Fast T/O Chance Break Bench 0 3 2 9 17 11 16 8 Points USD BYU

Score tied - 0 times. Lead changed - 1 time.

Official Basketball Box Score -- Game Totals -- Final Statistics BYU COUGARS vs GONZAGA BULLDOGS 01/24/13 8:00 pm at McCARTHEY ATHLEIC CENTER - SPOKANE, WA

BYU COUGARS 63 • 15-6; 5-2

			Total	3-Ptr		Rel	ooun	ıds į							
##	Player		FG-FGA	FG-FGA	FT-FTA	Off	Def	Tot	PF	TP	Α	TO	Blk	Stl	Min
00	DAVIES, Brandon	f	5-13	0-0	4-5	3	3	6	4	14	0	4	0	3	29
12	SHARP, Josh	f	5-6	0-1	4-6	0	1	1	4	14	0	0	0	0	18
03	HAWS, Tyler	g	0-9	0-1	1-2	1	3	4	2	1	0	2	0	1	33
10	CARLINO, Matt	g	4-11	1-7	2-2	0	1	1	2	11	4	4	0	4	32
13	ZYLSTRA, Brock	g	1-6	1-2	3-3	1	3	4	2	6	1	1	0	1	20
01	DELGADO, Raul		0-0	0-0	0-0	0	0	0	0	0	0	0	0	0	1
02	CUSICK, Craig		0-1	0-0	2-2	0	0	0	1	2	2	0	0	1	16
05	AMBROSINO, Agustin		0-0	0-0	0-0	0	0	0	0	0	0	0	0	0	1
20	WINDER, Anson		2-8	1-4	1-2	1	0	1	2	6	2	0	0	2	18
33	AUSTIN, Nate		4-5	1-2	0-0	5	0	5	3	9	0	2	3	2	27
44	KAUFUSI, Bronson		0-0	0-0	0-0	0	1	1	0	0	0	0	1	0	5
	Team					3	3	6				1			
	Totals		21-59	4-17	17-22	14	15	29	20	63	9	14	4	14	200

FG % 1st Half: 8-31 25.8% 2nd half: 13-28 46.4% Game: 21-59 35.6% 3FG % 1st Half: 1-10 10.0% 2nd half: 3-7 42.9% Game: 4-17 23.5% FT % 1st Half: 4-5 80.0% 2nd half: 13-17 75.5% Game: 17-22 73.5%

GONZAGA BULLDOGS 83 • 18-2; 5-0

			rotar	3-Ptr		Ket	oun	ıas							
##	Player		FG-FGA	FG-FGA	FT-FTA	Off	Def	Tot	PF	TP	Α	TO	Blk	Stl	Min
13	OLYNYK, Kelly	f	9-9	0-0	8-8	1	8	9	0	26	5	3	1	1	31
20	HARRIS, Elias	f	8-11	0-1	9-13	4	6	10	2	25	1	1	2	1	33
04	PANGOS, Kevin	g	4-9	4-8	0-0	1	2	3	4	12	2	4	0	3	38
05	BELL JR., Gary	g	2-10	1-6	0-0	0	2	2	3	5	4	5	0	1	27
30	HART, Mike	g	2-2	1-1	0-0	0	3	3	2	5	2	1	0	0	18
03	DRANGINIS, Kyle		0-0	0-0	0-0	0	0	0	0	0	0	1	0	1	5
10	EDI, Guy Landry		1-1	0-0	0-0	1	0	1	1	2	0	1	0	0	3
11	STOCKTON, David		1-1	0-0	2-2	0	0	0	3	4	3	1	0	2	18
24	KARNOWSKI, Przemek		1-3	0-0	0-0	0	1	1	1	2	0	1	0	0	6
35	DOWER, Sam		0-2	0-0	0-0	2	1	3	2	0	0	1	2	0	10
43	BARHAM, Drew		1-3	0-2	0-0	0	1	1	0	2	0	0	0	0	11
	Team					1	3	4							
	Totals		29-51	6-18	19-23	10	27	37	18	83	17	19	5	9	200
3FG	6 % 1st Half: 2-9 22.2%	2nc	I half: 14 I half: 4 I half: 11	-9 44.4	% Gan	ne: 2 ne: 0 ne: 1	5-18	33	.9% .3% .6%						eadball ebounds
	70 13c 1.G.1. 3 10 00.070		11	15 04.0	out Gui	1	- 2.	. 02	.0 /0						

Officials: Michael Reed, Michael Scyphers, Jimmy Casas Technical fouls: BYU COUGARS-SHARP, Josh. GONZAGA BULLDOGS-None. Attendance: 6000

 1st
 2nd
 Total

 21
 42
 63

 40
 43
 83
 Score by periods GONZAGA BULLDOGS

Last FG - BYU 2nd-02:59, GON 2nd-00:26. Largest lead - BYU None, GON by 23 2nd-19:36.

Off T/O 19 17 Chance Break 13 6 12 5

Score tied - 0 times. Lead changed - 0 times.

Official Basketball Box Score -- Game Totals -- Final Statistics BYU vs Portland 01/26/13 7:30 PM at Portland, Ore. (Chiles Center)

BYU 85 • 16-6, 6-2 WCC

			Total	3-Ptr		Rel	ooun	ds							
##	Player		FG-FGA	FG-FGA	FT-FTA	Off	Def	Tot	PF	TP	Α	то	Blk	Stl	Min
00	DAVIES, Brandon	f	7-14	0-0	6-11	3	8	11	3	20	1	3	1	2	34
12	SHARP, Josh	f	3-4	0-0	0-0	4	1	5	3	6	2	1	0	0	27
03	HAWS, Tyler	g	5-14	2-4	7-10	1	2	3	3	19	2	2	0	3	35
10	CARLINO, Matt	g	10-17	2-2	2-3	1	1	2	1	24	6	2	0	4	37
13	ZYLSTRA, Brock	g	2-6	1-4	0-0	0	3	3	5	5	3	2	0	2	24
02	CUSICK, Craig		1-1	1-1	0-0	0	1	1	2	3	1	0	0	0	12
05	AMBROSINO, Agustin		0-0	0-0	0-0	0	0	0	0	0	0	0	0	0	1
20	WINDER, Anson		2-3	0-1	2-3	1	2	3	2	6	1	1	0	1	15
33	AUSTIN, Nate		1-1	0-0	0-0	0	2	2	5	2	0	0	2	0	15
	Team					0	0	0							
	Totals		31-60	6-12	17-27	10	20	30	24	85	16	11	- 3	12	200

FG % 1st Half: 15-29 51.7% 2nd half: 15-31 51.6% Game: 31-60 51.7% 3FG % 1st Half: 1-5 20.0% 2nd half: 5-7 71.4% Game: 6-12 50.0% FT % 1st Half: 8-12 66.7% 2nd half: 9-15 60.0% Game: 17-27 63.0%

Portland 67 • 8-14, 1-6 WCC

			Total	3-Ptr		Rel	boun	ds							
##	Player		FG-FGA	FG-FGA	FT-FTA	Off	Def	Tot	PF	TP	Α	TO	Blk	Stl	Min
00	BAILEY, Kevin	f	5-9	0-1	2-3	1	0	1	5	12	0	3	0	1	21
12	VAN DER MARS, Thoma	f	3-6	0-0	1-2	1	3	4	2	7	1	1	1	0	20
32	NICHOLAS, Ryan	С	6-11	2-3	2-4	1	10	11	3	16	1	3	0	2	32
15	RODGERS, Derrick	g	2-2	0-0	2-2	0	0	0	0	6	4	5	0	0	28
45	REINFELDS, Oskars	g	1-5	1-3	3-7	1	5	6	2	6	4	2	0	0	28
01	PRESSLEY, Bryce		3-5	0-1	0-0	1	2	3	1	6	4	0	0	3	27
03	RILEY, Tanner		1-1	1-1	0-0	0	1	1	1	3	0	0	0	0	1
11	EHLERS, Jake		0-1	0-0	1-2	1	0	1	2	1	1	1	0	0	11
14	BARKER, Riley		1-5	0-1	2-4	1	3	4	2	4	0	2	2	1	17
21	THIELEKE, Korey		1-4	0-2	4-6	2	0	2	1	6	0	0	2	1	15
	Team					1	2	3							
	Totals		23-49	4-12	17-30	10	26	36	19	67	15	17	5	8	200

FG % 1st Half: 12-25 48.0% 2nd half: 11-24 45.8% Game: 23-49 46.9% 3F6 % 1st Half: 2-4 50.0% 2nd half: 2-8 25.0% Game: 4-12 33.3% FT% 1st Half: 3-8 37.5% 2nd half: 14-22 63.6% Game: 17-30 56.7%

Officials: Michael Greenstein, Milton Stowe, Scott Harris Technical fouls: BYU-None. Portland-RILEY, Tanner. Attendance: 3078 POR No. 3 Tanner Riley Ejected

Score by periods	1st	2nd	Total
BYU	39	46	85
Portland	29	38	67

Last FG - BYU 2nd-00:41, POR 2nd-03:14. Largest lead - BYU by 21 2nd-14:53, POR None

Off 2nd Fast T/O Chance Break Bench 24 11 8 11 4 10 4 20

Score tied - 1 time. Lead changed - 0 times

Official Basketball Box Score -- Game Totals -- Final Statistics Brigham Young vs Pepperdine 01/31/13 7:03 p.m. at Malibu, Calif. (Firestone Fieldhouse)

Brigham Young 63 • 17-6, 7-2 WCC

			iotai	3-PU		Reboullus									
##	Player		FG-FGA	FG-FGA	FT-FTA	Off	Def	Tot	PF	TP	Α	TO	Blk	Stl	Min
00	DAVIES, Brandon	f	10-17	0-1	0-2	4	8	12	3	20	3	1	1	0	33
12	SHARP, Josh	f	0-1	0-0	0-0	0	2	2	1	0	0	0	0	0	10
03	HAWS, Tyler	g	9-18	3-6	0-2	0	2	2	1	21	3	3	0	0	36
10	CARLINO, Matt	g	3-11	1-3	5-5	2	3	5	1	12	4	3	0	3	31
13	ZYLSTRA, Brock	g	0-3	0-3	0-0	0	2	2	2	0	1	2	0	0	25
02	CUSICK, Craig		0-1	0-0	0-0	0	0	0	1	0	1	0	0	0	6
05	AMBROSINO, Agustin		0-0	0-0	0-0	0	0	0	0	0	0	0	0	0	2
20	WINDER, Anson		2-4	2-3	0-0	0	1	1	2	6	1	0	0	3	25
23	CALVERT, Cory		0-1	0-0	0-0	0	1	1	0	0	0	0	0	0	5
33	AUSTIN, Nate		1-3	0-0	2-2	3	3	6	4	4	0	1	0	1	22
44	KAUFUSI, Bronson		0-1	0-0	0-0	2	1	3	1	0	1	1	0	0	5
	Team					0	2	2							
	Totals		25-60	6-16	7-11	11	25	36	16	63	14	11	1	7	200

Rehounds

3-Ptr

FG % 1st Half: 10-32 31.3% 2nd half: 15-28 53.6% Game: 25-60 41.7% 3FG % 1st Half: 0-9 0.0% 2nd half: 6-7 85.7% Game: 6-16 37.5% FT % 1st Half: 0-2 0.0% 2nd half: 7-9 77.8% Game: 7-11 63.6% Deadball Rebounds

Pepperdine 61 • 10-11, 2-6 WCC

			Total	3-Ptr		Rel	oour	ds							
##	Player		FG-FGA	FG-FGA	FT-FTA	Off	Def	Tot	PF	TP	Α	TO	Blk	Stl	Min
45	RAINES, Jett	f	4-6	0-0	0-0	1	7	8	1	8	1	1	1	1	29
50	DE FREITAS, Moriba	f	0-3	0-0	0-0	5	2	7	1	0	2	2	2	1	21
00	JACKSON, Lorne	3	3-12	0-7	2-2	0	2	2	3	8	7	4	0	5	32
01	BAKER, Jordan	9	4-10	2-4	2-5	0	2	2	2	12	2	2	0	1	24
31	SKOUEN, Nikolas	9	6-9	4-7	0-0	0	3	3	3	16	0	2	0	0	38
05	DAVIS, Stacy		5-9	0-0	7-8	1	6	7	1	17	2	1	0	0	32
11	RUSSELL, Atif		0-2	0-1	0-0	0	0	0	2	0	1	1	0	0	14
13	MILLS, Austin		0-1	0-1	0-0	0	0	0	0	0	0	0	0	0	4
55	MAEHLEN, Jan		0-0	0-0	0-0	0	0	0	2	0	0	1	0	0	6
	Team					0	4	4							
	Totals	7	22-52	6-20	11-15	7	26	33	15	61	15	14	3	8	200

FG % 1st Half: 11-28 39.3% 2nd half: 11-24 45.8% Game: 22-52 42.3% 3FG % 1st Half: 3-11 27.3% 2nd half: 3-9 33.3% Game: 6-20 30.0% FT % 1st Half: 6-6 10.00 2nd half: 5-9 55.6% Game: 11-15 73.3%

Officials: Richard Batsell, Daryl Gelinas, Deldre Carr Technical fouls: Brigham Young-None. Pepperdine-None. Attendance: 1824

Score by periods	1st	2nd	Total
Brigham Young	20	43	63
Pepperdine	31	30	61

Last FG - BYU 2nd-00:14, PEP 2nd-01:12. Largest lead - BYU by 4 2nd-04:36, PEP by 12 2nd-19:07.

 Off
 2nd
 Fast

 T/O
 Chance
 Break
 Bench

 21
 11
 4
 10

 9
 4
 10
 17

Score tied - 5 times. Lead changed - 5 times.

Official Basketball Box Score -- Game Totals -- Final Statistics Santa Clara vs BYU 02/02/13 7:05 p.m. at Marriott Center, Provo, Utah

Total 3-Ptr

Santa Clara 79 • 17-7, 6-3

##	Player	FG-FGA	FG-FGA	FT-FTA	Off	Def	Tot	PF	TP	Α	TO	Blk	Stl	Min
00	ROQUEMORE, Evan *	4-10	1-4	5-5	0	1	1	3	14	2	1	0	3	23
15	TRASOLINI, Marc *	5-10	0-0	5-6	4	4	8	1	15	0	0	0	0	32
21	FOSTER, Kevin *	6-18	3-9	3-4	0	4	4	4	18	9	4	0	1	36
42	COWELS, Raymond III *	3-9	3-8	4-4	0	3	3	2	13	0	1	0	2	31
44	ATANGA, Yannick *	1-3	0-0	0-3	4	5	9	3	2	0	2	0	0	18
03	CLARK, Brandon	4-9	1-2	2-3	0	2	2	1	11	2	1	0	0	23
04	PERRICONE, Kyle	0-0	0-0	0-0	0	0	0	0	0	0	0	0	0	1
20	JOHNSON, Denzel	0-0	0-0	2-2	0	1	1	0	2	0	0	0	0	1
24	CLARKE, Julian	1-2	1-1	0-0	1	0	1	1	3	1	0	0	0	7
25	McARTHUR, John	0-0	0-0	0-0	0	0	0	2	0	0	0	0	0	10
31	HARRISON, Niyi	0-1	0-0	1-2	2	0	2	3	1	0	2	0	0	13
35	GARRETT, Robert	0-1	0-0	0-0	0	0	0	3	0	0	0	1	0	5
	Team				1	1	2							
	Totals	24-63	9-24	22-29	12	21	33	23	79	14	11	1	6	200

Rehounds

FG % 1st Half: 15-34 44.1% 2nd half: 9-29 31.0% Game: 24-63 38.1% 3FG % 1st Half: 7-12 58.3% 2nd half: 2-12 16.7% Game: 9-24 37.5% FT% 1st Half: 9-9 100.0 2nd half: 13-20 65.0% Game: 22-29 75.5%

Deadball Rebounds 3

Deadball Rebounds

BYU 96 • 18-6, 8-2

		lotai	3-Ptr		Ret	ooun	ıas							
##	Player	FG-FGA	FG-FGA	FT-FTA	Off	Def	Tot	PF	TP	Α	TO	Blk	Stl	Min
00	DAVIES, Brandon *	5-10	0-0	6-13	2	9	11	3	16	2	3	1	2	34
03	HAWS, Tyler *	11-17	0-2	2-4	1	1	2	1	24	5	2	0	1	35
10	CARLINO, Matt *	10-17	3-6	5-5	0	3	3	1	28	6	4	1	2	33
13	ZYLSTRA, Brock *	3-4	1-1	1-2	0	8	8	1	8	3	0	0	2	32
20	WINDER, Anson *	0-0	0-0	0-0	0	0	0	1	0	0	0	0	0	12
01	DELGADO, Raul	0-1	0-1	0-0	0	0	0	0	0	0	0	1	0	2
02	CUSICK, Craig	1-1	1-1	0-0	0	0	0	2	3	2	0	0	0	9
05	AMBROSINO, Agustin	0-1	0-0	2-2	0	0	0	1	2	0	0	0	0	3
12	SHARP, Josh	5-7	0-0	4-4	4	2	6	4	14	1	0	0	1	24
23	CALVERT, Cory	0-0	0-0	0-0	0	0	0	1	0	0	1	0	0	1
33	AUSTIN, Nate	0-1	0-0	1-2	1	4	5	3	1	0	0	0	0	10
42	HARWARD, Ian	0-1	0-0	0-0	0	0	0	1	0	0	0	0	0	1
44	KAUFUSI, Bronson	0-0	0-0	0-0	0	1	1	1	0	0	0	0	0	4
	Team				2	3	5							
	Totals	35-60	5-11	21-32	10	31	41	20	96	19	10	3	8	200

FG % 1st Half: 15-27 55.6% 2nd half: 20-33 60.6% Game: 35-60 58.3% 3FG % 1st Half: 25-4 40.0% 2nd half: 3-6 50.0% Game: 5-11 45.5% FT% 1st Half: 15-21 71.4% 2nd half: 6-11 54.5% Game: 21-32 65.0%

Officials: Tommy Nunez, Brett Nansel, Marc Beasley Technical fouls: Santa Clara-None. BYU-None. Attendance: 17228

Score by periods	1st	2nd	Total
Santa Clara	46	33	79
BYU	47	49	96

Last FG - SCU 2nd-00:32, BYU 2nd-02:00. Largest lead - SCU by 3 1st-17:21, BYU by 23 2nd-05:20.

Score tied - 10 times. Lead changed - 8 times.

Official Basketball Box Score -- Game Totals -- Final Statistics BYU vs San Diego 2/7/13 7:05 pm at San Diego, CA (Jenny Craig Pavilion)

BYU 68 • 18-7 (8-3 WCC)

			Total	3-Ptr		Rel	ooun	ids _							
##	Player		FG-FGA	FG-FGA	FT-FTA	Off	Def	Tot	PF	TP	Α	TO	Blk	Stl	Min
00	DAVIES, Brandon	f	8-14	0-0	4-10	4	6	10	3	20	2	1	0	3	34
12	SHARP, Josh	f	0-0	0-0	0-0	0	0	0	2	0	2	0	0	0	9
03	HAWS, Tyler	g	10-17	2-2	5-7	2	1	3	2	27	0	3	0	3	40-
10	CARLINO, Matt	g	4-14	1-7	0-0	0	3	3	4	9	4	5	0	4	37
13	ZYLSTRA, Brock	g	0-7	0-4	0-0	2	4	6	4	0	2	2	0	0	28
02	CUSICK, Craig		1-1	1-1	0-0	0	1	1	1	3	0	2	0	1	13
05	AMBROSINO, Agustin		1-2	1-2	0-0	0	0	0	0	3	0	1	0	0	1
20	WINDER, Anson		1-3	0-1	0-0	0	1	1	3	2	0	0	0	0	13
33	AUSTIN, Nate		1-4	0-1	1-3	2	6	8	0	3	0	1	1	1	21
42	HARWARD, Ian		0-0	0-0	0-0	0	0	0	0	0	0	0	0	0	1
44	KAUFUSI, Bronson		0-0	0-0	1-2	1	0	1	0	1	0	0	0	0	3
	Team					1	0	1							
	Totals		26-62	5-18	11-22	12	22	34	19	68	10	15	1	12	200

FG % 1st Half: 15-29 51.7% 2nd half: 11-33 33.3% Game: 26-62 41.9% 3FG % 1st Half: 3-10 30.0% 2nd half: 2-8 25.0% Game: 5-18 27.8% FT % 1st Half: 3-7 42.9% 2nd half: 8-15 53.3% Game: 11-22 50.0%

Deadball Rebounds

San Diego 74 • 13-12 (6-4 WCC)

		Total	3-Ptr		Rel	oour	ıds ˌ							
##	Player	FG-FGA	FG-FGA	FT-FTA	Off	Def	Tot	PF	TP	Α	TO	Blk	Stl	Min
05	MANRESA, Chris	5-11	0-0	0-0	3	7	10	1	10	1	2	0	0	28
32	RANCIFER, Ken	6-13	3-6	1-2	1	1	2	5	16	6	1	2	0	31
40	KRAMER, Dennis	4-7	0-1	0-2	2	8	10	4	8	2	3	1	0	19
00	ANDERSON, Chris	2-6	0-1	2-2	0	4	4	1	6	5	6	0	4	36
01	DEE, Johnny	6-10	3-6	4-5	1	1	2	2	19	0	3	0	0	36
13	STACKHOUSE, Keith	0-0	0-0	0-0	0	0	0	0	0	0	0	0	0	2
20	MILES, Cameron	1-2	0-1	2-2	0	4	4	0	4	0	3	0	0	15
25	FAJEMISIN, Simi	2-2	0-0	3-3	1	1	2	1	7	0	1	0	0	10
31	SINIS, John	0-2	0-2	0-0	1	1	2	1	0	2	1	0	0	11
33	KOK, Jito	2-3	0-0	0-0	0	2	2	2	4	0	0	2	0	12
	Team				0	3	3							
	Totals	28-56	6-17	12-16	9	32	41	17	74	16	20	5	4	200

FG % lst Half: 16-33 48.5% 2nd half: 12-23 52.2% Game: 28-56 50.0% 3FG % lst Half: 16- 16.7% 2nd half: 51-11 45.5% Game: 6-17 35.3% FT % lst Half: 7-7 100.0 2nd half: 5-9 55.6% Game: 12-16 75.0%

Deadball

Officials: Jimmy Casas, Kurt Walker, Ronald Brokenbrough Technical fouls: BYU-None. San Diego-None. Attendance: 3296

 1st
 2nd
 Total

 36
 32
 68

 40
 34
 74
 Score by periods BYU San Diego

Last FG - BYU 2nd-00:13, USD 2nd-03:02. Largest lead - BYU by 8 1st-13:50, USD by 11 2nd-13:56.

Official Basketball Box Score -- Game Totals -- Final Statistics San Francisco vs BYU 02/09/13 7:05 pm at Provo, Utah, Marriott Center

San Francisco 99 • 11-13, 4-7

				Total	3-Ptr		Re	boun	ds							
١.	##	Player		FG-FGA	FG-FGA	FT-FTA	Off	Def	Tot	PF	TP	Α	TO	Blk	Stl	Min
	10	ADAMS, Chris	*	6-8	5-6	0-2	0	3	3	3	17	3	1	0	2	28
	25	DICKERSON, Cole	*	6-9	1-4	1-2	1	10	11	4	14	3	2	1	0	31
	3	CHRISTIANSEN, Matt	*	1-2	0-0	1-2	0	3	3	5	3	0	2	0	0	12
	32	DERKSEN, Tim	*	0-5	0-2	0-0	1	4	5	0	0	1	1	1	0	13
	45	DOOLIN, Cody	*	6-8	2-3	2-4	0	3	3	1	16	8	1	0	1	28
	12	HOLMES, Avry		3-7	3-5	8-10	0	1	1	2	17	1	1	0	1	28
	15	XU, Tao		1-3	0-0	1-2	3	1	4	0	3	0	2	0	0	7
	21	PARKER, De'End		8-11	3-3	4-6	1	2	3	2	23	4	1	0	0	30
	23	TOLLEFSEN, Mark		0-0	0-0	2-2	0	1	1	0	2	1	0	0	0	7
	31	ROGERS, Frank		1-3	0-0	2-4	1	1	2	5	4	0	1	0	0	16
١.		Team					1	1	2							
		Totals		32-56	14-23	21-34	8	30	38	22	99	21	12	2	4	200

FG % 1st Half: 14-31 45.2% 2nd half: 18-25 72.0% Game: 32-56 57.1% 3FG % 1st Half: 5-13 38.5% 2nd half: 9-10 90.0% Game: 14-23 60.9% FT % 1st Half: 6-13 46.2% 2nd half: 15-21 71.4% Game: 21-34 61.8%

Deadball Rebounds

BYU 87 • 18-8, 8-4

			Total	3-Ptr		Rel	ooun	ds							
##	Player		FG-FGA	FG-FGA	FT-FTA	Off	Def	Tot	PF	TP	Α	TO	Blk	Stl	Min
00	DAVIES, Brandon	*	4-12	0-0	5-7	2	7	9	4	13	3	3	0	1	31
03	HAWS, Tyler	*	4-16	0-4	8-8	1	3	4	4	16	4	1	0	0	38
10	CARLINO, Matt	*	4-12	1-4	1-2	0	0	0	2	10	3	1	0	0	23
12	SHARP, Josh	*	2-3	0-0	2-2	3	3	6	2	6	1	1	0	1	23
13	ZYLSTRA, Brock	*	6-12	2-6	4-4	0	3	3	2	18	1	0	0	1	31
02	CUSICK, Craig		4-5	3-3	1-2	0	3	3	3	12	3	0	0	4	25
05	AMBROSINO, Agustin		0-0	0-0	0-0	0	0	0	0	0	0	0	0	0	0+
20	WINDER, Anson		0-0	0-0	2-2	0	0	0	1	2	0	0	0	0	6
23	CALVERT, Cory		1-3	0-2	1-1	0	0	0	1	3	1	0	0	0	8
33	AUSTIN, Nate		1-1	0-0	0-0	0	1	1	2	2	0	1	0	0	10
44	KAUFUSI, Bronson		2-2	0-0	1-1	1	0	1	2	5	0	0	0	1	5
	Team					3	0	3							
	Totals		28-66	6-19	25-29	10	20	30	23	87	16	7	0	8	200

FG % 1st Half: 17-35 48.6% 2nd half: 11-31 35.5% Game: 28-66 42.4% 3FG % 1st Half: 2-9 22.2% 2nd half: 4-10 40.0% Game: 6-19 31.6% FT% 1st Half: 12-12 10.00 2nd half: 13-17 76.5% Game: 25-28 86.25

Deadball Rebounds 2

Officials: Michael Irving, Ken Ditty, Justin Van Duyne Technical fouls: San Francisco-None. BYU-HAWS, Tyler. Attendance: 15477

Score by periods	1st	2nd	Total
San Francisco	39	60	99
BYU	48	39	87

Last FG - USF 2nd-00:23, BYU 2nd-00:08. Largest lead - USF by 16 2nd-00:45, BYU by 15 2nd-18:13.

Score tied - 4 times. Lead changed - 3 times.

Official Basketball Box Score -- Game Totals -- Final Statistics Portland vs BYU 02/16/13 7:05 pm at Provo, Utah, Marriott Center

Portland 72 • 10-18, 3-10

		•													
			Total	3-Ptr		Reb	ooun	ds							
##	Player		FG-FGA	FG-FGA	FT-FTA	Off	Def	Tot	PF	TP	Α	TO	Blk	Stl	Min
00	BAILEY, Kevin	*	3-8	0-2	0-0	1	1	2	3	6	1	2	0	0	19
01	PRESSLEY, Bryce	*	1-4	0-3	0-0	0	3	3	0	2	8	1	0	4	34
12	VAN DER MARS, Thoma	*	7-10	0-0	5-7	1	3	4	3	19	2	2	0	1	22
15	RODGERS, Derrick	*	2-9	0-2	0-0	0	1	1	0	4	5	2	0	1	28
32	NICHOLAS, Ryan	*	3-7	1-1	0-0	0	3	3	3	7	0	1	0	0	26
03	RILEY, Tanner		5-8	4-6	1-2	0	1	1	0	15	2	1	0	0	19
11	EHLERS, Jake		3-4	2-3	0-0	1	3	4	0	8	1	1	0	1	18
14	BARKER, Riley		0-2	0-0	1-2	0	1	1	2	1	0	1	1	0	14
25	AHERN, David		0-0	0-0	0-1	0	0	0	0	0	0	0	0	0	0
45	REINFELDS, Oskars		4-8	2-5	0-2	2	1	3	2	10	3	1	0	0	20
	Team					5	1	6							
	Totals		28-60	9-22	7-14	10	18	28	13	72	22	12	1	7	200

FG % 1st Half: 10-30 33.3% 2nd half: 18-30 60.0% Game: 28-60 46.7% 3FG % 1st Half: 3-11 27.3% 2nd half: 6-11 54.5% Game: 9-22 40.9% FT % 1st Half: 2-5 40.0% 2nd half: 5-9 55.6% Game: 7-14 50.0%

BYU 86 • 19-8, 9-4

		lotai	3-Ptr		Rei	ooun	as .							
##	Player	FG-FGA	FG-FGA	FT-FTA	Off	Def	Tot	PF	TP	Α	TO	Blk	Stl	Min
00	DAVIES, Brandon	8-12	0-0	7-8	1	3	4	1	23	5	3	3	0	29
02	CUSICK, Craig	3-7	3-5	1-2	0	3	3	2	10	7	1	0	0	36
03	HAWS, Tyler	13-19	1-2	1-2	2	6	8	0	28	3	0	0	2	35
10	CARLINO, Matt	4-6	1-1	1-1	0	2	2	1	10	7	2	1	2	32
13	ZYLSTRA, Brock	3-6	1-3	2-2	0	6	6	2	9	0	2	0	1	25
01	DELGADO, Raul	0-1	0-1	0-0	0	0	0	0	0	0	0	0	0	2
05	AMBROSINO, Agustin	0-0	0-0	0-0	0	0	0	3	0	0	0	0	0	1
12	SHARP, Josh	0-1	0-0	0-0	1	0	1	2	0	1	0	0	0	12
20	WINDER, Anson	1-2	0-1	0-0	0	0	0	0	2	3	0	0	0	10
23	CALVERT, Cory	0-1	0-0	0-0	0	0	0	1	0	0	0	0	0	2
33	AUSTIN, Nate	1-1	0-0	0-1	2	0	2	1	2	0	0	0	0	8
44	KAUFUSI, Bronson	1-1	0-0	0-0	1	0	1	1	2	0	0	0	0	8
	Team				0	4	4							
	Totals	34-57	6-13	12-16	7	24	31	14	86	26	8	4	5	200

FG % 1st Half: 17-28 60.7% 2nd half: 17-29 58.6% Game: 34-57 59.6% 3FG % 1st Half: 4-8 50.0% 2nd half: 2-5 40.0% Game: 6-13 46.2% FT % 1st Half: 8-11 72.7% 2nd half: 4-5 80.0% Game: 12-16 75.0%

Officials: Richard Cartmell, Richard Batsell, James Giron Technical fouls: Portland-None. BYU-None. Attendance: 17009

Score by periods	1st	2nd	Total
Portland	25	47	72
BYU	46	40	86

Last FG - POR 2nd-00:43, BYU 2nd-02:40. Largest lead - POR None, BYU by 24 2nd-09:17.

2012-13 SEASON STATISTICS BYU Combined Team Statistics (as of Feb 16, 2013) All games

RECORD:	OVERALL	HOME	AWAY	NEUTRAL
ALL GAMES	19-8	12-2	5-4	2-2
CONFERENCE	9-4	5-2	4-2	0-0
NON-CONFERENCE	10-4	7-0	1-2	2-2

					Total		3-Point F-Throw			Rebounds												
##	Player	gp-gs	min	avg	fg-fga	fg%	3fg-fga	3fg%	ft-fta	ft%	off	def	tot	avg	pf	dq	а	to	blk	stl	pts	avg
03	HAWS, Tyler	27-27	913	33.8	203-421	.482	35-90	.389	126-146	.863	40	87	127	4.7	38	0	61	54	3	37	567	21.0
00	DAVIES, Brandon	27-27	776	28.7	177-330	.536	3-11	.273	129-194	.665	55	154	209	7.7	78	2	65	73	32	38	486	18.0
10	CARLINO, Matt	27-23	746	27.6	116-274	.423	32-103	.311	37-50	.740	18	67	85	3.1	42	0	121	63	2	56	301	11.1
13	ZYLSTRA, Brock	27-24	662	24.5	68-164	.415	30-89	.337	26-34	.765	14	95	109	4.0	55	1	56	30	4	28	192	7.1
12	SHARP, Josh	27-22	552	20.4	53-93	.570	2-6	.333	24-35	.686	57	60	117	4.3	60	0	20	18	7	11	132	4.9
02	CUSICK, Craig	27-8	525	19.4	38-91	.418	25-59	.424	12-19	.632	4	58	62	2.3	38	0	62	24	0	24	113	4.2
33	AUSTIN, Nate	27-2	424	15.7	38-87	.437	3-13	.231	16-30	.533	53	67	120	4.4	59	3	14	15	16	13	95	3.5
20	WINDER, Anson	23-1	214	9.3	18-45	.400	5-18	.278	16-25	.640	6	19	25	1.1	24	0	14	6	2	13	57	2.5
01	DELGADO, Raul	20-0	155	7.8	17-49	.347	7-28	.250	4-5	.800	6	15	21	1.1	22	0	12	8	3	9	45	2.3
23	CALVERT, Cory	19-0	138	7.3	15-39	.385	4-16	.250	6-8	.750	2	12	14	0.7	14	0	11	9	0	2	40	2.1
05	AMBROSINO, Agustin	25-1	160	6.4	19-47	.404	11-30	.367	3-6	.500	9	26	35	1.4	20	0	8	12	2	3	52	2.1
42	HARWARD, lan	20-0	86	4.3	8-24	.333	0-0	.000	6-9	.667	10	10	20	1.0	29	1	1	9	2	3	22	1.1
44	KAUFUSI, Bronson	11-0	49	4.5	5-7	.714	0-0	.000	2-3	.667	7	7	14	1.3	6	0	1	2	1	3	12	1.1
	Team										41	44	85					2				
	Total	27	5400		775-1671	.464	157-463	.339	407-564	.722	322	721	1043	38.6	485	7	446	325	74	240	2114	78.3
	Opponents	27	5400		660-1550	.426	182-533	.341	368-548	.672	268	679	947	35.1	493	11	379	400	87	169	1870	69.3

TEAM STATISTICS	BYU	OPP	Date	Opponent		Score	Att.
SCORING	2114	1870	11/09/12	TENNESSEE STATE	W	81-66	16283
Points per game	78.3	69.3	11/13/12	GEORGIA STATE	W	80-62	13181
Scoring margin	+9.0	-	11/16/12	vs Florida State	L	70-88	6433
FIELD GOALS-ATT	775-1671	660-1550	11/17/12	vs Notre Dame	L	68-78	5502
Field goal pct	.464	.426	11/21/12	UTSA	W	81-62	16475
3 POINT FG-ATT	157-463	182-533	11/24/12	CAL STATE NORTHRIDGE	W	87-75	20900
3-point FG pct	.339	.341	11/28/12	vs Montana	W	85-60	12378
3-pt FG made per game	5.8	6.7	12/01/12	at Iowa State	L	62-83	13739
FREE THROWS-ATT	407-564	368-548	12/08/12	UTAH	W	61-58	16109
Free throw pct	.722	.672	12/15/12	at Weber State	W	78-68	8695
F-Throws made per game	15.1	13.6	12/18/12	EASTERN NEW MEXICO	W	95-62	15820
REBOUNDS	1043	947	12/21/12	at Baylor	L	64-79	7239
Rebounds per game	38.6	35.1	12/27/12	NORŤHERN ARIZONA	W	84-54	17342
Rebounding margin	+3.6	-	12/29/12	vs Virginia Tech	W	97-71	15684
ASSISTS	446	379	* 01/03/13	LOYOLA MARYMOUNT	W	92-51	18160
Assists per game	16.5	14.0	* 01/05/13	at San Francisco Dons	W	80-76	2123
TURNOVERS	325	400	* 01/10/13	PEPPERDINE	W	76-51	14888
Turnovers per game	12.0	14.8	* 01/12/13	at Santa Clara	W	82-64	2853
Turnover margin	+2.8	-	* 01/16/13	SAINT MARY'S	L	69-70	14857
Assist/turnover ratio	1.4	0.9	* 01/19/13	SAN DIEGO	W	74-57	17281
STEALS	240	169	* 01/24/13	at GONZAGA BULLDOGS	L	63-83	6000
Steals per game	8.9	6.3	* 01/26/13	at Portland	W	85-67	3078
BLOCKS	74	87	* 01/31/13	at Pepperdine	W	63-61	1824
Blocks per game	2.7	3.2	* 02/02/13	SANTA CLARA	W	96-79	17228
ATTENDANCE	231010	88844	* 02/07/13	at San Diego	L	68-74	3296
Home games-Avg/Game	14-16501	9-5427	* 02/09/13	SAN FRANCISCO	L	87-99	15477
Neutral site-Avg/Game	-	4-9999	* 02/16/13	PORTLAND	W	86-72	17009

Score by Periods	1st	2nd	Totals
BYU	1036	1078	2114
Opponents	901	969	1870

^{* -} Conference game

2012-13 SEASON STATISTICS BYU Combined Team Statistics (as of Feb 16, 2013) Conference games

RECORD:	OVERALL	HOME	AWAY	NEUTRAL
ALL GAMES	9-4	5-2	4-2	0-0
CONFERENCE	9-4	5-2	4-2	0-0
NON-CONFERENCE	0-0	0-0	0-0	0-0

					Total		Total 3-Point		nt	F-Throw		Rebounds											
##	Player	gp-gs	min	avg	fg-fga	fg%	3fg-fga	3fg%	ft-fta	ft%	off	def	tot	avg	pf	dq	а	to	blk	stl	pts	avg	
03	HAWS, Tyler	13-13	457	35.2	101-207	.488	13-37	.351	59-75	.787	16	39	55	4.2	18	0	23	21	0	17	274	21.1	
00	DAVIES, Brandon	13-13	382	29.4	76-153	.497	0-3	.000	53-86	.616	25	73	98	7.5	40	2	28	34	10	17	205	15.8	
10	CARLINO, Matt	13-13	419	32.2	74-166	.446	23-62	.371	29-38	.763	7	37	44	3.4	21	0	66	32	2	36	200	15.4	
13	ZYLSTRA, Brock	13-13	344	26.5	36-82	.439	15-44	.341	15-19	.789	6	53	59	4.5	28	1	28	17	2	14	102	7.8	
12	SHARP, Josh	13-11	265	20.4	25-41	.610	2-3	.667	12-17	.706	32	24	56	4.3	27	0	14	7	0	7	64	4.9	
02	CUSICK, Craig	13-1	206	15.8	18-30	.600	12-17	.706	5-8	.625	1	20	21	1.6	17	0	26	4	0	8	53	4.1	
20	WINDER, Anson	13-1	147	11.3	16-32	.500	5-12	.417	12-17	.706	5	12	17	1.3	18	0	8	3	1	11	49	3.8	
33	AUSTIN, Nate	13-0	227	17.5	16-34	.471	1-7	.143	4-10	.400	24	37	61	4.7	30	1	7	7	9	6	37	2.8	
44	KAUFUSI, Bronson	11-0	49	4.5	5-7	.714	0-0	.000	2-3	.667	7	7	14	1.3	6	0	1	2	1	3	12	1.1	
05	AMBROSINO, Agustin	12-0	40	3.3	4-10	.400	3-5	.600	2-2	1.000	3	8	11	0.9	7	0	1	4	0	1	13	1.1	
01	DELGADO, Raul	8-0	27	3.4	2-11	.182	1-9	.111	2-2	1.000	1	0	1	0.1	5	0	1	3	1	1	7	0.9	
23	CALVERT, Cory	7-0	28	4.0	2-8	.250	0-4	.000	1-1	1.000	0	2	2	0.3	3	0	3	2	0	0	5	0.7	
42	HARWARD, lan	6-0	9	1.5	0-2	.000	0-0	.000	0-0	.000	0	0	0	0.0	6	0	0	0	0	1	0	0.0	
	Team										17	17	34					1					
	Total	13	2600		375-783	.479	75-203	.369	196-278	.705	144	329	473	36.4	226	4	206	137	26	122	1021	78.5	
	Opponents	13	2600		321-730	.440	101-266	.380	161-248	.649	123	321	444	34.2	234	5	194	189	43	74	904	69.5	

TEAM STATISTICS	BYU	OPP
SCORING	1021	904
Points per game	78.5	69.5
Scoring margin	+9.0	-
FIELD GOALS-ATT	375-783	321-730
Field goal pct	.479	.440
3 POINT FG-ATT	75-203	101-266
3-point FG pct	.369	.380
3-pt FG made per game	5.8	7.8
FREE THROWS-ATT	196-278	161-248
Free throw pct	.705	.649
F-Throws made per game	15.1	12.4
REBOUNDS	473	444
Rebounds per game	36.4	34.2
Rebounding margin	+2.2	-
ASSISTS	206	194
Assists per game	15.8	14.9
TURNOVERŠ	137	189
Turnovers per game	10.5	14.5
Turnover margin	+4.0	-
Assist/turnover ratio	1.5	1.0
STEALS	122	74
Steals per game	9.4	5.7
BLOCKS	26	43
Blocks per game	2.0	3.3
ATTENDANCE	114900	19174
Home games-Avg/Game	7-16414	6-3196
Neutral site-Avg/Game	-	0-0
	-	0-0

Score by Periods	1st	2nd	Totals
BYU	477	544	1021
Opponents	441	463	904

	Date	Opponent		Score	Att.
*	01/03/13	LOYOLA MARYMOUNT	W	92-51	18160
*	01/05/13	at San Francisco Dons	W	80-76	2123
*	01/10/13	PEPPERDINE	W	76-51	14888
*	01/12/13	at Santa Clara	W	82-64	2853
*	01/16/13	SAINT MARY'S	L	69-70	14857
*	01/19/13	SAN DIEGO	W	74-57	17281
*	01/24/13	at GONZAGA BULLDOGS	L	63-83	6000
*	01/26/13	at Portland	W	85-67	3078
*	01/31/13	at Pepperdine	W	63-61	1824
*	02/02/13	SANTA CLARA	W	96-79	17228
*	02/07/13	at San Diego	L	68-74	3296
*	02/09/13	SAN FRANCISCO	L	87-99	15477
*	02/16/13	PORTLAND	W	86-72	17009

^{* -} Conference game

Individual Career History vs Utah State

AUSTIN, Nate																				
			Total		3-Point		F-Throws	,		Rebou	nds								Scori	ng
Season	gp-gs	min/avg	fg-fga	pct	fg-fga	pct	ft-fta	pct	off	def	tot	avg	pf	fo	ast	to	blk	stl	pts	
2011-12	1-0	11/11.0		1.000	0-0	.000	0-0	.000	1	2	3	3.0	1	0	0	1	1	0	2	2.0
TOTAL	1-0	11/11.0	1-1	1.000	0-0	.000	0-0	.000	1	2	3	3.0	1	0	0	1	1	0	2	2.0
							CUSICK,	Craig												
			Total	ĺ	3-Point		F-Throws	,		Rebou	nds							1	Scori	ng
Season	gp-gs	min/avg	fg-fga	pct	fg-fga	pct	ft-fta	pct	off	def	tot	avg	pf	fo	ast	to	blk	stl	pts	avg
2011-12	1-0	9/9.0	0-0	.000	0-0	.000	2-2	1.000	0	0	0	0.0	1	0	1	0	0	1	2	2.0
TOTAL	1-0	9/9.0	0-0	.000	0-0	.000	2-2	1.000	0	0	0	0.0	1	0	1	0	0	1	2	2.0
						D	AVIES, Bi	andor	1											
		1	Total	1	3-Point		F-Throws	,		Rebou	nds								Scori	ng
Season	gp-gs	min/avg	fg-fga	pct	fg-fga	pct	ft-fta	pct	off	def	tot	avg	pf	fo	ast	to	blk	stl	pts	avg
2009-10	1-0	7/7.0	0-1	.000	0-0	.000	0-0	.000	0	0	0	0.0	1	0	0	1	0	0	0	0.0
2010-11	1-0	1/1.0	0-0	.000	0-0	.000	0-0	.000	0	1	1	1.0	1	0	0	1	0	0	0	0.0
2011-12	1-1	24/24.0	4-10	.400	0-0	.000	5-9 5-0	.556	2	3 4	5 6	5.0	3 5	0	1 1	3 5	1	2	13	13.0
TOTAL	3-1	32/10.7	4-11	.364	0-0	.000	5-9	.556	2	4	О	2.0	Э	U	ı	Э	1	2	13	4.3
							HAWS,	Tyler												
		1	Total	1	3-Point	1	F-Throw	,		Rebo	unde	1							Sco	ring
Season	gp-gs	min/avg	fg-fga	pct	fg-fga	pct	ft-fta	pct	off		tot	avg	pf	fo	ast	to	blk	stl	l	-
2009-10	1-1	26/26.0	4-7	.571	0-1	.000	0-1	.000	2	1	3	3.0	2	0	0	1		1		8 8.0
TOTAL	1-1	26/26.0	4-7	.571	0-1	.000	0-1	.000	2	1	3	3.0	2	0	0	1		1		8.0
							SHARP,	Josh												
		1	Total		3-Point		F-Throws	,		Rebou	nds	1						1	Scori	na
Season	gp-gs	min/avg	fg-fga	pct	fg-fga	pct	ft-fta	pct	off	def	tot	avg	pf	fo	ast	to	blk	stl	pts	•
2011-12	1-0	15/15.0	1-4	.250	0-0	.000	0-0	.000	2	2	4	4.0	2	0	0	0	0	0	2	2.0
TOTAL	1-0	15/15.0	1-4	.250	0-0	.000	0-0	.000	2	2	4	4.0	2	0	0	0	0	0	2	2.0
						Z	YLSTRA,	Brock	(
			Total		3-Point		F-Throws	,		Rebou	nds								Scori	ng
Season	gp-gs	min/avg	fg-fga	pct	fg-fga	pct	ft-fta	pct	off	def	tot	avg	pf	fo	ast	to	blk	stl	pts	avg
2009-10	1-0	1/1.0	0-0	.000	0-0	.000	0-0	.000	0	0	0	0.0	0	0	0	0	0	0	0	0.0
2010-11	1-0	4/4.0	0-0	.000	0-0	.000	0-0	.000	0	1	1	1.0	0	0	0	0	0	0	0	0.0
2011-12 TOTAL	1-1 3-1	31/31.0 36/12.0	1-4 1-4	.250 .250	0-3 0-3	.000	0-0 0-0	.000	0	3 4	3 4	3.0 1.3	3 3	0	3 3	5 5	0	1	2	2.0 0.7
I O I / L	U -1	00/12.0	1-4	.200	0-0	.000	0-0	.000	U	7	_	1.0	J	J	J	J	U	'1	_	0.1

BYU BASKETBALL LAST SEASON AT UTAH STATE

Official Basketball Box Score -- Game Totals -- Final Statistics Brigham Young vs Utah State 11/11/11 7:05 p.m. at Dee Glen Smith Spectrum

Brigham Young 62 ● 0-1

			Total	3-Ptr	•	Reb	ooun	ds							
##	Player		FG-FGA	FG-FGA	FT-FTA	Off	Def	Tot	PF	TP	Α	TO	Blk	Stl	Min
00	DAVIES, Brandon	f	4-10	0-0	5-9	2	3	5	3	13	1	3	1	2	24
21	ROGERS, Stephen	f	3-7	0-4	1-2	0	0	0	5	7	3	1	1	1	29
34	HARTSOCK, Noah	f	8-13	0-1	2-2	1	4	5	3	18	4	3	1	2	36
01	ABOUO, Charles	g	4-6	3-5	5-7	3	3	6	4	16	3	3	0	0	36
13	ZYLSTRA, Brock	g	1-4	0-3	0-0	0	3	3	3	2	3	5	0	1	31
02	CUSICK, Craig		0-0	0-0	2-2	0	0	0	1	2	1	0	0	1	9
05	COLLINSWORTH, Chris		0-1	0-1	0-0	0	0	0	3	0	1	2	0	0	5
12	SHARP, Josh		1-4	0-0	0-0	2	2	4	2	2	0	0	0	0	15
24	HARRISON, Damarcus		0-1	0-0	0-0	0	0	0	1	0	0	1	0	0	4
33	AUSTIN, Nate		1-1	0-0	0-0	1	2	3	1	2	0	1	1	0	11
	Team					0	3	3				1			
	Totals		22-47	3-14	15-22	9	20	29	26	62	16	20	4	7	200

FG % 1st Half: 11-22 50.0% 2nd half: 11-25 44.0% Game: 22-47 46.8% 3FG % 1st Half: 2-8 25.0% 2nd half: 1-6 16.7% Game: 3-14 21.4% FT % 1st Half: 4-6 66.7% 2nd half: 11-16 68.8% Game: 15-22 68.2%

Deadball Rebounds 3

Utah State 69 ● 1-0

		Total	3-Ptr	Rebounds										
##	Player	FG-FGA	FG-FGA	FT-FTA	Off	Def	Tot	PF	TP	Α	TO	Blk	Stl	Min
21	Grim, Morgan f	2-4	0-0	4-6	2	2	4	4	8	0	2	2	0	26
22	Jardine, Brady f	5-11	0-0	2-4	2	6	8	2	12	0	3	0	0	35
00	Pane, Brockeith g	6-10	1-3	8-8	1	3	4	3	21	5	6	0	3	30
05	Thornton, Steven g	1-4	0-1	0-0	1	0	1	3	2	0	0	0	1	19
13	Medlin, Preston g	5-9	2-6	3-4	0	3	3	3	15	5	6	0	1	35
11	Thoseby, Adam	0-2	0-2	2-4	0	0	0	1	2	0	0	0	1	12
14	Farris, E.J.	0-0	0-0	0-0	0	1	1	1	0	0	0	0	0	4
15	Bruneel, Mitch	3-6	2-3	0-1	1	1	2	3	8	1	1	0	0	21
25	Stone, Jordan	0-0	0-0	1-2	1	1	2	0	1	0	0	0	0	3
34	Reed, Kyisean	0-2	0-0	0-0	2	3	5	1	0	0	0	1	0	15
	Team				1	0	1							
	Totals	22-48	5-15	20-29	11	20	31	21	69	11	18	3	6	200

FG % 1st Half: 10-21 47.6% 2nd half: 12-27 44.4% Game: 22-48 45.8% 3FG % 1st Half: 2-5 40.0% 2nd half: 3-10 30.0% Game: 5-15 33.3% FT % 1st Half: 8-12 66.7% 2nd half: 12-17 70.6% Game: 20-29 69.0%

Officials: Bobby McRoy <R>, Mike Eggers <U>, Sam Haddad <U>

Technical fouls: Brigham Young-None. Utah State-None.

Attendance: 10270

Score by periods	1st	2nd	Total
Brigham Young	28	34	62
Utah State	30	39	69

Last FG - BY 2nd-00:09, USU 2nd-00:35. Largest lead - BY by 4 2nd-11:03, USU by 11 2nd-04:06.

	In	Off	2nd	Fast	
Points	Paint	T/O	Chance	Break	Bench
BY	22	15	7	0	6
USU	20	21	9	0	11

Score tied - 10 times. Lead changed - 9 times. Deadball

Rebounds