

Kyle Chilton, BYU Athletic Communications | O: (801) 422-4909 | C: (801) 372-2080 | kyle\_chilton@byu.edu | facebook.com/byubasketball, @byubasketball

	В	/U 2012-13 S	CHEDUL	E
024	Wed	Cougar Tipoff (Ex)		84-70
026	Fri	SE Okla. State (Ex)	BYUtv	W, 103-57
N3	Sat	Findlay (Ex)	BYUtv	W, 90-61
N9	Fri	Tennessee State#	BYUtv	W, 81-66
N13	Tue	Georgia State#	BYUtv	W, 80-62
N16	Fri	vs. Florida State#	truTV	L, 70-88
N17	Sat	vs. Notre Dame#	truTV	L, 68-78
N21	Wed	UT-San Antonio	BYUtv	W, 81-62
N24	Sat	Cal State Northridge	BYUtv	W, 87-75
N28	Wed	vs. Montana^	BYUtv	W, 85-60
D1	Sat	at Iowa State	Cyclones.tv	L, 62-83
D8	Sat	Utah	BYUtv	W, 61-58
D15	Sat	at Weber State	BYUtv	W, 78-68
D18	Tue	Eastern New Mexico	BYUtv	W, 95-62
D21	Fri	at Baylor	ESPN2	L, 64-79
D27	Thu	Northern Arizona	BYUtv	W, 84-54
D29	Sat	vs. Virginia Tech^	ESPNU	W, 97-71
J3	Thu	Loyola Marymount*	BYUtv	W, 92-51
J5	Sat	at San Francisco*	BYUtv	W, 80-76
J10	Thu	Pepperdine*	BYUtv	W, 76-51
J12	Sat	at Santa Clara*	TWC/Root	W, 82-64
J16	Wed	Saint Mary's*	ESPNU	L, 69-70
J19	Sat	San Diego*	BYUtv	W, 74-57
J24	Thu	at Gonzaga*	ESPN2	L, 63-83
J26	Sat	at Portland*	ESPNU	W, 85-67
<u>J31</u>	Thu	at Pepperdine*	TWC/Root	W, 63-61
F2	Sat	Santa Clara*	BYUtv	7 p.m.
F7	Thu	at San Diego*	BYUtv	7 p.m.
F9	Sat	San Francisco*	BYUtv	7 p.m.
F16	Sat	Portland*	BYUtv	7 p.m.
F19	Tue	Utah State	BYUtv	7 p.m.
F21	Thu	at Saint Mary's*	ESPN2	8 p.m.
F28	Thu	Gonzaga*	ESPN2	9 p.m.
M2	Sat	at Loyola Marymount*	ESPNU	8 p.m.
M6-1	1 WCC	Championships E	SPNU/ESPN2/E	SPN

All times local to site

^ at EnergySolutions Arena

\* West Coast Conference game

# Acura Coaches vs. Cancer Classic



## SANTA CLARA (17-6, 5-3 WCC)

Head Coach ... .. Kerry Keating Alma Mater . . . . Seton Hall, 1993 Division I Career Record ... 91-95 (6th) Record at Santa Clara . . . . Same

### **GAME INFORMATION**

### SERIES INFORMATION



### BYU (17-6, 7-2 WCC) **COUGARS**

Head Coach.....Dave Rose
Alma Mater.....Houston, 1983
Division I Career Record . . . 202-60 (8th)
Record at BYU....Same

### **BYU STORYLINES**

- After going 6-2 in the first half of WCC play, BYU opened the second half with a 63-61 win at Pepperdine.
   The Cougars trailed by 11 at the half and as many as 12 in the second half. Tyler Haws had a game-high 21 points and Brandon Davies finished with a double-double, 20 points and 12 boards.
- Tyler Haws has scored 20-plus points in 15 games and Matt Carlino has scored in double figures in ninestraight games. Carlino's streak is a career best. Brandon Davies has 6 double-doubles this season.
- BYU has won seven straight against Santa Clara and is 3-0 against the Broncos under Dave Rose. The Cougars defeated Santa Clara 82-64 on the road on Jan. 12, 2013, behind 24 points from Tyler Haws. Brock Zylstra (15), Matt Carlino (13), Brandon Davies (13) and Anson Winder (10) also scored in double figures.

# BYU'S PROJECTED STARTING LINEUP #10 | Matt Carlino GP/GS |



Guard 6-2 | 175 | So. Scottsdale, Ariz. Bloomington South HS



#13 | Brock Zylstra Guard 6-6 | 210 | Sr. La Verne, Calif. Bonita HS



#3 | Tyler Haws Guard 6-5 | 200 | So. Alpine, Utah Lone Peak HS



#12 | Josh Sharp Forward 6-7 | 185 | So. Highland, Utah Lone Peak HS



#0 | Brandon Davies Forward 6-9 | 235 | Sr. Provo, Utah Provo HS

 GP/GS
 MPG
 Pts
 Reb
 Ast
 Stl
 FG%
 3PT%
 FT%

 23/19
 27.0
 10.6
 3.3
 4.4
 2.1
 .418
 .306
 .714

**Last Game:** Scored 12 points and added 5 rebounds, 4 assists and 3 steals at Pepperdine **Notes:** Has scored in double figures in nine-straight games — the longest streak of his career ... has totaled 3-plus steals 10 times this season, including 7 times in the last 9 games

GP/GS	MPG	Pts	Reb	Ast	Stl	FG%	3PT%	FT%
23/20	23.7	6.8	3.7	2.2	1.0	.415	.347	.731

**Last Game:** Had 2 rebounds and 1 assist at Pepperdine

**Notes:** Has collected 2-plus steals 8 times this season, including a season-high 4 against Florida State and 3 against NAU and Pepperdine

GP/GS	MPG	Pts	Reb	Ast	Stl	FG%	3PT%	FT%
23/23	33.3	20.5	4.8	2.1	1.3	.469	.400	.880

Last Game: Had 21 points, 2 rebounds and 3 assists at Pepperdine

Notes: Has scored 20-plus points 15 times and has led the team in scoring 12 times ... two-time WCC Player of the Week (Dec. 31, Jan. 14)

GP/GS	MPG	Pts	Reb	Ast	Stl	FG%	3PT%	FT%
23/20	21.0	4.9	4.5	0.7	0.4	.561	.333	.621

Last Game: Had 2 rebounds at Pepperdine

**Notes:** Has scored in double figures 3 times this season and has posted 5 or more rebounds 10 times

GP/GS	MPG	Pts	Reb	Ast	Blk	FG%	3PT%	FT%
23/23	27.0	18.0	7.6	2.3	1.2	.539	.273	.686

 $\textbf{Last Game:} \ Posted\ a\ double-double\ with\ 20\ points\ and\ 12\ rebounds\ at\ Pepperdine\ ...\ also\ had\ 3\ assists\ and\ 1\ steal$ 

**Notes:** Is averaging at least one of everything (points, rebounds, assists, blocks, steals) and has 6 double-doubles this season ... Dec. 17 WCC Player of the Week

C	OFF THE BENCH									
No.	. Name	Pos.	Ht.	Wt.	Yr.	Pts.	Reb.	Hometown (Previous School)	Notes	
1	Raul Delgado	G	6-2	195	Jr.	2.5	1.2	Chihuahua, Mexico (Western Neb. CC)	Did not play at Pepperdine	
2	Craig Cusick	G	6-2	185	Sr.	3.9	2.5	Orem, Utah (Utah)	Had 1 assist at Pepperdine	
5	Agustin Ambrosino	F	6-8	225	Jr.	2.5	1.8	Cordoba, Argentina (Salt Lake CC)	Played 2 minutes at Pepperdine	
20	Anson Winder	G	6-3	195	So.	2.3	1.2	Las Vegas, Nev. (Bishop Gorman HS)	Had 6 points, hit 2 of 3 from three and had 3 steals at Pepperdine	
23	Cory Calvert	G	6-3	185	Fr.	2.5	0.9	Parker, Colo. (Chaparral HS)	Played 5 minutes at Pepperdine	
30	Cooper Ainge	G	6-0	175	Fr.	_	_	Wellesley, Mass. (Wellesley HS)	Is redshirting in 2012-13	
33	Nate Austin	F	6-11	230	So.	3.9	4.6	Alpine, Utah (Lone Peak HS)	Had 4 points, 6 rebounds and 1 steal at Pepperdine	
42	lan Harward	С	6-11	215	Fr.	1.2	1.1	Orem, Utah (Orem HS)	Did not play at Pepperdine	
44	Bronson Kaufusi	F	6-7	260	Fr.	0.7	1.2	Provo, Utah (Timpview HS)	Had 3 rebounds and 1 assist in 5 minutes at Pepperdine	

### **SANTA CLARA**

Overall Series Record: BYU leads 18-5 BYU Record in Provo: 10-2 BYU Record at Santa Clara: 7-3 BYU Record at Neutral Sites: 1-0 BYU Record Under Dave Rose: 3-0

### Last 10 games vs. Santa Clara

12-22-70	at Santa Clara*	68-67	W
12-1-72	Santa Clara	84-73	W
12-2-72	Santa Clara	64-66	L
12-30-86	at Santa Clara#	77-66	W
12-30-94	vs. Santa Clara+	76-55	W
12-30-03	at Santa Clara#	68-66	W
12-31-04	Santa Clara	87-74	W
1-14-12	Santa Clara	95-78	W
2-18-12	at Santa Clara	82-67	W
1-12-13	at Santa Clara	82-64	W
*Rainbow	Classic +Cable Ca	r Classic.	San Jose

\*Rainbow Classic +Cable Car Classic, San Jose #Cable Car Classic in Santa Clara

### Santa Clara's projected starting lineup

No.	Name	Ht.	Pos.	Ppg	Rpg
0	Evan Roquemore	6-3	G	12.7	3.3
21	Kevin Foster	6-2	G	19.0	2.6
42	Raymond Cowels III	6-4	G	9.7	4.4
15	Marc Trasolini	6-9	F	15.8	8.4
44	Yannick Atanga	6-8	F	2.7	5.7

### Santa Clara's last game

W, 70-46 vs. Portland, 1/31/13

BYU	CATEGORY	SCU
17-6, 6-2	W-L	17-6, 5-3
8-2	Last 10	6-4
3-2	Last 5	5-0
77.3	PPG	76.6
67.2	Opp PPG	65.2
+10.0	Margin	+11.4
.457	FG%	.449
.417	FG% Def	.410
.336	3FG%	.374
5.9	3FG/Game	8.7
.322	Opp 3FG%	.361
.727	FT%	.729
39.4	RPG	36.1
35.1	Opp RPG	32.8
+4.3	Margin	+3.3
16.3	Assist/Game	16.2
12.4	TO/Game	12.4
15.0	Opp TO/Game	16.0
+2.6	Margin	+3.6
9.0	Steals/Game	8.0
2.9	Blocks/Game	5.2

### **BY THE NUMBERS**

Dave Rose and the Cougars have the second-longest current streak of consecutive 25-win campaigns in the country at six (2006-07 to 2011-12). Only Bill Self and Kansas, owners of seven-consecutive 25-win seasons (2005-06 to 2011-12), have a longer current streak. BYU has also advanced to the NCAA Tournament for six-straight seasons.

Brandon Davies picked up where he left off last season, taking 17 charges through 23 games, including a season high of three vs. Tennessee State. He has now taken 48 charges since the beginning of last season. Nate Austin has taken seven charges this season after drawing 29 offensive fouls lasts season.

Brandon Davies has six double-doubles this season, with 22 points and 10 rebounds vs. UTSA, 21 and 10 vs. Montana, 26 and 17 at Baylor, 27 and 10 vs. Northern Arizona, 20 and 10 at Portland and 20 and 12 at Pepperdine. He now has 19 career double-doubles, including nine last season.

The number of points Tyler Haws scored against Virginia Tech, a career high and the second-most scored by an individual in the NCAA Division I this season. The 42 points are also a BYU sophomore record and tied for the eighth most in program history. Haws also broke the family record of 40 set by his father Marty Haws in 1989.

Dave Rose (2005 to present) is second all-time in BYU basketball history with 202 career victories, behind only the great Stan Watts, who coached the Cougars to 371 wins from 1949 to 1972 and was inducted into the Naismith Memorial Basketball Hall of Fame in 1986.

### HAWS NAMED WCC PLAYER OF THE WEEK - JAN. 14, 2013

Tyler Haws was named the WCC Player of the Week after leading BYU to wins over Pepperdine at home and at Santa Clara last week while averaging 24.0 points and shooting .643 from the field, .400 from three and .909 from the free throw line. In addition to his stellar scoring and shooting numbers, Haws collected 3.5 rebounds and came away with 2.5 steals per game.

### HAWS NAMED WCC, SI.COM, NBC SPORTS PLAYER OF THE WEEK - DEC. 31, 2012

Tyler Haws was named player of the week by the WCC, Sl.com and NBC Sports after leading BYU to wins over Northern Arizona and Virginia Tech. Haws averaged 28.5 points, 3.5 rebounds, 2.5 assists and 2.0 steals.

### DAVIES NAMED WCC PLAYER OF THE WEEK - DEC. 17, 2012

The WCC named Brandon Davies the Men's Basketball Player of the Week for his career-high 33 points and added eight rebounds and one block in BYU's 78-68 victory at Weber State.

### BYU BASKETBALL ON KSL NEWSRADIO, 102.7 FM AND 1160 AM; SIRIUSXM 143

The "Voice of the Cougars" is KSL's Greg Wrubell, in his 17th season as the play-by-play broadcaster for BYU Basketball. Joining Wrubell on the broadcasts is former Cougar letterman Mark Durrant, in his 16th year as game analyst. All game broadcasts start one hour prior to tipoff with "Cougar Pregame Live."

### Other Ways to Listen

Fans can listen to the radio broadcasts via ksl.com and byuradio.org, and via the KSL and KSLGameCenter apps for iPhone and Android. Those in the Marriott Center can listen to home game broadcasts by tuning their portable radios to KSL's delay-free and static-free in-arena translator at 1100 AM.

### Network Affiliates

KMGR 95.9 FM - Manti, Utah KSUB 590 AM - Cedar City, UT KDXU 890 AM - St. George, Utah KTHK 105.5 FM - Idaho Falls, Idaho

### "BYU Basketball with Head Coach Dave Rose" on KSL Newsradio/BYU Radio

Dave Rose's weekly radio show is broadcast live from Legends Grille on the BYU campus, Tuesdays from 7 to 8 p.m. MST. The show will feature appearances by BYU players and coaches, and a question-and-answer segment with Coach Rose.

### "BYU Basketball with Head Coach Dave Rose" on KSL 5 TV

Dave Rose's weekly television show airs Sunday evenings at 11:05 p.m. MST. The show will include game recaps and previews, and an "X's and O's" segment with Coach Rose.

### LAST TIME OUT - DAVIES' DOUBLE-DOUBLE PROPELS COMEBACK VICTORY

MALIBU, Calif. – Brandon Davies recorded his sixth double-double of the season with 20 points and 12 rebounds to lead BYU men's basketball to a 63-61 comeback win over Pepperdine. Sophomore Tyler Haws added 21 points on 3 for 6 shooting from downtown while Matt Carlino chipped in 12 points, five rebounds, four assists and three steals. Davies also added three assists to go along with his double-double.

Pepperdine (10-11, 2-6 WCC) held the lead for nearly 28 minutes — from the 14:00 mark in the first half to the 6:24 mark in the second and briefly in the final minutes — but BYU (17-6, 7-2 WCC) rallied, outscoring its opponent 43-30 in the second half to claim the victory. BYU trailed 31-20 and shot just 31.3 gercent in the first half but Carlino got BYU off to a better start in the second, scoring a layup on the team's first possession. He then hit three free throws to get BYU within single digits at 34-25. The three points from the charity stripe started a 19-8 run for the Cougars, highlighted by four-straight 3-pointers from Anson Winder and Haws.

Winder's first trey cut the Waves' lead back to single digits at 38-30. The sophomore from Las Vegas then stripped the ball from a Pepperdine player which led to a 3-pointer from Haws. With just under 14 minutes left in the game, Haws scored again from behind the arc to bring BYU within two at 38-36.

Winder hit his second from downtown before Austin drew a foul with 11:19 left in the game. The 6-foot-11 forward converted both free throws to cut the Pepperdine lead to just one point, 42-41. After another Davies field goal, Austin drew his second charge of the game to give BYU an additional possession with 9:52 to go. The Cougars took advantage of the turnover as Davies laid the ball off the glass for two more to tie it at 45 with 9:36 remaining. The Cougars and Waves exchanged buckets before BYU took its first lead of the half at 49-47 on a Haws mid-range jumper with 6:24 to play. A Stacy Davis free throw pulled Pepperdine within one but Haws went on a 5-2 run of his own, driving the lane for a layup and converting a 3-pointer with 4:36 left to give BYU its biggest lead of the night, 54-50.

Davies pushed the lead back to four at 56-52 after a layup with 3:59 remaining but Pepperdine responded with a 4-0 run to tie the game. Haws hit a clutch jumper at the 1:53 mark to break the tie before Pepperdine's Jordan Baker hit a deep trey with the shot clock winding down and 1:12 remaining in the game to regain the lead at 59-58.

On the next possession Carlino drew a foul and drilled a pair of free throws. BYU forced a miss by Baker and Nate Austin came up with the rebound with 49 seconds to go. BYU's last possession ended with Carlino hitting a fade-away 3-pointer at the end of the shot clock to push the lead back to four at 63-59 with 12.9 seconds to go. Pepperdine drew a foul on a three with 1.3 seconds to go and Baker hit the first two before intentionally missing the third. A tip at the buzzer fell short and the Cougars claimed the win.

Davies scored the first four points of the game for the Cougars and a jumper by Haws gave the Cougars an 8-7 advantage at the 14:26 mark, BYU's only lead of the first half. After a 6-0 run by Pepperdine, Haws hit a jumper and Brock Zylstra dished a no-look pass to Davies on the baseline who pump-faked, got his defender in the air and finished strong with a one-handed dunk to bring the Cougars within one at 13-12.

With BYU mired in a three-minute scoring drought, Nate Austin forced a turnover as he took a charge to give BYU the ball. Davies then put on a series of low-post moves and found the bottom of the net with 8:24 to go in the half and the Cougars trailing 19-14. With four minutes to go until the break, freshman Bronson Kaufusi found Haws coming off a screen for a deep field goal to end a 6-2 run by Pepperdine, bringing the score to 25-18 in favor of the home team. Davies got the last two points in the half for the Cougars as he converted a left-handed layup with just over a minute left. The 6-foot-9 senior had 12 points in the first half alone. BYU went into the locker room down 31-20 with Haws and Davies combining for 18 of BYU's 20 points up to that point.

BYU BASKETBALL NOTES

### **QUICK FACTS**

### **University Information**

Location: Provo, Utah 84602 Elevation: 4,553 feet Enrollment: 32,955 (Daytime) Founded: October 15, 1875

Owned: The Church of Jesus Christ of Latter-day Saints

Nickname: Cougars Mascot: Cosmo Colors: Blue and White

Arena (capacity): Marriott Center (20,900) Conference: West Coast Conference President: Cecil O. Samuelson (Utah, 1966) Athletic Director: Tom Holmoe (BYU, 1983) Athletic Website: BYUcougars.com Tickets: (801) 422-BYU1 or (800) 322-BYU1

### 2012-13 Preview

Lettermen Returning/Lost: 8/6

Newcomers: 4

Returning Redshirt Freshmen: 1 Starters Returning/Lost: 4/2\*

Returning Points: 56.9% (1,552 of 2,727 points)
Returning Rebounds: 66.1% (890 of 1,347 rebounds)
Returning Assists: 69.1% (414 of 599 assists)
Returning Blocks: 53.2% (82 of 154 blocks)
Returning Minutes: 63.4% (4,439 of 7,000 minutes)
\*Includes Tyler Haws, who started as a freshman

### 2011-12 Review

Overall Record: 26-9

Conference Record/Finish: 12-4 (3rd)

2012 Postseason: (1-1) Lost, NCAA Second Round (Louisville) vs. Marquette, 68-88 2012 Final National Ranking: NR/NR

### **BYU Coaching Staff**

Head Coach: Dave Rose

Alma Mater (year): Houston (1983)

Record at School (years): 202-60 (8th year) Career Division I Record (years): same

Basketball Office Fax: (801) 422-5965 Assistant Coaches (Alma Mater, year)

Terry Nashif (BYU, 2005) Tim LaComb (Utah, 2006) Mark Pope (Kentucky, 1996)

Dir. of Basketball Operations: Mike Hall (BYU, 2005) Coord. of Player Development: Garrett Faucette (BYU, 2008)

### **BYU History**

First Year of Basketball: 1903

Overall All-Time Record: 1683-1020 (.622)

Winning Seasons: 85 (last 2012)

Regular Season Conf. Championships: 29 (last 2011)

Postseason Appearances (record): 37 (26-37) Total NCAA Appearances (record): 27 (15-29)

Last NCAA Appearance: 2012

First Round: W vs. No. 14 seed Iona, 78-72 Second Round: L vs. No. 3 seed Marquette, 68-88

Total NIT Appearances (Record): 10 (12-8)

Last NIT Appearance: 2006 Result: (0-1) lost at Houston, 77-67

MOST POINTS IN	A GAME.	_ 2012_1	SNCAA

Name	Opponent	Date	Pts
Travis Bader, Oakland	IUPUI	1/24/13	47
Tyler Haws, BYU	Virginia Tech	12/29/12	42
Preston Blackman, Savannah St.	Morgan St.	1/14/13	41
Andre Hollins, Minnesota	Memphis	11/23/12	41
Trevis Simpson, UNC Greensboro	Chattanooga	1/27/13	41
Corey Hawkins, UC Davis	Hawaii	1/19/13	40
Matt Hunter, Central Conn. St.	Indiana	12/8/12	40
Lamont Jones, Iona	Quinnipiac	11/16/12	40
Elston Turner, Texas A&M	Kentucky	1/12/13	40

### 2012-13 STORYLINES AND NOTES

### Player and team notes

- Dave Rose earned his 200th career victory with a 74-57 win over San Diego on Jan. 19, 2013. Stan Watts is
  the only other coach in BYU history with 200-plus wins. Watts won his 200th game during his 12th season at
  the helm on Feb. 2, 1961 at New Mexico. It was his 329th career game (Watts' career record was 371-254 in
  23 seasons). Rose is in his eighth season and earned win number 200 in his 259th game.
- Prior to the game at Gonzaga, Tyler Haws had scored 20-plus points in seven-consecutive games, the longest such streak in his career. He opened the year with six-straight 20-point games and has 15 20-point games this season.
- Matt Carlino has scored in double figures in nine-straight games (all WCC games), a career-best streak.
   During that stretch he is averaging 15.9 points, 4.0 rebounds, 5.1 assists and 3.1 steals while shooting .444 from the field and .386 from three. His assist to turnover ratio during that time is 2.3 to 1.
- BYU has completed four comebacks after trailing at the half this season. The Cougars trailed Utah and San Francisco by nine at the half and won 61-58 and 80-76. BYU trailed Pepperdine by five at the half at home and came back to win 76-51. The Cougars trailed at Pepperdine 31-20 but bounced back in the second half to win 63-61.
- BYU played its best defensive game of the season at home against LMU, limiting the Lions to 51 points and 30.8 percent shooting — both season bests for the Cougars. The first half was BYU's best defensive half as the Cougars limited LMU to 20 points and 23.5 percent shooting. BYU's 57 second half points are the most scored by the Cougars in a half all season, one more than the 56 scored against Virginia Tech in the first half.
- Tyler Haws hit 10 of 10 from the free throw line vs. Weber State, his third game this season shooting 100 percent from the line while attempting at least 10 free throws. Haws has four such games in his career, tied for the most in BYU history with Jimmer Fredette. Haws is tied with Russell Larson (1993-94) and Roberts (1994-95) for most perfect days from the line (minimum of 10 attempts) in a season with three. Danny Ainge, Lee Cummard, Larson and Roberts are tied for second on the career list with three.

### Haws's big day

On Dec. 29, Tyler Haws scored a career-high 42 points against Virginia Tech as he hit 14 of 25 from the field, 6 of 8 from three and 8 of 9 from the free throw line. See below for some of the records Haws set in his breakout game:

- Most points scored by a BYU sophomore
- Tied for eighth-most points scored by an individual in BYU history
- Most points scored by a BYU player not named Jimmer Fredette since 1961 (Bob Skousen, 47 vs. UCLA)
- Gives BYU a father-son duo in the 40-point club (Haws's father Marty scored 40 vs. Siena in 1989)

### Haws the closer

Tyler Haws has played some of his best basketball in the final five minutes of games this season. Against Cal State Northridge, BYU trailed 74-73 with less than four minutes remaining. Haws hit a jumper with 3:44 to go to give BYU the lead and had 10 of the Cougars' final 14 points to help secure the 87-75 win. Against Utah, BYU trailed 58-56 before Haws completed a three-point play with 2:47 to go. He added two free throws with 16 seconds remaining to secure the 61-58 win. After struggling from the field the first 35 minutes at Weber State, Haws scored nine points in the last five minutes on 3 of 3 shooting from the field and 2 of 2 from the free throw line. Against Saint Mary's he scored six points in the final five minutes, including four in the last 41 seconds. For the season, Haws is 23 of 33 from the field, 5 of 6 from three and 17 of 19 from the free throw line in the last five minutes of games.

### Fast start for Tyler Haws

Tyler Haws opened 2012-13 with six-straight 20-point games, the second best such streak in program history. Only Devin Durrant started a season with more consecutive 20-point games, seven in 1983-84. Danny Ainge, Kresimir Cosic and Michael Smith started seasons with five-straight 20-point games.

### Davies does it all

Brandon Davies has stuffed the stat sheet this season, averaging 18.0 points, 7.6 rebounds, 2.3 assists, 1.2 blocks and 1.4 steals in 23 games. Last season he became the second Cougar in program history to average at least one of everything (points, rebounds, assists, steals and blocks). Russell Larson is the only other BYU player to produce a 'one of everything' season and did so twice, in 1993-94 and 1994-95 (blocks and steals were not tracked until the 1977-78 season).

### Dave Rose

BYU head coach Dave Rose has led BYU to its most successful eight-year run since taking over in 2005. His career record of 202-60 ranks him second in BYU history in total victories and first in winning percentage (.771). Rose has been named conference coach of the year three times, district coach of the year twice and has guided the Cougars to four conference titles, six NCAA Tournament appearances and six 25-win seasons. In 2010 he led BYU to its first NCAA Tournament win in 17 years and the Cougars have also won at least one tournament game in the two seasons since, including a trip to the Sweet 16 in 2011.

### Rose among the nation's best

	noce unlong the nation of boot											
Da	Dave Rose is fifth in career winning percentage among active NCAA Division I head coaches (as of 1/28/13).											
	Coach	Yrs.	W	L	Pct.	Coach	Yrs.	W	L	Pct.		
1	Roy Williams, UNC	25	688	175	.797	6 John Calipari, Kentucky	21	518	158	.766		
2	Mark Few, Gonzaga	14	361	92	.797	7 Mike Krzyzewski, Duke	38	944	293	.763		
3	Brad Stevens, Butler	6	156	43	.784	8 Jamie Dixon, Pittsburgh	10	255	81	.759		
4	Thad Matta, Ohio State	13	338	100	.772	9 Bo Ryan, Wisconsin	29	655	210	.757		
5	Dave Rose, BYU	8	201	60	.770	10 Bill Self, Kansas	20	494	159	.757		

### **HONORS CANDIDATES**

### **Brandon Davies • All-Conference Candidate**

- Has scored in double figures 21 times and shot .500 or better in 13 of 22 games
- Had consecutive double-doubles with 20 and 11 at Portland and 20 and 12 at Pepperdine
- Posted 27 points and 10 rebounds vs. Northern Arizona for his fourth double-double of the season
- Had 33 points on 14 of 17 shooting at Weber State and added 8 boards
- At Baylor had 26 points and a season-high 17 rebounds
- Totaled 21 points, 10 boards, 6 assists, 2 blocks and 4 steals vs. Montana
- Registered a double-double with 22 points and 10 rebounds vs. UTSA and added 3 assists and a block
- Had 19 points, 5 rebounds and 2 blocks vs. Florida State
- Posted 28 points, 9 boards, 3 assists, 3 blocks and 2 steals vs. Georgia State
- Earned a spot on the Wooden Award Preseason Top 50 and the Lute Olson Award Preseason All-America team
- Named preseason All-WCC by the league's coaches

### Tyler Haws • All-WCC Candidate

- Has scored 20-plus points in 15 of 23 games and double figures in 21 of 23 games
- Scored a career-high 42 points vs. Virginia Tech, the most scored in NCAA Division I this season
- Had 24 points on 8 of 14 shooting from the field and 7 of 7 from the free throw line against Pepperdine
- Had 24 points on 10 of 14 shooting and added 5 rebounds and 3 steals at Santa Clara
- Totaled 23 points and 7 boards vs. Saint Mary's
- Had 23 points, 6 rebounds and 3 assists at Weber State
- Scored a career-best 32 points vs. CSUN
- Scored 20 points and added 6 rebounds and 3 assists vs. UTSA
- Had 21 points, 8 rebounds, 4 assists and 2 steals vs. Notre Dame and earned a spot on the Acura CVC Classic All-Tournament Team
- Posted season highs of 23 points, nine rebounds, five assists (tied a season high), 3 steals and 1 block vs. Florida State
- Had 22 points, 7 rebounds, 5 assists and 2 steals vs. Georgia State
- Totaled 22 points and 4 boards and hit 8 of 9 free throws in season opener vs. Tennessee State

### Matt Carlino • All-WCC Candidate

- Scored 20-plus points in consecutive games for the first time in his career (vs. LMU and at San Francisco)
- In league games is averaging 15.9 points, 4.0 rebounds, 5.1 assists and 3.1 steals per game
- Has posted 3-plus steals in 7 of 9 games
- At Santa Clara had 13 points, 8 assists, 5 rebounds and 3 steals
- Had 12 points, 5 rebounds, 4 assists and 3 steals at Pepperdine
- Totaled 13 points, 4 assists, 4 rebounds and 2 steals vs. Pepperdine
- At San Francisco scored a season-high 22 points and added 7 rebounds, 4 assists and 5 steals
- Had 21 points, 5 rebounds, 5 assists and 4 steals in the WCC opener vs. LMU
- Against Utah had 19 points, hit 5 3-pointers and added 5 assists and 3 steals

2012-13 BYU STARTING LINEUPS										
Opponent	(1)	(2)	(3)	(4)	(5)					
Tennessee State	Carlino	Zylstra	Haws	Sharp	Davies					
Georgia State	Carlino	Zylstra	Haws	Sharp	Davies					
vs. Florida State	Carlino	Zylstra	Haws	Sharp	Davies					
vs. Notre Dame	Carlino	Zylstra	Haws	Sharp	Davies					
UTSA	Carlino	Zylstra	Haws	Sharp	Davies					
Cal State Northridge	Cusick	Zylstra	Haws	Ambrosino	Davies					
vs. Montana	Cusick	Zylstra	Haws	Sharp	Davies					
at Iowa State	Cusick	Zylstra	Haws	Sharp	Davies					
Utah	Cusick	Zylstra	Haws	Sharp	Davies					
at Weber State	Carlino	Cusick	Haws	Sharp	Davies					
Eastern New Mexico	Carlino	Cusick	Haws	Austin	Davies					
at Baylor	Carlino	Cusick	Haws	Austin	Davies					
Northern Arizona	Carlino	Zylstra	Haws	Sharp	Davies					
vs. Virginia Tech	Carlino	Zylstra	Haws	Sharp	Davies					
Loyola Marymount	Carlino	Zylstra	Haws	Sharp	Davies					
at San Francisco	Carlino	Zylstra	Haws	Sharp	Davies					
Pepperdine	Carlino	Zylstra	Haws	Sharp	Davies					
at Santa Clara	Carlino	Zylstra	Haws	Sharp	Davies					
Saint Mary's	Carlino	Zylstra	Haws	Sharp	Davies					
San Diego	Carlino	Zylstra	Haws	Sharp	Davies					
at Gonzaga	Carlino	Zylstra	Haws	Sharp	Davies					
at Portland	Carlino	Zylstra	Haws	Sharp	Davies					
at Pepperdine	Carlino	Zylstra	Haws	Sharp	Davies					
Santa Clara										
at San Diego										
San Francisco										
Portland										
Utah State										
at Saint Mary's										
Gonzaga										
at Loyola Marymount										
Won-Loss Records	(1)	(2)	(3)	(4)	(5)					
12-4	Carlino	Zylstra	Haws	Sharp	Davies					
2-1	Cusick	Zylstra	Haws	Sharp	Davies					
1-1	Carlino	Cusick	Haws	Austin	Davies					
1-0	Carlino	Cusick	Haws	Sharp	Davies					
1-0	Cusick	Zylstra	Haws	Ambrosino	Davies					

<b>GAMES PLAYED</b>		
	2012-13	Career
Brandon Davies	23 (17-6)	122 (100-22)
Brock Zylstra	23 (17-6)	106 (84-22)
Tyler Haws	23 (17-6)	58 (47-11)
Craig Cusick	23 (17-6)	58 (43-15)
Nate Austin	23 (17-6)	58 (43-15)
Anson Winder	19 (14-5)	53 (40-13)
Josh Sharp	23 (17-6)	51 (37-14)
Matt Carlino	23 (17-6)	48 (35-13)
Agustin Ambrosino	21 (15-6)	same
Raul Delgado	18 (14-4)	same
Cory Calvert	16 (12-4)	same
lan Harward	18 (14-4)	same
Bronson Kaufusi	7 (6-1)	same

<b>GAMES STARTE</b>	D	
	2012-13	Career
Brandon Davies	23 (17-6)	85 (67-18)
Tyler Haws	23 (17-6)	56 (45-11)
Brock Zylstra	20 (15-5)	48 (35-13)
Matt Carlino	19 (14-5)	43 (32-11)
Anson Winder	0 (0-0)	15 (12-3)
Craig Cusick	7 (5-2)	10 (7-3)
Josh Sharp	20 (15-5)	same
Nate Austin	2 (1-1)	3 (2-1)
Agustin Ambrosino	1 (1-0)	same

Streak	12-13	Overall
Current won/loss streak	2 wins	same
At home	1 win	same
On the road	2 wins	same
On a neutral floor	2 wins	same
At home vs. Nonconference	7 wins	10 wins
At home vs. WCC	1 win	same
On the road vs. Nonconference	1 loss	same
On the road vs. WCC	2 wins	same
On a neutral floor vs. Nonconference	2 wins	same
On a neutral floor vs. WCC	_	1 loss
At regular season tournament	2 losses	same
At WCC Tournament	_	1 loss
NCAA Tournament	_	1 loss
At NIT	_	2 losses
Games with a 3-point make	23	533

<b>LEADS AND DEFICIT</b>	S, BYU'S BIGGEST
halftime lead	25 (twice, last vs. VT, 12/29/12)
halftime lead lost in defeat	7 (34-27 vs. SMC, 1/16/13)
halftime deficit	19 (21-40 at Gonzaga, 1/24/13)
halftime deficit erased in victory	11 (20-31 at Pepperdine, 1/31/13)
overall lead	44 (92-48 vs. LMU, 1/3/13)
margin of victory	41 (92-51 vs. LMU, 1/3/13)
margin of defeat	21 (62-83 at Iowa State, 12/1/12)
lead lost in defeat	16 (20-4 vs. SMC, 1/16/13)
overall deficit	27 (50-77 vs. Florida St., 11/16/12)
deficit overcome in victory	12 (19-31 vs. Utah, 12/8/12) 12 (32-44 at USF, 1/5/13) 12 (22-34 at Pepperdine, 1/31/13)

BYU BASKETBALL NOTES

	ER AND S				4007.00	77.61	005	E M	1000.00	00	00 44	44.5 (8)	4070	00	
AREER oints				24. Danny Bower 25. Travis Hansen	1997-99 2000-03	77-211 76-206		5. Marty Haws	1986-90 1	23 50	)2 4.1	14. Fred Roberts  15. Brandon Day	1978-82	20 <b>19</b>	
ame	Years	GP	Points	Matt Carlino		67-200		Blocks				16. Greg Kite	1979-83	18	
Jimmer Fredette	2007-11	139	2599	Tyler Haws	09-10, 12-13			Name	Years	GP	Blocks	16. Steve Kramer	1963-66	18	
Danny Ainge	1977-81	118	2467	•	,			1. Greg Kite	1979-83	112	208	18. Trent Plaisted	2004-08	17	
Michael Smith	83-84, 86-89	122	2319	Rebounds				<ol><li>Shawn Bradley</li></ol>	1990-91	34	177	18. Ken Roberts	90-91, 93-96	17	
Devin Durrant	78-80, 82-84	117	2285	Name	Years		ebounds	2. Noah Hartsock	2008-11	129	177	20. Jim Eakins	1965-68	16	
Russell Larson	1991-95	129	1885	Michael Smith     Krasimir Cosis	83-84, 86-89	122 79	922 919	4. Russell Larson	1991-95	100	166	20. Tom Gneiting	1984-87	16	
Fred Roberts Jeff Chatman	1978-82 1984-88	119 122	1841 1824	Kresimir Cosic     Alan Taylor	1970-73 1976-80	79 110	919	<ol> <li>Alan Taylor</li> <li>Brandon David</li> </ol>	1976-80 es <b>2009-13</b>	110 <b>122</b>	119 <b>116</b>	SEASON			
Mekeli Wesley	1997-01	115	1740	4. Greg Kite	1979-83	112	847	7. Jeff Chatman	1984-88	122	107	Points Per Gam	e		
Mark Bigelow	98-99, 01-04	120	1715	5. Fred Roberts	1978-82	119	838	7. Trent Plaisted	2004-08	103	107	Name	Season GF	Points	s Avo
. Ken Roberts	90-91, 93-96	126	1652	6. Steve Trumbo	1978-82	116	835	9. Lee Cummard	2005-09	131	106	1. Jimmer Fredette	2010-11 37		
. Lee Cummard	2005-09	131	1569	7. Russell Larson	1991-95	129	821					2. Devin Durrant	1983-84 31		
2. Jonathan Tavernari	2006-10	132	1519	8. John Benson	1954-57	78	803	Steals				3. Michael Smith	1988-89 29	765	26.4
3. Kresimir Cosic	1970-73	79	1513	<ol><li>Mark Handy</li></ol>	1973-77	96	801	Name	Years	GP	Steals	<ol><li>Danny Ainge</li></ol>	1980-81 32		
4. Brandon Davie		122	1457	10. Bruce Burton	1960-63	78	776	Jackson Emery	05-06, 08-11	133	249	5. Dick Nemelka	1965-66 25		
Jay Cheesman	1973-77	103	1408	11. Ken Roberts	90-91, 93-96	126	753 <b>700</b>	2. Danny Ainge	1977-81	118	195	6. Devin Durrant	1982-83 29		
i. Roland Minson	1948-51	106	1407	12. Brandon Davi		122	<b>728</b> 721	3. Marty Haws	1986-90	123 139	182	7. Kresimir Cosic	1971-72 26 2009-10 34		22. 22.
. Andy Toolson . Trent Plaisted	84-85, 87-90 2004-08	117 103	1388 1372	<ol> <li>Herschel Pederser</li> <li>Jay Cheesman</li> </ol>	n 1953-56 1973-77	73 103	712	<ol> <li>Jimmer Fredette</li> <li>Jonathan Tavernari</li> </ol>	2007-11 2006-10	132	167 165	Jimmer Fredette     Timo Saarelainen	2009-10 34 1984-85 29		
. Joe Nelson	1947-50	89	1360	15. Jeff Chatman	1984-88	122	696	6. Scott Sinek	1981-85	115	140	10. John Fairchild	1964-65 28		
. Marty Haws	1986-90	123	1337	16. Lee Cummard	2005-09	131	686	7. Nathan Call	86-88, 90-92	129	138	11. Michael Smith	1987-88 32		
. Dick Nemelka	1963-66	78	1299	16. Trent Plaisted	2004-08	103	686	8. Russell Larson	1991-95	129	131	12. Danny Ainge	1977-78 30		
. Alan Taylor	1976-80	110	1284	18. John Fairchild	1963-65	53	678	9. Lee Cummard	2005-09	131	129	13. Tyler Haws	2012-13 23		
3. Jackson Emery	05-06, 08-11	133	1235	19. Nick Mateljan	1951-54	77	673	10. Matt Montague	96-97, 99-02	122	124	14. John Fairchild	1963-64 25		20.
. Doug Richards	1971-74	78	1218	20. Jonathan Tavernar		132	660	11. Randy Reid	1992-96	125	118	<ol><li>Doug Richards</li></ol>	1973-74 26	527	20.
Gary Trost	87-88, 90-93	114	1205	21. Kari Liimo	1966-69	76	655	12. Mark Bigelow	98-99, 01-04	120	116				
Eldon Brinley	1927-31		1195	22. Devin Durrant	78-80, 82-84	117	643	12. Brandon Davi		122	116	Steals Per Gam			
. Noah Hartsock	2008-12	134	1191	23. Mekeli Wesley	1997-01	115	617	14. Ken Roberts	90-91, 93-96	126	104	Name	Season GF		
. Joe Richey . Randy Reid	1950-53 1992-96	89 125	1177 1170	Offensive Rebou	ınde			<ol> <li>Justin Weidauer</li> <li>Terrell Lyday</li> </ol>	91-92, 95-98 1999-01	85 66	102 99	Jackson Emery     Jackson Emery	2010-11 37 2009-10 35		2.7 2.6
Kari Liimo	1966-69	76	1156	Name	Years	GP	Off Reb	17. Mekeli Wesley	1999-01	115	99 97	Jackson Emery     Marty Haws	1989-90 30		2.0
Elwood Romney	1929-33	_	1150	1. Ken Roberts	90-91, 93-96	126	268	18. Robbie Reid	1993-95	64	94	4. Matt Carlino	2012-13 23		2.0
Doug Howard	1967-70	79	1143	2. Russell Larson	1991-95	129	245	19. Scott Runia	1976-80	110	92	5. Danny Ainge	1977-78 30		2.0
Travis Hansen	2000-03	86	1137	3. Trent Plaisted	2004-08	103	231	20. Mike Hall	2003-05	60	89	6. Robbie Reid	1994-95 32		1.9
Steve Schreiner	1988-91	93	1128	4. Brandon Davie		122	218	21. Rafael Araujo	2002-04	62	88	7. Terrell Lyday	1999-00 33		1.8
Mel Hutchins	47-48, 49-51	95	1123	5. Gary Trost	87-88, 90-93	114	210	22. Mark Durrant	89-90, 92-95	128	87	8. Danny Ainge	1978-79 27	46	1.7
John Fairchild	1963-65	53	1109	6. Lee Cummard	2005-09	131	202	23. Jimmy Balderson	01-02, 04-07	115	85	9. Marty Haws	1988-89 29	48	1.6
Gary Earnest	1958-61	77	1108	<ol><li>Keena Young</li></ol>	2004-07	188	201	24. Brian Taylor	82-84, 86-88	118	84	<ol><li>Brett Applegate</li></ol>	1983-84 31	51	1.4
. Terrell Lyday	1999-01	66	1105					24. Andy Toolson	84-85, 87-90	117	84				
. Mark Handy	1973-77	96	1098	Assists	V	an.		24. Matt Carlino		48	84	Blocks Per Gan		. Dii-	
. Bruce Burton	1960-63	78	1089	Name	Years		Assists	27. Marty Perry	1982-85	85	83	Name	Season GF		
. Keena Young . Scott Runia	2004-07 1976-80	88 110	1068 1051	Matt Montague     Depriv Ainge	96-97, 99-02 1977-81	122 118	570 539	28. Bob Capener 28. Jeff Chatman	81-83, 85-87 1984-88	97 122	82 82	Shawn Bradley     Grad Kita	1990-91 34 1982-83 29		5.2 2.7
. Bernie Fryer	1970-00	55	1031	Danny Ainge     Nathan Call	86-88, 90-92	129	528	30. Fred Roberts	1904-00	119	62 81	<ol> <li>Greg Kite</li> <li>Greg Kite</li> </ol>	1982-83 29 1980-81 32		2.1
. Dave Eastis	1958-61	69	1015	4. Jimmer Fredette	2007-11	139	515	31. Devin Durrant	78-80, 82-84	117	77	4. Alan Taylor	1979-80 29		1.7
	09-10, 12-13		869	5. Marty Haws	1986-90	123	502	32. Steve Craig	75-76, 78-81	112	76	5. Noah Hartsock	2010-11 37		1.6
•	,			6. Randy Reid	1992-96	125	458	32. Nathan Cooper	95-96, 98-01	122	76	6. Noah Hartsock	2011-12 34	1 55	1.6
ee Throw Perce	entage (Min.	100 at	tempts)	7. Scott Runia	1976-80	110	405	32. Jared Miller	1990-93	88	76	7. Greg Kite	1981-82 30	) 45	1.5
ime		FTM-FT/		8. Lee Cummard	2005-09	131	372	35. Austin Ainge	2003-07	101	75	<ol><li>Alan Taylor</li></ol>	1978-79 28		1.3
	09-10, 12-13			9. Austin Ainge	2003-07	101	355	<ol><li>Brett Applegate</li></ol>	1982-84	60	74	<ol><li>Russell Larson</li></ol>	1994-95 32		1.3
Jimmer Fredette	2007-11	627-711		10. Fred Roberts	1978-82	119	341	37. Brock Zylstr	a 2009-13	104	73	10. Trent Plaisted	2006-07 34		1.3
Michael Smith	83-84, 86-89			11. Brian Taylor	82-84, 86-88	118	330	011. D 0				11. Brandon Davies	2011-12 35		1.3
ee Cummard		294-349		12. Steve Craig	75-76, 78-81	112	329	Steals Per Gam		CD C+	olo Aum	12. Brandon Davi	es2012-13 23	3 28	1.2
leid, Randy Mark Heslop	1992-96 1988-92	338-407 101-122		13. Michael Smith 14. Jackson Emery	83-84, 86-89 05-06, 08-11	122 133	317 312	Name 1. Jackson Emery			<b>als Avg</b> 19 1.87	SINGLE GAME			
rian Taylor		229-277		15. Scott Sinek	1981-85	115	311	2. Matt Carlino			4 1.75	Points			
lick Sanderson	1991-93	181-219		16. Marty Perry	1982-85	85	299	3. Danny Ainge			95 1.65	Name	Date, Opponent		Poi
ary Batchelor	1960-63	251-304		17. Ken Roberts	90-91, 93-96	126	272	4. Terrell Lyday		66 9		1. Jimmer Fredette	3/11/11, vs. New		5
Scott Runia	1976-80	161-195		18. Devin Durrant	78-80, 82-84	117	268	5. Mike Hall		60 8		2. Jimmer Fredette	12/28/09, at Ariz		4
				<ol><li>Mark Bigelow</li></ol>	98-99, 01-04	120	260	<ol><li>Marty Haws</li></ol>	1986-90 1	23 18	32 1.48	<ol><li>Jimmer Fredette</li></ol>	1/11/11, at Utah		4
Point Field Goa	als Made			20. Mark Durrant	89-90, 92-95	128	258					<ol><li>Bob Skousen</li></ol>	12/2/61, UCLA		4
me		FGM-3F		21. Chris Nikchevich	1982-85	88	250	Wins Played In				<ol><li>Jimmer Fredette</li></ol>	3/11/10, vs. TCU		45
Jimmer Fredette	2007-11	296-752		22. Bob Capener	81-83, 85-87	97	235	Name	Years	GP	Wins	6. Dave Eastis	2/5/60, New Mex		44
onathan Tavernari	2006-10	265-698		23. Robbie Reid	1993-95	64	226	Charles Abouo	2008-12	141	113	7. Jimmer Fredette	1/26/11, San Die		
ackson Emery	05-06, 08-11			24. Matt Carlino		<b>48</b>	216	2. Jimmer Fredette	2007-11	139	112	8. Jimmer Fredette	1/22/11, at Color		
Mark Bigelow	98-99, 01-04			25. Nathan Cooper	95-96, 98-01	122	208	3. Noah Hartsock	2008-12	134	107	8. Tyler Haws	12/29/12, vs.	va. Ie	cn 4
like Rose ee Cummard	2003-07 2005-09	163-381 153-355		26. Andy Toolson 27. Steve Trumbo	84-85, 87-90 1978-82	117 116	198 195	Jackson Emery     Jonathan Tavernari	05-06, 08-11 2006-10	133 132	106 103				
ndy Toolson	84-85, 87-90			28. Kevin Santiago	1988-90	59	193	- Brandon Davi		121	103 100				
ick Sanderson	1991-93	129-350		29. Gary Trost	87-88, 90-93	114	186	Dianaon Davi		.21	. 30				
errell Lyday	1999-01	127-321		30. Jonathan Tavemar		132	182	Double-Double	s						
Mark Heslop	1988-92	126-283		31. Brandon Davi		122	178	Name	Years	DDs					
Michael Smith	83-84, 86-89			32. Michael Vranes	96-97, 98-00	63	171	1. Kresimir Cosic	1970-73	47					
Randy Reid	1992-96	114-355		33. Greg Ballif	77-78, 79-82	106	168	<ol><li>John Fairchild</li></ol>	1964-65	38					
Austin Ainge		113-281		34. Brian Dignan	1997-99	55	157	3. Alan Taylor	1976-80	34					
Nathan Call	86-88, 90-92			34. Ben Murdock	2006-08	66	157	4. Steve Trumbo	1978-82	30					
	01-02, 04-07			36. Mekeli Wesley	1997-01	115	154	5. Michael Smith	83-84, 86-89	29					
Todd Christensen		104-264		37. Travis Hansen	2000-03	86	150	6. Brett Applegate	1982-84	28					
Robbie Reid	1993-95	96-265		Assists Dev C	10			7. Russell Larson	1991-95	27					
Mekeli Wesley Sam Burgess	1997-01 04-05, 06-08	91-257 81-196		Assists Per Gam Name		iP As	t Avg	<ol> <li>Jay Cheesman</li> <li>Rafael Araujo</li> </ol>	1973-77 2002-04	26 24					
. Brock Zylstra		82-233		1. Matt Montague 9		1 <b>P AS</b> 22 570		9. Kari Liimo	2002-04 1966-69	24 24					
. <i>Brock Zyistra</i> . Shane Knight	1991-95	80-245		Nati Nortague 9     Danny Ainge		18 539		11. Mark Handy	1973-77	22					
	1001 00	UU 240					JU	wan natuy	1010-11						
Mike Hall	2003-05	78-228	.342	3. Matt Carlino	2011-13 4	8 21	6 4.4	<ol><li>Bruce Burton</li></ol>	1960-63	21					

### BYU BASKETBALL


BYU'S RECORD WHEN									
Venue	2012-13	Under Rose							
Overall	17-6	202-60							
Home	10-1	112-9							
Away	5-3	61-33							
Neutral	2-2	29-18							
Lead at the half/end of game	2012-13	Under Rose							
BYU leads at the half	13-2	170-17							
Opponent leads at the half	4-4	27-39							
Score tied at the half	0-0	5-4							
BYU leads w/5 min left	16-1	191-6							
Opponent leads w/5 min left	1-5	9-53							
Score tied w/5 min left	0-0	2-1							
BYU leads w/1 min left	17-0	197-0							
Opponent leads w/1 min left	0-5	3-56							
Score tied w/1 min left	0-1	2-4							
Game goes into overtime	0-0	6-3							
BYU scores	2012-13	Under Rose							
100-plus points	0-0	9-0							
90-99 points	3-0	33-0							
80-89 points	9-0	66-6							
70-79 points	3-1	72-20							
60-69 points	2-5	19-29							
60 or less points	0-0	3-5							
Opponent scores	2012-13	Under Rose							
100-plus points	0-0	1-0							
90-99 points	0-0	3-5							
80-89 points	0-3	9-22							
70-79 points	3-3	34-28							
60-69 points	9-0	91-5							
50-59 points	5-0	47-0							
50 or less points	0-0	18-0							
BYU double figure scorers	2012-13	Under Rose							
One player in double figures	0-0	1-4							
Two players in double figures	2-2	24-16							
. ,									
Three players in double figures Four players in double figures	12-3 2-1	80-28 65-11							
Five players in double figures	1-0	26-1							
Six players in double figures	0-0	6-0							
Shooting and rebounding	2012-13	Under Rose							
BYU shoots 50% or better	9-1	90-8							
Opponent shoots 50% or better	1-3	13-24							
BYU outshoots opponent	14-1	165-11							
Opponent outshoots BYU	3-5	36-47							
Teams shoot equal FG%	0-0	1-2							
BYU outrebounds opponent	15-1	155-14							
Opponent outrebounds BYU	0-6	37-44							
BYU, opponent tie in rebounds	1-0	9-3							
Wins, losses and rest	2012-13	Under Rose							
Coming off a win	11-5	151-50							
Coming off a loss	6-1	51-10							
Two-plus days between games	13-5	175-48							
One day between games	4-0	18-2							
Playing the next day	0-1	9-10							
Days	2012-13	Under Rose							
Monday	0-0	2-0							
Tuesday	2-0	30-3							
Wednesday	2-1	47-11							
Thursday	4-1	21-12							
Friday	1-2	21-6							
Saturday	8-2	81-28							
6 #BYUhoops	<u> </u>	3. 20							

BYU'S RECORD WHEN		
On television	2012-13	Under Rose
All games on TV	17-5	166-53
On BYUtv	13-0	49-4
On ESPN	0-0	0-1
On ESPN2	0-2	2-8
On ESPNU	2-1	7-2
On TWC/Root Sports	2-0	2-0
On truTV	0-2	1-2
On CBS	0-0	4-5
Top 25	2012-13	Under Rose
vs. a top 25 opponent	0-2	8-18
as a top 25 team	0-0	57-16
Months	2012-13	Under Rose
November	5-2	38-8
December	5-2	49-13
January	7-2	49-17
February	0-0	42-7
March	0-0	24-15
Margin of victory/defeat	2012-13	Under Rose
1-4 points	3-1	19-13
5-9 points	0-0	35-13
10-15 points	2-2	49-19
16-19 points	5-1	24-11
20-29 points	4-2	46-4
30-39 points	2-0	18-0
40-49 points	1-0	7-0
50+ points	0-0	4-0

DUNKS		
	2012-13	Career
Brandon Davies	21	79
Nate Austin	4	8
Brock Zylstra	_	2
Tyler Haws	2	4
Josh Sharp	9	10
Anson Winder	1	2
Raul Delgado	1	1
Matt Carlino	1	1
BYU	39	
Opponents	30	

FREE THROW STREAKS						
Haws	50	2/13/10 - 11/9/12				
Haws	26	12/8/12 - 12/29/12				
Haws	19	11/21/12 - 11/28/12				
Haws	15	11/9/12 - 11/17/12				
Haws	15	1/16/13 - 1/25/13				
Haws	14	12/29/12 - 1/5/13				
Davies	12	11/21/12 - 11/28/12				
Zylstra	11	3/13/12 - 11/24/12				

LATE GAME	LATE GAME FREE THROWS									
Player	5:00-2:00	2:00-0:00								
Brandon Davies	13-20 (.650)	2-2 (1.000)								
Matt Carlino	5-7 (.714)	6-7 (.857)								
Tyler Haws	9-10 (.900)	6-7 (.857)								
Craig Cusick	0-0 (.000)	3-6 (.500)								
Anson Winder	0-1 (.000)	4-8 (.500)								
Josh Sharp	1-2 (.500)	0-0 (.000)								
lan Harward	0-0 (.000)	1-2 (.500)								
Agustin Ambrosino	0-0 (.000)	0-3 (.000)								
Cory Calvert	1-2 (.500)	2-2 (1.000)								
Raul Delgado	0-0 (.000)	2-2 (1.000)								
Nate Austin	0-1 (.000)	0-0 (.000)								
Totals	29-43 (.674)	26-39 (.667)								
Under Rose	462-645 (.716)	591-781 (.757)								





### BYU BASKETBALL

2012-13 SCOR	2012-13 SCORING BY HALF (BYU-OPPONENT)											
Opponent	1st half	Margin	FG %	2nd half	Margin	FG %	OT	Margin	FG %	Final	Margin	FG %
TENNESSEE STATE	34-28	+6	48.3-38.5	47-38	+9	<b>61.5</b> -31.0	_		_	81-66	+15	<b>54.5</b> -33.8
GEORGIA STATE	44-26	+18	58.1-26.5	36-36	0	44.8-45.2	_	_	_	80-62	+18	51.7-35.4
vs. Florida State	35-44	-9	36.1-60.0	35-44	-9	30.8-56.0	_	_	_	70-88	-18	33.3-58.0
vs. Notre Dame	32-31	+1	42.3-35.5	36-47	-11	40.6-63.6	_	_	_	68-78	-10	38.1-52.1
UTSA	48-28	+20	55.9-39.3	33-34	-1	46.2-39.4	_	_	_	81-62	+19	51.7-39.3
CS NORTHRIDGE	46-40	+6	42.4-46.4	41-35	+6	51.6-38.9	_	_	_	87-75	+12	46.9-42.2
vs. Montana	42-31	+11	<b>62.5</b> -48.0	43-29	+14	44.1-29.2	_	_	_	85-60	+25	51.7-38.8
at Iowa State	37-48	-11	42.4-51.7	25-35	-10	31.3-44.8	_	_	_	62-83	-21	36.9-48.3
UTAH	26-35	-9	29.0-46.4	35-23	+12	33.3- <b>25.0</b>	_	_	_	61-58	+3	31.1-36.5
at Weber State	36-26	+10	48.0-40.7	42-42	0	58.6-48.3	_	<b>—</b>	_	78-68	+10	53.7-44.6
EASTERN NM	44-29	+15	48.6-37.5	51-33	+18	58.3-35.3	_	_	_	95-62	+33	53.5-36.4
at Baylor	31-40	-9	41.9-41.4	33-39	-6	35.5-48.4	_	_	_	64-79	-15	38.7-45.0
NORTHERN ARIZONA	48-23	+25	52.8-30.0	36-31	+5	39.4-43.3	_	_	_	84-54	+30	46.4-36.7
vs. Virginia Tech	<b>56</b> -31	+25	60.0-30.3	41-40	+1	36.6-46.7	_	_	_	<b>97</b> -71	+26	46.5-38.1
LMU	35- <b>20</b>	+15	43.3- <b>23.5</b>	<b>57</b> -31	+26	55.9-38.7	_	_	_	92- <b>51</b>	+41	50.0- <b>30.8</b>
at San Francisco	37-46	-9	43.8-61.5	43-30	+13	54.8-40.0	_	_	_	80-76	+4	49.2-50.0
PEPPERDINE	30-35	-5	28.1-50.0	46- <b>16</b>	+30	58.1-27.3	_	_	_	76-51	+25	42.9-39.6
at Santa Clara	41-32	+9	53.1-41.4	42-31	+9	54.2-36.1	_	_	_	82-64	+18	53.6-38.5
SAINT MARY'S	34-27	+7	53.6-35.5	35-43	-8	52.2-48.3	_	_	_	69-70	-1	52.9-41.7
SAN DIEGO	43-31	+12	48.5-36.0	31-26	+5	41.4-37.5	_	_	_	74-57	+17	45.2-36.7
at Gonzaga	21-40	-19	25.8-51.7	42-43	-1	46.4-63.6	_	_	_	63-83	-20	35.6-56.9
at Portland	39-29	+10	51.7-48.0	46-38	+8	51.6-45.8	_	_	_	85-67	+18	51.7-46.9
at Pepperdine	20-31	-11	31.3-39.3	43-30	+13	53.6-45.8	_	_	_	63-61	+2	41.7-42.3
SANTA CLARA												
at San Diego												
SAN FRANCISCO												
PORTLAND												
UTAH STATE												
at Saint Mary's												
GONZAGA												
at LMU												
Season Totals	37.3-32.7	+4.7	45.0-41.3	39.9-34.6	+5.3	46.5-42.0	_		_	77.3-67.2	+10.0	45.7-41.7

<sup>\*</sup> Superlatives in bold

2012-13 OFFENSIVE TRENDS (BYU-OPPONENT)												
Opponent	Pts/F	Paint	Pts Off TO		2nd Chance Pts		Fastbreak Pts		Bench Pts		Big Run	Big Lead
TENNESSEE STATE	40-18	+22	17-17	0	2-11	-9	<b>18</b> -2	+16	16-13	+3	9-0/7-0	19/5
GEORGIA STATE	42-24	+18	20-15	+5	7-8	-1	14-4	+10	7-6	+1	16-0/9-0	29/-
vs. Florida State	25-34	-9	15-20	-5	15-6	+9	15-4	+11	18-37	-19	12-0/13-0	-/27
vs. Notre Dame	28-30	-2	13-8	+5	<b>19</b> -4	+15	4-4	0	16-10	+6	7-0/12-0	7/10
UTSA	34-22	+12	15-9	+6	11-5	+6	12-2	+10	24-6	+18	8-0/7-0	23/2
CS NORTHRIDGE	42-32	+10	14-13	+1	13-17	-4	16-0	+16	22-16	+6	12-0/8-0	12/4
vs. Montana	32-16	+16	<b>26</b> -7	+19	9-7	+2	4-0	+4	19-18	+1	12-0/6-0	25/-
at Iowa State	30-32	-2	13-21	-8	8-12	-4	4-4	0	25-19	+6	5-0/12-0	2/22
UTAH	18-22	-4	13-6	+7	9-8	+1	4-0	+4	26-23	+3	6-0/7-0	3/12
at Weber State	36-30	+6	14-18	-4	6-6	0	0-0	0	14-22	-8	8-0/9-0	15/2
EASTERN NM	<b>45</b> -22	+23	15-11	+4	11-12	-1	17-2	+15	<b>43</b> -28	+15	10-0/9-0	37/2
at Baylor	42-34	+8	16-14	+2	12-15	-3	0-4	-4	9-15	-6	9-0/12-0	11/23
NORTHERN ARIZONA	40-18	+22	18-6	+12	11-8	+3	15-6	+9	28-19	+9	<b>18-0</b> /12-0	38/2
vs. Virginia Tech	40-30	+10	14-10	+4	18-10	+8	7-6	+1	17-27	-10	9-0/12-0	32/-
LMU	36-18	+18	19-8	+11	9-2	+7	12-4	+8	28-19	+9	16-0/8-0	<b>44</b> /6
at San Francisco	34-28	+6	19-13	+6	12-3	+9	2-0	+2	8-12	-4	9-0/9-0	6/12
PEPPERDINE	26-22	+4	23-2	+21	14-10	+4	16-0	+16	15-15	0	12-0/8-0	25/9
at Santa Clara	36-26	+10	18-10	+8	14-9	+5	4-0	+4	12-8	+4	<b>18-0</b> /6-0	21/2
SAINT MARY'S	20-22	-2	7-13	-6	10-4	+6	8-4	+4	9-16	-7	9-0/7-0	16/6
SAN DIEGO	32-18	+14	17-0	+17	11-3	+8	16-2	+14	8-9	-1	8-0/6-0	19/5
at Gonzaga	28-42	-14	19-17	+2	13-12	+1	6-5	+1	17-10	+7	7-0/12-0	-/23
at Portland	36-24	+12	24-4	+20	11-10	+1	8-4	+4	11-20	-9	7-0/5-0	21/-
at Pepperdine	26-20	+6	21-9	+12	11-4	+7	4-10	-6	10-17	-7	9-0/6-0	4/12
SANTA CLARA												
at San Diego												
SAN FRANCISCO												
PORTLAND												
UTAH STATE												
at Saint Mary's												
GONZAGA												
at LMU												
Season Totals	768-584	+184	390-251	+139	256-187	+69	206-67	+139	392-385	+7		
Times Led, Record (W/L/T)	16-1/1	-5/0-0	15-3/1	15-3/1-3/1-0		12-4/4-2/1-0		15-3/1-1/1-2		10-3/6-3/1-0		
Under Rose (W/L/T)	134-19/58	8-39/10-2	158-22/3	158-22/37-36/7-2 1		128-21/62-36/12-3		145-29/38-19/19-12		115-29/81-30/6-1		

<sup>\*</sup> Superlatives in bold



### 2012-13 WCC Standings (as of 1/31/13)

	Overall	Pct	WCC	Pct
Gonzaga	20-2	.909	7-0	1.000
Saint Mary's	18-4	.818	7-1	.875
BYU	17-6	.739	7-2	.778
Santa Clara	17-6	.739	5-3	.625
San Diego	11-11	.500	4-3	.571
Pepperdine	10-11	.476	2-6	.250
San Francisco	9-13	.409	2-7	.222
Loyola Marymount	8-13	.381	1-7	.125
Portland	8-15	.348	1-7	.125

### **WCC Players of the Week**

Nov. 12	Kevin Foster, Santa Clara
Nov. 19	Johnny Dee, San Diego
Nov. 26	Elias Harris, Gonzaga
Dec. 3	Cole Dickerson, San Francisco
Dec. 10	Johnny Dee, San Diego
Dec. 17	Brandon Davies, BYU
Dec. 24	Marc Trasolini, Santa Clara
Dec. 31	Tyler Haws, BYU
Jan. 7	Kelly Olynyk, Gonzaga
Jan. 14	Tyler Haws, BYU
Jan. 21	Kevin Foster, Santa Clara
Jan. 28	Beau Levesque, Saint Mary's

### 2012-13 WCC Preseason Poll

Team (First Place Votes)	Points
1. Gonzaga (7)	63
2. BYU (1)	55
3. Saint Mary's (1)	52
4. Loyola Marymount	37
5. San Diego	36
6. Santa Clara	35
7. San Francisco	19
8. Portland	15

### 2012-13 Preseason All-WCC Team

Player	School	Yr.	Pos.
Gary Bell, Jr.	Gonzaga	So.	G
Brandon Davies	BYU	Sr.	F
Johnny Dee	San Diego	So.	G
Matthew Dellavedova	Saint Mary's	Sr.	G
Sam Dower	Gonzaga	Jr.	С
Kevin Foster	Santa Clara	Sr.	G
Elias Harris	Gonzaga	Sr.	F
Stephen Holt	Saint Mary's	Jr.	G
Anthony Ireland	Loyola Marymount	Jr.	G
Kevin Pangos	Gonzaga	So.	G

TEAM		
WCC Stats (1/31/13)	All	Conf
Scoring Offense	3rd	2nd
Scoring Defense	7th	3rd
Scoring Margin	4th	2nd
FT Percentage	3rd	5th
FG Percentage	3rd	3rd
FG Percentage Defense	4th	2nd
3FG Percentage	8th	4th
3FG Percentage Defense	2nd	4th
3-Point FG Made/Game	7th	6th
Rebounding Offense	1st	2nd
Rebounding Defense	8th	5th
Rebounding Margin	3rd	3rd
Blocked Shots	5th	9th
Assists	1st	2nd
Steals	1st	1st
Turnover Margin	3rd	1st
Assist/Turnover Ratio	2nd	2nd
Offensive Rebounds	3rd	4th
Defensive Rebounds	1st	1st
Defensive Reb Pct	2nd	2nd
Offensive Reb Pct	6th	5th
NCAA Stats (1/31/13)	Rank	Actual
Won-Lost Percentage	55	73.9
Scoring Offense	20	77.3
Scoring Defense	200	67.2
Scoring Margin	47	10.0
Field-Goal Percentage	61	45.7
Field-Goal Pct Defense	136	41.7
3-Point Field Goals/Game	203	5.9
3-Point Field-Goal Pct	168	33.6
3-Point FG Defense	115	32.2
Free-Throw Percentage	69	72.7
Rebound Margin	73	4.3
Assists Per Game	14	16.3
Assist Turnover Ratio	26	1.32
Blocked Shots Per Game	242	2.9
Steals Per Game	25	9.0
Turnovers Per Game	79	12.4
Turnover Margin	48	2.6
Personal Fouls Per Game	182	17.8

INDIVIDUAL				
WCC (1/31/13)	Top BYU player - All	Top BYU player - Conf		
Scoring	Tyler Haws - 1st	Tyler Haws - 3rd		
Rebounding	Brandon Davies - 4th	Brandon Davies - 6th		
FG Percentage	Brandon Davies - 5th	Brandon Davies - 7th		
Assists	Matt Carlino - T6th	Matt Carlino - 3rd		
FT Percentage	Tyler Haws - 3rd	Tyler Haws - 9th		
Steals	Matt Carlino - 3rd	Matt Carlino - 1st		
3FG Percentage	Tyler Haws - T9th	Matt Carlino - 9th		
3FG Made/Game	_	Matt Carlino - 8th		
Blocked Shots	Brandon Davies - 5th	Nate Austin - 9th		
Assist/TO Ratio	Matt Carlino - 6th	Matt Carlino - 3rd		
Offensive Rebounds	Josh Sharp - T8th	Josh Sharp - 5th		
Defensive Rebounds	Brandon Davies - 3rd	Brandon Davies - 4th		
Minutes Played	Tyler Haws - 5th	Tyler Haws - 5th		
NCAA Stats (1/31/13)	BYU Player - Rank	Actual		
Points Per Game	Tyler Haws - 10	20.5		
	Brandon Davies - 48	18.0		
Field Goal Percentage	Brandon Davies - 42	53.9		
	Tyler Haws - 134	46.9		
Free Throw Percentage	Tyler Haws - 25	88.0		
Rebounds Per Game	Brandon Davies - 138	7.6		
Assists Per Game	Matt Carlino - 100	4.4		
Blocked Shots Per Game	Brandon Davies - 195	1.22		
Steals Per Game	Matt Carlino - 52	2.09		
Assist/Turnover Ratio	Matt Carlino - 97	1.98		
Double-Doubles	Brandon Davies - 67	6		

<b>BYU BASKETBALL</b>						ROSTER	R AND CAREER HIGHS
No. Name	Pos.	Ht.	Wt.	Yr.	Hometown (Previous School)	Pronunciations	
0 Brandon Davies	F	6-9	235	Sr.	Provo, Utah (Provo HS)	- AGUSTIN AMBROSINO	ANSON WINDER
1 Raul Delgado	G	6-2	195	Jr.	Chihuahua, Mexico (Western Neb. CC)	- AH-go-steen ahm-bro-	ANSON WINDER AN-sun WINE-der
2 Craig Cusick	G	6-2	185	Sr.	Orem, Utah (Utah)	SEE-no	7 II V Sail VVIIVE aci
3 Tyler Haws	G	6-5	200	So.	Alpine, Utah (Lone Peak HS)	_	BROCK ZYLSTRA
5 Agustin Ambrosino	F	6-8	225	Jr.	Cordoba, Argentina (Salt Lake CC)	MATT CARLINO	ZIL-stra
10 Matt Carlino	G	6-2	175	So.	Scottsdale, Ariz. (Bloomington South HS)	car-LEE-no	
12 Josh Sharp	F	6-7	185	So.	Highland, Utah (Utah)	- RAUL DELGADO	TERRY NASHIF
13 Brock Zylstra	G	6-6	210	Sr.	La Verne, Calif. (Bonita HS)	rah-OOL del-GAH-doh	NASH-if
20 Anson Winder	G	6-3	195	So.	Las Vegas, Nev. (Bishop Gorman HS)	_	
23 Cory Calvert	G	6-3	185	Fr.	Parker, Colo. (Chaparral HS)	IAN HARWARD	ROBERT RAMOS
30 Cooper Ainge	G	6-0	175	Fr.	Wellesley, Mass. (Wellesley HS)	- HAR-word	RAY-mus
33 Nate Austin	F	6-10	230	So.	Alpine, Utah (Lone Peak HS	_	
42 Ian Harward	С	6-11	215	Fr.	Orem, Utah (Orem HS)	_	
44 Bronson Kaufusi	F	6-7	260	Fr.	Provo, Utah (Timpview HS)		
Head Casabi Dava Dasa	Otlo	/	- 1000			•	

Head Coach: Dave Rose, 8th year (Houston, 1983)

Assistant Coaches: Terry Nashif (BYU, 2005); Tim LaComb (Utah, 2006); Mark Pope (Kentucky, 1996)

Director of Basketball Operations: Mike Hall (BYU, 2005)

Coordinator of Player Development: Garrett Faucette (BYU, 2008)

Team Trainer: Robert Ramos (BYU, 1995)

2012	2-13 SEASON AND	CAREE	R HIGHS		
#	Player		Points	Rebounds	Assists
0	Brandon Davies	Season: Career:	33 at Weber State same	17 at Baylor 22 vs. San Diego (11-12)	6 vs. Montana 6, 3 times, last vs. Montana (12-13)
1	Raul Delgado	Season: Career:	11 vs. NAU same	6 vs. ENMU same	3 vs. ENMU same
2	Craig Cusick	Season: Career:	10 vs. FSU 12 at Portland, vs. Marquette (11-12)	8 vs. UTSA same	6 vs. ENMU 8 vs. Weber State (11-12), vs. Iona (11-12)
3	Tyler Haws	Season: Career:	42 vs. Virginia Tech same	9 vs. FSU, vs. LMU 11, twice, last at UTEP (09-10)	5 vs. GSU, vs. FSU 6 vs. Idaho State (09-10)
5	Agustin Ambrosino	Season: Career:	14 vs. ENMU same	8 vs. ENMU same	2 vs. UTSA, vs. ENMU, vs. NAU same
10	Matt Carlino	Season: Career:	24 at Portland 30 at San Francisco (11-12)	7 at San Francisco 7 vs. 3 times, last at USF (12-13)	10 vs. TSU 11 vs. Buffalo (11-12)
12	Josh Sharp	Season: Career:	14 at Gonzaga same	12 vs. LMU same	2, 4 times, last at Portland 3 vs. Longwood (11-12)
13	Brock Zylstra	Season: Career:	16 at San Francisco 26 vs. Buffalo (11-12)	7 vs. CSUN, at USF, vs. USD 9 vs. Portland (11-12)	6 vs. Pepperdine same
20	Anson Winder	Season: Career:	10 at Santa Clara 20 vs. Buffalo (11-12)	4 at Santa Clara, vs. Saint Mary's 6 at San Francisco (11-12)	3 vs. ENMU 9 vs. Northern Arizona (11-12)
23	Cory Calvert	Season: Career:	10 vs. ENMU same	3 vs. Virginia Tech same	2 vs. FSU, vs. ENMU, vs. Virginia Tech same
33	Nate Austin	Season: Career:	9 at Gonzaga 15 vs. Weber State (11-12)	9 vs. San Diego 10 at Gonzaga (11-12)	4 vs. ENMU same
42	lan Harward	Season: Career:	7 vs. Notre Dame same	5 vs. Virginia Tech same	1 vs. Montana same
44	Bronson Kaufusi	Season: Career:	2 vs. LMU, at USF same	5 vs. San Diego same	1 at Pepperdine same

GEOGRAPHIC BREAKDOWN	
Argentina	Agustin Ambrosino
Mexico	Raul Delgado
Arizona	Matt Carlino
California	Brock Zylstra
Colorado	Cory Calvert
Massachusetts	Cooper Ainge
Nevada	Anson Winder
Utah	Nate Austin, Brandon Davies, Craig Cusick, Ian Harward, Tyler Haws, Josh Sharp

CLASS BREAKDOWN									
Seniors	Juniors	Sophomores	Freshmen						
Craig Cusick Brandon Davies Brock Zylstra	Agustin Ambrosino Raul Delgado	Nate Austin Matt Carlino Tyler Haws Josh Sharp Anson Winder	Cooper Ainge* Cory Calvert Ian Harward						
*Redshirting in 2012-13									

BYU BASKETBALL DAVE ROSE

### **CAREER HIGHLIGHTS**

- 202-60 overall record (second all-time at BYU in wins) for a BYU record .771 winning percentage
- · With 185 victories through first seven seasons is fourth all-time for best career starts by wins in NCAA history
- With 159 victories through first six seasons is tied for third all-time for best career starts by wins in NCAA history
- Fourth among active coaches in career winning percentage, behind Roy Williams, Mark Few and John Calipari and ahead of Thad Matta and Mike Krzyzewski
- Four Mountain West Conference regular season titles, a BYU and MWC record
- Three-time MWC Coach of the Year (2006, 2007, 2011)
- Two-time USBWA District VIII Coach of the Year (2006, 2011)
- · Naismith Coach of the Year Finalist in 2011
- Finalist for the Clair Bee Award in 2010
- · Honorable Mention for National Coach of the Year by Scout.com (2006)
- · Six-consecutive trips to the NCAA Tournament, a BYU record
- · Six-consecutive 25-win seasons, a BYU record
- BYU basketball has 11 25-win seasons in its 110-year history and Rose has been the head coach of six
  of those teams
- Holds top two spots for wins in a season in BYU history with 32 in 2010-11 and 30 in 2009-10
- · Only BYU coach to win at least 20 games in each of his first seven seasons
- Took BYU to the Sweet 16 in 2011 for the first time since 1981
- Coached Jimmer Fredette, the 2011 Consensus National Player of the Year (received the Wooden Award, Naismith Trophy, Oscar Robertson Trophy and other national awards)

### **COACHING EXPERIENCE**

- BYU Head Coach (2005-present)
- BYU Associate Head Coach (2000-2005)
- BYU Assistant Coach (1997-2000)
- Dixie State Head Coach (1990-1997)
- Dixie State Assistant Coach (1987-1990)
- · Assistant coach at Pine View High School (1986-87)
- · Head coach at Millard High School (1983-86)

### **SERVICE**

- A member of the National Coaches vs. Cancer Council that includes Mike Krzyzewski (Duke), Roy Williams (North Carolina), Jim Boeheim (Syracuse) and Mike Brey (Notre Dame)
- · Assisting with the Hope Lodge, a facility to be constructed in Salt Lake City to house families of cancer patients
- · NABC Game Pillar Award for Service in 2008
- 63rd recipient of the Dale Rex Memorial Award
- Honorary Chair of the Children with Cancer Christmas Foundation
- Was the first coach in the state of Utah to participate in the American Cancer Society's nationwide Coaches vs. Cancer campaign
- Lobbied before Congress for more funding for cancer research in September 2010

### EDUCATION

• Houston (1983, B.A.)

### PLAYING CAREER

- · Played baseball and basketball at Dixie State College
- Played for Houston from 1980-83 (played in 1980-81 and 82-83, redshirted in 1981-82)
- Co-Captain on the famous "Phi-Slamma Jamma" team that featured Hakeem (then Akeem) Olajuwon and Clyde Drexler
- Helped Houston achieve a No. 1 ranking and reach the national championship game in 1983

### **MISSION**

• Manchester England (1977-79)

### PERSONAL/FAMILY

- Wife: Cheryl
- · Children: Daughter Chanell and husband Brock Reichner, son Garrett and wife Brooke, daughter Taylor
- Dave and Cheryl Rose have seven grandchildren

ROSE'	ROSE'S BYU COACHING LEDGER											L	
Season	Overall	Pct.	Home	Pct.	Away	Pct.	Neutral	Pct.	Conf.	Pct.	Tourney	NCAA/NIT	L
05-06	20-9	.690	14-1	.933	5-7	.417	1-2	.500	12-4	.750	0-1	0-1 NIT	ı
06-07	25-9	.735	17-0	1.000	6-7	.462	2-2	.500	13-3	.813	2-1	0-1 NCAA	
07-08	27-8	.771	16-0	1.000	9-3	.615	3-3	.500	14-2	.875	2-1	0-1 NCAA	
08-09	25-8	.758	14-2	.875	8-5	.750	2-3	.400	12-4	.750	1-1	0-1 NCAA	
09-10	30-6	.833	15-1	.938	10-4	.714	5-1	.833	13-3	.813	1-1	1-1 NCAA	
10-11	32-5	.865	13-1	.929	10-1	.909	9-3	.750	14-2	.875	2-1	2-1 NCAA	
11-12	26-9	.743	13-3	.813	8-3	.727	5-3	.625	12-4	.750	1-1	1-1 NCAA	
12-13	17-6	.739	10-1	.909	5-3	.625	2-2	.500	7-2	.778	0-0	_	Ĺ
Totals	202-60	.771	112-9	.926	61-33	.649	29-18	.617	97-24	.802	9-7	4-7	Ĺ



Scan to view Rose's profile on BYUcougars.com



Coach, School	Yrs.	W	Ĺ	Р
Steve Prohm, Murray State	1	31	2	.0

Coach, School	Yrs.	W	L	Pct.
Steve Prohm, Murray State	1	31	2	.939
Andy Toole, Robert Morris	2	44	25	.638
Shaka Smart, VCU	3	84	28	.750
John Groce, Illinois	4	85	56	.603
Brad Stevens, Butler	5	139	40	.777
Anthony Grant, Alabama	6	139	64	.685
Dave Rose, BYU	7	185	54	.774
Sean Miller, Arizona	8	189	82	.697
Jamie Dixon, Pittsburgh	9	238	77	.756
Mike Anderson, Arkansas	10	218	112	.661
Randy Bennett, Saint Mary's	11	235	118	.666
Thad Matta, Ohio State	12	323	96	.771
Mark Few, Gonzaga	13	342	90	.792
Bruce Weber, Kansas State	14	313	155	.669
Mark Gottfried, NC State	15	303	167	.645

BEST CAREER STA	ARTS BY WI	NS, 7	SEAS	ONS
Coach, School	Date	W	L	Pct.
Mark Few, Gonzaga	2000-06	188	41	.821
Jamie Dixon, Pittsburgh	2004-10	188	54	.777
Everett Case, NC State	1947-53	187	45	.806
Dave Rose, BYU	2006-12	185	54	.774
Roy Williams, Kansas	1989-95	184	51	.783
Thad Matta, Butler, Xavier, OSU	2001-07	183	53	.775
Larry Brown, UCLA & Kansas	1980-81, 84-88	172	60	.741

RO	SE'S MIL	ESTONE VICTO	DRIES	
Win	Date	Opponent	Score	Record
25	12/06/06	San Jose State	81-69	25-11 (.694)
50	11/23/07	vs. No. 6 Louisville	78-76	50-18 (.735)
75	11/20/08	North Florida	74-41	75-26 (.743)
100	11/20/09	at Hawaii	83-65	100-34 (.746)
125	03/06/10	at TCU	107-77	125-38 (.767)
150	02/09/11	at Air Force	90-52	150-42 (.781)
175	01/16/12	at San Diego	82-63	175-49 (.781)
200	01/19/12	San Diego	74-57	200-59 (.772)

BYU BASKETBALL BRANDON DAVIES

### 0 — BRANDON DAVIES

6-9 • 235 • SENIOR • FORWARD • PROVO, UTAH (PROVO HS)

BYUcougars.com

### 2012-13 SEASON - PPG: 18.0 RPG: 7.6 APG: 2.3 SPG: 1.4 BPG: 1.2 FG%: .539 3FG%: .273 FT%: .686

### Last Time Out

• Had his second-straight double-double with 20 points and 12 rebounds at Pepperdine

### In 2012-13

- · Has scored in double figures in 22 of 23 games and shot .500 or better in 14 of 23 games
- Has six double-doubles this season
- Had 27 points, 10 rebounds and 3 steals vs. Northern Arizona
- Totaled 26 points, 17 rebounds, 3 assists, 1 blocks and 3 steals at Baylor ... hit 11 of 15 from the free throw line
- Posted a career-high 33 points, including 18 in the first half, against Weber State
- Has dished out 3 or more assists 12 different times this season
- Scored 21 points and added 10 rebounds, 6 assists, 2 blocks and 4 steals vs. Montana
- Scored 22 points on 10 of 14 shooting from the field and 8 of 10 from the free throw line and added 9 boards, 3 assists, 3 blocks and 2 steals vs. Georgia State
- · Named to the Wooden Award Preseason Top 50 list, the Lute Olson Preseason All-America team and the preseason All-WCC Team

### Other

- Mother is Linda Kathleen Davies and has one brother and one sister
- Played for Craig Drury at Provo High School where he helped lead the Bulldogs to state titles as a sophomore and junior and a second-place finish as a senior

2012-13 GAM	E-BY-G	AM	Ξ																					
Opponent	Date	GS	Min	FG	FGA	Pct	3FG	FGA	Pct	FT	FTA	Pct	Off	Def	TR	Avg	PF	F0	Α	TO	Blk	Stl	Pts	Avg
TENNESSEE STATE	11/09/12	*	31	7	9	.778	0	0	.000	2	4	.500	0	7	7	7.0	4	0	3	5	4	2	16	16.0
GEORGIA STATE	11/13/12	*	29	10	14	.714	0	0	.000	8	10	.800	2	7	9	8.0	3	0	3	3	3	2	28	22.0
vs. Florida State	11/16/12	*	21	6	11	.545	1	1	1.000	6	8	.750	2	3	5	7.0	4	0	1	3	2	0	19	21.0
vs. Notre Dame	11/17/12	*	18	4	11	.364	0	0	.000	4	7	.571	2	3	5	6.5	4	0	3	2	0	0	12	18.8
UTSA	11/21/12	*	26	7	13	.538	0	0	.000	8	8	1.000	3	7	10	7.2	3	0	3	6	1	0	22	19.4
CS NORTHRIDGE	11/24/12	*	29	5	10	.500	0	0	.000	2	2	1.000	1	7	8	7.3	3	0	3	1	1	1	12	18.2
vs. Montana	11/28/12	*	33	6	13	.462	0	1	.000	9	17	.529	3	7	10	7.7	0	0	6	1	2	4	21	18.6
at Iowa State	12/01/12	*	30	7	17	.412	0	2	.000	6	10	.600	3	3	6	7.5	4	0	3	3	1	2	20	18.8
UTAH	12/08/12	*	33	4	10	.400	0	0	.000	3	6	.500	4	2	6	7.3	3	0	0	3	3	2	11	17.9
at Weber State	12/15/12	*	36	14	17	.824	0	0	.000	5	6	.833	2	6	8	7.4	2	0	1	3	1	0	33	19.4
EASTERN NM	12/18/12	*	21	6	10	.600	1	1	1.000	4	5	.800	1	5	6	7.3	1	0	3	0	2	1	17	19.2
at Baylor	12/21/12	*	36	7	19	.368	1	2	.500	11	15	.733	5	12	17	8.1	3	0	3	4	1	3	26	19.8
NORTHERN ARIZONA	12/27/12	*	26	13	16	.813	0	1	.000	1	1	1.000	1	9	10	8.2	2	0	1	2	1	3	27	20.3
vs. Virginia Tech	12/29/12	*	25	5	7	.714	0	0	.000	7	9	.778	1	3	4	7.9	2	0	4	3	0	1	17	20.1
LMU	01/03/13	*	30	4	6	.667	0	0	.000	4	6	.667	0	9	9	8.0	1	0	3	1	1	0	12	19.5
at San Francisco	01/05/13	*	17	2	8	.250	0	1	.000	2	3	.667	1	1	2	7.6	5	1	3	3	0	0	6	18.7
PEPPERDINE	01/10/13	*	33	6	13	.462	0	0	.000	7	9	.778	4	5	9	7.7	2	0	2	1	1	2	19	18.7
at Santa Clara	01/12/13	*	33	4	8	.500	0	0	.000	5	8	.625	0	8	8	7.7	2	0	2	7	1	2	13	18.4
SAINT MARY'S	01/16/13	*	24	6	14	.429	0	1	.000	0	0	.000	0	0	0	7.3	5	1	2	2	1	0	12	18.1
SAN DIEGO	01/19/13	*	21	7	12	.583	0	0	.000	3	4	.750	1	6	7	7.3	4	0	0	2	0	2	17	18.0
at Gonzaga	01/24/13	*	29	5	13	.385	0	0	.000	4	5	.800	3	3	6	7.2	4	0	0	4	0	3	14	17.8
at Portland	01/26/13	*	34	7	14	.500	0	0	.000	6	11	.545	3	8	11	7.4	3	0	1	3	1	2	20	17.9
at Pepperdine	01/31/13	*	33	10	17	.588	0	1	.000	0	2	.000	4	8	12	7.6	3	0	3	1	1	0	20	18.0
SANTA CLARA	02/02/13																							
at San Diego	02/07/13																							
SAN FRANCISCO	02/09/13																							
PORTLAND	02/16/13																							
UTAH STATE	02/19/13																							
at Saint Mary's	02/21/13																							
GONZAGA	02/28/13																							
at LMU	03/02/13																							
Totals		23	648	152	282	.539	3	11	.273	107	156	.686	46	129	175	7.6	67	2	53	63	28	32	414	18.0

### 2012-13 SEASON HIGHS 33, Weber State - 12/15/12 18, WSU - 12/15/12, NAU 12/27/12 1st H 2nd H 17, at Baylor - 12/21/12 17, at Baylor - 12/21/12 REB 6, vs. Montana - 11/28/12 AST STL 4, vs. Montana - 11/28/12 4, Tennessee State - 11/9/12 BI K 14, Weber State - 12/15/12 FGM 19, at Baylor - 12/21/12 **FGA** 3PM 1, 3 times, last at Baylor - 12/21/12 3PA 2, twice, last at Baylor - 12/21/12

11, at Baylor -12/21/12

17, vs. Montana - 11/28/12

FTM

FTA

CAR	EER HIGHS
PTS	33, Weber State - 12/15/12
REB	22, San Diego – 12/31/11
AST	6, 3 times, last vs. Montana – 11/28/12
STL	8, at Portland – 2/4/12
BLK	4, Tennessee State – 11/9/12
FGM	14, Weber State - 12/15/12
FGA	19, at Baylor – 12/21/12
3PM	1, four times, last at Baylor – 12/21/12
3PA	2, twice, last at Baylor - 12/21/12
FTM	15, at Pepperdine – 1/21/12
FTA	18, at Pepperdine – 1/21/12

MISCELLANE	OUS	
	12-13	Career
Double-Figure PTS	22 (17-5)	76 (61-15)
20-plus Pts	9 (7-2)	20 (16-4)
Double-Figure REB	6 (5-1)	19 (15-4)
Double-Doubles	6 (5-1)	19 (15-4)
3-plus STL	4 (2-2)	11 (6-5)
3-plus BLK	3 (3-0)	6 (6-0)
3-plus 3-point FG	0 (0-0)	0 (0-0)
Scoring Leader	8 (5-3)	20 (12-8)
Rebound Leader	14 (11-3)	44 (33-11)
Assist Leader	4 (2-2)	9 (7-2)

CAREE	R STA	TIST	ICS (A	LL G	AMES	S)																			
Year	GP	GS	Min	Avg	FG	FGA	Pct	3FG	FGA	Pct	FT	FTA	Pct	Off	Def	TR	Avg	PF	FO	Α	TO	Blk	Stl	Pts	Avg
2009-10	35	1	474	13.5	69	128	.539	0	1	.000	50	88	.568	30	74	104	3.0	91	1	9	47	14	13	188	5.4
2010-11	29	26	721	24.9	115	219	.525	0	0	.000	93	138	.674	63	117	180	6.2	90	4	43	44	27	20	323	11.1
2011-12	35	35	1002	28.6	196	380	.516	1	3	.333	139	210	.662	79	190	269	7.7	114	4	73	100	47	51	532	15.2
2012-13	23	23	648	28.2	152	282	.539	3	11	.273	107	156	.686	46	129	175	7.6	67	2	53	63	28	32	414	18.0
TOTAL	122	85	2845	23.3	532	1009	.527	4	15	.267	389	592	.657	218	510	728	6.0	362	11	178	254	116	116	1457	11.9

CAREE	R STA	TIST	ics (c	ONF	EREN	CE G	AME	S)																	
Year	GP	GS	Min	Avg	FG	FGA	Pct	3FG	FGA	Pct	FT	FTA	Pct	Off	Def	TR	Avg	PF	FO	Α	ТО	Blk	Stl	Pts	Avg
2009-10	15	0	187	12.5	29	63	.460	0	1	.000	22	41	.537	13	35	48	3.2	35	0	3	21	5	6	80	5.3
2010-11	14	14	395	28.2	54	111	.486	0	0	.000	51	74	.689	30	72	102	7.3	46	2	29	25	16	13	159	11.4
2011-12	16	16	491	30.7	103	191	.539	0	0	.000	82	121	.678	37	92	129	8.1	54	2	35	55	25	29	288	18.0
2012-13	9	9	254	28.2	51	105	.486	0	3	.000	31	48	.646	16	48	64	7.1	29	2	16	24	6	11	133	14.8
TOTAL	54	39	1327	24.6	237	470	.504	0	4	.000	186	284	.655	96	247	343	6.4	164	6	83	125	52	59	660	12.2

BYU BASKETBALL RAUL DELGADO



1 - RAUL DELGADO

6-2 • 195 • JUNIOR • GUARD • CHIHUAHUA, MEXICO (WESTERN NEBRASKA CC)

### 2012-13 SEASON - PPG: 2.5 RPG: 1.2 APG: 0.7 SPG: 0.5 BPG: 0.1 FG%: .362 3FG%: .269 FT%: .800

### Last Time Out

· Did not play against Pepperdine

### In 2012-13

- Scored a career-best points in back-to-back games against Baylor and Northern Arizona with 7 and 11 points, respectively
- · Scored a career-high 11 points against NAU while hitting 3 3-pointers, also a career high, and adding 2 blocks
- Scored 4 points and added 6 rebounds, 3 assists and 2 steals in 16 minutes against Eastern New Mexico
- · Played 12 minutes and contributed 2 points, 2 rebounds, 2 assists and 2 steals against Weber State

BYUcougars.con

### Before BYU

- Played two seasons at Western Nebraska Community College for Russell Beck and was a team captain
- As a sophomore in 2011-12 led WNCC to a 26-7 record, averaged 18.3 points, 3.2 rebounds and 1.8 steals per game while shooting .485 from the field, .433 from three and .768 from the free throw line

### Othor

- Parents are Luis Raul Delgado Torres and Maria de Los Angeles Cruz Muños and has one sister
- · Lived with his adoptive family, David and Cheri Erekson and their five children, when he came to the United States

2012-13 GAM	IE-BY-G	AMI																						
Opponent	Date	GS	Min	FG	FGA	Pct	3FG	FGA	Pct	FT	FTA	Pct	Off	Def	TR	Avg	PF	F0	Α	TO	Blk	Stl	Pts	Avg
TENNESSEE STATE	11/09/12		5	0	0	.000	0	0	.000	0	0	.000	0	0	0	0.0	0	0	0	0	0	1	0	0.0
GEORGIA STATE	11/13/12		10	0	1	.000	0	1	.000	0	0	.000	1	3	4	2.0	2	0	1	0	0	0	0	0.0
vs. Florida State	11/16/12		7	0	2	.000	0	1	.000	0	0	.000	0	0	0	1.3	1	0	1	0	0	0	0	0.0
vs. Notre Dame	11/17/12	DNP																						
UTSA	11/21/12		6	1	3	.333	0	0	.000	0	0	.000	0	0	0	1.0	1	0	1	0	0	0	2	0.5
CS NORTHRIDGE	11/24/12	DNP																						
vs. Montana	11/28/12		10	2	3	.667	1	2	.500	0	0	.000	0	0	0	0.8	2	0	1	0	0	1	5	1.4
at Iowa State	12/01/12		10	1	4	.250	0	1	.000	0	0	.000	1	1	2	1.0	1	0	0	1	0	0	2	1.5
UTAH	12/08/12		1	0	1	.000	0	1	.000	0	0	.000	1	0	1	1.0	0	0	0	0	0	0	0	1.3
at Weber State	12/15/12		12	1	2	.500	0	1	.000	0	0	.000	0	2	2	1.1	2	0	2	0	0	2	2	1.4
EASTERN NM	12/18/12		16	2	6	.333	0	2	.000	0	1	.000	1	5	6	1.7	3	0	3	3	0	2	4	1.7
at Baylor	12/21/12		17	2	5	.400	1	2	.500	2	2	1.000	0	2	2	1.7	2	0	0	0	0	0	7	2.2
NORTHERN ARIZONA	12/27/12		17	4	7	.571	3	5	.600	0	0	.000	0	0	0	1.5	0	0	2	0	2	1	11	3.0
vs. Virginia Tech	12/29/12		17	2	4	.500	1	3	.333	0	0	.000	1	2	3	1.7	3	0	0	1	0	1	5	3.2
LMU	01/03/13		9	2	6	.333	1	4	.250	2	2	1.000	1	0	1	1.6	4	0	0	2	0	1	7	3.5
at San Francisco	01/05/13		6	0	1	.000	0	1	.000	0	0	.000	0	0	0	1.5	0	0	1	0	0	0	0	3.2
PEPPERDINE	01/10/13		5	0	2	.000	0	2	.000	0	0	.000	0	0	0	1.4	1	0	0	1	0	0	0	3.0
at Santa Clara	01/12/13		0	0	0	.000	0	0	.000	0	0	.000	0	0	0	1.3	0	0	0	0	0	0	0	2.8
SAINT MARY'S	01/16/13	DNP																						
SAN DIEGO	01/19/13		2	0	0	.000	0	0	.000	0	0	.000	0	0	0	1.2	0	0	0	0	0	0	0	2.6
at Gonzaga	01/24/13		1	0	0	.000	0	0	.000	0	0	.000	0	0	0	1.2	0	0	0	0	0	0	0	2.5
at Portland	01/26/13	DNP																						
at Pepperdine	01/31/13	DNP																						
SANTA CLARA	02/02/13																							
at San Diego	02/07/13																							
SAN FRANCISCO	02/09/13																							
PORTLAND	02/16/13																							
UTAH STATE	02/19/13																							
at Saint Mary's	02/21/13																							
GONZAGA	02/28/13																							
at LMU	03/02/13																							
Totals		0	151	17	47	.362	7	26	.269	4	5	.800	6	15	21	1.2	22	0	12	8	2	9	45	2.5

CAREE	R STA	TIST	ICS (A	LL G	AMES	S)																			
Year	GP	GS	Min	Avg	FG	FGA	Pct	3FG	FGA	Pct	FT	FTA	Pct	Off	Def	TR	Avg	PF	FO	Α	TO	Blk	Stl	Pts	Avg
2012-13	18	0	151	8.4	17	47	.362	7	26	.269	4	5	.800	6	15	21	1.2	22	0	12	8	2	9	45	2.5
TOTAL	18	0	151	8.4	17	47	.362	7	26	.269	4	5	.800	6	15	21	1.2	22	0	12	8	2	9	45	2.5

CAREE	R STA	ATIST	ics (c	CONF	EREN	ICE G	AME	S)																	
Year	GP	GS	Min	Avg	FG	FGA	Pct	3FG	FGA	Pct	FT	FTA	Pct	Off	Def	TR	Avg	PF	FO	Α	TO	Blk	Stl	Pts	Avg
2012-13	6	0	23	3.8	2	9	.222	1	7	.143	2	2	1.000	1	0	1	0.2	5	0	1	3	0	1	7	1.2
TOTAL	6	0	23	3.8	2	9	.222	1	7	.143	2	2	1.000	1	0	1	0.2	5	0	1	3	0	1	7	1.2

2012	-13 SEASON HIGHS
PTS	11, NAU – 12/27/12
1st H	5, VT - 12/29/12
2nd H	8, NAU - 12/27/12
REB	6, ENMU – 12/18/12
AST	3, ENMU - 12/18/12
STL	2, twice, last vs. ENMU - 12/18/12
BLK	2, NAU - 12/27/12
FGM	4, NAU - 12/27/12
FGA	7, NAU – 12/27/12
3PM	3, NAU - 12/27/12
3PA	5, NAU - 12/27/12
FTM	2, Baylor – 12/21/12, LMU – 1/3/13
FTA	2, Baylor - 12/21/12, LMU - 1/3/13

MISCELLANE	:003	
	12-13	Career
Double-Figure PTS	1 (1-0)	1 (1-0)
20-plus Pts	0 (0-0)	0 (0-0)
Double-Figure REB	0 (0-0)	0 (0-0)
Double-Doubles	0 (0-0)	0 (0-0)
3-plus STL	0 (0-0)	0 (0-0)
3-plus BLK	0 (0-0)	0 (0-0)
3-plus 3-point FG	1 (1-0)	0 (0-0)
Scoring Leader	0 (0-0)	0 (0-0)
Rebound Leader	0 (0-0)	0 (0-0)
Assist Leader	0 (0-0)	0 (0-0)

MISCELLANEOUS

BYU BASKETBALL CRAIG CUSICK

### 2 - CRAIG CUSICK

6-2 • 185 • SENIOR • GUARD • OREM, UTAH (UTAH)

### 2012-13 SEASON - PPG: 3.7 RPG: 2.4 APG: 2.2 SPG: 0.8 BPG: 0.0 FG%: .377 3FG%: .347 FT%: .667

### Last Time Out

· Had 1 assist in 6 minutes of play at Pepperdine

### In 2012-13

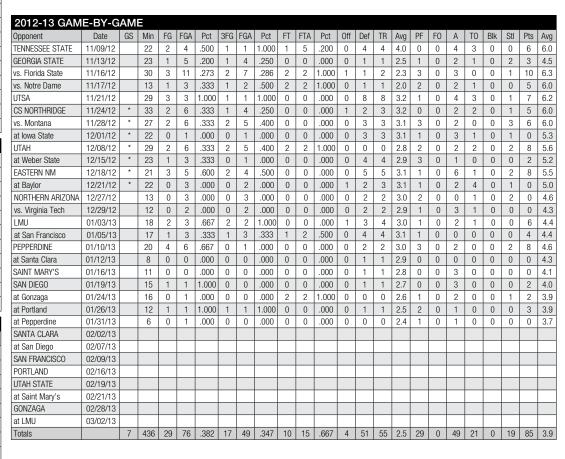
- · Has hit a three in 12 of 23 games, and posted 2-plus assists in 17 of 23 games this season
- Had 8 points, 2 rebounds, 2 steals and 2 assists against Pepperdine
- Contributed a season-high 6 assists, 8 points, 5 rebounds and 2 steals against Eastern New Mexico
- Totaled 6 points, 3 rebounds, 2 assists and 3 steals vs. Montana
- · Posted 7 points on 3 of 3 shooting, a career-high 8 rebounds, 4 assists and 1 steal vs. UTSA
- Scored 10 points and added 2 rebounds and 3 assists vs. Florida State

### In 2011-12

- · Named Academic All-WCC and to the NABC Honors Court and received Silver Honors on the WCC Commissioner's Honor Roll
- Posted season highs of 12 points, 4 rebounds, 8 assists and 4 steals

### Other

- Parents are Randy and Debbie Cusick
- · Wife's name is Sadie



### 2012-13 SEASON HIGHS

P15	10, vs. Florida State – 11/16/12
1st H	5 vs. Utah - 12/8/12
2nd H	10, vs. Florida State – 11/16/12
REB	8, vs. UTSA - 11/21/12
AST	6, ENMU – 12/18/12
STL	3, vs. Montana – 11/28/12
BLK	_
FGM	4, Pepperdine – 1/10/13
FGA	11, vs. Florida State – 11/16/12
3PM	2, 5 times, last vs. LMU - 1/3/13
3PA	7, vs. Florida State – 11/16/12
FTM	2, 3 times, last vs. Utah – 12/8/12
FTA	5, Tennessee State - 11/9/12

### **CAREER HIGHS**

PTS	12, twice, last vs. Marquette - 3/15/12
REB	8, vs. UTSA - 11/21/12
AST	8, 2 times, last vs. lona – 3/13/12
STL	4, at Portland – 2/4/12
BLK	_
FGM	4, at Port - 2/4/12, Pepp - 1/10/13
FGA	11, vs. Florida State – 11/16/12
3PM	3, twice, last vs. Marquette - 3/15/12
3PA	7, vs. Florida State – 11/16/12
FTM	4, twice, last at Pepperdine - 1/21/12
FTA	6, at Pepperdine - 1/21/12

MISCELLANE	OUS	
	12-13	Career
Double-Figure PTS	1 (0-1)	4 (2-2)
20-plus Pts	0 (0-0)	0 (0-0)
Double-Figure REB	0 (0-0)	0 (0-0)
Double-Doubles	0 (0-0)	0 (0-0)
3-plus STL	1 (1-0)	2 (2-0)
3-plus BLK	0 (0-0)	0 (0-0)
3-plus 3-point FG	0 (0-0)	2 (1-1)
Scoring Leader	0 (0-0)	0 (0-0)
Rebound Leader	0 (0-0)	0 (0-0)
Assist Leader	3 (2-1)	9 (5-4)

CAREE	R STA	TISTI	ICS (A	ALL G	AMES	S)																			
Year	GP	GS	Min	Avg	FG	FGA	Pct	3FG	FGA	Pct	FT	FTA	Pct	Off	Def	TR	Avg	PF	FO	Α	TO	Blk	Stl	Pts	Avg
2011-12	35	3	588	16.8	33	89	.371	22	58	.379	22	34	.647	5	47	52	1.5	39	0	74	25	0	29	110	3.1
2012-13	23	7	442	19.2	29	77	.377	17	49	.347	10	15	.667	4	51	55	2.4	30	0	50	21	0	19	85	3.7
TOTAL	58	10	1030	17.8	62	166	.373	39	107	.364	32	49	.653	9	98	107	1.8	69	0	124	46	0	48	195	3.4

CAREE	R STA	TIST	ICS (C	ONF	EREN	ICE G	AME	S)																	
Year	GP	GS	Min	Avg	FG	FGA	Pct	3FG	FGA	Pct	FT	FTA	Pct	Off	Def	TR	Avg	PF	FO	Α	TO	Blk	Stl	Pts	Avg
2011-12	16	0	286	17.9	18	49	.367	14	30	.467	10	16	.625	4	21	25	1.6	17	0	29	12	0	17	60	3.8
2012-13	9	0	123	13.7	9	16	.563	4	7	.571	3	4	.750	1	13	14	1.6	9	0	14	1	0	3	25	2.8
TOTAL	25	0	409	16.4	27	65	.415	18	37	.486	13	20	.650	5	34	39	1.6	26	0	43	13	0	20	85	3.4



BYU BASKETBALL TYLER HAWS

### 3 - TYLER HAWS

6-5 • 200 • SOPHOMORE • GUARD • ALPINE, UTAH (LONE PEAK HS)

### 2012-13 SEASON - PPG: 20.5 RPG: 4.8 APG: 2.1 SPG: 1.3 BPG: 0.1 FG%: .469 3FG%: .400 FT%: .880

### Last Time Out

• Scored a team-high 21 points, shooting 3 for 6 from the 3-point line, and had 2 boards and 3 assists at Pepperdine

### In 2012-13

- Has scored 20-plus points in 15 of 23 games this season and scored in double figures in 21 of 23 games
- Scored 24 points in consecutive games against Pepperdine and at Santa Clara
- Scored a career-high 42 points vs. Virginia Tech including 29 in the first half and added 3 boards and 2 steals
- Has shot a perfect 100 percent from the free throw line 12 times this season
- · Scored 32 points and hit a career-best 12 of 12 from the free throw line vs. CSUN
- Named to the Acura Coaches vs. Cancer Classic All-Tournament Team
- · Posted a near double-double with 23 points, 9 rebounds, 5 steals, 1 block and 3 steals vs. Florida State

### In 2009-10

• Named to All-MWC Third Team, averaged 11.3 points and 4.2 rebounds, shot .498 on FGs, .368 from three and .917 on FTs

### Other

- · Named 5A state MVP as a junior and senior by the Salt Lake Tribune and as a sophomore by the Deseret News
- · Led Lone Peak to state titles as a sophomore and junior and a second-place finish as a senior

Opponent	Date	GS	Min	FG	FGA	Pct	3FG	FGA	Pct	FT	FTA	Pct	Off	Def	TR	Avg	PF	F0	Α	TO	Blk	Stl	Pts	Avg
TENNESSEE STATE	11/09/12	*	30	7	15	.467	0	2	.000	8	9	.889	0	4	4	4.0	1	0	1	1	0	0	22	22.
GEORGIA STATE	11/13/12	*	32	8	12	.667	4	6	.667	2	2	1.000	1	6	7	5.5	0	0	5	4	0	2	22	22.
vs. Florida State	11/16/12	*	35	10	20	.500	1	4	.250	2	2	1.000	6	3	9	6.7	3	0	5	3	1	3	23	22.
vs. Notre Dame	11/17/12	*	40	8	20	.400	0	2	.000	5	6	.833	2	6	8	7.0	2	0	4	2	0	2	21	22.
UTSA	11/21/12	*	35	8	16	.500	2	4	.500	2	2	1.000	2	4	6	6.8	1	0	3	3	0	0	20	21.
CS NORTHRIDGE	11/24/12	*	33	9	17	.529	2	4	.500	12	12	1.000	3	3	6	6.7	2	0	1	2	0	0	32	23.
vs. Montana	11/28/12	*	31	6	12	.500	1	4	.250	5	6	.833	0	2	2	6.0	0	0	3	3	1	1	18	22.
at Iowa State	12/01/12	*	29	4	13	.308	1	4	.250	0	0	.000	1	1	2	5.5	2	0	3	5	0	2	9	20.
UTAH	12/08/12	*	34	2	10	.200	0	3	.000	10	10	1.000	2	4	6	5.6	2	0	1	1	0	1	14	20.
at Weber State	12/15/12	*	38	6	15	.400	1	2	.500	10	10	1.000	2	4	6	5.6	2	0	3	1	1	2	23	20.
EASTERN NM	12/18/12	*	26	9	15	.600	1	4	.250	0	0	.000	1	4	5	5.5	0	0	1	2	0	2	19	20.
at Baylor	12/21/12	*	33	6	14	.429	0	2	.000	1	1	1.000	1	3	4	5.4	2	0	3	2	0	1	13	19.
NORTHERN ARIZONA	12/27/12	*	25	5	10	.500	3	4	.750	2	2	1.000	3	1	4	5.3	1	0	4	3	0	2	15	19.
vs. Virginia Tech	12/29/12	*	35	14	25	.560	6	8	.750	8	9	.889	0	3	3	5.1	2	0	1	1	0	2	42	20.
LMU	01/03/13	*	31	6	13	.462	2	4	.500	6	6	1.000	3	6	9	5.4	0	0	1	1	0	1	20	20.9
at San Francisco	01/05/13	*	37	9	20	.450	1	2	.500	3	6	.500	0	4	4	5.3	1	0	1	1	0	0	22	20.9
PEPPERDINE	01/10/13	*	30	8	14	.571	1	3	.333	7	7	1.000	1	1	2	5.1	0	0	1	1	0	2	24	21.
at Santa Clara	01/12/13	*	35	10	14	.714	1	2	.500	3	4	.750	2	3	5	5.1	2	0	1	2	0	3	24	21.
SAINT MARY'S	01/16/13	*	38	8	16	.500	0	2	.000	7	8	.875	1	6	7	5.2	2	0	1	1	0	1	23	21.
SAN DIEGO	01/19/13	*	34	8	20	.400	0	3	.000	9	9	1.000	1	1	2	5.1	0	0	1	2	0	0	25	21.
at Gonzaga	01/24/13	*	33	0	9	.000	0	1	.000	1	2	.500	1	3	4	5.0	2	0	0	2	0	1	1	20.
at Portland	01/26/13	*	35	5	14	.357	2	4	.500	7	10	.700	1	2	3	4.9	3	0	2	2	0	3	19	20.
at Pepperdine	01/31/13	*	36	9	18	.500	3	6	.500	0	2	.000	0	2	2	4.8	1	0	3	3	0	0	21	20.
SANTA CLARA	02/02/13																							
at San Diego	02/07/13																							
SAN FRANCISCO	02/09/13																							
PORTLAND	02/16/13																							
UTAH STATE	02/19/13																							
at Saint Mary's	02/21/13																							
GONZAGA	02/28/13																							
at LMU	03/02/13																							
Totals		23	765	165	352	.469	32	80	.400	110	125	.880	34	76	110	4.8	31	0	49	48	3	31	472	20.

### 2012-13 SEASON HIGHS 42, vs. VT - 12/29/12 29, vs. VT - 12/29/12 1st H 2nd H 17, twice, last vs. USF - 1/5/13 REB 9, FSU - 11/16/12, LMU - 1/3/13 5, GSU - 11/13/12, vs. FSU - 11/16/12 AST STL 3, 3 times, last at Portland - 1/26/13 BI K 1, 3 times, last vs. WSU - 12/15/12 FGM 14, at VT - 12/29/12 **FGA** 25, at VT - 12/29/12 3PM 6, at VT - 12/29/12 3PA 8, at VT - 12/29/12 FTM 12, CSUN - 11/24/12 FTA 12, CSUN - 11/24/12


CAR	EER HIGHS
PTS	42, vs. VT – 12/29/12
REB	11, twice, last, at UTEP - 1/9/10
AST	6, Idaho State – 11/17/09
STL	4, Air Force – 2/13/10
BLK	2, Idaho State – 11/17/09
FGM	14, at VT - 12/29/12
FGA	25, at VT - 12/29/12
3PM	6, at VT - 12/29/12
3PA	8, twice, last at VT - 12/29/12
FTM	12, CSUN - 11/24/12
FTA	12. CSUN - 11/24/12

<b>MISCELLANE</b>	OUS	
	12-13	Career
Double-Figure PTS	21 (18-3)	42 (37-5)
20-plus Pts	15 (12-3)	19 (16-3)
Double-Figure REB	0 (0-0)	2 (2-0)
Double-Doubles	0 (0-0)	2 (2-0)
3-plus STL	3 (2-1)	5 (4-1)
3-plus BLK	0 (0-0)	0 (0-0)
3-plus 3-point FG	4 (4-0)	8 (7-1)
Scoring Leader	12 (10-2)	17 (15-2)
Rebound Leader	2 (1-1)	10 (8-2)
Assist Leader	5 (1-4)	7 (3-4)

CAREE	CAREER STATISTICS (ALL GAMES)																								
Year	GP	GS	Min	Avg	FG	FGA	Pct	3FG	FGA	Pct	FT	FTA	Pct	Off	Def	TR	Avg	PF	FO	Α	TO	Blk	Stl	Pts	Avg
2009-10	35	33	924	26.4	131	263	.498	25	68	.368	110	120	.917	49	97	146	4.2	53	0	54	41	5	26	397	11.3
2012-13	23	23	765	33.3	165	352	.469	32	80	.400	110	125	.880	34	76	110	4.8	31	0	49	48	3	31	472	20.5
TOTAL	58	56	1689	29.1	296	615	.481	57	148	.385	220	245	.898	83	173	256	4.4	84	0	103	89	8	57	869	15.0

CAREE	R STA	TISTI	CS (C	ONF	EREN	ICE G	AME	S)																	
Year	GP	GS	Min	Avg	FG	FGA	Pct	3FG	FGA	Pct	FT	FTA	Pct	Off	Def	TR	Avg	PF	FO	A	ТО	Blk	Stl	Pts	Avg
2009-10	16	16	424	26.5	57	129	.442	14	37	.378	51	55	.927	24	40	64	4.0	18	0	28	18	2	13	179	11.2
2012-13	9	9	309	34.3	63	138	.457	10	27	.370	43	54	.796	10	28	38	4.2	11	0	11	15	0	11	179	19.9
TOTAL	25	25	733	29.3	120	267	.449	24	64	.375	94	109	.862	34	68	102	4.1	29	0	39	33	2	24	358	14.3

BYU BASKETBALL AGUSTIN AMBROSINO



14, ENMU – 12/18/12 6, UTSA – 11/21/12

11, ENMU - 12/18/12

8, ENMU - 12/18/12

6. ENMU - 12/18/12

13, ENMU - 12/18/12

6. NAU - 12/27/12

**MISCELLANEOUS** 

Double-Figure PTS

Double-Figure REB

Double-Doubles

3-plus 3-point FG

Scoring Leader

Rebound Leader

Assist Leader

20-plus Pts

3-plus STL

3-plus BLK

1, ENMU - 12/18/12

2, 3 times, last vs. NAU - 12/27/12

1. GSU - 11/13/12. FSU - 11/16/12

2, 3 times, last vs. NAU - 12/27/12

2, twice, last vs. NAU - 12/27/12

12-13

1 (1-0)

0(0-0)

0(0-0)

0(0-0)

0(0-0)

0(0-0)

0 (0-0)

0(0-0)

1 (1-0)

0(0-0)

Career

0 (0-0)

0(0-0)

0(0-0)

0(0-0)

0(0-0)

0(0-0)

0 (0-0)

0 (0-0)

0(0-0)

0(0-0)

1, 3 times, last vs. LMU - 1/3/13

1st H 2nd H

REB

AST

STL

BI K

FGM

**FGA** 

3PM

3PA

FTM

FTA

5 — AGUSTIN AMBROSINO 6-8 • 225 • JUNIOR • FORWARD • CORDOBA, ARGENTINA (SALT LAKE CC)

### 2012-13 SEASON - PPG: 2.2 RPG: 1.7 APG: 0.4 SPG: 0.2 BPG: 0.1 FG%: .409 3FG%: .357 FT%: .250

### Last Time Out

· Played 2 minutes at Pepperdine

### In 2012-13

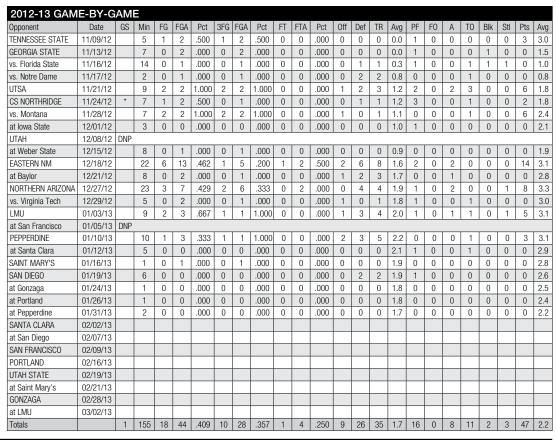
- · Contributed career highs against Eastern New Mexico with 14 points and 8 rebounds
- Hit 2 of 2 from three for 6 points against Montana
- Posted career highs of 6 points, 2 made threes, 3 rebounds and 2 assists vs. UTSA
- Post 3 points in his BYU debut vs. Tennessee State

### Before BYU

- Played at Salt Lake Community College for Todd Phillips in 2011-12
- Averaged 9.6 points and 5.3 rebounds while shooting .498 from the field, .438 from three and .778 from the free throw line as SLCC went 22-9
- · Earned All-SWAC honors

### \_..

- Parents are Nestor Ambrosino and Maria Alejandra Noriega and has two sisters
- · His father Nestor played minor league basketball in Argentina



CAREE	r sta	TIST	ICS (A	ALL G	AMES	S)																			
Year	GP	GS	Min	Avg	FG	FGA	Pct	3FG	FGA	Pct	FT	FTA	Pct	Off	Def	TR	Avg	PF	FO	Α	TO	Blk	Stl	Pts	Avg
2012-13	21	1	155	7.4	18	44	.409	10	28	.357	1	4	.250	9	26	35	1.7	16	0	8	11	2	3	47	2.2
2012-13	21	1	155	7.4	18	44	.409	10	28	.357	1	4	.250	9	26	35	1.7	16	0	8	11	2	3	47	2.2

CAREE	R STA	TIST	ics (c	CONF	EREN	ICE G	AME	S)																	
Year	GP	GS	Min	Avg	FG	FGA	Pct	3FG	FGA	Pct	FT	FTA	Pct	Off	Def	TR	Avg	PF	FO	Α	TO	Blk	Stl	Pts	Avg
2012-13	8	0	35	4.4	3	7	.429	2	3	.667	0	0	.000	3	8	11	1.4	3	0	1	3	0	1	8	1.0
2012-13	8	0	35	4.4	3	7	.429	2	3	.667	0	0	.000	3	8	11	1.4	3	0	1	3	0	1	8	1.0



BYU BASKETBALL MATT CARLINO

# 10 — MATT CARLINO 6-2 • 175 • SOPHOMORE • GUARD • SCOTTSDALE, ARIZ. (BLOOMINGTON SOUTH HS) 2012-13 SEASON — PPG: 10.6 RPG: 3.3 APG: 4.4 SPG: 2.1 BPG: 0.0 FG%: .418 3FG%: .306 FT%: .714

BYUcougars.com

### Last Time Out

 Finished with 12 points, shooting 5 for 5 from the free throw line, and had 5 rebounds, 3 steals and 4 assists at Pepperdine

### In 2012-13

- Has posted 4-plus assists 14 times, including the last 9 games
- · Has scored in double figures in the last 9 games
- Is averaging 15.9 ppg and 5.1 apg through WCC action
- · Scored a season-high 24 points, shooting 10 for 17 from the field, at Portland
- Had back-to-back 20-point games against LMU and USF with 21 and 22 points, respectively
- Had 19 points, 5 assists and 3 steals and made a career-high 5 3-pointers against Utah

### In 2011-12

- Named All-WCC Honorable Mention and to the WCC All-Freshman Team
- · Averaged 12.2 points, 4.6 assists, 3.0 rebounds and 1.4 steals and started in 24 of 25 games played

### Other

- Redshirted at BYU in 2010-11 after transferring from UCLA
- Led Bloomington South to a 23-1 record while averaging 13.4 points, 5.9 rebounds and 4.3 assists per game

2012-13 GAM	E-BY-G	AM	=																					
Opponent	Date	GS	Min	FG	FGA	Pct	3FG	FGA	Pct	FT	FTA	Pct	Off	Def	TR	Avg	PF	F0	Α	TO	Blk	Stl	Pts	Avg
TENNESSEE STATE	11/09/12	*	30	3	6	.500	0	3	.000	3	4	.750	0	5	5	5.0	2	0	10	4	0	1	9	9.0
GEORGIA STATE	11/13/12	*	32	5	8	.625	1	2	.500	0	0	.000	0	4	4	4.5	1	0	7	4	0	4	11	10.0
vs. Florida State	11/16/12	*	16	0	9	.000	0	4	.000	0	1	.000	2	1	3	4.0	0	0	2	2	0	0	0	6.7
vs. Notre Dame	11/17/12	*	30	1	5	.200	0	4	.000	0	0	.000	0	2	2	3.5	0	0	3	0	0	2	2	5.5
UTSA	11/21/12	*	10	1	8	.125	0	2	.000	0	0	.000	2	0	2	3.2	1	0	3	1	0	0	2	4.8
CS NORTHRIDGE	11/24/12		20	4	9	.444	0	2	.000	0	0	.000	2	0	2	3.0	1	0	6	1	0	1	8	5.3
vs. Montana	11/28/12		24	2	4	.500	1	1	1.000	1	2	.500	1	1	2	2.9	2	0	2	0	0	1	6	5.4
at Iowa State	12/01/12		24	5	11	.455	1	4	.250	1	1	1.000	0	3	3	2.9	1	0	3	1	0	0	12	6.3
UTAH	12/08/12		30	7	13	.538	5	10	.500	0	0	.000	0	3	3	2.9	2	0	5	2	0	3	19	7.7
at Weber State	12/15/12	*	30	3	7	.429	0	3	.000	0	0	.000	0	4	4	3.0	3	0	2	6	0	1	6	7.5
EASTERN NM	12/18/12	*	16	1	3	.333	1	2	.500	0	0	.000	1	1	2	2.9	1	0	3	2	0	3	3	7.1
at Baylor	12/21/12	*	27	4	9	.444	0	2	.000	0	0	.000	1	2	3	2.9	3	0	1	3	0	1	8	7.2
NORTHERN ARIZONA	12/27/12	*	18	3	9	.333	0	1	.000	0	0	.000	0	2	2	2.8	1	0	6	3	0	2	6	7.1
vs. Virginia Tech	12/29/12	*	20	3	7	.429	0	1	.000	3	4	.750	2	2	4	2.9	3	0	2	2	0	1	9	7.2
LMU	01/03/13	*	33	7	15	.467	4	8	.500	3	5	.600	1	4	5	3.1	0	0	5	4	0	4	21	8.1
at San Francisco	01/05/13	*	38	8	15	.533	2	6	.333	4	6	.667	1	6	7	3.3	2	0	4	1	0	5	22	9.0
PEPPERDINE	01/10/13	*	25	4	8	.500	3	4	.750	2	3	.667	0	4	4	3.4	2	0	4	0	0	2	13	9.2
at Santa Clara	01/12/13	*	35	5	14	.357	1	4	.250	2	2	1.000	2	3	5	3.4	2	0	8	0	0	3	13	9.4
SAINT MARY'S	01/16/13	*	34	6	12	.500	2	4	.500	2	3	.667	0	4	4	3.5	2	0	5	6	0	0	16	9.8
SAN DIEGO	01/19/13	*	29	5	14	.357	1	6	.167	0	1	.000	0	3	3	3.5	1	0	6	0	0	3	11	9.9
at Gonzaga	01/24/13	*	32	4	11	.364	1	7	.143	2	2	1.000	0	1	1	3.3	2	0	4	4	0	4	11	9.9
at Portland	01/26/13	*	37	10	17	.588	2	2	1.000	2	3	.667	1	1	2	3.3	1	0	6	2	0	4	24	10.5
at Pepperdine	01/31/13	*	31	3	11	.273	1	3	.333	5	5	1.000	2	3	5	3.3	1	0	4	3	0	3	12	10.6
SANTA CLARA	02/02/13																							
at San Diego	02/07/13																							
SAN FRANCISCO	02/09/13																							
PORTLAND	02/16/13																							
UTAH STATE	02/19/13																							
at Saint Mary's	02/21/13																							
GONZAGA	02/28/13																							
at LMU	03/02/13																							
Totals		19	621	94	225	.418	26	85	.306	30	42	.714	18	59	77	3.3	34	0	101	51	0	48	244	10.6

### 2012-13 SEASON HIGHS

PIS	24, at Portland – 1/26/13
1st H	12, LMU - 1/3/13
2nd H	16, at Portland – 1/26/13
REB	7, at USF - 1/5/13
AST	10, Tennessee State - 11/9/12
STL	5, at USF - 1/5/13
BLK	_
FGM	10, at Portland – 1/26/13
FGA	17, at Portland – 1/26/13
3PM	5, Utah - 12/8/12
3PA	10, Utah – 12/8/12
FTM	5, at Pepperdine – 1/31/13
FTA	6. at USF - 1/5/13

### CAREER HIGHS

PTS	30, at San Francisco – 2/16/12
REB	7, 3 times, last at USF – 1/5/13
AST	11, Buffalo – 12/20/11
STL	5, at USF - 1/5/13
BLK	1, 7 times, last vs. San Diego - 3/2/12
FGM	13, at San Francisco – 2/16/12
FGA	23, at Gonzaga – 2/23/12
3PM	5, Utah - 12/8/12
3PA	10, Utah – 12/8/12
FTM	7, at Portland – 2/4/12
FTA	8, at Portland – 2/4/12

MISCELLANE	OUS	
	12-13	Career
Double-Figure PTS	12 (10-2)	26 (19-7)
20-plus Pts	3 (3-0)	6 (6-0)
Double-Figure REB	0 (0-0)	0 (0-0)
Double-Doubles	0 (0-0)	1 (1-0)
3-plus STL	10 (9-1)	15 (14-1)
3-plus BLK	0 (0-0)	0 (0-0)
3-plus 3-point FG	2 (2-0)	9 (6-3)
Scoring Leader	4 (4-0)	7 (5-2)
Rebound Leader	0 (0-0)	0 (0-0)
Assist Leader	14 (12-2)	27 (20-7)

CAREE	R STA	TIST	ICS (A	LL G	AME	S)																			
Year	GP	GS	Min	Avg	FG	FGA	Pct	3FG	FGA	Pct	FT	FTA	Pct	Off	Def	TR	Avg	PF	FO	Α	TO	Blk	Stl	Pts	Avg
2011-12	25	24	692	27.7	110	274	.401	41	124	.331	44	58	.759	9	66	75	3.0	58	2	115	75	7	36	305	12.2
2012-13	23	19	621	27.0	94	225	.418	26	85	.306	30	42	.714	18	59	77	3.3	34	0	101	51	0	48	244	10.6
TOTAL	48	43	1313	27.4	204	499	.409	67	209	.321	74	100	.740	27	125	152	3.2	92	2	216	126	7	84	549	11.4

CAREE	r sta	TIST	ICS (C	CONF	EREN	ICE G	AME	S)																	
Year	GP	GS	Min	Avg	FG	FGA	Pct	3FG	FGA	Pct	FT	FTA	Pct	Off	Def	TR	Avg	PF	FO	A	ТО	Blk	StI	Pts	Avg
2011-12	16	16	437	27.3	72	177	.407	23	77	.299	29	41	.707	7	43	50	3.1	37	2	74	36	4	22	196	12.3
2012-13	9	9	294	32.7	52	117	.444	17	44	.386	22	30	.733	7	29	36	4.0	13	0	46	20	0	28	143	15.9
TOTAL	25	25	731	29.2	124	294	.422	40	121	.331	51	71	.718	14	72	86	3.4	50	2	120	56	4	50	339	13.6



BYU BASKETBALL JOSH SHARP

### 12 - JOSH SHARP

6-7 • 185 • SOPHOMORE • FORWARD • HIGHLAND, UTAH (UTAH)

### 2012-13 SEASON - PPG: 4.9 RPG: 4.5 APG: 0.7 SPG: 0.4 BPG: 0.3 FG%: .561 3FG%: .333 FT%: .621

### Last Time Out

• Played 10 minutes, had 2 rebounds at Pepperdine

### In 2012-13

- Scored a career-high 14 point on 5 of 6 shooting from the field and 4 of 6 shooting from the free throw line
- Finished with 12 rebounds against LMU, 8 of them coming on the offensive end to tie for the 2nd most in BYU history
- Posted 10 points, 3 rebounds and 1 assist vs. Virginia Tech
- Scored a career-high 13 points on 6 of 8 shooting and added 8 rebounds vs. Montana
- Scored a then career-best 9 points and added 3 rebounds and 2 blocks vs. CSUN
- Totaled 7 points and 10 rebounds vs. Notre Dame

### In 2011-12

• Played in 28 games and averaged 1.2 points and 1.4 rebounds ... received Bronze Honors on the WCC Commissioner's Honor Roll

### Other

- · Parents are Joe and Debbie Sharp
- · Wife's name is Jordan
- Served a mission for The Church of Jesus Christ of Latter-day Saints in Houston

Opponent	Date	GS	Min	FG	FGA	Pct	3FG	FGA	Pct	FT	FTA	Pct	Off	Def	TR	Avg	PF	F0	Α	TO	Blk	Stl	Pts	A۷
TENNESSEE STATE	11/09/12	*	26	3	5	.600	0	0	.000	1	2	.500	1	2	3	3.0	3	0	1	3	2	0	7	7.
GEORGIA STATE	11/13/12	*	25	2	4	.500	0	0	.000	0	0	.000	3	3	6	4.5	2	0	0	1	0	1	4	5.
vs. Florida State	11/16/12	*	9	0	0	.000	0	0	.000	0	0	.000	0	0	0	3.0	3	0	0	0	1	0	0	3.
vs. Notre Dame	11/17/12	*	38	2	6	.333	0	1	.000	3	3	1.000	7	3	10	4.8	3	0	1	1	0	0	7	4.
UTSA	11/21/12	*	30	4	5	.800	0	0	.000	0	0	.000	2	4	6	5.0	2	0	0	1	1	1	8	5.
CS NORTHRIDGE	11/24/12		23	4	7	.571	0	0	.000	1	2	.500	1	2	3	4.7	3	0	1	2	2	0	9	5.
vs. Montana	11/28/12	*	25	6	8	.750	0	0	.000	1	2	.500	5	3	8	5.1	3	0	0	1	0	0	13	6.
at Iowa State	12/01/12	*	12	0	0	.000	0	0	.000	0	0	.000	0	2	2	4.8	1	0	0	1	1	0	0	6.
UTAH	12/08/12	*	31	1	6	.167	0	1	.000	0	2	.000	3	6	9	5.2	4	0	0	0	0	2	2	5.
at Weber State	12/15/12	*	8	0	0	.000	0	0	.000	0	0	.000	0	2	2	4.9	4	0	1	0	0	0	0	5.
EASTERN NM	12/18/12		13	2	3	.667	0	0	.000	2	2	1.000	2	1	3	4.7	2	0	0	0	0	0	6	5.
at Baylor	12/21/12		10	0	0	.000	0	0	.000	0	0	.000	0	2	2	4.5	1	0	0	0	0	0	0	4.
NORTHERN ARIZONA	12/27/12	*	13	1	3	.333	0	0	.000	0	0	.000	0	4	4	4.5	0	0	1	1	0	0	2	4.
vs. Virginia Tech	12/29/12	*	24	3	5	.600	0	1	.000	4	5	.800	1	2	3	4.4	2	0	1	0	0	0	10	4.
LMU	01/03/13	*	27	3	5	.600	0	0	.000	1	2	.500	8	4	12	4.9	1	0	2	2	0	2	7	5.
at San Francisco	01/05/13	*	35	3	4	.750	0	0	.000	0	1	.000	4	6	10	5.2	1	0	0	2	0	0	6	5.
PEPPERDINE	01/10/13	*	19	0	3	.000	0	0	.000	0	0	.000	4	1	5	5.2	0	0	0	0	0	0	0	4.
at Santa Clara	01/12/13	*	33	2	5	.400	1	1	1.000	0	0	.000	3	2	5	5.2	1	0	2	1	0	2	5	4.
SAINT MARY'S	01/16/13	*	18	1	1	1.000	1	1	1.000	0	0	.000	1	1	2	5.0	2	0	2	0	0	1	3	4.
SAN DIEGO	01/19/13	*	10	1	1	1.000	0	0	.000	1	2	.500	0	1	1	4.8	4	0	1	0	0	0	3	4.
at Gonzaga	01/24/13	*	18	5	6	.833	0	1	.000	4	6	.667	0	1	1	4.6	4	0	0	0	0	0	14	5.
at Portland	01/26/13	*	27	3	4	.750	0	0	.000	0	0	.000	4	1	5	4.6	3	0	2	1	0	0	6	5.
at Pepperdine	01/31/13	*	10	0	1	.000	0	0	.000	0	0	.000	0	2	2	4.5	1	0	0	0	0	0	0	4.
SANTA CLARA	02/02/13																							
at San Diego	02/07/13																							
SAN FRANCISCO	02/09/13																							
PORTLAND	02/16/13																							Г
UTAH STATE	02/19/13																							
at Saint Mary's	02/21/13																							
GONZAGA	02/28/13																							
at LMU	03/02/13																							
Totals		20	484	46	82	.561	2	6	.333	18	29	.621	49	55	104	4.5	50	0	15	17	7	9	112	4



CAR	EER HIGHS
PTS	14, at Gonzaga – 1/24/13
REB	12, LMU – 1/3/13
AST	3, Longwood – 11/18/11
STL	2, Utah - 12/8/12, LMU - 1/3/13
BLK	2, twice, last CSUN - 11/24/12
FGM	6, vs. Montana – 11/28/12
FGA	8, vs. Montana – 11/28/12
3PM	1, 3 times, last vs. SMC - 1/16/13
3PA	1, 11 times, last at Gonzaga – 1/24/13
FTM	4, twice, last at Gonzaga – 1/24/13
FTA	6, at Gonzaga – 1/24/13

<b>MISCELLANE</b>	OUS	
	12-13	Career
Double-Figure PTS	3 (2-1)	3 (2-1)
20-plus Pts	0 (0-0)	0 (0-0)
Double-Figure REB	3 (2-1)	3 (2-1)
Double-Doubles	0 (0-0)	0 (0-0)
3-plus STL	0 (0-0)	0 (0-0)
3-plus BLK	0 (0-0)	0 (0-0)
3-plus 3-point FG	0 (0-0)	0 (0-0)
Scoring Leader	1 (0-1)	1 (0-1)
Rebound Leader	4 (3-1)	3 (2-1)
Assist Leader	0 (0-0)	0 (0-0)

CAREE	R STA	TIST	ICS (A	ALL G	AMES	S)																			
Year	GP	GS	Min	Avg	FG	FGA	Pct	3FG	FGA	Pct	FT	FTA	Pct	Off	Def	TR	Avg	PF	FO	Α	ТО	Blk	Stl	Pts	Avg
2011-12	28	0	197	7.0	9	23	.391	1	5	.200	14	23	.609	16	22	38	1.4	21	0	12	12	3	4	33	1.2
2012-13	23	20	484	21.0	46	82	.561	2	6	.333	18	29	.621	49	55	104	4.5	50	0	15	17	7	9	112	4.9
TOTAL	51	20	681	13.4	55	105	.524	3	11	.273	32	52	.615	65	77	142	2.8	71	0	27	29	10	13	145	2.8

CAREE	R STA	TIST	ICS (C	ONF	EREN	ICE G	AME	S)																	
Year	GP	GS	Min	Avg	FG	FGA	Pct	3FG	FGA	Pct	FT	FTA	Pct	Off	Def	TR	Avg	PF	FO	Α	TO	Blk	Stl	Pts	Avg
2011-12	13	0	63	4.8	0	4	.000	0	1	.000	10	14	.714	6	4	10	0.8	7	0	3	2	3	2	10	0.8
2012-13	9	9	197	21.9	18	30	.600	2	3	.667	6	11	.545	24	19	43	4.8	17	0	9	6	0	5	44	4.9
TOTAL	22	9	260	11.8	18	34	.529	2	4	.500	16	25	.640	30	23	53	2.4	24	0	12	8	3	7	54	2.5



BYU BASKETBALL BROCK ZYLSTRA

### 13 - BROCK ZYLSTRA

6-6 • 210 • SENIOR • GUARD • LA VERNE, CALIF, (BONITA HS)

BYUcougars.com

### 2012-13 SEASON - PPG: 6.8 RPG: 3.7 APG: 2.2 SPG: 1.0 BPG: 0.2 FG%: .415 3FG%: .347 FT%: .731

### Last Time Out

• Had 2 rebounds and 1 assist at Pepperdine

### In 2012-13

- · Has hit a three in 15 of 23 games including 2+ threes in 9 of 23 games and has scored in double figures 7 times
- Scored a season-high 16 points at San Francisco, hit 3 of 4 threes and added 7 boards and 2 steals
- Had 15 points and hit 3 of 4 threes at Santa Clara
- Posted 14 points, 7 rebounds, 5 assists and 1 block vs. CSUN
- · Against Florida State had 10 points, 3 rebounds, 4 assists and 4 steals
- Against Tennessee State posted 11 points, 4 rebounds and 1 assist and hit 2 threes

### In 2011-12

- · Received the Most Improved Player Award at the team banquet and Bronze Honors on the WCC Commissioner's Honor Roll
- Posted season highs of 26 points, 9 rebounds, 5 assists and 4 steals

## Other

- Parents are Dave and Maxine Zylstra
- · Wife's name is Sarah and they have a daughter, Sophia

2012-13 GAM	E-BY-G	AMI	=																					
Opponent	Date	GS	Min	FG	FGA	Pct	3FG	FGA	Pct	FT	FTA	Pct	Off	Def	TR	Avg	PF	F0	Α	T0	Blk	Stl	Pts	Avg
TENNESSEE STATE	11/09/12	*	22	4	7	.571	2	4	.500	1	1	1.000	0	4	4	4.0	2	0	1	1	0	0	11	11.0
GEORGIA STATE	11/13/12	*	16	3	7	.429	2	5	.400	0	0	.000	0	2	2	3.0	3	0	1	1	0	1	8	9.5
vs. Florida State	11/16/12	*	31	3	10	.300	2	5	.400	2	2	1.000	1	2	3	3.0	3	0	4	0	0	4	10	9.7
vs. Notre Dame	11/17/12	*	35	4	9	.444	2	4	.500	0	0	.000	0	4	4	3.3	3	0	3	2	0	0	10	9.8
UTSA	11/21/12	*	32	2	5	.400	1	3	.333	0	0	.000	0	5	5	3.6	0	0	3	0	0	1	5	8.8
CS NORTHRIDGE	11/24/12	*	36	4	9	.444	2	5	.400	4	5	.800	0	7	7	4.2	4	0	5	2	1	2	14	9.7
vs. Montana	11/28/12	*	28	3	6	.500	2	5	.400	0	0	.000	1	4	5	4.3	4	0	2	1	0	1	8	9.4
at Iowa State	12/01/12	*	28	3	8	.375	1	5	.200	1	2	.500	1	2	3	4.1	2	0	2	1	0	2	8	9.3
UTAH	12/08/12	*	21	0	6	.000	0	4	.000	0	0	.000	0	5	5	4.2	1	0	1	3	0	0	0	8.2
at Weber State	12/15/12		11	0	2	.000	0	1	.000	0	0	.000	1	1	2	4.0	0	0	0	1	0	0	0	7.4
EASTERN NM	12/18/12		11	2	3	.667	1	1	1.000	1	2	.500	0	2	2	3.8	0	0	0	0	0	0	6	7.3
at Baylor	12/21/12		11	1	1	1.000	0	0	.000	0	0	.000	0	0	0	3.5	3	0	0	0	0	0	2	6.8
NORTHERN ARIZONA	12/27/12	*	19	2	4	.500	0	1	.000	2	3	.667	2	2	4	3.5	1	0	2	0	1	3	6	6.8
vs. Virginia Tech	12/29/12	*	17	1	5	.200	0	2	.000	0	0	.000	2	2	4	3.6	1	0	4	1	0	0	2	6.4
LMU	01/03/13	*	13	1	5	.200	0	3	.000	2	2	1.000	0	3	3	3.5	2	0	0	2	0	0	4	6.3
at San Francisco	01/05/13	*	34	6	8	.750	3	4	.750	1	2	.500	1	6	7	3.8	2	0	1	1	1	2	16	6.9
PEPPERDINE	01/10/13	*	27	2	7	.286	0	4	.000	1	2	.500	0	4	4	3.8	2	0	6	1	0	3	5	6.8
at Santa Clara	01/12/13	*	23	6	8	.750	3	4	.750	0	0	.000	0	2	2	3.7	4	0	3	0	0	0	15	7.2
SAINT MARY'S	01/16/13	*	33	2	2	1.000	2	2	1.000	0	0	.000	0	4	4	3.7	0	0	3	2	1	0	6	7.2
SAN DIEGO	01/19/13	*	29	4	8	.500	1	4	.250	1	2	.500	2	5	7	3.9	0	0	4	2	0	2	10	7.3
at Gonzaga	01/24/13	*	20	1	6	.167	1	2	.500	3	3	1.000	1	3	4	3.9	2	0	1	1	0	1	6	7.2
at Portland	01/26/13	*	24	2	6	.333	1	4	.250	0	0	.000	0	3	3	3.8	5	1	3	2	0	2	5	7.1
at Pepperdine	01/31/13	*	25	0	3	.000	0	3	.000	0	0	.000	0	2	2	3.7	2	0	1	2	0	0	0	6.8
SANTA CLARA	02/02/13																							
at San Diego	02/07/13																							
SAN FRANCISCO	02/09/13																							
PORTLAND	02/16/13																							
UTAH STATE	02/19/13																							
at Saint Mary's	02/21/13																							
GONZAGA	02/28/13																							
at LMU	03/02/13																							
Totals		20	546	56	135	.415	26	75	.347	19	26	.731	12	74	86	3.7	46	1	50	26	4	24	157	6.8

# PTS 16, at USF - 1/5/13 1st H 13, at SCU - 1/12/13 2nd H 9, CSUN - 11/24/12 REB 7, 3 times, last vs. USD - 1/19/13

2012-13 SEASON HIGHS

REB 7, 3 times, last vs. USD – 1/19/13
AST 6, Pepperdine – 1/10/13
STL 4, vs. Florida State – 11/16/12
BLK 1, 4 times, last vs. SMC – 1/16/13
FGM 6, at USF – 1/5/13, at SCU – 1/12/13
FGA 10, vs. Florida State – 11/16/12

3PA 5, 5 times, last at Iowa State – 12/1/12

FTM 4, CSUN – 11/24/12

FTA 5, CSUN – 11/24/12

3, at USF - 1/5/13, at SCU - 1/12/13

3PM

PTS	26, Buffalo – 12/20/11
REB	9, Portland – 2/25/12
AST	6, Pepperdine – 1/10/13
STL	4, three times, last vs. FSU - 11/16/12
BLK	1, 11 times, last at USF - 1/5/13
FGM	9, Buffalo – 12/20/11
FGA	16, Buffalo – 12/20/11
3PM	6, vs. San Francisco - 1/7/12

3PA 10, Buffalo – 12/20/11 FTM 6, at Portland – 2/4/12 FTA 9, at Portland – 2/4/12

**CAREER HIGHS** 

MISCELLANE	ous	
	12-13	Career
Double-Figure PTS	7 (5-2)	16 (14-2)
20-plus Pts	0 (0-0)	4 (4-0)
Double-Figure REB	0 (0-0)	0 (0-0)
Double-Doubles	0 (0-0)	0 (0-0)
3-plus STL	3 (2-1)	6 (4-2)
3-plus BLK	0 (0-0)	0 (0-0)
3-plus 3-point FG	2 (2-0)	9 (9-0)
Scoring Leader	0 (0-0)	4 (4-0)
Rebound Leader	0 (0-0)	2 (2-0)
Assist Leader	2 (2-0)	3 (2-1)

CAREE	R STA	TIST	ICS (A	LL G	AMES	S)																			
Year	GP	GS	Min	Avg	FG	FGA	Pct	3FG	FGA	Pct	FT	FTA	Pct	Off	Def	TR	Avg	PF	FO	Α	TO	Blk	Stl	Pts	Avg
2009-10	20	0	63	3.2	7	18	.389	0	3	.000	5	8	.625	2	11	13	0.7	4	0	2	4	1	1	19	1.0
2010-11	29	0	150	5.2	10	32	.313	6	22	.273	7	12	.583	5	19	24	0.8	13	0	9	4	0	8	33	1.1
2011-12	34	28	959	28.2	97	213	.455	50	133	.376	38	59	.644	32	115	147	4.3	60	0	64	48	7	40	282	8.3
2012-13	23	20	546	23.7	56	135	.415	26	75	.347	19	26	.731	12	74	86	3.7	46	1	50	26	4	24	157	6.8
TOTAL	106	48	1718	16.2	170	398	.427	82	233	.352	69	105	.657	51	219	270	2.5	123	1	125	82	12	73	491	4.6

CAREE	R STA	TIST	CS (C	ONF	EREN	ICE G	AMES	S)																	
Year	GP	GS	Min	Avg	FG	FGA	Pct	3FG	FGA	Pct	FT	FTA	Pct	Off	Def	TR	Avg	PF	FO	Α	TO	Blk	Stl	Pts	Avg
2009-10	8	0	24	3.0	3	7	.429	0	1	.000	2	4	.500	1	1	2	0.3	2	0	1	2	0	0	8	1.0
2010-11	11	0	40	3.6	2	7	.286	0	3	.000	3	7	.429	2	5	7	0.6	4	0	2	0	0	2	7	0.6
2011-12	15	9	426	28.4	41	88	.466	20	57	.351	20	33	.606	17	57	74	4.9	27	0	23	19	2	17	122	8.1
2012-13	9	9	228	25.3	24	53	.453	11	30	.367	8	11	.727	4	32	36	4.0	19	1	22	13	2	10	67	7.4
TOTAL	43	18	718	16.7	70	155	.452	31	91	.341	33	55	.600	24	95	119	2.8	52	1	48	34	4	29	204	4.7

BYU BASKETBALL ANSON WINDER

20 - ANSON WINDER

6-3 • 195 • SOPHOMORE • GUARD • LAS VEGAS, NEV. (BISHOP GORMAN HS)

### 2012-13 SEASON - PPG: 2.7 RPG: 1.3 APG: 0.6 SPG: 0.7 BPG: 0.1 FG%: .400 3FG%: .313 FT%: .609

### Last Time Out

 Contributed 6 points, made a season-high 2 3-pointers, had a season-high 3 steals and had 1 assist at Pepperdine

### BYUcougars.com

### In 2012-13

- Averaging 6.2 points in the last six games
- Has had four-straight games with 6 points and at least 2 assists and 1 steal
- Had 6 points, 1 rebound, 2 assists and 2 steals at Gonzaga
- Had 10 points and 4 rebounds at Santa Clara
- Had 6 points in 10 minutes vs. San Diego

### In 2011-12

- Started 15 times and played in 34 games
- Posted season highs of 20 points, 4 rebounds, 9 assists, 4 steals and 2 blocks
- Was BYU's assist leader in 7 games, scored in double figures 5 times and had 3-plus steals 7 times

### Other

- Parents are Chuck Winder and Teresa Williams
- Also recruited by Nevada, SMU, Portland, UC Riverside and Idaho

2012-13 GAM Opponent	Date	GS	Min	FG	FGA	Pct	3FG	FGA	Pct	FT	FTA	Pct	Off	Def	TR	Avg	PF	F0	Α	TO	Blk	Stl	Pts	Avg
TENNESSEE STATE	11/09/12	DNP	141111	l i a	1 Cart	100	J OI G	1 0, 1	1 00	•••	1 171	100	OII	Doi		7119	•••	1.0		10	Dirk	Oti	1 10	Trwg
GEORGIA STATE	11/13/12	DNP																						
vs. Florida State	11/16/12	D	1	0	0	.000	0	0	.000	0	0	.000	0	0	0	0.0	1	0	0	0	0	0	0	0.0
vs. Notre Dame	11/17/12	DNP		_	_		_							_									_	
UTSA	11/21/12		2	0	0	.000	0	0	.000	1	2	.500	0	0	0	0.0	0	0	0	0	0	0	1	0.5
CS NORTHRIDGE	11/24/12		7	0	0	.000	0	0	.000	0	0	.000	0	0	0	0.0	0	0	0	0	0	0	0	0.3
vs. Montana	11/28/12		4	0	1	.000	0	1	.000	0	0	.000	0	0	0	0.0	0	0	0	0	0	0	0	0.3
at Iowa State	12/01/12		4	0	0	.000	0	0	.000	0	0	.000	1	1	2	0.4	1	0	0	0	0	0	0	0.2
UTAH	12/08/12		8	1	4	.250	0	2	.000	1	2	.500	0	1	1	0.5	0	0	0	0	0	0	3	0.7
at Weber State	12/15/12	DNP																<u> </u>						
EASTERN NM	12/18/12		14	1	4	.250	0	1	.000	1	2	.500	0	1	1	0.6	0	0	3	1	1	1	3	1.0
at Baylor	12/21/12		6	0	1	.000	0	0	.000	0	0	.000	0	0	0	0.5	0	0	0	0	0	0	0	0.9
NORTHERN ARIZONA	12/27/12		17	0	2	.000	0	2	.000	1	2	.500	0	3	3	0.8	2	0	2	1	0	1	1	0.9
vs. Virginia Tech	12/29/12		4	0	1	.000	0	0	.000	0	0	.000	0	1	1	0.8	2	0	1	1	0	0	0	0.8
LMU	01/03/13		4	2	2	1.000	0	0	.000	0	1	.000	0	0	0	0.7	0	0	0	0	0	2	4	1.1
at San Francisco	01/05/13		1	0	0	.000	0	0	.000	0	0	.000	1	0	1	0.8	1	0	0	1	0	0	0	1.0
PEPPERDINE	01/10/13		5	1	2	.500	0	0	.000	0	0	.000	0	0	0	0.7	0	0	0	0	0	1	2	1.1
at Santa Clara	01/12/13		14	2	5	.400	0	0	.000	6	8	.750	1	3	4	0.9	2	0	0	0	1	1	10	1.7
SAINT MARY'S	01/16/13		14	1	1	1.000	1	1	1.000	0	0	.000	0	4	4	1.1	1	0	1	0	0	0	3	1.8
SAN DIEGO	01/19/13		10	2	2	1.000	1	1	1.000	1	1	1.000	1	1	2	1.2	3	0	0	1	0	1	6	2.1
at Gonzaga	01/24/13		18	2	8	.250	1	4	.250	1	2	.500	1	0	1	1.2	2	0	2	0	0	2	6	2.3
at Portland	01/26/13		15	2	3	.667	0	1	.000	2	3	.667	1	2	3	1.3	2	0	1	1	0	1	6	2.5
at Pepperdine	01/31/13		25	2	4	.500	2	3	.667	0	0	.000	0	1	1	1.3	2	0	1	0	0	3	6	2.7
SANTA CLARA	02/02/13																							
at San Diego	02/07/13																							
SAN FRANCISCO	02/09/13																							
PORTLAND	02/16/13																							
UTAH STATE	02/19/13																							
at Saint Mary's	02/21/13																							
GONZAGA	02/28/13																							
at LMU	03/02/13																							
Totals		0	173	16	40	.400	5	16	.313	14	23	.609	6	18	24	1.3	19	0	11	6	2	13	51	2.7

### 2012-13 SEASON HIGHS

PIS	10, at 500 – 1/12/13
1st H	4, at SCU - 1/12/13
2nd H	6,3 times, last at Pepp - 1/31/13
REB	4, at SCU - 1/12/13, SMC - 1/16/13
AST	3, ENMU - 12/18/12
STL	3, at Pepperdine – 1/31/13
BLK	1, ENMU – 12/18/12
FGM	2, 5 times, last at Pepp - 1/31/13
FGA	8, at Gonzaga – 1/24/13
3PM	2, at Pepperdine - 1/31/13
3PA	4, at Gonzaga – 1/24/13
FTM	6, at SCU - 1/12/13
FTA	8, at SCU - 1/12/13

### **CAREER HIGHS**

_	
PTS	20, Buffalo – 12/20/11
REB	6, at San Francisco – 2/16/12
AST	9, vs. Northern Arizona – 11/30/11
STL	4, vs. Nevada - 11/25/11
BLK	2, vs. Northern Arizona – 11/30/11
FGM	7, Buffalo – 12/20/11
FGA	9, vs. Nevada - 11/25/11
3PM	6, Buffalo – 12/20/11
3PA	7, twice, last, Pepperdine - 2/11/12
FTM	6, at SCU - 1/12/13
FTA	8, at SCU - 1/12/13

MISCELLANE	OUS	
	12-13	Career
Double-Figure PTS	1 (1-0)	6 (6-0)
20-plus Pts	0 (0-0)	1 (1-0)
Double-Figure REB	0 (0-0)	0 (0-0)
Double-Doubles	0 (0-0)	0 (0-0)
3-plus STL	1 (1-0)	8 (6-2)
3-plus BLK	0 (0-0)	0 (0-0)
3-plus 3-point FG	0 (0-0)	2 (2-0)
Scoring Leader	0 (0-0)	0 (0-0)
Rebound Leader	0 (0-0)	1 (1-0)
Assist Leader	0 (0-0)	7 (7-0)

CAREE	R STA	TIST	ICS (A	ALL G	AMES	S)																			
Year	GP	GS	Min	Avg	FG	FGA	Pct	3FG	FGA	Pct	FT	FTA	Pct	Off	Def	TR	Avg	PF	FO	Α	ТО	Blk	Stl	Pts	Avg
2011-12	34	15	551	16.2	48	131	.366	25	84	.298	26	41	.634	3	50	53	1.6	40	0	57	32	3	35	147	4.3
2012-13	19	0	173	9.1	16	40	.400	5	16	.313	14	23	.609	6	18	24	1.3	19	0	11	6	2	13	51	2.7
TOTAL	53	15	724	13.7	64	171	.374	30	100	.300	40	64	.625	9	68	77	1.5	59	0	68	38	5	48	198	3.7

CAREE	R STA	TIST	ics (c	CONF	EREN	ICE G	AME	S)																	
Year	GP	GS	Min	Avg	FG	FGA	Pct	3FG	FGA	Pct	FT	FTA	Pct	Off	Def	TR	Avg	PF	FO	Α	ТО	Blk	Stl	Pts	Avg
2011-12	16	7	238	14.9	23	62	.371	10	36	.278	11	14	.786	1	26	27	1.7	26	0	19	11	0	20	67	4.2
2012-13	9	0	106	11.8	14	27	.519	5	10	.500	10	15	.667	5	11	16	1.8	13	0	5	3	1	11	43	4.8
TOTAL	25	7	344	13.8	37	89	.416	15	46	.326	21	29	.724	6	37	43	1.7	39	0	24	14	1	31	110	4.4

**BYU BASKETBALL CORY CALVERT** 



10, ENMU - 12/18/12 4, Weber State - 12/15/12

10, ENMU - 12/18/12

3, vs. VT - 12/29/12

2, 3 times, last vs. VT - 12/29/12

1, twice, last vs. VT - 12/29/12

2nd H

REB

AST

STL

23 - CORY CALVERT

6-3 • 185 • FRESHMAN • GUARD • PARKER, COLO, (CHAPARRAL HS)

### 2012-13 SEASON - PPG: 2.3 RPG: 0.9 APG: 0.7 SPG: 0.1 BPG: 0.0 FG%: .400 3FG%: .286 FT%: .714

### Last Time Out

• Played 5 minutes at Pepperdine, had 1 rebound

### In 2012-13

- Against Virginia Tech had 4 points, 3 rebounds, 2 assists and 1 steal
- Has played in 16 of 23 games this season
- · Had his first double-figure point performance of the season against ENMU, tallying a carer-high 10 points and going 2 for 2 from the 3-point line
- · Had 9 points on 3 of 4 shooting at Weber State

- Named the 2012 5A MVP in Colorado by the Denver Post and MaxPreps.com
- Named first-team all-state, Continental League Player of the Year and the Joint Effort Co-Player of the Year
- · Led Chaparral to the 2012 5A state title and a 25-3 record while averaging 22.3 points, 6.0 rebounds and 5.1 assists

· Parents are Cory and Michelle and has three sisters

2012-13 GAME-BY-GAME



BYUcougars.com

FGM 4, ENMU – 12/18/12 FGA 5, twice, last vs. ENMU – 12/18/12 3PM 2, ENMU – 12/18/12 3PA 2, 5 times, last vs. Pepp – 1/10/13 FTM 2, twice, last vs. VT – 12/29/12 FTA 3, NAU – 12/27/12  MISCELLANEOUS  TENNESSEE STATE 11/09/12 10 1 3 .333 1 2 .500 0 0 .000 0 1 1 1 1.0 0 0 0 0 0 0 0 0	SIL	1, twice, last	t vs. VI – 12/2	29/12	2012-13 GAIV	E-DI-G	AW	_																					
FigM   4, ENMU - 12/18/12   Fig. 5   Shving, last vs. ENMU - 12/18/12   Vs. Florida State   11/13/12   St. 8   0   1   0.00   0   0   0   0   0   0   0   0	BLK	_					GS	Min	FG	FGA		3FG	FGA		FT	FTA		Off	Def	TR	Avg	PF	F0	Α	TO	Blk	Stl	$\overline{}$	Avg
FGA   5, twice, last vs. ENMU - 12/18/12   SR   0   1   000   0   0   0   0   0   0	FGM	4 FNMU – 1	12/18/12					-	<u> </u>	3		1	_		0	_		0	1	1	_	0	0	0	0	0	0	3	3.0
SPN   0.2 ENMU - 12/18/12   3PA   2.5 ENMU - 12/18/12   11/19/12   12   2   0   0   0   0   0   0   0   0		-		2/19/12		,		-	_	1		-	0		0	-		0	-	-			0	-	0	0	0	0	1.5
Second   S				12/10/12					_	5			1		0	-		0	0	_		3	0	_	1	0	0		
FTM 2, twice, last vs. VT - 12/29/12 FTA 3, NAU - 12/27/12    MISCELLANEOUS   12-13   Career   Duble-Figure PTS   1 (1-0)   1 (1-0)   20-plus Pts   0 (0-0)   0 (0-0)   Duble-Figure REB   0 (0-0)   0 (0-0)   Splus STL   Splus Splus FTA   Splus STL   Splus STL									0	_		0			0	_		0	0	0		1	0	0	0	0	0	-	1.8
FIA   3, NAI - 12/27/12   2   0   0   0   0   0   0   0   0	3PA	2, 5 times, la	ast vs. Pepp –	1/10/13				6	1	3	.333	0	2	.000	0	0	.000	0	1	1	0.4	0	0	0	0	0	1	2	1.8
MISCELLANEOUS    12-13	FTM	2, twice, last	t vs. VT – 12/2	29/12	CS NORTHRIDGE		DNP																						
MISCELLANEOUS   12-13   Career   12-13   Career   12-13   Career   12-13   Career   12-15   12   10   3   4   .750   1   1   .000   2   2   1.000   0   1   1   0.5   1   0   0   1   0   0   9   2.5	FTA	3, NAU - 12	/27/12						_	_			0		_	_		_	0	0		1	_	1	0	_	_	_	1.5
12-13   Career   Ca	IVII O		.0110					6	0	2	.000	0	1	.000	0	0	.000	0	1	1	0.4	1	0	0	1	0	0	0	1.3
Double-Figure PTS   1 (1-0)   1 (1-0)   20-plus Pts   0 (0-0)   0 (0-0)   20-plus Pts   0 (0-0)   0 (0-0)   3 (0-0	MIS	CELLANE			-		DNP																						
20-plus Pts 0 (0-0) 0			12-13	Career					_			1	1						1	1	$\overline{}$	1	_	-	1		-		2.3
NORTHERN ARIZONA   12/27/12   12   1   4   250   0   2   2   2   1000   1   3   3.33   1   0   1   0.8   0   0   0   0   0   0   3   2.8	Double	e-Figure PTS	1 (1-0)	1 (1-0)						_			_					-	_	_	_	1	-	_	0	Ů	-		
Double-Higure REB   O (0-0)   O (0-0)     Double-Doubles   O (0-0)   O (0-0)     3-plus STL   O (0-0)   O (0-0)     3-plus STL   O (0-0)   O (0-0)     3-plus BLK   O (0-0)   O (0-0)     3-plus BLK   O (0-0)   O (0-0)     3-plus 3-point FG   O (0-0)   O (0-0)     4-plus 3-point FG   O (0-0)   O (0-0)     4-plus 3-point FG   O (0-0)   O (0-0)     5-plus 3-point FG   O (0-0)   O (0-0)     5-plus 3-point FG   O (0-0)   O (0-0)     5-plus 3-point FG   O (0-0)   O (0-0)     6-plus 4-plus 4-p	20-plu	us Pts	0 (0-0)	0 (0-0)				-	0			-			0	-		0		2		1	-		1	0	0		2.8
Double-Doubles 0 (0-0) 0 (0-0) 3-plus STL 0 (0-0) 0 (0-0) 3-plus STL 0 (0-0) 0 (0-0) 3-plus BLK 0 (0-0) 0 (0-0) 3-plus BLK 0 (0-0) 0 (0-0) 0 (0-0) 3-plus 3-point FG 0 (0-0) 0 (0-0) 0 (0-0) 8-plus 3-point FG 0 (0-0)	Double	e-Figure RFB	0 (0-0)	0 (0-0)					1	-		0	_		1			1	_	1			_	-	1	0	0	_	
3-plus STL 0 (0-0) 0 (0-0) 3-plus BLK 0 (0-0) 0 (0-0) 3-plus 3-point FG 0 (0-0) 0 (0-0) 8-plus 3-point FG 0 (0-0) 0 (0-0) 9-plus 3-point FG 0 (0-0) 9-plus 3-plus 3-point FG 0 (0-0) 9-plus 3-plus 3-pl			· ,	- ' '				-	1	2		-						1	_	-			_	_			1	_	
3-plus BLK 0 (0-0) 0 (0-0)   3-plus 3-point FG 0 (0-0) 0 (0-0)   Rebound Leader 0 (0-0) 0 (0-0)   Assist Leader 0 (0-0) 0 (0-0)    Soring Leader 0 (0-0) 0 (0-0)    Assist Leader 0 (0-0) 0 (0-0)    Assist Leader 0 (0-0) 0 (0-0)    Description of the performance			` '	· ' /				3	1	1	1.000	0	0	.000	0	0	.000	0	0	0	0.9	0	0	1	0	0	0	2	2.8
3-plus 3-point FG 0 (0-0) 0 (0-0)   Scoring Leader 0 (0-0) 0 (0-0)   Rebound Leader 0 (0-0) 0 (0-0)   Assist Leader 0 (0-0) 0 (0-0)    Assist Leader 0 (0-0) 0 (0-0)    The point of the properties of the propert			- ()	<u> </u>			DNP																						
Scoring Leader   O (0-0)   O (0-0)   O (0-0)   Co (0-			` '	· ' /				6	0	2	.000	0	2	.000	0	0	.000	0	1	1	0.9	0	0	1	0	0	0	0	2.6
Rebound Leader 0 (0-0) 0 (0-0) Assist Leader 0 (0-0) 0 (0-0)  SAN DIEGO 01/19/13 3 0 0 0.000 0 0 0.000 0 0 0 0.00 0 0 0.00 0 0 0 0 0 0 0 0 0 0 0 0 0 0 0 0 0 0 0	3-plus	3-point FG	0 (0-0)	0 (0-0)			_																						
Assist Leader   0 (0-0)   0 (0-0)	Scorin	ig Leader	0 (0-0)	0 (0-0)			DNP																						
Assist Leader 0 (0-0) 0 (0-0) at Portland 01/26/13 DNP at Portland 01/2	Rebou	ınd Leader	0 (0-0)	0 (0-0)				3	0	0	.000	0	0	.000	0	0	.000	0	0	0	0.9	0	0	0	1	0	0	0	2.5
at Portland 01/26/13   0NP   0   0   0   0   0   0   0   0   0	Assist	Leader	0 (0-0)	0 (0-0)																									_
SANTA CLARA 02/02/13	7100101	Loudoi	0 (0 0)	0 (0 0)			DNP																						
at San Diego 02/07/13					- ''			5	0	1	.000	0	0	.000	0	0	.000	0	1	1	0.9	0	0	0	0	0	0	0	2.3
SAN FRANCISCO 02/09/13					-																								
PORTLAND 02/16/13																											$\square$	$\square$	
UTAH STATE 02/19/13																													
at Saint Mary's 02/21/13																											$\square$	$\Box$	
GONZAGA 02/28/13																													
at LMU 03/02/13																												$\square$	
Totals   0   127   14   35   .400   4   14   .286   5   7   .714   2   12   14   0.9   11   0   10   8   0   2   37   2.3						03/02/13																							
					Totals		0	127	14	35	.400	4	14	.286	5	7	.714	2	12	14	0.9	11	0	10	8	0	2	37	2.3

CAREE	R STA	TIST	ICS (A	LL G	AMES	S)																			
Year	GP	GS	Min	Avg	FG	FGA	Pct	3FG	FGA	Pct	FT	FTA	Pct	Off	Def	TR	Avg	PF	FO	Α	TO	Blk	Stl	Pts	Avg
2012-13	16	0	127	7.9	14	35	.400	4	14	.286	5	7	.714	2	12	14	0.9	11	0	10	8	0	2	37	2.3
2012-13	16	0	127	7.9	14	35	.400	4	14	.286	5	7	.714	2	12	14	0.9	11	0	10	8	0	2	37	2.3

CAREE	R STA	TEIT	ics (c	CONF	EREN	ICE G	AME	S)																	
Year	GP	GS	Min	Avg	FG	FGA	Pct	3FG	FGA	Pct	FT	FTA	Pct	Off	Def	TR	Avg	PF	FO	Α	ТО	Blk	Stl	Pts	Avg
2012-13	4	0	17	4.3	1	4	.250	0	2	.000	0	0	.000	0	2	2	0.5	0	0	2	1	0	0	2	0.5
2012-13	4	0	17	4.3	1	4	.250	0	2	.000	0	0	.000	0	2	2	0.5	0	0	2	1	0	0	2	0.5

BYU BASKETBALL NATE AUSTIN

33 - NATE AUSTIN

6-11 • 230 • SOPHOMORE • FORWARD • ALPINE, UTAH (LONE PEAK HS)

### 2012-13 SEASON - PPG: 3.8 RPG: 4.5 APG: 0.6 SPG: 0.5 BPG: 0.7 FG%: .438 3FG%: .250 FT%: .583

### Last Time Out

· Scored 4 points, had 6 rebounds and 1 steal at Pepperdine

### In 2012-13

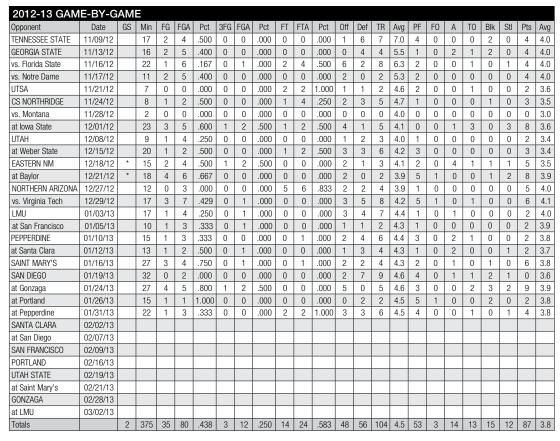
- · Posted 6 points and 8 rebounds vs. Virginia Tech
- · Had 8 points, 2 rebounds, 1 block and 2 steals at Baylor
- Made his first start of the season at ENMU; contributed 5 points, 3 rebounds and a career-high 4 assists
- · Tallied a season-high 8 points and hit his first 3-pointer of the season against lowa State
- · Had 4 points, 8 rebounds and 1 steal vs. Florida State

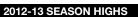
### In 2011-12

- Played in every game this season and started 1 game
- · Posted season highs of 15 points, 10 rebounds, 3 assists and 2 blocks
- Career-high 15 points came on 7 of 8 shooting vs. Weber State

### Other

- · Served a mission for The Church of Jesus Christ of Latter-day Saints in McAllen, Texas
- · Also recruited by Boise State and Utah State





PTS	9, at Gonzaga – 1/24/13
1st H	6, at Baylor - 12/21/12
2nd H	7, at Gonzaga - 1/24/13
REB	9, vs. USD - 1/19/13
AST	4, ENMU – 12/18/12
STL	3, lowa State - 12/01/12
BLK	3, at Gonzaga - 1/24/13
FGM	4, twice, last at Gonzaga - 1/24/13
FGA	7, vs. VT – 12/29/12
3PM	1, 3 times, last at Gonzaga – 1/24/13
3PA	2, 3 times, last at Gonzaga – 1/24/13
FTM	5, NAU – 12/27/12
FTA	6, NAU - 12/27/12

CAR	EER HIGHS
PTS	15, Weber State - 12/07/11
REB	10, at Gonzaga – 2/23/12
AST	4, ENMU – 12/18/12
STL	3, Iowa State - 12/01/12
BLK	3, at Gonzaga – 1/24/13
FGM	7, Weber State - 12/07/11
FGA	8, Weber State - 12/07/11
3PM	1, 10 times, last at Gonzaga - 1/24/13
3PA	2, 11 times, last at Gonzaga – 1/24/13
FTM	5, NAU – 12/27/12

6, NAU - 12/27/12

MISCELLANE	OUS	
	12-13	Career
Double-Figure PTS	0 (0-0)	2 (2-0)
20-plus Pts	0 (0-0)	0 (0-0)
Double-Figure REB	0 (0-0)	0 (0-0)
Double-Doubles	0 (0-0)	0 (0-0)
3-plus STL	1 (0-1)	0 (0-0)
3-plus BLK	1 (0-1)	1 (0-1)
3-plus 3-point FG	0 (0-0)	0 (0-0)
Scoring Leader	0 (0-0)	0 (0-0)
Rebound Leader	3 (3-0)	7 (6-1)
Assist Leader	0 (0-0)	0 (0-0)

CAREE	R STA	TIST	ICS (A	LL G	AMES	S)																			
Year	GP	GS	Min	Avg	FG	FGA	Pct	3FG	FGA	Pct	FT	FTA	Pct	Off	Def	TR	Avg	PF	FO	Α	ТО	Blk	Stl	Pts	Avg
2011-12	35	1	450	12.9	58	107	.542	7	23	.304	20	39	.513	53	79	132	3.8	95	6	19	20	15	9	143	4.1
2012-13	23	2	375	16.3	35	80	.438	3	12	.250	14	24	.583	48	56	104	4.5	53	3	14	13	15	12	87	3.8
TOTAL	58	3	825	14.2	93	187	.497	10	35	.286	34	63	.540	101	135	236	4.1	148	9	33	33	30	21	230	4.0

CAREE	R STA	TIST	ICS (C	ONF	EREN	ICE G	AME	S)																	
Year	GP	GS	Min	Avg	FG	FGA	Pct	3FG	FGA	Pct	FT	FTA	Pct	Off	Def	TR	Avg	PF	FO	Α	TO	Blk	Stl	Pts	Avg
2011-12	16	1	230	14.4	28	52	.538	2	10	.200	12	22	.545	33	36	69	4.3	48	4	9	8	5	5	70	4.4
2012-13	9	0	178	19.8	13	27	.481	1	6	.167	2	4	.500	19	26	45	5.0	24	1	7	5	8	5	29	3.2
TOTAL	25	1	408	16.3	41	79	.519	3	16	.188	14	26	.538	52	62	114	4.6	72	5	16	13	13	10	99	4.0



BYU BASKETBALL IAN HARWARD

2012-13 SEASON HIGHS

2, vs. VT - 12/29/12

5, vs. VT - 12/29/12

1, vs. Montana - 11/28/12

1, twice, last vs. Weber St. - 12/15/12

1, twice, last vs. Baylor - 12/21/12

2. twice, last UTSA - 11/21/12

4, twice, last vs. VT - 12/29/12

3, vs. Notre Dame - 11/17/12

4, vs. Notre Dame - 11/17/12

12-13

0 (0-0)

0(0-0)

0(0-0)

0(0-0)

0(0-0)

0(0-0)

0 (0-0)

0(0-0)

0 (0-0)

0(0-0)

Career

0 (0-0)

0(0-0)

0(0-0)

0(0-0)

0(0-0)

0(0-0)

0 (0-0)

0 (0-0)

0(0-0)

0(0-0)

**MISCELLANEOUS** 

Double-Figure PTS

Double-Figure REB

Double-Doubles

3-plus 3-point FG

Scoring Leader

Rebound Leader

Assist Leader

20-plus Pts

3-plus STL

3-plus BLK

1st H

2nd H

REB

AST

STL

BI K

FGM

**FGA** 

3PM

3PA

FTM

FTA

7, vs. Notre Dame - 11/17/12

7, vs. Notre Dame - 11/17/12

### 42 - IAN HARWARD

6-11 • 215 • FRESHMAN • CENTER • OREM, UTAH (OREM HS)

### 2012-13 SEASON - PPG: 1.2 RPG: 1.1 APG: 0.1 SPG: 0.2 BPG: 0.1 FG%: .348 3FG%: .000 FT%: .667

### Last Time Out

· Did not play at Pepperdine

### In 2012-13

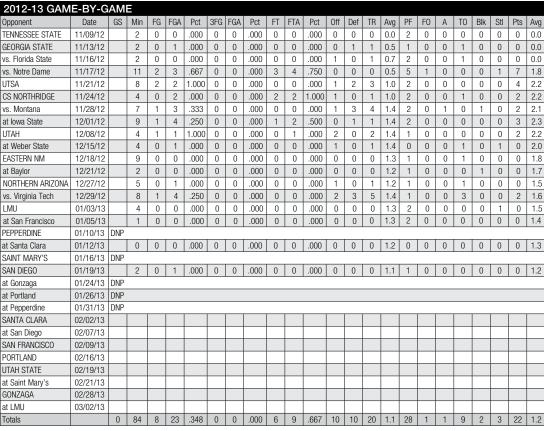
- · Had 2 points and 5 rebounds vs. Virginia Tech
- Had 2 points, a career-best 4 rebounds and his first career block and first career assist vs. Montana
- · Scored 4 points and added a career-best 3 boards vs. UTSA
- Scored 7 points vs. Notre Dame on 2 of 3 shooting from the field and 3 of 4 shooting from the free throw line and added 1 steal
- Had 1 rebound vs. Florida State and 1 vs. Georgia State

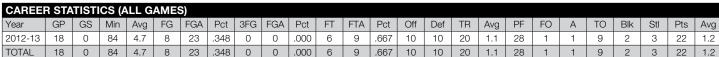
### Before BYU

- Helped Orem to a 15-7 record and averaged 14.0 points per game
- · Played for the Pump 'N Run AAU team run by John Palica and coached by O'Connor and Todd Phillips

### Other

- Parents are Brad and Alice Harward
- · Wife's name is Sarah





CAREE	R STA	ATIST	ics (c	CONF	EREN	ICE G	AME	S)																	
Year	GP	GS	Min	Avg	FG	FGA	Pct	3FG	FGA	Pct	FT	FTA	Pct	Off	Def	TR	Avg	PF	FO	A	TO	Blk	Stl	Pts	Avg
2012-13	4	0	7	1.8	0	1	.000	0	0	.000	0	0	.000	0	0	0	0.0	5	0	0	0	0	1	0	0.0
TOTAL	4	0	7	1.8	0	1	.000	0	0	.000	0	0	.000	0	0	0	0.0	5	0	0	0	0	1	0	0.0



Scan for Harward's bio on

BYU BASKETBALL BRONSON KAUFUSI



2, LMU - 1/3/13, at USF - 1/5/13

1st H 2, at USF – 1/5/13 2nd H 2, vs. LMU – 1/3/13

5, vs. USD - 1/19/13

1, at Pepperdine - 1/31/13

1, at Gonzaga - 1/24/13

1, vs. LMU - 1/3/13, Pepp - 1/10/13

1, LMU – 1/3/13, at USF – 1/5/13 1, 4 times, last at Pepp – 1/31/13

REB

AST

STL

BLK

FGM

FGA 3PM 3PA FTM 44 - BRONSON KAUFUSI

6-7 • 260 • FRESHMAN • FORWARD • PROVO, UTAH (TIMPVIEW HS)

### 2012-13 SEASON - PPG: 0.7 RPG: 1.2 APG: 0.0 SPG: 0.3 BPG: 0.0 FG%: .667 3FG%: .000 FT%: .000

### Last Time Out

• Played 5 minutes at Pepperdine, had 1 assist and 3 rebounds

### In 2012-13

• Had 2 points and 1 steal in his collegiate basketball debut vs. LMU

### Before BYU

- Played basketball and football at Timpview High School
- Averaged 16.5 points per game as a sophomore and 15.0 points per game as a junior

### Other

- Parents are Steve (an assistant coach on the BYU football team) and Michelle and has four siblings
- Also plays for the BYU football team
- Registered 23 tackles, 5.5 tackles for loss, 4.5 sacks, 1 pass breakup and 1 fumble recovery as a freshman in 2012
- Served a mission for The Church of Jesus Christ of Latter-day Saints in New Zealand



BYUcougars.com

FTA		
MISCELLANE	ous	
	12-13	Career
Double-Figure PTS	0 (0-0)	0 (0-0)
20-plus Pts	0 (0-0)	0 (0-0)
Double-Figure REB	0 (0-0)	0 (0-0)
Double-Doubles	0 (0-0)	0 (0-0)
3-plus STL	0 (0-0)	0 (0-0)
3-plus BLK	0 (0-0)	0 (0-0)
3-plus 3-point FG	0 (0-0)	0 (0-0)
Scoring Leader	0 (0-0)	0 (0-0)
Rebound Leader	0 (0-0)	0 (0-0)
Assist Leader	0 (0-0)	0 (0-0)

**CAREER STATISTICS (ALL GAMES)** 

0010 10 0014	E DV O	A B A	_																					_
2012-13 GAM	Date	GS	Min	FG	FGA	Pct	250	FGA	Pct	FT	FTA	Pct	Off	Def	TR	A	PF	F0	Α	TO	Blk	Stl	Pts	Avg
Opponent TENNESSEE STATE	11/09/12	DNP	IVIIII	Fu	FGA	PUL	งคน	FUA	PUL	ГΙ	FIA	PUL	UII	Dei	In	Avg	PF	FU	A	10	DIK	SII	PIS	Avy
GEORGIA STATE	11/13/12	DNP																						_
vs. Florida State	11/13/12	DNP																						
vs. Notre Dame	11/17/12	DNP																						
UTSA CS NORTHRIDGE	11/21/12	DNP																						
	11/24/12	DNP																						
vs. Montana	11/28/12	DNP																						
at Iowa State	12/01/12	DNP																						
UTAH	12/08/12	DNP																						
at Weber State	12/15/12	DNP																						
EASTERN NM	12/18/12	DNP																						
at Baylor	12/21/12	DNP																						
NORTHERN ARIZONA	12/27/12	DNP																						
vs. Virginia Tech	12/29/12	DNP																						
LMU	1/3/13		2	1	1	1.000	0	0	.000	0	0	.000	0	0	0	0.0	0	0	0	0	0	1	2	2.0
at San Francisco	01/05/13		4	1	1	1.000	0	0	.000	0	0	.000	1	0	1	0.5	0	0	0	0	0	0	2	2.0
PEPPERDINE	01/10/13		5	0	0	.000	0	0	.000	0	0	.000	0	0	0	0.3	1	0	0	0	0	1	0	1.3
at Santa Clara	01/12/13		1	0	0	.000	0	0	.000	0	0	.000	0	0	0	0.3	0	0	0	0	0	0	0	1.0
SAINT MARY'S	01/16/13	DNP					•													•				
SAN DIEGO	01/19/13		7	0	1	.000	0	0	.000	0	0	.000	1	4	5	1.2	0	0	0	1	0	0	0	0.8
at Gonzaga	01/24/13		5	0	0	.000	0	0	.000	0	0	.000	0	1	1	1.2	0	0	0	0	1	0	0	0.7
at Portland	01/26/13	DNP																						
at Pepperdine	01/31/13		5	0	1	.000	0	0	.000	0	0	.000	2	1	3	1.4	1	0	1	1	0	0	0	0.6
SANTA CLARA	02/02/13																							
at San Diego	02/07/13																							
SAN FRANCISCO	02/09/13																							
PORTLAND	02/16/13																							
UTAH STATE	02/19/13																							
at Saint Mary's	02/21/13																							
GONZAGA	02/28/13																							
at LMU	03/02/13																							
Totals	20,02,10	0	29	2	4	.500	0	0	.000	0	0	.000	4	6	10	1.4	2	0	1	2	1	2	4	0.6
						.000			.000			.000			1.0	1.7	-							0.0

Year	GP	GS	Min	Avg	FG	FGA	Pct	3FG	FGA	Pct	FT	FTA	Pct	Off	Def	TR	Avg	PF	FO	Α	TO	Blk	Stl	Pts	Avg
2012-13	7	0	29	4.1	2	4	.500	0	0	.000	0	0	.000	4	6	10	1.4	2	0	1	2	1	2	4	0.6
2012-13	7	0	29	4.1	2	4	.500	0	0	.000	0	0	.000	4	6	10	1.4	2	0	1	2	1	2	4	0.6
CAREE	R STA	TIST	CS (C	ONE	EREN	ICE G	AME	3)																	
Year	GP	GS	Min	Avg	FG	FGA	Pct	3FG	FGA	Pct	FT	FTA	Pct	Off	Def	TR	Avg	PF	FO	Δ	ТО	Blk	StI	Pts	Avg
	- GI	00			1 4	1 4		01 0	1 07			117		011	Dei				10		10	DIK	Oli	1 13	
2012-13	/	U	29	4.1	2	4	.500	0	U	.000	0	0	.000	4	6	10	1.4	2	0	1	2	1	2	4	0.6
2012-13	7	0	29	4.1	2	4	.500	0	0	.000	0	0	.000	4	6	10	1.4	2	0	1	2	1	2	4	0.6

**BYU BASKETBALL** THE LAST TIM

5 players scored in double figures 1/12/13 at Santa Clara, 82-64 W, Haws - 23, Zylstra - 15, Davies - 13, Carlino - 13, Winder - 10

6 players scored in double figures
12/7/11 vs. Weber State, 94-66 W, Hartsock - 19, Austin - 15, Abouo - 15, Rogers - 15, Zylstra - 15, Davies - 11

No players scored in double figures at Air Force, 39-70 I

One player recorded a double-double

at Pepperdine Brandon Davies, 20 points, 12 rebounds

Two players record a double-double

at Gonzaga Brandon Davies, 23 points, 10 rebounds Charles Abouo, 10 points, 10 rebounds

Two double-digit rebounders

at Gonzaga
Davies, Abouo and Austin - 10 rebounds

Six players had 5 or more rebounds 1/1/11 vs. Fresno Pacific, C. Collinsworth-8, Rogers-5, Emery-5, Hartsock-5, Abouo-5, Davies-5

Five players had 6 or more rebounds

vs. Chicago State, Abouo-8, K. Collinsworth-7, Rogers-7, Anderson-6, C. Collinsworth-6, Davies-6

Four players had 9 or more rebounds

vs. Seton Hall, Cummard-12, Plaisted-9 Young-9, Ainge-9

Two players fouled out

at Portland Brock Zylstra, Nate Austin

Three or more players fouled out
1/3/09 vs. Wake Forest
Chris Miles, Gavin MacGregor, Charles Abouo

A BYU player received a technical foul 1/24/13 at Gonzaga, Josh Sharp

**An opponent player received a technical foul** 1/26/13 at Portland, Tanner Riley

**BYU Coach received a technical foul** 3/8/12 vs. Gonzaga - Dave Rose

An opponent Coach received a technical foul 1/19/13 vs. San Diego, Bill Grier

A BYU player ejected from a game 11/23/02 vs. Kansas State

Travis Hansen (2 technical fouls)

**An opponent player ejected from a game** 1/30/10 vs. Utah - Marshall Henderson (flagrant foul)

A coach ejected from the game
11/30/05 vs. Lamar (at Delta Center)
Lamar coach Billy Tubbs (2 technical fouls)

AT LEAST two players scored 20+ points 1/31/13 at Pepperdine, Haws 21, Davies 20

Three players scored 20+ points 1/14/12 vs. Santa Clara, Davies 23, Carlino 21, Hartsock 21

Four players scored 20+ points
1/13/79 vs. UNM, D. Ainge-27, Scott Runia-25,
Devin Durrant-20, Alan Taylor-20

Two players scored 25+ points
3/18/10 vs. Florida-NCAA 1st Round
Jimmer Fredette 37, Michael Loyd, Jr. 26

A player scored 30+ points 12/29/12 vs. Virginia Tech, Tyler Haws, 42

A player attempted 20 or more field goals 1/5/13 at San Francisco, Tyler Haws, 20

A player with 5 or more steals 1/5/13 at San Francisco, Matt Carlino, 5

A player had double-digit assists 11/13/12 vs. Tennessee State, Matt Carlino, 10

A player made double-digit free throws 12/15/12 vs. Weber State, Tyler Haws (10-10)

A player shot 100% at the free throw line (min. 8 atts) 1/19/13 vs. USD, Tyler Haws (9-9)

A player shot 100% from the floor (min. 5 atts) 1/7/12 vs. San Francisco, Brock Zylstra (8-8)

A player shot 100% on threes (min. 3 atts) 1/7/12 vs. San Francisco, Brock Zylstra (6-6)

Did not make a three 11/22/96 vs. CS Fullerton (0-9)

Last time opponent did not make a three 2/2/08 at Wyoming (0-15)

BYU had six or fewer turnovers

BYU committed 25-plus turnovers 12/15/07 vs. Pepperdine, 86-67 W (29)

BYU committed 11 or less team fouls in a game

at Pepperdine, 11

**BYU** scored 90 points 1/3/13 vs. LMU, 92-51 W

BYU scored 100 points

vs. Wyoming, 102-78 W

**BYU scored 110 points** 12/22/09 vs. Nevada 110-104 W

BYU scored less than 50 points in a game 1/15/08 at UNLV 41-70 L

Held opponent to less than 50 points in a game 12/10/11 at Utah 61-42 W

BYU scored less than 40 points in a game 2/21/05 at Air Force 39-70 L

**Held opponent to less than 40 points in a game** 11/23/10 vs. Mississippi Valley State 83-36 W

**Shot 60% from the field** 3/6/10 at TCU, (.623), 38-61

Opponent shot 60% from the field 12/22/05 at Utah State, (.600), 36-60

Shot 70% from the field in a half

Did not miss a 2-point FG attempt in a half 2/23/04 vs. Air Force, 13-13 inside the arc, (14-17, .824 overall)

Shot less than 30% from the field

at Air Force, (.280), 14-50

Shot 100% from the free throw line

Shot 90% from the free throw line (at least 10 attempts) 12/15/12 vs. Weber State, (.900), 18-20

Shot less than 50% from the free throw line 11/20/08 vs. North Florida, (.400), 4-10

**Shot 60% on 3-pointers** 1/7/12 vs. San Francisco, (.632), 12-19

**Shot 70% on 3-pointers** 1/26/08 vs. New Mexico, (.813), 13-16

Opponent scored less than 20 points in the 1st half 12/10/11 at Utah, 17 (25-17, 61-42 W)

Opponent scored less than 20 points in the 2nd half 1/10/13 vs. Pepperdine, 16 (46-16, 76-51 W)

**BYU** scored less than 20 points in the 1st half 2/21/05 at Air Force, 13 (BYU trailed 13-37)

BYU scored less than 20 points in the 2nd half 1/15/00 vs. Utah, 19

Opponent scored 50 or more points in a half 3/13/12 vs. lona, 55 (first half)

BYU scored 50 or more points in the first half 12/29/12 vs. Virginia Tech, 56

BYU scored 50 or more points in the second half 1/3/13 vs. LMU, 57

**BYU** scored 60 or more points in the first half 11/20/10 vs. Chicago State, 60

BYU scored 60 or more points in the second half

vs. Nevada, 6

Won by 50 or more points (largest margin ever) 12/22/06 vs. W. Oregon (62) 102-40

Won by 50 or more points 11/23/10 vs. Mississippi Valley State (50) 86-36

Won by 40 or more points 1/3/13 vs. LMU (41) 92-51

Won by 30 or more points 1/3/13 vs. LMU (41) 92-51

Won by 25 or more points

vs. Pepperdine (25) 76-51

Lost by 35-plus points 11/22/04 vs. North Carolina (36) 86-50

**Lost by 30-plus points** 2/21/05 at Air Force (31) 39-70

Lost by 25-plus points

at UNLV (29) 70-41

Played an overtime game

vs. Florida, 74-83 (OT)

Won in single overtime 2/26/08 at New Mexico, 70-69

Lost in overtime 3/24/11 vs. Fl

vs. Florida, 74-83 (OT)

Played a double OT game 11/26/10 vs. South Florida, 77-75 (2OT)

Played a triple OT game 2/28/98 at UTEP 76-75 W (3OT)

**Won 15-straight games** 2009-10 (15)

Won 10-straight games 2010-11 (10)

Lost 3-straight games 2004-05 (three times) last time - @ New Mexico, @ Air Force, @ Utah

Lost 4-straight games 2004-05 @ New Mexico, @ Air Force, @ Utah, UNLV

Lost 5-straight games 2004-05 @ UNM, @ AFA, @ Utah, UNLV, vs. UNM (at MWC)

Lost 9-straight games

Lost 10-straight games 1996-97 (21) - school record

Played an NCAA tournament game 3/15/12 vs. Marquette-NCAA 2nd Round, 68-88

Won an NCAA Tournament game 3/13/12 vs. lona-NCAA 1st Round, 78-72

 Won two NCAA Tournament games

 1980-81
 Princeton 60-51, UCLA 78-55, Notre Dame 51-50, then lost to Virginia 60-74

 2010-11
 Wofford 74-66, Gonzaga 89-67

Won three NCAA Tournament games 1980-81 Princeton 60-51, UCLA 78-55, Notre Dame 51-50, then lost to Virginia 60-74

Played in the NIT 3/15/06 at Houston 67-77 L

Won an NIT game 3/14/02 vs. UC Irvine 78-55 W

Won two NIT games 1999-00 Bowling Green 81-54, So. Illinois 82-57 Then lost to Notre Dame in quarterfinals

Won three NIT games 1965-66 NIT CHAMPIONS 1950-51 NIT CHAMPIONS

Won a conference tournament

Won a regular season conference title 2010-11

Won a conference regular season outright

Defeated a ranked team vs. Gonzaga (24/RV), 83-73

**Defeated a ranked team at home** 2/2/12 vs. Gonzaga (24/RV), 83-73

Defeated a ranked team on the road

at SDSU (6/4), 80-67

Was ranked in the top 25 AP Poll 3/14/11 Ranked 10th

Was ranked in the top 25 Coaches Poll 3/29/11 Ranked 13th

Official Basketball Box Score -- Game Totals -- Final Statistics Tennessee State vs BYU

11/09/12 7:05 pm at Provo, Utah, Marriott Center

### Tennessee State 66 ● 0-1, 0-0 OVC

			Total	3-Ptr		Rel	boun	ds							
##	Player		FG-FGA	FG-FGA	FT-FTA	Off	Def	Tot	PF	TP	Α	TO	Blk	Stl	Min
01	THORNTON, Kellen	*	9-18	2-5	0-0	4	4	8	2	20	1	3	0	1	31
02	MILLER, Patrick	*	3-10	2-3	4-4	0	4	4	4	12	9	3	0	3	33
04	RHETT, M.J.	*	1-3	0-0	3-5	3	5	8	3	5	0	2	0	1	17
33	COVINGTON, Robert	*	2-12	0-2	5-6	1	4	5	5	9	1	1	2	2	19
45	CYPHERS, Jordan	*	2-8	1-4	2-3	0	1	1	2	7	0	3	2	1	25
03	BUTCHER, Kharon		1-6	1-4	0-0	1	2	3	4	3	2	0	0	0	21
05	HARRIS, Jay		0-0	0-0	0-2	1	0	1	3	0	1	3	0	0	13
22	FREDRICK, Tashan		0-0	0-0	0-0	0	1	1	0	0	0	0	0	0	6
24	McCLUNG, Devante		1-2	0-0	0-1	0	2	2	1	2	0	2	0	0	10
32	WELLIAN, Chaed		0-2	0-1	0-0	0	0	0	0	0	0	0	0	0	5
44	GREEN, Michael		4-7	0-2	0-2	2	2	4	0	8	1	0	0	0	20
	Team					2	1	3							
	Totals		23-68	6-21	14-23	14	26	40	24	66	15	17	4	8	200

FG % 1st Half: 10-26 38.5% 2nd half: 13-42 31.0% Game: 23-68 33.8% 3FG % 1st Half: 4-11 36.4% 2nd half: 21-10 20.0% Game: 6-21 28.6% FT % 1st Half: 4-7 57.1% 2nd half: 10-16 62.5% Game: 14-23 60.9%

Deadball Rebounds 3

### BYU 81 • 1-0, 0-0 WCC

			I Utai	J-F U		. IVE	Journ	us .							
##	Player		FG-FGA	FG-FGA	FT-FTA	Off	Def	Tot	PF	TP	Α	TO	Blk	Stl	Min
00	DAVIES, Brandon	*	7-9	0-0	2-4	0	7	7	4	16	3	5	4	2	31
03	HAWS, Tyler	*	7-15	0-2	8-9	0	4	4	1	22	1	1	0	0	30
10	CARLINO, Matt	*	3-6	0-3	3-4	0	5	5	2	9	10	4	0	1	30
12	SHARP, Josh	*	3-5	0-0	1-2	1	2	3	3	7	1	3	2	0	26
13	ZYLSTRA, Brock	*	4-7	2-4	1-1	0	4	4	2	11	1	1	0	0	22
01	DELGADO, Raul		0-0	0-0	0-0	0	0	0	0	0	0	0	0	1	5
02	CUSICK, Craig		2-4	1-1	1-5	0	4	4	0	6	4	3	0	0	22
05	AMBROSINO, Agustin		1-2	1-2	0-0	0	0	0	1	3	0	0	0	0	5
23	CALVERT, Cory		1-3	1-2	0-0	0	1	1	0	3	0	0	0	0	10
33	AUSTIN, Nate		2-4	0-0	0-0	1	6	7	4	4	0	0	2	0	17
42	HARWARD, Ian		0-0	0-0	0-0	0	0	0	2	0	0	0	0	0	2
	Team					1	4	5							
	Totals		30-55	5-14	16-25	3	37	40	19	81	20	17	8	4	200

FG % 1st Half: 14-29 48.3% 2nd half: 16-26 61.5% Game: 30-55 54.5% 3FG % 1st Half: 2-9 22.2% 2nd half: 3-5 60.0% Game: 5-14 35.7% FT % 1st Half: 4-5 80.0% 2nd half: 12-20 60.0% Game: 16-25 64.0%

Deadball Rebounds

Deadball Rebounds 1

Officials: James Giron, Marc Beasley, Jeffrey Kent Technical fouls: Tennessee State-None. BYU-None Attendance: 16283

Score by periods	1st	2nd	Total
Tennessee State	28	38	66
BYU	34	47	81

Last FG - TSU 2nd-01:13, BYU 2nd-00:49. Largest lead - TSU by 5 1st-12:52, BYU by 19 2nd-02:07.

7/0 Chance Break Bench 17 11 2 13 17 2 18 16

Score tied - 5 times. Lead changed - 8 times.

### Official Basketball Box Score -- Game Totals -- Final Statistics Georgia State vs BYU 11/13/12 7:05 pm at Provo, Utah, Marriott Center

### Georgia State 62 ● 0-2

			Total	3-Ptr		Rel	ooun	ıds ု							
##	Player		FG-FGA	FG-FGA	FT-FTA	Off	Def	Tot	PF	TP	Α	TO	Blk	Stl	Min
12	White, Devonta	*	5-17	0-6	4-4	1	4	5	0	14	3	5	0	3	36
22	Hunter, R.J.	*	2-9	0-5	8-9	2	5	7	1	12	2	2	1	2	34
23	Atkins, Manny	*	9-18	3-6	0-0	2	6	8	2	21	1	1	0	3	36
33	Crider, Markus	*	0-0	0-0	0-0	0	1	1	1	0	0	2	0	0	13
45	Burguillos, Denny	*	4-6	0-0	1-2	3	3	6	4	9	0	0	1	1	28
02	Green, Ryann		0-1	0-1	0-0	0	0	0	0	0	0	0	0	0	1
20	Travers, David		0-0	0-0	0-0	0	0	0	0	0	1	0	0	1	3
21	Solomon, Cameron		0-3	0-0	0-0	1	0	1	0	0	0	2	0	0	5
25	Richardson, Rashaad		3-9	0-4	0-0	0	2	2	4	6	2	1	0	3	32
31	Shipes, T.J.		0-2	0-0	0-0	1	0	1	2	0	0	1	0	0	8
50	Vincent, James		0-0	0-0	0-0	1	0	1	0	0	0	0	1	0	4
	Team					0	1	1							
	Totals		23-65	3-22	13-15	11	22	33	14	62	9	14	3	13	200

FG % 1st Half: 9-34 26.5% 2nd half: 14-31 45.2% Game: 23-65 35.4% 3F6 % 1st Half: 2-12 16.7% 2nd half: 1-10 10.0% Game: 3-22 13.6% FT% 1st Half: 6-6 10.00 2nd half: 7-9 7.8% Game: 13-15 86.7%

### BYU 80 • 2-0

			TOLAI	3-PU		. Rei	Journ	us .							
##	Player		FG-FGA	FG-FGA	FT-FTA	Off	Def	Tot	PF	TP	Α	TO	Blk	Stl	Min
00	DAVIES, Brandon	*	10-14	0-0	8-10	2	7	9	3	28	3	3	3	2	29
03	HAWS, Tyler	*	8-12	4-6	2-2	1	6	7	0	22	5	4	0	2	32
10	CARLINO, Matt	*	5-8	1-2	0-0	0	4	4	1	11	7	4	0	4	32
12	SHARP, Josh	*	2-4	0-0	0-0	3	3	6	2	4	0	1	0	1	25
13	ZYLSTRA, Brock	*	3-7	2-5	0-0	0	2	2	3	8	1	1	0	1	16
01	DELGADO, Raul		0-1	0-1	0-0	1	3	4	2	0	1	0	0	0	10
02	CUSICK, Craig		1-5	1-4	0-0	0	1	1	1	3	2	1	0	2	23
05	AMBROSINO, Agustin		0-2	0-2	0-0	0	0	0	1	0	0	0	1	0	7
23	CALVERT, Cory		0-1	0-0	0-0	0	0	0	0	0	0	0	0	0	8
33	AUSTIN, Nate		2-5	0-0	0-0	0	4	4	1	4	2	1	2	0	16
42	HARWARD, Ian		0-1	0-0	0-0	0	1	1	1	0	0	1	0	0	2
	Team					1	2	3							
	Totals		31-60	8-20	10-12	8	33	41	15	80	21	16	6	12	200

Officials: Michael Reed, Gregory Nixon, Mark Cook Technical fouls: Georgia State-None. BYU-None. Attendance: 13181

Score by periods	1st	2nd	Total
Georgia State	26	36	62
BYU	44	36	80

Points GSU BYU

Last FG - GSU 2nd-00:23, BYU 2nd-02:00. Largest lead - GSU None, BYU by 29 1st-10:31.

Score tied - 0 times. Lead changed - 0 times.

Official Basketball Box Score -- Game Totals -- Final Statistics Florida State vs BYU 11/16/12 7:10 p.m. at Brooklyn, N.Y. (Barclays Center)

Total 3-Ptr

### Florida State 88 • 2-1

		iotai	J-PU		Rei	Jour	ius .							
##	Player	FG-FGA	FG-FGA	FT-FTA	Off	Def	Tot	PF	TP	Α	TO	Blk	Stl	Min
10	White, Okaro f	5-6	1-2	6-7	0	6	6	2	17	2	2	2	0	23
11	Turpin, Kiel c	1-3	0-0	0-0	3	2	5	1	2	1	0	2	1	14
05	Brandon, Montay g	0-3	0-2	1-4	0	3	3	3	1	3	2	0	0	19
21	Snaer, Michael g	4-9	3-5	5-5	0	10	10	2	16	4	5	0	1	32
30	Miller, Ian g	6-8	3-5	0-0	2	1	3	3	15	2	2	0	0	27
01	Bookert, Devon	5-7	3-4	2-3	1	4	5	4	15	5	2	1	1	20
02	Shannon, Terrance	4-6	0-0	0-1	0	3	3	4	8	0	1	0	0	16
14	Gilchrist, Robert	0-1	0-0	0-0	0	0	0	0	0	0	0	1	0	5
15	Bojanovsky, Boris	1-1	0-0	2-2	0	2	2	1	4	2	1	2	1	18
25	Thomas, Aaron	2-4	0-0	2-4	1	1	2	1	6	1	2	0	0	14
31	Whisnant, Terry	1-2	1-2	1-1	0	0	0	1	4	0	1	0	0	10
50	Ojo, Michael	0-0	0-0	0-0	0	0	0	1	0	0	0	0	0	2
	Team				1	1	2				2			
	Totals	29-50	11-20	19-27	8	33	41	23	88	20	20	8	4	200

Rehounds

FG % 1st Half: 15-25 60.0% 2nd half: 14-25 56.0% Game: 29-50 58.0% 3FG % 1st Half: 4-8 50.0% 2nd half: 7-12 58.3% Game: 11-20 55.0% FT % 1st Half: 10-13 76.9% 2nd half: 9-14 64.3% Game: 19-27 70.4%

### Official Basketball Box Score -- Game Totals -- Final Statistics BYU vs Notre Dame 11/17/12 7:00 p.m. at Brooklyn, N.Y. (Barclays Center)

Total 3-Ptr

### BYU 68 • 2-2

			local	J-FU		. IVE	Journ	ius .							
##	Player		FG-FGA	FG-FGA	FT-FTA	Off	Def	Tot	PF	TP	Α	TO	Blk	Stl	Min
00	DAVIES, Brandon	f	4-11	0-0	4-7	2	3	5	4	12	3	2	0	0	18
12	SHARP, Josh	f	2-6	0-1	3-3	7	3	10	3	7	1	1	0	0	38
03	HAWS, Tyler	g	8-20	0-2	5-6	2	6	8	2	21	4	2	0	2	40-
10	CARLINO, Matt	g	1-5	0-4	0-0	0	2	2	0	2	3	0	0	2	30
13	ZYLSTRA, Brock	g	4-9	2-4	0-0	0	4	4	3	10	3	2	0	0	35
02	CUSICK, Craig		1-3	1-2	2-2	0	1	1	2	5	2	1	0	0	13
05	AMBROSINO, Agustin		0-1	0-1	0-0	0	2	2	0	0	0	1	0	0	2
23	CALVERT, Cory		0-0	0-0	0-0	0	0	0	1	0	0	0	0	0	2
33	AUSTIN, Nate		2-5	0-0	0-0	2	0	2	2	4	0	0	0	0	11
42	HARWARD, Ian		2-3	0-0	3-4	0	0	0	5	7	0	0	0	1	11
	Team					3	0	3							
	Totals		24-63	3-14	17-22	16	21	37	22	68	16	9	0	5	200

Rehounds

### BYU 70 • 2-1

			Total	3-Ptr		Rel	ooun	ds							
##	Player		FG-FGA	FG-FGA	FT-FTA	Off	Def	Tot	PF	TP	Α	TO	Blk	Stl	Min
00	DAVIES, Brandon	f	6-11	1-1	6-8	2	3	5	4	19	1	3	2	0	21
12	SHARP, Josh	f	0-0	0-0	0-0	0	0	0	3	0	0	0	1	0	9
03	HAWS, Tyler	g	10-20	1-4	2-2	6	3	9	3	23	5	3	1	3	35
10	CARLINO, Matt	g	0-9	0-4	0-1	2	1	3	0	0	2	2	0	0	16
13	ZYLSTRA, Brock	g	3-10	2-5	2-2	1	2	3	3	10	4	0	0	4	31
01	DELGADO, Raul		0-2	0-1	0-0	0	0	0	1	0	1	0	0	0	7
02	CUSICK, Craig		3-11	2-7	2-2	1	1	2	3	10	3	0	0	1	30
05	AMBROSINO, Agustin		0-1	0-1	0-0	0	1	1	1	0	0	1	1	1	14
20	WINDER, Anson		0-0	0-0	0-0	0	0	0	1	0	0	0	0	0	1
23	CALVERT, Cory		2-5	0-1	0-0	0	0	0	3	4	2	1	0	0	12
33	AUSTIN, Nate		1-6	0-1	2-4	6	2	8	2	4	0	1	0	1	22
42	HARWARD, Ian		0-0	0-0	0-0	1	0	1	2	0	0	1	0	0	2
	Team					3	5	8							
	Totals		25-75	6-25	14-19	22	18	40	26	70	18	12	- 5	10	200

FG % 1st Half: 13-36 36.1% 2nd half: 12-39 30.8% Game: 25-75 33.3% 3FG % 1st Half: 3-12 25.0% 2nd half: 3-13 23.1% Game: 6-25 24.0% FT % 1st Half: 6-7 85.7% 2nd half: 8-12 66.7% Game: 14-19 73.7%

Officials: Karl Hess, Les Jones, Ray Natili Technical fouls: Florida State-None. BYU-None. Attendance:

Score by periods	1st	2nd	Total
Florida State	44	44	88
BYU	35	35	70

Last FG - FS 2nd-04:01, BYU 2nd-02:08. Largest lead - FS by 27 2nd-09:47, BYU None.

Score tied - 1 time. Lead changed - 0 times.

### Notre Dame 78 • 3-1

			Total	3-Ptr		Rel	boun	ids .							
##	Player		FG-FGA	FG-FGA	FT-FTA	Off	Def	Tot	PF	TP	Α	TO	Blk	Stl	Min
24	CONNAUGHTON, Pat	f	1-5	1-4	2-4	0	6	6	3	5	4	1	3	0	39
45	COOLEY, Jack	f	7-12	0-1	5-8	5	8	13	3	19	1	2	2	0	38
00	ATKINS, Eric	g	5-10	3-4	3-4	0	1	1	2	16	2	3	0	0	38
14	MARTIN, Scott	g	2-4	1-1	4-4	1	5	6	4	9	1	0	2	1	27
22	GRANT, Jerian	g	6-9	1-2	6-6	0	0	0	2	19	5	4	0	3	31
01	BIEDSCHEID, Cameron		2-5	0-1	2-2	0	1	1	0	6	0	0	0	0	12
11	SHERMAN, Garrick		2-3	0-0	0-0	0	2	2	2	4	1	3	0	0	15
	Team					1	4	5							
	Totals		25-48	6-13	22-28	7	27	34	16	78	14	13	7	4	200

FG % 1st Half: 1:1-26 42.3% 2nd half: 14-22 63.6% Game: 25-48 52.1% 3FG % 1st Half: 1-7 14.3% 2nd half: 5-6 83.3% Game: 6-13 46.2% FT % 1st Half: 8-10 80.0% 2nd half: 14-18 77.8% Game: 22-28 78.6%

Officials: Brian Dorsey, Tim Kelly, Jerry Heater Technical fouls: BYU-None. Notre Dame-None. Attendance:

 Score by periods
 1st
 2nd
 Total

 BYU
 32
 36
 68

 Notre Dame
 31
 47
 78

Last FG - BYU 2nd-00:36, ND 2nd-03:36. Largest lead - BYU by 7 2nd-14:45, ND by 10 2nd-00:02.

| In Off 2nd Fast | Points | Paint | T/O | Chance Break | Bench | BYU | 28 | 13 | 19 | 4 | 16 | ND | 30 | 8 | 4 | 4 | 10 | Score tied - 12 times

Lead changed - 10 times.

### Official Basketball Box Score -- Game Totals -- Final Statistics UTSA vs BYU

11/21/12 7:05 pm at Provo, Utah, Marriott Center

### UTSA 62 • 3-2, 0-0 WAC

UT	SA 62 • 3-2, 0-0 WAC														
			Total	3-Ptr		Rel	ooun	ids							
##	Player		FG-FGA	FG-FGA	FT-FTA	Off	Def	Tot	PF	TP	Α	TO	Blk	Stl	Min
03	Wilkins, Larry	*	2-6	0-0	0-0	0	1	1	3	4	3	2	0	0	26
11	Hale III, Michael	*	4-8	2-4	3-4	0	2	2	1	13	4	4	0	2	40-
12	Hill, Jeromie	*	5-17	1-4	1-2	0	6	6	4	12	0	1	0	1	37
22	Burrage, Kannon	*	9-21	0-4	4-4	0	3	3	1	22	2	1	0	1	37
32	Sims, Jordan	*	2-3	1-2	0-0	0	2	2	1	5	1	0	0	4	23
00	Price, A.J.		0-0	0-0	0-0	0	1	1	0	0	0	0	0	0	8
02	Thomas, Hyjii		1-2	0-0	0-1	0	2	2	1	2	0	1	0	0	11
10	Hines, Jeremy		0-0	0-0	0-0	0	0	0	0	0	0	0	0	0	0+
20	McGregor, Edrico		1-3	0-0	2-2	1	0	1	5	4	0	1	0	0	11
42	Wood, Tyler		0-1	0-1	0-0	0	0	0	0	0	0	1	0	1	7
	Team					2	1	3							
	Totals		24-61	4-15	10-13	3	18	21	16	62	10	11	0	9	200

FG % 1st Half: 11-28 39.3% 2nd half: 13-33 39.4% Game: 24-61 39.3% 3FG % 1st Half: 1-5 20.0% 2nd half: 3-10 30.0% Game: 4-15 26.7% FT % 1st Half: 5-8 62.5% 2nd half: 5-5 100.0 Game: 10-13 76.9% Deadball Rebounds

Rebounds

Total 3-Ptr

### BYU 81 • 3-2, 0-0 WCC

##	Player		FG-FGA	FG-FGA	FT-FTA	Off	Def	Tot	PF	TP	Α	TO	Blk	Stl	Min
00	DAVIES, Brandon	*	7-13	0-0	8-8	3	7	10	3	22	3	6	1	0	26
03	HAWS, Tyler	*	8-16	2-4	2-2	2	4	6	1	20	3	3	0	0	35
10	CARLINO, Matt	*	1-8	0-2	0-0	2	0	2	1	2	3	1	0	0	10
12	SHARP, Josh	*	4-5	0-0	0-0	2	4	6	2	8	0	1	1	1	30
13	ZYLSTRA, Brock	*	2-5	1-3	0-0	0	5	5	0	5	3	0	0	1	32
01	DELGADO, Raul		1-3	0-0	0-0	0	0	0	1	2	1	0	0	0	6
02	CUSICK, Craig		3-3	1-1	0-0	0	8	8	1	7	4	3	0	1	29
05	AMBROSINO, Agustin		2-2	2-2	0-0	1	2	3	2	6	2	3	0	0	9
20	WINDER, Anson		0-0	0-0	1-2	0	0	0	0	1	0	0	0	0	2
23	CALVERT, Cory		1-3	0-2	0-0	0	1	1	0	2	0	0	0	1	6
33	AUSTIN, Nate		0-0	0-0	2-2	1	1	2	2	2	0	1	0	0	7
42	HARWARD, Ian		2-2	0-0	0-0	1	2	3	2	4	0	0	0	0	8
	Team					0	2	2							
	Totals		31-60	6-14	13-14	12	36	48	15	81	19	18	2	4	200

FG % 1st Half: 19-34 55.9% 2nd half: 12-26 46.2% Game: 31-60 51.7% 3FG % 1st Half: 4-8 50.0% 2nd half: 2-6 33.3% Game: 6-14 42.9% FT % 1st Half: 6-6 100.0 2nd half: 7-8 87.5% Game: 13-14 92.9%

Officials: Donald McAllister, Justin Van Duyne, Tom Nally Technical fouls: UTSA-None. BYU-None. Attendance: 16475

Score by periods	1st	2nd	Total
UTSA	28	34	62
BYU	48	33	81

Last FG - UTSA 2nd-00:39, BYU 2nd-02:30. Largest lead - UTSA by 2 1st-16:52, BYU by 23 1st-01:54.

Off 2nd Fast T/O Chance Break Bench 9 5 2 6 15 11 12 24

Score tied - 4 times. Lead changed - 8 times.

### Official Basketball Box Score -- Game Totals -- Final Statistics Cal State Northridge vs BYU 11/24/12 7:05 pm at Provo, Utah, Marriott Center

## Cal State Northridge 75 • 6-1, 0-0

		Lotal	3-Ptr		Ret	ooun	ıds							
##	Player	FG-FGA	FG-FGA	FT-FTA	Off	Def	Tot	PF	TP	Α	ТО	Blk	Stl	Min
00	Greene, Josh *	4-12	3-7	2-2	1	1	2	1	13	2	1	0	0	30
03	Hicks, Stephan *	7-13	2-2	9-11	3	5	8	3	25	1	1	0	1	33
21	Maxwell, Stephen *	8-13	0-0	1-2	2	3	5	4	17	3	3	0	1	24
25	Guei, Allan *	2-4	0-0	0-0	0	3	3	0	4	0	0	0	0	26
35	Hale-Edmerson, Tre *	0-2	0-1	0-1	2	1	3	2	0	5	2	0	3	26
02	Drew, Landon	2-6	0-1	0-0	0	1	1	4	4	3	2	0	0	14
12	Johnson, Donovan	0-3	0-0	0-0	1	0	1	1	0	0	1	0	0	12
22	Tilford, Morgan	0-0	0-0	0-2	0	4	4	2	0	0	2	0	0	7
30	Williams, Trevone	2-7	0-2	2-2	1	5	6	2	6	1	1	0	0	17
32	Perry, Brandon	2-4	0-0	2-2	1	0	1	4	6	0	0	0	0	11
	Team				2	1	3							
	Totals	27-64	5-13	16-22	13	24	37	23	75	15	13	0	5	200

FG % 1st Half: 13-28 46.4% 2nd half: 14-36 38.9% Game: 27-64 42.2% 3FG % 1st Half: 0-3 0.0% 2nd half: 5-10 50.0% Game: 5-13 38.5% FT% 1st Half: 14-18 77.8% 2nd half: 2-4 50.0% Game: 16-22 72.7%

Deadball Rebounds

### BYU 87 • 4-2, 0-0

	· · · · -, · ·														
			Total	3-Ptr		Rel	boun	ds							
##	Player		FG-FGA	FG-FGA	FT-FTA	Off	Def	Tot	PF	TP	Α	TO	Blk	Stl	Min
00	DAVIES, Brandon	*	5-10	0-0	2-2	1	7	8	3	12	3	1	1	1	29
02	CUSICK, Craig	*	2-6	1-4	0-0	1	2	3	0	5	2	2	0	1	33
03	HAWS, Tyler	*	9-17	2-4	12-12	3	3	6	2	32	1	2	0	0	33
05	AMBROSINO, Agustin	*	1-2	0-1	0-0	0	1	1	3	2	0	1	0	0	7
13	ZYLSTRA, Brock	*	4-9	2-5	4-5	0	7	7	4	14	5	2	1	2	36
10	CARLINO, Matt		4-9	0-2	0-0	2	0	2	1	8	6	1	0	1	20
12	SHARP, Josh		4-7	0-0	1-2	1	2	3	3	9	1	2	2	0	23
20	WINDER, Anson		0-0	0-0	0-0	0	0	0	0	0	0	0	0	0	7
33	AUSTIN, Nate		1-2	0-0	1-4	2	3	5	1	3	0	0	1	0	8
42	HARWARD, Ian		0-2	0-0	2-2	1	0	1	2	2	0	1	0	0	4
	Team					1	2	3							
	Totals		30-64	5-16	22-27	12	27	39	19	87	18	12	5	5	200

FG % 1st Half: 14-33 42.4% 2nd half: 16-31 51.6% Game: 30-64 46.9% 3FG % 1st Half: 1-9 11.1% 2nd half: 4-7 57.1% Game: 5-16 31.3% FT % 1st Half: 17-19 89.5% 2nd half: 5-8 62.5% Game: 22-27 81.5%

Deadball Rebounds

Officials: Michael Greenstein, Kurt Walker, Milton Stowe Technical fouls: Cal State Northridge-Greene, Josh. BYU-ZYLSTRA, Brock; DAVIES, Brandon. Attendance: 2090 Marriott Center sellout

Score by periods 
 1st
 2nd
 Total

 40
 35
 75

 46
 41
 87
 Cal State Northridge BYU

Last FG - CSUN 2nd-04:01, BYU 2nd-00:35. Largest lead - CSUN by 4 1st-12:24, BYU by 12 2nd-00:20.

Off 2nd Fast T/O Chance Break Bench 13 17 0 16 14 13 16 22 32 42

Score tied - 9 times. Lead changed - 4 times.

## Official Basketball Box Score -- Game Totals -- Final Statistics

Montana vs BYU
11/28/12 7:05 pm at Salt Lake City UT Energy Solutions Arena

### Montana 60 • 3-2, 0-0 Big Sky

			Total	3-Ptr		Reb	ooun	ds							
##	Player		FG-FGA	FG-FGA	FT-FTA	Off	Def	Tot	PF	TP	Α	TO	Blk	Stl	Min
02	HENDERSON, Kevin	*	0-2	0-1	0-0	0	0	0	0	0	0	0	0	0	14
20	DESHIELDS, Keron	*	3-8	1-1	5-5	1	2	3	2	12	2	3	0	0	26
32	JAMAR, Kareem	*	6-11	1-2	4-6	1	8	9	1	17	2	2	0	0	35
40	WARD, Macillas	*	3-8	0-3	1-2	0	1	1	5	7	0	3	0	0	19
41	MARTIN, Andy	*	0-2	0-0	6-6	1	2	3	5	6	0	2	1	0	19
10	GREGORY, Jordan		3-7	2-4	0-0	1	2	3	1	8	3	1	0	2	32
12	WILEY, Jake		0-1	0-0	0-0	0	2	2	2	0	0	1	0	0	11
15	EMERSON, Nick		0-0	0-0	0-0	0	0	0	0	0	0	0	0	0	2
24	COLEMAN, Spencer		1-5	1-3	0-2	0	2	2	5	3	1	2	0	1	18
33	WEISNER, Mike		3-5	1-2	0-0	0	2	2	1	7	0	3	1	1	24
	Team					5	0	5							
	Totals	T	19-49	6-16	16-21	9	21	30	22	60	8	17	2	4	200

FG % 1st Half: 12-25 48.0% 2nd half: 7-24 29.2% Game: 19-49 38.8% 3FG % 1st Half: 4-9 44.4% 2nd half: 2-7 28.6% Game: 6-16 37.5% FT % 1st Half: 3-4 75.0% 2nd half: 13-17 76.5% Game: 16-21 76.2%

Deadball Rebounds 6

### BYU 85 • 5-2, 0-0 WCC

			Total	3-Ptr		. Kei	ooun	as .							
##	Player		FG-FGA	FG-FGA	FT-FTA	Off	Def	Tot	PF	TP	Α	TO	Blk	Stl	Min
00	DAVIES, Brandon	*	6-13	0-1	9-17	3	7	10	0	21	6	1	2	4	33
02	CUSICK, Craig	*	2-6	2-5	0-0	0	3	3	3	6	2	0	0	3	27
03	HAWS, Tyler	*	6-12	1-4	5-6	0	2	2	0	18	3	3	1	1	31
12	SHARP, Josh	*	6-8	0-0	1-2	5	3	8	3	13	0	1	0	0	25
13	ZYLSTRA, Brock	*	3-6	2-5	0-0	1	4	5	4	8	2	1	0	1	28
01	DELGADO, Raul		2-3	1-2	0-0	0	0	0	2	5	1	0	0	1	10
05	AMBROSINO, Agustin		2-2	2-2	0-0	1	0	1	0	6	0	1	0	0	7
10	CARLINO, Matt		2-4	1-1	1-2	1	1	2	2	6	2	0	0	1	24
20	WINDER, Anson		0-1	0-1	0-0	0	0	0	0	0	0	0	0	0	4
23	CALVERT, Cory		0-0	0-0	0-0	0	0	0	1	0	1	0	0	0	2
33	AUSTIN, Nate		0-0	0-0	0-0	0	0	0	0	0	0	0	0	0	2
42	HARWARD, Ian		1-3	0-0	0-0	1	3	4	2	2	1	0	1	0	7
	Team					0	0	0							
	Totals		30-58	9-21	16-27	12	23	35	17	85	18	7	4	11	200

FG % 1st Half: 15-24 62.5% 2nd half: 15-34 44.1% Game: 30-58 51.7% 3FG % 1st Half: 6-10 60.0% 2nd half: 3-11 27.3% Game: 9-21 42.9% FT % 1st Half: 6-11 54.5% 2nd half: 10-16 62.5% Game: 16-27 59.3%

Officials: Michael Irving, Brett Nansel, Courtney Holmes Technical fouls: Montana-DESHIELDS, Keron. BYU-None. Attendance: 12378

Score by periods	1st	2nd	Total
Montana	31	29	60
BYU	42	43	85

Last FG - UM 2nd-02:09, BYU 2nd-00:48. Largest lead - UM None, BYU by 25 2nd-00:48.

Score tied - 1 time. Lead changed - 0 times.

### Official Basketball Box Score -- Game Totals -- Final Statistics BYU vs Iowa State 12-01-12 1 p.m. at Ames, Iowa - Hilton Coliseum

Total 3-Ptr

### BYU 62 • 5-3

							,,,,,,,,,,,,,,,,,,,,,,,,,,,,,,,,,,,,,,,								
##	Player		FG-FGA	FG-FGA	FT-FTA	Off	Def	Tot	PF	TP	Α	TO	Blk	Stl	Min
00	DAVIES, Brandon	*	7-17	0-2	6-10	3	3	6	4	20	3	3	1	2	30
02	CUSICK, Craig	*	0-1	0-1	0-0	0	3	3	1	0	3	1	0	1	22
03	HAWS, Tyler	*	4-13	1-4	0-0	1	1	2	2	9	3	5	0	2	29
12	SHARF, JUSH	*	0-0	0-0	0-0	0	2	2	1	0	0	1	1	0	12
13	ZYLSTRA, Brock	*	3-8	1-5	1-2	1	2	3	2	8	2	1	0	2	28
01	DELGADO, Raul		1-4	0-1	0-0	1	1	2	1	2	0	1	0	0	10
05	AMBROSINO, Agustin		0-0	0-0	0-0	0	0	0	1	0	0	0	0	0	3
10	CARLINO, Matt		5-11	1-4	1-1	0	3	3	1	12	3	1	0	0	24
20	WINDER, Anson		0-0	0-0	0-0	1	1	2	1	0	0	0	0	0	4
23	CALVERT, Cory		0-2	0-1	0-0	0	1	1	1	0	0	1	0	0	6
33	AUSTIN, Nate		3-5	1-2	1-2	4	1	5	0	8	1	3	0	3	23
42	HARWARD, Ian		1-4	0-0	1-2	0	1	1	2	3	0	0	0	0	9
	Team					4	3	7				1			
	Totals	T	24-65	4-20	10-17	15	22	37	17	62	15	18	2	10	200

Rehounds

FG % 1st Half: 14-33 42.4% 2nd half: 10-32 31.3% Game: 24-65 36.9% 3FG % 1st Half: 3-9 33.3% 2nd half: 1-11 9.1% Game: 4-20 20.0% FT % 1st Half: 6-9 66.7% 2nd half: 4-8 50.0% Game: 10-17 58.8%

### Iowa State 83 ● 5-2

			Total	3-Ptr		Ret	ooun	ds							
##	Player	F	G-FGA	FG-FGA	FT-FTA	Off	Def	Tot	PF	TP	Α	TO	Blk	Stl	Min
02	Babb, Chris	k	2-6	1-5	0-0	0	0	0	1	5	0	0	0	1	32
03	Ejim, Melvin	k	5-8	1-2	2-2	4	4	8	1	13	2	4	1	1	28
13	Lucious, Korie	k	4-9	0-3	4-4	1	1	2	0	12	9	4	0	3	30
21	Clyburn, Will	k	9-16	4-7	10-11	1	4	5	0	32	0	2	2	2	30
22	Booker, Anthony	k	1-1	0-0	0-0	1	2	3	3	2	0	0	0	1	8
11	Okoro, Nkereuwem		0-0	0-0	0-0	0	0	0	0	0	0	0	0	0	2
12	McBeth, Austin		0-0	0-0	0-0	0	0	0	1	0	0	0	0	0	1
15	Long, Naz		0-0	0-0	0-0	0	0	0	1	0	1	1	0	0	4
24	Gibson, Percy		3-6	0-0	1-4	0	7	7	3	7	0	1	0	0	27
25	McGee, Tyrus		3-9	1-4	2-2	1	6	7	0	9	2	1	0	3	23
31	Niang, Georges		1-3	0-1	1-2	1	3	4	3	3	2	2	0	1	14
33	Ellerman, Tyler		0-0	0-0	0-0	0	0	0	0	0	0	0	0	0	1
	Team					1	3	4							
	Totals	2	28-58	7-22	20-25	10	30	40	13	83	16	15	3	12	200

FG % 1st Half: 15-29 51.7% 2nd half: 13-29 44.8% Game: 28-58 48.3% 3FG % 1st Half: 7-14 50.0% 2nd half: 0-8 0.0% Game: 7-22 31.8% FT % 1st Half: 11-15 73.3% 2nd half: 9-10 90.0% Game: 20-25 80.0%

Officials: Duke Edsall, Rick Crawford, Jeb Hartness Technical fouls: BYU-None. Iowa State-None. Attendance: 13739

Score by periods	1st	2nd	Total
BYU	37	25	62
Iowa State	48	35	83

Last FG - BYU 2nd-01:51, ISU 2nd-01:24. Largest lead - BYU by 2 1st-10:21, ISU by 22 2nd-02:54.

Off 2nd Fast T/O Chance Break Bench 13 8 4 25 21 12 4 19 Points Paint BYU 30 ISU 32

Score tied - 1 time. Lead changed - 8 times

### Official Basketball Box Score -- Game Totals -- Final Statistics UTAH vs BYU

### 12/08/12 7:05 pm at Provo, Utah, Marriott Center

	, , ,		,,												
UT	AH 58 • 6-3, 0-0 Pac 1	2													
			Total	3-Ptr		Rel	oour	ıds							
##	Player		FG-FGA	FG-FGA	FT-FTA	Off	Def	Tot	PF	TP	Α	TO	Blk	Stl	Min
01	Dean, Glen	*	3-10	3-6	1-2	0	4	4	1	10	3	3	0	0	32
05	DuBois, Jarred	*	1-8	0-6	2-4	0	2	2	4	4	2	6	0	1	33
21	Loveridge, Jordan	*	5-11	1-2	3-3	0	0	0	1	14	1	0	1	0	36
31	Bachynski, Dallin	*	2-3	0-0	3-4	2	7	9	4	7	2	2	1	0	16
43	Martin, Cedric	*	0-4	0-2	0-0	2	4	6	3	0	2	0	0	2	25
02	Dotson, Aaron		2-3	0-1	0-0	0	0	0	1	4	2	1	0	0	9
03	Seymour, Justin		1-6	1-5	2-2	0	6	6	2	5	0	2	0	0	18
10	Lenz, Renan		1-2	1-1	2-2	0	1	1	3	5	0	0	0	0	8
42	Washburn, Jason		4-5	0-0	1-1	3	4	7	2	9	0	1	2	0	23
	Team					2	3	5							
	Totals		19-52	6-23	14-18	9	31	40	21	58	12	15	4	3	200

Deadball Rebounds 2

### BYU 61 • 6-3, 0-0 WCC

			Total	3-Ptr		Rel	ooun	ds							
##	Player		FG-FGA	FG-FGA	FT-FTA	Off	Def	Tot	PF	TP	Α	TO	Blk	Stl	Min
00	DAVIES, Brandon	*	4-10	0-0	3-6	4	2	6	3	11	0	3	3	2	33
02	CUSICK, Craig	*	2-6	2-5	2-2	0	0	0	2	8	2	2	0	2	29
03	HAWS, Tyler	*	2-10	0-3	10-10	2	4	6	2	14	1	1	0	1	34
12	SHARP, Josh	*	1-6	0-1	0-2	3	6	9	4	2	0	0	0	2	31
13	ZYLSTRA, Brock	*	0-6	0-4	0-0	0	5	5	1	0	1	3	0	0	21
01	DELGADO, Raul		0-1	0-1	0-0	1	0	1	0	0	0	0	0	0	1
10	CARLINO, Matt		7-13	5-10	0-0	0	3	3	2	19	5	2	0	3	30
20	WINDER, Anson		1-4	0-2	1-2	0	1	1	0	3	0	0	0	0	8
33	AUSTIN, Nate		1-4	0-0	0-0	1	2	3	1	2	0	0	0	0	9
42	HARWARD, Ian		1-1	0-0	0-1	2	0	2	1	2	0	0	0	0	4
	Team					3	3	6							
	Totals		19-61	7-26	16-23	16	26	42	16	61	9	11	3	10	200

FG % 1st Half: 9-31 29.0% 2nd half: 10-30 33.3% Game: 19-61 31.1% 3FG % 1st Half: 3-14 21.4% 2nd half: 4-12 33.3% Game: 7-26 26.9% FT % 1st Half: 5-6 83.3% 2nd half: 11-17 64.7% Game: 16-23 96.6% Deadball Rebounds 2

Officials: Mike Scyphers, Randy McCall, Ken Ditty Technical fouls: UTAH-None. BYU-DAVIES, Brandon. Attendance: 16109

Score by periods	1st	2nd	Total
UTAH	35	23	58
BYU	26	35	61

Last FG - UTAH 2nd-07:05, BYU 2nd-02:47. Largest lead - UTAH by 12 1st-02:59, BYU by 3 2nd-00:16.

	Points UTAH BYU	In Paint 22 18	T/O 6 13	Chance 8 9	0	Bench 23 26
--	-----------------------	-------------------------	----------------	------------------	---	-------------------

Score tied - 6 times. Lead changed - 5 times.

### Official Basketball Box Score -- Game Totals -- Final Statistics BYU vs Weber State 12/15/12 7:00 p.m. at Ogden, Utah (Dee Events Center)

### BYU 78 • 7-3

			Total	3-Ptr		Rel	oour	ıds							
##	Player		FG-FGA	FG-FGA	FT-FTA	Off	Def	Tot	PF	TP	Α	TO	Blk	Stl	Min
03	HAWS, Tyler	f	6-15	1-2	10-10	2	4	6	2	23	3	1	1	2	38
12	SHARP, Josh	f	0-0	0-0	0-0	0	2	2	4	0	1	0	0	0	8
00	DAVIES, Brandon	С	14-17	0-0	5-6	2	6	8	2	33	1	3	1	0	36
02	CUSICK, Craig	g	1-3	0-1	0-0	0	4	4	3	2	1	0	0	0	23
10	CARLINO, Matt	g	3-7	0-3	0-0	0	4	4	3	6	2	6	0	1	30
01	DELGADO, Raul		1-2	0-1	0-0	0	2	2	2	2	2	0	0	2	12
05	AMBROSINO, Agustin		0-1	0-1	0-0	0	0	0	0	0	0	0	0	0	8
13	ZYLSTRA, Brock		0-2	0-1	0-0	1	1	2	0	0	0	1	0	0	11
23	CALVERT, Cory		3-4	1-1	2-2	0	1	1	1	9	0	1	0	0	10
33	AUSTIN, Nate		1-2	0-0	1-2	3	3	6	3	3	0	0	0	0	20
42	HARWARD, Ian		0-1	0-0	0-0	1	0	1	0	0	0	1	0	1	4
	Team					0	0	0							
	Totals		29-54	2-10	18-20	9	27	36	20	78	10	13	2	6	200

FG % 1st Half: 12-25 48.0% 2nd half: 17-29 58.6% Game: 29-54 53.7% 3FG % 1st Half: 0-4 0.0% 2nd half: 2-6 33.3% Game: 2-10 20.0% FT % 1st Half: 12-12 100.0 2nd half: 6-8 75.0% Game: 18-20 90.0%

### Weber State 68 ● 4-3

			TOLAI	3=PU		. Rei	Journ	us .							
##	Player		FG-FGA	FG-FGA	FT-FTA	Off	Def	Tot	PF	TP	Α	TO	Blk	Stl	Min
13	OTIS, Frank	f	3-4	0-0	0-1	2	5	7	1	6	1	3	0	0	25
15	BERRY, Davion	f	10-14	1-4	4-5	0	2	2	3	25	2	2	0	2	30
44	TRESNAK, Kyle	С	1-4	0-0	2-5	1	1	2	3	4	0	2	0	0	17
04	BAMFORTH, Scott	g	1-8	1-5	0-2	0	1	1	2	3	3	1	0	0	28
05	RICHARDSON, Jordan	g	3-9	2-7	0-0	0	2	2	1	8	2	0	0	0	29
00	WHEELWRIGHT, Gelaun		4-9	0-3	4-4	1	1	2	3	12	3	1	0	1	20
21	BOLOMBOY, Joel		3-5	0-0	1-4	3	4	7	3	7	0	1	1	0	27
32	WILLIAMS, Royce		0-0	0-0	3-4	0	0	0	1	3	0	0	0	0	12
45	HAJEK, James		0-3	0-0	0-0	3	1	4	2	0	0	1	0	1	12
	Team					1	0	1							
	Totals	1	25-56	4-19	14-25	11	17	28	19	68	11	11	1	4	200

Deadball Rebounds

Officials: Horace Shields, Klaus Endrissat, Deldre Carr Technical fouls: BYU-None. Weber State-None. Attendance: 8695

Score by periods	1st	2nd	Total
BYU	36	42	78
Weber State	26	42	68

Last FG - BYU 2nd-00:40, WSU 2nd-00:32. Largest lead - BYU by 15 2nd-06:01, WSU by 2 1st-17:20.

### Official Basketball Box Score -- Game Totals -- Final Statistics Eastern New Mexico vs BYU 12/18/12 7:05 pm at Provo, Utah, Marriott Center

### Eastern New Mexico 62 • 5-6, 0-0 LSC

			lotai	. 3-Ptr		. Kei	ooun	as .							
##	Player		FG-FGA	FG-FGA	FT-FTA	Off	Def	Tot	PF	TP	Α	TO	Blk	Stl	Min
01	BLACKMON, Rodney	*	5-12	2-3	2-2	0	1	1	3	14	6	6	0	0	32
04	LOVE, Rafael	*	1-6	1-6	0-0	1	3	4	0	3	0	1	0	1	29
10	LANTZ, Kyle	*	0-3	0-1	0-0	0	2	2	0	0	0	0	0	2	18
11	HARDWELL, Dennis	*	3-8	1-2	2-2	1	3	4	0	9	3	1	0	1	21
20	MCFARLAND, Greg	*	4-7	0-2	0-0	2	1	3	3	8	2	2	0	0	24
03	HOULIHAN, Dylan		0-2	0-2	0-0	0	2	2	2	0	1	0	0	0	7
22	ROMERO, Jordan		4-9	4-9	0-0	1	4	5	2	12	1	1	0	0	23
23	DE LA CERDA, Deyton		0-3	0-1	0-0	1	1	2	2	0	0	0	0	0	12
24	AWOYE, Jordan		0-3	0-1	0-0	0	1	1	3	0	1	0	0	0	10
30	DOMINGO, Lawrence		4-8	0-0	2-5	1	4	5	1	10	1	3	0	0	16
32	HENRY, Phil		3-5	0-0	0-1	0	1	1	3	6	0	1	0	0	8
	Team					4	3	7							
	Totals		24-66	8-27	6-10	11	26	37	19	62	15	15	0	4	200

FG % 1st Half: 12-32 37.5% 2nd half: 12-34 35.3% Game: 24-66 36.4% 3FG % 1st Half: 5-15 33.3% 2nd half: 3-12 25.0% Game: 8-27 29.6% FT% 1st Half: 0-4 0.0% 2nd half: 6-10 0.00 Game: 6-10 60.0%

Total 2 Dtr

Deadball

### BYU 95 • 8-3, 0-0 WCC

		lotai	. 3-Ptr		. Kei	oour	ıas .							
##	Player	FG-FGA	FG-FGA	FT-FTA	Off	Def	Tot	PF	TP	Α	TO	Blk	Stl	Min
00	DAVIES, Brandon *	6-10	1-1	4-5	1	5	6	1	17	3	0	2	1	21
02	CUSICK, Craig *	3-5	2-4	0-0	0	5	5	1	8	6	1	0	2	21
03	HAWS, Tyler *	9-15	1-4	0-0	1	4	5	0	19	1	2	0	2	26
10	CARLINO, Matt *	1-3	1-2	0-0	1	1	2	1	3	3	2	0	3	16
33	AUSTIN, Nate *	2-4	1-2	0-0	2	1	3	2	5	4	1	1	1	15
01	DELGADO, Raul	2-6	0-2	0-1	1	5	6	3	4	3	3	0	2	16
05	AMBROSINO, Agustin	6-13	1-5	1-2	2	6	8	2	14	2	0	0	0	22
12	SHARP, Josh	2-3	0-0	2-2	2	1	3	2	6	0	0	0	0	13
13	ZYLSTRA, Brock	2-3	1-1	1-2	0	2	2	0	6	0	0	0	0	11
20	WINDER, Anson	1-4	0-1	1-2	0	1	1	0	3	3	1	1	1	14
23	CALVERT, Cory	4-5	2-2	0-0	0	2	2	1	10	2	0	0	0	16
42	HARWARD, Ian	0-0	0-0	0-0	0	0	0	1	0	0	1	0	0	9
	Team				0	1	1							
	Totals	38-71	10-24	9-14	10	34	44	14	95	27	11	4	12	200

Doboundo

FG % 1st Half: 17-35 48.6% 2nd half: 21-36 58.3% Game: 38-71 53.5% 3FG % 1st Half: 4-9 44.4% 2nd half: 6-15 40.0% Game: 10-24 41.7% FT % 1st Half: 6-8 75.0% 2nd half: 3-6 50.0% Game: 9-14 64.3%

Officials: Richard Batsell, Michael Eggers, Tom Spitznagel Technical fouls: Eastern New Mexico-None. BYU-None. Attendance: 15820

Score by periods	1st	2nd	Total
Eastern New Mexico	29	33	62
BYU	44	51	95

Last FG - ENMU 2nd-00:10, BYU 2nd-01:41. Largest lead - ENMU by 2 1st-19:27, BYU by 37 2nd-01:41.

Off 2nd Fast T/O Chance Break Bench 11 12 2 28 15 11 17 43

Score tied - 2 times. Lead changed - 3 times.

### Official Basketball Box Score -- Game Totals -- Final Statistics BYU vs Baylor 12/21/12 8:00 pm at Ferrell Center; Waco, Texas

### BYU 64 • 8-4

		Total	3-Ptr		Rel	boun	ds							
##	Player	FG-FGA	FG-FGA	FT-FTA	Off	Def	Tot	PF	TP	Α	TO	Blk	Stl	Min
00	DAVIES, Brandon f	7-19	1-2	11-15	5	12	17	3	26	3	4	1	3	36
33	AUSTIN, Nate f	4-6	0-0	0-0	2	0	2	5	8	0	0	1	2	18
02	CUSICK, Craig g	0-3	0-2	0-0	1	2	3	1	0	2	4	0	1	22
03	HAWS, Tyler g	6-14	0-2	1-1	1	3	4	2	13	3	2	0	1	33
10	CARLINO, Matt g	4-9	0-2	0-0	1	2	3	3	8	1	3	0	1	27
01	DELGADO, Raul	2-5	1-2	2-2	0	2	2	2	7	0	0	0	0	17
05	AMBROSINO, Agustin	0-2	0-1	0-0	1	2	3	0	0	1	0	0	0	8
12	SHARP, Josh	0-0	0-0	0-0	0	2	2	1	0	0	0	0	0	10
13	ZYLSTRA, Brock	1-1	0-0	0-0	0	0	0	3	2	0	0	0	0	11
20	WINDER, Anson	0-1	0-0	0-0	0	0	0	0	0	0	0	0	0	6
23	CALVERT, Cory	0-2	0-1	0-0	0	2	2	1	0	1	1	0	0	10
42	HARWARD, Ian	0-0	0-0	0-0	0	0	0	1	0	0	0	1	0	2
	Team				1	1	2							
	Totals	24-62	2-12	14-18	12	28	40	22	64	11	14	3	8	200

FG % 1st Half: 13-31 41.9% 2nd half: 11-31 35.5% Game: 24-62 38.7% 3FG % 1st Half: 1-3 33.5% 2nd half: 1-9 11.1% Game: 2-12 16.7% FT % 1st Half: 4-5 80.0% 2nd half: 10-13 76.9% Game: 14-18 77.8%

### Baylor 79 • 8-3

			Total	3-Ptr		Rel	ooun	ds							
##	Player		FG-FGA	FG-FGA	FT-FTA	Off	Def	Tot	PF	TP	Α	TO	Blk	Stl	Min
34	Jefferson, Cory	f	5-10	0-0	3-5	4	12	16	2	13	0	1	0	1	33
21	Austin, Isaiah	c	5-15	1-3	3-5	4	6	10	4	14	2	3	5	0	32
05	Heslip, Brady	g	4-7	3-5	0-0	1	0	1	0	11	1	0	0	0	33
22	Walton, A.J.	g	4-6	2-3	0-0	0	3	3	2	10	4	2	0	2	24
55	Jackson, Pierre	g l	4-11	1-3	7-10	0	3	3	2	16	9	3	0	4	34
01	Rose, L.J.	1	0-1	0-1	0-0	0	0	0	0	0	1	0	0	0	6
02	Gathers, Rico		3-6	0-0	1-3	2	1	3	4	7	0	1	1	0	14
04	Franklin, Gary		2-3	2-3	2-2	0	2	2	1	8	2	1	0	2	17
14	Bello, Deuce		0-1	0-0	0-0	0	1	1	0	0	0	0	0	0	4
20	Lowery, Logan		0-0	0-0	0-0	0	0	0	0	0	0	0	0	0	1
23	Neubert, Jacob		0-0	0-0	0-0	0	0	0	0	0	0	0	0	0	1
35	Prince, Taurean		0-0	0-0	0-0	0	0	0	0	0	0	0	0	0	1
	Team					2	1	3							
	Totals	1	27-60	9-18	16-25	13	29	42	15	79	19	11	6	9	200

FG % 1st Half: 12-29 41.4% 2nd half: 15-31 48.4% Game: 27-60 45.0% 3FG % 1st Half: 5-10 50.6% 2nd half: 4-8 50.0% Game: 9-18 50.0% FT % 1st Half: 11-17 64.7% 2nd half: 5-8 62.5% Game: 16-25 60.0%

Officials: Jimmy Casas, Daryl Gelinas, Casey McClellan Technical fouls: BYU-CUSICK, Craig. Baylor-Gathers, Rico. Attendance: 7239 Fouled Out: BYU #33 Austin 9:06

 
 Score by periods
 1st
 2nd
 Total

 BYU
 31
 33
 64

 Baylor
 40
 39
 79
 Last FG - BYU 2nd-01:08, BU 2nd-03:27. Largest lead - BYU by 11 1st-12:46, BU by 23 2nd-10:19.

| In Off 2nd Fast | Points | Paint | T/O | Chance Break | Bench | BYU | 42 | 16 | 12 | 0 | 9 | BU | 34 | 15 | 15 |

Score tied - 3 times. Lead changed - 2 times.

Official Basketball Box Score -- Game Totals -- Final Statistics Northern Arizona vs BYU 12/27/12 7:05 pm at Provo, Utah, Marriott Center

Northern Arizona 54 • 4-8, 1-1

			Total	3-Ptr		Rel	ooun	ds							
##	Player		FG-FGA	FG-FGA	FT-FTA	Off	Def	Tot	PF	TP	Α	TO	Blk	Stl	Min
20	BEWERNICK, Gaellan	f	2-4	0-0	0-0	3	4	7	2	4	1	0	0	0	22
33	JACOBSEN, Max	f	3-6	0-0	0-0	1	1	2	1	6	0	2	0	2	21
11	ROGERS, Gabe	g	2-13	0-6	4-5	1	2	3	0	8	3	10	0	0	32
12	RUSSELL, DeWayne	g	4-14	1-3	0-0	0	0	0	3	9	1	4	0	1	27
21	SALDIVAR, Stallon	g	3-6	2-3	0-0	1	8	9	2	8	4	3	0	3	35
01	HAMILTON, Blake		0-1	0-1	0-0	0	0	0	0	0	0	0	0	0	0
02	DUNN, Michael		7-9	1-3	2-2	0	4	4	2	17	1	2	0	1	19
10	HEINE, Chris		0-0	0-0	0-0	0	0	0	0	0	0	0	0	1	2
23	FLORES, Luis		0-2	0-2	0-0	0	0	0	0	0	0	0	0	0	4
30	GOSAR, Bryce		0-0	0-0	0-0	0	0	0	0	0	0	1	0	0	2
34	MARTIN, Jordyn		0-1	0-0	0-1	0	4	4	5	0	0	2	1	0	22
42	EKANEM, Ephraim		1-4	0-0	0-2	0	8	8	0	2	0	0	1	2	14
	Team					3	1	4							
	Totals		22-60	4-18	6-10	9	32	41	15	54	10	24	2	10	200

FG % 1st Halfr 9-30 30.0% 2nd half: 13-30 43.3% Game: 22-60 36.7% 3FG % 1st Halfr 2-9 22.2% 2nd half: 2-9 22.2% Game: 4-18 22.2% FT % 1st Halfr 3-3 10.00 2nd half: 3-7 42.9% Game: 6-10 60.0%

BYU 84 • 9-4, 0-0

Team Totals

## Player FG-FGA FG-FGA FT-FTA Off Def Tot PF TP A TO Blk Stl Min 00 DAVIES, Brandon 12 SHARP, Josh 13-16 0-1 1-1 1-3 0-0 03 HAWS, Tyler g g 5-10 3-4 25 CARLINO, Matt ZYLSTRA, Brock 3-9 2-4 4-7 0-1 0-0 18 0-1 3-5 2-3 0-0 13 g DELGADO Raul 17 CUSICK, Craig AMBROSINO, Agustin 0-3 3-7 0-0 0-2 13 23 2-6 05 WINDER, Anson CALVERT, Cory 0-2 1-4 0-2 0-2 1-2 1-3 17 12 23 0-3 0-1 12 5 AUSTIN, Nate 0-0 5-6 HARWARD, Ian 0-0 0-0

32-69 8-25 12-19 11 32 43 12

FG % 1st Half: 19-36 52.8% 2nd half: 13-33 39.4% Game: 32-69 46.4% 3FG % 1st Half: 4-12 33.3% 2nd half: 4-13 30.8% Game: 8-25 32.0% FT % 1st Half: 6-7 85.7% 2nd half: 6-12 50.0% Game: 12-19 63.2%

Deadball Rebounds

Officials: Michael Scyphers, Tony Padilla, Mark Cook Technical fouls: Northern Arizona-None. BYU-None. Attendance: 17342

Score by periods	1st	2nd	Total
Northern Arizona	23	31	54
BYU	48	36	84

Last FG - NAU 2nd-04:56, BYU 2nd-05:51. Largest lead - NAU by 2 1st-16:46, BYU by 38 2nd-10:16.

| In Off 2nd Fast | Paint T/O Chance Break Bench 18 6 8 6 19 40 18 11 15 28

84 20 13 4 15 200

Score tied - 1 time. Lead changed - 4 times.

Deadball Rebounds

Total 3-Ptr Rebounds

### Official Basketball Box Score -- Game Totals -- Final Statistics Loyola Marymount vs BYU 1/3/13 7:05 pm at Provo, Utah, Marriott Center

Total

Loyola Marymount 51 ● 7-7, 0-1 WCC

		· IOCUI				Journ	us.							
##	Player	FG-FGA	FG-FGA	FT-FTA	Off	Def	Tot	PF	TP	Α	TO	Blk	Stl	Min
03	IRELAND, Anthony *	4-13	1-4	0-0	2	1	3	4	9	2	3	0	1	32
05	HAMILTON, Ashley *	5-15	3-4	3-3	3	1	4	1	16	2	4	0	1	34
15	OSBORNE, Alex *	1-4	0-0	0-0	2	1	3	3	2	0	0	1	2	19
23	FLINT, Chase *	0-8	0-5	0-0	1	6	7	1	0	2	2	0	0	29
24	EGBEYEMI, Ayodeji *	2-7	1-4	0-0	0	6	6	2	5	3	0	3	0	30
00	WALKER, Taylor	1-1	0-0	1-1	0	0	0	1	3	0	0	0	0	3
01	ENGLISH, Bruce	3-9	1-4	1-2	1	0	1	2	8	0	4	0	0	15
11	STOVER, Nick	2-6	0-1	0-1	0	0	0	0	4	0	0	0	0	10
21	DREXLER, Adam	0-0	0-0	0-0	0	0	0	0	0	0	1	0	0	2
22	OKONJI, Godwin	2-2	0-0	0-0	0	1	1	1	4	1	1	0	0	24
42	MORNAR, Marin	0-0	0-0	0-0	0	1	1	0	0	0	1	0	0	2
	Team				1	1	2							
	Totals	20-65	6-22	5-7	10	18	28	15	51	10	16	4	4	200

Rehounds

Rehounds

FG % 1st Half: 8-34 23.5% 2nd half: 12-31 38.7% Game: 20-65 30.8% 3FG % 1st Half: 3-12 25.0% 2nd half: 3-10 30.0% Game: 6-22 27.3% FT % 1st Half: 1-1 100.0 2nd half: 4-6 66.7% Game: 5-7 71.4%

Total 3-Ptr

BYU 92 • 11-4, 1-0 WCC

##	Player		FG-FGA	FG-FGA	FT-FTA	Off	Def	Tot	PF	TP	Α	TO	Blk	Stl	Min
00	DAVIES, Brandon	*	4-6	0-0	4-6	0	9	9	1	12	3	1	1	0	30
03	HAWS, Tyler	*	6-13	2-4	6-6	3	6	9	0	20	1	1	0	1	31
10	CARLINO, Matt	*	7-15	4-8	3-5	1	4	5	0	21	5	4	0	4	33
12	SHARP, Josh	*	3-5	0-0	1-2	8	4	12	1	7	2	2	0	2	27
13	ZYLSTRA, Brock	*	1-5	0-3	2-2	0	3	3	2	4	0	2	0	0	13
01	DELGADO, Raul		2-6	1-4	2-2	1	0	1	4	7	0	2	0	1	9
02	CUSICK, Craig		2-3	2-2	0-0	1	3	4	1	6	2	1	0	0	18
05	AMBROSINO, Agustin		2-3	1-1	0-0	1	3	4	1	5	1	1	0	1	9
20	WINDER, Anson		2-2	0-0	0-1	0	0	0	0	4	0	0	0	2	4
23	CALVERT, Cory		1-1	0-0	0-0	0	0	0	0	2	1	0	0	0	3
33	AUSTIN, Nate		1-4	0-1	0-0	3	4	7	1	2	1	0	0	0	17
42	HARWARD, Ian		0-0	0-0	0-0	0	0	0	2	0	0	0	0	1	4
44	KAUFUSI, Bronson		1-1	0-0	0-0	0	0	0	0	2	0	0	0	1	2
	Team					0	1	1							
	Totals		32-64	10-23	18-24	18	37	55	13	92	16	14	1	13	200

FG % 1st Half: 13-30 43.3% 2nd half: 19-34 55.9% Game: 32-64 50.0% 3FG % 1st Half: 5-13 38.5% 2nd half: 5-10 50.0% Game: 10-23 43.5% FT % 1st Half: 4-7 57.1% 2nd half: 14-17 82.4% Game: 18-24 75.0%

Officials: Kevin Brill, Ken Ditty, Deldre Carr Technical fouls: Loyola Marymount-None. BYU-None. Attendance: 18160

Score by periods	1st	2nd	Total
Loyola Marymount	20	31	51
BYU	35	57	92

Last FG - LMU 2nd-00:02, BYU 2nd-00:06. Largest lead - LMU by 6 1st-13:54, BYU by 44 2nd-00:06.

Off 2nd Fast T/O Chance Break Bench 8 2 4 19 19 9 12 28

Score tied - 2 times. Lead changed - 3 times.

Official Basketball Box Score -- Game Totals -- Final Statistics Virginia Tech vs BYU 12/29/12 12:05 pm at Salt Lake City, Utah, EnergySolutions

Virginia Tech 71 • 9-3, 0-0

		Total	3-Ptr		Rel	ooun	ids							
##	Player	FG-FGA	FG-FGA	FT-FTA	Off	Def	Tot	PF	TP	Α	TO	Blk	Stl	Min
01	Robert Brown *	2 12	0-4	3-4	0	5	5	3	13	1	2	0	1	28
04	Cadarian Raines *	0-2	0-0	0-6	2	3	5	4	0	0	1	0	1	22
11	Erick Green *	4-17	0-5	4-6	0	1	1	0	12	6	2	0	1	31
31	Jarell Eddie *	5-12	1-4	6-6	2	5	7	2	17	2	2	2	0	30
42	C.J. Barksdale *	1-1	0-0	0-0	0	0	0	1	2	0	1	1	0	8
02	Joey van Zegeren	3-4	0-0	1-4	3	1	4	4	7	0	3	1	2	18
05	Marcus Patrick	0-1	0-0	0-2	0	1	1	1	0	0	0	0	0	2
10	Marquis Rankin	0-2	0-2	2-2	0	0	0	2	2	0	0	0	0	14
14	Greg Donlon	0-0	0-0	1-2	0	0	0	0	1	0	0	0	0	2
22	Christian Beyer	4-6	0-0	1-2	6	5	11	2	9	2	3	0	0	23
24	Joey Racer	1-1	0-0	0-0	0	0	0	0	2	0	0	0	0	6
25	Will Johnston	1-5	1-5	3-4	0	1	1	0	6	0	1	0	1	16
	Team				4	0	4							
	Totals	24-63	2-20	21-38	17	22	39	19	71	11	15	4	6	200

FG % 1st Half: 10-33 30.3% 2nd half: 14-30 46.7% Game: 24-63 38.1% 3FG % 1st Half: 1-8 12.5% 2nd half: 1-12 8.3% Game: 2-20 10.0% FT % 1st Half: 10-19 5.2.6% 2nd half: 11-19 57.9% Game: 21-38 55.3%

BYU 97 • 9-4, 0-0

			local	J-FU		. IVE	Journ	ius .							
##	Player		FG-FGA	FG-FGA	FT-FTA	Off	Def	Tot	PF	TP	Α	то	Blk	Stl	Min
00	DAVIES, Brandon	*	5-7	0-0	7-9	1	3	4	2	17	4	3	0	1	25
03	HAWS, Tyler	*	14-25	6-8	8-9	0	3	3	2	42	1	1	0	2	35
10	CARLINO, Matt	*	3-7	0-1	3-4	2	2	4	3	9	2	2	0	1	20
12	SHARP, Josh	*	3-5	0-1	4-5	1	2	3	2	10	1	0	0	0	24
13	ZYLSTRA, Brock	*	1-5	0-2	0-0	2	2	4	1	2	4	1	0	0	17
01	DELGADO, Raul		2-4	1-3	0-0	1	2	3	3	5	0	1	0	1	17
02	CUSICK, Craig		0-2	0-2	0-0	0	2	2	1	0	3	1	0	0	12
05	AMBROSINO, Agustin		0-2	0-1	0-0	1	0	1	1	0	0	1	0	0	5
20	WINDER, Anson		0-1	0-0	0-0	0	1	1	2	0	1	1	0	0	4
23	CALVERT, Cory		1-2	0-0	2-2	1	2	3	2	4	2	2	0	1	16
33	AUSTIN, Nate		3-7	0-1	0-0	3	5	8	5	6	0	1	0	0	17
42	HARWARD, Ian		1-4	0-0	0-0	2	3	5	1	2	0	3	0	0	8
	Team					6	1	7							
	Totals		33-71	7-19	24-29	20	28	48	25	97	18	17	0	6	200

FG % 1st Half: 18-30 60.0% 2nd half: 15-41 36.6% Game: 33-71 46.5% 3FG % 1st Half: 7-14 50.0% 2nd half: 0-5 0.0% Game: 7-19 36.8% FT % 1st Half: 13-16 81.3% 2nd half: 11-13 84.6% Game: 24-29 82.8%

Officials: Tommy Nunez, Jimmy Casas, Horace Shields Technical fouls: Virginia Tech-TEAM. BYU-None. Attendance: 15684

Score by periods	1st	2nd	Total
Virginia Tech	31	40	71
DVII	56	41	07

Last FG - VT 2nd-00:06, BYU 2nd-02:00. Largest lead - VT None, BYU by 32 2nd-15:21.

Off 2nd Fast T/O Chance Break Bench 10 10 6 27 14 18 7 17 Points VT BYU

Deadball Rebounds

Score tied - 0 times. Lead changed - 0 times.

### Official Basketball Box Score -- Game Totals -- Final Statistics BYU vs San Francisco Dons 01/05/13 7:05 pm at San Francisco, CA (Memorial Gymnasium)

Total 3-Ptr

BYU 80 • 12-4 (2-0)

			Total	3-F LI		IVE	Journ	us .							
##	Player		FG-FGA	FG-FGA	FT-FTA	Off	Def	Tot	PF	TP	Α	TO	Blk	Stl	Min
00	DAVIES, Brandon	*	2-8	0-1	2-3	1	1	2	5	6	3	3	0	0	17
03	HAWS, Tyler	*	9-20	1-2	3-6	0	4	4	1	22	1	1	0	0	37
10	CARLINO, Matt	*	8-15	2-6	4-6	1	6	7	2	22	4	1	0	5	38
12	SHARP, Josh	*	3-4	0-0	0-1	4	6	10	1	6	0	2	0	0	35
13	ZYLSTRA, Brock	*	6-8	3-4	1-2	1	6	7	2	16	1	1	1	2	34
01	DELGADO, Raul		0-1	0-1	0-0	0	0	0	0	0	1	0	0	0	6
02	CUSICK, Craig		1-3	1-3	1-2	0	4	4	1	4	0	0	0	0	17
20	WINDER, Anson		0-0	0-0	0-0	1	0	1	1	0	0	1	0	0	1
33	AUSTIN, Nate		1-3	0-1	0-0	1	1	2	1	2	0	0	0	0	10
42	HARWARD, Ian		0-0	0-0	0-0	0	0	0	2	0	0	0	0	0	1
44	KAUFUSI, Bronson		1-1	0-0	0-0	1	0	1	0	2	0	0	0	0	4
	Team					0	0	0							
	Totals		31-63	7-18	11-20	10	28	38	16	80	10	9	1	7	200

Rehounds

FG % 1st Half: 14-32 43.8% 2nd half: 17-31 54.8% Game: 31-63 49.2% 3FG % 1st Half: 5-11 45.5% 2nd half: 2-7 28.6% Game: 7-18 38.9% FT% 1st Half: 4-6 66.7% 2nd half: 7-14 50.0% Game: 11-20 55.0%

San Francisco Dons 76 • 8-7 (0-2)

			IUtai	J-FU			Journ	us .							
##	Player		FG-FGA	FG-FGA	FT-FTA	Off	Def	Tot	PF	TP	Α	TO	Blk	Stl	Min
10	ADAMS, Chris	*	3-6	3-6	0-0	0	1	1	1	9	0	0	0	0	29
15	XU, Tao	*	1-4	0-0	0-0	0	1	1	4	2	0	2	0	0	13
25	DICKERSON, Cole	*	8-13	3-4	3-6	3	6	9	3	22	2	3	0	1	36
32	DERKSEN, Tim	*	3-7	1-4	2-4	0	7	7	3	9	3	3	0	0	35
45	DOOLIN, Cody	*	8-13	2-4	4-5	0	4	4	2	22	10	4	0	1	38
03	CHRISTIANSEN, Matt		1-3	0-0	0-0	0	1	1	2	2	0	1	0	0	13
11	HOFFMANN, Gavin		0-0	0-0	0-0	0	0	0	1	0	0	0	0	0	1
12	HOLMES, Avry		1-4	1-2	0-0	1	2	3	2	3	0	1	0	1	17
23	TOLLEFSEN, Mark		3-6	1-4	0-0	0	5	5	1	7	0	0	0	0	18
31	ROGERS, Frank		0-0	0-0	0-0	0	0	0	0	0	0	0	0	0	0+
	Team					0	3	3							
	Totals		28-56	11-24	0_15	1	30	3/1	10	76	15	1/1	0	'n	200

FG % 1st Half: 16-26 61.5% 2nd half: 12-30 40.0% Game: 28-56 50.0% 3FG % 1st Half: 9-13 69.2% 2nd half: 2-11 18.2% Game: 11-24 45.8% FT % 1st Half: 5-7 71.4% 2nd half: 4-8 50.0% Game: 9-15 60.0%

Deadball Rebounds 1

Deadball Rebounds

Officials: Tony Padilla, Deron White, Horace Shields Technical fouls: BYU-None. San Francisco Dons-None. Attendance: 2123

Score by periods	1st	2nd	Total
BYU	37	43	80
San Francisco Dons	46	30	76

Last FG - BYU 2nd-01:51, USF 2nd-00:25. Largest lead - BYU by 6 2nd-01:51, USF by 14 1st-03:30.

Off 2nd Fast T/O Chance Break Bench 19 12 2 8 13 3 0 12

### Official Basketball Box Score -- Game Totals -- Final Statistics Pepperdine vs BYU 01/10/13 7:05 pm at Provo, Utah, Marriott Center

Pepperdine 51 • 9-7, 1-2

##         Player         FG-FGA   FG-FGA   FT-FTA   Off Def Tot   PF   TP   A TO   Blk   St           St   DF   TF   TT   OFF   OF	Pepperdine 51 • 9-7, 1-2														Pe	
00     JACKSON, Lorne     *     3-8     1-5     1-2     0     0     0     2     8     0     3     0     0       01     BAKER, Jordan     *     7-12     2-3     4-4     1     4     5     2     20     3     6     0     0       05     DAVIS, Stacy     *     2-6     0-0     0-0     0     8     8     0     4     0     0     0     1								ds	boun	Re		3-Ptr	Total			
01 BAKER, Jordan	Min	Stl	Blk	TO	Α	TP	PF	Tot	Def	Off	FT-FTA	FG-FGA	FG-FGA		Player	##
05 DAVIS, Stacy * 2-6 0-0 0-0 0 8 8 0 4 0 0 0 1	21	0	0	3	0	8	2	0	0	0	1-2	1-5	3-8	*	JACKSON, Lorne	00
,,	33	0	0	6	3	20	2	5	4	1	4-4	2-3	7-12	*	BAKER, Jordan	01
	30	1	0	0	0		0	8	8	0	0-0	0-0	2-6	*	DAVIS, Stacy	05
45 RAINES, Jett *   1-3   0-0   0-0   0 4 4 2 2 2 0 3 0 0	24	0	0	3	0	2	2	4	4	0	0-0	0-0	1-3	*	RAINES, Jett	45
55 MAEHLEN, Jan * 1-1 0-0 0-0 2 2 4 3 2 0 0 0 0	13	0	0	0	0	2	3	4	2	2	0-0	0-0	1-1	*	MAEHLEN, Jan	55
11 RUSSELL, Atif   0-1   0-0   1-4   0 0 0   3 1   1 0 0 0	6	0	0	0	1	1	3	0	0	0	1-4	0-0	0-1		RUSSELL, Atif	11
13 MILLS, Austin   1-7   1-5   1-2   0 1 1   1 4 2 1 0 0	25	0	0	1	2	4	1	1	1	0	1-2	1-5	1-7		MILLS, Austin	13
31 SKOUEN, Nikolas   2-4   2-4   0-0   2 1 3 1 6 1 3 0 2	21	2	0	3	1	6	1	3	1	2	0-0	2-4	2-4		SKOUEN, Nikolas	31
34 OCHENJE, Manny   1-2   0-0   0-0   0 0 0 2 2 0 0 0 0	5	0	0	0	0	2	2	0	0	0	0-0	0-0	1-2		OCHENJE, Manny	34
50 DE FREITAS, Moriba   1-4   0-0   0-0   1 3 4 2 2 0 0 1 0	22	0	1	0	0	2	2	4	3	1	0-0	0-0	1-4		DE FREITAS, Moriba	50
Team								4	3	1					Team	
Totals   19-48   6-17   7-12   7 26 33 18 51   7 16 1 3	200	3	1	16	7	51	18	33	26	7	7-12	6-17	19-48		Totals	

FG % 1st Half: 13-26 50.0% 2nd half: 6-22 27.3% Game: 19-48 39.6% 3FG % 1st Half: 5-9 55.6% 2nd half: 1-8 12.5% Game: 6-17 35.3% FT % 1st Half: 4-4 100.0 2nd half: 3-8 37.5% Game: 7-12 58.3% Deadball Rebounds

Total 3-Ptr

BYU 76 • 13-4, 3-0

			TOLAI	J=PU		Rei	Journ	ius .							
##	Player		FG-FGA	FG-FGA	FT-FTA	Off	Def	Tot	PF	TP	Α	TO	Blk	Stl	Min
00	DAVIES, Brandon	*	6-13	0-0	7-9	4	5	9	2	19	2	1	1	2	33
03	HAWS, Tyler	*	8-14	1-3	7-7	1	1	2	0	24	1	1	0	2	30
10	CARLINO, Matt	*	4-8	3-4	2-3	0	4	4	2	13	4	0	0	2	25
12	SHARP, Josh	*	0-3	0-0	0-0	4	1	5	0	0	0	0	0	0	19
13	ZYLSTRA, Brock	*	2-7	0-4	1-2	0	4	4	2	5	6	1	0	3	27
01	DELGADO, Raul		0-2	0-2	0-0	0	0	0	1	0	0	1	0	0	5
02	CUSICK, Craig		4-6	0-1	0-0	0	2	2	3	8	2	0	0	2	20
05	AMBROSINO, Agustin		1-3	1-1	0-0	2	3	5	0	3	0	1	0	0	10
20	WINDER, Anson		1-2	0-0	0-0	0	0	0	0	2	0	0	0	1	5
23	CALVERT, Cory		0-2	0-2	0-0	0	1	1	0	0	1	0	0	0	6
33	AUSTIN, Nate		1-3	0-0	0-1	2	4	6	3	2	2	1	0	0	15
44	KAUFUSI, Bronson		0-0	0-0	0-0	0	0	0	1	0	0	0	0	1	5
	Team					1	0	1							
	Totals		27-63	5-17	17-22	14	25	39	14	76	18	6	1	13	200

FG % 1st Half: 9-32 28.1% 2nd half: 18-31 58.1% Game: 27-63 42.9% 3FG % 1st Half: 2-11 18.2% 2nd half: 3-6 50.0% Game: 5-17 29.4% FT % 1st Half: 10-12 83.3% 2nd half: 7-10 70.0% Game: 17-22 77.3%

Officials: Michael Eggers, Brett Nansel, Jimmy Casas Technical fouls: Pepperdine-None. BYU-None. Attendance: 14888

Score by periods	1st	2nd	Total
Pepperdine	35	16	51
BYU	30	46	76

Last FG - PEP 2nd-02:41, BYU 2nd-01:37. Largest lead - PEP by 9 1st-04:44, BYU by 25 2nd-01:37.

	In	Off	2nd	Fast	
Points	Paint	T/O	Chance	Break	Bench
PEP	22	2	10	0	15
BYU	26	23	14	16	15

Score tied - 1 time. Lead changed - 5 times.

Official Basketball Box Score -- Game Totals -- Final Statistics BYU vs Santa Clara 01/12/13 1:30 pm at Santa Clara, Calif.

BYU 82 • 14-4, 4-0 WCC

			Total	3-Ptr		Rel	ooun	ds .							
##	Player		FG-FGA	FG-FGA	FT-FTA	Off	Def	Tot	PF	TP	Α	TO	Blk	Stl	Min
00	DAVIES, Brandon	f	4-8	0-0	5-8	0	8	8	2	13	2	7	1	2	33
12	SHARP, Josh	f	2-5	1-1	0-0	3	2	5	1	5	2	1	0	2	33
03	HAWS, Tyler	g	10-14	1-2	3-4	2	3	5	2	24	1	2	0	3	35
10	CARLINO, Matt	g	5-14	1-4	2-2	2	3	5	2	13	8	0	0	3	35
13	ZYLSTRA, Brock	g	6-8	3-4	0-0	0	2	2	4	15	3	0	0	0	23
01	DELGADO, Raul		0-0	0-0	0-0	0	0	0	0	0	0	0	0	0	0+
02	CUSICK, Craig		0-0	0-0	0-0	0	1	1	0	0	0	0	0	0	8
05	AMBROSINO, Agustin		0-0	0-0	0-0	0	0	0	1	0	0	1	0	0	5
20	WINDER, Anson		2-5	0-0	6-8	1	3	4	2	10	0	0	1	1	14
33	AUSTIN, Nate		1-2	0-1	0-0	1	3	4	1	2	2	0	0	1	13
42	HARWARD, Ian		0-0	0-0	0-0	0	0	0	0	0	0	0	0	0	0+
44	KAUFUSI, Bronson		0-0	0-0	0-0	0	0	0	0	0	0	0	0	0	1
	Team					3	0	3							
	Totals		30-56	6-12	16-22	12	25	37	15	82	18	11	2	12	200

FG % 1st Half: 17-32 53.1% 2nd half: 13-24 54.2% Game: 30-56 53.6% 3FG % 1st Half: 4-8 50.0% 2nd half: 2-4 50.0% Game: 6-12 50.0% FT % 1st Half: 3-4 75.0% 2nd half: 13-18 72.2% Game: 16-22 72.7%

Santa Clara 64 • 12-6, 1-3 WCC

Ju	11ta Clara 0-7 - 12 0, 1	_													
			Total	3-Ptr		Rel	oun	ds							
##	Player		FG-FGA	FG-FGA	FT-FTA	Off	Def	Tot	PF	TP	Α	TO	Blk	Stl	Min
15	TRASOLINI, Marc	f	8-12	0-1	1-1	6	8	14	3	17	0	3	1	1	32
42	COWELS, Raymond III	f	5-13	4-7	0-0	4	4	8	4	14	1	1	0	4	26
35	GARRETT, Robert	С	0-2	0-0	0-0	1	1	2	3	0	0	0	1	1	13
00	ROQUEMORE, Evan	g	1-10	0-4	1-4	0	0	0	2	3	8	4	1	0	33
21	FOSTER, Kevin	g	9-19	3-8	1-2	0	1	1	1	22	3	4	1	1	38
03	CLARK, Brandon		0-2	0-1	0-0	0	2	2	0	0	3	2	1	1	18
20	JOHNSON, Denzel		0-0	0-0	0-0	0	0	0	0	0	0	0	0	0	2
24	CLARKE, Julian		0-1	0-1	0-0	0	0	0	0	0	0	0	0	0	4
25	McARTHUR, John		0-0	0-0	0-0	3	0	3	4	0	0	0	1	0	8
31	HARRISON, Niyi		0-1	0-0	3-4	0	2	2	1	3	0	1	1	1	15
44	ATANGA, Yannick		2-5	0-0	1-4	3	1	4	2	5	0	0	0	0	11
	Team					2	0	2							
	Totals		25-65	7-22	7-15	19	19	38	20	64	15	15	7	q	200

FG % 1st Half: 12-29 41.4% 2nd half: 13-36 36.1% Game: 25-65 38.5% 3F6 % 1st Half: 4-10 40.0% 2nd half: 3-12 25.0% Game: 7-22 31.8% Game: The 1st Half: 4-6 66.7% 2nd half: 3-9 33.3% Game: 7-15 46.7% Deadball Rebounds 4,1

Officials: Frank Harvey, Glen Mayberry, Jeff Ketchu Technical fouls: BYU-None. Santa Clara-None. Attendance: 2853 Kevin Foster broke the WCC record for career threes made at 10:44, 1st H

core by periods	1st	2nd	Total
BYU	41	41	82
Santa Clara	32	32	64

Last FG - BYU 2nd-03:02, SCU 2nd-00:18. Largest lead - BYU by 21 2nd-00:47, SCU by 2 1st-18:37.

Score tied - 4 times. Lead changed - 5 times.

### Official Basketball Box Score -- Game Totals -- Final Statistics Saint Mary's vs BYU 01/16/13 9:05 pm at Provo, Utah, Marriott Center

Saint Mary's 70 • 14-4, 3-1

			Total	3-Ptr		Reb	oun	ds							
##	Player		FG-FGA	FG-FGA	FT-FTA	Off	Def	Tot	PF	TP	Α	TO	Blk	Stl	Min
00	WALDOW, Brad	*	1-3	0-0	2-2	5	2	7	3	4	1	4	1	0	20
01	PAGE, Jorden	*	0-2	0-2	0-0	0	0	0	1	0	0	0	0	0	3
03	YOUNG, Mitchell	*	5-8	0-0	0-0	1	6	7	1	10	2	1	1	0	25
04	DELLAVEDOVA, Matthe	*	6-16	3-8	3-4	0	2	2	4	18	8	1	0	2	36
14	HOLT, Stephen	*	8-16	5-9	1-3	1	4	5	2	22	1	0	0	0	38
05	ROWLEY, Kyle		0-0	0-0	0-0	0	0	0	0	0	0	0	0	0	5
12	GIUSTI, Jordan		0-3	0-1	0-0	1	2	3	2	0	1	0	1	2	14
15	LEVESQUE, Beau		0-2	0-0	1-2	1	0	1	2	1	2	2	0	0	21
33	HODGSON, Matt		0-1	0-0	2-2	0	1	1	2	2	0	0	0	0	11
35	WALKER III, James		5-9	2-5	1-2	3	4	7	0	13	0	2	0	2	27
	Team					2	1	3							
	Totals		25-60	10-25	10-15	14	22	36	17	70	15	10	3	6	200

### BYU 69 • 14-5, 4-1

ы	0 09 • 14-3, 4-1														
			Total	3-Ptr		Rel	ooun	ds							
##	Player		FG-FGA	FG-FGA	FT-FTA	Off	Def	Tot	PF	TP	Α	TO	Blk	Stl	Min
00	DAVIES, Brandon	*	6-14	0-1	0-0	0	0	0	5	12	2	2	1	0	24
03	HAWS, Tyler	*	8-16	0-2	7-8	1	6	7	2	23	1	1	0	1	38
10	CARLINO, Matt	*	6-12	2-4	2-3	0	4	4	2	16	5	6	0	0	34
12	SHARP, Josh	*	1-1	1-1	0-0	1	1	2	2	3	2	0	0	1	18
13	ZYLSTRA, Brock	*	2-2	2-2	0-0	0	4	4	0	6	3	2	1	0	33
02	CUSICK, Craig		0-0	0-0	0-0	0	1	1	0	0	3	0	0	0	11
05	AMBROSINO, Agustin		0-1	0-1	0-0	0	0	0	0	0	0	0	0	0	1
20	WINDER, Anson		1-1	1-1	0-0	0	4	4	1	3	1	0	0	0	14
33	AUSTIN, Nate		3-4	0-1	0-1	2	2	4	2	6	1	0	1	0	27
	Team					1	2	3							
	Totals		27-51	6-13	9-12	- 5	24	29	14	69	18	11	3	2	200

FG % 1st Half: 15-28 53.6% 2nd half: 12-23 52.2% Game: 27-51 52.9% 3FG % 1st Half: 3-7 42.9% 2nd half: 3-6 50.0% Game: 6-13 46.2% FT % 1st Half: 1-3 33.3% 2nd half: 8-9 88.9% Game: 9-12 75.0% Deadball Rebounds

Officials: Michael Irving, Richard Cartmell, Michael Scyphers Technical fouls: Saint Mary's-None. BYU-None. Attendance: 14857

27	43	70
34	35	69
3	!7 34	., 13

Last FG - SMC 2nd-00:00, BYU 2nd-00:02. Largest lead - SMC by 6 2nd-12:19, BYU by 16 1st-12:36.

Points	In Paint	Off T/O	2nd Chance	Fast Break	Bench
SMC	22	13	4	4	16
BYU	20	7	10	8	9

Score tied - 7 times. Lead changed - 11 times.

### Official Basketball Box Score -- Game Totals -- Final Statistics San Diego vs BYU 01/19/13 7:05 pm at Provo, Utah, Marriott Center

Total 3-Ptr

San Diego 57 • 11-9, 4-1

##	Player	FG-FGA	FG-FGA	FT-FTA	Off	Def	Tot	PF	TP	Α	TO	Blk	Stl	Min
00	ANDERSON, Chris *	3-4	0-0	7-12	0	4	4	2	13	7	2	0	2	32
01	DEE, Johnny *	5-13	5-10	0-0	0	5	5	3	15	1	0	0	0	33
05	MANRESA, Chris *	3-7	0-0	1-2	0	6	6	0	7	1	1	2	0	19
25	FAJEMISIN, Simi *	1-2	0-0	3-4	2	2	4	3	5	1	3	0	0	18
32	RANCIFER, Ken *	3-8	2-5	0-0	1	1	2	5	8	1	3	0	0	23
02	DAVIS, Mike	2-5	0-2	0-0	0	0	0	0	4	0	0	0	0	17
13	STACKHOUSE, Keith	0-0	0-0	0-0	0	0	0	0	0	0	1	0	0	4
20	MILES, Cameron	0-4	0-0	0-0	0	1	1	0	0	1	1	0	0	15
23	GUIDRY, Trey	0-1	0-0	0-0	0	0	0	0	0	0	0	0	0	3
31	SINIS, John	0-3	0-2	0-0	0	1	1	0	0	0	0	0	1	10
33	KOK, Jito	0-0	0-0	3-5	0	3	3	2	3	0	1	4	0	18
40	KRAMER, Dennis	1-2	0-1	0-0	0	1	1	3	2	0	1	0	0	8
	Team				0	2	2							
	Totals	18-49	7-20	14-23	3	26	29	18	57	12	13	6	3	200

Rebounds

FG % 1st Half: 9-25 36.0% 2nd half: 9-24 37.5% Game: 18-49 36.7% 3FG % 1st Half: 5-7 71.4% 2nd half: 2-13 15.4% Game: 7-20 35.0% FT% 1st Half: 8-11 72.7% 2nd half: 6-12 50.0% Game: 14-23 60.9%

Deadball Rebounds 4

BYU 74 • 15-5, 5-1

		Total	3-PLF		Rei	Jouri	us .							
##	Player	FG-FGA	FG-FGA	FT-FTA	Off	Def	Tot	PF	TP	Α	TO	Blk	Stl	Min
00	DAVIES, Brandon *	7-12	0-0	3-4	1	6	7	4	17	0	2	0	2	21
03	HAWS, Tyler *	8-20	0-3	9-9	1	1	2	0	25	1	2	0	0	34
10	CARLINO, Matt *	5-14	1-6	0-1	0	3	3	1	11	6	0	0	3	29
12	SHARP, Josh *	1-1	0-0	1-2	0	1	1	4	3	1	0	0	0	10
13	ZYLSTRA, Brock *	4-8	1-4	1-2	2	5	7	0	10	4	2	0	2	29
01	DELGADO, Raul	0-0	0-0	0-0	0	0	0	0	0	0	0	0	0	2
02	CUSICK, Craig	1-1	0-0	0-0	0	1	1	0	2	3	0	0	0	15
05	AMBROSINO, Agustin	0-0	0-0	0-0	0	2	2	1	0	0	0	0	0	6
20	WINDER, Anson	2-2	1-1	1-1	1	1	2	3	6	0	1	0	1	10
23	CALVERT, Cory	0-0	0-0	0-0	0	0	0	0	0	0	1	0	0	3
33	AUSTIN, Nate	0-2	0-0	0-0	2	7	9	4	0	1	1	2	1	32
42	HARWARD, Ian	0-1	0-0	0-0	0	0	0	1	0	0	0	0	0	2
44	KAUFUSI, Bronson	0-1	0-0	0-0	1	4	5	0	0	0	1	0	0	7
	Team				3	2	5							
	Totals	28-62	3-14	15-19	11	33	44	18	74	16	10	2	9	200

FG % 1st Half: 16-33 48.5% 2nd half: 12-29 41.4% Game: 28-62 45.2% 3FG % 1st Half: 1-7 14.3% 2nd half: 2-7 28.6% Game: 3-14 21.4% FT % 1st Half: 10-12 83.3% 2nd half: 5-7 71.4% Game: 15-19 78.9% Deadball Rebounds 1

Officials: Dennis Flannery Jr., Sam Haddad, Klaus Endrissat Technical fouls: San Diego-RANCIFER, Ken; TEAM. BYU-None. Attendance: 17281

Score by periods	1st	2nd	Total
San Diego	31	26	57
BYU	43	31	74

Last FG - USD 2nd-02:21, BYU 2nd-02:54. Largest lead - USD by 5 1st-18:37, BYU by 19 1st-04:37.

Off 2nd Fast T/O Chance Break Bench 0 3 2 9 17 11 16 8 Points USD BYU Score tied - 0 times. Lead changed - 1 time.

Official Basketball Box Score -- Game Totals -- Final Statistics BYU COUGARS vs GONZAGA BULLDOGS 01/24/13 8:00 pm at McCARTHEY ATHLEIC CENTER - SPOKANE, WA

### BYU COUGARS 63 • 15-6; 5-2

			Total	3-Ptr		Rel	ooun	ids į							
##	Player		FG-FGA	FG-FGA	FT-FTA	Off	Def	Tot	PF	TP	Α	TO	Blk	Stl	Min
00	DAVIES, Brandon	f	5-13	0-0	4-5	3	3	6	4	14	0	4	0	3	29
12	SHARP, Josh	f	5-6	0-1	4-6	0	1	1	4	14	0	0	0	0	18
03	HAWS, Tyler	g	0-9	0-1	1-2	1	3	4	2	1	0	2	0	1	33
10	CARLINO, Matt	g	4-11	1-7	2-2	0	1	1	2	11	4	4	0	4	32
13	ZYLSTRA, Brock	g	1-6	1-2	3-3	1	3	4	2	6	1	1	0	1	20
01	DELGADO, Raul		0-0	0-0	0-0	0	0	0	0	0	0	0	0	0	1
02	CUSICK, Craig		0-1	0-0	2-2	0	0	0	1	2	2	0	0	1	16
05	AMBROSINO, Agustin		0-0	0-0	0-0	0	0	0	0	0	0	0	0	0	1
20	WINDER, Anson		2-8	1-4	1-2	1	0	1	2	6	2	0	0	2	18
33	AUSTIN, Nate		4-5	1-2	0-0	5	0	5	3	9	0	2	3	2	27
44	KAUFUSI, Bronson		0-0	0-0	0-0	0	1	1	0	0	0	0	1	0	5
	Team					3	3	6				1			
	Totals		21-59	4-17	17-22	14	15	29	20	63	9	14	4	14	200

FG % 1st Half: 8-31 25.8% 2nd half: 13-28 46.4% Game: 21-59 35.6% 3FG % 1st Half: 1-10 10.0% 2nd half: 3-7 42.9% Game: 4-17 23.5% FT % 1st Half: 4-5 80.0% 2nd half: 13-17 76.5% Game: 17-22 73.5%

Deadball Rebounds

### GONZAGA BULLDOGS 83 • 18-2; 5-0

			Total	3-Ptr		Ret	ooun	ds .							
##	Player		FG-FGA	FG-FGA	FT-FTA	Off	Def	Tot	PF	TP	Α	TO	Blk	Stl	Min
13	OLYNYK, Kelly	f	9-9	0-0	8-8	1	8	9	0	26	5	3	1	1	31
20	HARRIS, Elias	f	8-11	0-1	9-13	4	6	10	2	25	1	1	2	1	33
04	PANGOS, Kevin	g	4-9	4-8	0-0	1	2	3	4	12	2	4	0	3	38
05	BELL JR., Gary	g	2-10	1-6	0-0	0	2	2	3	5	4	5	0	1	27
30	HART, Mike	g	2-2	1-1	0-0	0	3	3	2	5	2	1	0	0	18
03	DRANGINIS, Kyle		0-0	0-0	0-0	0	0	0	0	0	0	1	0	1	5
10	EDI, Guy Landry		1-1	0-0	0-0	1	0	1	1	2	0	1	0	0	3
11	STOCKTON, David		1-1	0-0	2-2	0	0	0	3	4	3	1	0	2	18
24	KARNOWSKI, Przemek		1-3	0-0	0-0	0	1	1	1	2	0	1	0	0	6
35	DOWER, Sam		0-2	0-0	0-0	2	1	3	2	0	0	1	2	0	10
43	BARHAM, Drew		1-3	0-2	0-0	0	1	1	0	2	0	0	0	0	11
	Team					1	3	4							
	Totals		29-51	6-18	19-23	10	27	37	18	83	17	19	5	9	200

FG % 1st Half: 15-29 51.7% 2nd half: 14-22 63.6% Game: 29-51 56.9% 3FG % 1st Half: 2-9 22.2% 2nd half: 4-9 44.4% Game: 6-18 33.3% FT % 1st Half: 8-10 80.0% 2nd half: 11-13 84.6% Game: 19-23 82.6%

Officials: Michael Reed, Michael Scyphers, Jimmy Casas Technical fouls: BYU COUGARS-SHARP, Josh. GONZAGA BULLDOGS-None. Attendance: 6000

Score by periods	1st	2nd	Total
BYU COUGARS	21	42	63
GONZAGA BULLDOGS	40	43	83

Last FG - BYU 2nd-02:59, GON 2nd-00:26. Largest lead - BYU None, GON by 23 2nd-19:36. | In Off 2nd Fast | Points Paint T/O Chance Break Bench BYU 28 19 13 6 17 | GON 42 17 12 5 10

Score tied - 0 times. Lead changed - 0 times.

### Official Basketball Box Score -- Game Totals -- Final Statistics BYU vs Portland 01/26/13 7:30 PM at Portland, Ore. (Chiles Center)

### BYU 85 • 16-6, 6-2 WCC

				Total	3-Ptr		Rel	ooun	ds							
#	##	Player		FG-FGA	FG-FGA	FT-FTA	Off	Def	Tot	PF	TP	Α	TO	Blk	Stl	Min
0	00	DAVIES, Brandon	f	7-14	0-0	6-11	3	8	11	3	20	1	3	1	2	34
1	2	SHARP, Josh	f	3-4	0-0	0-0	4	1	5	3	6	2	1	0	0	27
0	3	HAWS, Tyler	g	5-14	2-4	7-10	1	2	3	3	19	2	2	0	3	35
1	.0	CARLINO, Matt	g	10-17	2-2	2-3	1	1	2	1	24	6	2	0	4	37
1	.3	ZYLSTRA, Brock	g	2-6	1-4	0-0	0	3	3	5	5	3	2	0	2	24
0	)2	CUSICK, Craig		1-1	1-1	0-0	0	1	1	2	3	1	0	0	0	12
0	)5	AMBROSINO, Agustin		0-0	0-0	0-0	0	0	0	0	0	0	0	0	0	1
2	0.0	WINDER, Anson		2-3	0-1	2-3	1	2	3	2	6	1	1	0	1	15
3	3	AUSTIN, Nate		1-1	0-0	0-0	0	2	2	5	2	0	0	2	0	15
		Team					0	0	0							
-		Totals		31-60	6-12	17-27	10	20	30	24	85	16	11	3	12	200

FG % 1st Half: 15-29 51.7% 2nd half: 16-31 51.6% Game: 31-60 51.7% Deadl 3FG % 1st Half: 1-5 20.0% 2nd half: 5-7 71.4% Game: 6-12 50.0% Rebou FT % 1st Half: 8-12 66.7% 2nd half: 9-15 60.0% Game: 17-27 63.0% 3

### Portland 67 • 8-14, 1-6 WCC

			Total	3-Ptr		Rel	boun	ds							
##	Player		FG-FGA	FG-FGA	FT-FTA	Off	Def	Tot	PF	TP	Α	TO	Blk	Stl	Min
00	BAILEY, Kevin	f	5-9	0-1	2-3	1	0	1	5	12	0	3	0	1	21
12	VAN DER MARS, Thoma	f	3-6	0-0	1-2	1	3	4	2	7	1	1	1	0	20
32	NICHOLAS, Ryan	С	6-11	2-3	2-4	1	10	11	3	16	1	3	0	2	32
15	RODGERS, Derrick	g	2-2	0-0	2-2	0	0	0	0	6	4	5	0	0	28
45	REINFELDS, Oskars	g	1-5	1-3	3-7	1	5	6	2	6	4	2	0	0	28
01	PRESSLEY, Bryce		3-5	0-1	0-0	1	2	3	1	6	4	0	0	3	27
03	RILEY, Tanner		1-1	1-1	0-0	0	1	1	1	3	0	0	0	0	1
11	EHLERS, Jake		0-1	0-0	1-2	1	0	1	2	1	1	1	0	0	11
14	BARKER, Riley		1-5	0-1	2-4	1	3	4	2	4	0	2	2	1	17
21	THIELEKE, Korey		1-4	0-2	4-6	2	0	2	1	6	0	0	2	1	15
	Team					1	2	3							
	Totals		23-49	4-12	17-30	10	26	36	19	67	15	17	5	8	200

FG % 1st Half: 12-25 48.0% 2nd half: 11-24 45.8% Game: 23-49 46.9% Dead ST % 1st Half: 2-4 50.0% 2nd half: 2-8 25.0% Game: 412 33.3% Reboth 14-12 45.8% Game: 17-30 56.7%

Officials: Michael Greenstein, Milton Stowe, Scott Harris Technical fouls: BYU-None. Portland-RILEY, Tanner. Attendance: 3078 POR No. 3 Tanner Riley Ejected

Score by periods	1st	2nd	Total
BYU	39	46	85
Portland	29	38	67

Last FG - BYU 2nd-00:41, POR 2nd-03:14. Largest lead - BYU by 21 2nd-14:53, POR None. | In Off 2nd Fast | Points Paint T/O Chance Break Bench | BYU 36 24 11 8 11 | Points | Points

Score tied - 1 time. Lead changed - 0 times.

# Official Basketball Box Score -- Game Totals -- Final Statistics Brigham Young vs Pepperdine 01/31/13 7:03 p.m. at Malibu, Calif. (Firestone Fieldhouse)

### Brigham Young 63 ● 17-6, 7-2 WCC

			Total	3-Ptr		. Kei	ooun	ias ,							
##	Player		FG-FGA	FG-FGA	FT-FTA	Off	Def	Tot	PF	TP	Α	TO	Blk	Stl	Min
00	DAVIES, Brandon	f	10-17	0-1	0-2	4	8	12	3	20	3	1	1	0	33
12	SHARP, Josh	f	0-1	0-0	0-0	0	2	2	1	0	0	0	0	0	10
03	HAWS, Tyler	g	9-18	3-6	0-2	0	2	2	1	21	3	3	0	0	36
10	CARLINO, Matt	g	3-11	1-3	5-5	2	3	5	1	12	4	3	0	3	31
13	ZYLSTRA, Brock	g	0-3	0-3	0-0	0	2	2	2	0	1	2	0	0	25
02	CUSICK, Craig		0-1	0-0	0-0	0	0	0	1	0	1	0	0	0	6
05	AMBROSINO, Agustin		0-0	0-0	0-0	0	0	0	0	0	0	0	0	0	2
20	WINDER, Anson		2-4	2-3	0-0	0	1	1	2	6	1	0	0	3	25
23	CALVERT, Cory		0-1	0-0	0-0	0	1	1	0	0	0	0	0	0	5
33	AUSTIN, Nate		1-3	0-0	2-2	3	3	6	4	4	0	1	0	1	22
44	KAUFUSI, Bronson		0-1	0-0	0-0	2	1	3	1	0	1	1	0	0	5
	Team					0	2	2							
	Totals		25-60	6-16	7-11	11	25	36	16	63	14	11	1	7	200

FG % 1st Half: 10-32 31.3% 2nd half: 15-28 53.6% Game: 25-60 41.7% Deadb. 3FG % 1st Half: 0-9 0.0% 2nd half: 67-7 85.7% Game: 6-16 37.5% Rebour FT% 1st Half: 0-2 0.0% 2nd half: 7-9 77.8% Game: 7-11 63.6% 2

Doboundo

### Pepperdine 61 • 10-11, 2-6 WCC

		Total	3-PLF		Rei	Journ	us							
##	Player	FG-FGA	FG-FGA	FT-FTA	Off	Def	Tot	PF	TP	Α	TO	Blk	Stl	Min
45	RAINES, Jett	4-6	0-0	0-0	1	7	8	1	8	1	1	1	1	29
50	DE FREITAS, Moriba	0-3	0-0	0-0	5	2	7	1	0	2	2	2	1	21
00	JACKSON, Lorne	3-12	0-7	2-2	0	2	2	3	8	7	4	0	5	32
01	BAKER, Jordan	4-10	2-4	2-5	0	2	2	2	12	2	2	0	1	24
31	SKOUEN, Nikolas	6-9	4-7	0-0	0	3	3	3	16	0	2	0	0	38
05	DAVIS, Stacy	5-9	0-0	7-8	1	6	7	1	17	2	1	0	0	32
11	RUSSELL, Atif	0-2	0-1	0-0	0	0	0	2	0	1	1	0	0	14
13	MILLS, Austin	0-1	0-1	0-0	0	0	0	0	0	0	0	0	0	4
55	MAEHLEN, Jan	0-0	0-0	0-0	0	0	0	2	0	0	1	0	0	6
	Team				0	4	4							
	Totals	22-52	6-20	11-15	7	26	33	15	61	15	14	3	8	200

FG % 1st Half: 11-28 39.3% 2nd half: 11-24 45.8% Game: 22-52 42.3% 3F6 % 1st Half: 3-11 27.3% 2nd half: 3-9 33.3% Game: 6-20 30.0% FT% 1st Half: 6-6 10.00 2nd half: 5-9 55.6% Game: 11-15 73.3%

Officials: Richard Batsell, Daryl Gelinas, Deldre Carr Technical fouls: Brigham Young-None. Pepperdine-None. Attendance: 1824

Score by periods	1	st	2nd	Total
Brigham Young	2	0	43	63
Pepperdine	3	1	30	61

Last FG - BYU 2nd-00:14, PEP 2nd-01:12. Largest lead - BYU by 4 2nd-04:36, PEP by 12 2nd-19:07. | In Off 2nd Fast | Points | Paint | T/O | Chance | Break | Bench | BYU | 26 | 21 | 11 | 4 | 10 | PFP | 20 | 9 | 4 | 10 | 17 |

Score tied - 5 times. Lead changed - 5 times.

# 2012-13 SEASON STATISTICS BYU Combined Team Statistics (as of Jan 31, 2013) All games

RECORD:	OVERALL	HOME	AWAY	NEUTRAL
ALL GAMES	17-6	10-1	5-3	2-2
CONFERENCE	7-2	3-1	4-1	0-0
NON-CONFERENCE	10-4	7-0	1-2	2-2

					Total		3-Poir	nt	F-Thro	W		Rebou	ınds									
##	Player	gp-gs	min	avg	fg-fga	fg%	3fg-fga	3fg%	ft-fta	ft%	off	def	tot	avg	pf	dq	а	to	blk	stl	pts	avg
03	HAWS, Tyler	23-23	765	33.3	165-352	.469	32-80	.400	110-125	.880	34	76	110	4.8	31	0	49	48	3	31	472	20.5
00	DAVIES, Brandon	23-23	648	28.2	152-282	.539	3-11	.273	107-156	.686	46	129	175	7.6	67	2	53	63	28	32	414	18.0
10	CARLINO, Matt	23-19	621	27.0	94-225	.418	26-85	.306	30-42	.714	18	59	77	3.3	34	0	101	51	0	48	244	10.6
13	ZYLSTRA, Brock	23-20	546	23.7	56-135	.415	26-75	.347	19-26	.731	12	74	86	3.7	46	1	50	26	4	24	157	6.8
12	SHARP, Josh	23-20	484	21.0	46-82	.561	2-6	.333	18-29	.621	49	55	104	4.5	50	0	15	17	7	9	112	4.9
33	AUSTIN, Nate	23-2	375	16.3	35-80	.438	3-12	.250	14-24	.583	48	56	104	4.5	53	3	14	13	15	12	87	3.8
02	CUSICK, Craig	23-7	442	19.2	29-77	.377	17-49	.347	10-15	.667	4	51	55	2.4	30	0	50	21	0	19	85	3.7
20	WINDER, Anson	19-0	173	9.1	16-40	.400	5-16	.313	14-23	.609	6	18	24	1.3	19	0	11	6	2	13	51	2.7
01	DELGADO, Raul	18-0	151	8.4	17-47	.362	7-26	.269	4-5	.800	6	15	21	1.2	22	0	12	8	2	9	45	2.5
23	CALVERT, Cory	16-0	127	7.9	14-35	.400	4-14	.286	5-7	.714	2	12	14	0.9	11	0	10	8	0	2	37	2.3
05	AMBROSINO, Agustin	21-1	155	7.4	18-44	.409	10-28	.357	1-4	.250	9	26	35	1.7	16	0	8	11	2	3	47	2.2
42	HARWARD, lan	18-0	84	4.7	8-23	.348	0-0	.000	6-9	.667	10	10	20	1.1	28	1	1	9	2	3	22	1.2
44	KAUFUSI, Bronson	7-0	29	4.1	2-4	.500	0-0	.000	0-0	.000	4	6	10	1.4	2	0	1	2	1	2	4	0.6
	Team										35	37	72					2				
	Total	23	4600		652-1426	.457	135-402	.336	338-465	.727	283	624	907	39.4	409	7	375	285	66	207	1777	77.3
	Opponents	23	4600		548-1315	.417	144-447	.322	306-455	.673	229	578	807	35.1	418	8	306	345	78	148	1546	67.2

TEAM STATISTICS	BYU	OPP
SCORING	1777	1546
Points per game	77.3	67.2
Scoring margin	+10.0	-
FIELD GOALS-ATT	652-1426	548-1315
Field goal pct	.457	.417
3 POINT FG-ATT	135-402	144-447
3-point FG pct	.336	.322
3-pt FG made per game	5.9	6.3
FREE THROWS-ATT	338-465	306-455
Free throw pct	.727	.673
F-Throws made per game	14.7	13.3
REBOUNDS	907	807
Rebounds per game	39.4	35.1
Rebounding margin	+4.3	-
ASSISTS	375	306
Assists per game	16.3	13.3
TURNOVERŠ	285	345
Turnovers per game	12.4	15.0
Turnover margin	+2.6	-
Assist/turnover ratio	1.3	0.9
STEALS	207	148
Steals per game	9.0	6.4
BLOCKS	66	78
Blocks per game	2.9	3.4
ATTENDANCE	181296	85548
Home games-Avg/Game	11-16481	8-5694
Neutral site-Avg/Game	-	4-9999

Score by Periods	1st	2nd	Totals
BYU	859	918	1777
Opponents	751	795	1546

	Date	Opponent		Score	Att.
	11/09/12	TENNESSEE STATE	W	81-66	16283
	11/13/12	GEORGIA STATE	W	80-62	13181
	11/16/12	vs Florida State	L	70-88	6433
	11/17/12	vs Notre Dame	L	68-78	5502
	11/21/12	UTSA	W	81-62	16475
	11/24/12	CAL STATE NORTHRIDGE	W	87-75	20900
	11/28/12	vs Montana	W	85-60	12378
	12/01/12	at Iowa State	L	62-83	13739
	12/08/12	UTAH	W	61-58	16109
	12/15/12	at Weber State	W	78-68	8695
	12/18/12	EASTERN NEW MEXICO	W	95-62	15820
	12/21/12	at Baylor	L	64-79	7239
	12/27/12	NORTHERN ARIZONA	W	84-54	17342
	12/29/12	vs Virginia Tech	W	97-71	15684
	01/03/13	LOYOLA MARYMOUNT	W	92-51	18160
	01/05/13	at San Francisco Dons	W	80-76	2123
	01/10/13	PEPPERDINE	W	76-51	14888
	01/12/13	at Santa Clara	W	82-64	2853
	01/16/13	SAINT MARY'S	L	69-70	14857
	01/19/13	SAN DIEGO	W	74-57	17281
	01/24/13	at GONZAGA BULLDOGS	L	63-83	6000
	01/26/13	at Portland	W	85-67	3078
*	01/31/13	at Pepperdine	W	63-61	1824

<sup>\* -</sup> Conference game

# 2012-13 SEASON STATISTICS BYU Combined Team Statistics (as of Jan 31, 2013) Conference games

RECORD:	OVERALL	HOME	AWAY	NEUTRAL
ALL GAMES	7-2	3-1	4-1	0-0
CONFERENCE	7-2	3-1	4-1	0-0
NON-CONFERENCE	0-0	0-0	0-0	0-0

					Total		3-Poi	nt	F-Thro	w		Rebou	nds									
##	Player	gp-gs	min	avg	fg-fga	fg%	3fg-fga	3fg%	ft-fta	ft%	off	def	tot	avg	pf	dq	а	to	blk	stl	pts	avg
03	HAWS, Tyler	9-9	309	34.3	63-138	.457	10-27	.370	43-54	.796	10	28	38	4.2	11	0	11	15	0	11	179	19.9
10	CARLINO, Matt	9-9	294	32.7	52-117	.444	17-44	.386	22-30	.733	7	29	36	4.0	13	0	46	20	0	28	143	15.9
00	DAVIES, Brandon	9-9	254	28.2	51-105	.486	0-3	.000	31-48	.646	16	48	64	7.1	29	2	16	24	6	11	133	14.8
13	ZYLSTRA, Brock	9-9	228	25.3	24-53	.453	11-30	.367	8-11	.727	4	32	36	4.0	19	1	22	13	2	10	67	7.4
12	SHARP, Josh	9-9	197	21.9	18-30	.600	2-3	.667	6-11	.545	24	19	43	4.8	17	0	9	6	0	5	44	4.9
20	WINDER, Anson	9-0	106	11.8	14-27	.519	5-10	.500	10-15	.667	5	11	16	1.8	13	0	5	3	1	11	43	4.8
33	AUSTIN, Nate	9-0	178	19.8	13-27	.481	1-6	.167	2-4	.500	19	26	45	5.0	24	1	7	5	8	5	29	3.2
02	CUSICK, Craig	9-0	123	13.7	9-16	.563	4-7	.571	3-4	.750	1	13	14	1.6	9	0	14	1	0	3	25	2.8
01	DELGADO, Raul	6-0	23	3.8	2-9	.222	1-7	.143	2-2	1.000	1	0	1	0.2	5	0	1	3	0	1	7	1.2
05	AMBROSINO, Agustin	8-0	35	4.4	3-7	.429	2-3	.667	0-0	.000	3	8	11	1.4	3	0	1	3	0	1	8	1.0
44	KAUFUSI, Bronson	7-0	29	4.1	2-4	.500	0-0	.000	0-0	.000	4	6	10	1.4	2	0	1	2	1	2	4	0.6
23	CALVERT, Cory	4-0	17	4.3	1-4	.250	0-2	.000	0-0	.000	0	2	2	0.5	0	0	2	1	0	0	2	0.5
42	HARWARD, lan	4-0	7	1.8	0-1	.000	0-0	.000	0-0	.000	0	0	0	0.0	5	0	0	0	0	1	0	0.0
	Team										11	10	21					1				
	Total	9	1800		252-538	.468	53-142	.373	127-179	.709	105	232	337	37.4	150	4	135	97	18	89	684	76.0
	Opponents	9	1800		209-495	.422	63-180	.350	99-155	.639	84	220	304	33.8	159	2	121	134	34	53	580	64.4

TEAM STATISTICS	BYU	OPP
SCORING	684	580
Points per game	76.0	64.4
Scoring margin	+11.6	-
FIELD GOALS-ATT	252-538	209-495
Field goal pct	.468	.422
3 POINT FG-ATT	53-142	63-180
3-point FG pct	.373	.350
3-pt FG made per game	5.9	7.0
FREE THROWS-ATT	127-179	99-155
Free throw pct	.709	.639
F-Throws made per game	14.1	11.0
REBOUNDS	337	304
Rebounds per game	37.4	33.8
Rebounding margin	+3.7	-
ASSISTS	135	121
Assists per game	15.0	13.4
TURNOVERS	97	134
Turnovers per game	10.8	14.9
Turnover margin	+4.1	-
Assist/turnover ratio	1.4	0.9
STEALS	89	53
Steals per game	9.9	5.9
BLOCKS	18	34
Blocks per game	2.0	3.8
ATTENDANCE	65186	15878
Home games-Avg/Game	4-16296	5-3176
Neutral site-Avg/Game	-	0-0

Score by Periods	1st	2nd	Totals
BYU	300	384	684
Opponents	291	289	580

	Date	Opponent		Score	Att.
*	01/03/13	LOYOLA MARYMOUNT	W	92-51	18160
*	01/05/13	at San Francisco Dons	W	80-76	2123
*	01/10/13	PEPPERDINE	W	76-51	14888
*	01/12/13	at Santa Clara	W	82-64	2853
*	01/16/13	SAINT MARY'S	L	69-70	14857
*	01/19/13	SAN DIEGO	W	74-57	17281
*	01/24/13	at GONZAGA BULLDOGS	L	63-83	6000
*	01/26/13	at Portland	W	85-67	3078
*	01/31/13	at Pepperdine	W	63-61	1824

<sup>\* -</sup> Conference game

# Individual Career History vs Santa Clara

						AN	IBROSINO	, Agus	stin										
			Total		3-Point		F-Throws	s		Rebou	ınds								Scoring
Season 2012-13	<b>gp-gs</b> 1-0	min/avg 5/5.0	<b>fg-fga</b> 0-0	.000	<b>fg-fga</b> 0-0	.000	<b>ft-fta</b> 0-0	.000	off 0	<b>def</b> 0	<u>tot</u> 0	<b>avg</b> 0.0	<b>pf</b> 1	<b>fo</b> 0	<b>ast</b> 0	to1	<b>blk</b> 0	stl 0	<b>pts avg</b> 0.0
TOTAL	1-0	5/5.0	0-0	.000	0-0	.000	0-0	.000	0	0	0	0.0	1	0	0	1	0	0	0 0.0
							AUSTIN,	Nate											
		1	Total		3-Point	- 1	F-Throws	,		Rebou	ınds	1						1	Scoring
Season	gp-gs	min/avg	fg-fga	pct	fg-fga	pct	ft-fta	pct	off	def	tot	avg	pf	fo	ast	to	blk	stl	pts avg
2011-12 2012-13	2-0 1-0	33/16.5 13/13.0	3-3 1-2	1.000	0-0 0-1	.000	3-4 0-0	.750 .000	4 1	4 3	8 4	4.0 4.0	7 1	1 0	3	1	0	0	9 4.5 2 2.0
TOTAL	3-0	46/15.3	4-5	.800	0-1	.000	3-4	.750	5	7	12	4.0	8	1	2 5	1	0	1	11 3.7
							CARLINO	, Matt											
		1	Total		3-Point	- 1	F-Throws	,		Rebou	ınds	Ì						1	Scoring
Season	gp-gs	min/avg	fg-fga	pct	fg-fga	pct	ft-fta	pct	off	def	tot	avg	pf	fo	ast	to	blk	stl	pts avg
2011-12	2-2	55/27.5	8-16	.500	3-7	.429	4-6	.667	1	5	6	3.0	4	0	15	4	1	3	23 11.5
2012-13 TOTAL	1-1 3-3	35/35.0 90/30.0	5-14 13-30	.357 .433	1-4 4-11	.250 .364	2-2 6-8	1.000 .750	2	3 8	5 11	5.0 3.7	2 6	0 0	8 23	0 4	0 1	3 6	13 13.0 36 12.0
							CUSICK,	Craig											
		1	Total	1	3-Point	1	F-Throws	.		Rebou	ndo	1						1	Scoring
Season	gp-gs	min/avg	fg-fga	pct	fg-fga	pct	ft-fta	pct	off	def	tot	avg	pf	fo	ast	to	blk	stl	pts avg
2011-12	2-0	38/19.0	1-2	.500	1-2	.500	0-0	.000	1	1	2	1.0	3	0	5	2	0	1	3 1.5
2012-13 TOTAL	1-0 3-0	8/8.0 46/15.3	0-0 1-2	.000	0-0 1-2	.000	0-0 0-0	.000	0 1	1 2	1 3	1.0 1.0	0 3	0 0	0 5	0 2	0	0	0 0.0 3 1.0
·		•		·			DAVIES, Br	rando	n			·						•	
		1		1		1		1	-			1						1	
Season	gp-gs	min/avg	Total fg-fga	pct	3-Point fg-fga	pct	F-Throws ft-fta	pct	off	Rebou def	inds tot	avg	pf	fo	ast	to	blk	stl	Scoring pts avg
2011-12	2-2	55/27.5	15-20	.750	0-0	.000	13-18	.722	0	8	8	4.0	8	0	2	6	3	2	43 21.5
2012-13 TOTAL	1-1 3-3	33/33.0 88/29.3	4-8 19-28	.500 .679	0-0 0-0	.000	5-8 18-26	.625 .692	0	8 16	8 16	8.0 5.3	2 10	0	2 4	7 13	1 4	2 4	13 13.0 56 18.7
						•	DELGADO			-		1						'	
		1	Total		3-Point		F-Throws			Rebou	ınds							1	Scoring
Season	gp-gs	min/avg	fg-fga	pct	fg-fga	pct	ft-fta	pct	off	def	tot	avg	pf	fo	ast	to	blk	stl	pts avg
2012-13 TOTAL	1-0 1-0	0/0.0 0/0.0	0-0 0-0	.000	0-0 0-0	.000	0-0 0-0	.000	0	0	0	0.0	0	0	0	0	0	0	0 0.0 0 0.0
TOTAL	1-0	0/0.0	0-0	.000	0-0	.0001						0.0	U	U	U	U	U	٧Į	0 0.0
							HARWAR	D, lan											
			Total		3-Point		F-Throws	3		Rebou	ınds								Scoring
Season			fg-fga	pct	fg-fga	pct	ft-fta	pct	off	def	<b>tot</b> 0	<b>avg</b> 0.0	pf	fo	ast	to	blk	stl	pts avg
2042 42	gp-gs	min/avg				$\Delta \Delta \Delta \Delta$	^ ^					()()							
2012-13 TOTAL	<b>gp-gs</b> 1-0 1-0	0/0.0 0/0.0	0-0 0-0	.000	0-0 0-0	.000	0-0 0-0	.000	0	0 0	0	0.0	0	0 0	0	0	0	0	0 0.0 0 0.0
	1-0	0/0.0	0-0	.000	0-0			.000				0.0							
	1-0	0/0.0	0-0 0-0	.000	0-0 0-0		0-0 <b>HAWS, T</b>	.000 <b>yler</b>		0	0	0.0							0 0.0
	1-0	0/0.0 0/0.0 min/avg	0-0	.000	0-0		0-0  HAWS, T  F-Throws ft-fta	.000 <b>yler</b>			0	0.0 0.0							
TOTAL	1-0 1-0	0/0.0 0/0.0	0-0 0-0 Total	.000	0-0 0-0 3-Point	.000	0-0  HAWS, T	.000	0	0 Rebou	0 unds	0.0	0	0	0	0	0	0	0 0.0 Scoring

# Individual Career History vs Santa Clara

						K	AUFUSI, E	Bronso	n											
			Total		3-Point		F-Throw			Rebo									Scoring	
Season	gp-gs	min/avg	fg-fga	pct	fg-fga	pct	ft-fta	pct	off	def	tot	avg	pf	fo	ast	to	blk	stl	pts av	_
2012-13	1-0	1/1.0	0-0	.000	0-0	.000	0-0	.000	0	0	0	0.0	0	0	0	0	0	0		.0
TOTAL	1-0	1/1.0	0-0	.000	0-0	.000	0-0	.000	0	0	0	0.0	0	0	0	0	0	0	0 0	.0
							SHARP,	Josh												
		1	Total		3-Point		F-Throw	s		Rebo	unds								Scoring	
Season	gp-gs	min/avg	fg-fga	pct	fg-fga	pct	ft-fta	pct	off	def	tot	avg	pf	fo	ast	to	blk	stl	pts av	/g
2011-12	2-0	4/2.0	0-0	.000	0-0	.000	2-2	1.000	0	2	2	1.0	1	0	0	0	0	0	2 1	.0
2012-13	1-1	33/33.0	2-5	.400	1-1	1.000	0-0	.000	3	2	2 5	5.0	1	0	2	1	0			.0
TOTAL	3-1	37/12.3	2-5	.400	1-1	1.000	2-2	1.000	3	4	7	2.3	2	0	2	1	0	2		.3
							WINDER,	Δnson												
							WiidDeix,	1113011												
		1		1	3-Point					Daha	unds								Scoring	
Season			Total		3-Point		F-Throw	5		Reboi	unus								0009	
_	gp-gs	min/avg	l otal fg-fga	pct	s-Point fg-fga	pct	F-Throw ft-fta	s pct	off	def	tot	avg	pf	fo	ast	to	blk	stl	pts av	/g
2011-12	<b>gp-gs</b> 2-1	min/avg 18/9.0		<b>pct</b> .375		- 1			off 0			<b>avg</b> 0.5	2	<b>fo</b>	ast 2	<b>to</b> 2	blk 0	stl 2	. •	
2011-12 2012-13	<del> </del>		<b>fg-fga</b> 3-8 2-5	.375 .400	fg-fga	.250 .000	ft-fta	.000 .750		def	1 4		2 2					2	pts av	.5
	2-1	18/9.0	fg-fga 3-8	.375	fg-fga 1-4	<b>pct</b> .250	<b>ft-fta</b> 0-0	.000		def 1	tot 1	0.5	2	0	2	2		2	<b>pts</b> av	.5 .0
2012-13	2-1 1-0	18/9.0 14/14.0	<b>fg-fga</b> 3-8 2-5	.375 .400	<b>fg-fga</b> 1-4 0-0	.250 .000 .250	<b>ft-fta</b> 0-0 6-8	.000 .750 .750	0 1 1	<b>def</b> 1 3	1 4	0.5 4.0	2 2	0	2	2	0	2	pts av 7 3 10 10	.5 .0
2012-13	2-1 1-0	18/9.0 14/14.0	<b>fg-fga</b> 3-8 2-5	.375 .400	<b>fg-fga</b> 1-4 0-0	.250 .000 .250	0-0 6-8 6-8	.000 .750 .750	0 1 1	<b>def</b> 1 3	1 4 5	0.5 4.0	2 2	0	2	2	0	2	pts av 7 3 10 10	.5 .0
2012-13	2-1 1-0	18/9.0 14/14.0	fg-fga 3-8 2-5 5-13	.375 .400	fg-fga 1-4 0-0 1-4	.250 .000 .250	ft-fta 0-0 6-8 6-8 ZYLSTRA,	.000 .750 .750	0 1 1	def 1 3 4	1 4 5	0.5 4.0	2 2	0	2	2	0	2	pts av 7 3 10 10 17 5	.5 .0 .7
2012-13 TOTAL	2-1 1-0 3-1	18/9.0 14/14.0 32/10.7	fg-fga 3-8 2-5 5-13	.375 .400 .385	fg-fga 1-4 0-0 1-4 3-Point	pct .250 .000 .250 .	ft-fta 0-0 6-8 6-8 ZYLSTRA,	900   .750   .750   Brock   s   pct	0 1 1	def 1 3 4	tot 1 4 5	0.5 4.0 1.7	2 2 4	0 0 0	2 0 2	2 0 2 <b>to</b>	0 1 1	2 1 3	pts av 7 3 10 10 17 5  Scoring pts av	.5 .0 .7
2012-13 TOTAL	2-1 1-0 3-1	18/9.0 14/14.0 32/10.7	fg-fga 3-8 2-5 5-13 Total fg-fga	.375 .400 .385	fg-fga 1-4 0-0 1-4 3-Point fg-fga	pct .250 .000 .250	ft-fta 0-0 6-8 6-8 ZYLSTRA, F-Throw ft-fta	.000 .750 .750 Brock	0 1 1	def 1 3 4 Reboo	tot 1 4 5	0.5 4.0 1.7	2 2 4	0 0 0	2 0 2	2 0 2	0 1 1	2 1 3	pts av 7 3 10 10 17 5  Scoring pts av	.5 .0 .7

BYU BASKETBALL THIS SEASON AT SANTA CLARA

# Official Basketball Box Score -- Game Totals -- Final Statistics BYU vs Santa Clara 01/12/13 1:30 pm at Santa Clara, Calif.

### BYU 82 • 14-4, 4-0 WCC

			Total	3-Ptr		Reb	oun	ds į							
##	Player		FG-FGA	FG-FGA	FT-FTA	Off	Def	Tot	PF	TP	Α	TO	Blk	Stl	Min
00	DAVIES, Brandon	f	4-8	0-0	5-8	0	8	8	2	13	2	7	1	2	33
12	SHARP, Josh	f	2-5	1-1	0-0	3	2	5	1	5	2	1	0	2	33
03	HAWS, Tyler	g	10-14	1-2	3-4	2	3	5	2	24	1	2	0	3	35
10	CARLINO, Matt	g	5-14	1-4	2-2	2	3	5	2	13	8	0	0	3	35
13	ZYLSTRA, Brock	g	6-8	3-4	0-0	0	2	2	4	15	3	0	0	0	23
01	DELGADO, Raul		0-0	0-0	0-0	0	0	0	0	0	0	0	0	0	0+
02	CUSICK, Craig		0-0	0-0	0-0	0	1	1	0	0	0	0	0	0	8
05	AMBROSINO, Agustin		0-0	0-0	0-0	0	0	0	1	0	0	1	0	0	5
20	WINDER, Anson		2-5	0-0	6-8	1	3	4	2	10	0	0	1	1	14
33	AUSTIN, Nate		1-2	0-1	0-0	1	3	4	1	2	2	0	0	1	13
42	HARWARD, Ian		0-0	0-0	0-0	0	0	0	0	0	0	0	0	0	0+
44	KAUFUSI, Bronson		0-0	0-0	0-0	0	0	0	0	0	0	0	0	0	1
	Team					3	0	3							
	Totals		30-56	6-12	16-22	12	25	37	15	82	18	11	2	12	200

FG % 1st Half: 17-32 53.1% 2nd half: 13-24 54.2% Game: 30-56 53.6% Deadball 3FG % 1st Half: 4-8 50.0% 2nd half: 2-4 50.0% Game: 6-12 50.0% Rebounds FT % 1st Half: 3-4 75.0% 2nd half: 13-18 72.2% Game: 16-22 72.7%

### Santa Clara 64 • 12-6, 1-3 WCC

			Total	3-Ptr		Rel	oun	ds							
##	Player		FG-FGA	FG-FGA	FT-FTA	Off	Def	Tot	PF	TP	Α	ТО	Blk	Stl	Min
15	TRASOLINI, Marc	f	8-12	0-1	1-1	6	8	14	3	17	0	3	1	1	32
42	COWELS, Raymond III	f	5-13	4-7	0-0	4	4	8	4	14	1	1	0	4	26
35	GARRETT, Robert	С	0-2	0-0	0-0	1	1	2	3	0	0	0	1	1	13
00	ROQUEMORE, Evan	g	1-10	0-4	1-4	0	0	0	2	3	8	4	1	0	33
21	FOSTER, Kevin	g	9-19	3-8	1-2	0	1	1	1	22	3	4	1	1	38
03	CLARK, Brandon		0-2	0-1	0-0	0	2	2	0	0	3	2	1	1	18
20	JOHNSON, Denzel		0-0	0-0	0-0	0	0	0	0	0	0	0	0	0	2
24	CLARKE, Julian		0-1	0-1	0-0	0	0	0	0	0	0	0	0	0	4
25	McARTHUR, John		0-0	0-0	0-0	3	0	3	4	0	0	0	1	0	8
31	HARRISON, Niyi		0-1	0-0	3-4	0	2	2	1	3	0	1	1	1	15
44	ATANGA, Yannick		2-5	0-0	1-4	3	1	4	2	5	0	0	0	0	11
	Team					2	0	2							
	Totals		25-65	7-22	7-15	19	19	38	20	64	15	15	7	9	200

FG % 1st Half: 12-29 41.4% 2nd half: 13-36 36.1% Game: 25-65 38.5% Deadball 3FG % 1st Half: 4-10 40.0% 2nd half: 3-12 25.0% Game: 7-22 31.8% Rebounds FT % 1st Half: 4-6 66.7% 2nd half: 3-9 33.3% Game: 7-15 46.7%

Officials: Frank Harvey, Glen Mayberry, Jeff Ketchu Technical fouls: BYU-None. Santa Clara-None.

Attendance: 2853

Kevin Foster broke the WCC record for career threes made at 10:44, 1st H

Score by periods	1st	2nd	Total		In	Off	2nd	Fast	
3YU	41	41	82	Points	Paint	T/0	Chance	Break	
Santa Clara	32	32	64	BYU SCII	36 26	10	14 0	4	