Brett Pyne, BYU Athletic Communications | O: (801) 422-4912 | C: (801) 367-1631 | brett\_pyne@byu.edu | twitter: @byucougars, facebook.com/byufootball

	]	BYU 2013 SCI	HEDULE	
Date	Day	Opponent	Time/Result	TV
8/31	Sat	at Virginia	L, 19-16	<b>ESPNU</b>
9/7	Sat	Texas	W, 40-21	ESPN2
9/21	Sat	Utah	L, 20-13	ESPN2
9/27	Fri	Middle Tennessee	W, 37-10	<b>ESPNU</b>
10/4	Fri	at Utah State	W, 31-14	CBSS
10/12	Sat	Georgia Tech	W, 38-20	<b>ESPNU</b>
10/19	Sat	at Houston	W, 47-46	<b>ESNWS</b>
10/25	Fri	Boise State	W, 37-20	ESPN
11/9	Sat	at Wisconsin	2:30 p.m.	ESPN
11/16	Sat	Idaho State	1 p.m.	BYUtv
11/23	Sat	at Notre Dame	3:30 p.m.	NBC
11/30	Sat	at Nevada	12 p.m.	CBSS
All time	es loc	al to site		

# KVN3.com

Stay up-to-date on all things Kyle Van Noy, a candidate for many major national awards, at www.KVN3.com. Visit the site for the latest news, photos and videos of the senior All-American linebacker.

What They Are Saying...
"Van Noy was the most consistent playmaker on BYU's outstanding defense. He has a nose for the football, outstanding intangibles and work ethic."
- Todd McShay, ESPN

# **Award Watch**

Outside linebacker Kyle Van Noy has been named to the semifinalist lists of the Butkus and Bednarik awards and a finalist for the Senior CLASS Award.

Finalists for the Bednarik Award will be named Nov. 25, and finalists for the Butkus Award will be named Nov. 26. He is also on the Lott IMPACT Trophy quarterfinalist list. Semifinalists will be named Nov. 13.

Van Noy is also a candidate for the Rotary Lombardi Award, Nagurski Award and Walter Camp Award, and receiving Heisman recognition.

Punter Scott Arellano was named to the Ray Guy Award watch list. Semifinalists will be named Nov. 8.

Other player candidates on watch lists are Eathyn Manumaleuna (Outland Trophy), Bronson Kaufusi (Hendricks Award), Cody Hoffman (Biletnikoff Award), Jamaal Williams (Doak Walker Award) and JD Falslev (Paul Hornung Award).

# **TEAM COMPARISON**

(averages as of 11/4)

BYU	CATEGORY	UW
32.4	Scoring Offense	38.4
21.2	Scoring Defense	15
26.6	First Downs	21.5
258.8	Rushing Off. (YPG)	287
145.2	Rushing Def. (YPG)	91
252.4	Passing Off. (YPG)	207.6
237.4	Passing Def. (YPG)	195.1
511.1	Total Offense	494.6
382.6	Total Defense	286.1
27.1	Kickoff Return	25.1
10.4	Punt Return	6.2
65.2	Penalties (YPG)	45.5
33.9	Net Punting	35.9
28:48	Time of Poss.	33:24
34%	3rd Down %	45%
58%	4th Down %	56%
14-101	Sacks-Yards	18-103
24-160	Sacks Allowed	10-59
82%	Blue Zone %	86%
80%	Opp. Blue Zone %	76%

# **AWAY**

# BYU (6-2) COUGARS

Head Coach	Bronco Mendenhall
Alma Mater	Oregon St., 1988
Career Record	80-31 (.721)
Record at BYU	Same
Record vs. UW	0-0

# GAME INFORMATION

Kickoff 2:35 p.m. CST
TV ESPN
Bob Wischusen (play-by-play), Rod Gilmore
(analyst), Quint Kessenich (sideline)
Radio Cougar IMG Sports Network
(KSL 1160 AM, 102.7 FM, KSL.com, BYUcou-
gars.com, BYU Radio Sirius XM 143)
Greg Wrubell (play-by-play), Marc Lyons
(analyst), Nate Meikle (sideline)
Opp. Radio Badger Sports Network
Live Stats BYUcougars.com
TV pregame show BYUtv, 12:30 p.m. MST

# SERIES INFORMATION

OPTITED THE OTHER	1111011
BYU leads	1-0
Last Meeting BYU won 2	28-3, 9/20/80
H/A/N	0-0.1-0.0-0

# HOME

# WISCONSIN (6-2, 4-1 Big Ten) BADGERS (No. 21/22)

Head Coach
Alma Mater Utah, 1986
Career Record
Record at UW6-2
Record at UW

# **BYU STORYLINES**

- BYU and Wisconsin meet for the second time. The Cougars enter the game on a five-game win streak. BYU last played the Badgers in September 1980, when BYU took a 28-3 victory on the road.
- The last time BYU played a Big Ten team was in 1993, when BYU played Ohio State in the Holiday Bowl. BYU lost 28-21. Future Big Ten opponents: Wisconsin ('18, '19), Nebraska ('15) and Michigan ('15).
- BYU ranks No. 14 in the nation in rushing offense with 258.8 yards per game earned on the ground. Wisconsin ranks 10th in rushing yards with 287 per game.
- BYU is also No. 12 in total offense with 511.1 yards per game, while Wisconsin is No. 18 with 494.6.
- · BYU and Wisconsin both have players on four national award final, semifinal and quarterfinal lists. BYU OLB Kyle Van Noy and Wisconsin MLB Chris Borland both are on the Senior CLASS Award finalist list, Butkus and Bednarik awards semifinalist lists, and on the Lott IMPACT Trophy quarterfinalist list.
- · Cody Hoffman holds the BYU all-time record for career receptions with 232 and the BYU all-time career touchdown receptions record with 31. He needs two more 100-yard receiving games and 14 receiving yards to pass Austin Collie in those categories.
- · Van Noy has 26 career sacks, which is the second most nationally among active FBS players. The senior needs eight more sacks this season to pass the career sack record at BYU (33).
- · Bowl eligible. With BYU's win against Boise State, the Cougars reached the six-win bowl eligibility mark. If not selected for a BCS bowl, BYU has accepted a spot in the Fight Hunger Bowl in San Francisco Dec. 27.

# **BYU PROJECTED DEPTH CHART**

		OFFENSE						DEFENSE			
QB	4 15	Taysom Hill Ammon Olsen	6-2 6-3	221 209	So. So.	LE	90 95	Bronson Kaufusi Logan Taele	6-7 6-2	282 251	So. So.
RB	21 33	Jamaal Williams Paul Lasike	6-0 6-0	200 227	So. Jr.	NT	55 99	Eathyn Manumaleuna Marques Johnson	6-2 6-2	305 308	Sr. Jr.
HB or	24 28 39	Algernon Brown Adam Hine Iona Pritchard	6-1 6-1 6-0	219 202 232	Fr. So. Jr.	RE	44 54	Remington Peck Merrill Taliauli	6-4 6-2	250 312	So. Fr.
SLOT	6 89	Eric Thornton Terenn Houk	5-10 6-4	180 214	So.	SLB	2 5	Spencer Hadley Alani Fua	6-1 6-5	227 228	Sr. Jr.
WR	2	Cody Hoffman Mitch Mathews	6-4 6-6	210 206	Sr. So.	MLB	41 25	Uani 'Unga Teu Kautai	6-1 6-1	233 220	Sr. So.
WR	17	Skyler Ridley	6-0 6-3	182 207	Sr. Jr.	BLB	45 22	Tyler Beck Manoa Pikula	6-1 6-1	220 235	Sr. So.
TE	1 82	Ross Apo Kaneakua Friel	6-5	261	Sr.	WLB	3 43	Kyle Van Noy Jherremya Leuta-Douyere	6-3 6-0	245 231	Sr. So.
LT	84 77	Devin Mahina Michael Yeck	6-6 6-8	247	Jr. Jr.	FC	4 32	Robertson Daniel Mike Hague	6-1 5-10	198 190	Jr. Sr.
LG	75 73	Brad Wilcox Solomone Kafu	6-7	300	Fr. Jr.	BC or	32 7	Mike Hague Skye PoVey	5-10 5-11	190 200	Sr. Sr.
С	79 50	Manaaki Vaitai Edward Fusi	6-3 6-0	317 317	Sr. Jr.	KAT	9 30	Daniel Sorensen Michael Wadsworth	6-2 6-1	208 205	Sr. So.
RG or	55 72 67	Brayden Kearsley  Ryker Mathews  Kyle Johnson	6-4 6-6 6-4	295 309 295	Fr. So. Fr.	FS	20 27	Craig Bills Blake Morgan	6-1 5-11	205 195	Jr. Sr.
RT	57 74	De'Ondre Wesley Brock Stringham	6-7 6-6	330 292	Jr. Jr.						
K P DS H	37 26 96 26	SPECIAL TEAN Justin Sorensen Scott Arellano Kevin O'Mary Scott Arellano	6-1 6-1 6-4 6-1	243 190 240 190	Sr. Jr. Sr. Jr.	PR or KR	2 17 28 33	SPECIAL TEAM Cody Hoffman Skyler Ridley Adam Hine Paul Lasike	6-4 6-0 6-1 6-0	210 182 202 227	Sr. Sr. So. Jr.

2013 BYU FOOTBALL **MEDIA INFORMATION-2** 

# **FOOTBALL CONTACTS**

Football SID		Brett Pyne
Cell		801-367-1631
Email	k	orett_pyne@byu.edu
Assistant SID		Rachel Hawks
Cell		801-380-9668
Email		footballpr@byu.edu
Assistant SID		Aaron Sorenson
Cell		435-851-3879
		0 1 ,
		•
	ffice	
	nmunications	
		, ,
	Main Office	
	Fax	
	Stadium Press Box .	
		, ,
	@BYUcougar	, 0
	facebo	
Address	. 30 Smith Fieldhous	e, Provo, UT 84602

2013 QUICK FACTS
Location Provo, Utah 84602
Elevation
Enrollment
FoundedOctober 15, 1875
OwnedLDS Church
NicknameCougars
MascotCosmo the Cougal
Colors Dark Blue and White
Stadium LaVell Edwards Stadium
SurfaceNatural Grass
BYU President Cecil O. Samuelson (Utah, 1970)
Athletics Director Tom Holmoe (BYU, 1983)
Head Coach/DC . Bronco Mendenhall (Oreg. St., '88'
Seasons entering 9th yr
Career Record
Record at BYUSame
Defensive Set
Offensive Set Multiple Formation
2012 Record
Final National Ranking
Offensive Starters Returning/Lost
Other Offensive Returners with Starting Exp 6
Defensive Starters Returning/Lost
Other Defensive Returners with Starting Exp
Letterwinners Returning/Lost
Offensive Letterwinners Returning/Lost
Defensive Letterwinners Returning/Lost 17/18
Specialists Letterwinners Returning/Lost
National Championships
Bowl Appearances
Bowl Record
Bowl Record under Mendenhall 6-2
Last Bowl Appearance 2012 Poinsettia Bow
Last Bowl Victory
Bowl Appearance Streak 8 (6-2 record
Bowl Win Streak
First Year of Football
All-time Record
All-time Home Record
All-time Road Record
All-time Neutral Record
All-time Independent Record
Stadium Record
Ctadian 1100014

# MEDIA AVAILABILITY AND POLICY

# WEEKLY GAME NOTES

Thank you for your coverage of BYU Football for the 2013 season. These game notes have been designed to provide local, regional and national media with useful information about the BYU football program, specific to this week's game. Additional information on BYU's history and tradition, along with much more in-depth team information can be found in your copy of the 2013 BYU Football Almanac. You can also find more information at byucougars.com. Should you need additional information such as photographs, video or additional almanacs, please contact the BYU Athletic Communications office at (801) 422-8948.

### BYUty PREGAME AND POSTGAME SHOWS

Watch the football pregame and postgame shows before every kickoff and after the game on BYUtv and BYUtvsports.com. Also tune into BYUtv and BYUtvsports.com for complete replays of every home game.

# **BYUCOUGARS.COM**

Please visit byucougars.com for press releases, updated player and coach bios, statistics, game notes, press conference transcripts and schedules. With one of the best video players of any collegiate athletics website in the country, numerous videos of highlights, interviews and features are posted daily. The 2013 BYU Football Almanac is also available online in PDF and HTML at ww.byucougars.com/almanac/m-football/2013.

# PRACTICES AND MEDIA AVAILABILITY

Members of the media will be invited to conduct interviews at the conclusion of practice. Please give at least 24 hours notice with special requests. In addition to last week's (bye week) availability, players and coaches will be available for interviews following Monday's practice. (PLEASE NOTE THE CALENDAR BELOW FOR MEDIA AVAILABILITY FOR THE WEEK.)

# ATHLETIC STAFF INTERVIEWS

Interview requests for director of athletics Tom Holmoe or any other member of the athletic administration should be directed to associate director of athletics Duff Tittle. Duff can be contacted at duff tittle@byu.edu or at (801) 422-4910.

# **IN-GAME NOTES**

To follow the most up-to-date notes and milestones during games, follow @BYUgamenotes on Twitter.

# SOCIAL MEDIA

Bronco Mendenhall: @BYU\_Football BYU Athletics: @BYUcougars Instagram: BYUcougars Facebook: BYU Football

# POSTGAME MEDIA AVAILABILITY

A postgame press conference will be conducted in the LaVell Edwards Stadium press room, located on the southeast end of the stadium next to the BYU locker room. At the descretion of the visiting team, opponent interviews will be conducted in the Blue Zone, near the opponent's locker room located on northwest end of the stadium. Coach Mendenhall and select players will be available following the NCAA mandatory cooling off period. Members of the media are invited to move from the press box down to the field and to the press room four minutes prior to the ending of the game. A direct video feed will also be sent to the press box from the BYU postgame press conference. A basic transcript of Mendenhall's comments from the postgame press conference will be provided. For road games, BYU will conduct interviews outside the locker room or in a location designated by the host school.

# POLICY REMINDERS

Other than during the recognized interview time after practice sessions, press conferences and other organized media availability, interviews and information inquiries must be initiated and arranged through the Athletic Communications office prior to being conducted. Media members should not contact directly BYU players, coaches, support staff or other athletic department personnel for any reason. Some players may not be available at every practice depending on circumstances such as classes, exams or other obligations.

We support and maintain the philosophy that reports submitted via blog, Twitter or any other form of social media or mass communication should maintain the same standards of professional conduct, judgment and ethics as would any reports broadcast or published by your organization under the scrutiny of standard professional editorial guidelines and principles. We request your cooperation in our efforts to maintain a professional environment.

BYU MEDIA A	VAILABILITY (su	bject to change)			
MON 11/4 5:50 p.m. Post-practice media availability - Bronco Mendenhall and players available. Meet in football lobby (2nd floor Student Athlete Building).	TUE 11/5 5:50 p.m. Post-practice media availability - Offensive players and assistant coach- es available. Meet in football lobby (2nd floor Student Athlete Building).	WED 11/6 5:30 p.m. Post-practice media availability - Defensive players and assistant coach- es available. Meet in football lobby (2nd floor Student Athlete Building).  Cougar IMG Sports Network coach's show 7 p.m.	THU 11/7 No media availability	FRI 11/8 No media availability .	SAT 11/9 No media availability pre- game.  2:35 p.m. CST Kickoff BYU at Wisconsin Postgame media availability with Bronco Mendenhall and select players

# BYU DEFEATS BOISE STATE

PROVO, Utah – Cody Hoffman became the all-time career touchdown receptions leader to lead BYU to a 37-20 victory against Boise State Friday night at LaVell Edwards Stadium.

Hoffman recorded his 31st touchdown reception in the second quarter to pass All-American Austin Collie for first place in BYU history. He finished the game with four receptions and 57 yards receiving to go along with the touchdown grab.

BYU stopped the Boise State for the sixth-straight time (including the game last season) on fourth down on Boise State's opening drive of the game to get the ball. BYU drove the length of the field before a missed 37-yard field goal kept the score tied at 0-0.

A three-and-out by the Cougar defense gave the ball back to BYU. Both Kyle Van Noy and Fua had pass breakups to keep the Broncos from moving more than two vards.

The Cougar offense took over on its own 16-yard line, and Hill scampered in from 20 yards out for his 12th rushing touchdown of his career to put BYU up 7-0 with just under seven minutes left in the first quarter.

After a second three-and-out in the first quarter by Boise State, Justin Sorensen nailed a 28-yard field goal as the first play of the second quarter to put BYU up 10-0.

Two drives later, Boise State scored its first point of the game on a 33-yard field goal to bring the score to 10-3 with just under five minutes left in the second quarter.

Four plays later, BYU increased its lead to 17-3 when Hill hit Ross Apo for a 37-yard scoring strike.

The Cougar defense responded the same way as the offense did, recording a big stop four plays later as junior safety Craig Bills forced a fumble that Peck jumped on to give BYU the ball on the Boise State 47-yard line.

It only took six plays for the offense to capitalize on the turnover. Hill hit Hoffman in the back corner of the end zone to put BYU up 24-3.

Boise State used a 61-yard run on its first drive of the second half to the BYU 19-yard line. A big third-down stop by Bills behind the line of scrimmage forced the Broncos to settle for a 34-yard field goal.

BYU responded with another six-play scoring drive. Hill hit Mitch Mathews in stride for a 40-yard bomb to put the Cougars up 31-6 with just under nine minutes left in the third quarter

In the fourth quarter, Boise State added another touchdown, and Sorensen added his third field goal of the game for the final score of 37-20 for the game.

# OPPONENT OUTLOOK

# WISCONSIN'S LAST GAME

IOWA CITY, Iowa (AP) -- Wisconsin didn't need a monster game out of Melvin Gordon to beat Iowa.

The Badgers converted a pair of second-half interceptions into touchdowns that turned a close game into an easy win over the Hawkeyes.

James White ran for 132 yards and a pair of late TDs as 22nd-ranked Wisconsin beat lowa 28-9 on Saturday for its third straight win.

Joel Stave added two touchdown passes for the Badgers (6-2, 4-1 Big Ten), who are bowl eligible for the 12th year in a row.

Wisconsin's Pat Muldoon intercepted lowa backup C.J. Beathard at the Hawkeyes 25-yard line with 7:43 left, setting up an 11-yard TD run by White. Stave also found Jared Abbrederis for a 20-yard touchdown after Jake Rudock was intercepted in the third quarter.

White added a 2-yard touchdown with 1:35 left for the Badgers, who won despite a season-low 62 yards rushing from Gordon.

lowa's offense failed to score a touchdown for the first time this season despite three trips deep into Wisconsin territory.



In a game where field position and ball security was crucial, lowa made its first huge mistake midway through the third quarter. The Badgers made the Hawkeyes pay a play later.

Rudock was picked off by Darius Hillary at the Iowa 20. Stave then found a wide-open Abbrederis for a touchdown and a 14-6 lead -- Abbrederis would subsequently leave the game with a chest injury.

lowa was still down 14-9 when Beathard, in the first meaningful action of his career, threw a pass that bounced off the head of one of his linemen. Muldoon caught the deflection, and White essentially clinched the game three plays later.

lowa couldn't get much going on the ground either, even though Wisconsin linebacker Chris Borland was held out because of a strained hamstring.

# **WISCONSIN PLAYERS TO WATCH**

#25 | MELVIN GORDON | RB | 6-1 | 207 | RS SO. | KENOSHA, WIS. | BRADFORD HS

GP	ATT	YDS	Y/A	LNG	TD	REC	YDS	Y/R	LNG	TD
8	124	1074	8.7	80	11	1	5	5	5	0

# #2 | JOEL STAVE | QB | 6-5 | 225 | RS SO. | GREENFIELD, WIS. | WHITNALL HS

GP	EFFIC	COMP	ATT	YDS	Y/A	PCT	LNG	INT	TD	R ATT	YDS	Y/A	LNG	TD
8	150.47	124	197	1630	8.27	62.9	65	7	15	25	-1	0	10	1

# #4 | JARED ABBREDERIS | WR | 6-2 | 190 | RS SR. | WAUTOMA, WIS. | WAUTOMA HS

GP	REC	YDS	Y/R	LNG	TD
8	46	782	17	65	6

# #44 | CHRIS BORLAND | ILB | 5-11 | 246 | RS SR. | KETTERING, OHIO | ARCHBISHOP ALTER HS

GP	S0L0	AST	TOT	TFL/Y	SACK	YDS	INT	YDS	FF	FR	FRYD	QBH	PBU	BLKD
6	19	19	38	9.5/54	6.5	46	0	0	1	0	0	0	0	2

# **NOTES FROM BYU'S LAST GAME**

- Sophomore quarterback Taysom Hill threw for 339 yards and three touchdowns. He also added 69 rushing yards and one score.
- Senior wide receiver Cody Hoffman caught his 31st career touchdown in the second quarter to break the BYU record previously held by Austin Collie with 30. Hoffman totaled 57 yards on four catches.
- Sophomore running back Jamaal Williams rushed for 107 yards, placing him No. 15 all-time at BYU for career rushing yards with 1,508.
- Senior linebacker Kyle Van Noy recovered a fumble in the third quarter. He now needs just blocked kick and forced fumble to record a stat in every major defensive category.
- Linebacker Uani 'Unga registered 17 tackles, tying his career high set vs. Utah State, which is the most tackles in a game since current assistant coach Kelly Poppinga had 17 vs. TCU in 2007. He also had five solo stops. It marked his fifth game with 10 or more tackles this season.
- Junior linebacker Alani Fua registered a career-high 13 tackles (seven solo).
- Senior linebacker Spencer Hadley notched a career-high eight solo tackles while matching his personal best with 12 total stops.
- Senior defensive back Skye PoVey caught his first career interception against Boise State.

# BYU VS. BIG TEN Illinois 0-0 Indiana 0-1 Iowa 0-0-1 Michigan 1-0 Michigan State 0-0 Minnesota 0-0 Nebraska 0-0 Northwestern 0-0 Ohio State 0-3 Penn State 0-0 Purdue 0-0 Wisconsin 1-0 Total 2-4-1

### **WISCONSIN 2013 SCHEDULE** Date Day Opponent Time/Result 8/31 Sat vs. UMass W. 45-0 9/7 Sat vs. Tenn. Tech W, 48-0 9/14 Sat at Arizona St. ., 32-30 9/21 Sat vs. Purdue W, 41-10 9/28 Sat at Ohio State L, 31-24 10/12 Sat vs. Northwestern W, 35-6 10/19 Sat at Illinois W. 56-32 11/2 Sat at Iowa W, 28-9 11/9 vs. BYU 2:30 p.m. 11/16 vs. Indiana TBA Sat 11/23 Sat at Minnesota TBA vs. Penn State 11/30 TBA 12/7 Big Ten Champs TBA

all times local to site

all tilles local to site
WISCONSIN IN THE NCAA (as of 11/4)
Total Offense
Passing Offense
Passing Efficiency149.76 (26)
Rushing Offense
Scoring Offense
First Downs
Third Down Conversions
Rushing Defense
Pass Defense
Pass Efficiency Defense 102.89 (66)
Total Defense
Scoring Defense
Net Punting
Kickoff Returns25.13 (14)
Turnover Margin 0.4 (T41)
Sacks
Tackles for loss
Sacks Allowed

2013 BYU FOOTBALL **TEAM NOTES-4** 

# **INDEPENDENCE: YEAR THREE**

BYU's 2013 schedule may be the toughest in program history. The 12-game schedule with six road games and six home games includes fellow independent Notre Dame and teams from eight different conferences. including the Atlantic Coast, Big Ten, Big 12, Pac-12, American Athletic, Conference USA, Mountain West and Big Sky.

# **FLAG BEARERS**

BYU has a tradition of selecting a player before each game to run the team flag and alumni flag. The team selects a former Cougar to carry out the alumni flag, along with the chosen current player who runs out with the current team flag. The team flag has been signed by each member of the team, while the alumni flag has been signed by former BYU payers. In 2011, the team added a special teams flag, donned by a vintage BYU logo adopted by the special teams, following the same protocol as the team flag with an exemplary special teams player being chosen to carry it each week.

Game	Team	Special Teams	Álumni	Game	Team	Special Teams	Alumni
UVa	Vaitai	J. Sorensen	Peter Tuipolutu	UH	Jorgensen	Hine	Michael Reed
Texas	Bills	Leuta-Douyere	Danny Frazier	BSU	Fua	Mitch Mathews	Daniel Coats
Utah	Lasike	Jorgensen	Waymon Hamilton	UW			Jim Herrmann
MTSU	Peck	Falslev	Terrance Brown				
USU	Apo	PoVey	Chad Lewis				
GT	Jorgensen	Arellano	Tyler Anderson				

# Jorgensen **TEAM CAPTAINS**

Selected by their peers, wide receiver Skyler Ridley, slot receiver JD Falslev, linebacker Uani 'Unga and safety Daniel Sorensen have been named team captains for the 2013 season. Three of the four captains started their BYU careers as walk-ons.

# LAVELL EDWARDS STADIUM

LaVell Edwards Stadium with its 63,470-seat capacity is home to BYU football. Originally Cougar Stadium, it was built in 1964 and seated 30,000. It was expanded in 1982 to seat 65,000 permanent seats before official capacity became 64,045 after refurbishing the middle of the east section. The capacity now sits at 63,470 due to accomodations for wheelchair access. For the 2012 season the stadium featured new video walls and LED ribbons on the north and south end zone stands. BYU's 2012 average attendance of 61,161 ranked No. 3 in the West behind only USC (87,945) and UCLA (68,481).

Stadium record: 220-67 (.767) 2013 stadium record: 4-1 (.800) Under Mendenhall: 45-9 (.833)

# **MISSIONS**

Brigham Young University is owned and operated by The Church of Jesus Christ of Latter-day Saints. The missionary emphasis of the Church is perhaps one of its most recognized characteristics.

Since the organization of the Church in 1830, over one million missionaries have served. The Church operates 405 missions around the world in 145 nations speaking 164 languages. More than 75,000 missionaries representing the Church are serving proselytizing missions in 330 missions around the world. Seventy-five percent of the Church's proselytizing missionaries are young men between the ages of 18 and 26. A substantial number of young women and older couples also serve proselytizing missions. Missionaries work long hours seven days a week for two years or 18 months for women and couples - teaching the Gospel of Jesus Christ and participating in community service.

There are 73 returned missionaries on the 2013 team. There are 57 missionaries from the football team currently serving in 18 different countries. Members of the team cover five of the seven continents around the alobe.

# **FIRESIDES**

The BYU football team will participate in hour-long devotionals prior or team service activities the night before each game this season. The team will conduct devotionals before eight games. These devotionals are referred to as "firesides" and are intended to help players, coaches and those who attend strengthen or gain a knowledge of our purpose here on earth. Firesides typically include a musical number from members of the team and talks from selected players, along with Bronco Mendenhall.

Date	Time	Game	Location
Fri, Aug. 30	7 p.m.	at Virginia	Charlottesville Wards Meeting House
Fri, Sep. 20	7 p.m.	vs. Utah	Utah State Penitentiary
Fri, Oct. 11	7 p.m.	Georgia Tech	Provo Utah Wasatch Stake Center
Fri, Oct. 18	7 p.m.	at Houston	Houston Stake Center
Fri, Nov. 8	7 p.m.	at Wisconsin	Madison Stake Center
Fri, Nov. 22	7 p.m.	at Notre Dame	South Bend Stake Center
Fri, Nov. 29	7 p.m.	at Nevada	Reno Stake Center

<sup>\*</sup>All times local to site

# FBS INDEPENDENT PLAYER OF THE WEEK

Week of	Offense	Defense
9/1	Notre Dame QB Tommy Rees	Army FS Geoffery Bacon
9/8	BYU QB Taysom Hill	BYU LB Alani Fua
9/15	Notre Dame QB Tommy Rees	NMSU LB Clint Barnard
9/22	Army RB Terry Baggett	NMSU S Davis Cazares
9/29	Idaho QB Chad Chalich	BYU LB Kyle Van Noy
10/7	Navy QB Keenon Reynolds	BYU LB Kyle Van Noy
10/14	Army RB Terry Baggett	BYU LB Alani Fua
10/21	BYU QB Taysom Hill	Notre Dame DL Stephon Tuitt
10/28	BYU QB Taysom Hill	BYU LB Uani 'Unga
11/4	Notre Dame RB Tarean Folston	Notre Dame DL Kona Schwenke

Special Teams
BYU P Scott Arellano
BYU K Justin Sorensen
Army K Daniel Grochowski
Army K Daniel Grochowski
Idaho K/P Austin Rehkow
Notre Dame PK/P Kyle Brindza
Idaho P/PK Austin Rehkow
BYU K Justin Sorensen
Navy K Nick Sloan
Navy KR Marcus Thomas

7	WEEKLY NATIONAL RANKINGS					
12345678910112314561781902223245	Alabama Florida State Oregon Ohio State Stanford Baylor Clemson Missouri Auburn Oklahoma Miami (FL) South Carolina LSU Oklahoma State Texas A&M Fresno State Michigan State Northern Illinois UCLA Louisville UCF Arizona State Notre Dame Wisconsin Texas Tech	Standings 8-0 8-0 8-0 9-0 7-1 7-0 8-1 8-1 8-1 8-1 7-1 7-2 7-2 7-2 7-2 7-1 7-2 7-1 7-2 7-1 7-2 7-1 7-2 7-2 7-1 7-1 7-2 7-1 7-1 7-2 7-1 7-2 7-2 7-1 7-1 7-1 7-1 7-1 7-1 7-2 7-1 7-2 7-1 7-2 7-1 7-2 7-1 7-1 7-1 7-2 7-1 7-2 7-1 7-1 7-2 7-1 7-1 7-2 7-1 7-1 7-1 7-1 7-1 7-1 7-1 7-1 7-1 7-1				
1	Associate	ed Press Top 25	1491			
23 24 25	Associate Alabama (52) Oregon (2) Florida State (6) Ohio State Baylor Stanford Auburn Clemson Missouri LSU Texas A&M Oklahoma South Carolina Miami (FL) Oklahoma State UCLA Fresno State Michigan State UCF Louisville Wisconsin Northern Illinois Arizona State Notre Dame Texas Tech	6-2 7-2 7-2	1418 1409 1315 1294 1214 1082 1059 956 863 8616 769 737 662 515 493 478 472 385 342 322 197 164			
Oth You 6, 1	pped from rankings: Mic lers receiving votes: Texa <b>ung 28</b> , Ole Miss 17, Hou Michigan 6, Ball State 4, I	higan 23 s 34, Georgia 32, <b>Brig</b> uston 9, Minnesota 7, \ Duke 1	l <b>ham</b> Washington			
1 2 3 4 5 6 7 8 9 10 1 12 3 14 5 6 17 8 9 10 1 12 13 14 5 6 17 8 9 20 1	July 28, Ole Miss 17, Hou Visa 16, Ball State 4, I USA Toda Oregon (5) Florida State (3) Ohio State Baylor Stanford Clemson Oklahoma Missouri Auburn Oklahoma State LSU Texas A&M Miami (FL) South Carolina Louisville Fresno State UCLA Michigan State Northern Illinois UCF Wisconsin Texas Tech Arizona State Northern Illinois UCF Wisconsin Texas Tech Arizona State Northe Dame	ay Coaches Poll 8-0 8-0 8-0 9-0 7-0 7-1 8-1 7-1 7-1 8-1 7-2 7-2 7-1 7-2 7-1 8-0 6-2 7-2 7-2 7-1 6-2 7-2 7-2 7-1 7-2 7-2 7-1 7-2 7-2 7-2 7-2 7-2 7-2 7-2 7-2 7-2	1540 1475 1436 1369 1299 1222 1121 971 961 959 864 835 800 747 722 569 567 494 446 409 333 217 130 108			

# Dropped from rankings: Michigan 21 Others receiving votes: Texas 77, Georgia 25, Houston 24, **Brigham Young 19**, Minnesota 18, Michigan 14, Nebraska 12, Duke 11, Louisiana-Lafayette 5, Ball State 4, Ole Miss 3, Oregon State 2, Arizona 1, USC 1

# INDEPENDENTS SNAPSHOT

BYU is one of seven FBS I independents. Here is a look at how the Cougars and other independents are doing this year.

Team	Record	Last Week	This Week
Army	3-6	L, 42-28	vs. W. Kentucky
BYU	6-2	bye	vs. Wisconsin
Idaho State	3-6	L, 55-34	vs. Portland St.
Navy	4-4	L, 38-34	vs. Hawai'i
N Mexico St	1-8	L, 49-35	vs. Boston C.
Notre Dame	6-2	W, 38-34	at Pittsburgh

2013 BYU FOOTBALL ROSTER-5

NH	MERICAL ROSTER	·
No.	Name	Pos.
1 2	Apo, Ross Hadley, Spencer	WR LB
2	Hoffman, Cody	WR
3	Pearson, Colby Van Noy, Kyle	WR LB
4	Daniel, Robertson	DB
5	Hill, Taysom Fua, Alani	QB LB
6	Thornton, Eric	WR
7	Stewart, Christian PoVey, Skye	QB DB
9	Sorensen, Daniel Mathews, Mitch	DB
10	Mathews, Mitch Green, Billy	WR QB
10	Bell, Khalil	DB
11 11	Leavitt, Dallin Munns, Jason	DB QB
12	Falslev, JD	WR
13 15	Henderson, Kurt Davis, Michael	WR DB
15	Olsen, Ammon	QB
16 17	Hogan, Adam Ridley, Skyler	DB WR
18	Doman, DJ	DB
18 19	Wilson, Richard Thompson, Brett	TE WR
20	Bills, Craig	DB
21	Ziolkowski, Jake	DB RB
22	Williams, Jamaal Pikula, Manoa	LB
23	Bateman, Trevor	DB DB
23	Nacua, Kai Brown, Algernon	RB DB
25	Brown, Algernon Kautai, Teu	LB WR
25 26	Nelson, Luke Arellano, Scott	WK P
26	Carter, Nate	RB
27 27	Morgan, Blake Samson, Trevor	DB K
28	Hine, Adam	RB
29 29	Badger, Chris Preator, Jordan	DB DB
30	Wadsworth, Mike	DB
31	Tautu, Sae Hague, Mike	LB DB
33	Hague, Mike Lasike, Paul	RB
33	Lefrandt, Scott Moore, AJ	DB RB
34	Jorgensen, Austen	LB
35 36	Owens, Joey Reilly, Drew	LB DB
37	Sorensen, Justin	K
38	Sorensen, Justin Bingham, Vance Pritchard, Iona	K RB
41	'Unga, Uani	LB
42	Alisa, Michael Leuta-Douyere, Jherremya	RB DL
44	Peck, Remington Beck, Tyler	DL
45 46	Gautuvai, Rylee	LB LB
47	Pili, Trajan	LB
48	Laulile, Tomasi Egbert, Jordan	DL LB
50	Fusi, Edward	OL
51	Relei, Matthew Cox, Tanner	DL LB
54	Taliauli, Merrill	DL
55 55	Manumaleuna, Eathyn Kearsley, Brayden	DL OL
56	Shoaf, Thomas	OL
56 57	Manumaleuga Utu, Kalok Wesley, De'Ondre	OL
58 61	Dawe, Parker	OL
65	Lawlor, Quinn Jones, Cole	OL OL
66	Carter, Josh	OL OL
67 68	Johnson, Kyle Crawford, Andrew	OL
69 70	Duran, Tim Alletto, Terrance	OL OL
71	Pulsipher, Addison	OL
72	Pulsipher, Addison Mathews, Ryker	OL
73 74	Kafu, Solomone Stringham, Brock	OL OL
75 77	Wilcox, Brad	OL OL
79	Yeck, Michael Vaitai, Manaaki	OL
80 82	Mathews, Marcus Friel, Kaneakua	WR TE
84	Mahina, Devin	TF
85 86	Sampson, Bryan Frey, Travis	TE WR
87	Juergens, Mitchell	DB
88 88	Miller, Jordan Holt, Austin	P DL
89	Houk, Terenn	TE
90	Kaufusi, Bronson Doman, Michael	DL DL
94	Peoples, JonRyheem	DL
95 96	Taele, Logan O'Mary, Kevin	DL DS
97 98	King, Theodore Ho Ching, Toloa'i	DL LB
99	Johnson, Marques	DL

ALI	PHABETICAL ROST	ER				
		Pos.		Wt.	Yr.	Hometown/Last School
42 70	Alisa, Michael Alletto, Terrance	RB OL	6-1 6-3	220 292	Sr. R-So.	Laie, HI / Timpview HS Parker, CO / Ponderosa HS
1	Apo, Ross	WR	6-3	207	R-Jr.	Arlington, TX / The Oakridge School
26 29	Arellano, Scott Badger, Chris	P DB	6-1	190 197	Jr. R-Fr.	Santa Ynez, CA / Foothill College Provo, UT / Notre Dame
23	Bateman, Trevor	DB	5-9	179		Palm Desert, CA / Palm Desert HS
45	Beck, Tyler	LB	6-1	220	R-Sr.	Murrieta, CA / Vista Murrieta HS
10 20	Bell, Khalil Bills, Craig	DB DB	5-8 6-1	190 205	Fr. Jr.	Marietta, GA / Kell HS Provo, UT / Timpview HS
38	Bingham, Vance	K	5-10	170	Fr.	Sandy, UT / Alta HS
24	Brown, Algernon	RB	6-1	219	R-Fr.	Magna, UT / Skyline HS
66 26	Carter, Josh Carter, Nate	OL RB	6-5 5-9	296 185	Jr. R-So	Tuscon, AZ / Eastern Arizona College St. George, UT / Dixie HS
53	Cox, Tanner	LB	6-4	226	R-Jr.	Pleasant View, UT / Weber HS
68	Crawford, Andrew	OL	6-5	292		Fairfax, VA / Chantilly HS
4 15	Daniel, Robertson Davis, Michael	DB DB	6-1	198 180	Jr. Fr.	San Jose, CA / De Anza CC Glendale, CA / Glendale HS
58	Dawe, Parker	DL	6-3	284	Fr.	Pleasant Grove, UT / Pleasant Grove HS
18	Doman, DJ	DB	6-0	193	R-Fr.	
93 69	Doman, Michael Duran, Tim	DL OL	6-4 6-3	240 301	So. Jr.	Portland, OR / Canby HS Puyallup, WA / Cabrillo College
49	Egbert, Jordan	LB	6-3	225	R-Fr.	Orem, UT / Orem HS
12 86	Falslev, JD	WR WR	5-8 6-2	175 187	R-Sr. R-Fr.	Smithfield, UT / Sky View HS Bountiful, UT/Viewmont HS
82	Frey, Travis Friel, Kaneakua	TE	6-5	261	R-Sr.	Kaneohe, HI / Kamehameha HS
5	Fua, Alani	LB	6-5	228	R-Jr.	Northridge, CA / Oaks Christian HS
50 46	Fusi, Edward	OL LB	6-0	317 219	Jr. R-Fr.	Coronoa, CA / Mt. San Antonio CC Bountiful, UT / Bountiful HS
10	Gautuvai, Rylee Green, Billy	QB	6-2	206	R-Fr.	Woodway, WA / King's HS
2	Hadley, Spencer	LB	6-1	227	Sr.	Connell, WA / Connell HS
32 13	Hague, Mike Henderson, Kurt	DB WR	5-10 6-1	190 180	R-Sr.	Salt Lake City, UT / Brighton HS St. George, UT / Snow Canyon HS
4	Hill, Taysom	QB	6-2	221	So.	Pocatello, ID / Highland HS
28	Hine, Adam	RB	6-1	202		Santa Clara, UT / Snow Canyon HS
98 2	Ho Ching, Toloa'i Hoffman, Cody	LB WR	6-1	230	R-Fr. R-Sr.	Sandy, UT / Alta HS Crescent City, CA / Del Norte HS
16	Hogan, Adam	DB	5-11	180	Sr.	Los Angeles CA / LA Southwest College
88	Holt, Austin	DL	6-5	262	Jr.	South Jordan, UT / Bingham HS
89 67	Houk, Terenn Johnson, Kyle	TE OL	6-4	214 295	R-So. R-Fr.	Enumclaw, WA / Enumclaw HS Sandy, UT / Jordan HS
99	Johnson, Marques	DL	6-2	308	R-Jr.	Los Angeles, CA / El Camino CC
65	Jones, Cole	OL	6-6	282	R-Fr.	Centerville, UT / Viewmont HS
34 87	Jorgensen, Austen Juergens, Mitchell	LB DB	6-2 5-10	239 180	Sr. R-Fr.	Mt. Pleasant, UT / North Sanpete HS Houston, TX/Langham Creek HS
73	Kafu, Solomone	OL	6-2	315	R-Jr.	Rio Linda, CA / Rio Linda HS
90	Kaufusi, Bronson	DL	6-7	282	So.	Provo, UT / Timpview HS
25 55	Kautai, Teu Kearsley, Brayden	LB OL	6-1	220 295	R-So. Fr.	Arlington, TX / The Oakridge School Aloha, OR / Aloha HS
97	King, Theodore	DL	6-2	252	R-Fr.	San Jose, CA / Valley Christian School
33	Lasike, Paul	RB	6-0	227	Jr.	Auckland, NZ/ Church College of NZ
48 61	Laulile, Tomasi Lawlor, Quinn	DL OL	6-3 6-4	270 274	Fr. R-Jr.	Westlake Village, CA / Westlake HS Orem, UT / Orem HS
11	Leavitt, Dallin	DB	5-11	198	Fr.	Portland, OR / Central Catholic HS
33	Lefrandt, Scott	DB	5-11	190	Sr.	Alpine, UT / Orange Coast College
43 84	Leuta-Douyere, Jherremya Mahina, Devin	TE	6-0	231 247	So. R-Jr.	Garden Grove, CA / Servite HS Upland, CA / Upland HS
56	Manumaleuga Utu, Kalolo		6-1	300	Jr.	Upolu, Samoa / Comopton CC
55	Manumaleuna, Eathyn	DL	6-2	305	R-Sr.	Anchorage, AK / Timpview HS
80 10	Mathews, Marcus Mathews, Mitch	WR WR	6-4	200 206	R-Jr. R-So.	Beaverton, OR / Southridge HS Beaverton, OR / Southridge HS
72	Mathews, Ryker	OL	6-6	309	R-So.	American Fork, UT / American Fork HS
88	Miller, Jordan	P RB	6-4	184	R-So.	Henderson, NV / Green Valley HS
34 27	Moore, AJ Morgan, Blake	DB	5-9 5-11	195 195	R-Fr. R-Sr.	Murietta, CA / Murietta Valley HS Greeley, CO / Greeley West HS
11	Munns, Jason	QB	6-5	249	R-Sr.	Kennewick, WA / Southridge HS
23	Nacua, Kai	DB	6-1	205	Fr.	Henderson, NV / Green Valley HS
25 96	Nelson, Luke O'Mary, Kevin	WR DS	6-1 6-4	190 240	R-Fr. Sr.	Shoreline, WA / Eastside Catholic HS San Diego, CA / Mira Mesa HS
15	Olsen, Ammon	QB	6-3	209	R-So.	Draper, UT / Southern Utah
35	Owens, Joey	LB	6-3	220	Fr.	Pleasant Grove, UT / Pleasant Grove HS
3	Pearson, Colby Peck, Remington	WR DL	6-0 6-4	190 250	Fr. B-So	Blackfoot, ID / Blackfoot HS South Jordan, UT / Bingham HS
94	Peoples, JonRyheem	DL	6-4	339	Fr.	Rigby, ID / Rigby HS
22 47	Pikula, Manoa Pili, Trajan	LB LB	6-1 6-1	235 225	R-So. Fr.	South Jordan, UT / Bingham HS Las Vegas, NV / Centennial HS
7	PoVey, Skye	DB	5-11	200	Sr.	Ogden, UT / Snow College
29	Preator, Jordan	DB	6-0	181	Fr.	Plain City, UT / Fremont HS
39 71	Pritchard, Iona Pulsipher, Addison	RB OL	6-0 6-5	232 264	R-Jr. Fr.	South Jordan, UT / Bingham HS Temecula, CA / Temecula Valley HS
36	Reilly, Drew	DB	6-3	183	R-So.	Valley Center, CA / Colorado State
51	Reilly, Drew Relei, Matthew	LB	6-1	227	R-Fr.	Sonora, CA / Sonora HS
17 85	Ridley, Skyler Sampson, Bryan	WR TE	6-0 6-4	182 210	R-Sr. R-Fr.	Murrieta, CA / Vista Murrieta HS Pleasant Grove, UT / Pleasant Grove HS
27	Samson, Trevor	K	5-11	172	Jr.	Fresno, CA / Fresno City JC
56	Shoaf, Thomas	OL	6-7	255	Fr.	Columbus, IN / Columbus North HS
9 37	Sorensen, Daniel	DB K	6-2 6-1	208 243	Sr. Sr.	Colton, CA / Colton HS
7	Sorensen, Justin Stewart, Christian	QB	6-2	201	R-Jr.	South Jordan, UT / Bingham HS Orem, UT / Snow College
74	Stringham, Brock	OL	6-6	292	R-Jr.	Highlands Ranch, CO / Mountain Vista HS
95 54	Taele, Logan Taliauli, Merrill	DL DL	6-2 6-2	251 312	So. Fr.	St. George, UT / Dixie HS Salt Lake City, UT / East HS
31	Tautu, Sae	LB	6-3	245	R-Fr.	Alpine, UT / Lone Peak HS
19	Thompson, Brett	WR	6-3	216	Jr.	El Dorado Hills, CA / Oakridge HS
6 41	Thornton, Eric 'Unga, Uani	WR LB	5-10 6-1	180 233	R-So. R-Sr.	Renton, WA / Meridian HS Rancho Cucamonga, CA / Oregon State
79	Vaitai, Manaaki	OL	6-3	317	R-Sr.	Euless, TX / Trinity HS
3	Van Noy, Kyle	LB	6-3	245	Sr.	Reno, NV / McQueen HS
30 57	Wadsworth, Mike	DB OL	6-1 6-7	205 300	R-So. Jr.	Orem, UT / Hawai'i Pleasant Hill, CA / Diablo Valley CC
75	Wesley, De'Ondre Wilcox, Brad	OL	6-7	300	R-Fr.	Edmond, OK / North HS
21	Williams, Jamaal	RB	6-0	200	So.	Fontana, CA / Summit HS
18 77	Wilson, Richard Yeck, Michael	TE OL	6-3 6-8	245 292	R-Sr. R-Jr.	Spanish Fork, UT / Spanish Fork HS Keller, TX / Keller HS
21	Ziolkowski, Jake	DB	6-0	190	R-Fr.	Island Lake, IL / Wauconda HS

ı	PRUNUNCIATION	GUIDE
ı	Michael Alisa	ah-LEES-ah
ı	Ross Apo	AH-poh
ı	Scott Arellano	Ar-LAHN-oh
ı	Khalil Bell	Kah-LEEL
ı	JD Falslev	FAHLS-lehv
ı	Kaneakua Friel KA	AH-nay-ah-KOO-ah Freel
ı	Alani Fua	Ah-LAH-nee FOO-ah
ı	Edward Fusi	FOO-see
ı	Rylee Gautuvai	NOW-tah-vigh
ı	Mike Hague	Hayg
ı	Taysom Hill	TAY-suhm
ı	Adam Hine	HEE-nay
ı	Toloa'i Ho Ching	Toe-loh-ah-ee
ı	Terenn Houk	TAIR-ehn Howk
ı	Marques Johnson	MAR-cuhs
ı	Solomone Kafu Sol	n-loh-MOH-nay KAW-foo
ı	Bronson KaufusiBRA	
ı	Teu Kautai	TAY-oo KOW-tigh
ı	Paul Lasike	Law-SEE-kay
ı	Tomasi Laulile To	h-MAH-see Low-LEE-lay
ı	Jherremya Leuta-Douyere	
ı	De de Malaina	Doo-yair
ı	Devin Mahina	
ı	Eathyn Manumaleuna	EE-TNIN
ı	Kai Nacua.	AH-NOO-IVIAH-IAY-OO-NAN
ı	Ammon Olsen	
ı	JonRyheem Peoples	Ion-rah-HEEM
ı	Manoa Pikula Ma	h-NOH-ah Pee-KOO-lah
ı	Trajan Pili Tray-JAHN	(Las in Jacques) Pee-lee
ı	Skye PoVey	Poh-VAY
ı	Iona Pritchard	
ı	Matthew Relei	
ı	Logan Taele	
ı	Sae Tautu	
ı	Merrill Taliauli	Tal-ee-aw-oo-lee
ı	Uani 'Unga	WAH-nee OON-gah
ı	Kalolo Utu	Kah-LOH-loh OO-too
ı	Manaaki Vaitai	Mah-NAH-kee VIGH-tie
ı	Jake Ziolkowski	Zihl-KOW-skee
	Coaches	
	Robert Anae	Ah-NIGH
	Mark Atuaia	
ı	Garett Tujague	TOO-jay



2012 CAME	-BV-CAME STAI	DTEDe/GLIDEDL	ATIVES/SCORING	DDIVEG_6

2013 BYU	=00Т	BALL						201	3 GAME	-BY-GAME	STARTERS/
OFFENSI	VE :	STARTE	RS								
GAME	QB	WR	WR	WR/RB	RB	WR/TE	LT	LG	С	RG	RT
Virginia	Hill	Mi. Mathews	Ridley	Lasike	Williams	Thompson	R. Mathews	s Kafu	Alletto	Stringham	Yeck
Texas	Hill	Hoffman	Ridley	Alisa	Williams	Friel	Yeck	Vaitai	Alletto	R. Mathews	Stringham
Utah	Hill	Hoffman	Ridley	Lasike	Williams	Falslev	Yeck	Vaitai		R. Mathews	
Middle Tenn	Hill	Henderson		Alisa	Lasike	Hine	Yeck	Kafu		K. Johnson	
Utah State	Hill	Hoffman	Ridley	Lasike	Williams	Friel	Wilcox	Kafu		K. Johnson	
Georgia Tech		Hoffman	Ridley	Falslev	Williams	Thompson	Yeck	Kafu	Fusi	Kearsley	Wesley
Houston	Hill	Hoffman	Ridley	Falslev	Williams	Friel	Yeck	Kafu	Fusi	R. Mathews	
Boise St	Hill	Hoffman	Mi. Mathev	's Lasike	Williams	Friel	Yeck	Kafu	Fusi	K. Johnson	vvesiey
DEFENSI	VE	STARTE	RS								
GAME	LE	NT	RI	SLB	MLB	BLB	WLB	FC	BC		AT
Virginia	Kauf			ck Fua	'Unga		Van Noy	Daniel	PoVey		. Sorensen
Texas	Kauf			ck Fua		sen Hadley	Van Noy	Daniel	PoVey		. Sorensen
Utah	Kauf			ck Fua	'Unga		Van Noy	Daniel	PoVey		. Sorensen
Middle Tenn	Kauf			ck Fua	'Unga		Van Noy	Daniel	Hague		. Sorensen
Utah State	Kauf			ck Fua	'Unga			Daniel	PoVey		. Sorensen
Georgia Tech Houston	Kaufi Kaufi			ick Fua ick Hadle	'Unga 'Unga			Daniel Daniel	PoVey PoVey		. Dorensen . Sorensen
Boise St	Kaufi			ck Hadle			Van Nov	Daniel	Hague		. Sorensen
DOISE OF	raun	usi ivialiulili	albuild Fe	on ilaule	y Oliga	Deck	vairing	Darilei	i iague	ט אווט ל.	0016118611

2013	BYU SCORING	DRIVES	
OTR	OPP.	SCORING PLAY	PLAYS-YDS-TOP
2nd	Virginia	JD Falslev 4 Yd Pass from Taysom Hill (Justin Sorensen Kick)	5-32-1:26
4th	Virginia	Taysom Hill 1 Yd Rush	11-92-2:26
4th	Virginia	Justin Sorensen 36 Yd Kick	5-9-1:15
1st	Texas	Justin Sorensen 34 Yd Kick	11-60-2:49
1st	Texas	Taysom Hill 68 Yd Rush (Justin Sorensen Kick)	3-76-0:58
2nd	Texas	Taysom Hill 20 Yd Rush (Justin Sorensen Kick)	10-75-2:41
2nd	Texas	Paul Lasike 10 Yd Rush (Justin Sorensen Kick)	9-59-2:26
2nd	Texas	Justin Sorensen 32 Yd Kick	9-77-2:52
3rd	Texas	Taysom Hill 26 Yd Rush (Justin Sorensen Kick)	8-79-1:51
3rd	Texas	Justin Sorensen 36 Yd Kick	9-51-2:27
3rd	Texas	Justin Sorensen 24 Yd Kick	7-73-2:29
3rd	Utah	Justin Sorensen 32 Yd Kick	10-68-3:16
3rd	Utah	Justin Sorensen 31 Yd Kick	13-61-4:00
4th	Utah	Michael Alisa 1 Yd Rush (Justin Sorensen Kick)	6-44-1:49
1st	MTSU	Taysom Hill 12 Yd Rush (Justin Sorensen Kick)	3-10-1:14
2nd	MTSU	Team Safety	
2nd	MTSU	Taysom Hill 50 Yd Rush (Justin Sorensen Kick)	3-58-0:37
2nd	MTSU	Michael Alisa 2 Yd Rush (Justin Sorensen Kick)	7-67-1:27
3rd	MTSU	Michael Alisa 1 Yd Rush (Justin Sorensen Kick)	12-60-3:33
3rd	MTSU	JD Falslev 71 Yd Punt Return (Justin Sorensen Kick)	
1st	Utah State	Kyle Van Noy 17 Yd Interception (Justin Sorensen Kick)	11.07.0.11
1st	Utah State	Justin Sorensen 27 Yd Kick	14-67-3:44
2nd 3rd	Utah State	Mitch Mathews 30 Yd Pass from Taysom Hill (Justin Sorensen Kick) Mitch Mathews 6 Yd Pass from Taysom Hill (Justin Sorensen Kick)	4-81-1:15 10-75-2:54
3rd	Utah State Utah State	Mitch Mathews 43 Yd Pass from Taysom Hill (Justin Sorensen Kick)	4-71-1:14
1st	Georgia Tech	Cody Hoffman 45 Yd Pass from Taysom Hill (Justin Sorensen Kick)	3-62-0:33
1st	Georgia Tech	Jamaal Williams 2 Yd Rush (Justin Sorensen Kick)	6-61-2:56
2nd	Georgia Tech	Justin Sorensen 23 Yd Kick	16-70-4:48
2nd	Georgia Tech	Taysom Hill 1 Yd Rush (Justin Sorensen Kick)	8-55-2:25
4th	Georgia Tech	Alani Fua 51 Yd Interception (Justin Sorensen Kick)	0 00 2.20
4th	Georgia Tech	Algernon Brown 15 Yd Rush (Justin Sorensen Kick)	6-69-3:35
1st	Houston	Jamaal Williams 15 Yd Rush (Justin Sorensen Kick)	3-41-0:39
1st	Houston	Justin Sorensen 41 Yd Kick	8-68-1:27
1st	Houston	Ross Apo 11 Yd Pass from Taysom Hill (Justin Sorensen Kick)	7-75-1:37
1st	Houston	Ross Apo 18 Yd Pass from Taysom Hill (Justin Sorensen Kick)	9-75-2:44
2nd	Houston	Jamaal Williams 1 Yd Rush (Justin Sorensen Kick)	10-76-2:38
2nd	Houston	Justin Sorensen 20 Yd Kick	8-73-1:31
4th	Houston	Cody Hoffman 25 Yd Pass from Taysom Hill (Justin Sorensen Kick)	9-97-2:17
4th	Houston	Skyler Ridley 11 Yd Pass from Taysom Hill (Paul Lasike Rush Failed)	3-48-0:42
1st	Boise St	Taysom Hill 20 Yd Rush (Justin Sorensen Kick)	8-84-1:48
2nd	Boise St	Justin Sorensen 28 Yd Kick	14-56-5:06
2nd	Boise St	Ross Apo 37 Yd Pass from Taysom Hill (Justin Sorensen Kick)	4-77-0:59
2nd	Boise St	Cody Hoffman 4 Yd Pass from Taysom Hill (Justin Sorensen Kick)	6-47-1:41
3rd	Boise St	Mitch Mathews 40 Yd Pass from Taysom Hill (Justin Sorensen Kick)	6-75-2:00
3rd	Boise St	Justin Sorensen 34 Yd Kick	4-14-0:51
4th	Boise St	Justin Sorensen 41 Yd Kick	9-47-3:00

2013 BYU SUPERLATIV	
Overall record	6-2
Current streak	W5
Home record	4-1
Current streak	W3
Road record	2-1
Current streak	W2
Neutral record	0-0
Current streak	N/A
Day games	1-1
Current streak	W1
Night games	5-1
Current streak	W4
Friday games	3-0
Current streak	W3
BYU wins toss	4-1
BYU loses toss	2-1
BYU scores first	5-1
Opp. scores first	1-1
BYU leads after 1Q	5-0
BYU trails after 1Q	1-1
Tied after 1Q	0-1
BYU leads at half	5-1
BYU trails at half	1-1
Tied at the half	0-0
BYU leads after 3Q	5-0
BYU trails after 3Q	1-2
Tied after 3Q	
	0-0
BYU has more yards	6-2
Opp. has more yards	0-0
BYU has more turnovers	2-1
Opp. has more turnovers	2-0
Turnovers are equal	2-1
BYU scores 24 or more	6-0
Opp. Scores 24 or more	1-0
BYU scores less than 24	0-2
Record in August	0-1
Streak	L1
Record in September	2-1
Streak	W1
Record in October	4-0
Streak	W4
Vs. top-25 teams	1-0
Streak	W1
Vs. non-ranked teams	5-2
Streak	W4
On ESPN	1-0
On ESPN2	1-1
On ESPNU	2-1
On ESPN3	4-2
On ESPNWS	1-0
On ABC	0-0
On NBC	0-0
On Fox Sports	0-0
On CBS Sports	1-0
·	
On BYUtv	0-0

2013 BYU FOOTBALL **RECORDS AND MILESTONES-7** 

Time of Possession

3rd Down %

4th Down %

Sacks-Yards

Sacks Allowed

FIRST 3 GAMES/LAST 5 GAMES/HOME/AWAY COMPARISON

28:19

34%

43%

5-33

8-43

# **National Combined Win Percentage**

The six teams BYU has defeated in 2013 have a combined winning percentage of 67.3 percent, the highest percentage of any team with at least four wins over FBS teams.

# Brigham Young University, Independent (6-2)

Record
(6-2, 5-0 Big XII)
(5-4, 3-2 C-USA)
(5-4, 4-1 MWC)
(6-3, 5-2 ACC)
(7-1, 4-0 AAC)
(6-3, 4-1 MWC)

Combined % FBS teams defeated: 35-17 (.673)

# Georgia, SEC (5-3, 4-2)

EDC \\/!:--

FBS Wins	
Team defeated	Record
South Carolina	(7-2, 5-2 SEC)
North Texas	(6-3, 4-1 C-USA)
LSU	(7-2, 3-2 SEC)
Tennessee	(4-5, 1-4 SEC)
Florida	(4-4, 3-3 SEC)

Combined % FBS teams defeated: 28-16 (.636)

# Stanford, Pac-12 (7-1, 5-1)

FBS Wins	
Team defeated	Record
San Jose State	(5-3, 4-1 MWC)
Army	(3-6, Independent)
Arizona State	(6-2, 4-1 Pac-12)
Washington State	(4-5, 2-4 Pac-12)
Washington	(5-3, 2-3 Pac-12)
UCLA	(6-2, 3-2 Pac-12)
Oregon State	(6-3, 4-2 Pac-12)

Combined % FBS teams defeated: 35-24 (.593)

# Florida State, ACC (8-0, 6-0)

FBS Wins	
Team defeated	Record
Pitt	(4-4, 2-3 ACC)
Nevada	(3-6, 2-4 MWC)
Boston College	(4-4, 2-3 ACC)
Maryland	(5-3, 1-3 ACC)
Clemson	(8-1, 6-1 ACC)
NC State	(3-5, 0-5 ACC)
Miami	(7-1, 3-1 ACC)
Combined % FBS tear	ms defeated: 34-24 (.586)

**CATEGORY** FIRST 3 GAMES LAST 5 GAMES HOME GAMES AWAY GAMES 1-2 5-0 4-1 Record 2-1 Scoring Offense 23 38 31.3 33 Scoring Defense 20 22 18.2 26.3 First Downs Avg. 26 27 26.6 26.7 Rushing Off. 306.7 230 292 203.3 Rushing Def. 123.3 158.4 163.8 114.3 Passing Off. 188 291 229.8 290 Passing Def. 233.3 239.8 227.8 253.3 Pass Efficiency 73.63 156.15 117.73 128.00 Yards Per Pass 14.1 13.7 13.2 14.7 Total Offense 494.7 521 521.8 493.3 Total Defense 356.7 398.2 391.6 367.7 3.4 2.3 4.2 3.7 Touch Downs Kickoff Return 23.9 29.8 27.7 25.7 Punt Return 32 11.6 9.3 15 Penalties 55.3 71.2 63.6 68

29:06

35%

80%

10-73

16-117

28:14

38%

57%

12-71

11-63

29:45

29%

60%

3-35

13-97

BYU SOPHOMORE QUARTERBACK SEASONS									
Player	Year	Pass Yds	TDs	INTs	Rush Yds	Total Off. Yds			
Detmer	1989	4560	32	15	-127	4433			
Hall	2007	3848	26	12	14	3862			
Hill (8 games)	2013	2019	12	8	841	2860			
Beck	2004	2563	15	8	-35	2528			
Wilson	1977	2418	24	18	20	2438			
Carter	1964	1789	20	13	388	2177			
McMahon	1978	1307	6	8	248	1555			
Nielsen	1975	1471	10	7	-144	1327			
Young	1981	731	5	5	233	964			
Walsh	1992	857	9	5	-68	789			
Bosco	1983	252	3	1	-26	226			

NATIONAL WINS		
Most Wins Since 2005	Most Wins Since 1972	Most Wins vs. BCS Opponents by a Non-Automatic Qualifying BCS School Since 2003 Rank Wins Team 1. 21 Navy 2. 16 BYU 3. 14 Fresno State 4. 10 Boise State 5. 9 Hawai'i 6. 8 Northern Illinois 8 East Carolina 8. 7 Toledo

2013 BYU FOOTBALL **RECORDS AND MILESTONES-8** 

# LONGEST PLAYS

# **OFFENSE (SINCE 1975)**

### TD Run

No. TD Run

- Reynaldo Brathwaite 95 yds (2003 SDSU)
- 2 Mike Hague - 87 yds (2006 UNLV)
- Lakei Heimuli 83 yds (1985 Utah)
- Stacey Corley 81 yds (1989 Utah) 4
- Jamal Willis 80 yds (1992 Air Force) 5

# **TD Pass**

No. TD Pass

- Ty Detmer 97 yds (1991 Utah)
- 2 John Walsh - 93 yds (1993 Utah St)
- Sean Covey 89 yds (1988 Texas) 3
- Steve Sarkisian 87 yds (1996 Rice) 4
- Kevin Feterik 83 yds (1998 UNLV) 5

# TD Catch

No. TD Catch

- Eric Drage 97 yds (1991 Utah)
- 2 Tyler Anderson - 93 yds (1993 Utah St)
- 3 Bryce Doman - 89 yds (1988 Texas)
- Dustin Johnson 87 yds (1996 Rice)
- Margin Hooks 83 yds (1998 UNLV) 5

# **DEFENSE (SINCE 1975)**

### Fumble Return

No. Fumble Return

- Scott Johnson 64 yds (2008 WYO)
- Shay Miurbrook 45 yds (1996 Utah St)
- 3 Kyle Van Noy - 44 yds (2010 CSU)
- Byron Frisch 39 yds (1998 Alabama)
- 5 Brandon Bradley - 38 yds (2008 Utah St)

# **INT Return**

**INT Return** No.

**WIN STREAKS** 

State, Idaho State).

2012).

Vegas Bowl.

- Brian Mitchell 97 yds (1989 New Mexico)
- Jon Burbidge 80 yds (2002 New Mexico) 2
- 3 Rodney Rice - 70 yds (1988 Texas)
- Chris Ellison 65 yds (1996 UTEP)
- 5 Justin Robinson - 64 yds (2006 Utah St)

BYU has won five straight games, the team's

longest winning streak since winning five in a

BYU is looking to achieve its first six-game

of 2011 and the first two games of the 2012

season (wins over Idaho, New Mexico State, @ Hawai'i, vs. Tulsa [Armed Forces Bowl] in

BYU's longest winning streak under Bronco

row from Sept. 23 to Oct. 22 in 2011 (with wins

over UCF, Utah State, San Jose State, @Oregon

winning streak since winning the last four games

2011 and Washington State and Weber State in

Mendenhall is 16 games (final 10 games of 2007

and first six games of 2008). Mendenhall as also

games of 2006 and season opener in 2007). His

had an 11-game victory streak over the last 10

longest winning streak in a single season was

achieved twice in 2006 and 2007, winning the

final 10 games each year, capped with a 38-8

win over Oregon in the 2006 Las Vegas Bowl

and a 17-16 victory over UCLA in the 2007 Las

# **SPECIAL TEAMS (SINCE 1975)**

# KO Return

No. KO Return

- James Dye 100 yds (1996 UTEP)
- Tyler Anderson 100 yds (1993 Utah St) 2
- Eric Mortensen 100 yds (1988 Utah St) 3
- Dave Lowry 100 yds (1974)
- John Betham 100 yds (1974 Utah)

### Punt Return

No P Return

- James Dye 90 yds (1995 WYO)
- 2 Vai Sikahema - 89 yds (1984 Tulsa)
- James Dye 84 yds (1995 SDSU)
- Jaron Dabney 83 yds (1997 Hawaii)
- 5 Brad Clark - 82 yds (1991 UTEP)

# Missed FG Return TD

Ryan Denney - 82 yds (2001 SDSU)

# Blocked FG Return TD

Heshi Robertson - 72 yds (1998 Fresno St)

# Blocked Punt Return TD

No. Blocked P Return TD

- Travis Hall 34 yds (1992 Utah)
- Sim Tiatia 4 yds (1988 TUC)
- 3 Todd Shell - 6 yds (1980 Hawaii)
- Tom Holmoe 0 yds (1981 Long Beach ST)

### Field Goal

Field Goal

- Owen Pochman 56 yds (2000 New Mex)
- Matt Payne 53 yds (2004 at Air Force)
- Matt Payne 53 yds (2004 ND) 3
- Matt Payne 53 yds (2004 at ÚSC)
- 5 Jared McLaughlin - 53 yds (2006 at AF)
- Dennis Patera 53 yds (1967 at Utah St)

BYU winning streaks under Bronco

In-season win streaks of 5 games or more...

Mendenhall (since 2005)

# **BYU Defensive Players Records\***

\* Since 2000, when the NCAA started tracking defensive records

# Career Sacks

2

Rank No. Player

28.5 Jan Jorgensen 2006-09 Kyle Van Noy 2010-present 26

3 Brady Poppinga 2001-04 19 David Nixon 2003, 06-08 4 12

5 Isaac Kelley 1999-01

### Season Sacks

Rank No. Plaver

14 Jan Jorgensen, 2007

Kyle Van Noy, 2012 2 13 Setema Gali Jr., 2000 3 10 4 9 Manaia Brown, 2002

5 8 Brady Poppinga, 2002

# Season Pass Breakups

Rank No. Player

Jordan Johnson, 2012 15

2 14 Corby Eason, 2011

14 Preston Hadley, 2011 14 Brian Logan, 2009

5 11 Kayle Buchanan, 2007

Jernaro Gilford, 2001 11

8 9 Daniel Sorensen, 2013

# Tackles in a Game

Rank No. Plaver

17 Uani 'Unga (Boise St 2013)

Uani 'Unga (Utah St 2013) 17

Kelly Poppinga (TCU 2007) 17

Aaron Francisco (USC 2004) 4 16

16 Aaron Francisco (Boise St 2004)

15 Kellen Fowler (Arizona 2008)

15 Kelly Poppinga (CSU 2007)

# Season Tackles for Loss

Rank No. Player

6

1 2

6

1

2

3

4

5

1

3

5

Rank No.

31

22

11

9

8

8

10

10

8

6

Rank No.

Career Interceptions

Player

22 Kyle Van Noy, 2012

20 Jan Jorgensen, 2007

Colby Bockwoldt, 2003 19

3 19 Ryan Denney, 2001

5 Setema Gali Jr., 2000 18

Kyle Van Noy, 2011 15

15 Paul Walkenhorst, 2002

Kyle Van Noy 2010-present

Jan Jorgensen 2006-09

Vic So'oto 2005, 07-10

Andrew Rich 2008-10

Coleby Clawson 2008-09

David Nixon 2003, 06-08

Jordan Pendleton 2007-11

Jernaro Gilford 1999, 01-03

Aaron Francisco 2001-04

Cameron Jensen 2004-06

Quinn Gooch 2004-07

Daniel Sorensen 08, 11-present

Chris Hoke, 2000 15

### Overall win streaks of 5 games or more... Career Quarterback Hurries

16 games - 2007-2008

5 games - current streak 2013

11 games - 2006-2007

6 games - 2009-2010

6 games - 2011-2012 5 games - 2011

10 games - 2006 10 games - 2007

6 games - 2008

5 games — 2009

5 games - 2011

5 games - current streak 2013

# BYU winning streaks all-time

# In-season win streak ...

13 games - 1984

12 games - 2001, 1980

11 games — 1983, 1979 10 games — 2007, 2006

# All-time win streaks ...

25 games - 1983-1985

17 games — 1980-1981

16 games — 2007-2008 14 games — 2000-2001

**Career Forced Fumbles** 

Rank No. Plaver

# Kyle Van Noy 2010-present

Andrew Rich 2008-10 2 6

6 Aaron Francisco 2001-04 4 5 Ryan Denney 1997-01

### 1 11 12 games - 1996

**2013 BYU FOOTBALL OFFENSIVE NOTES-9** 

# **BYU OFFENSE BY THE NUMBERS**

Cody Hoffman leads all active FBS receivers in career receiving touchdowns with 31. He also second among active receivers in career receptions (232) and in active career receiving yards (3,242).

Taysom Hill ranks No. 2 in the nation with 38 plays of 10+ rushing yards. He is tied for No. 4 nationally with four plays of 40+ yards.

Hill ranks among the top-20 nationally in both passing yards per game (252.4, 19th) and rushing yards per game (105.13, 20th).

Hoffman has caught at least one pass in 38 consecutive games played, dating back to Oct. 23, 2010 in a 25-20 win over Wyoming.

Hill averaged a 35.1 percent completion rate during the first three games of the season. Since then, the Cougars have won five straight games. During that streak, Hill is completing 65.4 percent of his passes.

# **#4 | TAYSOM HILL** | QB | 6-2 | 221 | SO. | POCATELLO, IDAHO | HIGHLAND HS



EFFIC COMP

REC

ATT

ATT

YDS

733

YDS

203

Ran for three scores and 259 yards against Texas (career-highs)

• Threw for 417 yards (4 TDs) and ran for 128 yards against HOU

• FBS Independent Offensive Player of the Week (9/9, 10/21, 10/28) Athlon Sports National Player of the Week (9/9)

• CBSSports.com Offensive Player of the Week (9/9)

YDS

 College Sports Madness Ind. Off. Player of the Week (9/9, 9/23, 10/21, 10/28) 2013 PASSING STATS

Y/A

Rush Att	
Rush YDS	

YDS

AVG

0

Passing Yards Δtt

CAREER HIGHS

Y/A

29, HOU (2012) 4, @HOU (2013) Comp Passing TD 34. @HOU (2013) 259. Texas (2013) Rushing TD 3, Texas (2013) RUSHING STATS

LNG

68

417, @HOU (2013) 48, Utah (2013)

TD

8

TD

0

8	122.90	146	276	2019	7.3	52.9	60	8	12	142	841	5.9
#2   C	ODY H	OFFMA	N   WR	6-4   2	210   SR	.   CRE	SCENT	CITY, C	ALIF.   I	DEL NO	RTE HS	3

PCT



GP

 2013 Preseason All-American and Biletnikoff Award watch list **CAREER HIGHS** 

TD

LNG

INT

TD

KICK RETURN STATS

KR

ATT

YDS

YDS

157

- 2012 Sl.com All-America HM and All-Independent First Team • CFPA Hon. Mention WR of the Week (10/20)
- His 232 catches, 31 TDs are the most in school history
- Had eight 100-yard receiving games in 2012, 16 for career

LNG

Set BYU record with 5 touchdowns vs. New Mexico State ('12)

Receptions Receiving Yards 13, @San Jose St (2012) 182, @NMSU (2012) Receiving TD 5 @NMSH (2012) Long Reception 64, @NMSU (2012) All-Purpose Yards 277. Utah (2011)

LNG

ь	29	524	18.1	53	3	0	U	



2013 RUSHING STATS

GP

2013 Doak Walker Award candidate

- Tallied 182 rushing yards (career high) against Texas
- CFPA Honorable Mention Running Back of the Week (9/9)
- 2012 Phil Steele All-Independent Second Team

Y/R

- Set true freshman rushing records with 755 yards and 12 TDs (2012)

YDS	Y/A	LNG	TD	REC	YDS
				RECEIVING S	TATS
iviid iei	in game due	e to a concu	ISSION SUITE	eu agairist t	Jian

### CAREER HIGHS 33, @UVa (2013) Rushing Attempts Rushing Yards 182 , Texas (2013) 49, Idaho (2012) Long Rush 3, @ Georgia Tech (2012) 7, @Notre Dame (2012) Rushina TD Receptions Receiving Yards 76. Oregon St. (2012) Receiving TD Long Reception . @Georgia Tech (2012) 39, @Georgia Tech (2012)

All-purpose Yards 185, twice 3 LNG Y/R TD 7.0 15

7	145	733	5.1	44	3	11	77	7.0	15	0
#OO L DA		FIDDIA	010071		NID NIEW	ZEAL AND	LOUIDO	II 00I I E	OF OF NE	A/ 7E A L
#33   PA	UL LASIK	E   KB   6-	U   227   J	JR.   AUKLA	AND, NEW	ZEALANL	)   CHURC	H COLLE	GE OF NEV	N ZEAL.



All-American rugby player for BYU

- Rushed for a career-high 87 yards and one touchdown versus
- Returned a kickoff against Middle Tennessee for 33 vards
- Walked on to the team in spring camp of 2012

# CAREER HIGHS

Rushing Attempts 15, Texas (2013) 87, Texas (2013) 13, Texas (2013) 1, Texas (2013) Rushing Yards Long Rush Rushing TD Receptions Receiving Yards 1, Hawai'i (2012) 25, Hawai'i (2012)

2013 RUSHING STATS KICK RETURN STATS

Receiving TD Long Reception 25, Hawai'i (2012) 185, Hawai'i (2012) All-purpose Yards AVG TD 224 33 0

# 20 #10| MITCH MATHEWS | WR | 6-6 | 206 | SO. | BEAVERTON, ORE. | SOUTHRIDGE HS

LNG



- College Fooball Performance Award Hon. Mention WR of the Week (10/6)
- Set career highs with 112 yards and 3 TDs against Utah State
- · Second on the team with 387 receiving yards on the season
- · Blocked a field goal against Houston

Y/A

42

Played baseball on the Junior Olympic 16-Under Baseball Team

# CAREER HIGHS

5, @USU (2013) 112, @USU (2013) Receptions Receiving Yards Receiving TD 3, @USU (2013) Long Reception 43. @USU (2013) All-Purpose Yards 112. @USU (2013)

GP	ATT	YDS	Y/A	LNG	TD
8	22	387	17.6	43	4

# BYU OFFENSE IN THE NCAA

(As of 11/4)

### **TEAM**

Total Offense
Passing Offense
Pass Efficiency
Rushing Offense
Scoring Offense
First Downs
3rd Down Conversions
4th Down Conversions 58.33% (T-38)
Red Zone Conversions 82.05% (70)
Time of Possession
Sacks Allowed/game 3.0 (T-112)
Tackles for Loss Allowed/game 6.50 (T-90)

# INDIVIDUAL

Total Offense Taysom Hill, 357.5 (6)
Total Passing Yards Taysom Hill, 2,019 (31)
Passing Yards/Game Taysom Hill, 252.4 (19)
Yards/Passing Attempt Taysom Hill, 7.3 (T-62)
Rushing YardsTaysom Hill, 841 (23)
Jamaal Williams, 733 (41)
Rushing Yards/Game Taysom Hill, 105.13 (20)
Jamaal Williams, 104.71 (21)
Rushing Touchdowns Taysom Hill, 8 (T-45)
All-Purpose Yards
All Purpose Yards/game Taysom Hill, 105.1 (95)
Jamaal Williams, 115.7(59)
Yards From Scrimmage/GameJamaal Williams, 115.7 (34)
Receiving Yards/Game Cody Hoffman 87.3 (37)
Receptions/Game Cody Hoffman 4.8 (T-83)

# **MAGIC NUMBERS** RECORD UNDER MENDENHALL

Scores 24 points or more
Scores less than 24 points 9-23
Scores more than 30
Scores more than 40
Scores more than 50

# OTHER OFFENSIVE PLAYERS TO WATCH

# #17 Skyler Ridley, WR

A team captain and former walk-on. Ridley grabbed the go-ahead touchdown pass in the fourth quarter against Houston. He tallied 106 receiving yards on eight catches, both career highs, in that game. His first career reception was a touchdown against Washington State in 2012.

# #1 Ross Apo, WR

The 6-foot-3 receiver has caught 13 passes for three touchdowns and 196 yards this season. Named to 2012 Phil Steele All-Independent Second Team.

# #82 Kaneakua Friel, TE

A fifth-year senior, Friel has played in 41 games throughout his career. He caught a season-high three passes for 53 yards against Boise State.

# #19 Brett Thompson, TE

Thompson has 132 receiving yards on nine catches this year. Went to same HS as former BYU receiver Austin Collie and is married to a former BYU volleyball player.

# #12 JD Falslev, WR

A senior and team captain, Falslev caught the first touchdown pass of the season against Virginia. With 257 receiving yards, he ranks third among BYU receivers this year. He suffered a broken hand during the bye week and will be out three or four weeks

2013 BYU FOOTBALL OFFENSIVE NOTES-10

CHART TOPPERS
100-yard receiving games (Career)         1. Austin Collie       17         2. Cody Hoffman       16
Receiving Yards (Career)         1. Austin Collie       .3,255         2. Cody Hoffman       .3,242         3. Eric Drage       .3,065
All-Purpose Yards (Career)         1. Curtis Brown       4,993         2. Austin Collie       4,649         3. Cody Hoffman       4,576         4. Harvey Unga.       4,540
QB Passing Yards (Career)         1. Ty Detmer.       15,031         18. Marc Lyons.       3,345         19. Matt Berry       2,994         20. Ryan Hancock       2,635         21. Taysom Hill.       2,444
QB Rushing Yards (Career)         1. Eldon Fortie       1,624         2. Virgil Carter       1,225         3. Taysom Hill       1,177         4. Steve Young       1,084
Rushing Yards (Career)         1. Harvey Unga.       3,455         11. JJ DiLuigi       1,797         12. Eldon Fortie       1,624         13. Fred Whittingham       1,580         14. Peter Tuipulotu       1,528         15. Jamaal Williams       1,508         23. Virgil Carter       1,225         24. Kip Jackson       1,180         25. Taysom Hill       1,177



# THE BYU OFFENSE

• Quarterback Taysom Hill ranks No. 6 in the country with an average of 357.5 yards per game of total offense. Hill is currently No. 3 all-time at BYU among quarterbacks with 1,177 career rushing yards. The sophomore also ranks No. 20 in the FBS rushing yards per game with 105.13 per contest. Hill is one of seven quarterbacks in NCAA history to throw for 400+ yards and run for 100+ yards in the same game. In the win at Houston, he tallied 417 yards through the air and 128 on the ground.

- Four different Cougars scored in BYU's last game against Boise State. Taysom Hill found the end zone early in the game on a 20-yard rush to give BYU a 7-0 lead. Junior receiver Ross Apo recorded the next touchdown as he caught a 37-yard pass from Hill in the second. Three minutes later, Cody Hoffman set the BYU record with his 31st career receiving touchdown. The Cougars went up 30-6 in the third quarter on a 40-yard completion from Hill to Mitch Mathews.
- Keep an eye out for The Hoff Show. Wideout Cody Hoffman has an opportunity to end his Cougar career as possibly the best receiver in BYU history. The senior now stands No. 1 in career receptions with 232 and receiving touchdowns with 31. He enters this week needing just 14 yards to take the top spot as the all-time leader in that category. As of now, Hoffman has amassed 3,242 yards in his career. Hoffman holds the record for receiving touchdowns in a game (5) and needs two more 100-yard receiving games to have the most in program history.
- As Taysom goes, so do the Cougars. During the first three games of the season, quarterback Taysom Hill had an efficiency rating of 74.28, a 35.1 percent completion rate and one passing TD. BYU went 1-2 during that time. Over the last five games, the sophomore notched an efficiency rating of 157.11, completed 65.4 percent of his passes and threw 11 touchdowns. The Cougars are 5-0 over that stretch.
- BYU has not been shut out for 120 consecutive games. The last time the Cougars failed to score was in 2003 in a 3-0 loss to Utah. That loss was the only time BYU has not produced points since 1975. BYU has scored in the last 481 of 482 games since 1975.
- Good coaching company. Bronco Mendenhall's 80th win came last week vs. Boise State in Mendenhall's 111th overall game. Hall of Fame BYU coach LaVell Edwards also acheived his 80th victory in his 111th game.

OFFENCIVE DI	AVERS SEASON/C	ADEED LICUS I	N A CAME

1, MTSU/1, twice

	#1 ROSS APO WR	#13 K	URT HENDERSON WR	#	\$28 ADAM HINE RB/KR
Rec.	4, twice/5, three times	Rec.	1, @USU/1, three times	Rushes	12, @HOU/same
Rec. Yds	59, @UVa/71, ISU '11	Rec. Yds	60, @USU/same	Rush Yds	55, @HOU/same
Rec. TD	2, @HOU/2, three times	Rec. TD	0/same	Rush TD	0/0
Long Rec.	52 @UVa/53, Idaho '12	Long Rec.	60, @USU/same	Long Rush	13, @HOU/same
Ü		Ü		K Ret.	3, @UVa/same
#2	2 CODY HOFFMAN WR	#1	7 SKYLER RIDLEY WR	K Ret. Yds	
Rec.	8, Utah/13, @SJSU '12		8, @HOU/ same		0/same
Rec. Yds	156, @HOU/182, @NMSU		106, @HOU/same		
	'12		1, @HOU/1, twice		
Rec. TD	1, three times/5, @		28, @HOU/same		#33 PAUL LASIKE RB
1100. 12	NMSU '12	Long Hoo.	20, 91100/04110	Rushes	15, TEX/same
Long Rec	53, @HOU/64, @NMSU	#-	19 BRETT THOMPSON		89, TEX/same
Long rico.		Rec.	2, three times/2, five		1, TEX/2, Hawai'i '12
	12	1166.		Long Rush	13, @USU/same
	#4 TAYSOM HILL QB	Poc Vde	44, Utah/52, @UNLV '09	_	1, Utah/1, twice
Comp	29, @HOU/same		, ,	Rec. Yards	3, Utah/25, Hawai'i '12
Comp.	,				
Attempts	48, Utah/same	Long Hec.	30, Utah/46, @ UNLV '09		0/same
Pass Yds	417, @HOU/same	"04	1484441 14WI I IA840 DD	Long Rec.	3, Utah/25, Hawai'i '12
Pass TD	4, @HOU/same		JAMAAL WILLIAMS RB	"0	O LANGALLIA EDIEL TE
Long Pass	60, @USU/same		33, @UVa/same		2 KANEAKUA FRIEL TE
Rushes	34, @HOU/same		182, TEX/same		3, Boise St/6, WSU, '12
Rush Yds	259, TEX/same			Rec. Yds	53, Boise St/101, WSU,
Rush TD	3, TEX/same	Long Rush			'12
Long Rush	68, TEX/68, twice			Rec. TD	0/2, WSU/, '12
		Rec.	2, twice/7, @Notre	Long Rec.	
	MITCH MATHEWS WR		Dame '12		'12
Rec.	5, @USU/same	Rec. Yards			
Rec. Yds	112, @USU/same		St. '12		84 DEVIN MAHINA TE
Rec. TD	3, @USU/same		0/1, @GT '12		4, Boise St/same
Long Rec.	43, @USU/same	Long Rec.	15, @USU/39, @GT '12	Rec. Yds	40, Boise St/same
				Rec. TD	0/1, twice
#1	12 JD FALSLEV WR/PR	#24 Al	LGERNON BROWN RB	Long Rec.	18, Boise St/38, San
Rec.	6, GT/9, @NMSU '12	Rushes	16, @USU/same		Diego St. 12
Rec. Yds	69, GT/80, @Hawai'i	Rush Yds	68, Mid Ten/same		
	'11	Rush TD	1, GT/same		
Rec. TD	1, @UVa/1, five times	Long Rush	17, Boise St/same		
Long Rec.	27, MTSU/27, three	Rec.	1, Utah/same		
ŭ	times	Rec. Yards	4, Utah/same		
P Ret.	6, MTSU/same	Rec. TD	0/same		
P Ret. Yds	107, MTSU/same		4, Utah/same		
Long P Ref		9	,		

**2013 BYU FOOTBALL DEFENSIVE NOTES-11** 

# **BYU DEFENSE BY THE NUMBERS**

The defense allows only 4.87 yards per play this season to rank 17th nationally in that category while allowing a total of 382.6 yards per game.

The defense is ranked 11th in the nation in plays allowed of 10 yards or more. It has given up 89 such plays or 11.125 plays of 10+ yards per game.

Over the last five games (all wins), the BYU defense has foced 13 turnovers. In the first three games of the season, BYU forced three turnovers (1-2 record). In those five games, Kyle Van Noy and Alani Fua have both returned interceptions for touchdowns.

2013 All-America candidate Kyle Van Noy has 26 career sacks, good for second nationally among active FBS players. The senior is tied for fourth place overall at BYU and needs eight more sacks this season to pass the career sack record at BYU (33).

Senior Uani 'Unga has 86 tackles this season and is averaging 10.8 tackles per game. He is on pace to have 140 tackles this season which would set a new record at BYU. Aaron Francisco holds the season record at BYU with 116, which he set in 2003.

# **#3 | KYLE VAN NOY** | LB | 6-3 | 245 | SR. | RENO, NEV | MCQUEEN HS



2013 All-America candidate

- 2013 preseason candidate for Bednarik Award, Nagurski Trophy, Butkus Award, Lombardi Award, Lott Impact Trophy and Walter Camp Award
- Named to Phil Steele's Midseason All-America First Team as well as All-America recognition from Yahoo! Sports, Sportslllustrated.com, NFL.com and CBSSports.com.

Named Bednarik and Butkus Award semifinalist and Lott IMPACT guarterfinalist

ZOIO DEI	LITOITE OI	710												
GP	SOLO	AST	TOT	TFL/YDS	SACK	YDS	INT	YDS	FF	FR	FRYD	QBH	PBU	BLKD
8	26	20	46	11/43	4	29	1	17	0	1	0	11	6	0

# **#9 | DANIEL SORENSEN** | DB | 6-2 | 208 | SR. | COLTON, CALIF. | COLTON HS



 2012 Phil Steele All-Independent First Team • Second on team with 68 tackles in 2012

- · Led BYU with three interceptions in 2012
- · As a three-year starter, he has started 33 games in a row
- · Voted by peers as team captain
- · Recorded two tackles before being injured against Boise State. Will play against Wisconsin.

# CAREER HIGHS

CAREER HIGHS

Solo

Assisted

Sacks

9, vs. Idaho (2011)

4, two times 5, vs. Tulsa (2011)

(2012)

3, at New Mexico State

10, at Notre Dame 6, at San Jose St. (2012) Solo Assisted 6, two times 2. at Utah State (2012) TFL 1. Mid. Tenn. (2013)

GP	SOLO	AST	TOT	TFL/Y	SACK	YDS	INT	YDS	FF	FR	FRYD	QBH	PBU	BLKD
8	21	18	39	2.5/8	0.0	0	2	22	0	0	0	0	9	1

# #41 | UANI 'UNGA | LB | 6-1 | 233 | SR. | RANCHO CUCAMONGA, CALIF. | OREGON STATE



2013 Butkus Award preseason watch list

- · Voted by peers as team captain Tied a school record of 17 tackles vs. Utah State and Boise State, shared by outside linebackers coach Kelly Poppinga
- Registered 17 tackles, one TFL, one FF and one pass breakup against

# CAREER HIGHS

CAREER HIGHS

CAREER HIGHS

Tackles

Assisted

Solo

TEL

Sacks

Tackles

Assisted

Solo

TFI

Sacks

Tackles 17. Boise St. (2013) 7, at HOU (2013) Solo 13. at Utah St. (2013) Assisted 1 vs. Utah State (2012) Sacks

12, Boise St. (2013)

2 vs. Weber State (2012)

10, at Virginia (2013)

4, at Virginia (2013) 6, Nevada (2010)

1.5. two times

2.5. vs. Weber St. (2012)

7. Boise St. (2013)

6, at Utah (2012)

2 two times

<ul> <li>Tied for ninth in the cou</li> </ul>	ntry at 10.8 tackles per game
---	-------------------------------

2013 DEFI	ENSIVE SI	AIS												
GP	SOLO	AST	TOT	TFL/Y	SACK	YDS	INT	YDS	FF	FR	FRYD	QBH	PBU	BLKD
8	34	52	86	5/11	0	0	0	0	2	1	12	1	2	0

# #2 | SPENCER HADLEY | LB | 6-1 | 227 | SR. | CONNELL, WASH. | CONNELL HS



2013 Butkus Award preseason watch list

- 2013 College Sports Madness Preseason All-Independent Second Team
- Totaled 55 tackles (fifth on the team) in 2012
- Played both inside (Fr. and So.) and outside linebacker (Jr.) for BYU
- Is eighth on the team with 36 total tackles

• Tied a career-high with 12 tackles in the win over Boise State

ZUIS DEI I	LIADIAL 21	AIS												
GP	SOLO	AST	TOT	TFL/Y	SACK	YDS	INT	YDS	FF	FR	FRYD	QBH	PBU	BLKD
5	16	20	36	2.5/11	1	9	1	6	0	1	0	1	2	0

# #47 | EATHYN MANUMALEUNA | DL | 6-2 | 305 | SR. | ANCHORAGE, ARK. | TIMPVIEW HS



2013 Outland Trophy candidate

• Has started at both nose guard and defensive end during his career

• Started first four games of 2012 before knee injury (received medical redshirt)

Has started 45 games in career as a four-year starter

• The senior anchored the defensive line and had four tackles ane one pass breakup against Boise State

2013 DEF	ENSIVE S	AIS												
GP	S0L0	AST	TOT	TFL/Y	SACK	YDS	INT	YDS	FF	FR	FRYD	QBH	PBU	BLKD
8	18	19	37	4/7	0	0	0	0	0	0	0	1	1	0

# BYU DEFENSE IN THE NCAA

(As of 11/4)

# TEAM

Total Defense
Passing Defense
Rushing Defense
Scoring Defense
First Downs Allowed
3rd Down Conversions
4th Down Conversions
Red Zone Conversions 80.00% (41)
Sacks/Game 1.88 (T-69)
Tackles for Loss/Game 5.75 (T-84)
Points per Play 0.265 (10)
Yards per Play

### INDIVIDUAL

Tackles for loss..... . Kyle Van Noy, 11 (T-19) Pass Breakups . . . . . Daniel Sorensen, 9 (T-17) Fumbles Forced . . . R. Daniel & U. Unga, 2 (T-39)

# MAGIC NUMBERS RECORD UNDER MENDENHALL

TILOUTED UNDER MEMBERITABL
Allows 24 points or less 71-10
Allows more than 24 points 9-21

# OTHER DEFENSIVE PLAYERS TO WATCH

# #20, Craig Bills, DB

Returned to the starting lineup and had seven tackles, one tackle for loss and one forced fumble against Boise State. Played strong safety after the injury to Daniel Sorensen.

# #5 Alani Fua, LB

The junior set a career-high with 12 tackles in the win over Boise State. Fua also added 0.5 tackles for loss and one pass breakup. He is fifth on the team with 44 tackles and tied for second on the team with two sacks.

# #4 Robertson Daniel, DB

Playing at the field corner position. Daniel recorded eight tackles (six solo) and three pass breakups in the win over Boise State. The junior is tied for second on the team with 46 tackles.

# #44 Remington Peck, DL

The sophomore defensive end had a career-high two fumble recoveries and one pass breakup against Boise State. Peck is tied for second on the team with two sacks on the season.

# #90 Bronson Kaufusi, DL

In the win over Boise State, Kaufusi had three tackles, one sack, one tackle for loss and one quarterback hurry. His father, Steve Kaufusi is the D-line coach at BYU.

# #45 Tyler Beck, LB

The senior made seven tackles and forced one fumble in the win over Boise State. Beck plays both inside linebacker positions of the defense.

# #7 Skye PoVey, DB

The fifth-year senior recorded four tackles, one pass breakup and his first career interception in the win over Boise State. PoVey played free safety to help fill in after the injury to Daniel Sorensen. He is the brother-in-law of current defensive coordinator Nick Howell.

# #32 Mike Hague, DB

The sixth-year senior played boundary corner position against Boise State. In the win, Hague had his second straight game with five tackles.

# #22 Manoa Pikkula, LB


The sophomore saw significant action at the linebacker position and tied a career-high with three tackles, had one sack and 1.5 tackles for loss in the win over Boise State.

2013 BYU FOOTBALL DEFENSIVE NOTES-12


# THE BYU DEFENSE

• BYU defense likes to get off the field, a lot. The defensive unit has forced 5.88 three-and-outs per game to rank 10th nationally in that category. Of the 129 opponent drives this season, the defense has gotten off the field in three plays or less 47 times, meaning that the defense has either forced a punt after three plays or has caused a turnover before the opposing team recorded a first down of any kind (36.4 percent). At the same time, BYU has forced 8.4 punts per game to rank first overall and 67 punts to rank thrid overall in that category. Of the top five teams, BYU is the only team not to have played in nine games.

- The Kyle Van Noy Show. The 2013 All-America candidate, who is also on the Bednarik Award, Nagurski Trophy, Butkus Award, Lombardi Award, Lott IMPACT Trophy and Walter Camp Award watch lists, is third nationally among active players with 26 career sacks and tied for fourth all-time at BYU with Jim Herrmann. The senior was named to the Phil Steele Midseason All-America First Team, a Chuck Bednarik Award semifinalist, a Butkus Award semifinalist, a Lott IMPACT Trophy quarterfinalist the Chuck Bednarik Player of the Week for his game against Georgia Tech and the FBS Independent Defensive Player of the Week two times. Currently, Van Noy is second on the team with 46 tackles, first on the team in tackles for loss with 11.0, first on the team with four sacks, tied for second with one interception and first on the team with 11 quarterback hurries. After being the only FBS player to record a stat in every defensive category the past two season, Van Noy needs to cause a fumble and block a kick to do it for a third straight year.
- Making a name for themselves. A strong fall camp earned Alani Fua a starting role at outside linebacker. Currently Fua is tied for the team lead with two interceptions, fifth on the team in tackles with 44, tied for fifth on the team with three tackles for loss and tied for second with two sacks. He recorded his first career touchdown on an interception that he ran back 51 yards against Georgia Tech. Senior Spencer Hadley has returned from a suspension and has 36 tackles, 2.5 tackles for loss, one sack, one interception, two pass breakups and one fumble recovery.
- Forcing turnovers is leading to wins. Over the first three games of the season, the BYU defense forced three turnovers and held a 1-2 record. Over the last five games the unit has forced 13 turnovers and has won all five games. In that span, Alani Fua and Daniel Sorensen have both registered two interceptions while Fua and Kyle Van Noy have both returned a touchdown for a touchdown. Uani 'Unga and Robertson Daniel have both forced two fumbles and Remington Peck has two fumble recoveries. On the season, the BYU defense is averaging almost two turnovers a game.
- Points per game and per play. The BYU defense is allowing an average of 21.3 points per game to rank 27th nationally while allowing the offense to outscore its opponents by 11.1 points per game. The defense is allowing .265 points per play on the season which is close to the .226 points per play that the defense allowed last season. At the same time, BYU is allowing just 4.87 yards per play and just 4.6 yards per play in away games.
- **Defensive stalwarts.** On the defensive side of the ball, players have played in more than 40 games in their careers including Mike Hague (45), Spencer Hadley (42), Austen Jorgensen (45) Daniel Sorensen (46), Kyle Van Noy (47) and Eathyn Manumaleuna (51). Combined the six players have played in 276 games and have 133 starts. Manumaleuna has started in 45 games, and Sorensen and Van Noy have each started in 34 games.



DEFENS	IVE PLAYERS SEASON/C	AREER HI	GHS IN A GAME		
#:	2 SPENCER HADLEY LB		#45 TYLER BECK LB	#34 A	USTEN JORGENSEN LB
Tackles	12 Boise St./12, Boise St.	Tackles	10, Utah/same	Tackles	11, Georgia Tech/same
	'13	Solo	5, Boise St./two times	Solo	6, Georgia Tech/7, @ FSU
Solo	7, Boise St./7, Boise St. '13	Assisted	6, Utah/same		'10
Assisted	5, Boise St./three times	TFL	2, Utah/same	Assisted	5, Georgia Tech/6, @ AF
TFL	1.5, Georgia Tech/2, two	Sacks	0/same		'10
	times			TFL	1, Georgia Tech/1, three times
Sacks	1, Georgia Tech /2,		#7 SKYE POVEY DB	Sacks	0/1, @ UNLV '10
	Weber State '12	Tackles	9, Texas/same		
		Solo	8, Texas/same	#55 EAT	HYN MANUMALEUNA DL
	#3 KYLE VAN NOY LB	Assisted	3, at Utah St./same	Tackles	10, @ UVa/same
Tackles	8, two times/10, two	TFL	0/same	Solo	6, @ UVa/same
	times	Sacks	0/same	Assisted	4, two times/same
Solo	5, Georgia Tech/9, Idaho			TFL	1, three times/2.5, We-
	'11		#9 DANIEL SORENSEN S		ber St. '12
Assisted	5, Texas/same	Tackles	9, at Utah St./10, @ Notre	Sacks	0/1.5 two times
TFL	3, Georgia Tech/5, vs. Tulsa		Dame '12		
	'11	Solo	4, Georgia Tech/6, SJSU	#90	BRONSON KAUFUSI DL
Sacks	3, Georgia Tech/two		'12	Tackles	7, Georgia Tech/same
	times	Assisted	5, at Utah St./6, two times	Solo	3, Georgia Tech/same
		TFL	1, at HOU/2, @Utah St.	Assisted	4, Georgia Tech/same
	#4 UANI 'UNGA LB		'08	TFL	1, Boise St./2.0, @
Tackles	17, at Boise St./same	Sacks	1, at HOU/1, @Utah St.		NMSU '12
Solo	7, at HOU/same		'08	Sacks	1, Boise St./1.5, @
Assisted	13, at Utah St./same				NMSU '12
TFL	1, three times/same		#20 CRAIG BILLS S		



		TFL	1, at HOU/2, @Utah St.	Assisted	4, Georgia Tech/same
	#4 UANI 'UNGA LB		'08	TFL	1, Boise St./2.0, @
Tackles	17, at Boise St./same	Sacks	1, at HOU/1, @Utah St.		NMSU '12
Solo	7, at HOU/same		'08	Sacks	1, Boise St./1.5, @
Assisted	13, at Utah St./same				NMSU '12
TFL	1, three times/same		#20 CRAIG BILLS S		
Sacks	0/1, Utah St. '12	Tackles	7, Boise St./10, @SJSU	#44	REMINGTON PECK DL
			'12	Tackles	7, Utah/same
# 4 ROB	ERTSON DANIEL DB	Solo	6, Mid. Tenn./5, @ SJSU	Solo	4, Georgia Tech /same
Tackles	10, at Utah St./same		'12	Assisted	3, Utah/same
Solo	7, at Utah St./same	Assisted	3, Boise St./5, @ SJSU	TFL	1, two times/same
Assisted	3, at Utah St./same		'12	Sacks	1, two times/same
TFL	1, at HOU /same	TFL	0/same		
Sacks	1, at HOU/same	Sacks	0/same	#99 N	MARQUES JOHNSON DL
				Tackles	5, Mid. Tenn./same
	#5 ALANI FUA LB		#27 BLAKE MORGAN S	Solo	3, Mid. Tenn./same
Tackles	12, Boise St./same	Tackles	10, Georgia Tech/same	Assisted	2, at Utah St./same
Solo	6, Boise St./same	Solo	9, Georgia Tech/same	TFL	0/same
Assisted	6, Boise St./same	Assisted	3, at Utah St./same	Sacks	0/same
TFL	2, Texas/same	TFL	0/same		
Sacks	2, Texas/same	Sacks	0/same		

**2013 BYU FOOTBALL SPECIAL TEAMS NOTES-13** 

# BYU SPECIAL TEAMS BY THE NUMBERS

Senior JD Falslev's 239 punt return yards for the season rank him No. 7 nationally. He returned six punts for 107 yards against Middle Tennessee. The 107 yards mark a career high for Falslev.

Kicker Justin Sorensen scored 13 points vs. Boise State as he went 3 for 4 on field goals and 4 for 4 on PATs.

J. Sorensen has kicked 14 field goals this season. He is tied for 7th in the country in that

BYU averages 27.14 yards per kickoff return--good for 4th nationally. **27.80** 

Adam Hine ranks No. 3 in the country for his 31.92 kickoff return yards per game. In his only return of the game, he notched a 90-yard return against Middle Tennessee.

# #26 | SCOTT ARELLANO | P/H | 6-1 | 190 | JR. | SANTA YNEZ, CALIF. | FOOTHILL COLLEGE



 Arellano takes over punting duties in place of departed All-American Rilev Stephenson

FBS Independent Special Teams Player of the Week (9/2)

- Recorded eight punts for an average of 44.1 yards against USU
- Strong leg with good touch, notching two kicks over 50 yards in

the games vs Utah, USU and Houston

# CAREER HIGHS

9 @UVa (2013) 368, @UVa (2013) Yards Punt Average 44.1, USU (2013) 59, twice (2013) Long Punt Punts inside 20 4. @UVa (2013) Punts 50+ 2. twice (2013)

### 2013 PUNTING STATS

PUNT	YDS	AVG	LNG	IN20	50+	FC	ТВ	BLK
53	2185	41.2	59	18	8	12	7	3

# #37 | JUSTIN SORENSEN | K | 6-1 | 243 | SR. | SOUTH JORDAN, UTAH | BINGHAM HS



- FBS Ind. Special Teams Player of the Week (10/21)
- CFPA Hon. Mention Specialist of the Week (10/21)

FIFI D GOAL STATS

- Holds school consecutive PAT record (70)
- Averages 64.1 yards per kickoff, good for 15th nationally
- Kicked a perfect game against Texas, going 4 for 4 in FGs and 4 for 4 in PATs

# CARFER HIGHS

9. four times Kickoffs Kickoff Yards 604, UCLA (2008) 70.0, three times Kickoff Average Touchbacks 6. @ New Mexico St. (2012) Field Goals Made 4. Texas (2013) Field Goals Att 4. twice Long Field Goal 46, Utah (2011)

3, twice (2013)

90. MTSU (2013)

90 MTSU (2013)

90. MTSU (2013)

# PAT STATS

**CAREER HIGHS** 

Kick Returns

Kick Return Yards

Kick Return Avg

Long Kick Return

		0.,,,,				、										7.11 017.110				
GP	NO	YDS	AVG	TB	OB	0-19	20-29	30-39	40-49	50+	FGM	FGA	PCT	LNG	BLK	XPM	XPA	PCT	PTS	
8	54	3462	64.1	28	1	0-0	5-5	7-9	2-2	0-1	14	17	82.4	41	0	29	29	100	71	

# #28 | ADAM HINE | KR/RB | 6-1 | 202 | SO. | SANTA CLARA, UTAH | SNOW CANYON HS



• Returned a kickoff for 90 yards against Middle Tennessee

· Set high school record in high jump at 7'2"

- Competed in the high jump and long jump for the BYU track team as a freshman
- CFPA Hon. Mention Kick Returner of the Week (9/28)
- Did not play vs USU due to a concussion from Mid Tenn game

2013 PUN	IT RETUR	N RETUR	N STATS			RUSHIN	G STATS				KICK RE	TURN ST	ATS		
GP	ATT	YDS	Y/A	LNG	TD	ATT	YDS	Y/A	LNG	TD	KR	YDS	AVG	LONG	TD
7	0	0	N/A	N/A	0	21	69	3.3	13	0	13	415	31.9	90	0

# #**12 | JD FALSLEV** | PR/WR | 5-8 | 175 | SR. | SMITHFIELD, UTAH | SKYVIEW HS



Broke hand (non-football injury) on 10/30--out 3-4 weeks

CFPA Hon. Mention Punt Returner of the Week (9/28)

· Logged six punt returns vs Middle Tennessee, good for 107 yards (career high)

Notched a 71-yard punt return for a score against Middle Tennessee, his second career TD punt return

# CARFER HIGHS

6, MTSU (2013) 107, MTSU (2013) Punt Ret. Yards Punt Return Avg. 34.5, @TCU (2011) Punt Return TD 1. twice Long Punt Return 71, MTSU (2013)

2013 PU	NT RETUR	RN RETUR	RN STATS			RECEIVII	NG STATS	;		KICK RETURN STATS						
GP	ATT	YDS	Y/A	LNG	TD	REC	YDS	Y/R	LNG	TD	KR	YDS	AVG	LONG	TD	
8	23	239	10.4	71	1	24	257	10.7	27	1	0	0	N/A	N/A	0	

# BYU SP. TEAMS IN THE NCAA

(As of 11/4)

**TEAM** 

Yards/Punt Return
Yards/Kick Return
Punting Average
Net Punting
Kickoffs
Opponent Kick Returns 24.36 (109)
Opponent Punt Returns 7.48 (63)
Field Goal Percentage82.4% (T-34)
Field Goals Made
PAT Kicking

# **INDIVIDUAL**

Field Goals Made . . . . Justin Sorensen, 14 (T-7) Field Goal Percentage ..... 82.4 (T-31) Punt Return Average . . . . . JD Falslev, 10.39 (26) Kick Return Average..... Adam Hine, 31.92 (3) Total Punt Return Yards . . . . . . JD Falselv, 239 (7) Total Kick Return Yards. . . . . Adam Hine, 415 (38) Punt Return TD ..... JD Falslev, 1 (T-6) Points/Game . . . . . . Justin Sorensen, 8.9 (28)

# OTHER SPECIAL TEAMERS

# #96 Kevin O'Mary

The senior takes over the long-snapping duties for Reed Hornung who graduated last season. O'Mary, who is 6-foot-4, 240 pounds will use his size and speed to lead the punt coverage team this season.

# #33 Paul Lasike, KR/RB

Running back Paul Lasike has returned six kicks so far this season and will look to contribute more on kick returns in 2013.

#2 Cody Hoffman/#17 Skyler Ridley, PR/WR

With JD Falslev out for 3-4 weeks, seniors Cody Hoffman and Skyler Ridley should return punts. Hoffman has amassed 1,331 yards on kick returns throughout his career.

# **SPECIAL TEAMS LOOK**

With an emphasis on special teams, the 2011 squad adopted an "old school" Cougar logo to represent the special teams. The Cougar head with the cap became the face of the team, donning special teamers practice gear along with the special teams flag carried out each game by a selected special teams player.



# **2013 BYU FOOTBALL**

# HEAD COACH BRONCO MENDENHALL

YEARS AT BYU

9th year as head coach, 11th at BYU

# YEARS OVERALL

25th year

In his first eight seasons as head coach at Brigham Young University, Bronco Mendenhall has restored tradition to the Cougars as one of the nation's top teams. Taking over a BYU program in 2005 that was coming off three losing seasons, Mendenhall has guided his teams to eight straight bowl invitations, two outright conference championships and regular national top-25 rankings. The Cougars finished the 2012 regular season 8-5, with a program-record fourth consecutive bowl victory, won four of their last five games and had the No. 3-ranked total defense in the nation.

Under his leadership, BYU has earned a 80-31 (.720) record to date to rank No. 12 in total wins among all teams in the nation since 2005. The Cougars have received eight straight bowl invitations for the first time since a string of 17 consecutive bowls invitations from 1978 through 1994. Mendenhall is the only coach in BYU football history that took his first eight teams to a bowl game and has the highest winning percentage of any coach in school history. He also has more wins in his first 100 contests at BYU than Hall of Fame coach LaVell Edwards.

Mendenhall has led BYU to bowl wins in six of the last seven seasons to become the first Cougar teams to ever win six bowls in a seven-year span and win four in a row. Nationally, no one has won more bowl games over the past eight years and BYU is one of only seven programs to win six bowl games in the last eight seasons. The Cougars have won 10 or more games in five of Mendenhall's eight seasons overall.



TAIL TO							
YEAR	RECORD	BOWL/RESULT					
2005	6-6	Las Vegas (L 35-28, Cal)					
2006	11-2	Las Vegas (W, 38-8, Oregon)					
2007	11-2	Las Vegas (W, 17-16, UCLA)					
2008	10-3	Las Vegas (L, 31-21, Arizona)					
2009	11-2	Las Vegas (W, 44-20, No. 18 Oregon State)					
2010	7-6	New Mexico (W, 52-24, UTEP)					
2011	10-3	Armed Forces (W, 24-21, Tulsa)					
2012	8-5	Poinsettia Bowl (W, 23-6, San Diego)					
2013	6-2						
TOTAL	80-31	6-2 bowl record, won four straight					

BYU's success under Mendenhall is also evident in the national rankings and NCAA statistics. BYU has finished ranked in the top 25 in the various national statistical categories 127 times in his eight seasons (47 offense, 58 defense, 20 special teams, 2 misc.). The Cougars have achieved 78 top-15 statistical rankings, 58 top-10 rankings and 27 top-5 rankings in that span. The Cougars have also been ranked in the top-25 polls during seven of the past eight seasons and finished ranked in five seasons, including No. 12 following the 2009 season -- the program's highest final ranking since finishing No. 5 in 1996.

Another hallmark of Mendenhall's program has been the emphasis on balance and priorities in the many other facets of life outside of football. Reflecting that emphasis, BYU consistently received the most academic all-conference honorees each season as a conference member, while six Cougar student-athletes have earned seven Academic All-America citations under Mendenhall. Only three teams have had more Academic All-America citations during Mendenhall's tenure. BYU has led all FBS programs three of the last four years for the most selections to the NFF Hampshire Honor Society (3.2 GPA over college career.)

He began his coaching career as a graduate assistant at his alma mater, Oregon State. He later coached at Snow College, Northern Arizona, became the youngest defensive coordinator in the Pac-10 at Oregon State and went to Louisiana Tech and New Mexico before coming to BYU as a defensive coordinator in 2003.

Hailing from Alpine, Utah, Mendenhall is married to Holly Johnston of Missoula, Mont. They have three sons, Cutter. Breaker and Raeder.

# COACHING EXPERIENCE

Brigham Young (2003-present) Head coach (2005-present) Defensive Coordinator (2003-04)

New Mexico (1998-2002) Assistant Head Coach (2002) Defensive Coordinator; Secondary (1998-2002)

Louisiana Tech (1997) Secondary

Oregon State (1995-96) Defensive Coordinator; Secondary (1996) Defensive Line (1995)

Northern Arizona (1993-94) Co-Defensive Coordinator; Secondary (1994) Secondary (1993)

Snow College (1991-92) Defensive Coordinator; Secondary

Oregon State (1989-90) Graduate Assistant; Defensive Line

# PLAYING CAREER

Two-year starter at Oregon State (1986-87); Played safety and linebacker; Team Captain ('87); Leo Gribkoff Memorial Award ('87) given to the most inspirational player; played at Snow College JC (1984-85) and was a Gridwire All-American; Team Captain; NJCAA National Champions (11-0); played at American Fork H.S. (1980-83)

# **EDUCATION**

American Fork High School (1984) Oregon State (1988; B.S., Phys. Ed.) Oregon State (1990; Masters of Education, Exercise Physiology)

# HOMETOWN

Alpine, Utah

# PERSONAL/FAMILY

Married to Holly Johnston of Missoula, Mont. They have three sons, Cutter, Breaker and Raeder. His older brother, Mat, played football at BYU from 1975-79, before spending four years in the NFL with the Washington Redskins. Another brother, Marty, was a former Mr. Utah bodybuilder. Mendenhall's father, Paul, was a defensive end at BYU from 1953-54.

# **BYU OFFENSIVE STAFF**

Off. coord./Asst. HC Robert Anae (Field)

2013-present BYU offensive coordinator, assistant head coach, offensive line coach; 2011-12 Arizona offensive line coach and run game coordinator; 2005-10 BYU offensive coordinator, inside receivers coach; 2000-04 Texas Tech offensive line coach; 1997-98 UNLV offensive line and run game coordinator; 1996 Boise State offensive line coach; 1992-05 Ricks College offensive line coach; 1990-91 BYU offensive grad assistant, 1986-87 Hawai'i offensive grad assistant.

### Quarterbacks

Jason Beck (Booth)

2013-present BYU quarterbacks coach; 2012 - Simon Fraser offensive coordinator; 2009-11 Weber State quarterbacks coach; 2008 LSU offensive intern; 2007 BYU offensive intern.

# Running Backs

Mark Atuaia (Field)

2013-present BYU running backs coach.

Offensive Line Garett Tujague (Field)

2013-present BYU offensive line coach; 2007-12 College of the Canyons head coach; 1998-06 College of the Canyons assistant head coach, offensive line coach.

# Receivers Guy Holliday (Booth)

2013-present BYU receivers coach; 2008-12 UTEP wide receivers coach and recruiting coordinator; 2007 Cornell wide receivers coach; 2003-06 Mississippi State wide receivers coach; 2000-02 Wide receivers and tight ends coach; 1995, 1998-99 Alabama State offensive coordinator and receivers state; 1995: Alabama State quarterbacks coach; 1992-94 Tuskegee offensive coordinator and running backs coach; 1991 Clark-Atlanta running backs coach

Grad. Asst. (Offense) Grad. Asst. (Offense) Matt Edwards (Field) Andrew George (Field)

# **BYU DEFENSIVE STAFF**

Def. Coord./Secondary Nick Howell (Field)

2013- BYU defensive coordinator and secondary coach; 2011-2012 BYU secondary coach and special teams coach; 2010 BYU outside linebackers coach; 2008-09 BYU defensive graduate assistant; 2007 BYU defensive intern; 2004-06 Ben Lomond High (Ogden, UT) head coach; 2003 Weber High (North Ogden, UT) defensive coordinator; 2002 Sky View High (Smithfield, UT) defensive line coach.

# Defensive Line Steve Kaufusi (Field)

2002-present BYU defensive line coach; 1997-01 Utah defensive ends coach; 1995-96 Utah defensive line coach; 1994 Utah graduate assistant.

# Inside Linebackers Paul Tidwell (Field)

2011-present BYU inside linebackers coach; 2005-10 BYU inside linebackers/recruiting coordinator; 2004 BYU special teams coordinator; 2002-03 BYU running backs/special teams coordinator; 2000-01 BYU running backs/recruiting coordinator; 1999-00 Louisiana Tech tip tends and special teams coach; 1998 Louisiana Tech defensive backs coach; 1995-97 Eastern Arizona Junior College head coach; 1988-94 Snow College head coach; 1984-87 Snow College defensive coordinator; 1979-83 North Sanpete (Mt. Pleasant, UT) head coach; 1978 Richfield High (Richfield, UT) head coach.

# Out. LB /Sp. Teams Kelly Poppinga (Booth)

2013- BYU outside linebackers and special teams coach; 2011-2012 BYU outside linebackers coach; 2010 BYU defensive graduate assistant and interim outside linebacker coach; 2009 BYU defensive intern.

Grad. Asst. (Defense) Grad. Asst. (Defense) Jason Walker (Booth) Shane Hunter (Booth) TEAM OFFENSE

SCORED 70 POINTS OR MORE:

BYU: 2001, Tulane (W, 70-35) Opp: 2001, Hawai'i (L, 72-45)

SCORED 60-69 POINTS:

BYU: 2005, vs. Air Force (W, 62-41) Opp: 2001, Hawai'i (L, 72-45)

SCORED 50-59 POINTS:

BYU: 2012, at New Mexico State (W, 50-14) Opp: 2011, vs. Utah (L, 54-10)

SCORED DOUBLE-DIGITS EVERY QUARTER:

BYU: 2009, 10, 14, 21, 14 at UNLV (W, 59-21) Opp: 2007, 14, 17, 14, 10 at Tulsa (L, 47-55)

DID NOT SCORE A TOUCHDOWN:

BYU: 2010, at TCU (L, 3-31) Opp: 2012, vs. San Diego State (W, 20-6)

**TOTAL OFFENSE 600 YARDS OR MORE:** BYU: 2013, 681 at HOU (W, 47-46) Opp: 2001, 646 vs. Hawaîî (L, 72-45)

TOTAL OFFENSE 500-599 YARDS:

BYU: 2013, 568 vs. Boise State (W, 37-20) Opp: 2009, 512 vs. Florida State (L, 28-54)

TOTAL OFFENSE 200 YARDS OR LESS:

BYU: 2012, 200 at Boise State (L, 7-6) Opp: 2012, 187 at New Mexico State (W, 50-14)

PASSING 500 YARDS OR MORE:

BYU: 2007, 537 at Tulsa (L, 47-55) Opp: 2001, 543 at Hawaii (L, 45-72)

PASSING 400-499 YARDS:

BYU: 2013, 417 at HOU (W, 47-46) Opp: 2007, 435 at HOU (W, 47-46)

PASSING 300-399 YARDS:

BYU: 2013, 339 vs. Boise State (W, 37-20) Opp: 2012, 305 at San Jose State (L, 20-14)

PASSING 51-100 YARDS:

BYU: 2012, 61 at Boise State (L, 7-6) Opp: 2012, 40 at Georgia Tech (W, 41-17)

PASSING 50 YARDS OR LESS:

BYU: 2003, 41 vs. Utah (L, 3-0) Opp: 2012, 40 at Georgia Tech (W, 41-17)

PASSING 10 COMPLETIONS OR LESS:

BYU: 2012, 8 at Boise State (L, 7-6) Opp: 2013, 10 Georgia Tech (W, 38-20)

PASSING 5 TOUCHDOWNS OR MORE:

BYU: 2012, 6 at New Mexico State (W, 50-14) Opp: 2008, 5 at Utah (L, 48-24)

**RUSHING 300 YARDS OR MORE:** 

BYU: 2013, 309 vs. Mid. Tenn. (W, 37-10) Opp: 2010, 409 at Air Force (L, 14-35)

RUSHING 200-299 Yards:

BYU: 2013, 229 Boise State (W, 37-20) Opp: 2013, 214 Boise State (W, 37-20)

RUSHING 51-100 YARDS:

BYU: 2012, 52 vs San Diego State (N) (W, 23-6) Opp: 2012, 29 at New Mexico State (W, 50-14)

**RUSHING 50 YARDS OR LESS:** BYU: 2011, 11 vs. Utah (L, 54-10) Opp: 2012, 48 at HOU (W, 47-46)

RUSHING ZERO YARDS OR LESS:

Opp: 2012, minus-5 vs. WSU (W, 30-6)

**RUSHING 60 ATTEMPTS OR MORE:** 

BYU: 2010, 71 at HOU (W, 47-46) Opp: 2010, 65 at Air Force (L, 14-35)

**RUSHING 50-59 ATTEMPTS:** 

BYU: 2013, 50 vs. Boise State (W, 37-20) Opp: 2013, 53 Georgia Tech (W, 38-20)

RUSHING 4 TOUCHDOWNS OR MORE:

BYU: 2012, 4 vs. Texas (W, 40-21) Opp: 2010, 4 vs. Air Force (L, 14-35)

FIRST DOWNS 30 OR MORE:

BYU: 2012, 41 at HOU (W, 47-46) Opp: 2005, 51 vs. TCU (L, 50-51 OT)

FIRST DOWNS 10 OR LESS: BYU: 2010, 10 at TCU (L, 3-31) Opp: 2012, 10 at New Mexico State (W, 50-14)

THIRD-DOWN CONVERSION 70% OR MORE:

BYU: 2011, 71% (10/14) vs. New Mexico St (W, 42-7) Opp: 2005, 78% (7/9) at Wyoming (W, 35-21)

THIRD-DOWN CONVERSION 75% OR MORE:

BYU: 2011, 79% (11/14) at Oregon State (W, 38-28) Opp: 2005, 78% (7/9) at Wyoming (W, 35-21)

THIRD-DOWN CONVERSION 80% OR MORE:

BYU: 2010, 92% (12/13) vs. Colorado State (W, 49-10)

THIRD-DOWN CONVERSION 90% OR MORE: BYU: 2010, 92% (12/13) vs. Colorado State (W, 49-10)

INDIVIDUAL OFFENSE

**ALL-PURPOSE 200-299 YARDS:**BYU: 2013. T. Hill 259 vs. Texas (W. 40-21)

Opp: 2011, J. Poyer 222 at Oregon State (W, 38-28)

ALL-PURPOSE 300 YARDS OR MORE:

BYU: 2007, A. Collie 366 at Tulsa (L, 47-55)

ALL-PURPOSE 2 PLAYERS 100 YARDS OR MORE: BYU: 2013, JD Falslev 102, T. Hill 165 vs. Mid. Tenn. (W,

Opp: 2013, J. Ajayi 159, Williams-Rhodes 138, vs. Boise State (W, 37-20)

ALL-PURPOSE 3 PLAYERS 100 YARDS OR MORE:

BYU: 2013, T. Hill 128, C. Hoffman 156, A. Hine 122 at

Opp: 2013, D. Spencer 186, D. Ayers 167, X. Maxwell 136 at HOU (W, 47-46)

TOUCHDOWNS SCORED 4 OR MORE IN A QUARTER:

BYU: 1952, D. Felt (4 rushing) at San Jose State (L, 44-27) NCAA Record

TOUCHDOWNS SCORED 4 OR MORE IN A HALF: BYU: 2010, L. Ashworth (4 receiving) at CSU (W, 49-10)\*

**INDIVIDUAL PASSING** 

PASSING 600 YARDS OR MORE:

BYU: 1993, J. Walsh 619 at Utah State (L, 56-58) Opp: Never

PASSING 500-599 YARDS:

BYU: 2007, M. Hall 537 yds at Tulsa (L, 55-47) Opp: 2001, N. Rolovich 543 Hawaîi (L, 72-45)

PASSING 400-499 YARDS:

BYU: 2013, T. Hill 417 at HOU (W, 47-46) Opp: 2007, P. Smith 454 at Tulsa (L, 55-47)

PASSING NO TOUCHDOWNS:

BYU: 2013, T. Hill vs. Mid. Tenn. (W, 37-10) Opp: 2012, A. Dingwell vs. San Diego State (N) (W, 23-6)

PASSING 25-29 COMPLETIONS: BYU: 2013, T. Hill 27 vs. Boise State (W, 47-46) Opp: 2013, G. Hedrick 25 vs. Boise State (W, 37-20)

PASSING 30-39 COMPLETIONS:

BYU: 2012, J. Lark 34 at New Mexico State (W, 50-14) Opp: 2012, J. Tuel 30 vs WSU (W, 30-6)

PASSING 40-49 COMPLETIONS:

BYU: 2005, J. Beck 41 vs. Boston College (L, 3-20)

PASSING 50 ATTEMPTS OR MORE:

BYU: 2012, J. Lark 50 at New Mexico State (W, 50-14) Opp: 2009, G. Stucker 50 at Colorado State (W, 42-23)

PASSING 3 TOUCHDOWNS:

BYU: 2013, T. Hill 3 vs. Boise State (W, 37-20) Opp: 2012, D. Fales 3 at San Jose State (L, 20-14)

PASSING 4 TOUCHDOWNS: BYU: 2013, T. Hill 4 at HOU (W, 47-46) Opp: 2010, A. Dalton 4 at TCU (L, 3-31)

PASSING 5 TOUCHDOWNS:

BYU: 2012, J. Lark 6 at New Mexico State (W, 50-14)

PASSING 6 TOUCHDOWNS:

BYU: 2012, J. Lark 6 at New Mexico State (W, 50-14) PASSING 7 TOUCHDOWNS OR MORE: BYU: 2008, M. Hall 7 vs. UCLA (W, 59-0)

INDIVIDUAL RECEIVING

RECEIVING 150-199 YARDS:

BYU: 2013, C. Hoffman 156 at HOU (W, 47-46) Opp: 2013, D. Spencer 186 at HOU (W, 47-46)

RECEIVING 200 YARDS OR MORE:

BYU: 2008. D. Pitta 213 vs. Northern Iowa (W. 41-17)

RECEIVING 10-14 RECEPTIONS:

BYU: 2012, C. Hoffman 10 vs. San Diego State (N) (W, 23-6)

Opp: 2013, D. Greenberry 11 at HOU (W, 47-46)

RECEIVING 15 RECEPTIONS OR MORE: BYU: 1973, J. Miller 22 vs. New Mexico (W, 56-21)

10 RECEIVERS WITH AT LEAST 1 CATCH:

BYU: 2012, 10 vs. Idaho (W, 52-13) Opp: 2012, 11 at Utah (L, 24-21)

RECEIVING 3 TOUCHDOWNS:

BYU: 2013, Mitch Mathews 3 at Utah State (W, 31-14) Opp: 2007, C. Heinz 3 at Tulsa (L, 55-47)

RECEIVING 4 TOUCHDOWNS OR MORE:

BYU: 2012, C. Hoffman 5 at New Mexico State (W, 50-14)

RECEIVING 50-69 YARD TOUCHDOWN:

BYU: 2012, C. Hoffman 64 from J. Lark at New Mexico State (W. 50-14)

Opp: 2013, X. Maxwell 69 from G. Ward Jr. at HOU (W,

RECEIVING 70-YARD TOUCHDOWN OR MORE:

BYU: 2009, M. Jacobson 79 at Wyoming (W, 52-0) Opp: 2011, T. Davis 79 at Hawaii (W, 41-20)

INDIVIDUAL RUSHING

**RUSHING 20-29 CARRIES:** 

BYU: 2013, J. Williams 21 vs. Boise State (W, 37-20) Opp: 2013, J. Ajayi 23 vs. Boise State (W, 37-20)

**RUSHING 30-34 CARRIES:**BYU: 2013, T. Hill 34 at HOU (W, 47-46) Opp: 2012, D.J. Harper 31 at Boise State (L, 7-6)

RUSHING 35 CARRIES OR MORE:

BYU: 1976, J. Blanc 36 vs. Wyoming (L, 29-34) Opp: 2003, J. Jones 35 at Notre Dame (L, 33-14)

RUSHING 100-149 YARDS: BYU: 2013, J. Williams 114 vs. Boise State (W, 37-20) Opp: 2012, A. Muema 111 vs. San Diego State (N) (W,

**RUSHING 150-199 YARDS:**BYU: 2013, T. Hill 165 vs. Mid. Tenn. (W, 37-10) Opp: 2013, J. Ajayi 152 vs. Boise State (W, 37-20)

RUSHING 200 YARDS OR MORE: BYU: 2013, T. Hill 259 vs. Texas (W, 40-21) Opp: 2001, H. Childs 237 vs. Colorado State (W, 56-34)

RUSHING TWO 100-YARD RUSHERS:

BYU: 2013, T. Hill 259, J. Williams 183 vs. Texas (W, 41-20) Opp: 2012, Riddick 143, C. Wood 114 at Notre Dame (L, 17-14)

RUSHING THREE 100-YARD RUSHERS:

BYU: 2001, L. Staley 142, B. Doman 116, B. McDonald 110; vs. Tulane (W, 70-35)

RUSHING 5 TOUCHDOWNS OR MORE:

BYU: 2001, L. Staley 5 vs. Colorado State (W, 56-34)

**RUSHING 4 TOUCHDOWNS:** 

BYU: 2005, C. Brown 4 vs. Air Force (W, 62-41) Opp: 2002, C. Harridge 4 Air Force (L, 52-9)

**RUSHING 3 TOUCHDOWNS:** 

BYU: 2013, T. Hill 3 vs. Texas (W, 40-21) Opp: 2011, J. White 3 vs. Utah (L, 54-10)

RUSHING 50-69-YARD TOUCHDOWN:

BYU: 2013, T. Hill 50 yards vs. Mid. Tenn. (W, 37-10) Opp: 2011, P. McCarty 82 yards vs. Idaho (W, 42-7)

BUSHING 70-YARD TOUCHDOWN OR MORE:

BYU: 2006, M. Hague 87 yards vs. UNLV (W, 52-7) Opp: 2011, P. McCarty 82 yards vs. Idaho (W, 42-7)

**DEFEATED A RANKED OPPONENT:**BYU: 2013, vs. No. 15 Texas (W, 40-21)
Opp: 2012 at Utah (L, 24-21)

THE LAST TIME OVERTIME WAS PLAYED:

# TEAM DEFENSE

TACKLES 90-99:

BYU: 2013, vs. Boise State 96 (W, 37-20) Opp: 2013, vs. Texas 98 (W, 40-21)

TACKLES 100 OR MORE:

BYU: 2009, vs. Air Force 110 (W, 38-21) Opp: 2013, at HOU 117 (W, 47-46)

TACKLES 3 WITH DOUBLE-DIGITS:

BYU: 2013, U. Unga 17, S. Hadley 12, A. Fua 12 vs. Boise State (W, 37-20) Opp: 2013, J. Doughty 14, K. Fackrell 13, Z. Vigil 11 at

Utah State (W, 31-14)

TACKLES 4 WITH DOUBLE-DIGITS:

BYU: 2009, Denney 13, Johnson 11, Doman 11, Jorgensen 10 vs. Air Force (W, 38-21) Opp: 2013, Oliphant 16, Taylor 15, McDonald 13, Mathews 12, Stewart 10, McMillian 10 at HOU (W, 47-46)

**SACKS 5 OR MORE:**BYU: 2012, 5 at New Mexico State (50-14)
Opp: 2013, 8 at HOU (W, 47-46)

**TURNOVERS CAUSED 4-5:** 

BYU: 2013, 4 vs. Boise State (W, 37-20) Opp: 2013, 4 vs. Mid. Tenn. (W, 37-10)

TURNOVERS CAUSED 6 OR MORE:

BYU: 2008, 6 vs. Wyoming (W, 44-0) Opp: 2011, 7 vs. Utah (L, 54-10)

INTERCEPTIONS 4 OR MORE: BYU: 2006, 4 vs. UNLV (W, 52-7) Opp: 2008, 5 at Utah (L, 24-48)

**FUMBLES RECOVERED 3-4:** 

BYU: 2013, 3 vs. Boise State (W, 37-20) Opp: 2013, 4 vs. Mid. Tenn. (W, 37-10)

**FUMBLES RECOVERED 5 OR MORE:** 

Opp: 2011, 6 vs. Utah (L, 54-10)

FUMBLES FORCED 5 OR MORE:

BYU: 2008, 5 vs. Northern Iowa (W, 41-17) Opp: 2011, 7 vs. Utah (L, 54-10)

SAFETY WAS SCORED:

BYU: 2013, vs. Mid. Tenn. (W, 37-10) Opp: 2013, at HOU (W, 47-46)

INDIVIDUAL DEFENSE

**TACKLES 15 OR MORE:**BYU: 2013, U. Unga 17 vs. Boise State (W, 37-20) Opp: 2013, E. Oliphant 16, S. Taylor 15 at HOU (W, 47-46)

**TACKLES FOR LOSS 4 OR MORE:**BYU: 2012, K. Van Noy 4.5 at Utah (L, 24-21)
Opp: 2013, D. Mathews 4 at HOU(W, 47-46)

BYU: 2013, K. Van Noy 2 vs. Georgia Tech (W, 38-20) Opp: 2013, J. Hale 2 vs. Utah (L, 20-13)

SACKS 3:

BYU: 2007, J. Jorgensen 3 vs. Colo. St. (W, 35-16) Opp: 2013, D. Mathews at HOU (W, 47-46)

SACKS 4 OR MORE:

BYU: 1999, S. Gali 4 vs. New Mexico (W, 31-7) Opp: 2008, J. Hughes 4 vs. TCU (L, 32-7)

INTERCEPTION RETURNED FOR A TD:

BYU: 2013, A. Fua Georgia Tech (51 yds) (W, 38-20) Opp: 2013, D. Mathews at HOU (29 yds) (W, 47-46)

**INTERCEPTIONS 2:** 

BYU: 2010, A. Rich vs. UTEP (W, 52-24) Opp: 2013, T. Bates at HOU (W, 47-46)

INTERCEPTIONS 3 OR MORE:

BYU: 2000, T. Smith vs. Wyoming (W, 19-7)

FUMBLE WAS RETURNED FOR A TD:

BYU: 2012, K. Van Noy vs. San Diego State (N) (W, 23-6)

Opp: 2012, M. Lee at Utah (L, 24-21)

**FUMBLE FORCED 2:** 

BYU: 2011, B. Ogletree 2 vs. Oregon St (W, 38-28)

Opp: 2012, K. Smith 2 at San Jose State (L, 20-14)

FUMBLE RECOVERIES 3 OR MORE:

BYU: 2005, J. Luettgerodt at Wyoming (W, 35-21)

**SPECIAL TEAMS** 

SCORED 15 OR MORE POINTS KICKING:

BYU: 2013, J. Sorensen 16 vs. Texas (W, 40-21) Opp: 2009, J. Phillips 15 vs. Utah (W, 26-23)

**FIELD GOAL 40-49 YARDS:**BYU: 2011, J. Sorensen 41 vs. Boise State (W, 37-20)
Opp: 2013, H. Butker 44 vs. Georgia Tech (W, 38-20)

FIELD GOAL 50 YARDS OR MORE:

BYU: 2006, J. McLaughlin 53 at Air Force (W, 33-14) Opp: 2013, I. Frye 53 at Virginia (L, 19-16)

FIELD GOAL WAS BLOCKED:

BYU: 2013, M. Mathews vs. Boise State (W, 37-20) Opp: 2012, P. Piukala vs. Utah State (W, 6-3)

FIELD GOAL BLOCKED FOR A TOUCHDOWN:

BYU: 2001, R. Denney at SDSU (W, 59-21)

FIELD GOALS 4 OR MORE CONVERTED:

BYU: 2013, J. Sorensen 4 vs. Texas (W, 40-21) Opp: 2009, J. Phillips 5 vs. Utah (W, 26-23)

FIELD GOAL GAME-WINNING:

BYU: 2001, at Mississippi State (W, 41-38) Opp: 2006, at Arizona (L, 16-13)

PAT 10 OR MORE CONVERTED:

BYU: 2001, M. Payne 10 vs. Tulane (W, 70-35)

BLOCKED A PAT:

BYU: 2012, R. Tiavalea at San Jose State (L, 20-14) Opp: 2012, B. Yap vs. Hawaii (W, 47-0)

TWO-POINT PAT WAS CONVERTED:

BYU: 2011, R. Nelson vs. TCU (L, 38-28) Opp: 2009, D. Reed vs. Utah (W, 26-23)

KICKOFF RETURN TEAM 150 YARDS OR MORE:

BYU: 2011, 167 vs. TCU (L, 38-28) Opp: 2013, 209 at HOU (W, 47-46)

KICKOFF RETURN 100 TOTAL YARDS OR MORE: BYU: 2012, JD Falslev 129 at Georgia Tech (W, 41-17) Opp: 2013, D. Ayers 167 at HOU (W, 47-46)

KICKOFF RETURN 50-99 YARDS:

BYU: 2013, A. Hine 90 vs. Mid. Tenn. (W, 37-10) Opp: 2013, D. Ayers 95 at HOU (W, 47-46)

KICKOFF RETURN 100 YARDS:

BYU: 1996, J. Dye vs. UTEP (W, 40-18)

**KICKOFF RETURN FOR A TOUCHDOWN:**BYU: 2011, C. Hoffman vs. UCF, 93 yards (W, 24-17)
Opp: 2013, D. Ayers at HOU, 95 yards (W, 47-46)

PUNT RETURN TEAM 100 YARDS OR MORE:

BYU: 2013, 107 vs. Mid. Tenn. (W, 37-10)

**PUNT RETURN FOR A TD:**BYU: 2011, J. Falslev vs. TCU (L, 38-28)
Opp: 2001, C. Owens at Hawaii (L, 72-45)

PUNT WAS BLOCKED:

BYU: 2012, by K. Van Noy at San Diego State (N) (W, 23-6)

Opp: 2013, by C. Milton Georiga Tech (W, 38-20)

PUNT BLOCKED FOR A TOUCHDOWN:

BYU: 2004, by G. Lovely at Air Force (W, 41-24) Opp: 2005, by C. Wells, TD by G. Rybak vs. Air Force (W, 62-41)

PUNT 60-69 YARDS:

BYU: 2012, R. Stephenson 60 at San Jose State (L,

Opp: 2013, S. Wale 62 vs. Boise State (W, 37-20)

**PUNT 70 YARDS OR MORE:**BYU: 2007, C. Santiago 75 vs. New Mexico (W, 31-24)
Opp: 2011, T. Campbell 73 at Ole Miss (W, 14-13)

PUNT AVERAGE 50 OR MORE (min. 3):

BYU: 2012, R. Stephenson 50.0 at Sán Jose State (L, 20 - 14Opp: 2011, T. Campbell 56.8 at Ole Miss (W, 14-13)

BYU: 2009, vs. Utah (W, 26-23) **TEAM WAS AHEAD AT HALF AND LOST:**BYU: 2013, at Virginia (ahead 7-3, lost 19-16)
Opp: 2013, at HOU (ahead 38-34, lost 47-46)

s. San Jose State (W, 29-16)

SHUTOUT BY OPPONENT IN FIRST HALF:

BYU: 2013, vs. Utah (L, 20-13) Opp: 2012, vs. Hawaii (W, 47-0)

GENERAL

SHUTOUT BY OPPONENT IN SECOND HALF: BYU: 2013, vs. Mid. Tenn. (W, 37-10) Opp: 2012, vs. San Diego State (W, 23-6)

SHUTOUT BY OPPONENT:

BYU: 2003, vs. Utah (L, 3-0) Opp: 2012, vs. Hawaii (W, 47-0)

PENALTIES 10 OR MORE:

BYU: 2013, 14 at HOU (W, 47-46) Opp: 2013, 10 at HOU (W, 47-46)

PENALTY YARDS 100 OR MORE:

BYU: 2013, 14-125 at HOU (W, 47-46) Opp: 2012, 10-112 at Utah (L, 24-21)


**PENALTIES 1 OR LESS:**BYU: 2010, vs. Nevada (L, 13-27)
Opp: 2011, vs. Tulsa (W, 24-21)

NO TURNOVERS:

BYU: 2013 vs. Boise State (W, 37-20) Opp: 2013 vs. Utah (L, 20-13)

TIME OF POSSESSION 40 MINUTES OR MORE:

BYU: 2010, 45:01 vs. San Diego State (W, 24-21)



### 2013 BYU FOOTBALL **BOX SCORES-17**

# Box Score (Final) BYU vs Virginia (Aug 31, 2013 at Charlottesville, Va.)

Score by Quarters	1	2	3	4	Total
BYU	0	7	0	9	1.6
16	_	-		7	10

VIII.		SCOTING PROY
2nd	05:12	BYU - FALSLEV, JD 4 yd pass from HILL, Taysom (SORENSEN, Justi kick), 5-32 1:26
		UVA - Frye, I 53 yd field goal, 8-42 0:57

3rd 12:28 UVA - Jennings, D 11 yd pass from Wafbrd, D (Frye, I kick), 3-16 1:23 UZ-38 UVA - Jennings, D 11 yd pass from Wafbrd, D (Frye, I kick), 3-16 1:23 UZ-38 UVA - TEAM safety 4 UB-5:26 UVA - HILL, Taysom 1 yd run (HILL, Taysom pass failed), 11-92 2:26 US-38 UVA - Parks, K 13 yd run (Frye, I kick), 1-13 0:05

	BYU	UVA
FIRST DOWNS	21	14
RUSHES-YARDS (NET)	53-187	42-109
PASSING YDS (NET)	175	114
Passes Att-Comp-Int	40-13-1	32-18-1
TOTAL OFFENSE PLAYS-YARDS	93-367	74-273
Fumble Returns-Yards	1-0	0-0
Punt Returns-Yards	5-34	4-63
Kickoff Returns-Yards	3 <del>-66</del>	5-95
Interception Returns-Yards	1-0	1-33
Punts (Number-Avg)	11-36.6	13-41.3
Fumbles Last	3-0	3-1
Penalties-Yards	7-43	<del>6-4</del> 1
Possession Time	25:51	34:05
Third-Down Conversions	7 of 23	6 of 20
Fourth-Down Conversions	1 of 2	₽af0
Red-Zone Scores-Chances	3-3	2-2
Sarks Bur Muraker-Yards	0-0	3-15

RUSHING: BYU-WILLIAMS, Jamaa 33-144; HILL, Taysom 11-42; ALISA, Milee 2-9; HIME, Adam 2-5; LASIKE, Paul 3-5; Team 2-minus 18. Virginia-Parks, K 20-65; Shepherd, K 5-18; Mizzell, T 7-16; Watford, D 10-10.

PASSING: BYU-HILL, Taysom 13-40-1-175. Virginia-Watford, D 18-32-1-114.

RECEIVING: BVU-FALSLEV, ID 3-32; RIDLEV, Skyler 3-29; APO, Ross 2-59; WILLIAMS, Jamaa 2-25; THOMPSON, Brett 2-20; MATHEWS, Mitch 1-10. Virginia-Jennings, D 7-62; Swanson, Z 3-21; McGez, J 3-9; Smith, T 2-19; Terrell, D 1-4; Shepherd, K 1-0; Skrobacz, B 1-minus 1.

INTERCEPTIONS: BYU-None. Virginia-Harris, A 1-10; Coley, H 0-23.

FLMBLES: BVI-Team 2-0; WILLIAMS, Jamea 1-0. Virginia-Shepherd, K 1-1; Mizzell, T 1-0; Parks, K 1-0.

BYU (0-1) vs. Vinginia (1-0) Dates Aug 31, 2013 - Site: Charlottesville, Va. - Stadium: Smith/Harrison/Scott Attendance: 53310

Kirkoff time: 3:33 PM = End of Game: 8:56 PM = Total elapsed time: 3:14 Kackoft Drive: 3:33 PM = End Garne: BESE PM = Total elapsed time: 3:14
Officials: Referee: Reggie Smith; Umprie: Michael Copper; Linesman: Nike Line judge: Frank Leflanc; Back judge: Corey Luxner; Field judge: J Taylor; Side judge: Tim Murray; Temperature: 89 = Wind: 5 B = Weather: Partly Cloudy
2:09 Weather delay at start of 2nd quarter

# Box Score (Final) UTAH vs BYU (Sep 21, 2013 at Provo, Utah)

OVII

Score by Quarters	1	2	3	4	Total
UTAH	3	10	0	7	20
BYU	0	0	6	7	13

Qtr	Time	Scoring play
10	B1 - 30	HTMH - Obilling Angly 36 sel field read 6-77 2-38

1st B1:30 UTAH - Philips, Andy 36 yd field goal, 6-77 2:38
2nd B8:65 UTAH - Philips, Andy 32 yd field goal, 9-64 3:23
B1:17 UTAH - Denham, Archeny 1 yd pass from Wilson, Travis (Philips, Andy Idck), 3-75 1:22
3nd 11:39 BYU - SORENSEN, Jusif 32 yd field goal, 10-68 3:16
B3:39 BYU - SORENSEN, Jusif 31 yd field goal, 13-61 4:00
4th 12:44 UTAH - Wilsoms, Karl 2 yd pass from Wilson, Travis (Philips, Andy Idck), 12-79 4:15
B3:13 BYU - ALISA,Mike 1 yd run (SORENSEN, Justi Kirk), 6-44 1:49

FIRST DOWNS	16	24
RUSHES-YARDS (NET)	33-129	47-183
PASSING YDS (NET)	273	260
Passes Att-Comp-Int	35-24-0	48-18-1
TOTAL OFFENSE PLAYS-YARDS	68-402	95-443
Fumble Returns-Yards	0+0	0-0
Punt Returns-Yards	2-6	4-84
Kidoff Returns-Yards	2-39	5-105
Interception Returns-Yards	1-0	0-0
Punts (Number-Avg)	11-44.2	8-43.1
Fumbles Lost	0-0	1-0
Penalties-Yards	B-65	7-55
Possession Time	31:56	28:04
Third-Down Conversions	1 of 14	5 of 21
Fourth-Down Conversions	O of O	1 of 4
D-J Z C Ch		3.5

RUSHING: UTAH-Poole, James 18-96; York, Kelvin 7-26; Wilson, Travis 8-7. BYU-HILL, Taysom 20-99; WILLIAMS, Jamaa 13-52; LASIKE, Paul 7-21; ALISA, Mike 6-12; BROWN, Algernon 1-minus 1.

PASSING: UTAH-Wilson, Travis 24-35-0-273. BYU-HILL, Taysom 18-48-1-260.

RECEIVING: UTAH-Anderson, Dres 8-141; Fitzgerald, Sean 5-53; Poole, James 5-22; Murphy, Jake 2-40; Denham, Anthony 2-6; Falzalloatonga, 5 1-9; Williams, Karl 1-2. BYU-HOFFMAN, Cody 8-188; MATHEWS, Mitch 3-54; FALSLEY, ID 3-47; THOMPSON, Brett 2-44; BROWN, Algernon 1-4; LASIKE, Paul 1-3.

INTERCEPTIONS: UTAH-Walker, Michael 1-0. BVU-None

FUMPLES: UTAH-None, BYU-LASIKE, Paul 1-0.

UTAH (3-1) vs. BYU (1-2) Dates Sep 21, 2013 = Sites Provo, Utah = Stadium: LaVell Edwards Attendance: 63470

Kickoff time: 8:21pm = End of Game: 11:47 = Total elapsed time: 3:26 Officials: Referee: Jack Folliard; Umpire: Doug Wilson; Linesman: Dan Antonietti; Line judge: Steven Kovar; Back judge: Steve Steichen; Field judge: Kevin Kieser;

une junge: sieven kovat; nack junge: sueve sieitnen; riesa j Side judge: Aarun Santi; Temperature: 73 F = Wind: s 12mph = Weather: cloudy, night LaVell Edwards Stadium sold out.

# Box Score (Final) Texas vs BYU (Sep 07, 2013 at Provo, Utah)

Score by Quarters	1	2	3	4	Total
Texas	7	7	7	0	21
BYLL	10	17	13	0	40

Otr Time Scoring play

1st 12:11 BYU - SORENSEN, Justi 34 yd field goal, 11-60 2:49

12:11 BYU - SORENSEN, Justi 34 yd field goal, 11-68 2:49
13:21 TEXAS - Davis, Mike 57 yd pass from Ash, David (Fera, Anthony kick), 2-63 0:41
10:21 BYU - HILL, Taysam 66 yd run (SORENSEN), Justi bick), 3-76 0:38
10:29 TEXAS - Bergerun, Jee 2 yd run (Fera, Anthony kick), 9-76 3:17
10:29 TEXAS - Bergerun, Jee 2 yd run (Fera, Anthony kick), 9-76 3:17
10:500 BYU - HILL, Taysam 20 yd run (SORENSEN, Justi kick), 10-75 2:41
10:500 BYU - LASIKE, Paul 10 yd run (SORENSEN, Justi kick), 9-59 2:26
10:010 BYU - SORENSEN, Justi 32 yd run (SORENSEN, Justi kick), 8-79 1:51
10:02 BYU - HILL, Taysam 26 yd run (SORENSEN, Justi kick), 8-79 1:51
10:02 BYU - SORENSEN, Justi 36 yd field goal, 9-51 2:27
10:131 BYU - SORENSEN, Justi 36 yd field goal, 9-51 2:27
10:131 BYU - SORENSEN, Justi 24 yd field goal, 7-73 2:29

	TEXAS	BYU
FIRST DOWNS	23	33
RUSHES-YARDS (NET)	39-132	72-550
PASSING YDS (NET)	313	129
Passes Att-Comp-Int	44-24-0	27 <del>-9-</del> 1
TOTAL OFFERSE PLAYS-YARDS	83-445	99-679
Fumble Returns-Yards	0-0	0-0
Punt Returns Yards	2-28	2-10
Kickeff Returns-Yards	3-49	2-65
Interception Returns-Yards	1-0	0-0
Punts (Number-Avg)	B-43.8	5-41.4
Fumbles-Last	0-0	1-1
Penalties-Yards	4-45	8-68
Possession Time	2B:59	31:01
Third-Down Conversions	5 of 17	10 of 21
Fourth-Down Conversions	0 of 3	1 of 1
Red-Zone Scores-Chances	1-1	6-6
Carles Dan Hambara Variety	п.л	4.75

RUSHUNG: Texas-Gray, Johnathan 13-50; Ash, David 16-34; Brown, Makokm 3-15; Johnson, Daje 2-4; Bergeron, Joe 2-3; Overstreet, Jal 1-minus 3; McCoy, Case 2-minus 11. BVN-HUL, Taysom 17-259; WILLIAMS, Jamaa 30-182; LASIKE, Paul 15-87; ALISA, Mike 8-23; HUNE, Adam 1-2; TEAM 1-minus 3.

PASSING: Texas-Ash, David 19-34-0-251; McCoy, Case 5-10-0-62. BVU-HILL, Taysom 9-26-1-129; TEAM

RECEIVING: Texas-Davis, Mike 8-114; Shipley, Jaxon B-105; Sanders, Kendal 4-36; Brown, Makolm 2-15; Harris, John 1-30; Daniels, Greg 1-13. BVU-HOFFMAN,Cody 2-63; RIDLEY,Skyler 2-19; THOMPSON,Brett 1-16; APO,Ross 1-12; MATHEWS,Mitch 1-11; FALSLEY,ID 1-5; WILLIAMS,Jamaa 1-3.

FLMRI ES: Texas-None, RVU-TEAM 1-1.

Texas (1-1) vs. BVU (1-1) Dates Sep (17, 2013 = Sites Provo, Utah = Stadium: LaVell Edwards Attendance: 63197

Kickoff time: 6:52 PM = End of Game: 10:19 PM = Total elapsed time: 3:27 Officials: Referee: Randy Christal; Umpire: Jim Adams; Linesman: Cal McNeil; Line judge: Kelly Deterding; Back judge: Terry Jones; Field judge: Joe Blubaugh; Side judge: Freeman Juhns; Temperature: 63 = Wind: Variable = Weather: Cloudy; previous sto

Rain delay prior to game. BYU school record for rushing, breaks old record of 465 yards set in 1958 against Hontana.

# Box Score (Final) Middle Tennessee vs BYU (Sep 27, 2013 at Provo, Utah)

Score by Quarters	1	2	3	4	Total
Middle Termessee	10	0	0	0	10
BYU	7	16	14	0	37

	MT	BYU
FIRST DOWNS	13	72
RUSHES-YARDS (NET)	41-107	55-309
PASSING YDS (NET)	105	177
Passes Att-Comp-Int	34-16-1	19-14-1
TOTAL OFFENSE PLAYS-YARDS	75-212	74-486
Fumble Returns-Yards	0-0	0-0
Punt Returns-Yards	16	6-107
Kickoff Returns-Yards	4-107	4-144
Interception Returns-Yards	1-10	1-0
Punts (Number-Avg)	9-39.6	5-30.8
Fumbles-Last	1-0	5-4
Penalties-Yards	7-50	9-80
Possession Time	33:48	26:12
Third-Down Conversions	6 of 19	7 of 13
Fourth-Down Conversions	1 of 3	1 of 1
Red-Zone Scores-Chances	1-3	3-5
Sacks By: Number-Yards	1-10	1-7

RUSHUNG: Middle Tennessee-WHATLEY, Reggie 10-40; PARKER, Jordan 15-31; GRAMMER, Austin 3-18; BRYSON, J. G-11; KILGORE, Logan 5-4; PRATCHER, W. 2-3. BYU-HUL, Taysom 18-165; BROWN, Algerian 11-68; ALISA, Mike 16-55; LASINE, Paul 7-27; Team 2-minus 2; HINE, Adam 1-minus 4.

zee-KILGORE, Logan 13-31-1-82; GRAMMER, Austin 3-3-0-23. BYU-HILL, Taysom

RECEIVING: Middle Tennessee-BRYSON, J. 4-20; HENRY, Marcus 3-28; CLARKE, Devin 2-16; COLLIS, C. 2-10; GRISNOULD, Kyle 2-7; PETTIS, Terry 1-17; PERKINS, Chris 1-6; PARKER, Jurdan 1-1. BYU-APO, Ross 4-38; MATHEWS, Mitch 3-47; THOMPSON, Breit 2-30; RIDLEY, Skyler 2-25; FALSLEY, ID 1-27; THORNTON, Eric 1-6; PRITCHARD, Jona 1-4.

INTERCEPTIONS: Middle Tennessee-BYARD, Kevin 1-10. BYU-SORENSEN,Danie 1-0.

FUMBLES: Middle Tennessee-COLLIS, C. 1-0. BYU-FALSLEY, 10 3-2; ALISA, Mike 1-1; HILL, Taysom 1-1.

Niddle Tennessee (3-2,1-0) vs. BYU (2-2) Oates Sep 27, 2013 = Sites Provo, Utah = Stadium: LaVell Edwards Attendance: SB763

Kirkoff time: 7:02pm = End of Game: 10:15 = Total elapsed time: 3:13 Officials: Referee: Doe Pester; Umpire: Mark Baynes; Linesman: Gary Calip; Line judge: Scott Held: Back; judge: Tom Healey; Field judge: Adrian Carson Side judge: Greg Shields; Temperature: 48 = Wind: S 5 = Weather: Partly cloudy Coin toss: BVU wins, defers. M'Tenn receives, defends south.

# Box Score (Final) BYU vs Utah State (Oct 04, 2013 at Logan, Utah)

Score by Quarters	1	2	3	4	Total
BYU	10	7	14	0	31
III.L PL.L	7	_	_	7	

Qtr	Time	Scoring play
1st		BYU - VAN NOV,Kyle 17 yd interception return (SORENSEN,Justi kick)
		USU - VAN LEEUWEN, Tr 7 yd pass from KEETON, Chuckie (DIAZ, Nick kick), 3-15 1:13
		BYU - SORENSEN,Justi 27 yil field goal, 14-67 3:44
2nd	10:30	BYU - MATHEWS, Mitch 30 yel pass from HILL, Taysom (SCRENSEN, Justi lock), 4-81 1:15
3rd	12:06	BYU - MATHEWS, Mitch 6 yd pass from HILL, Taysom (SORENSEN, Justi kick), 10-75 2:54
	05:52	BYU - MATHEWS, Mitch 43 vd pass from HILL, Taysorn (SORIENSEN, Justi lock), 4-71 1:14
4th	01:34	USU - BUTLER, Ronald B vd pass from HARRISON, Craig (DIAZ, Nick kick), 11-88 4:19

	BYU	USI
FIRST DOWNS	18	20
RUSHES-YARDS (NET)	50-160	35-186
PASSING YDS (NET)	278	211
Passes Att-Comp-Int	32-17-1	51-22-1
TOTAL OFFENSE PLAYS-YARDS	<b>87-438</b>	86-397
Fumble Returns-Yards	1-17	0-0
Punt Returns-Yards	11	4-3
Kickoff Returns-Yards	1-21	3-57
Interception Returns-Yards	1-17	1-0
Punts (Number-Avg)	9-42.7	10-43.1
Fumbles Last	2-1	2-2
Penalties-Yards	3-36	3-26
Possession Time	29:28	30:32
Third-Down Conversions	5 of 18	10 of 23
Fourth-Down Conversions	1 of 1	Dof 2
Red-Zone Scores-Chances	2-3	2-2
Sacks By: Number-Yards	0-0	2-16

RUSHING: BYU-WILLIAMS, Jamaa 14-79; BROWN, Algernon 16-45; LASIKE, Paul B-27; HILL, Taysom 9-14; Team 3-minus 5. Utah State-DEMARTINO, Joey 16-80; HARRISON, Craig 6-38; WILLIAMS, Kenn 6-37; KEETON, Chuckie 3-17; MARSHALL, Rober 2-9; LEE, Kelvin 2-5.

PASSING: BYU-HILL, Taysom 17-31-1-278; OLSEN, Ammon 0-1-0-0. Utah State-HARRISON, Craig 18-41-0-185; KEETON, Chuckie 4-10-1-26.

RECEIVING: BVU-MATHEWS, Mitch 5-112; RIDLEY, Skyler 4-38; HOFFMAN, Cody 3-41; WILLIAMS, Jamaa 2-14; HENDERSON, Kur 1-60; THOMPSON, Brett 1-8; FALSLEY, ID 1-5. Urah State-REVNOLDS, Travi 4-47; TIALAVEA, D.1. 4-21; ANDERSEN, Koega 3-47; SWINDALL, Brand 3-21; VAN LEEUWEN, Tr 3-21; BUTLER, Ronald 2-18; DEMARTINO, Loey 2-6; MARSHALL, Rober 1-30.

INTERCEPTIONS: BYU-VAN NOV, Kyle 1-17. Utah State-BYRD, Quinton 1-0.

FUMPLES: BYU-FALSLEY, ID 1-0; HILL, Taysom 1-1. Utah State-HARRISON, Craig 2-2.

BYU (3-2) vs. Utah State (3-3,2-0) Dates Oct (4, 2013 • Site: Logan, Utah • Stadium: M.OlsenFieldatRomney Attendance: 25513

Kickoff time: 6eU7 = End of Game: 9:33 = Total elapsed time: 3:26 Officials: Referees Rick Lournies, Umpire: Rick Podraza; L'inesman: Bill Sciot; Line judge: Keith Garmond; Back judge: Donnie Aultman; Field judge: Jason Ledet; Side judge: Mice Contoraz;

Otr Time Scoring play
1st 14-85 BYU WILLIAMS, James 15 yd run (SORENSEN, Justi kick), 3-41 8-39

rature: 48 - Wind: 7mph SW - Weather: Partly Cloudy

# Box Score (Final) BYU vs Houston (Oct 19, 2013 at Houston, Texas)

Score by Quarters	1	2	3	4	Total
BYU	24	10	0	13	47
Houston	21	17	2	6	46

	10313	84A - 2016-125-127   1120 41 40 1120 6681
		HOU - AYERS, Demarcus 95 yd kickoff return (LEONE, Richie kick)
	DB:10	BYU - APO,Ress 11 yd paes from HILL,Taysom (SORENSEN,Justi kirk), 7-75 1:37
	07:02	HOU - MAXWELL, Xavier 69 yd paes from WARD Jr., Greg (LEONE, Richie kick), 3-75 1:08
	05:57	HOU - MATHEWS, D. 29 yd interception return (LEONE, Richie kick)
	03:13	BYU - APO,Ross 1B yd pass from HILL,Taysom (SORENSEN,Justi kirk), 9-75 2:44
2nd	11:11	HOU - LEONE, Richie 29 yd field goal, 9-61. 2:44
	09:35	HOU - GREENBERRY, D. 6 vd pass from O'KORN, John (LEONE, Richie kick), 3-52 0:51.
	03:57	BYU - WILLIAMS, Jamaa 1 yd run (SORENSEN, Justi kirk), 10-76 2:38
	01:31	HOU - SPENCER, Daniel 41 yd pass from O'KORN, John (LEONE, Richie kick), 9-75 2:26
		BYU - SORENSEN, Justi 20 vd field goal, 8-73 1:31

00:00 BYU - SORENSEN,JUSD zu yn neu gany a 70 ----D1:18 HOU - MATHEWS, D. Safety 12:57 BYU - HOFTMAN,Cady 25 yd paes frum HULL,Taysom (SORENSEN,Justi kick), 9-97 2:17 05:20 HOU - GWEENBERRY, D. 10 yd paes from O'KORN, John (O'KORN, John paes failed), 7-84 1:16 01:08 BYU - RUDLEY,Skyler 11 yd paes from HULL,Taysom (LASIKE,Paul rush failed), 3-48 0:42

LECTURE

FIRST DOWNS	41	23
RUSHES-YARDS (NET)	71-264	2 <del>9 48</del>
PASSING YDS (NET)	417	435
Passes Att-Comp-Int	44-29-3	47-31-3
TOTAL OFFENSE PLAYS-YARDS	115 <del>-6</del> 81	76-483
Fumble Returns-Yards	0+0	0-0
Punt Returns-Vards	34	3-9
Kickoff Returns-Yards	2-67	6-209
Interception Returns-Yards	3-25	3-29
Punts (Number-Avg)	7-42.9	8-47.9
Fumbles-Last	0-0	2-0
Penalties-Yards	14-125	10-85
Possession Time	33:57	26:03
Third-Down Conversions	7 of 21	5 of 16
Fourth-Down Conversions	1 of 2	Braf O
Red-Zone Scores-Chances	7-8	3-4
Sacks By: Number-Yards	3-35	8-66

RUSHING: BYU-HILL, Taysom 34-12B; WILLIAMS, lamaa 17-83; HINE, Adam 12-55; BROWN, Algernun 3-6; LASIKE, Paul 2-5; Team 3-minus 13. Houston-JACKSON, Ryan 14-61; FARROW, Kenneth 4-9; WARD Jr., Greg 1-1; O'KORN, John 14-minus 23.

PASSING: BYU-HILL Taysom 29-44-3-417. Houston-O'KORN. John 29-45-3-353: WARD Jr., Greg 2-2-0-72.

RECEIVING: BYU-HOFFMAN,Cody 7-156; RIDLEY,Skyler 7-90; FALSLEY,JD 5-37; MATHEWS,Mitch 4-68; APD,Ross 4-41; FRIEL,Kanaeaku 1-24; LASIKE,Paul 1-1. Houston-GREENBERRY, D. 11-68; SPENCER, Daniel 7-186; MAXWELL, Xavier 5-136; McDUFFEY, Larry 3-31; JACKSON, Ryan 3-15; FARROW, Kenneth 2-minus 1.

INTERCEPTIONS: BYU-SORENSEN,Danie 1-22; HADLEY,Spencer 1-6; FUA,Alani 1-minus 3. Houston-BATES,

FUMBLES: BYU-Nane. Hauston-O'KORN, John 2-0.

BYU (5-2) vs. Houston (5-1) Dates Oct 19, 2013 • Site: Houston, Texas • Stadium: Reliant Stadium Attendance: 33115

Kirkorff time: 2:34 pm = End of Game: 6:41 = Total elapsed time: 4:07 Officials: Refereec Greg Burks; Umpire: Scott Campbell; Linesman: George Gusman; Line judge: Cat Conti; Back; judge: Brian Ernest; Field judge: Randy Smith; Side judge: Gene Sembo; Temperature: 72 deg = Wind: calm = Weather: Indoors

# Box Score (Final) Georgia Tech vs BYU (Oct 12, 2013 at Provo, Utah)

Score by Quarters	1	2	3	4	Total
Georgia Tech	7	6	0	7	20
BYU	14	10	_	14	38

Qtr	Time	Scoring play
1st		BYU - HOFFMAN, Cody 45 yd pass from HILL, Taysom (SORENSEN, Justi kick), 3-62 0:33
	07:30	GT - Lee, V. 2 yd run (Butker, H. kirk), 6-70 2:56
	05:47	BYU - WILLIAMS,Jamaa 2 yd run (SORENSEN,Justi kirk), 6-61 1:37
2nd	13:32	GT - Butker, H. 37 vd field ocal. 16-55 7:15

13:32 GT - Butker, H. 37 yd field goal, 16-55 7:15
Be44 Br41 - SORENISEN, bus? 23 yd field goal, 16-78 4:48
Be45 Br41 - HDLL, Taysom 1 yd run (SORENISEN, bus? kirk), 8-55 2:25
Be55 GT - Butker, H. 44 yd field goal, 11-48 3:54
11:01 Br41 - FUA. Alari 31 yd interception return (SORENISEN, busti kirk)
Be41 Br41 - BR0WNABpernon 15 yd run (SORENISEN, busti kirk), 6-69 3:35
B0:53 GT - Hill, D. 5 yd pass from Thomas, Ju. (Butker, H. kirk), 5-75 2:18

	GT	BYU
FIRST DOWNS	18	26
RUSHES-YARDS (MET)	53-242	42-189
PASSING YDS (NET)	158	244
Passes Att-Comp-Int	23-10-1	27-1 <del>9-</del> 0
TOTAL OFFERSE PLAYS-YARDS	76-400	69-433
Fumble Returns-Yards	0-0	0-0
Punt Returns-Vards	1-8	2-9
Kickoff Returns Yards	0-0	3-85
Interception Returns-Yards	0-0	1-51
Punts (Number-Avg)	5-45.0	6-34.8
Fumbles-Last	1-1	1-0
Penalties-Yards	10-76	8-60
Possession Time	36:43	23:17
Third-Down Conversions	10 of 20	3 of 10
Fourth-Down Conversions	0 of 1	Baf0
Red-Zone Scores-Chances	3-4	4-4
Sarks By: Number-Yards	3-21	3-74

RUSHING: Georgia Tech-Connors, M. 1-55; Lee, V. 21-41; Godhigh, R. 4-37; Sins, D. 6-28; Lackey, Z. 7-22; Thomas, Ju. 3-15; Perkins, C. 3-13; Hill, D. 1-11; Summers, M. 1-6; Snoddy, B. 2-7; Days, S. 7-25, BNJ-WILLIAMS, Juman 1-7-66; HILL, Taysom 15-65; BROWN, Algermon 3-24; FAISLEV, DO 1-9; HINE, Adam 4-7: Team 2-minus 2.

PASSING: Georgia Tech-Lee, V. 7-20-1-133; Thomas, Ju. 3-3-0-25. BWJ-H0LL, Taysom 19-27-0-244.

RECEIVING: Georgia Tech-Godhigh, R. 3-52; Smelter, D. 3-26; Waller, D. 2-26; Survmers, M. 1-49; Hill, D. 1-5, BWI-FAISIEV, ID 6-69; HOFFMAN, Cody 5-99; NAFIBA, Devin 2-17; RIDLEV, Skyler 2-15; WILLIAMS, Jamesa 2-11; MATFEWS, Mich. 1-19; HTMOPSON, Pett 1-14.

INTERCEPTIONS: Georgia Tech-None. BYU-FUA, Alani 1-51.

FLMPLES: Georgia Tech-Sirus, D. 1-1, BVU-HILL Taysom 1-0.

Georgia Tech (3-3,2-2) vs. BYU (4-2) Dates Oct 12, 2013 • Site: Provo, Utah • Stadium: LaVell Edwards Attendance: 60320

Kickoff time: 5:02pm = End of Game: 8:22pm = Total elapsed time: 3:20 Officials: Referee: Riley Johnson; Umpire: David Goodwin; Linesman: Kevin McGrath; Line judge: Tim Graham; Back judge: Tommy Pace; Field judge: James Visingard; Side judge: Mike Safrit;

rature: 64F - Wind: Calm - Weather: Partly cloudy

# Box Score (Final) Boise State vs BYU (Oct 25, 2013 at Provo, Utah)

Score by Quarters	1	3	3	4	Total
Boise State	0	3	10	7	20
RYU	7	17	10	33	37

		evening prof
1st	06:46	BYU - HILL, Taysom 20 yd run (SORENSEN, Justi bick), 8-84 1:48
2nd		BYU - SORENSEN, Justi 28 yd field goal, 14-56 5:06
		BSU - GODDALE, Dan 33 yd field goal, 14-76 4:41
		BYU - APO,Ross 37 yd pass from HILL,Taysom (SORENSEN,Justi kick), 4-77 0:59
	00:44	BYU - HOFFMAN, Cody 4 yd pass from HILL, Taysom (SORENSEN, Justi kick), 6-47 1:41
3rd	10:50	BSU - GODDALE, Dan 34 yd field goal, 6-63 2:10
	B8:50	BYU - MATHEWS, Mitch 40 vd pags from HILL Taysom (SORENSEN Justi kick), 6-75 2:00
	03:44	BSU - HEDRICK, Grant 5 vd run (GOODALE, Dan kick), 7-22 1:57
		RVU - SORENSEN, lusti 34 vri field noal, 4-14 le51

4th 10:23 BSU - WARE, Troy 14 yd pass from HEDRICK, Grant (GOODALE, Dan kick), 8-85 2:06 B7:09 BYU - SORENSEN, Lusti 41 yd field goal, 9-47 3:00

	BSU	#YV
FIRST DOWNS	23	28
RUSHES-YARDS (NET)	44-214	50-229
PASSING YDS (NET)	265	339
Passes Att-Comp-Int	46-29-1	41-27-0
TOTAL OFFERSE PLAYS-YARDS	90-499	91-568
Fumble Returns-Yards	0-0	0-0
Punt Returns-Yards	4-46	0-0
Kickoff Returns-Yards	2-53	2-41
Interception Returns-Yards	0-0	1-9
Punts (Number-Avg)	3-52.3	7-40.0
Fumbles-Lost	3-3	<b>⊕</b> 0
Penalties-Yards	5-39	7-55
Possession Time	27:25	32:35
Third-Down Conversions	8 of 18	7 of 19
Fourth-Down Conversions	2 of 5	1 of 1
Red-Zone Scores-Chances	4-5	4-5
Sacks By: Number-Yards	2-4	2-2

RUSHING: Boise State-AIAYI, Jay 23-151; FIELDS, Jack B-30; HEDRXCX, Grant 9-24; BERTOLI, C. 3-12; WILLIAMS-RHODES 1-minus 3. BYU-WILLIAMS, Jamaa 21-107; HILL, Taysom 18-69; LASIKE, Paul 6-31; BROWN, Algemon 4-18; HINE, Adam 1-4.

PASSING: Boise State-HEDRICK, Grant 25-42-1-232; PATTI, Nick 3-3-0-27; MILLER, Matt 1-1-0-26. BYU-HILL, Taysom 27-41-0-339.

RECEIVING: Boise State: WILLIAMS-RHODES 10-95; MILLER, Matt 5-50; AIAVI, Jay 3-8; BURKS, Aaron 2-57; WARE, Troy 2-24; HARDES, Jake 2-22; BOLDEWUN, G. 2-13; SPERBECK, T. 2-13; PETERS, Connor 1-3. BYU-MATHEWS, Mitch 4-66; HOFFMAN, Caby 4-57; MAHINA, Devin 4-40; FALSLEV, D. 4-35; WILLIAMS, Jamaa 4-24; FRIEL, Kanarsaku 3-53; APO, Ross 2-46; HENDERSON, Kurt 1-9; MATHEWS, Marcus 1-9.

INTERCEPTIONS: Boise State-None, BYU-POVEY, Skye 1-9.

FUMPLES: Boise State-WILLIAMS-RHODES 1-1; AJAYJ, Jay 1-1; BOLDEWIJN, G. 1-1. BYU-None

Boise State (5-3,3-1) vs. BVU (6-2) Dates Oct 25, 2013 - Site: Provo, Utah - Stadium: LaVell Edwards Attendance: 62954

Kickoff time: 6:06pm = End of Game: 9:31 = Total elapsed time: 3:25
Officials: Referee: Reggie Smith; Umpire: Michael Cooper; Linesman: Mike Moeller;
Line judge: Frank LeBlanc; Back judge: Corey Luoner; Field judge: lack Taylor;
Side judge: Tim Murray;
Temperature: 63 F = Wind: s • Smph = Weather: clear, sunset:

# 2013 BYU Cougars BYU Cougars Combined Team Statistics (as of Nov 01, 2013) All games

Oct 04, 2013 at Utal Oct 12, 2013 GEOR Oct 19, 2013 at Hou	inia L S W L E TENNESSEE W State W GIA TECH W	Score         Att.           16-19         53310           40-21         63197           13-20         63470           37-10         58763           31-14         25513           38-20         60320           47-46         33115           37-20         62954	Record: Overa All games 6-2 Conference 0-0 Non-Conference 6-2  Team Statistics FIRST DOWNS Rushing Passing Penalty	Home 4-1 2-1 0-0 0-0 4-1 2-1 BYU 213 100 96 17	0-0
Rushing HILL, Taysom WILLIAMS, Jamaa LASIKE, Paul BROWN, Algernon ALISA, Mike HINE, Adam FALSLEV, JD Team Total Opponents	7-1 21 80 11 6	1 5.9 8 68 105.1 13 5.1 3 44 104.7 12 4.2 1 13 25.2 10 4.2 1 17 20.0 19 3.1 3 8 24.8 19 3.3 0 13 9.9 19 9.0 0 9 1.1 13 -3.3 0 0 -7.2 10 4.7 16 68 258.8 12 3.7 4 65 145.2	RUSHING YARDAGE Rushing Attempts Average Per Rush Average Per Game TDs Rushing PASSING YARDAGE Comp-Att-Int Average Per Pass Average Per Catch Average Per Game TDs Passing TOTAL OFFENSE	2070 440 4.7 258.8 16 2019 146-278-8 7.3 13.8 252.4 12 4089	1162 315 3.7 145.2 4 1899 175-313-8 6.1 10.9 237.4 14 3061
Passing HILL,Taysom OLSEN,Ammon Team Total Opponents	3-0 0.00 0-1-0 6-0 0.00 0-1-0 8 122.01 146-278-8	pct         yds         td         lg         avg/g           52.9         2019         12         60         252.4           0.0         0         0         0         0.0           0.0         0         0         0         0.0           52.5         2019         12         60         252.4           55.9         1899         14         76         237.4	Average Per Play Average Per Game KICK RETURNS: #-Yards PUNT RETURNS: #-Yards INT RETURNS: #-Yards FUMBLES-LOST PENALTIES-Yards	5.7 511.1 22-597 23-239 8-102 13-6 63-522	4.9 382.6 25-609 21-157 8-72 12-7 53-432
Receiving HOFFMAN,Cody FALSLEV,JD MATHEWS,Mitch RIDLEY,Skyler	8-2 22 387 17.6 8-7 21 232 11.0	td lg avg/g 3 53 87.3 1 27 30.1 4 43 48.4 1 28 29.0 3 52 24.5	PUNTS-AVG TIME OF POSSESSION/Ga 3RD-DOWN Conversions 4TH-DOWN Conversions	58-39.3	67-43.6 31:12 51/147 3/14
APO, Ross WILLIAMS, Jamaa THOMPSON, Brett MAHINA, Devin FRIEL, Kanaeaku HENDERSON, Kurt LASIKE, Paul MATHEWS, Marcus	8-0 13 196 15.1 7-7 11 77 7.0 7-2 9 132 14.7 8-1 6 57 9.5 8-4 4 77 19.2 6-1 2 69 34.5 8-5 2 4 2.0	0 15 11.0 0 30 18.9 0 18 7.1 0 24 9.6 0 60 11.5 0 3 0.5	Interceptions r FUA, Alani SORENSEN, Danie BILLS, Craig VAN NOY, Kyle POVEY, Skye HADLEY, Spencer	o. yds avg td lq 2 48 24.0 1 5 2 22 11.0 0 22 1 0 0.0 0 0 1 17 17.0 1 1 1 9 9.0 0 9 1 6 6.0 0	<u>2</u> ) 7
THORNTON, Eric BROWN, Algernon PRITCHARD, Iona Total Opponents	6-0 1 6 6.0 8-0 1 4 4.0 5-0 1 4 4.0 8 146 2019 13.8 1	0 9 1.5 0 6 1.0 0 4 0.5 0 4 0.8 2 60 252.4 4 76 237.4	Punting no ARELLANO,Scott 55 Team HILL,Taysom	3 2 185 41. 2 5 9 7 12 3 49 16.3 31 0 (	2 18 8 3
Field Goals	<b>fg pct.</b> 01-19 20-29 30-3 14-17 82.4 0-0 5-5 7-5	39 40-49 50-99 lg blk	FALSLEV,JD Total	o. yds avg td log 23 239 10.4 1 7 23 239 10.4 1 7 21 157 7.5 0 40	1
Scoring SORENSEN,Justi HILL,Taysom MATHEWS,Mitch WILLIAMS,Jamaa APO,Ross ALISA,Mike	- 14-17   29-29 - 8 4	cv pass dxp saf pts 71 - 0-1 - 48 24 18 18	HINE,Adam LASIKE Paul	o. yds avg td lg 3 415 31.9 0 99 7 157 22.4 0 33 2 25 12.5 0 2 22 597 27.1 0 90 25 609 24.4 1 99	3 1
HOFFMAN, Cody FALSLEV, JD VAN NOY, Kyle LASIKE, Paul FUA, Alani BROWN, Algernon RIDLEY, Skyler Total Opponents	3		All Purpose         g         rus           HILL, Taysom         8         84           WILLIAMS, Jama         7         73           HOFFMAN, Cody         6         0           FALSLEV, JD         8         0           HINE, Adam         7         6           Total         8         2070           Opponents         8         1160	0 0 0 0 0 0 0 0 0 0 0 0 0 0 0 0 0 0 0	0 841 105.1 0 810 115.7 0 524 87.3 0 514 64.2 0 484 69.1 2 5027 628.4
Score by Quarters BYU Cougars Opponents	•	от <b>Total</b> 0 259 0 170	Total Offense HILL, Taysom WILLIAMS, Jamaa LASIKE, Paul BROWN, Algernon ALISA, Mike Total Opponents	48 202 0 38 160 0 32 99 0 718 2070 2019	total avg/g 2860 357.5 733 104.7 202 25.2 160 20.0 99 24.8 4089 511.1 3061 382.6
## Defensive Leaders 41 'UNGA,Uani 34 JORGENSEN,Aust 3 VAN NOY,Kyle 0E DANIEL,Roberts 5 FUA,Alani Total Opponents		Tackles         a         tot         tfl/yds           52         86         5.0-11           25         46         1.0-1           20         46         11.0-43           10         46         1.0-12           21         44         3.0-15           296         649         46-171           316         717         51-214	Sacks no-yds int-yds brup  4.0-29 1-17 6 1.0-12 5 2.0-14 2-48 8 15-106 8-102 51 24-160 8-72 32	qbh   rcv-yds   1   1-12   1	blkd ff kick sa 2

Date	Opponent		Score	Overall	Conference	Time	Attend
Aug 31, 2013	at Virginia	L	16-19	0-1	0-0	3:14	53310
Sep 07, 2013	TEXAS	W	40-21	1-1	0-0	3:27	63197
Sep 21, 2013	UTAH	L	13-20	1-2	0-0	3:26	63470
Sep 27, 2013	MIDDLE TENNESSEE	W	37-10	2-2	0-0	3:13	58763
Oct 04, 2013	at Utah State	W	31-14	3-2	0-0	3:26	25513
Oct 12, 2013	GEORGIA TECH	W	38-20	4-2	0-0	3:20	60320
Oct 19, 2013	at Houston	W	47-46	5-2	0-0	4:07	33115
Oct 25, 2013	BOISE STATE	W	37-20	6-2	0-0	3:25	62954

# 2013 BYU Cougars BYU Cougars Overall Team Statistics (as of Nov 01, 2013) All games

Team Statistics	BYU	OPP
SCORING	259	170
Points Per Game	32.4	21.2
FIRST DOWNS	213	150
Rushing	100	53
Passing	96	84
Penalty	17	13
RUSHING YARDAGE	2070	1162
Yards gained rushing	2328	1342
Yards lost rushing	258	180
Rushing Attempts	440	315
Average Per Rush	4.7	3.7
Average Per Game	258.8	145.2
TDs Rushing	16	4
PASSING YARDAGE	2019	1899
Comp-Att-Int	146-278-8	175-313-8
Average Per Pass	7.3	6.1
Average Per Catch	13.8	10.9
Average Per Game	252.4	237.4
TDs Passing	12	14
TOTAL OFFENSE	4089	3061
Total Plays	718	628
Average Per Play	5.7	4.9
Average Per Game	511.1	382.6
KICK RETURNS: #-Yards	22-597	25-609
PUNT RETURNS: #-Yards	23-239	21-157
INT RETURNS: #-Yards	8-102	8-72
KICK RETURN AVERAGE	27.1	24.4
PUNT RETURN AVERAGE	10.4	7.5
INT RETURN AVERAGE	14.6	9.0
FUMBLES-LOST	13-6	12-7
PENALTIES-Yards	63-522	53-432
Average Per Game	65.2	54.0
PUNTS-Yards	58-2282	67-2924
Average Per Punt	39.3	43.6
Net punt average	33.9	39.8
KICKOFFS-Yards	54-3462	37-2315
Average Per Kick	64.1	62.6
Net kick average	39.9	36.3
TIME OF POSSESSION/Game	28:48	31:12
3RD-DOWN Conversions	50/146	51/147
3rd-Down Pct	34%	35%
4TH-DOWN Conversions	7/12	3/14
4th-Down Pct	58%	
SACKS BY-Yards	15-106	21% 24-160
MISC YARDS	0	0
TOUCHDOWNS SCORED	31	20
FIELD GOALS-ATTEMPTS	14-17	9-13
ON-SIDE KICKS	0-0	0-0
RED-ZONE SCORES	(32-39) 82%	(20-25) 80%
RED-ZONE TOUCHDOWNS	(19-39) 49%	
PAT-ATTEMPTS	(29-29) 100%	(14-25) 56% (19-19) 100%
ATTENDANCE	308704	111938
Games/Avg Per Game	5/61741	3/37313
Neutral Site Games	3/01/41	0/0
Neutral Oile Gailles		0/0

Score by Quarters	1st	2nd	3rd	4th	ОТ	Total
BYU Cougars	72	84	57	46	0	259
Opponents	55	46	28	41	0	170

# 2013 BYU Cougars BYU Cougars Overall Individual Statistics (as of Nov 01, 2013) All games

Rushing	gp-gs	att	gain		net	avg	td	lg		Punt Returns	no.	yds	avg	td	lg
HILL,Taysom	8-8	142	1014	173	841	5.9	8	68		FALSLEV,JD	23	239	10.4	1	71
WILLIAMS,Jamaa	7-7	145	752	19	733	5.1	3	44	104.7	Total	23	239	10.4	1	71
LASIKE,Paul	8-5	48	206	4	202	4.2	1	13	25.2	Opponents	21	157	7.5	0	40
BROWN,Algernon	8-0	38	165	5	160	4.2	1	17	20.0						
ALISA,Mike	4-2	32	102	3	99	3.1	3	8	24.8	Interceptions	no.	yds	avg	td	lg
HINE,Adam	7-1	21	80	11	69	3.3	0	13	9.9	FUA,Alani	2	48	24.0	1	51
FALSLEV,JD	8-2	1	9	0	9	9.0	0	9	1.1	SORENSEN, Danie	2	22	11.0	0	22
Team	6-0	13	0	43	-43	-3.3	0	0	<u>-7.2</u>	BILLS,Craig	1	0	0.0	0	0
Total	8	440	2328	258	2070	4.7	16		258.8	HADLEY,Spencer	1	6	6.0	0	6
Opponents	8	315	1342	180	1162	3.7	4	65	145.2	VAN NOY, Kyle	1	17	17.0	1	17
										POVEY,Skye	1	9	9.0	0	9
Passing	gp-gs		fic com	p-att-i	nt p	ct	yds	td	lg avg/g	Total	8	102		2	51
HILL,Taysom	8-8	122.9		6-276-			019	12	60 252.4	Opponents	8	72	9.0	1	29
OLSEN,Ammon	3-0	0.0		)-1-0		.0	0	0	0.0						
Team	6-0	0.0	00 (	)-1-0	0	.0	0	0	0 0.0	Kick Returns	no.	yds	avg	td	lg
Total	8	122.0		3-278-			019	12	60 252.4	HINE,Adam	13	415	31.9	0	90
Opponents	8	116.5	52 175	5-313-	8 55	.9 1	899	14	76 237.4	LASIKE,Paul	7		22.4	0	33
										FALSLEV,JD	2	25	12.5	0	21
Receiving	gp-gs	no.	yds	avg		lg	avg	<u>/g</u>		Total	22		27.1	0	90
HOFFMAN,Cody	6-6	29	524	18.1	3	53	87			Opponents	25	609	24.4	1	95
FALSLEV,JD	8-2	23	241	10.5		27	30								
MATHEWS,Mitch	8-2	22	387	17.6		43	48			Fumble Returns	no.	yds	avg	td	lg
RIDLEY,Skyler	8-7	21	232	11.0	1	28	29			BILLS,Craig	1	0	0.0	0	0
APO,Ross	8-0	13	196	15.1	3	52	24			'UNGA,Uani	1		12.0	0	12
WILLIAMS,Jamaa	7-7	11	77	7.0	0	15	11			Total	2	12	6.0	0	12
THOMPSON,Brett	7-2	9	132	14.7		30	18			Opponents	0	0	0.0	0	0
MAHINA,Devin	8-1	6	57	9.5	0	18	7	.1							
FRIEL,Kanaeaku	8-4	4	77	19.2	0	24	9	.6							
HENDERSON, Kurt	6-1	2	69	34.5	0	60	11	.5							
LASIKE,Paul	8-5	2	4	2.0	0	3	0	.5							
MATHEWS, Marcus	6-0	1	9	9.0	0	9	1	.5							
THORNTON, Eric	6-0	1	6	6.0	0	6	1	.0							
BROWN, Algernon	8-0	1	4	4.0	0	4	0	.5							
PRITCHARD, Iona	5-0	1	4	4.0	0	4	0	.8							
Total	8	146	2019	13.8		60	252								
Opponents	8	175	1899	10.9	14	76	237	.4							

# 2013 BYU Cougars BYU Cougars Overall Individual Statistics (as of Nov 01, 2013) All games

				PAT				
Scoring	td	fg	kick	rush	rcv pass	dxp	saf	pts
SORENSEN, Justi	-	14-17	29-29	-		-	-	71
HILL,Taysom	8	-	-	-	- 0-1	-	-	48
MATHEWS, Mitch	4	-	-	-		-	-	24
WILLIAMS,Jamaa	3	-	-	-		-	-	18
APO,Ross	3	-	-	-		-	-	18
HOFFMAN,Cody	3	-	-	-		-	-	18
ALISA,Mike	3	-	-	-		-	-	18
FALSLEV,JD	2	-	-	-		-	-	12
VAN NOY,Kyle	1	-	-	-		-	1	8
RIDLEY,Skyler	1	-	-	-		-	-	6
FUA,Alani	1	-	-	-		-	-	6
LASIKE,Paul	1	-	-	0-1		-	-	6
BROWN,Algernon	1	-	-	-		-	-	6
Total	31	14-17	29-29	0-1	- 0-1	-	1	259
Opponents	20	9-13	19-19	-	- 0-1	-	2	170

Total Offense	g	plays	rush	pass	total	avg/g
HILL, Taysom	8	418	841	2019	2860	357.5
WILLIAMS, Jamaa	7	145	733	0	733	104.7
LASIKE,Paul	8	48	202	0	202	25.2
BROWN,Algernon	8	38	160	0	160	20.0
ALISA,Mike	4	32	99	0	99	24.8
HINE,Adam	7	21	69	0	69	9.9
FALSLEV,JD	8	1	9	0	9	1.1
Team	6	14	-43	0	-43	-7.2
Total	8	718	2070	2019	4089	511.1
Opponents	8	628	1162	1899	3061	382.6

Field Goals	τg	pct.	01-19	20-29	30-39	40-49	50-99	ıg	DIK
SORENSEN, Justi	14-17	82.4	0-0	5-5	7-9	2-2	0-1	41	0

FG Sequence	BYU Cougars	Opponents	
Virginia	(36)	(53)	
Texas	(34),(32),(36),(24)	-	
UTAH	34,(32),(31)	(36),(32)	
Middle Tennessee	-	(42)	
Utah State	(27)	47	
Georgia Tech	(23),52	(37),(44),42	
Houston	(41),(20)	(29),45,40	
Boise State	35,(28),(34),(41)	(33),(34)	

Punting	no.	yds	avg	lg	tb	fc	i20	50+	blk
ARELLANO,Scott	53	2185	41.2	59	7	12	18	8	3
Team	3	49	16.3	31	0	0	0	0	0
HILL, Taysom	2	48	24.0	35	1	0	0	0	0
Total	58	2282	39.3	59	8	12	18	8	3
Opponents	67	2924	43.6	64	1	25	24	16	0
Kickoffs	no.	yds	avg	tb	ob	retr	1 I	net	ydln
SORENSEN, Justi	54	3462	64.1	28	1				
Total	54	3462	64.1	28	1	24.4	39	9.9	25
Opponents	37	2315	62.6	15	0	27.	1 36	3.3	28

Numbers in (parentheses) indicate field goal was made.

# 2013 BYU Cougars BYU Cougars Overall Individual Statistics (as of Nov 01, 2013) All games

All Purpose	g	rush	rcv	pr	kr	ir	total	avg/g
HILL, Taysom	8	841	0	0	0	0	841	105.1
WILLIAMS, Jama	7	733	77	0	0	0	810	115.7
HOFFMAN,Cod	6	0	524	0	0	0	524	87.3
FALSLEV,JD	8	9	241	239	25	0	514	64.2
HINE,Adam	7	69	0	0	415	0	484	69.1
MATHEWS, Mitc	8	0	387	0	0	0	387	48.4
LASIKE,Paul	8	202	4	0	157	0	363	45.4
RIDLEY,Skyler	8	0	232	0	0	0	232	29.0
APO,Ross	8	0	196	0	0	0	196	24.5
BROWN, Algerno	8	160	4	0	0	0	164	20.5
THOMPSON,Br	7	0	132	0	0	0	132	18.9
ALISA,Mike	4	99	0	0	0	0	99	24.8
FRIEL,Kanaeak	8	0	77	0	0	0	77	9.6
HENDERSON,K	6	0	69	0	0	0	69	11.5
MAHINA,Devin	8	0	57	0	0	0	57	7.1
FUA,Alani	8	0	0	0	0	48	48	6.0
SORENSEN,Da	8	0	0	0	0	22	22	2.8
VAN NOY, Kyle	8	0	0	0	0	17	17	2.1
POVEY,Skye	8	0	0	0	0	9	9	1.1
MATHEWS,Mar	6	0	9	0	0	0	9	1.5
HADLEY,Spenc	5	0	0	0	0	6	6	1.2
THORNTON, Eri	6	0	6	0	0	0	6	1.0
PRITCHARD, Ion	5	0	4	0	0	0	4	8.0
Team	6	-43	0	0	0	0	-43	-7.2
Total	8	2070	2019	239	597	102	5027	628.4
Opponents	8	1162	1899	157	609	72	3899	487.4

# 2013 BYU Cougars BYU Cougars Overall Defensive Statistics (as of Nov 01, 2013) All games

				Ta	ackles		Sacks	Pass d	efense		Fumbles		blkd	
$\overline{}$	Defensive Leaders	gp-gs	ua	а	tot	tfl/yds	no-yds	int-yds	brup	qbh	rcv-yds	ff	kick	saf
41 '	'UNGA,Uani	8-7	34	52	86	5.0-11			2	1	1-12	2		
34	JORGENSEN,Aust	8-4	21	25	46	1.0-1				1		1		
3 '	VAN NOY,Kyle	8-8	26	20	46	11.0-43	4.0-29	1-17	6	11	1-0			1
0E	DANIEL,Roberts	8-8	36	10	46	1.0-12	1.0-12		5			2		
5 l	FUA,Alani	8-5	23	21	44	3.0-15	2.0-14	2-48	8	2				
9	SORENSEN, Danie	8-8	21	18	39	2.5-8		2-22	9				1	
55 l	MANUMALEUNA,Ea	8-8	18	19	37	4.0-7			1	1				
OC I	HADLEY,Spencer	5-4	16	20	36	2.5-11	1.0-9	1-6	2	1	1-0			
20 l	BILLS,Craig	7-7	21	12	33	1.0-3		1-0	5		1-0	1		
7	POVEY,Skye	8-6	21	11	32			1-9	3					
27 I	MORGAN,Blake	8-1	19	11	30				1		1-0			
44 l	PECK,Remington	8-8	17	10	27	3.0-14	2.0-10		1		2-0			
90 l	KAUFUSI, Bronso	8-8	12	15	27	4.0-13	2.0-9		4	2		1		
45 l	BECK,Tyler	7-3	14	12	26	2.0-3						1		
32 l	HAGUE,Mike	5-2	16	2	18	1.0-15	1.0-15		2					
99	JOHNSON,Marque	8-0	6	10	16									
11 l	LEAVITT,Dallin	8-0	8	6	14									
22	PIKULA, Manoa	8-0	6	6	12	3.0-10	2.0-8		2	1				
43 l	LEUTA-DOUYERE	8-0	5	2	7	1.5-4				1				
25 I	KAUTAI,Teu	2-0	1	3	4	0.5-1								
30	WADSWORTH, Mike	8-0	1	2	3									
11 1	DOMAN,DJ	4-0	1	1	2									
1F I	DAVIS,Michael	5-0	1	1	2									
93 I	DOMAN, Michael	3-0		2	2									
24 l	BROWN, Algernon	8-0	2		2									
	SORENSEN, Justi	8-0	2		2									
33 I	LASIKE,Paul	8-5	1	1	2									
29 I	BADGER, CHRIS	5-0		1	1									
	TALIAULI,Merri	4-0	1		1									
12 l	FALSLEV,JD	8-2	1		1									
	WESLEY,De'Ondr	7-4	1		1									
	HINE,Adam	7-1		1	1									
	O'MARY,Kevin	8-0		1	1									
	WILLIAMS,Jamaa	7-7	1		1									
	NACUA,Kai	5-0		1	1									
	MATHEWS,Mitch	8-2											1	
	Total	8	353	296	649	46-171	15-106	8-102	51	21	7-12	8	2	1
	Opponents	8	401	316	717	51-214	24-160	8-72	32	19	6-0	6	3	2

# 2013 BYU Cougars BYU Cougars Team Game-by-Game (as of Nov 01, 2013) All games

# TEAM STATISTICS

			Rushin	g		Receiving			Pas	sing			Kic	k Ret	urns		Pu	nt Ret	urns		tot	
Date	Opponent	no.	yds	td	lg	no.	yds	td	lg	cmp-att-int	yds	td	lg	no.	yds	td	lg	no.	yds	td	Ig	off
Aug 31	at Virginia	53	187	1	21	13	175	1	52	13-40-1	175	1	52	3	66	0	27	5	34	0	17	362
Sep 07	TEXAS	72	550	4	68	9	129	0	32	9-27-1	129	0	32	2	65	0	41	2	10	0	6	679
Sep 21	UTAH	47	183	1	41	18	260	0	32	18-48-1	260	0	32	5	108	0	25	4	84	0	58	443
Sep 27	MIDDLE TENNESSEE	55	309	4	50	14	177	0	31	14-19-1	177	0	31	4	144	0	90	6	107	1	71	486
Oct 04	at Utah State	50	159	0	44	17	278	3	60	17-32-1	278	3	60	1	21	0	21	1	-1	0	0	437
Oct 12	GEORGIA TECH	42	189	3	34	19	244	1	45	19-27-0	244	1	45	3	85	0	39	2	9	0	10	433
Oct 19	at Houston	71	264	2	16	29	417	4	53	29-44-3	417	4	53	2	67	0	47	3	-4	0	3	681
Oct 25	BOISE STATE	50	229	1	20	27	339	3	40	27-41-0	339	3	40	2	41	0	21	0	0	0	0	568
BYU Cou	gars	440	2070	16	68	146	2019	12	60	146-278-8	2019	12	60	22	597	0	90	23	239	1	71	4089
		315	1162	4	65	175	1899	14	76	175-313-8	1899	14	76	25	609	1	95	21	157	0	40	3061

Games played: 8 Avg per rush: 4.7 Avg per catch: 13.8 Pass efficiency: 122.01 Kick ret avg: 27.1 Punt ret avg: 10.4 All purpose avg/game: 628.4 Total offense avg/gm: 511.1

			Tackles S				Fum	ble	Pass I	Defense	•	Blkd	PAT A	ttempt	s		
Date	Opponent	ua	а	total	tfl-yds	no-yds	ff	fr-yds	int-yds	qbh	brup	kick	kick	rush	rcv	saf	pts
Aug 31	at Virginia	42	48	90	7.0-14	0.0-0	2	1-0	1-0	3	5	0	1-1	0	0	0	16
Sep 07	TEXAS	43	34	77	8.0-34	4.0-26	0	0-0	0-0	6	8	0	4-4	0	0	0	40
Sep 21	UTAH	41	34	75	6.0-19	1.0-7	0	0-0	0-0	2	4	0	1-1	0	0	0	13
Sep 27	MIDDLE TENNESSEE	49	22	71	3.0-10	1.0-7	1	0-0	1-0	2	6	0	5-5	0	0	1	37
Oct 04	at Utah State	32	56	88	2.0-6	0.0-0	1	2-12	1-17	3	12	1	4-4	0	0	0	31
Oct 12	GEORGIA TECH	48	26	74	8.0-39	4.0-29	1	1-0	1-51	3	3	0	5-5	0	0	0	38
Oct 19	at Houston	42	36	78	7.0-42	3.0-35	0	0-0	3-25	1	4	1	5-5	0	0	0	47
Oct 25	BOISE STATE	56	40	96	5.0-7	2.0-2	3	3-0	1-9	1	9	0	4-4	0	0	0	37
BYU Co	ugars	353	296	649	46.0-171	15.0-106	8	7-12	8-102	21	51	2	29-29	0	0	1	259
	-	401	316	717	51.0-214	24.0-160	6	6-0	8-72	19	32	3	19-19	0	ol	2	170

					Pun	iting					Field	Goals			Ki	ckoffs		
Date	Opponent	no.	yds	avg	long	blkd	tb	fc	50+	i20	md-att	long	blkd	no.	yds	avg	tb	ob
Aug 31	at Virginia	11	403	36.6	48	1	1	6	0	4	1-1	36	0	5	304	60.8	0	0
Sep 07	TEXAS	5	207	41.4	58	0	1	0	1	1	4-4	36	0	9	583	64.8	5	1
Sep 21	UTAH	8	345	43.1	59	0	1	1	2	2	2-3	32	0	4	256	64.0	2	0
Sep 27	MIDDLE TENNESSEE	5	154	30.8	42	0	1	0	0	1	0-0	0	0	6	362	60.3	2	0
Oct 04	at Utah State	9	384	42.7	56	1	1	2	2	3	1-1	27	0	6	390	65.0	3	0
Oct 12	GEORGIA TECH	6	209	34.8	57	1	1	0	1	1	1-2	23	0	7	470	67.1	7	0
Oct 19	at Houston	7	300	42.9	59	0	0	2	2	3	2-2	41	0	9	579	64.3	3	0
Oct 25	BOISE STATE	7	280	40.0	47	0	2	1	0	3	3-4	41	0	8	518	64.8	6	0
BYU Co	ugars	58	2282	39.3	59	3	8	12	8	18	14-17	41	0	54	3462	64.1	28	1
		67	2924	43.6	64	0	1	25	16	24	9-13	53	2	37	2315	62.6	15	0

# 2013 BYU Cougars BYU Cougars Opponent Game-by-Game (as of Nov 01, 2013) All games

# **OPPONENT STATISTICS**

			Rushin	g		Receiving				Pas	sing		- 1	Kid	k Ret	urns		Pu	nt Ret	urns		tot
Date	Opponent	no.	yds	td	lg	no.	yds	td	lg	cmp-att-int	yds	td	lg	no.	yds	td	lg	no.	yds	td	Ig	off
Aug 31	at Virginia	42	109	1	13	18	114	1	20	18-32-1	114	1	20	5	95	0	25	4	63	0	35	223
Sep 07	TEXAS	39	132	1	37	24	313	2	57	24-44-0	313	2	57	3	49	0	17	2	28	0	23	445
Sep 21	UTAH	33	129	0	65	24	273	2	74	24-35-0	273	2	74	2	39	0	25	2	6	0	5	402
Sep 27	MIDDLE TENNESSEE	41	107	0	11	16	105	- 1	17	16-34-1	105	- 1	17	4	107	0	50	1	-6	0	0	212
Oct 04	at Utah State	35	186	0	39	22	211	2	30	22-51-1	211	2	30	3	57	0	23	4	3	0	6	397
Oct 12	GEORGIA TECH	52	237	- 1	55	11	163	- 1	49	11-24-1	163	1	49	0	0	0	0	1	8	0	8	400
Oct 19	at Houston	29	48	0	14	31	435	4	76	31-47-3	435	4	76	6	209	1	95	3	9	0	14	483
Oct 25	BOISE STATE	44	214	- 1	61	29	285	- 1	47	29-46-1	285	1	47	2	53	0	39	4	46	0	40	499
Opponent	S	315	1162	4	65	175	1899	14	76	175-313-8	1899	14	76	25	609	1	95	21	157	0	40	3061
		440	2070	16	68	146	2019	12	60	146-278-8	2019	12	60	22	597	0	90	23	239	1	71	4089

Games played: 8 Avg per rush: 3.7 Avg per catch: 10.9 Pass efficiency: 116.52 Kick ret avg: 24.4 Punt ret avg: 7.5 All purpose avg/game: 487.4 Total offense avg/gm: 382.6

			Tackles				Fum	ble	Pass I	Defense	•	Blkd	PAT A	Attempt	s		
Date	Opponent	ua	а	total	tfl-yds	no-yds	ff	fr-yds	int-yds	qbh	brup	kick	kick	rush	rcv	saf	pts
Aug 31	at Virginia	38	54	92	6.0-21	3.0-15	1	0-0	1-33	0	11	1	2-2	0	0	1	19
Sep 07	TEXAS	52	46	98	2.0-3	0.0-0	0	1-0	1-0	3	1	0	3-3	0	0	0	21
Sep 21	UTAH	57	24	81	8.0-35	5.0-28	0	0-0	1-0	0	8	0	2-2	0	0	0	20
Sep 27	MIDDLE TENNESSEE	55	18	73	2.0-14	1.0-10	3	4-0	1-10	1	1	0	1-1	0	0	0	10
Oct 04	at Utah State	28	72	100	8.0-28	2.0-16	1	1-0	1-0	6	3	1	2-2	0	0	0	14
Oct 12	GEORGIA TECH	45	22	67	8.0-30	3.0-21	1	0-0	0-0	0	3	1	2-2	0	0	0	20
Oct 19	at Houston	75	42	117	10.0-69	8.0-66	0	0-0	3-29	5	2	0	5-5	0	0	1	46
Oct 25	BOISE STATE	51	38	89	7.0-14	2.0-4	0	0-0	0-0	4	3	0	2-2	0	0	0	20
Oppone	ents	401	316	717	51.0-214	24.0-160	6	6-0	8-72	19	32	3	19-19	0	0	2	170
		353	296	649	46.0-171	15.0-106	8	7-12	8-102	21	51	2	29-29	0	0	1	259

					Pun	iting					Field	Goals			Ki	ckoffs		
Date	Opponent	no.	yds	avg	long	blkd	tb	fc	50+	i20	md-att	long	blkd	no.	yds	avg	tb	ob
Aug 31	at Virginia	13	537	41.3	50	0	1	4	1	4	1-1	53	0	3	187	62.3	0	0
Sep 07	TEXAS	8	350	43.8	61	0	0	6	2	4	0-0	0	0	4	260	65.0	2	0
Sep 21	UTAH	11	486	44.2	61	0	0	3	3	3	2-2	36	0	5	322	64.4	0	0
Sep 27	MIDDLE TENNESSEE	9	356	39.6	58	0	0	1	1	2	1-1	42	0	4	208	52.0	0	0
Oct 04	at Utah State	10	430	43.0	64	0	0	6	2	5	0-1	0	1	3	195	65.0	2	0
Oct 12	GEORGIA TECH	5	225	45.0	57	0	0	1	2	0	2-3	44	0	5	320	64.0	2	0
Oct 19	at Houston	8	383	47.9	61	0	0	2	3	4	1-3	29	1	8	505	63.1	6	0
Oct 25	BOISE STATE	3	157	52.3	62	0	0	2	2	2	2-2	34	0	5	318	63.6	3	0
Oppone	nts	67	2924	43.6	64	0	1	25	16	24	9-13	53	2	37	2315	62.6	15	0
		58	2282	39.3	59	3	8	12	8	18	14-17	41	0	54	3462	64.1	28	1

# INDIVIDUAL GAME HIGHS

Rushes	34	HILL, Taysom at Houston (Oct 19, 2013)
Yards Rushing	259	HILL, Taysom vs Texas (Sep 07, 2013)
TD Rushes	3	HILL, Taysom vs Texas (Sep 07, 2013)
Long Rush	68	HILL, Taysom vs Texas (Sep 07, 2013)
Pass attempts	48	HILL, Taysom vs UTAH (Sep 21, 2013)
Pass completions	29	HILL, Taysom at Houston (Oct 19, 2013)
Yards Passing	417	HILL, Taysom at Houston (Oct 19, 2013)
TD Passes	4	HILL, Taysom at Houston (Oct 19, 2013)
Long Pass	60	HILL, Taysom at Utah State (Oct 04, 2013)
Receptions	8	HOFFMAN, Cody vs UTAH (Sep 21, 2013)
	8	RIDLEY, Skyler at Houston (Oct 19, 2013)
Yards Receiving	156	HOFFMAN, Cody at Houston (Oct 19, 2013)
TD Receptions	3	MATHEWS, Mitch at Utah State (Oct 04, 2013)
Long Reception	60	HENDERSON, Kurt at Utah State (Oct 04, 2013)
Field Goals	4	SORENSEN,Justi vs Texas (Sep 07, 2013)
Long Field Goal	41	SORENSEN, Justi at Houston (Oct 19, 2013)
	41	SORENSEN, Justi vs Boise State (Oct 25, 2013)
Punts	9	ARELLANO, Scott at Virginia (Aug 31, 2013)
Punting Avg	44.1	ARELLANO, Scott at Utah State (Oct 04, 2013)
Long Punt	59	ARELLANO, Scott vs UTAH (Sep 21, 2013)
	59	ARELLANO, Scott at Houston (Oct 19, 2013)
Punts inside 20	4	ARELLANO, Scott at Virginia (Aug 31, 2013)
Long Punt Return	71	FALSLEV,JD vs Middle Tennessee (Sep 27, 2013)
Long Kickoff Return	90	HINE, Adam vs Middle Tennessee (Sep 27, 2013)
Tackles	17	'UNGA,Uani at Utah State (Oct 04, 2013)
	17	'UNGA,Uani vs Boise State (Oct 25, 2013)
Sacks	3.0	VAN NOY,Kyle vs Georgia Tech (Oct 12, 2013)
Tackles For Loss	3.0	VAN NOY,Kyle vs Georgia Tech (Oct 12, 2013)
Interceptions	1	BILLS,Craig at Virginia (Aug 31, 2013)
	1	SORENSEN, Danie vs Middle Tennessee (Sep 27, 2013)
	1	VAN NOY, Kyle at Utah State (Oct 04, 2013)
	1	FUA,Alani vs Georgia Tech (Oct 12, 2013)
	1	HADLEY,Spencer at Houston (Oct 19, 2013)
	1	FUA,Alani at Houston (Oct 19, 2013)
	1	SORENSEN, Danie at Houston (Oct 19, 2013)
	1	POVEY, Skye vs Boise State (Oct 25, 2013)

# **TEAM GAME HIGHS**

Rushes	72	vs Texas (Sep 07, 2013)
Yards Rushing	550	vs Texas (Sep 07, 2013)
Yards Per Rush	7.6	vs Texas (Sep 07, 2013)
TD Rushes	4	vs Texas (Sep 07, 2013)
	4	vs Middle Tennessee (Sep 27, 2013)
Pass attempts	48	vs UTAH (Sep 21, 2013)
Pass completions	29	at Houston (Oct 19, 2013)
Yards Passing	417	at Houston (Oct 19, 2013)
Yards Per Pass	9.5	at Houston (Oct 19, 2013)
TD Passes	4	at Houston (Oct 19, 2013)
Total Plays	115	at Houston (Oct 19, 2013)
Total Offense	681	at Houston (Oct 19, 2013)
Yards Per Play	6.9	vs Texas (Sep 07, 2013)
Points	47	at Houston (Oct 19, 2013)
Sacks By	4	vs Texas (Sep 07, 2013)
	4	vs Georgia Tech (Oct 12, 2013)
First Downs	41	at Houston (Oct 19, 2013)
Penalties	14	at Houston (Oct 19, 2013)
Penalty Yards	125	at Houston (Oct 19, 2013)
Turnovers	5	vs Middle Tennessee (Sep 27, 2013)
Interceptions By	3	at Houston (Oct 19, 2013)
Punts	11	at Virginia (Aug 31, 2013)
Punting Avg	43.1	vs UTAH (Sep 21, 2013)
Long Punt	59	vs UTAH (Sep 21, 2013)
	59	at Houston (Oct 19, 2013)
Punts inside 20	4	at Virginia (Aug 31, 2013)
Long Punt Return	71	vs Middle Tennessee (Sep 27, 2013)

# **OPPONENT INDIVIDUAL GAME HIGHS**

Rushes	23	AJAYI, Jay, vs Boise State (Oct 25, 2013)
Yards Rushing	151	AJAYI, Jay, vs Boise State (Oct 25, 2013)
TD Rushes	1	Parks, K, at Virginia (Aug 31, 2013)
	1	Bergeron, Joe, vs Texas (Sep 07, 2013)
	1	Lee, V., vs Georgia Tech (Oct 12, 2013)
	1	HEDRICK, Grant, vs Boise State (Oct 25, 2013)
Long Rush	65	Poole, James, vs UTAH (Sep 21, 2013)
Pass attempts	45	O'KORN, John, at Houston (Oct 19, 2013)
Pass completions	29	O'KORN, John, at Houston (Oct 19, 2013)
Yards Passing	363	O'KORN, John, at Houston (Oct 19, 2013)
TD Passes	3	O'KORN, John, at Houston (Oct 19, 2013)
Long Pass	76	O'KORN, John, at Houston (Oct 19, 2013)
Receptions	11	GREENBERRY, D., at Houston (Oct 19, 2013)
Yards Receiving	186	SPENCER, Daniel, at Houston (Oct 19, 2013)
TD Receptions	2	Davis, Mike, vs Texas (Sep 07, 2013)
	2	GREENBERRY, D., at Houston (Oct 19, 2013)
Long Reception	76	SPENCER, Daniel, at Houston (Oct 19, 2013)
Field Goals	2	Phillips, Andy, vs UTAH (Sep 21, 2013)
	2	Butker, H., vs Georgia Tech (Oct 12, 2013)
	2	GOODALE, Dan, vs Boise State (Oct 25, 2013)
Long Field Goal	53	Frye, I, at Virginia (Aug 31, 2013)
Punts	13	Vozenilek, A, at Virginia (Aug 31, 2013)
Punting Avg	62.0	WALE, Sean, vs Boise State (Oct 25, 2013)
Long Punt	64	BENTRUDE, Jaron, at Utah State (Oct 04, 2013)
Punts inside 20	5	BENTRUDE, Jaron, at Utah State (Oct 04, 2013)
Long Punt Return	40	WILLIAMS-RHODES, vs Boise State (Oct 25, 2013)
Long Kickoff Return	95	AYERS, Demarcus, at Houston (Oct 19, 2013)
Tackles	16	OLIPHANT, Efrem, at Houston (Oct 19, 2013)
Sacks	3.0	MATHEWS, D., at Houston (Oct 19, 2013)
Tackles For Loss	4.0	Gotsis, A., vs Georgia Tech (Oct 12, 2013)
	4.0	MATHEWS, D., at Houston (Oct 19, 2013)
Interceptions	2	BATES, Thomas, at Houston (Oct 19, 2013)

# **OPPONENT TEAM GAME HIGHS**

Rushes	52	vs Georgia Tech (Oct 12, 2013)
Yards Rushing	237	vs Georgia Tech (Oct 12, 2013)
Yards Per Rush	5.3	at Utah State (Oct 04, 2013)
TD Rushes	1	at Virginia (Aug 31, 2013)
	1	vs Texas (Sep 07, 2013)
	1	vs Georgia Tech (Oct 12, 2013)
	1	vs Boise State (Oct 25, 2013)
Pass attempts	51	at Utah State (Oct 04, 2013)
Pass completions	31	at Houston (Oct 19, 2013)
Yards Passing	435	at Houston (Oct 19, 2013)
Yards Per Pass	9.3	at Houston (Oct 19, 2013)
TD Passes	4	at Houston (Oct 19, 2013)
Total Plays	90	vs Boise State (Oct 25, 2013)
Total Offense	499	vs Boise State (Oct 25, 2013)
Yards Per Play	6.4	at Houston (Oct 19, 2013)
Points	46	at Houston (Oct 19, 2013)
Sacks By	8	at Houston (Oct 19, 2013)
First Downs	23	vs Texas (Sep 07, 2013)
	23	at Houston (Oct 19, 2013)
	23	vs Boise State (Oct 25, 2013)
Penalties	10	vs Georgia Tech (Oct 12, 2013)
	10	at Houston (Oct 19, 2013)
Penalty Yards	88	at Houston (Oct 19, 2013)
Turnovers	4	vs Boise State (Oct 25, 2013)
Interceptions By	3	at Houston (Oct 19, 2013)
Punts	13	at Virginia (Aug 31, 2013)
Punting Avg	52.3	vs Boise State (Oct 25, 2013)
Long Punt	64	at Utah State (Oct 04, 2013)
Punts inside 20	5	at Utah State (Oct 04, 2013)
Long Punt Return	40	vs Boise State (Oct 25, 2013)

# 2013 BYU Cougars BYU Cougars Red-Zone Results (as of Nov 01, 2013) All games

# **BYU Cougars Inside Opponent Red-Zone**

				Times	Times	Total		Rush	Pass	FGs	Failed to score inside RZ						
Date	Opponent		Score	In RZ	Scored	Pts	TDs	TDs	TDs	Made	FGA	Down	Int	Fumb	Half	Game	
Aug 31, 2013	at Virginia	L	16-19	3	3	16	2	1	1	1	0	0	0	0	0	0	
Sep 07, 2013	TEXAS	W	40-21	6	6	26	2	2	0	4	0	0	0	0	0	0	
Sep 21, 2013	UTAH	L	13-20	5	3	13	1	1	0	2	1	1	0	0	0	0	
Sep 27, 2013	MIDDLE TENNESSEE	W	37-10	5	3	21	3	3	0	0	0	0	0	2	0	0	
Oct 04, 2013	at Utah State	W	31-14	3	2	10	1	0	1	1	0	0	1	0	0	0	
Oct 12, 2013	GEORGIA TECH	W	38-20	4	4	24	3	3	0	1	0	0	0	0	0	0	
Oct 19, 2013	at Houston	W	47-46	8	7	40	5	2	3	2	0	0	1	0	0	0	
Oct 25, 2013	BOISE STATE	W	37-20	5	4	20	2	1	1	2	1	0	0	0	0	0	
	Totals			39	32	170	19	13	6	13	2	1	2	2	0	0	
	32 of 39 (82.1%)																

# Opponents Inside BYU Cougars Red-Zone

				Times	Times	Total		Rush	Pass	FGs		Failed	to sco	re inside	: RZ	
Date	Opponent		Score	In RZ	Scored	Pts	TDs	TDs	TDs	Made	FGA	Down	Int	Fumb	Half	Game
Aug 31, 2013	at Virginia	L	16-19	2	2	14	2	1	1	0	0	0	0	0	0	0
Sep 07, 2013	TEXAS	W	40-21	1	1	7	1	1	0	0	0	0	0	0	0	0
Sep 21, 2013	UTAH	L	13-20	4	4	20	2	0	2	2	0	0	0	0	0	0
Sep 27, 2013	MIDDLE TENNESSEE	W	37-10	3	1	7	1	0	1	0	0	1	1	0	0	0
Oct 04, 2013	at Utah State	W	31-14	2	2	14	2	0	2	0	0	0	0	0	0	0
Oct 12, 2013	GEORGIA TECH	W	38-20	4	3	17	2	1	1	1	1	0	0	0	0	0
Oct 19, 2013	at Houston	W	47-46	4	3	16	2	0	2	1	1	0	0	0	0	0
Oct 25, 2013	BOISE STATE	W	37-20	5	4	20	2	1	1	2	0	1	0	0	0	0
	Totals			25	20	115	14	4	10	6	2	2	1	0	0	0
	20 of 25 (80.0%)															

# 2013 BYU Cougars BYU Cougars By-Quarter Statistics (as of Nov 01, 2013) All games

# **3rd-Down Conversions**

Date	Opponent		Score	Overa	all	1st G	tr	2nd C	Qtr	3rd Q	tr	4th Q	tr	Overtin	1e
Aug 31, 2013	at Virginia	L	16-19	7-23	30.4	3-6	50.0	1-4	25.0	1-6	16.7	2-7	28.6		
Sep 07, 2013	TEXAS	W	40-21	10-21	47.6	3-7	42.9	4-7	57.1	2-4	50.0	1-3	33.3		
Sep 21, 2013	UTAH	L	13-20	5-21	23.8	1-5	20.0	1-4	25.0	2-6	33.3	1-6	16.7		
Sep 27, 2013	MIDDLE TENNESSEE	W	37-10	7-13	53.8	1-2	50.0	2-3	66.7	4-7	57.1	0-1	0.0		
Oct 04, 2013	at Utah State	W	31-14	4-18	22.2	0-4	0.0	2-5	40.0	2-4	50.0	0-5	0.0		
Oct 12, 2013	GEORGIA TECH	W	38-20	3-10	30.0	0-1	0.0	2-3	66.7	0-4	0.0	1-2	50.0		
Oct 19, 2013	at Houston	W	47-46	7-21	33.3	1-4	25.0	1-5	20.0	2-6	33.3	3-6	50.0		
Oct 25, 2013	BOISE STATE	W	37-20	7-19	36.8	3-6	50.0	1-2	50.0	2-6	33.3	1-5	20.0		
	BYU Cougars			50-146	34.2	12-35	34.3	14-33	42.4	15-43	34.9	9-35	25.7	0-0	0.0
	Opponents			51-147	34.7	17-41	41.5	15-38	39.5	8-34	23.5	11-34	32.4	0-0	0.0

# 4th-Down Conversions

Date	Opponent		Score	Over	all	1st (	Qtr	2nd	Qtr	3rd	Qtr	4th C	(tr	Overtin	ne
Aug 31, 2013	at Virginia	L	16-19	1-2	50.0	0-0	0.0	0-0	0.0	0-0	0.0	1-2	50.0		
Sep 07, 2013	TEXAS	W	40-21	1-1	100.0	0-0	0.0	1-1	100.0	0-0	0.0	0-0	0.0		
Sep 21, 2013	UTAH	L	13-20	1-4	25.0	0-0	0.0	0-0	0.0	1-1	100.0	0-3	0.0		
Sep 27, 2013	MIDDLE TENNESSEE	W	37-10	1-1	100.0	0-0	0.0	0-0	0.0	1-1	100.0	0-0	0.0		
Oct 04, 2013	at Utah State	W	31-14	1-1	100.0	1-1	100.0	0-0	0.0	0-0	0.0	0-0	0.0		
Oct 12, 2013	GEORGIA TECH	W	38-20	0-0	0.0	0-0	0.0	0-0	0.0	0-0	0.0	0-0	0.0		
Oct 19, 2013	at Houston	W	47-46	1-2	50.0	1-1	100.0	0-0	0.0	0-1	0.0	0-0	0.0		
Oct 25, 2013	BOISE STATE	W	37-20	1-1	100.0	1-1	100.0	0-0	0.0	0-0	0.0	0-0	0.0		
`	BYU Cougars			7-12	58.3	3-3	100.0	1-1	100.0	2-3	66.7	1-5	20.0	0-0	0.0
	Opponents			3-14	21.4	1-2	50.0	1-2	50.0	1-4	25.0	0-6	0.0	0-0	0.0

# Time of Possession

Date	Opponent		Score	Overall	1st Qtr	2nd Qtr	3rd Qtr	4th Qtr	Overtime
Aug 31, 2013	at Virginia	L	16-19	25:51	5:17	4:43	6:48	9:03	
Sep 07, 2013	TEXAS	W	40-21	31:01	7:16	9:13	7:01	7:31	
Sep 21, 2013	UTAH	L	13-20	28:04	6:04	6:29	8:51	6:40	
Sep 27, 2013	MIDDLE TENNESSEE	W	37-10	26:12	3:15	6:57	8:42	7:18	
Oct 04, 2013	at Utah State	W	31-14	29:28	6:45	7:14	7:47	7:42	
Oct 12, 2013	GEORGIA TECH	W	38-20	23:17	4:48	8:12	4:31	5:46	
Oct 19, 2013	at Houston	W	47-46	33:57	9:27	7:52	7:54	8:44	
Oct 25, 2013	BOISE STATE	W	37-20	32:35	10:31	5:54	8:37	7:33	
	BYU Cougars		Total	230:25	53:23	56:34	60:11	60:17	0:00
			Avg.	28:48	6:40	7:04	7:31	7:32	0:00
	Opponents		Total	249:35	66:37	63:26	59:49	59:43	0:00
			Avg.	31:11	8:19	7:55	7:28	7:27	0:00

##	PLAYER	GP-GS	UVA	TEXAS	UTAH	MT	USU	GT	HOU	BSU
41	'UNGA,Uani	8/7	START	XXX	START	START	START	START	START	START
42	ALISA,Mike	4/2	XXX	START	XXX	START				
70	ALLETTO, Terran	5/5	START	START	START	START	START			
1	APO,Ross	8/-	XXX							
26	ARELLANO,Scott	8/-	XXX							
29	BADGER, CHRIS	5/-				XXX	XXX	XXX	XXX	XXX
45	BECK,Tyler	7/3	XXX	XXX	START	START		XXX	XXX	START
20	BILLS, Craig	7/7	START	START	START	START	START	START		START
24	BROWN,Algernon	8/-	XXX							
2G	CARTER, Nate	2/-		XXX			XXX			
53	COX,Tanner	2/-				XXX	XXX			
52	CRICHTON,Tui	3/-	XXX	XXX		XXX				
0E	DANIEL, Roberts	8/8	START							
1F	DAVIS, Michael	5/-	XXX	XXX			XXX	XXX	XXX	
11	DOMAN,DJ	4/-		XXX	XXX	XXX	XXX			
93	DOMAN, Michael	3/-				XXX	XXX	XXX		
12	FALSLEV,JD	8/2	XXX	XXX	XXX	XXX	XXX	START	START	XXX
82	FRIEL,Kanaeaku	8/4	XXX	START	XXX	XXX	START	XXX	START	START
5	FUA,Alani	8/5	XXX	START	START	START	START	START	XXX	XXX
50	FUSI,Edward	5/3		XXX			XXX	START	START	START
0C	HADLEY,Spencer	5/4	START	START				XXX	START	START
32	HAGUE,Mike	5/2			XXX	START		XXX	XXX	START
13	HENDERSON,Kurt	6/1	XXX	XXX		START	XXX	XXX		XXX
4	HILL, Taysom	8/8	START							
28	HINE,Adam	7/1	XXX	XXX	XXX	START		XXX	XXX	XXX
2	HOFFMAN,Cody	6/6		START	START		START	START	START	START
88	HOLT, Austin	8/-	XXX							
89	HOUK, Terenn	5/-	XXX	XXX		XXX	XXX			XXX
67	JOHNSON, Kyle	8/3	XXX	XXX	XXX	START	START	XXX	XXX	START
99	JOHNSON, Marque	8/-	XXX							
34	JORGENSEN, Aust	8/4	XXX	START	XXX	XXX	START	START	START	XXX
73	KAFU,Solomone	8/6	START	XXX	XXX	START	START	START	START	START
90	KAUFUSI,Bronso	8/8	START							
25	KAUTAI, Teu	2/-				XXX	XXX			
5F	KEARSLEY,Brayd	7/1		XXX	XXX	XXX	XXX	START	XXX	XXX
33	LASIKE,Paul	8/5	START	XXX	START	START	START	XXX	XXX	START
61	LAWLOR, Quinn	4/-					XXX	XXX	XXX	XXX
11	LEAVITT, Dallin	8/-	XXX							
43	LEUTA-DOUYERE	8/-	XXX							
84	MAHINA, Devin	8/1	XXX	XXX	START	XXX	XXX	XXX	XXX	XXX
55	MANUMALEUNA,Ea	8/8	START							
80	MATHEWS, Marcus	6/-	XXX		XXX	XXX	XXX	XXX		XXX
10	MATHEWS, Mitch	8/2	START	XXX	XXX	XXX	XXX	XXX	XXX	START
72	MATHEWS, Ryker	7/4	START	START	START		XXX	XXX	START	XXX
27	MORGAN,Blake	8/1	XXX	XXX	XXX	XXX	XXX	XXX	START	XXX
23	NACUA,Kai	5/-	XXX			XXX	XXX	XXX	XXX	
96	O'MARY,Kevin	8/-	XXX							

0D PEARS 44 PECK, 22 PIKUL	I,Ammon GON,Colby Remington A,Manoa ( Skye	3/- 3/- 8/8 8/-	  START			XXX	XXX	XXX		
44 PECK, 22 PIKUL	Remington A,Manoa	8/8							•••	***
22 PIKULA	A,Manoa		START			XXX	XXX		XXX	
-	,	8/-		START						
	/ Skve	O/	XXX	XXX	XXX	XXX	XXX	XXX	XXX	XXX
7 POVE	ORYC	8/6	START	START	START	XXX	START	START	START	XXX
39 PRITC	HARD,Iona	5/-			XXX	XXX	XXX		XXX	XXX
36 REILLY	/,Drew	3/-			XXX	XXX	XXX			
17 RIDLE	Y,Skyler	8/7	START	START	START	START	START	START	START	XXX
9 SORE	NSEN,Danie	8/8	START	START	START	START	START	START	START	START
37 SORE	NSEN,Justi	8/-	XXX	XXX	XXX	XXX	XXX	XXX	XXX	XXX
	GHAM,Broc	6/3	START	START	START		XXX		XXX	XXX
95 TAELE	, Logan	5/-	XXX	XXX	XXX				XXX	XXX
54 TALIAU	JLI,Merri	4/-				XXX	XXX	XXX		XXX
31 TAUTU	J,Sae	6/-	XXX	XXX	XXX	XXX	XXX	XXX		
19 THOMI	PSON,Brett	7/2	START	XXX	XXX	XXX	XXX	START	XXX	
6 THORN	NTON,Eric	6/-	XXX	XXX	XXX	XXX	XXX	XXX		
79 VAITAI	,Manaaki	7/2	XXX	START	START	XXX	XXX	XXX	XXX	
3 VAN N	OY,Kyle	8/8	START	START	START	START	START	START	START	START
30 WADS	WORTH,Mike	8/-	XXX	XXX	XXX	XXX	XXX	XXX	XXX	XXX
57 WESLE	EY,De'Ondr	7/4	XXX	XXX	XXX	START		START	START	START
75 WILCO	X,Brad	8/1	XXX	XXX	XXX	XXX	START	XXX	XXX	XXX
21 WILLIA	MS,Jamaa	7/7	START	START	START		START	START	START	START
18 WILSO	N,Richard	8/-	XXX	XXX	XXX	XXX	XXX	XXX	XXX	XXX
77 YECK,	Michael	8/8	START	START	START	START	START	START	START	START

# 2013 BYU Cougars BYU Cougars Total Tackles Game-by-Game (as of Nov 01, 2013) All games

Total Tackles	UA-A	Total	UVA	TEXAS	UTAH	MT	USU	GT	HOU	BSU
'UNGA,Uani	34-52	86	3-7	2-6	3-4	3-1	5-12	5-5	7-6	6-11
DANIEL, Roberts	36-10	46	4-2	3-1	4-0	3-0	7-3	4-1	5-1	6-2
JORGENSEN, Aust	21-25	46	1-2	3-2	1-2	4-5	2-4	6-5	2-3	2-2
VAN NOY,Kyle	26-20	46	3-1	3-5	5-5	5-1	2-3	5-1	2-3	1-1
FUA,Alani	23-21	44	2-6	6-2	2-2	0-2	2-1	2-0	3-2	6-6
SORENSEN, Danie	21-18	39	3-2	3-4	4-3	1-0	3-5	3-0	2-4	2-0
MANUMALEUNA,Ea	18-19	37	6-4	1-2	2-4	4-2	0-3	1-2	1-1	3-1
HADLEY,Spencer	16-20	36	3-4	2-3	DNP	DNP	DNP	1-3	3-5	7-5
BILLS,Craig	21-12	33	3-3	2-1	4-1	6-1	2-3	-	DNP	4-3
POVEY,Skye	21-11	32	2-1	6-2	-	2-1	4-3	2-0	4-1	1-3
MORGAN,Blake	19-11	30	2-2	3-0	-	4-1	0-3	8-2	2-3	-
KAUFUSI,Bronso	12-15	27	1-2	2-1	0-2	2-2	0-2	4-3	2-1	1-2
PECK,Remington	17-10	27	3-2	3-0	4-3	1-1	0-1	4-2	2-1	-
BECK,Tyler	14-12	26	-	1-2	4-6	2-1	DNP	1-0	1-1	5-2
HAGUE,Mike	16-2	18	DNP	DNP	6-0	2-0	DNP	-	4-1	4-1
JOHNSON,Marque	6-10	16	0-2	0-1	1-1	3-2	0-2	1-1	0-1	1-0
LEAVITT, Dallin	8-6	14	3-3	1-2	-	-	2-1	-	-	2-0
PIKULA, Manoa	6-6	12	-	2-0	-	2-1	0-3	-	0-1	2-1
LEUTA-DOUYERE	5-2	7	1-1	-	-	2-0	1-1	-	1-0	-
KAUTAI,Teu	1-3	4	DNP	DNP	DNP	1-0	0-3	DNP	DNP	DNP
WADSWORTH,Mike	1-2	3	0-2	-	-	-	1-0	-	-	-
LASIKE,Paul	1-1	2	1-0	-	-	-	-	-	0-1	-
BROWN, Algernon	2-0	2	-	-	-	-	-	-	1-0	1-0
DAVIS, Michael	1-1	2	-	-	DNP	DNP	1-0	0-1	-	DNP
SORENSEN, Justi	2-0	2	-	-	-	1-0	-	-	-	1-0
DOMAN,DJ ´	1-1	2	DNP	-	1-1	-	-	DNP	DNP	DNP
DOMAN, Michael	0-2	2	DNP	DNP	DNP	0-1	0-1	-	DNP	DNP
NACUA,Kai	0-1	1	-	DNP	DNP	-	0-1	-	-	DNP
WILLIAMS,Jamaa	1-0	1	1-0	-	-	DNP	-	-	-	-
O'MARY,Kevin	0-1	1	0-1	-	-	-	-	-	-	-
WESLEY, De'Ondr	1-0	1	-	-	-	-	DNP	-	-	1-0
HINE,Adam	0-1	1	0-1	-	-	-	DNP	-	-	-
BADGER, CHRIS	0-1	1	DNP	DNP	DNP	-	0-1	-	-	-
TALIAULI,Merri	1-0	1	DNP	DNP	DNP	-	-	1-0	DNP	-
FALSLEV,JD	1-0	1	-	-	-	1-0	-	-	-	-

# 2013 BYU Cougars BYU Cougars Passing Game-by-Game (as of Nov 01, 2013) All games

#4 HILL,Taysom	Comp	Att	Int	Pct	Yards	TD	Long	Sacked	Effic
Virginia	13	40	1	32.5	175	1	52	3-15	72.50
Texas	9	26	1	34.6	129	0	32	0-0	68.60
UTAH	18	48	1	37.5	260	0	32	5-28	78.83
Middle Tennessee	14	19	1	73.7	177	0	31	1-10	141.41
Utah State	17	31	1	54.8	278	3	60	2-16	155.65
Georgia Tech	19	27	0	70.4	244	1	45	3-21	158.50
Houston	29	44	3	65.9	417	4	53	8-66	161.88
Boise State	27	41	0	65.9	339	3	40	2-4	159.45
TOTALS	146	276	8	52.9	2019	12	60	24-160	122.90
#TM Team	Comp	Att	Int	Pct	Yards	TD	Long	Sacked	Effic
Texas	0	1	0	0.0	0	0	0	0-0	0.00
TOTALS	0	1	0	0.0	0	0	0	0-0	0.00
#15 OLSEN,Ammon	Comp	Att	Int	Pct	Yards	TD	Long	Sacked	Effic
Utah State	0	1	0	0.0	0	0	0	0-0	0.00
TOTALS	0	1	0	0.0	0	0	0	0-0	0.00

# 2013 BYU Cougars BYU Cougars Rushing/Receiving Game-by-Game (as of Nov 01, 2013) All games

2-30/0

DNP

1-6/0

1-4/0

1-8/0

2-14/0

1-60/0

1-14/0

2-11/0

2-17/0

DNP

2-44/0

DNP

1-3/0

1-4/0

DNP

3-53/0

4-24/0

1-9/0

4-40/0

1-9/0

DNP

1-24/0

DNP

DNP

DNP

1-1/0

RUSHING	No-Yds/TD	UVA	<b>TEXAS</b>	UTAH	MT	USU	GT	HOU	BSU
HILL,Taysom	142-841/8	11-42/1	17-259/3	20-99/0	18-165/2	9-14/0	15-65/1	34-128/0	18-69/1
WILLIAMS, Jamaa	145-733/3	33-144/0	30-182/0	13-52/0	DNP	14-79/0	17-86/1	17-83/2	21-107/0
LASIKE,Paul	48-202/1	3-5/0	15-87/1	7-21/0	7-27/0	8-26/0	-	2-5/0	6-31/0
BROWN, Algernon	38-160/1	-	-	11/0	11-68/0	16-45/0	3-24/1	3-6/0	4-18/0
ALISA,Mike	32-99/3	2-9/0	8-23/0	6-12/1	16-55/2	DNP	DNP	DNP	DNP
HINE, Adam	21-69/0	2-5/0	1-2/0	-	14/0	DNP	4-7/0	12-55/0	1-4/0
FALSLEV,JD	1-9/0	-	-	-	-	-	1-9/0	-	-
Team	1343/0	218/0	13/0	DNP	22/0	35/0	22/0	313/0	DNP
RECEIVING	No-Yds/TD	UVA	TEXAS	UTAH	MT	USU	GT	HOU	BSU
HOFFMAN,Cody	29-524/3	DNP	2-63/0	8-108/0	DNP	3-41/0	5-99/1	7-156/1	4-57/1
MATHEWS, Mitch	22-387/4	1-10/0	1-11/0	3-54/0	3-47/0	5-112/3	1-19/0	4-68/0	4-66/1
FALSLEV,JD	23-241/1	3-32/1	1-5/0	3-47/0	1-27/0	1-5/0	6-69/0	4-21/0	4-35/0
RIDLEY, Skyler	21-232/1	3-29/0	2-19/0	-	2-25/0	4-38/0	2-15/0	8-106/1	-
APO,Ross	13-196/3	2-59/0	1-12/0	-	4-38/0	-	-	4-41/2	2-46/1

THOMPSON, Brett

FRIEL, Kanaeaku

WILLIAMS, Jamaa

HENDERSON, Kurt

MATHEWS, Marcus

THORNTON, Eric

BROWN, Algernon

PRITCHARD, Iona

MAHINA, Devin

LASIKE, Paul

9-132/0

4-77/0

11-77/0

2-69/0

6-57/0

1-9/0

1-6/0

2-4/0

1-4/0

1-4/0

2-20/0

2-25/0

DNP

1-16/0

1-3/0

-

DNP

DNP

# 2013 BYU Cougars BYU Cougars Return Stats Game-by-Game (as of Nov 01, 2013) All games

PUNT RETURNS	No-Yds	UVA	TEXAS	UTAH	MT	USU	GT	HOU	BSU
FALSLEV,JD	23-239	5-34	2-10	4-84	6-107	11	2-9	34	-
VIOV DETUDNO	No Vda	1137.4	TEVAC	LITALI	MT	псп	ОТ	шош	DCH
KICK RETURNS	No-Yds	UVA	TEXAS	UTAH	MT	USU	GT	HOU	BSU
HINE,Adam	13-415	3-66	1-41	2-45	1-90	DNP	3-85	2-67	1-21
LASIKE,Paul	7-157	-	1-24	3-63	2-50	-	-	-	1-20
FALSLEV,JD	2-25	-	-	-	1-4	1-21	-	-	-
INT. RETURNS	No-Yds	UVA	TEXAS	UTAH	MT	USU	GT	HOU	BSU
FUA,Alani	2-48	-	-	-	-	-	1-51	13	-
SORENSEN, Danie	2-22	-	-	-	1-0	-	-	1-22	-
VAN NOY,Kyle	1-17	-	-	-	-	1-17	-	-	-
HADLEY,Spencer	1-6	-	-	DNP	DNP	DNP	-	1-6	-
POVEY,Skye	1-9	-	-	-	-	-	-	-	1-9
FUMBLE RETURNS	No-Yds	UVA	TEXAS	UTAH	MT	USU	GT	HOU	BSU
'UNGA,Uani	1-12	-	-	-	-	1-12	-	-	-
BILLS,Craig	1-0	1-0	-	-	-	-	-	DNP	-

# 2013 BYU Cougars BYU Cougars Sacks Game-by-Game (as of Nov 01, 2013) All games

SACKS	UA-A	Total	UVA	<b>TEXAS</b>	UTAH	MT	USU	GT	HOU	BSU
VAN NOY,Kyle	4-0	4.0	-	1.0-9	-	-	-	3.0-20	-	-
FUA, Alani	2-0	2.0	-	2.0-14	-	-	-	-	-	-
KAUFUSI, Bronso	2-0	2.0	-	-	-	-	-	-	1.0-8	1.0-1
PECK,Remington	2-0	2.0	-	1.0-3	1.0-7	-	-	-	-	-
PIKULA, Manoa	2-0	2.0	-	-	-	1.0-7	-	-	-	1.0-1
HAGUE,Mike	1-0	1.0	DNP	DNP	-	-	DNP	-	1.0-15	-
DANIEL,Roberts	1-0	1.0	-	-	-	-	-	-	1.0-12	-
HADLEY,Spencer	1-0	1.0	-	-	DNP	DNP	DNP	1.0-9	-	-

# 2013 BYU Cougars BYU Cougars Tackle For Loss Game-by-Game (as of Nov 01, 2013) All games

TACKLES FOR LOSS	UA-A	Total	UVA	<b>TEXAS</b>	UTAH	MT	USU	GT	HOU	BSU
VAN NOY,Kyle	10-2	11.0	2.5-2	1.0-9	1.5-4	1.0-2	1.0-5	3.0-20	1.0-1	-
'UNGA,Uani	3-4	5.0	1.0-1	1.0-3	0.5-1	-	-	0.5-2	1.0-3	1.0-1
KAUFUSI,Bronso	4-0	4.0	-	1.0-2	-	-	-	1.0-2	1.0-8	1.0-1
MANUMALEUNA, Ea	4-0	4.0	1.0-1	1.0-1	1.0-4	1.0-1	-	-	-	-
FUA,Alani	2-2	3.0	-	2.0-14	-	-	0.5-0	-	-	0.5-1
PIKULA,Manoa	2-2	3.0	-	-	-	1.0-7	-	-	0.5-2	1.5-1
PECK,Remington	3-0	3.0	-	1.0-3	1.0-7	-	-	1.0-4	-	-
SORENSEN, Danie	2-1	2.5	1.0-6	1.0-2	-	-	-	-	0.5-0	-
HADLEY,Spencer	2-1	2.5	-	-	DNP	DNP	DNP	1.5-10	1.0-1	-
BECK,Tyler	1-2	2.0	-	-	2.0-3	-	DNP	-	-	-
LEUTA-DOUYERE	1-1	1.5	1.5-4	-	-	-	-	-	-	-
DANIEL,Roberts	1-0	1.0	-	-	-	-	-	-	1.0-12	-
JORGENSEN, Aust	1-0	1.0	-	-	-	-	-	1.0-1	-	-
BILLS,Craig	1-0	1.0	-	-	-	-	-	-	DNP	1.0-3
HAGUE,Mike	1-0	1.0	DNP	DNP	-	-	DNP	-	1.0-15	-
KAUTAI,Teu	0-1	0.5	DNP	DNP	DNP	-	0.5-1	DNP	DNP	DNP

# 2013 BYU Cougars BYU Cougars Fumbles Game-by-Game (as of Nov 01, 2013) All games

FUMBLES	No-Lost	UVA	TEXAS	UTAH	MT	USU	GT	HOU	BSU
FALSLEV,JD	4-2	-	-	-	3-2	1-0	-	-	-
Team	3-1	2-0	1-1	DNP	-	-	-	-	DNP
HILL,Taysom	3-2	-	-	-	1-1	1-1	1-0	-	-
LASIKE,Paul	1-0	-	-	1-0	-	-	-	-	-
ALISA,Mike	1-1	-	-	-	1-1	DNP	DNP	DNP	DNP
WILLIAMS,Jamaa	1-0	1-0	-	-	DNP	-	-	-	-
FUMBLES FORCED	Number	UVA	TEXAS	UTAH	МТ	USU	GT	HOU	BSU
		_	ILAAO	UIAII	1		1		
DANIEL, Roberts	2	-	-	-		-	•	-	-
'UNGA,Uani	2	-	-	-	-	1	-	-	1
JORGENSEN, Aust	1	1	-	-	-	-	-	-	-
KAUFUSI, Bronso	1	1	-	-	-	-	-	-	-
BILLS,Craig	1	-	-	-	-	-	-	DNP	1
BECK,Tyler	1	-	-	-	-	DNP	-	-	1
FUMBLES RECOVERED	Number	UVA	TEXAS	UTAH	МТ	USU	GT	HOU	BSU
PECK,Remington	2	-	-	-	-	-	-	-	2
'UNGA,Uani	1	-	-	-	-	1	-	-	-
MORGAN, Blake	1	1	-	-	-	-	-	-	-
VAN NOY, Kyle	1	-	-	-	-	-	-	-	1
BILLS,Craig	1	-	-	-	-	1	-	DNP	-
HADLEY,Spencer	1	-	-	DNP	DNP	DNP	1	-	-