GAME 34 | BYU vs. Mercer | Monday, March 25, 2013 | 7 p.m. MDT | Provo, Utah | Marriott Center | ESPN | KSL Radio | www.BYUcougars.com

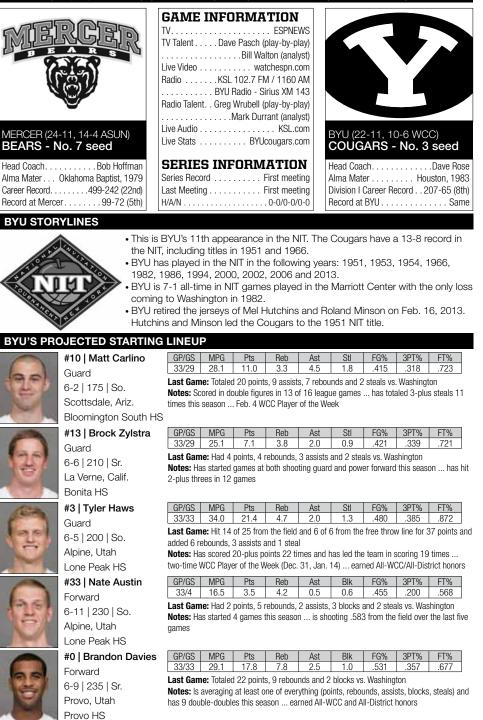
BASKE

Kyle Chilton, BYU Athletic Communications | O: (801) 422-4909 | C: (801) 372-2080 | kyle_chilton@byu.edu | facebook.com/byubasketball, @byubasketball

BYU 2012-13 SCHEDULE

024	Wed	Cougar Tipoff (Ex)		84-70			
026	Fri	SE Okla. State (Ex)		W, 103-57			
N3	Sat	Findlay (Ex)	BYUtv	W, 90-61			
N9	Fri	Tennessee State#	BYUtv	W, 81-66			
N13	Tue	Georgia State#	W, 80-62 L, 70-88				
N16	Fri	vs. Florida State#	•				
N17	Sat	vs. Notre Dame#	L, 68-78				
N21	Wed	UT-San Antonio	BYUtv	W, 81-62			
N24	Sat	Cal State Northridge	BYUtv	W, 87-75			
N28	Wed	vs. Montana^	BYUtv	W, 85-60			
D1	Sat	at Iowa State	Cyclones.tv	L, 62-83			
D8	Sat	Utah	BYUtv	W, 61-58			
D15	Sat	at Weber State	BYUtv	W, 78-68			
D18	Tue	Eastern New Mexico	BYUtv	W, 95-62			
D21	Fri	at Baylor	ESPN2	L, 64-79			
D27	Thu	Northern Arizona	BYUtv	W, 84-54			
D29	Sat	vs. Virginia Tech^	ESPNU	W, 97-71			
J3	Thu	Loyola Marymount*	BYUtv	W, 92-51			
J5	Sat	at San Francisco*	BYUtv	W, 80-76			
J10	Thu	Pepperdine*	BYUtv	W, 76-51			
J12	Sat	at Santa Clara*	TWC/Root	W, 82-64			
J16	Wed	Saint Mary's*	ESPNU	L, 69-70			
J19	Sat	San Diego*	BYUtv	W, 74-57			
J24	Thu	at Gonzaga*	ESPN2	L, 63-83			
J26	Sat	at Portland*	ESPNU	W, 85-67			
J31	Thu	at Pepperdine*	TWC/Root	W, 63-61			
F2	Sat	Santa Clara*	BYUtv	W, 96-79			
F7	Thu	at San Diego*	BYUtv	L, 68-74			
F9	Sat	San Francisco*	BYUtv	L, 87-99			
F16	Sat	Portland*	BYUtv	W, 86-72			
F19	Tue	Utah State	BYUtv	W, 70-68			
F21	Thu	at Saint Mary's*	ESPN2	L, 57-64			
F28	Thu	Gonzaga*	ESPN2	L, 65-70			
M2	Sat	at Loyola Marymount*	ESPNU	W, 73-70			
M8	Fri	vs. San Diego+	ESPNU	L, 69-72			
M19	Tue	Washington~	ESPN	W, 90-79			
M25	Mon	Mercer~	ESPNEWS	7 p.m.			
All tii	nes lo	cal to site					
# Acura Coaches vs. Cancer Classic							
^ at EnergySolutions Arena							
* West Coast Conference game							
+WCC Championships at the Orleans Arena							
~Nai	tional I	Invitational Tournamer	nt				

OFF THE BENCH



No.	Name	Pos.	Ht.	Wt.	Yr.	Pts.	Reb.	Hometown (Previous School)	Notes
1	Raul Delgado	G	6-2	195	Jr.	1.9	1.0	Chihuahua, Mexico (Western Neb. CC)	Did not play vs. Washington
2	Craig Cusick	G	6-2	185	Sr.	4.2	2.4	Orem, Utah (Orem HS)	Had 1 assist and 1 rebound vs. Washington
5	Agustin Ambrosino	F	6-8	225	Jr.	1.8	1.4	Cordoba, Argentina (Salt Lake CC)	Had 1 rebound vs. Washington
12	Josh Sharp	F	6-7	185	So.	4.4	3.9	Highland, Utah (Utah)	Did not play vs. Washington due to a strained Achilles
20	Anson Winder	G	6-3	195	So.	2.2	1.1	Las Vegas, Nev. (Bishop Gorman HS)	Played 3 minutes vs. Washington
23	Cory Calvert	G	6-3	185	Fr.	2.0	0.8	Parker, Colo. (Chaparral HS)	Played 15 minutes vs. Washington and had 5 points, 3 assists and 1 steal
30	Cooper Ainge	G	6-0	175	Fr.	_	—	Wellesley, Mass. (Wellesley HS)	Is redshirting in 2012-13
42	lan Harward	С	6-11	215	Fr.	1.0	1.0	Orem, Utah (Orem HS)	Did not play vs. Washington
44	Bronson Kaufusi	F	6-7	260	Fr.	1.1	1.6	Provo, Utah (Timpview HS)	Played 1 minute vs. Washington

MERCER

Overall Series Record: First meeting

Mercer's projected starting lineup

No.	Name	Ht.	Pos.	Ppg	Rpg
5	Bud Thomas	6-6	F	7.7	4.5
20	Jakob Gollon	6-6	F	8.6	5.0
52	Daniel Coursey	6-10	F	7.4	3.8
2	Travis Smith	6-3	G	13.8	2.7
21	Langston Hall	6-4	G	11.2	3.2

Mercer's last game

L, 77-80 (OT) vs. Oregon, 3/14/13 (Pac-12 Tourney)

BYU	CATEGORY	MERCER
22-11, 10-6	W-L	24-11, 14-4
5-5	Last 10	8-2
2-3	Last 5	4-1
76.9	PPG	65.7
69.5	Opp PPG	58.4
+7.4	Margin	+7.3
.458	FG%	.435
.423	FG% Def	.392
.335	3FG%	.354
5.7	3FG/Game	7.3
.331	Opp 3FG%	.329
.727	FT%	.757
38.5	RPG	32.2
35.0	Opp RPG	32.1
+3.5	Margin	+0.1
15.8	Assist/Game	14.2
12.2	TO/Game	12.6
14.1	Opp TO/Game	14.4
+1.9	Margin	+1.8
8.5	Steals/Game	6.7
2.5	Blocks/Game	4.0

2	The number of players in BYU history to reach 1,000 career points as a sophomore. Danny Ainge was the first to do so and had 1,130 points in 57 games by the end of his sophomore season (1978-79). Sophomore Tyler Haws joined Ainge earlier this season when he reached the 1,000 career point mark at Gonzaga. Haws currently has 1,103 points in 68 games.
4	With Tuesday's 90-79 win over Washington, BYU has now won a postseason game for four-straight years, a program record. The Cougars defeated Florida 99-92 in double overtime in the first round of the NCAA Tournament in 2010 and in 2011 BYU advanced to the Sweet 16 with wins over Wofford and Gonzaga. Last season, the Cougars overcame a 25-point deficit to defeat Iona in the First Four in Dayton. It marked the largest deficit overcome in the history of the NCAA Tournament.
8	Dave Rose and the Cougars have reached the postseason for an eighth-straight season, a BYU record. In his first year as head coach, Rose and the Cougars went to the 2006 NIT. That was followed by six-straight trips to the NCAA Tournament and this season's NIT bid.
14	Matt Carlino hit a three in 14-straight games before the streak ended at Saint Mary's. His streak tied Jimmer Fredette (2010) and Terrell Lyday (2001) for the eighth-longest streak of consecutive games with a 3-pointer in program history.
20	Brandon Davies has taken 20 charges in 33 games this season, including a season high of three vs. Tennessee State. He has now taken 49 charges the last two seasons, including 31 in 2011-12. Nate Austin has taken eight charges this season after drawing 29 offensive fouls last season.
22	The number of career double-doubles for senior Brandon Davies. He has nine double-doubles this season, with 22 points and 10 rebounds vs. UTSA, 21 and 10 vs. Montana, 26 and 17 at Baylor, 27 and 10 vs. Northern Arizona, 20 and 10 at Portland, 20 and 12 at Pepperdine, 16 and 11 vs. Santa Clara, 20 and 10 at San Diego and 12 and 11 vs. Gonzaga.
37	The number of points scored by Tyler Haws against Washington in the first round of the NIT, a BYU record for points in an NIT game. Roland Minson held the previous record of 28 set in 1951. The number 37 is also how many points Matt Carlino was a part of in the second half against Washington. He scored 18 himself and his nine assists led to 19 BYU points.
207	Dave Rose (2005 to present) is second all-time in BYU basketball history with 207 career victories, behind only the great Stan Watts, who coached the Cougars to 371 wins from 1949 to 1972 and was inducted into the Naismith Memorial Basketball Hall of Fame in 1986.

BYU WCC PLAYER OF THE WEEK HONORS							
Name	Date	Notes					
Brandon Davies	Dec. 17, 2012	33 points, 8 rebounds, 1 block vs. Weber State					
Tyler Haws	Dec. 31, 2012	28.5 points, 3.5 rebounds, 2.0 steals vs. Nothern Arizona, Virginia Tech, career-high 42 vs. VT					
Tyler Haws	Jan. 14, 2013	24.0 points and .643 shooting from the field, .400 from three, .909 FTs vs. Pepperdine, Santa Clara					
Matt Carlino	Feb. 2, 2013	20.0 points, 5.0 assists and 2.5 steals in wins over Pepperdine and Santa Clara					

BYU BASKETBALL ON KSL NEWSRADIO, 102.7 FM AND 1160 AM; SIRIUSXM 143

The "Voice of the Cougars" is KSL's Greg Wrubell, in his 17th season as the play-by-play broadcaster for BYU Basketball. Joining Wrubell on the broadcasts is former Cougar letterman Mark Durrant, in his 16th year as game analyst. All game broadcasts start one hour prior to tipoff with "Cougar Pregame Live."

Other Ways to Listen

BY THE NUMBERS


Fans can listen to the radio broadcast of BYU vs. Washington via ksl.com and via the KSL and KSLGameCenter apps for iPhone and Android. Those in the Marriott Center can listen to home game broadcasts by tuning their portable radios to KSL's delay-free and static-free in-arena translator at 1100 AM.

Network Affiliates

KSUB 590 AM - Cedar City, UT KMGR 95.9 FM - Manti, Utah KDXU 890 AM - St. George, Utah KTHK 105.5 FM - Idaho Falls, Idaho

BYU IN THE NIT

1951				2000			
3/21	vs. St. Louis	New York	W, 75-58	3/15	Bowling Green	Provo, Utah	W, 81-54
3/23	vs. Seton Hall	New York	W, 69-59	3/20	Southern Illinois	Provo, Utah	W, 82-57
3/24	vs. Dayton (NIT Final)	New York	W, 62-43	3/22	at Notre Dame	South Bend, Ind.	L, 52-64
1953				2002			
3/9	vs. Niagara	New York	L, 76-82	3/14 3/20	UC Irvine at Memphis	Provo, Utah Memphis, Tenn.	W, 78-55 L, 69-80
1954							
3/8	vs. St. Francis PA	New York	L, 68-81	2006 3/15	at Houston	Houston, Texas	L, 67-77
1966							
3/14	vs. Temple	New York	W, 90-78	2013			
3/17	vs. Army	New York	W, 97-60	3/19	Washington	Provo, Utah	W, 90-79
3/19	vs. NYU (NIT Final)	New York	W, 97-84				
					Record: 13-8 (11 appe	arances)	
1982					Record: 7-1		
3/10	Washington	Provo, Utah	L, 63-66		Record: 0-5		
					Record: 6-2		
1986				Champ	ionships: 2 (1951, 1966	5)	
3/13	SMU	Provo, Utah	W, 67-63				
3/18	UC Irvine	Provo, Utah	W, 93-80				
3/21	at Ohio State	Columbus, Ohio	L, 68-79				
1994							
3/17	Arizona State	Provo, Utah	W, 74-67				
3/22	at Fresno State	Fresno, Calif.	L, 66-68				



2 #BYUhoops

BYU BASKETBALL NIT RECORDS

Points in a Single Game

- 37, Tyler Haws vs. Washington (3/19/13) 28, Roland Minson vs. St. Louis (3/12/51) 27, Dick Nemelka vs. Temple (3/14/66) 26, Roland Minson vs. Seton Hall (3/15/51) 26, Roland Minson vs. Dayton (3/17/51) 23, Steve Kramer vs. Army (3/17/66) 23, Travis Hansen vs. UC Irvine (3/14/02) 22, Fred Roberts vs. Washington (3/10/82) 22, Jeff Congdon vs. Temple (3/14/66) 22, Russell Larson vs. Arizona State (3/17/94) 22, Brandon Davies vs. Washington (3/19/13) 21, Gary Hill vs. NYU (3/19/66) 21, Craig Raymond vs. NYU (3/19/66) 20, Tom Gneiting vs. SMU (3/13/86) 20, Jeff Chatman vs. UC Irvine (3/18/86) 20, Steve Kramer vs. NYU (3/19/66) 20, Matt Carlino vs. Washington (3/19/13) 19, Terrell Lyday vs. Southern Illinois (3/20/00) 19, Tom Gneiting vs. UC Irvine (3/18/86) 18, Trent Plaisted at Houston (3/15/06) 17, Richie Webb vs. Ohio State (3/21/86) 17, Travis Hansen at Memphis (3/20/02) 17, Mark Bigelow at Memphis (3/20/02) Field Goals in a Single Game 15, Tyler Haws vs. Washington (3/19/13) 13, Roland Minson vs. St. Louis (3/12/51) 11, Roland Minson vs. Seton Hall (3/15/51)
- 11, Roland Minson vs. Dayton (3/17/51) 10, Dick Nemelka vs. Temple (3/14/66) 10, Craig Raymond vs. NYU (3/19/66) 9, Jeff Chatman vs. UC Irvine (3/18/86) 9, Joe Richey vs. Niagara (3/9/53) 9, Jeff Congdon vs. Temple (3/14/66) 9, Steve Kramer vs. NYU (3/19/66) 9, Gary Hill vs. NYU (3/19/66) 9, Russell Larson vs. Arizona State (3/17/94) 8, Travis Hansen vs. UC Irvine (3/14/02) 8, Terrell Lyday vs. Southern Illinois (3/20/00) 8, Brandon Davies vs. Washington (3/19/13) 7, Travis Hansen at Memphis (3/20/02) 7, Richie Webb vs. SMU (3/13/86) 7, Jeff Chatman vs. Ohio State (3/21/86) 7, Richie Webb vs. Ohio State (3/21/86) 6, Steve Trumbo vs. Washington (3/10/82) 6, Scott Sinek vs. Washington (3/10/82) 6, Russell Larson vs. Fresno State (3/22/94) 6, Mekeli Wesley vs. Bowling Green (3/15/00) 6, Eric Nielsen vs. Bowling Green (3/15/00) 6, Trent Plaisted at Houston (3/15/06)

Field Goals Attempted in a Single Game

24, Tyler Haws vs. Washington (3/19/13)
20, Steve Kramer vs. NYU (3/19/66)
19, Terrell Lyday vs. Southern Illinois (3/20/00)
18, Dick Nemelka vs. Temple (3/14/66)
18, Jeff Congdon vs. Temple (3/14/66)
18, Jeff Chatman vs. UC Irvine (3/18/86)
18, Jeff Chatman vs. UC Irvine (3/21/86)
16, Travis Hansen vs. Memphis (3/20/02)
14, Robbie Reid vs. Fresno St. (3/22/94)
14, Terrell Lyday vs. Notre Dame (3/22/00)
13, Shane Knight vs. Fresno St. (3/22/94)
13, Shane Knight vs. Fresno St. (3/22/94)
13, Travis Hansen vs. UC Irvine (3/14/02)
12, Bob Capener vs. SMU (3/13/86)
12, Tom Gneiting vs. SMU (3/13/86)

3-Point Field Goals in a Single Game

- Ferrell Lyday vs. Bowling Green (3/15/00)
 Daniel Bobik at Memphis (3/20/02)
 Matt Carlino vs. Washington (3/19/13)
 Mark Bigelow vs. UC Irvine (3/14/02)
 Mark Bigelow at Memphis (3/20/02)
 Robbie Reid vs. Arizona State (3/17/94)
 Michael Vranes vs. Southern Illinois (3/20/00)
 Robbie Reid vs. Fresno State (3/22/94)
 Randy Reid vs. Fresno State (3/22/94)
 Mekeli Wesley vs. Notre Dame (3/22/00)
 Michael Vranes vs. Notre Dame (3/22/00)
- 2, Terrell Lyday vs. Notre Dame (3/22/00)
- 2, John Allen vs. Notre Dame (3/22/00)

2, Brock Reichner at Houston (3/15/06)

3-Point Field Goals Attempted in a Single Game

Terrell Lyday vs. Notre Dame (3/22/00)
 Matt Carlino vs. Washington (3/19/13)
 Robbie Reid vs. Arizona State (3/17/94)
 Robbie Reid vs. Fresno State (3/22/94)
 Terrell Lyday vs. Bowling Green (3/15/00)
 Terrell Lyday vs. Southern Illinois (3/20/00)
 Mark Bigelow vs. UC Irvine (3/14/02)

Free Throws Made in a Single Game

12, Fred Roberts vs. Washington (3/10/82) 8, Steve Kramer vs. Temple (3/14/66) 8, Tom Gneiting vs. SMU (3/13/86) 7, Richie Webb vs. UC Irvine (3/18/86) 7, Steve Kramer vs. Army (3/17/66) 7, Dick Nemelka vs. Temple (3/14/66) 7, Craig Raymond vs. Army (3/17/66) 7, Bob Capener vs. Ohio State (3/21/86) 6, Jim Eakins vs. Temple (3/14/66) 6, Bob Capener vs. UC Irvine (3/18/86) 6, Kenneth Roberts vs. Arizona State (3/17/94) 6, Travis Hansen vs. UC Irvine (3/18/86) 6, Matt Carlino vs. Washington (3/19/13) 6, Tyler Haws vs. Washington (3/19/13)

Free Throws Attempted in a Single Game

- 12, Fred Roberts vs. Washington (3/10/82) 11, Dick Nemelka vs. Temple (3/14/66) 10, Jeff Chatman vs. SMU (3/13/86) 10, Tom Gneiting vs. SMU (3/13/86) 10. Trent Plaisted at Houston (3/15/06) 9, Sherman Crump vs. St. Francis (3/8/54) 8, Steve Kramer vs. Temple (3/14/66) 8, Steve Kramer vs. Army (3/17/66) 8, Craig Raymond vs. Army (3/17/66) 8, Richie Webb vs. UC Irvine (3/18/86) 8, Bob Capener vs. UC Irvine (3/18/86) 8, Bob Capener vs. Ohio State (3/21/86) 8, Kenneth Roberts vs. Arizona State (3/17/94) 7, Travis Hansen vs. UC Irvine (3/14/02) 7, Craig Raymond vs. NYU (3/19/66) 7, Brandon Davies vs. Washington (3/19/13) 6, Randy Reid vs. Fresno State (3/22/94) 6, Mark Bigelow vs. UC Irvine (3/14/02) 6, Matt Carlino vs. Washington (3/19/13)
- 6, Tyler Haws vs. Washington (3/19/13)

Rebounds in a Single Game

18, Craig Raymond vs. NYU (3/19/66) 16, Steve Kramer vs. NYU (3/19/66) 14, Steve Kramer vs. Army (3/17/66) 13, Tom Gneiting vs. UC Irvine (3/18/86) 13, Trent Plaisted at Houston (3/15/06) 12, Steve Kramer vs. Temple (3/14/66) 12, Tom Gneiting vs. SMU (3/13/86) 11, Tom Gneiting vs. Ohio State (3/21/86) 11, Gary Hill vs. NYU (3/19/66) 10, Steve Trumbo vs. Washington (3/10/82) 10, Greg Kite vs. Washington (3/10/82) 9, Russell Larson vs. Arizona State (3/17/94) 9, Robbie Reid vs. Fresno State (3/22/94) 9, Mekeli Wesley vs. Southern Illinois (3/20/00) 9, Brandon Davies vs. Washington (3/19/13) 7, Mekeli Wesley vs. Bowling Green (3/15/00) 7, David Nielsen vs. Bowling Green (3/15/00) 7, Matt Carlino vs. Washington (3/19/13)

Assists in a Single Game

Matt Montague vs. UC Irvine (3/14/02)
 Matt Montague vs. Southern Illinois (3/20/00)
 Matt Carlino vs. Washington (3/19/13)
 Richie Webb vs. UC Irvine (3/18/86)
 Bob Capener vs. UC Irvine (3/18/86)
 Matt Montague vs. Notre Dame (3/22/00)
 Bob Capener vs. SMU (3/13/86)
 Robbie Reid vs. Fresno State (3/22/94)
 Nathan Cooper vs. Bowling Green (3/15/00)
 Steve Kramer vs. Temple (3/14/66)
 Gary Hill vs. Temple (3/14/66)
 Gary Hill vs. NYU (3/19/66)

- 5, Matt Montague at Memphis (3/20/02)
- 5, Travis Hansen at Memphis (3/20/02)
- 5, Rashaun Broadus at Houston (3/15/06) 5, Lee Cummard at Houston (3/15/06)
- 5, Michael Vranes vs. Bowling Green (3/15/00)
- 5, Michael Vranes vs. So. Illinois (3/20/00)

Blocked Shots in a Single Game

- 4, Greg Kite vs. Washington (3/10/82)
- 4, Trent Plaisted at Houston (3/15/06)
- 3, Kenneth Roberts vs. Arizona State (3/17/94)
- 3, Nate Austin vs. Washington (3/19/13)
- 2, Alan Pollard vs. SMU (3/13/86)
- 2, Jeff Chatman vs. Ohio State (3/21/86)
- 2, Brandon Davies vs. Washington (3/19/13)

Steals in a Single Game

- 5, Richie Webb vs. SMU (3/13/86)
- 4, Mark Bigelow at Memphis (3/20/02)
- 3, Travis Hansen vs. UC Irvine (3/14/02)
- 3, Alan Pollard vs. UC Irvine (3/18/86)
- 3, David Nielsen vs. Bowling Green (3/15/00)
 - 3, Michael Vranes vs. Southern Illinois (3/20/00)

Minutes Play in a Single Game

- 40, Steve Trumbo vs. Washington (3/10/82)
- 40, Richie Webb vs. SMU (3/13/86)
- 40, Tom Gneiting vs. SMU (3/13/86)
- 39, Robbie Reid vs. Fresno State (3/22/94)
- 38, Tom Gneiting vs. Ohio State (3/21/86)
- 38, Richie Webb vs. Ohio State (3/21/86)
- 38, Robbie Reid vs. Arizona State (3/17/94)
- 38, Terrell Lyday vs. Notre Dame (3/22/00) 38, Tyler Haws vs. Washington (3/19/13)
- 37, Bob Capener vs. UC Irvine (3/18/86)
- 36, Trent Plaisted at Houston (3/15/06)
- 34, Michael Vranes vs. Bowling Green (3/15/00)
- 34, David Nielsen vs. Bowling Green (3/15/00)
- 34, Matt Montague vs. UC Irvine (3/14/02)
- 34, Brandon Davies vs. Washington (3/19/13)

Career NIT Points

61
57
53
52
48
45
42
42
40
39
38
37
37
37
36
35
32

QUICK FACTS

University Information Location: Provo, Utah 84602 Elevation: 4,553 feet Enrollment: 32,955 (Daytime) Founded: October 15, 1875 Owned: The Church of Jesus Christ of Latter-day Saints Nickname: Cougars Mascot: Cosmo Colors: Blue and White Arena (capacity): Marriott Center (20,900) Conference: West Coast Conference President: Cecil O. Samuelson (Utah, 1966) Athletic Director: Tom Holmoe (BYU, 1983) Athletic Website: BYUcougars.com Tickets: (801) 422-BYU1 or (800) 322-BYU1

2012-13 Preview

Lettermen Returning/Lost: 8/6 Newcomers: 4 Returning Redshirt Freshmen: 1 Starters Returning/Lost: 4/2* Returning Points: 56.9% (1,552 of 2,727 points) Returning Rebounds: 66.1% (890 of 1,347 rebounds) Returning Rebounds: 69.1% (414 of 599 assists) Returning Blocks: 53.2% (82 of 154 blocks) Returning Minutes: 63.4% (4,439 of 7,000 minutes) *Includes Tyler Haws, who started as a freshman

2011-12 Review

Overall Record: 26-9 Conference Record/Finish: 12-4 (3rd) 2012 Postseason: (1-1) Lost, NCAA Second Round (Louisville) vs. Marquette, 68-88 2012 Final National Ranking: NR/NR

BYU Coaching Staff

Head Coach: Dave Rose Alma Mater (year): Houston (1983) Record at School (years): 207-65 (8th year) Career Division I Record (years): same Basketball Office Fax: (801) 422-5965 Assistant Coaches (Alma Mater, year) Terry Nashif (BYU, 2005) Tim LaComb (Utah, 2006) Mark Pope (Kentucky, 1996) Dir. of Basketball Operations: Mike Hall (BYU, 2005) Coord. of Player Development: Garrett Faucette (BYU, 2008)

BYU History

First Year of Basketball: 1903 Overall All-Time Record: 1688-1025 (.622) Winning Seasons: 85 (last 2012) Regular Season Conf. Championships: 29 (last 2011) Postseason Appearances (record): 37 (26-37) Total NCAA Appearances (record): 27 (15-29) Last NCAA Appearance: 2012 First Round: W vs. No. 14 seed Iona, 78-72

First Round: W vs. No. 14 seed Iona, 78-72 Second Round: L vs. No. 3 seed Marquette, 68-88 Total NIT Appearances (Record): 11 (13-8) Last NIT Appearance: 2006 Result: (0-1) lost at Houston, 77-67

MOST POINTS IN A GAME - 2012-13 NCAA							
Name	Opponent	Date	Pts				
Nate Wolters, SDSU	IPFW	2/7/13	53				
Travis Bader, Oakland	IUPUI	1/24/13	47				
Kendall Williams, New Mexico	Colorado St.	2/23/13	46				
Michael Lyons, Air Force	Colorado St.	2/16/13	45				
Sam Prescott, Mt. St. Mary's	Bryant	2/14/13	44				
Christian Williams, Jackson St.	MVSU	2/23/13	44				
Tyler Haws, BYU	Virginia Tech	12/29/12	42				
Kyle Vinales, Central Conn. St.	Wagner	2/14/13	42				

2012-13 STORYLINES AND NOTES

Player and team notes

- BYU won its 20th game with a 70-68 victory against Utah State, giving the Cougars eight-straight 20-win seasons, the longest such streak in program history. All eight seasons have come under Dave Rose, a program record for 20-win seasons by one coach. Stan Watts had seven 20-win seasons.
- Dave Rose earned his 200th career victory with a 74-57 win over San Diego on Jan. 19, 2013. Stan Watts is the only other coach in BYU history with 200-plus wins. Watts won his 200th game during his 12th season at the helm on Feb. 2, 1961, at New Mexico. It was his 329th career game (Watts' career record was 371-254 in 23 seasons). Rose is in his eighth season and earned win number 200 in his 259th game.
- BYU has completed five comebacks after trailing at the half this season. The Cougars trailed Utah and San Francisco by nine at the half and won 61-58 and 80-76. BYU trailed Pepperdine by five at the half at home and came back to win 76-51. The Cougars trailed at Pepperdine 31-20 but bounced back in the second half to win 63-61. BYU was behind 35-33 at the half against Washington before rallying to a 90-79 victory.
- The Cougars have a chance to break team records in steals in a season and steals per game for a season. BYU has 280 steals in 33 games, good for 8.5 per game. The current records of 307 steals (36 games) and 8.5 steals per game were set during the 2009-10 season.
- Tyler Haws hit 14 of 14 from the free throw line at LMU on March 2, his fourth game this season shooting 100 percent from the line while attempting at least 10 free throws, a BYU single-season record. He had been tied with Russell Larson (1993-94) and Ken Roberts (1994-95) for most perfect days from the line (minimum of 10 attempts) in a single season at three. Haws has five such games in his career, also a BYU record, and one ahead of Jimmer Fredette. Danny Ainge, Lee Cummard, Larson and Roberts are tied for third on the career list with three.

Haws's big day

On Dec. 29, 2012, Tyler Haws scored a career-high 42 points against Virginia Tech as he hit 14 of 25 from the field, 6 of 8 from three and 8 of 9 from the free throw line. See below for the records Haws set in his breakout game: • Most points scored by a BYU sophomore

- Tied for eighth-most points scored by an individual in BYU history
- Most points scored by a BYU player not named Jimmer Fredette since 1961 (Bob Skousen, 47 vs. UCLA)
- Gives BYU a father-son duo in the 40-point club (Haws's father Marty scored 40 vs. Siena in 1989)
- In the final five minutes of games this season, Tyler Haws is 32 of 49 from the field, 7 of 9 from three and 22 of 24 from the free throw line in the last five minutes of games.

Fast start for Tyler Haws

Tyler Haws opened 2012-13 with six-straight 20-point games, the second best such streak in program history. Only Devin Durrant started a season with more consecutive 20-point games, seven in 1983-84. Danny Ainge, Kresimir Cosic and Michael Smith started seasons with five-straight 20-point games.

Davies does it all

Brandon Davies has stuffed the stat sheet this season, averaging 17.8 points, 7.8 rebounds, 2.5 assists, 1.0 blocks and 1.4 steals in 33 games. Last season he became the second Cougar in program history to average at least one of everything (points, rebounds, assists, steals and blocks). Russell Larson is the only other BYU player to produce a 'one of everything' season and did so twice, in 1993-94 and 1994-95 (blocks and steals were not tracked until the 1977-78 season).

Dave Rose

BYU head coach Dave Rose has led BYU to its most successful eight-year run since taking over in 2005. His career record of 207-65 ranks him second in BYU history in total victories and first in winning percentage (.761). Rose has been named conference coach of the year three times, district coach of the year twice and has guided the Cougars to four conference titles, six NCAA Tournament appearances and six 25-win seasons. In 2010 he led BYU to its first NCAA Tournament win in 17 years and the Cougars have also won at least one tournament game in the two seasons since, including a trip to the Sweet 16 in 2011.

Rose among the nation's best

	hose among the nation of best										
Da	Dave Rose is seventh in career winning percentage among active NCAA Division I head coaches (as of 3/20/13)										
	Coach	Yrs.	Ŵ	L	Pct.	Co	ach	Yrs.	w	L	Pct.
1	Mark Few, Gonzaga	14	373	92	.802	6	John Calipari, Kentucky	21	526	164	.762
2	Roy Williams, UNC	25	699	179	.796	7	Dave Rose, BYU	8	207	65	.761
3	Brad Stevens, Butler	6	165	48	.775	8	Bo Ryan, Wisconsin	29	674	215	.758
4	Thad Matta, Ohio State	13	349	103	.772	9	Bill Self, Kansas	20	505	163	.756
5	Mike Krzyzewski, Duke	38	954	296	.763	10	Jamie Dixon, Pittsburgh	10	262	85	.755

CAREER 20-POINT GAMES								
	Years	Fr.	So.	Jr.	Sr.	Total		
Michael Smith	1983-84, 86-89	0	17	22	27	66		
Danny Ainge	1977-81	18	11	12	24	65		
Jimmer Fredette	2007-11	0	8	22	33	63		
Devin Durrant	1978-80, 82-84	5	5	20	27	57		
Kresimir Cosic	1970-73	_*	7	19	12	38		
Jeff Chatman	1984-88	0	12	10	14	36		
Russell Larson	1992-95	2	1	15	16	34		
Fred Roberts	1978-82	8	4	14	7	31		
John Fairchild	1963-65	_**	_**	13	17	30		
Mekeli Wesley	1997-01	5	1	10	12	28		
Tyler Haws	2009-10, 12-13	4	22	-	-	26		
Brandon Davies	2009-13	1	2	8	14	25		

	20-POINT GAMES IN A SEASON								
al		Season	Year	Games					
;	Jimmer Fredette	2010-11	Senior	33					
5	Devin Durrant	1983-84	Senior	27					
:	Michael Smith	1988-89	Senior	27					
	Danny Ainge	1980-81	Senior	24					
;	Jimmer Fredette	2009-10	Junior	22					
;	Michael Smith	1987-88	Junior	22					
	Tyler Haws	2012-13	Sophomore	22					
	Devin Durrant	1982-83	Junior	20					
_									

NOTES

*Freshmen were not eligible when Cosic was a Cougar

**Fairchild played at Pepperdine and Palomar JC before transferring to BYU

ALL-WCC HONOREES

Brandon Davies

- In league games was fifth in scoring, second • rebounding, sixth in field goal percentage, 14th in assists, 10th in steals and 14th in blocks
- Has scored in double figures 32 times and shot ٠ .500 or better in 20 of 33 games
- WCC Player of the Week Dec. 17
- Totaled 22 points, 9 rebounds and 2 blocks vs. • Washington
- Had four-consecutive double-doubles with 20 and 11 at Portland, 20 and 12 at Pepperdine, 16 and 11 vs. Santa Clara and 20 and 10 at San Diego
- Had a near triple-double with 20 points, 9 re-٠
- bounds and 8 assists vs. San Diego ٠
- Posted 27 points and 10 rebounds vs. Northern Arizona for his fourth double-double of the season
- Had 33 points on 14 of 17 shooting at Weber State and added 8 boards
- At Baylor had 26 points and a season-high 17 rebounds
- Totaled 21 points, 10 boards, 6 assists, 2 blocks and 4 steals vs. Montana
- Registered a double-double with 22 points and 10 rebounds vs. UTSA and added 3 assists and a block
- Posted 28 points, 9 boards, 3 assists, 3 blocks and 2 steals vs. Georgia State
- Earned a spot on the Wooden Award Preseason Top 50 and the Lute Olson Award Preseason All-America team
- Named preseason All-WCC by the league's coaches

Tyler Haws

- WCC scoring champ in league games at 20.6 points per game
- In league games was 10th in field goal percentage, fourth in free throw percentage, 12th in steals, 18th in rebounding and second in minutes played
- Has scored 20-plus points in 22 of 33 games and double figures in 31 of 33 games
- WCC Player of the Week Dec. 31 and Jan. 14
- Scored a career-high 42 points vs. Virginia Tech, • the sixth-most scored in NCAA Division I this season
- Had 37 points on 15 of 24 shooting and added 6 ٠ boards and 3 assists vs. Washington
- Had 28 points, 8 boards, 3 assists and 2 steals against Portland
- Scored 27 points at San Diego on 10 of 17 shooting from the field and 2 of 2 from three
- Had 24 points on 8 of 14 shooting from the field and 7 of 7 from the FT line against Pepperdine
- Had 24 points on 10 of 14 shooting and added 5 rebounds and 3 steals at Santa Clara
- Totaled 23 points and 7 boards vs. Saint Mary's
- Had 23 points, 6 rebounds and 3 assists at Weber State
- Scored 32 points vs. CSUN •
- Had 21 points, 8 rebounds, 4 assists and 2 steals vs. Notre Dame and earned a spot on the Acura CVC Classic All-Tournament Team
- Totaled 22 points and 4 boards and hit 8 of 9 free throws in season opener vs. Tennessee State

Tennessee State	Carlino	Zylstra	Haws	Sharp	Davies
Georgia State	Carlino	Zylstra	Haws	Sharp	Davies
vs. Florida State	Carlino	Zylstra	Haws	Sharp	Davies
vs. Notre Dame	Carlino	Zylstra	Haws	Sharp	Davies
UTSA	Carlino	Zylstra	Haws	Sharp	Davies
Cal State Northridge	Cusick	Zylstra	Haws	Ambrosino	Davies
vs. Montana	Cusick	Zylstra	Haws	Sharp	Davies
at Iowa State	Cusick	Zylstra	Haws	Sharp	Davies
Utah	Cusick	Zylstra	Haws	Sharp	Davies
at Weber State	Carlino	Cusick	Haws	Sharp	Davies
Eastern New Mexico	Carlino	Cusick	Haws	Austin	Davies
at Baylor	Carlino	Cusick	Haws	Austin	Davies
Northern Arizona	Carlino	Zylstra	Haws	Sharp	Davies
vs. Virginia Tech	Carlino	Zylstra	Haws	Sharp	Davies
Loyola Marymount	Carlino	Zylstra	Haws	Sharp	Davies
at San Francisco	Carlino	Zylstra	Haws	Sharp	Davies
Pepperdine	Carlino	Zylstra	Haws	Sharp	Davies
at Santa Clara	Carlino	Zylstra	Haws	Sharp	Davies
Saint Mary's	Carlino	Zylstra	Haws	Sharp	Davies
San Diego	Carlino	Zylstra	Haws	Sharp	Davies
at Gonzaga	Carlino	Zylstra	Haws	Sharp	Davies
at Portland	Carlino	Zylstra	Haws	Sharp	Davies
at Pepperdine	Carlino	Zylstra	Haws	Sharp	Davies
Santa Clara	Carlino	Winder	Haws	Zylstra	Davies
at San Diego	Carlino	Zylstra	Haws	Sharp	Davies
San Francisco	Carlino	Zylstra	Haws	Sharp	Davies
Portland	Carlino	Cusick	Haws	Zylstra	Davies
Utah State	Carlino	Cusick	Haws	Zylstra	Davies
at Saint Mary's	Carlino	Cusick	Haws	Zylstra	Davies
Gonzaga	Carlino	Cusick	Haws	Zylstra	Davies

Cusick

Zylstra

Zylstra

(2)

Zylstra

Zylstra

Cusick

Cusick

Zylstra

Cusick

Winder

Haws

Haws

Haws

(3)

Haws

Haws

Haws

Haws

Haws

Haws

Haws

Zylstra

Austin

Austin

(4)

Sharp

Sharp

Austin

Sharp

Ambrosino

Zvlstra

Zvlstra

Austin

2012-13

33 (22-11)

33 (22-11)

30 (20-10)

29 (19-10)

1 (1-0)

12 (8-4)

22 (15-7)

4 (2-2)

1 (1-0)

Davies

Davies

Davies

(5)

Davies

Davies

Davies

Davies

Davies

Davies

Davies

Davies

Career

95 (72-23)

66 (50-16)

58 (40-18)

53 (37-16)

16 (13-3)

15 (10-5)

same

5 (3-2)

same

(2)

(3)

2012-13 BYU STARTING LINEUPS

(1)

Opponent

at Loyola Marymount

Won-Loss Records

vs. San Diego

Washington

Mercer

12-6

2-1

1-1

1-0

1-0

3-2

1-0

1-1		Carlino		Zylstra		Haws	
GAMES PLAYED				GAN	MES STARTER	D	
	20	012-13	(Career			
Brandon Davies	33	(22-11)	132	(105-27)	Bran	don Davies	
Brock Zylstra	33	(22-11)	116	6 (89-27)	Tyler	Haws	
Tyler Haws	33	(22-11)	68	(52-16)	Brock	k Zylstra	
Craig Cusick	Craig Cusick 33		68 (48-20)		Matt Carlino		
Nate Austin	33	(22-11)	68	(48-20)	Anso	n Winder	
Anson Winder	29	(19-10)	63	63 (45-18)		Cusick	
Josh Sharp	32	(21-11)	60 (41-19)		Josh	Sharp	
Matt Carlino	33	(22-11)	58	(40-18)	Nate Austin		
Agustin Ambrosino	30	(20-10)		same	Agus	tin Ambrosino	
Raul Delgado	25	5 (18-7)		same			
Cory Calvert	25	5 (17-8)		same			
lan Harward	22	2 (15-7)	(15-7) same				
Bronson Kaufusi	17	(11-6)		same			

Carlino

Carlino

Carlino

(1)

Carlino

Cusick

Carlino

Carlino

Cusick

Carlino

Carlino

Streak	12-13	Overall
Current won/loss streak	1 win	same
At home	1 win	same
On the road	1 win	same
On a neutral floor	1 loss	same
At home vs. Nonconference	9 wins	12 wins
At home vs. WCC	1 loss	same
On the road vs. Nonconference	1 loss	same
On the road vs. WCC	1 win	same
On a neutral floor vs. Nonconference	2 wins	same
On a neutral floor vs. WCC	1 loss	2 losses
At regular season tournament	2 losses	same
At WCC Tournament	1 loss	2 losses
NCAA Tournament	_	1 loss
At NIT	1 win	same
Games with a 3-point make	33	543

_		
	LEADS AND DEFICIT	S, BYU'S BIGGEST
	halftime lead	25 (twice, last vs. VT, 12/29/12)
	halftime lead lost in defeat	9 (48-39 vs. USF, 2/9/13)
	halftime deficit	19 (21-40 at Gonzaga, 1/24/13)
	halftime deficit erased in victory	11 (20-31 at Pepperdine, 1/31/13)
	overall lead	44 (92-48 vs. LMU, 1/3/13)
	margin of victory	41 (92-51 vs. LMU, 1/3/13)
	margin of defeat	21 (62-83 at Iowa State, 12/1/12)
	lead lost in defeat	16 (20-4 vs. SMC, 1/16/13)
	overall deficit	27 (50-77 vs. Florida St., 11/16/12)
		12 (19-31 vs. Utah, 12/8/12)
	deficit overcome in victory	12 (32-44 at USF, 1/5/13)
1		12 (22-34 at Pepperdine, 1/31/13)

HONORS CANDIDATES AND NOTES

(4)

(5)

BYU CAREER AND SEASON RANKINGS

CAREER				24. Michael Vranes 96-97, 98-00 78-201 .388
Points Name	Years	GP	Dointo	25. Danny Bower 1997-99 77-211 .365 26. Travis Hansen 2000-03 76-206 .370
1. Jimmer Fredette	2007-11	ur 139	Points 2599	<i>Tyler Haws</i> 09-10, 12-13 65-172 .378
2. Danny Ainge	1977-81	118	2467	
3. Michael Smith	83-84, 86-89	122	2319	Rebounds
4. Devin Durrant	78-80, 82-84	117	2285	Name Years GP Rebour
5. Russell Larson	1991-95	129	1885	1. Michael Smith 83-84, 86-89 122 922
6. Fred Roberts	1978-82	119	1841	2. Kresimir Cosic 1970-73 79 919
7. Jeff Chatman 8. Mekeli Wesley	1984-88 1997-01	122 115	1824 1740	2. Alan Taylor 1976-80 110 919 4. Greg Kite 1979-83 112 847
9. Mark Bigelow	98-99, 01-04	120	1740	5. Fred Roberts 1978-82 119 838
10. Ken Roberts	90-91,93-96	126	1652	6. Steve Trumbo 1978-82 116 835
11. Brandon David		132	1629	7. Russell Larson 1991-95 129 821
12. Lee Cummard	2005-09	131	1569	8. Brandon Davies 2009-13 132 812
13. Jonathan Tavemari		132	1519	9. John Benson 1954-57 78 803
14. Kresimir Cosic	1970-73	79	1513	10. Mark Handy 1973-77 96 801
15. Jay Cheesman 16. Roland Minson	1973-77 1948-51	103 106	1408 1407	11. Bruce Burton 1960-63 78 776 12. Ken Roberts 90-91, 93-96 126 753
17. Andy Toolson	84-85, 87-90	117	1388	12. Keil Roberts 90-91, 95-96 126 755 13. Herschel Pedersen 1953-56 73 721
18. Trent Plaisted	2004-08	103	1372	14. Jay Cheesman 1973-77 103 712
19. Joe Nelson	1947-50	89	1360	15. Jeff Chatman 1984-88 122 696
20. Marty Haws	1986-90	123	1337	16. Lee Cummard 2005-09 131 686
21. Dick Nemelka	1963-66	78	1299	16. Trent Plaisted 2004-08 103 686
22. Alan Taylor	1976-80	110	1284	18. John Fairchild 1963-65 53 678
23. Jackson Emery	05-06, 08-11	133	1235	19. Nick Mateljan 1951-54 77 673
24. Doug Richards	1971-74	78	1218	20. Jonathan Tavernari 2006-10 132 660
25. Gary Trost 26. Eldon Brinlev	87-88, 90-93	114	1205 1195	21. Kari Liimo 1966-69 76 655 22. Devin Durrant 78-80. 82-84 117 643
26. Eldon Brinley 27. Noah Hartsock	1927-31 2008-12	134	1195	22. Devin Durrant 78-80, 82-84 117 643 23. Mekeli Wesley 1997-01 115 617
28. Joe Richey	1950-53	89	1177	23. INERCI Wesley 1337-01 113 017
29. Randy Reid	1992-96	125	1170	Offensive Rebounds
30. Kari Liimo	1966-69	76	1156	Name Years GP Off Re
31. Elwood Romney	1929-33	—	1150	1. Ken Roberts 90-91, 93-96 126 268
32. Doug Howard	1967-70	79	1143	2. Russell Larson 1991-95 129 245
33. Travis Hansen	2000-03	86	1137	3. Brandon Davies 2009-13 132 235
34. Steve Schreiner	1988-91	93	1128	4. Trent Plaisted 2004-08 103 231
35. Mel Hutchins	47-48, 49-51	95 52	1123 1109	5. Gary Trost 87-88, 90-93 114 210 6. Lee Cummard 2005-09 131 202
36. John Fairchild 37. Gary Earnest	1963-65 1958-61	53 77	1109	6. Lee Cummard 2005-09 131 202 7. Keena Young 2004-07 188 201
38. Terrell Lyday	1999-01	66	1105	7. Recharoung 2004-07 100 201
	09-10, 12-13		1103	Assists
40. Mark Handy	1973-77	96	1098	Name Years GP Assist
41. Bruce Burton	1960-63	78	1089	1. Matt Montague 96-97, 99-02 122 570
42. Keena Young	2004-07	88	1068	2. Danny Ainge 1977-81 118 539
43. Scott Runia	1976-80	110	1051	3. Nathan Call 86-88, 90-92 129 528
44. Bernie Fryer	1970-72	55	1030	4. Jimmer Fredette 2007-11 139 515
45. Dave Eastis	1958-61	69	1015	5. Marty Haws 1986-90 123 502 6. Randy Reid 1992-96 125 458
Free Throw Perc	entage (Min	100 att	emnts)	7. Scott Runia 1976-80 110 405
Name		FTM-FTA		8. Lee Cummard 2005-09 131 372
1. Tyler Haws	09-10, 12-13	280-315	.889	9. Austin Ainge 2003-07 101 355
2. Jimmer Fredette	2007-11	627-711	.882	10. Fred Roberts 1978-82 119 341
3. Michael Smith	83-84, 86-89	431-491		11. Brian Taylor 82-84, 86-88 118 330
4. Lee Cummard	2005-09	294-349		12. Steve Craig 75-76, 78-81 112 329
5. Reid, Randy	1992-96	338-407		13. Michael Smith 83-84, 86-89 122 317
6. Mark Heslop	1988-92	101-122		14. Jackson Emery 05-06, 08-11 133 312
7. Brian Taylor 8. Nick Sanderson	82-84, 86-88 1991-93	229-277 181-219		15. Scott Sinek 1981-85 115 311 16. Marty Perry 1982-85 85 299
9. Gary Batchelor	1991-93	251-304		17. Ken Roberts 90-91, 93-96 126 272
10. Scott Runia	1976-80	161-195		18. Devin Durrant 78-80, 82-84 117 268
			-	19. Matt Carlino 2011-13 58 263
3-Point Field Go				20. Mark Bigelow 98-99, 01-04 120 260
Name		FGM-3FG		21. Mark Durrant 89-90, 92-95 128 258
1. Jimmer Fredette	2007-11	296-752		22. Chris Nikchevich 1982-85 88 250
2. Jonathan Tavernari	2006-10	265-698		23. Bob Capener 81-83, 85-87 97 235
3. Jackson Emery 4. Mark Bigelow	05-06, 08-11			24. Robbie Reid 1993-95 64 226
4. Mark Bigelow 5. Mike Rose	98-99, 01-04 2003-07	213-559 163-381		25. Nathan Cooper 95-96, 98-01 122 208 26. Brandon Davies 2009-13 132 206
5. Lee Cummard	2005-07	153-355		20. Brandon Davies 2009-13 132 200 27. Andy Toolson 84-85, 87-90 117 198
7. Andy Toolson	84-85, 87-90			28. Steve Trumbo 1978-82 116 195
B. Nick Sanderson	1991-93	129-350		29. Kevin Santiago 1988-90 59 193
9. Terrell Lyday	1999-01	127-321		30. Gary Trost 87-88, 90-93 114 186
	1988-92	126-283		31. Jonathan Tavernari 2006-10 132 182
10. Mark Heslop	83-84, 86-89			32. Michael Vranes 96-97, 98-00 63 171
11. Michael Smith	1000.00	114-355		33. Greg Ballif 77-78, 79-82 106 168
11. Michael Smith 12. Randy Reid	1992-96	113-281	.402	34. Brian Dignan 1997-99 55 157
11. Michael Smith 12. Randy Reid 13. Austin Ainge	2003-07		400	34. Ben Murdock 2006-08 66 157
11. Michael Smith 12. Randy Reid 13. Austin Ainge 14. Nathan Call	2003-07 86-88, 90-92	110-241		
11. Michael Smith 12. Randy Reid 13. Austin Ainge 14. Nathan Call 15. Jimmy Balderson	2003-07 86-88, 90-92 01-02, 04-07	110-241 109-294	.371	36. Mekeli Wesley 1997-01 115 154
11. Michael Smith 12. Randy Reid 13. Austin Ainge 14. Nathan Call 15. Jimmy Balderson 16. Todd Christensen	2003-07 86-88, 90-92 01-02, 04-07 95-96, 98-00	110-241 109-294 104-264	.371 .394	
 Michael Smith Randy Reid Austin Ainge Austin Ainge Nathan Call Jimmy Balderson Todd Christensen Robbie Reid 	2003-07 86-88, 90-92 01-02, 04-07 95-96, 98-00 1993-95	110-241 109-294 104-264 96-265	.371 .394 .362	36. Mekeli Wesley 1997-01 115 154 37. Travis Hansen 2000-03 86 150
11. Michael Smith 12. Randy Reid 13. Austin Ainge 14. Nathan Call 15. Jimmy Balderson 16. Todd Christensen 17. Robbie Reid 18. Brock Zylstra	2003-07 86-88, 90-92 01-02, 04-07 95-96, 98-00 1993-95 2009-13	110-241 109-294 104-264 96-265 93-267	.371 .394 .362 .348	36. Mekeli Wesley 1997-01 115 154 37. Travis Hansen 2000-03 86 150 Assists Per Game
 Michael Smith Randy Reid Austin Ainge Austin Ainge Nathan Call Jimmy Balderson Todd Christensen Robbie Reid 	2003-07 86-88, 90-92 01-02, 04-07 95-96, 98-00 1993-95	110-241 109-294 104-264 96-265	.371 .394 .362 .348 .354	36. Mekeli Wesley 1997-01 115 154 37. Travis Hansen 2000-03 86 150 Assists Per Game
11. Michael Smith 12. Randy Reid 13. Austin Ainge 14. Nathan Call 15. Jimmy Balderson 16. Todd Christensen 17. Robbie Reid 18. Brock Zylstra 19. Mekeli Wesley	2003-07 86-88, 90-92 01-02, 04-07 95-96, 98-00 1993-95 2009-13 1997-01	110-241 109-294 104-264 96-265 93-267 91-257 83-256	.371 .394 .362 .348 .354 .324	36. Mekeli Wesley 1997-01 115 154 37. Travis Hansen 2000-03 86 150 Assists Per Game Name Years GP Ast Av
11. Michael Smith 12. Randy Reid 13. Austin Ainge 14. Nathan Call 15. Jimmy Balderson 16. Todd Christensen 17. Robbie Reid 18. Brock Zylstra 19. Mekeli Wesley 20. Matt Carlino	2003-07 86-88, 90-92 01-02, 04-07 95-96, 98-00 1993-95 2009-13 1997-01 2011-13	110-241 109-294 104-264 96-265 93-267 91-257 83-256	.371 .394 .362 .348 .354 .324 .413	36. Mekeli Wesley 1997-01 115 154 37. Travis Hansen 2000-03 86 150 Assists Per Game Name Years GP Ast Av 1. Matt Montague 96-97, 99-02 122 570 4.:

5. Marty Haws	1986-90	123 502 4.1
Blocks		
Name	Years	GP Blocks
1. Greg Kite	1979-83	112 208
2. Shawn Bradley	1990-91	34 177
2. Noah Hartsock	2008-11	129 177
4. Russell Larson 5. Brandon Davies	1991-95 s 2009-13	100 166
6. Alan Taylor	1976-80	132 122 110 119
7. Jeff Chatman	1970-80	122 107
7. Trent Plaisted	2004-08	103 107
9. Lee Cummard	2005-09	131 106
Steals	M	00 01-1-
Name	Years	GP Steals 1 133 249
1. Jackson Emery 2. Danny Ainge	05-06, 08-11 1977-81	1 133 249 118 195
3. Marty Haws	1986-90	123 182
4. Jimmer Fredette	2007-11	139 167
5. Jonathan Tavernari	2006-10	132 165
6. Scott Sinek	1981-85	115 140
7. Nathan Call	86-88, 90-92	
8. Russell Larson	1991-95	129 131
9. Lee Cummard	2005-09	131 129
9. Brandon Davies	2009-2013	
11. Matt Montague	96-97, 99-02	2 122 124
12. Randy Reid	1992-96	125 118
13. Mark Bigelow	98-99, 01-04	4 120 116
14. Ken Roberts	90-91,93-96	6 126 104
15. Justin Weidauer	91-92, 95-98	8 85 102
16. Terrell Lyday	1999-01	66 99
17. Mekeli Wesley	1997-01	115 97
17. Matt Carlino	2011-13	58 97
19. Robbie Reid	1993-95	64 94
20. Scott Runia	1976-80	110 92
21. Mike Hall	2003-05	60 89
22. Rafael Araujo	2002-04	62 88
23. Mark Durrant	89-90, 92-95	
24. Jimmy Balderson 25. Brian Taylor	01-02, 04-07	
25. Andy Toolson	84-85, 87-90	
27. Marty Perry	1982-85	85 83
28. Bob Capener	81-83, 85-87	
28. Jeff Chatman	1984-88	122 82
30. Fred Roberts	1978-82	119 81
30. Brock Zylstra		116 81
32. Devin Durrant	78-80, 82-84	
33. Steve Craig	75-76, 78-8	
33. Nathan Cooper	95-96, 98-0	
33. Jared Miller	1990-93	88 76
36. Austin Ainge	2003-07	101 75
37. Brett Applegate	1982-84	60 74
Steals Per Game Name	Years	GP Steals Avg
1. Jackson Emery 05		133 249 1.87
2. Matt Carlino		58 97 1.67
3. Danny Ainge	1977-81	118 195 1.65
4. Terrell Lyday	1999-01	66 99 1.50
5. Mike Hall	2003-05	60 89 1.48
Marty Haws	1986-90	123 182 1.48
Wins Played In	Veene	CD Wine
Name	Years	GP Wins
1. Charles Abouo 2. Jimmer Fredette	2008-12 2007-11	141 113 139 112
3. Noah Hartsock	2007-11	139 112
4. Jackson Emery	05-06, 08-11	
5. Brandon Davies	2009-13	132 105
6. Jonathan Tavernari	2006-10	132 103
Double-Doubles		
Name	Years	DDs
1. Kresimir Cosic	1970-73	47
2. John Fairchild	1964-65	38
3. Alan Taylor	1976-80	34
 Steve Trumbo Michael Smith 	1978-82	30 9 29
6. Brett Applegate	83-84, 86-89 1982-84	9 29 28
 Breit Applegate Russell Larson 	1982-84 1991-95	28 27
8. Jay Cheesman	1991-95	26
9. Rafael Araujo	2002-04	20
9. Kari Liimo	1966-69	24
11. Mark Handy	1973-77	24
11. Brandon Davie		22

13. Bruce Burton	1960-63		21	
13. Paul Ruffner	1968-70		21	
15. Fred Roberts 16. Greg Kite	1978-82 1979-83		20 18	
16. Steve Kramer	1963-66		18	
18. Trent Plaisted	2004-08		17	
18. Ken Roberts	90-91, 93-9	96	17	
20. Jim Eakins 20. Tom Gneiting	1965-68 1984-87		16 16	
20. Iom drielung	1904-07		10	
SEASON Points Per Game				
Name	e Season	GP	Points	Avg
1. Jimmer Fredette	2010-11	37	1068	28.9
2. Devin Durrant	1983-84	31	866	27.9
 Michael Smith Danny Ainge 	1988-89 1980-81	29 32	765 782	26.4 24.4
5. Dick Nemelka	1965-66	32 25	702 599	24.4 24.0
6. Devin Durrant	1982-83	29	662	22.8
7. Kresimir Cosic	1971-72	26	581	22.3
8. Jimmer Fredette	2009-10	34	751	22.1
9. Timo Saarelainen 10. John Fairchild	1984-85 1964-65	29 28	639 602	22.0 21.5
11. Tyler Haws	2012-13	33	706	21.3
12. Michael Smith	1987-88	32	679	21.2
13. Danny Ainge	1977-78	30	632	21.1
14. John Fairchild	1963-64	25	507	20.3
15. Doug Richards	1973-74	26	527	20.3
Points				-
Name 1. Jimmer Fredette	Season 2010-11	GP 37	Points 1068	Avg 28.9
2. Devin Durrant	1983-84	31	866	20.9
3. Danny Ainge	1980-81	32	782	24.4
4. Michael Smith	1988-89	29	765	26.4
5. Jimmer Fredette	2009-10	34	751	22.1
 Tyler Haws Michael Smith 	2012-13 1987-88	33 32	706 679	21.4 21.2
8. Devin Durrant	1982-83	29	662	22.8
9. Michael Smith	1986-87	32	643	20.1
10. Timo Saarelainen	1984-85	29	639	22.0
Steals Per Game	e			
Name	Season	GP	Steals	Avg
1. Jackson Emery	2010-11	37	101	2.73
1. Jackson Emery 2. Jackson Emery	2010-11 2009-10	37 35	101 91	2.73 2.60
1. Jackson Emery	2010-11	37	101	2.73
1. Jackson Emery 2. Jackson Emery 3. Marty Haws 4. Danny Ainge 5. Robbie Reid	2010-11 2009-10 1989-90 1977-78 1994-95	37 35 30 30 32	101 91 66 60 61	2.73 2.60 2.20 2.00 1.91
1. Jackson Emery 2. Jackson Emery 3. Marty Haws 4. Danny Ainge 5. Robbie Reid 6. Terrell Lyday	2010-11 2009-10 1989-90 1977-78 1994-95 1999-00	37 35 30 30 32 33	101 91 66 60 61 62	2.73 2.60 2.20 2.00 1.91 1.88
1. Jackson Emery 2. Jackson Emery 3. Marty Haws 4. Danny Ainge 5. Robbie Reid 6. Terrell Lyday 7. Matt Carlino	2010-11 2009-10 1989-90 1977-78 1994-95 1999-00 2012-13	37 35 30 30 32 33 33	101 91 66 60 61 62 61	2.73 2.60 2.20 2.00 1.91 1.88 1.85
1. Jackson Emery 2. Jackson Emery 3. Marty Haws 4. Danny Ainge 5. Robbie Reid 6. Terrell Lyday	2010-11 2009-10 1989-90 1977-78 1994-95 1999-00	37 35 30 30 32 33	101 91 66 60 61 62	2.73 2.60 2.20 2.00 1.91 1.88
1. Jackson Emery 2. Jackson Emery 3. Marty Haws 4. Danny Ainge 5. Robbie Reid 6. Terrell Lyday 7. Matt Carlino 8. Danny Ainge	2010-11 2009-10 1989-90 1977-78 1994-95 1999-00 2012-13 1978-79	37 35 30 30 32 33 33 27	101 91 66 60 61 62 61 46	2.73 2.60 2.20 2.00 1.91 1.88 1.85 1.70
Jackson Emery Jackson Emery Jackson Emery Marty Haws A. Danny Ainge S. Robbie Reid G. Terrell Lyday X. Matt Carlino 8. Danny Ainge 9. Marty Haws	2010-11 2009-10 1989-90 1977-78 1994-95 1999-00 2012-13 1978-79 1988-89	37 35 30 30 32 33 33 27 29	101 91 66 60 61 62 61 46 48	2.73 2.60 2.20 1.91 1.88 1.85 1.70 1.66
Jackson Emery Jackson Emery Jackson Emery Jackson Emery Jackson Emery Joanny Ainge S. Robbie Reid G. Terrell Lyday 7. Matt Carlino 8. Danny Ainge 9. Marty Haws 10. Brett Applegate	2010-11 2009-10 1989-90 1977-78 1994-95 1999-00 2012-13 1978-79 1988-89	37 35 30 30 32 33 33 27 29	101 91 66 60 61 62 61 46 48	2.73 2.60 2.20 1.91 1.88 1.85 1.70 1.66
1. Jackson Emery 2. Jackson Emery 3. Marty Haws 4. Danny Åinge 5. Robbie Reid 6. Terrell Lyday 7. Matt Carlino 8. Danny Åinge 9. Marty Haws 10. Brett Applegate Steals Name 1. Jackson Emery	2010-11 2009-10 1989-90 1977-78 1994-95 1999-00 2012-13 1978-79 1988-89 1983-84 Season 2010-11	37 35 30 30 32 33 33 27 29 31 GP 37	101 91 66 60 61 62 61 46 48 51 Steals 101	2.73 2.60 2.20 2.00 1.91 1.88 1.85 1.70 1.66 1.65 Avg 2.73
1. Jackson Emery 2. Jackson Emery 3. Marty Haws 4. Danny Ainge 5. Robbie Reid 6. Terrell Lyday 7. Matt Carlino 8. Danny Ainge 9. Marty Haws 10. Brett Applegate Steals Name 1. Jackson Emery 2. Jackson Emery	2010-11 2009-10 1989-90 1977-78 1994-95 1999-00 2012-13 1978-79 1988-89 1983-84 Season 2010-11 2009-10	37 35 30 30 32 33 33 27 29 31 GP 37 35	101 91 66 60 61 62 61 46 48 51 Steals 101 91	2.73 2.60 2.20 1.91 1.88 1.85 1.70 1.66 1.65 Avg 2.73 2.60
1. Jackson Emery 2. Jackson Emery 3. Marty Haws 4. Danny Ainge 5. Robbie Reid 6. Terrell Lyday 7. Matt Carlino 8. Danny Ainge 9. Marty Haws 10. Brett Applegate Steals Name 1. Jackson Emery 2. Jackson Emery 3. Marty Haws	2010-11 2009-10 1989-90 1997-78 1994-95 1999-00 2012-13 1978-79 1988-89 1983-84 Season 2010-11 2009-10 1989-90	37 35 30 30 32 33 33 27 29 31 GP 37 35 30	101 91 66 60 61 62 61 46 48 51 Steals 101 91 66	2.73 2.60 2.20 2.00 1.91 1.88 1.85 1.70 1.66 1.65 Avg 2.73 2.60 2.20
1. Jackson Emery 2. Jackson Emery 3. Marty Haws 4. Danny Ainge 5. Robbie Reid 6. Terrell Lyday 7. Matt Carlino 8. Danny Ainge 9. Marty Haws 10. Brett Applegate Steals Name 1. Jackson Emery 2. Jackson Emery	2010-11 2009-10 1989-90 1977-78 1994-95 1999-00 2012-13 1978-79 1988-89 1983-84 Season 2010-11 2009-10	37 35 30 30 32 33 33 27 29 31 GP 37 35	101 91 66 60 61 62 61 46 48 51 Steals 101 91	2.73 2.60 2.20 1.91 1.88 1.85 1.70 1.66 1.65 Avg 2.73 2.60
1. Jackson Emery 2. Jackson Emery 3. Marty Haws 4. Danny Ainge 5. Robbie Reid 6. Terrell Lyday 7. Matt Carlino 8. Danny Ainge 9. Marty Haws 10. Brett Applegate Steals Mame 1. Jackson Emery 2. Jackson Emery 3. Marty Haws 4. Terrell Lyday 5. Matt Carlino 5. Robbie Reid	2010-11 2009-10 1989-90 1997-78 1999-00 2012-13 1988-89 1988-89 1983-84 Season 2010-11 2009-10 1989-90 1999-00 1999-00 1999-05	37 35 30 32 33 33 27 29 31 GP 37 35 30 33 33 33 32	101 91 66 60 61 62 61 46 48 51 Steals 101 91 66 62 61 61	2.73 2.60 2.20 2.00 1.91 1.88 1.85 1.70 1.66 1.65 Avg 2.73 2.60 2.20 1.88 1.85 1.91
1. Jackson Emery 2. Jackson Emery 3. Marty Haws 4. Danny Ainge 5. Robbie Reid 6. Terrell Lyday 7. Matt Cardino 8. Danny Ainge 9. Marty Haws 10. Brett Applegate Steals Name 1. Jackson Emery 2. Jackson Emery 3. Marty Haws 4. Terrell Lyday 5. Mobie Reid 7. Danny Ainge	2010-11 2009-10 1977-78 1994-95 1999-00 2012-13 1978-79 1988-89 1983-84 Season 2010-11 2009-10 1989-90 1999-00 2012-13 1994-95 1994-95 1994-95	37 35 30 32 33 33 27 29 31 GP 37 35 30 33 33 32 32 30	101 91 66 60 61 62 61 46 48 51 Steals 101 91 66 62 61 61 60	2.73 2.60 2.20 2.00 1.91 1.88 1.85 1.70 1.66 1.65 Avg 2.73 2.60 2.20 1.88 1.85 1.91 2.00
1. Jackson Emery 2. Jackson Emery 3. Marty Haws 4. Danny Ainge 5. Robbie Reid 6. Terrell Lyday 7. Matt Carlino 8. Danny Ainge 9. Marty Haws 10. Brett Applegate Steals Name 1. Jackson Emery 2. Jackson Emery 2. Jackson Emery 2. Jackson Emery 3. Marty Haws 4. Terrell Lyday 5. Robbie Reid 7. Danny Ainge 8. Brett Applegate	2010-11 2009-10 1989-90 1977-78 1994-95 1999-00 2012-13 1978-79 1978-79 1978-79 1978-79 1988-80 2010-11 2009-10 1989-90 2012-13 1994-95 1997-78	37 35 30 32 33 32 33 27 29 31 GP 37 35 30 33 32 30 31	101 91 66 60 61 62 67 46 48 51 Steals 101 91 66 62 61 61 60 51	2.73 2.60 2.20 2.00 1.91 1.88 1.85 1.70 1.66 1.65 2.73 2.60 2.20 2.20 1.88 4.85 1.89 2.00 1.65
1. Jackson Emery 2. Jackson Emery 3. Marty Haws 4. Danny Ainge 5. Robbie Reid 6. Terrell Lyday 7. Matt Cardino 8. Danny Ainge 9. Marty Haws 10. Brett Applegate Steals Name 1. Jackson Emery 2. Jackson Emery 3. Marty Haws 4. Terrell Lyday 5. Mobie Reid 7. Danny Ainge	2010-11 2009-10 1977-78 1994-95 1999-00 2012-13 1978-79 1988-89 1983-84 Season 2010-11 2009-10 1989-90 1999-00 2012-13 1994-95 1994-95 1994-95	37 35 30 32 33 33 27 29 31 GP 37 35 30 33 33 32 32 30	101 91 66 60 61 62 61 46 48 51 Steals 101 91 66 62 61 61 60	2.73 2.60 2.20 2.00 1.91 1.88 1.85 1.70 1.66 1.65 Avg 2.73 2.60 2.20 1.88 1.85 1.91 2.00
1. Jackson Emery 2. Jackson Emery 3. Marty Haws 4. Danny Ainge 5. Robbie Reid 6. Terrell Lyday 7. Matt Carlino 8. Danny Ainge 9. Marty Haws 10. Brett Applegate Steals Name 1. Jackson Emery 3. Marty Haws 4. Terrell Lyday 5. Matt Carlino 5. Robbie Reid 7. Danny Ainge 8. Brett Applegate 8. Brandon Davies	2010-11 2009-10 1989-90 1997-78 1999-00 2012-13 1988-89 1983-84 Season 2010-11 2009-10 1989-90 1999-00 2012-13 1994-95 1977-78 1984-95 1977-78	37 35 30 32 33 33 37 29 31 GP 37 35 30 33 32 30 31 35	101 91 66 60 61 62 61 46 48 51 Steals 51 61 60 51 51	2.73 2.60 2.20 2.00 1.91 1.88 1.855 1.70 1.66 1.65 2.73 2.60 2.20 1.88 1.85 1.91 2.00 1.65 1.46
1. Jackson Emery 2. Jackson Emery 3. Marty Haws 4. Danny Ainge 5. Robbie Reid 6. Terrell Lyday 7. Matt Carlino 8. Danny Ainge 9. Marty Haws 10. Brett Applegate Steals Name 1. Jackson Emery 2. Jackson Emery 2. Jackson Emery 2. Jackson Emery 2. Jackson Emery 3. Marty Haws 4. Terrell Lyday 5. Robbie Reid 7. Danny Ainge 8. Brett Applegate 8. Brandon Davies 10. Jinmer Fredette 10. Jonathan Tavernar	2010-11 2009-10 1989-90 1997-78 1999-00 2012-13 1988-89 1983-84 Season 2010-11 2009-10 1989-90 1999-00 2012-13 1994-95 1977-78 1984-95 1977-78	37 35 30 32 33 32 27 29 31 32 37 35 30 33 32 30 31 35 30 31 35 33	101 91 66 60 61 62 61 46 48 51 Steals 101 91 66 62 61 61 61 60 51 51 50	2.73 2.60 2.20 2.00 1.91 1.88 1.85 1.70 1.66 1.65 2.73 2.60 2.20 1.88 1.91 2.00 1.65 1.91 2.00 1.65
Jackson Emery Jackson Emery Jackson Emery Jackson Emery Jachy Haws Loanny Ainge S. Robbie Reid Terrell Lyday 7. Matt Carlino 8. Danny Ainge Jobie Reid Jobie Reid Jobie Reid Jobie Reid Jackson Emery Johnny Ainge Bratd Applegate B. Brandon Davies Joanny Ainge Single GAME Points	2010-11 2009-10 1989-90 1977-78 1999-00 2012-13 1988-89 1988-89 1983-84 Season 2010-11 2009-10 1989-90 2012-13 1994-95 1977-78 1983-84 1983-84 2011-12 2008-09 i 2009-10	37 35 30 32 33 32 27 29 31 GP 37 35 30 33 32 30 33 32 30 31 5 33 33 32 30 33 33 32 30 33 33 32 33 33 33 33 33 33 33 33 33 33	101 91 66 60 61 62 61 46 48 51 Steals 101 91 66 62 61 61 61 60 51 51 50	2.73 2.60 2.20 1.91 1.88 1.85 1.70 1.66 1.65 Avg 2.73 2.60 2.20 1.88 1.85 1.91 2.00 1.65 1.46 1.52 1.39
Jackson Emery Jackson Emery Jackson Emery Jackson Emery Jackson Emery Jackson Emery Jackson Enery Mary Havs Danny Ainge Johr Havs Johr Havs Johr Havs Johr Havs Jackson Emery Johr Havs Jackson Emery Johr Havs J	2010-11 2009-10 1989-90 1977-78 1994-95 1999-00 2012-13 1978-79 1988-89 1983-84 Season 2010-11 2009-10 1989-90 2012-13 1989-90 2012-13 1989-90 2012-13 1983-84 2011-12 2009-10	37 35 30 30 32 33 32 37 29 31 GP 37 35 30 33 32 30 31 35 33 32 30 31 35 33 36 MP	101 91 66 60 61 62 61 46 48 51 Steals 101 91 66 62 61 60 51 51 50	2.73 2.60 2.20 1.91 1.88 7.85 1.70 1.66 1.65 2.73 2.60 2.20 2.20 1.88 Avg 2.73 2.60 2.20 1.88 1.85 1.91 2.00 1.65 1.49 1.52 1.39
J. Jackson Emery J. Jackson Emery J. Jackson Emery J. Marty Haws J. Danny Ainge S. Robbie Reid G. Terrell Lyday 7. Matt Carlino S. Danny Ainge Marty Haws 10. Brett Applegate Steals Name J. Jackson Emery Ja	2010-11 2009-10 1989-90 1977-78 1994-95 1999-00 2012-13 1978-79 1978-79 1978-79 1978-79 1978-78 1988-89 1988-84 2010-11 2009-10 1989-90 2012-13 1994-95 1999-00 2012-13 1994-95 1997-78 1983-84 2011-12 2008-09 i 2009-10	37 35 30 30 32 33 32 27 29 31 37 35 30 31 35 30 31 35 33 32 30 31 35 33 32 30 31 8 32 30 31 8 9 9 9 9 9 9 9 9 9 9 9 9 9 9 9 9 9 9	101 91 66 60 61 62 61 46 48 51 Steals 101 91 66 62 61 61 60 51 51 50 50	2.73 2.60 2.20 1.91 1.88 7.85 1.70 1.66 1.65 2.73 2.60 2.20 1.88 7.85 1.91 2.00 1.65 1.46 1.52 1.39 Points 52
Jackson Emery Jackson Emery Jackson Emery Jackson Emery Jackson Emery Jackson Emery Jackson Enery Mary Havs Danny Ainge Johr Havs Johr Havs Johr Havs Johr Havs Jackson Emery Johr Havs Jackson Emery Johr Havs J	2010-11 2009-10 1989-90 1977-78 1994-95 1999-00 2012-13 1978-79 1988-89 1983-84 Season 2010-11 2009-10 1989-90 2012-13 1989-90 2012-13 1989-90 2012-13 1983-84 2011-12 2009-10	37 35 30 30 32 33 32 27 29 31 32 37 35 30 33 33 32 30 31 35 33 36 ent New N Arizon	101 91 66 60 61 62 61 46 48 51 Steals 101 91 66 62 61 61 60 51 51 50 50	2.73 2.60 2.20 1.91 1.88 7.85 1.70 1.66 1.65 2.73 2.60 2.20 2.20 1.88 Avg 2.73 2.60 2.20 1.88 1.85 1.91 2.00 1.65 1.49 1.52 1.39
I. Jackson Emery 2. Jackson Emery 3. Marty Haws 4. Danny Ainge 5. Robbie Reid 6. Terrell Lyday 7. Matt Carlino 8. Danny Ainge 9. Marty Haws 10. Brett Applegate Steals Name 1. Jackson Emery 2. Jackson Emery 2. Jackson Emery 3. Marty Haws 4. Terrell Lyday 5. Matt Carlino 5. Robbie Reid 7. Danny Ainge 8. Brett Applegate 8. Brandon Davies 10. Jonathan Tavemar SINGLE GAME Points Name 1. Jimmer Fredette 3. Jimmer Fredette 3. Bob Skousen	2010-11 2009-10 1989-90 1977-78 1994-95 1999-00 2012-13 1978-79 1988-89 1983-84 Season 2010-11 2009-10 1989-90 1999-00 2012-13 1994-95 2012-13 1994-95 2012-13 1994-95 2012-13 1994-95 2012-13 1994-95 2012-13 1994-95 2012-13 1994-95 2012-13 1994-95 2012-13	37 35 30 30 32 33 32 32 31 37 35 30 33 32 30 31 35 33 32 30 31 35 33 32 30 31 35 32 30 31 35 32 30 31 35 32 30 31 37 37 35 30 30 30 30 30 32 33 33 33 33 33 33 33 33 33 33 33 33	101 91 66 60 61 62 61 46 48 51 Steals 101 91 66 62 61 61 60 51 51 50 50	2.73 2.60 2.20 2.20 1.91 1.88 1.70 1.66 1.65 Avg 2.73 2.60 2.20 1.88 1.85 1.91 2.60 1.65 1.46 1.52 1.39 Points 52 49 47 47
I. Jackson Emery 2. Jackson Emery 3. Marty Haws 4. Danny Ainge 5. Robbie Reid 6. Terrell Lyday 7. Matt Carlino 8. Danny Ainge 9. Marty Haws 10. Brett Applegate Steals Name 1. Jackson Emery 2. Jackson Emery 2. Jackson Emery 3. Marty Haws 4. Terrell Lyday 5. Mobbie Reid 5. Robbie Reid 5. Robbie Reid 5. Robbie Reid 5. Robbie Reid 7. Danny Ainge 8. Brett Applegate 8. Brandon Davies 10. Jonathan Tavemar SINGLE GAME Points Mame 1. Jimmer Fredette 3. Jimmer Fredette 3. Bob Skousen 5. Jimmer Fredette	2010-11 2009-10 1989-90 1977-78 1994-95 1999-00 2012-13 1978-79 1978-79 1978-79 1978-79 1978-78 1988-89 1988-84 2010-11 2009-10 1989-90 2012-13 1994-95 1999-00 2012-13 1994-95 1997-78 1983-84 2011-12 2008-09 i 2009-10 Date, Oppor 3/11/11, vs. 12/28/09, at 1/11/11, atL 12/26/i, UG	37 35 30 30 32 33 33 27 29 31 37 35 30 33 37 35 30 33 37 35 30 33 33 33 36 New M Arizou	101 91 66 60 61 62 61 46 48 51 91 91 91 66 62 61 61 60 51 51 50 50	2.73 2.60 2.20 2.20 1.91 1.88 1.85 1.70 1.66 1.65 2.73 2.60 1.88 1.87 1.91 1.65 1.46 1.65 1.91 1.91 1.83 1.91 2.20 2.20 1.88 1.93 1.94 1.94 1.95 1.94 1.95 1.97 1.96 1.97 1.97 1.98 1.99 1.99 1.99 1.99 1.99 1.99 1.99 1.99 1.99 1.99 1.99 1.99 1.99 1.99 1.99 1.99 1.99 1.99 1.99 1.99 1.99 1.99 1.99 1.99 1.99 1.99 1.99 1.99 1.99 1.99 1.99 1.99 1.99 1.99 1.99 1.99 1.99 1.99 1.99 1.99 1.99 1.99 1.99 1.99 1.99 1.99 1.99 1.99 1.99 1.99 1.99 1.99 1.99 1.99 1.99 1.99 1.99 1.99 1.99 1.99 1.99 1.99 1.99 1.99 1.99 1.99 1.99 1.99 1.99 1.99 1.99 1.99 1.99 1.99 1.99 1.99 1.99 1.99 1.99 1.99 1.99 1.99 1.99 1.99 1.99 1.99 1.99 1.99 1.99 1.99 1.99 1.99 1.99 1.99 1.99 1.99 1.99 1.99 1.99 1.99 1.99 1.99 1.99 1.99 1.99 1.99 1.99 1.99 1.99 1.99 1.99 1.99 1.99 1.99 1.99 1.99 1.99 1.99 1.99 1.99 1.99 1.99 1.99 1.99 1.99 1.99 1.99 1.99 1.99 1.99 1.99 1.99 1.99 1.99 1.99 1.99 1.99 1.99 1.99 1.99 1.99 1.99 1.99 1.99 1.99 1.99 1.99 1.99 1.99 1.99 1.99 1.99 1.99 1.99 1.99 1.99 1.99 1.99 1.99 1.99 1.99 1.99 1.99 1.99 1.99 1.99 1.99 1.99 1.99 1.99 1.99 1.99 1.99 1.99 1.99 1.99 1.99 1.99 1.99 1.99 1.99 1.99 1.99 1.99 1.99 1.99 1.99 1.99 1.99 1.99 1.99 1.99 1.99 1.99 1.99 1.99 1.99 1.99 1.99 1.99 1.99 1.99 1.99 1.99 1.99 1.99 1.99 1.99 1.99 1.99 1.99 1.99 1.99 1.99 1.99 1.99 1.99 1.99 1.99 1.99 1.99 1.99 1.99 1.99 1.99 1.99 1.99 1.99 1.99 1.99 1.99 1.99 1.99 1.99 1.99 1.99 1.99 1.99 1.99 1.99 1.99 1.99 1.99 1.99 1.99 1.99 1.99 1.99 1.99 1.99 1.99 1.99 1.99 1.99 1.99 1.99 1.99 1.99 1.99 1.99 1.99 1.99 1.9
Jackson Emery Jackson Emery Jackson Emery Jackson Emery Jachy Mays Anny Minge Shobbie Reid Firent Lyday 7. Matt Carlino Shany Ainge Jackson Emery Jackson Emery	2010-11 2009-10 1989-90 1977-78 1994-95 1999-00 2012-13 1978-79 1988-89 1983-84 Season 2010-11 2009-10 1989-90 2012-13 1999-00 2012-13 1994-95 1997-78 1993-84 2011-12 2008-09 i 2009-10 Date, Oppor 3/11/11, vs. 12/28/09, at 1/11/11, at 12/28/09, at	37 35 30 30 32 33 32 33 32 7 29 31 32 33 32 30 31 35 33 32 30 31 35 33 32 30 31 35 33 32 30 31 4 7 7 29 31 8 9 7 7 29 31 8 9 8 9 9 31 8 9 9 9 31 8 9 9 9 31 8 9 9 9 9 31 8 9 9 9 31 8 9 9 9 9 31 8 9 9 9 31 8 9 9 9 31 8 9 9 9 31 8 9 9 9 31 8 9 9 9 31 8 9 9 9 31 8 9 9 9 31 8 9 9 9 31 8 9 9 9 31 8 9 9 31 8 9 9 31 8 9 9 31 8 9 9 9 31 8 9 9 9 31 8 3 9 9 9 31 8 3 9 9 9 31 8 3 9 9 9 31 8 3 9 9 9 31 8 3 9 9 9 31 8 3 3 3 3 3 3 3 3 3 3 3 3 3 3 3 3 3	101 91 66 60 61 62 67 46 48 51 91 91 91 62 67 61 62 61 62 61 61 51 50 50	2.73 2.60 2.20 2.20 1.91 1.88 1.85 1.70 1.66 1.65 2.73 2.60 2.20 1.88 1.87 1.65 1.46 1.52 1.39 Points 52 49 47 45 44
I. Jackson Emery 2. Jackson Emery 3. Marty Haws 4. Danny Ainge 5. Robbie Reid 6. Terrell Lyday 7. Matt Carlino 8. Danny Ainge 9. Marty Haws 10. Brett Applegate Steals Name 1. Jackson Emery 2. Jackson Emery 2. Jackson Emery 3. Marty Haws 4. Terrell Lyday 5. Mobbie Reid 5. Robbie Reid 5. Robbie Reid 5. Robbie Reid 5. Robbie Reid 7. Danny Ainge 8. Brett Applegate 8. Brandon Davies 10. Jonathan Tavemar SINGLE GAME Points Mame 1. Jimmer Fredette 3. Jimmer Fredette 3. Bob Skousen 5. Jimmer Fredette	2010-11 2009-10 1989-90 1977-78 1994-95 1999-00 2012-13 1978-79 1978-79 1978-79 1978-79 1978-78 1988-89 1988-84 2010-11 2009-10 1989-90 2012-13 1994-95 1999-00 2012-13 1994-95 1997-78 1983-84 2011-12 2008-09 i 2009-10 Date, Oppor 3/11/11, vs. 12/28/09, at 1/11/11, atL 12/26/i, UG	37 35 30 30 32 33 32 37 29 31 GP 37 35 30 31 32 30 31 35 33 32 30 31 35 33 36 Hent New M Arizon Itah Arizon Itah	101 91 66 60 61 62 61 46 48 51 Steals 51 51 50 50 Steals 61 61 60 51 51 50 50 80 80 80 80 80 80 80 80 80 80 80 80 80	2.73 2.60 2.20 2.20 1.91 1.88 1.85 1.70 1.66 1.65 2.73 2.60 1.88 1.87 1.91 1.65 1.46 1.65 1.91 1.91 1.83 1.91 2.20 2.20 1.88 1.93 1.94 1.94 1.95 1.94 1.95 1.97 1.96 1.97 1.97 1.98 1.99 1.99 1.99 1.99 1.99 1.99 1.99 1.99 1.99 1.99 1.99 1.99 1.99 1.99 1.99 1.99 1.99 1.99 1.99 1.99 1.99 1.99 1.99 1.99 1.99 1.99 1.99 1.99 1.99 1.99 1.99 1.99 1.99 1.99 1.99 1.99 1.99 1.99 1.99 1.99 1.99 1.99 1.99 1.99 1.99 1.99 1.99 1.99 1.99 1.99 1.99 1.99 1.99 1.99 1.99 1.99 1.99 1.99 1.99 1.99 1.99 1.99 1.99 1.99 1.99 1.99 1.99 1.99 1.99 1.99 1.99 1.99 1.99 1.99 1.99 1.99 1.99 1.99 1.99 1.99 1.99 1.99 1.99 1.99 1.99 1.99 1.99 1.99 1.99 1.99 1.99 1.99 1.99 1.99 1.99 1.99 1.99 1.99 1.99 1.99 1.99 1.99 1.99 1.99 1.99 1.99 1.99 1.99 1.99 1.99 1.99 1.99 1.99 1.99 1.99 1.99 1.99 1.99 1.99 1.99 1.99 1.99 1.99 1.99 1.99 1.99 1.99 1.99 1.99 1.99 1.99 1.99 1.99 1.99 1.99 1.99 1.99 1.99 1.99 1.99 1.99 1.99 1.99 1.99 1.99 1.99 1.99 1.99 1.99 1.99 1.99 1.99 1.99 1.99 1.99 1.99 1.99 1.99 1.99 1.99 1.99 1.99 1.99 1.99 1.99 1.99 1.99 1.99 1.99 1.99 1.99 1.99 1.99 1.99 1.99 1.99 1.99 1.99 1.99 1.99 1.99 1.99 1.99 1.99 1.99 1.99 1.99 1.99 1.99 1.99 1.99 1.99 1.99 1.99 1.99 1.99 1.99 1.99 1.99 1.99 1.99 1.99 1.99 1.99 1.99 1.99 1.99 1.99 1.99 1.99 1.99 1.99 1.99 1.99 1.99 1.99 1.99 1.99 1.99 1.99 1.99 1.99 1.99 1.99 1.99 1.99 1.99 1.99 1.99 1.99 1.99 1.99 1.99 1.99 1.99 1.99 1.99 1.99 1.99 1.99 1.99 1.99 1.99 1.99 1.99 1.99 1.99 1.99 1.99 1.99 1.99 1.99 1.99 1.99 1.99 1.99 1.99 1.99 1.99 1.99 1.99 1.99 1.9
Jackson Emery John Ainge S. Robbie Reid G. Terrell Lyday T. Matt Carlino S. Danny Ainge Jackson Emery Johnary Ainge Brett Applegate B. Brandon Davies J. Jinmer Fredette J. Jonathan Taveman SINGLE GAME Points Name J. Jimmer Fredette	2010-11 2009-10 1989-90 1994-95 1999-00 2012-13 1978-79 1988-89 1988-89 1988-89 1988-84 Season 2010-11 2009-10 1999-00 2012-13 1999-00 2012-13 1999-00 2012-13 1994-95 1977-78 1997-78 1998-84 2011-12 2008-09 i 2009-10 2012-13 1948-95 1977-78 1998-90 2012-13 1949-95 1977-78 1998-90 2012-13 1949-95 1977-78 1998-90 2012-13 1998-90 2012-13 1998-90 2012-13 1998-90 2012-13 1997-90 2012-13 1999-00 2012-13 1997-90 2012-13 1999-00 2012-13 1999-00 2012-13 1999-00 2012-13 1999-00 2012-13 1999-00 2012-13 1999-00 2012-13 1999-00 2012-13 1999-00 2012-13 1999-00 2012-13 1998-90 2012-13 1998-90 2012-13 1998-90 2012-13 1998-90 2012-13 1998-90 2012-13 1997-78 1998-90 2012-13 1997-78 1998-90 2012-13 1997-78 1998-90 2012-13 1997-78 1998-90 2012-13 1997-78 1998-90 2012-13 1997-78 1998-90 2012-13 1997-78 1998-90 1997-78 1997-78 1998-90 1977-78 1998-90 1977-78 1992-90 2010-11 2008-00 10 12/2009-10 12/2009-10 2012-13 2010-11 2009-10 2012-13 2010-11 2009-10 2012-13 2010-11 2009-10 2012-13 1992-00 2012-13 1992-00 2012-13 1992-00 2012-13 1992-00 2012-13 1992-00 2012-13 1992-00 2012-13 2010-11 2009-10 1992-00 2012-13 1992-00 1992	37 35 30 32 33 32 27 29 31 32 37 35 30 33 32 30 31 35 33 36 9 9 1 35 33 36 9 9 1 0 1 35 33 36 9 1 35 30 0 1 2 9 1 1 37 1 35 30 1 2 2 31 33 33 33 33 33 33 33 33 33 33 33 33	101 91 96 60 60 61 62 61 62 61 62 61 60 51 50 50 0 80 80 80 80 80 80 80 80 80 80 80 80	2.73 2.60 2.20 2.20 1.91 1.88 7.85 1.70 1.66 1.65 Avg 2.73 2.60 1.88 7.85 1.70 1.66 1.65 1.46 1.52 1.39 Points 52 49 47 47 45 44 43 42
I. Jackson Emery 2. Jackson Emery 2. Jackson Emery 3. Marty Haws 4. Danny Ainge 5. Robbie Reid 6. Terrell Lyday 7. Matt Carlino 8. Danny Ainge 9. Marty Haws 10. Brett Applegate Steals Name 1. Jackson Emery 2. Jackson Emery 2. Jackson Emery 3. Marty Haws 4. Terrell Lyday 5. Matt Carlino 5. Robbie Reid 7. Danny Ainge 8. Brett Applegate 8. Brandon Davies 10. Jonathan Tavemar SINGLE GAME Points Name 1. Jimmer Fredette 3. Jimmer Fredette 3. Bob Skousen 5. Jimmer Fredette 8. Jimmer Fredette	2010-11 2009-10 1989-90 1977-78 1994-95 1999-00 2012-13 1978-79 1988-89 1983-84 Season 2010-11 2009-10 2012-13 1984-90 1999-00 2012-13 1984-90 1999-00 2012-13 1984-90 1999-00 2012-13 1984-90 1997-78 1983-84 2011-12 2009-10 Date, Oppor 3/11/11, vs. 1 2/28/09, at 1/12/11, ta 1/26/11, Sa 1/26/11, Sa	37 35 30 32 33 32 27 29 31 32 37 35 30 33 32 30 31 35 33 36 9 9 1 35 33 36 9 9 1 0 1 35 33 36 9 1 35 30 0 1 2 9 1 1 37 1 35 30 1 2 2 31 33 33 33 33 33 33 33 33 33 33 33 33	101 91 96 60 60 61 62 61 62 61 62 61 60 51 50 50 0 80 80 80 80 80 80 80 80 80 80 80 80	2.73 2.60 2.20 2.20 1.91 1.88 7.85 1.70 1.66 1.65 Avg 2.73 2.60 1.88 7.85 1.70 1.66 1.65 1.46 1.52 1.39 Points 52 49 47 47 45 44 43 42


BYU'S RECORD WHEN		
Venue	2012-13	Under Rose
Overall	22-11	207-65
Home	14-3	116-11
Away	6-5	62-35
Neutral	2-3	29-19
Lead at the half/end of game	2012-13	Under Rose
BYU leads at the half	17-4	174-19
Opponent leads at the half	5-7	28-42
Score tied at the half	0-0	5-4
BYU leads w/5 min left	21-2	196-7
Opponent leads w/5 min left	1-9	9-57
Score tied w/5 min left	0-0	2-1
BYU leads w/1 min left	22-0	202-0
Opponent leads w/1 min left	0-10	3-61
Score tied w/1 min left	0-1	2-4
Game goes into overtime	0-0	6-3
BYU scores	2012-13	Under Rose
100-plus points	0-0	9-0
90-99 points	5-0	35-0
80-89 points	10-1	67-7
70-79 points	5-1	74-20
60-69 points	2-8	19-32
60 or less points	0-1	3-6
Opponent scores	2012-13	Under Rose
100-plus points	0-0	1-0
90-99 points	0-1	3-6
80-89 points	0-3	9-22
70-79 points	7-6	38-31
60-69 points	10-1	92-6
50-59 points	5-0	47-0
50 or less points	0-0	18-0
BYU double figure scorers	2012-13	Under Rose
One player in double figures	0-0	1-4
Two players in double figures	2-4	24-18
Three players in double figures	15-4	83-29
Four players in double figures	4-2	67-12
Five players in double figures	1-1	26-2
Six players in double figures	0-0	6-0
Shooting and rebounding	2012-13	Under Rose
BYU shoots 50% or better	11-2	92-9
Opponent shoots 50% or better	1-4	13-25
BYU outshoots opponent	18-3	169-13
Opponent outshoots BYU	4-8	37-50
Teams shoot equal FG%	0-0	1-2
BYU outrebounds opponent	18-3	158-16
Opponent outrebounds BYU	3-8	40-46
BYU, opponent tie in rebounds	1-0	9-3
Wins, losses and rest	2012-13	Under Rose
Coming off a win	13-8	153-53
Coming off a loss	9-3	54-12
Two-plus days between games	16-8	178-51
One day between games	6-2	20-4
Playing the next day	0-1	9-10
Days	2012-13	Under Rose
· / -	0-0	2-0
Monday		
Monday Tuesday	4-0	32-3
Tuesday	4-0 2-1	32-3 47-11
Tuesday Wednesday	2-1	47-11
Tuesday		

BYU'S RECORD WHI On television	2012-13	Under Rose
All games on TV	22-10	171-58
On BYUtv	16-2	52-6
On ESPN	1-0	1-1
On ESPN2	0-4	2-10
On ESPNU	3-2	8-3
	2-0	2-0
On TWC/Root Sports On truTV	0-2	1-2
On truiv		4-5
	0-0	
Top 25	2012-13	Under Rose
vs. a top 25 opponent	0-3	8-19
as a top 25 team	0-0	57-16
Months	2012-13	Under Rose
November	5-2	38-8
December	5-2	49-13
January	7-2	49-17
February	3-4	45-11
March	2-1	26-16
Margin of victory/defeat	2012-13	Under Rose
1-4 points	5-2	21-14
5-9 points	0-3	35-16
10-15 points	4-3	51-20
16-19 points	6-1	25-11
20-29 points	4-2	46-4
30-39 points	2-0	18-0
40-49 points	1-0	7-0
50+ points	0-0	4-0
DUNKS		•
DUNKS	0010.10	
Brandon Davies	2012-13 28	Career 85
Nate Austin	7	11
	2	4
Brock Zylstra	4	
Tyler Haws		6
Josh Sharp	10	11
Anson Winder	1	2
Raul Delgado	1	1
Matt Carlino	1	1
BYU	54	-
Opponents	39	

FREE TH	ROW	STREAKS
Haws	50	2/13/10 - 11/9/12
Haws	26	12/8/12 - 12/29/12
Haws	21	2/28/13 - 3/8/13
Haws	19	11/21/12 - 11/28/12
Haws	15	11/9/12 - 11/17/12
Haws	15	1/16/13 - 1/24/13
Haws	14	12/29/12 - 1/5/13
Davies	12	11/21/12 - 11/28/12
Davies	12	2/16/13 - 2/21/13
Haws	12	2/7/13 - 2/16/13
Haws	12	2/19/13 - 2/21/13
Carlino	12	1/26/13 - 2/9/13
Sharp	11	1/24/13 - 3/2/13
Zylstra	11	3/13/12 - 11/24/12

LATE GAME	LATE GAME FREE THROWS									
Player	5:00-2:00	2:00-0:00								
Brandon Davies	19-27 (.704)	5-6 (.833)								
Matt Carlino	7-9 (.778)	10-13 (.769)								
Tyler Haws	16-17 (.941)	14-15 (.933)								
Craig Cusick	0-0 (.000)	6-10 (.600)								
Anson Winder	2-3 (.667)	4-8 (.500)								
Josh Sharp	1-2 (.500)	0-0 (.000)								
lan Harward	0-0 (.000)	1-2 (.500)								
Agustin Ambrosino	0-0 (.000)	2-5 (.400)								
Cory Calvert	1-2 (.500)	2-2 (1.000)								
Raul Delgado	0-0 (.000)	2-2 (1.000)								
Nate Austin	0-1 (.000)	1-2 (.500)								
Brock Zylstra	0-0 (.000)	1-2 (.500)								
Totals	46-61 (.754)	48-67 (.716)								
Under Rose	479-663 (.722)	613-809 (.758)								

BYU'S RECORD WHEN... AND MISCELLANEOUS STATS





2012-13 SCOR	ING BY	HALF	BYU-OP	PONEN	Т)							
Opponent	1st half	Margin	FG %	2nd half	Margin	FG %	OT	Margin	FG %	Final	Margin	FG %
TENNESSEE STATE	34-28	+6	48.3-38.5	47-38	+9	61.5-31.0	_	_	_	81-66	+15	54.5-33.8
GEORGIA STATE	44-26	+18	58.1-26.5	36-36	0	44.8-45.2	_	_	_	80-62	+18	51.7-35.4
vs. Florida State	35-44	-9	36.1-60.0	35-44	-9	30.8-56.0	_	_	_	70-88	-18	33.3-58.0
vs. Notre Dame	32-31	+1	42.3-35.5	36-47	-11	40.6-63.6	—	—	_	68-78	-10	38.1-52.1
UTSA	48-28	+20	55.9-39.3	33-34	-1	46.2-39.4	_	—	_	81-62	+19	51.7-39.3
CS NORTHRIDGE	46-40	+6	42.4-46.4	41-35	+6	51.6-38.9	—	—	_	87-75	+12	46.9-42.2
vs. Montana	42-31	+11	62.5 -48.0	43-29	+14	44.1-29.2	_	—	_	85-60	+25	51.7-38.8
at Iowa State	37-48	-11	42.4-51.7	25-35	-10	31.3-44.8	—	—	—	62-83	-21	36.9-48.3
UTAH	26-35	-9	29.0-46.4	35-23	+12	33.3- 25.0	—	—	_	61-58	+3	31.1-36.5
at Weber State	36-26	+10	48.0-40.7	42-42	0	58.6-48.3	—	—	—	78-68	+10	53.7-44.6
EASTERN NM	44-29	+15	48.6-37.5	51-33	+18	58.3-35.3	—	—	_	95-62	+33	53.5-36.4
at Baylor	31-40	-9	41.9-41.4	33-39	-6	35.5-48.4	—	—	—	64-79	-15	38.7-45.0
NORTHERN ARIZONA	48-23	+25	52.8-30.0	36-31	+5	39.4-43.3	_	—		84-54	+30	46.4-36.7
vs. Virginia Tech	56 -31	+25	60.0-30.3	41-40	+1	36.6-46.7	—	—	_	97 -71	+26	46.5-38.1
LMU	35- 20	+15	43.3- 23.5	57 -31	+26	55.9-38.7	_	—		92- 51	+41	50.0- 30.8
at San Francisco	37-46	-9	43.8-61.5	43-30	+13	54.8-40.0	—	—	—	80-76	+4	49.2-50.0
PEPPERDINE	30-35	-5	28.1-50.0	46- 16	+30	58.1-27.3	_	—	_	76-51	+25	42.9-39.6
at Santa Clara	41-32	+9	53.1-41.4	42-31	+9	54.2-36.1	—	—	_	82-64	+18	53.6-38.5
SAINT MARY'S	34-27	+7	53.6-35.5	35-43	-8	52.2-48.3	—	—		69-70	-1	52.9-41.7
SAN DIEGO	43-31	+12	48.5-36.0	31-26	+5	41.4-37.5	—	—	_	74-57	+17	45.2-36.7
at Gonzaga	21-40	-19	25.8-51.7	42-43	-1	46.4-63.6	_	—	_	63-83	-20	35.6-56.9
at Portland	39-29	+10	51.7-48.0	46-38	+8	51.6-45.8	—	—	_	85-67	+18	51.7-46.9
at Pepperdine	20-31	-11	31.3-39.3	43-30	+13	53.6-45.8	_	—	_	63-61	+2	41.7-42.3
SANTA CLARA	47-46	+1	55.6-44.1	49-33	+16	60.6-31.0	—	—	_	96-79	+17	58.3-38.1
at San Diego	36-40	-4	51.7-48.5	32-34	-2	33.3-52.2	_	—	_	68-74	-6	41.9-50.0
SAN FRANCISCO	48-39	+9	48.6-45.2	39-60	-21	35.5-72.0				87-99	-12	42.4-57.1
PORTLAND	46-25	+21	60.7-33.3	40-47	-7	58.6-60.0		_		86-72	+14	59.6 -46.7
UTAH STATE	41-32	+9	45.8-44.0	29-36	-7	26.7-44.4				70-68	+2	35.2-44.2
at Saint Mary's	32-28	+4	59.1-34.6	25-36	-11	42.1-37.5				57-64	-7	51.2-36.0
GONZAGA	31-35	-4	35.3-37.0	34-35	-1	37.9-46.2	—	—	_	65-70	-5	36.5-41.5
at LMU	34-28	+6	45.2-35.5	39-42	-3	43.8-41.9	_	-		73-70	+3	44.7-38.7
vs. San Diego	28-35	-7	35.5-38.2	41-37	+4	55.6-52.6	_	—		69-72	-3	44.8-43.4
Washington	33-35	-2	33.3-37.5	57 -44	+13	58.3-45.7				90-79	+11	47.0-41.8
Mercer												
Season Totals	37.4-33.2	+4.3	45.4-40.9	39.5-36.3	+3.2	46.2-43.7	—	-	—	76.9-69.5	+7.4	45.8-42.3
* Superlatives in bold												

2012-13 OFFENSIVE TRENDS (BYU-OPPONENT) Pts Off TO 2nd Chance Pts Fastbreak Pts Bench Pts Big Run Big Lead Opponent Pts/Paint TENNESSEE STATE 40-18 +22 17-17 0 2-11 -9 18-2 16-13 9-0/7-0 19/5 +16 +3 GEORGIA STATE 42-24 +18 20-15 +5 7-8 -1 14-4 +107-6 +1 16-0/9-0 29/-25-34 vs. Florida State -9 15-20 -5 15-6 +9 15-4 +11 18-37 -19 12-0/13-0 -/27 vs. Notre Dame 28-30 -2 +15 4-4 16-10 7/10 13-8 +5**19**-4 0 +67-0/12-0 UTSA 34-22 +12 15-9 +6 11-5 +6 12-2 +10 24-6 +18 8-0/7-0 23/2 CS NORTHRIDGE 42-32 14-13 13-17 -4 22-16 12-0/8-0 12/4 +10+116-0 +16 +6vs. Montana 32-16 +16 **26**-7 +199-7 +2 4-0 +419-18 +1 12-0/6-0 25/at Iowa State 30-32 -2 13-21 -8 8-12 -4 4-4 0 25-19 +6 5-0/12-0 2/22 UTAH 4-0 +46-0/7-0 18-22 -4 13-6+79-8 +126-23 +3 3/12 at Weber State 36-30 +6 14-18 -4 6-6 0 0-0 0 14-22 -8 8-0/9-0 15/2 EASTERN NM 45-22 +23 15-11 +4 11-12 -1 17-2 +15 **43**-28 +15 10-0/9-0 37/2 at Baylor 42-34 +8 16-14 +2 12-15 -3 0-4 -4 9-15 -6 9-0/12-0 11/23 NORTHERN ARIZONA 40-18 +22 18-6 +12 11-8 +3 15-6 +9 28-19 +9 **18-0**/12-0 38/2 vs. Virginia Tech 40-30 +1014-10 +418-10 +8 7-6 +1 17-27 -10 9-0/12-0 32/-LMU 36-18 +18 19-8 +11 9-2 +7 12-4 +8 28-19 +9 16-0/8-0 **44**/6 at San Francisco 34-28 19-13 12-3 +9 2-0 +2 8-12 -4 9-0/9-0 6/12 +6+6PEPPERDINE 26-22 +423-2 +21 14-10 +416-0 +16 15-15 0 12-0/8-0 25/9at Santa Clara 36-26 +10 18-10 14-9 +5 4-0 +4 12-8 +4 **18-0**/6-0 21/2 +8 SAINT MARY'S 20-22 -2 7-13 -6 10-4 +68-4 ± 4 9-16 -7 9-0/7-0 16/6SAN DIEGO 32-18 +14 17-0 11-3 16-2 +14 8-9 8-0/6-0 19/5 +17 +8 -1 -14 17-10 28-42 19-17 +2 13-12 6-5 +7 7-0/12-0 at Gonzaga +1+1-/23 at Portland 36-24 +12 24-4 +20 11-10 +1 8-4 +4 11-20 -9 7-0/5-0 21/-26-20 21-9 +12 11-4 4-10 -6 10-17 9-0/6-0 4/12 at Pepperdine +6 +7 -7 SANTA CLARA **50**-20 +30 17-11 +6 15-15 0 **20**-4 +16 20-17 +3 9-0/5-0 23/3 8-4 8-0/7-0 at San Diego 38-32 +6 23-15 +8 2-7 -5 +412-15 -3 8/11 SAN FRANCISCO 24-49 32-28 +412-13 -1 6-5 +1 0-2 -2 -25 9-0/12-0 15/16PORTLAND 34-24 +10 14-8 +6 6-9 -3 6-6 0 6-34 -28 10-0/8-0 24/-UTAH STATE 14-28 -14 18-14 +4 12-15 -3 5-6 10-14 11/2 -1 -4 10-0/8-0 at Saint Mary's 33-16 +179-12 -3 4-9 -5 3-0 +3 9-24 -15 6-0/7-0 7/7 5-0/4-0 -/11 GONZAGA 22-30 -8 7-12 -5 19-16 +3 2-4 -2 7-18 -11 18-20 at I MU -2 3-22 -19 10 - 13-3 0-2 -2 16-15 +18-0/7-0 15/6vs. San Diego 32-28 +4 8-15 8-7 0-6 -6 6-13 6-0/7-0 2/11 -7 +1 -7 32-30 +2 13-11 +2 7-9 -2 12-2 +10 5-20 -15 9-0/7-0 11/3Washington Mercer 1069-844 Season Totals +225 514-384 +130 345-291 +54 262-103 +159 517-604 -87 Times Led, Record (W/L/T) 19-5/3-6/0-0 19-4/2-7/1-0 12-7/8-4/2-0 12-3/9-8/1-0 17-5/3-4/2-2 Under Rose (W/L/T) 137-23/60-40/10-2 162-23/38-40/7-2 128-24/66-38/13-3 147-31/40-22/20-12 117-29/84-35/6-1

* Superlatives in bold 8 #BYUhoops

K	WI	EST (NFEI	COAS R E N C	T E
2012-13	WCC Sta	ndings (a	s of 3/19/	13)
Gonzaga Saint Mary's <i>BYU</i> Santa Clara San Diego San Francis Pepperdine Portland Loyola Mary	Over 31- 28- 22- 16- 12- 12- 12- 11-2	Pall Pct 2 .939 6 .824 11 .667 18 .471 16 .467 18 .400 21 .344	WCC 16-0 14-2 10-6 9-7 7-9 7-9 4-12 4-12 4-12 1-15	Pct 1.000 .875 .625 .562 .438 .438 .250 .250 .062
2012-13 All Player Brandon Da Matthew Del Cole Dickers Kevin Foster Elias Harris Tyler Haws Anthony Irel Kelly Olynyk Kevin Pango Marc Trasoli	Solution Vies B' lavedova Sa son Sa Gi Gi B' and Lo Gi Gi Sa Gi	chool YU aint Mary': an Francis anta Clara onzaga YU	sco Jr. Sr. Sr. So. rmount Jr. Jr. So.	Pos. F G F G F G F G F G F
WCC Playe Nov. 12 Nov. 19 Nov. 26 Dec. 3 Dec. 10 Dec. 17 Dec. 24 Dec. 31 Jan. 7 Jan. 7 Jan. 21 Jan. 28 Feb. 4 Feb. 11 Feb. 18 Feb. 25 March 4	Kevin Fos Johnny D Elias Harri Cole Dick Brandon J Marc Tras Tyler Haw Kelly Olyn Tyler Haw Kevin Fos Beau Levi Matt Carl De'End P. Kelly Olyn Matthew I	ter, Santa ee, San D is, Gonza erson, Sa ee, San D Davies, B Davies, B YU yk, Gonza <i>is</i> , B YU ter, Santa esque, Sa ino, B YU arker, Sar yk, Gonzz Dellavedo	hiego ga n Francisco liego YU ta Clara aga a Clara int Mary's n Francisco	o 1ary's
2012-13 W Team (First			Poir	its

Team (First Place Votes)	Points
1. Gonzaga (7)	63
2. BYU (1)	55
3. Saint Mary's (1)	52
4. Loyola Marymount	37
5. San Diego	36
6. Santa Clara	35
7. San Francisco	19
8. Portland	15
9. Pepperdine	12

2012-13 Preseason All-WCC Team

Player	School	Yr.	Pos.
Gary Bell, Jr.	Gonzaga	So.	G
Brandon Davies	BYU	Sr.	F
Johnny Dee	San Diego	So.	G
Matthew Dellavedova	Saint Mary's	Sr.	G
Sam Dower	Gonzaga	Jr.	С
Kevin Foster	Santa Clara	Sr.	G
Elias Harris	Gonzaga	Sr.	F
Stephen Holt	Saint Mary's	Jr.	G
Anthony Ireland	Loyola Marymount	Jr.	G
Kevin Pangos	Gonzaga	So.	G

TEAM		
WCC Stats (3/12/13)	All	Conf
Scoring Offense	2nd	2nd
Scoring Defense	9th	4th
Scoring Margin	3rd	3rd
FT Percentage	3rd	6th
FG Percentage	3rd	2nd
FG Percentage Defense	5th	3rd
3FG Percentage	7th	3rd
3FG Percentage Defense	3rd	4th
3-Point FG Made/Game	7th	6th
Rebounding Offense	1st	3rd
Rebounding Defense	8th	4th
Rebounding Margin	3rd	3rd
Blocked Shots	7th	9th
Assists	1st	2nd
Steals	1st	1st
Turnover Margin	3rd	3rd
Assist/Turnover Ratio	2nd	2nd
Offensive Rebounds	4th	6th
Defensive Rebounds	1st	2nd
Defensive Reb Pct	2nd	2nd
Offensive Reb Pct	6th	6th
NCAA Stats (3/19/13)	Rank	Actual
Won-Lost Percentage	71	66.7
Scoring Offense	16	76.9
Scoring Defense	248	69.5
Scoring Margin	60	7.4
Field-Goal Percentage	55	45.8
Field-Goal Pct Defense	153	42.3
3-Point Field Goals/Game	224	5.7
3-Point Field-Goal Pct	192	33.5
3-Point FG Defense	148	33.1
Free-Throw Percentage	63	72.7
Rebound Margin	72	3.5
Assists Per Game	19	15.8
Assist Turnover Ratio	25	1.29
Blocked Shots Per Game	278	2.5
Steals Per Game	28	8.5
Turnovers Per Game	90	12.2
Turnover Margin	62	1.9
Personal Fouls Per Game	251	18.8

WEST COAST CONFERENCE AND NCAA STATS

INDIVIDUAL		
WCC (3/12/13)	Top BYU player - All	Top BYU player - Conf
Scoring	Tyler Haws - 1st	Tyler Haws - 1st
Rebounding	Brandon Davies - 6th	Brandon Davies - 2nd
FG Percentage	Brandon Davies - 5th	Brandon Davies - 6th
Assists	Matt Carlino - 6th	Matt Carlino - 4th
FT Percentage	Tyler Haws - 3rd	Tyler Haws - 4th
Steals	Matt Carlino - 3rd	Matt Carlino - 1st
3FG Percentage	Tyler Haws - 11th	Craig Cusick - 1st
3FG Made/Game	—	Matt Carlino - 11th
Blocked Shots	Brandon Davies - 6th	Austin, Davies - T14th
Assist/TO Ratio	Matt Carlino - 7th	Matt Carlino - 6th
Offensive Rebounds	Nate Austin - T10th	Josh Sharp - T9th
Defensive Rebounds	Brandon Davies - 3rd	Brandon Davies - 2nd
Minutes Played	Tyler Haws - 3rd	Tyler Haws - 2nd
NCAA Stats (3/19/13)	BYU Player - Rank	Actual
Points Per Game	Tyler Haws - 10	21.4
	Brandon Davies - 59	17.8
Field Goal Percentage	Brandon Davies - 58	53.1
	Tyler Haws - 109	48.0
Free Throw Percentage	Tyler Haws - 22	87.2
Rebounds Per Game	Brandon Davies - 109	7.8
Assists Per Game	Matt Carlino - 99	4.5
Steals Per Game	Matt Carlino - 85	1.85
Assist/Turnover Ratio	Matt Carlino - 167	1.64
Double-Doubles	Brandon Davies - 76	9

ROSTER			i
RUSIER	UAREEE	КΗ	i

No	. Name	Pos.	Ht.	Wt.	Yr.	Hometown (Previous School)	Pronunciat
0	Brandon Davies	F	6-9	235	Sr.	Provo, Utah (Provo HS)	
1	Raul Delgado	G	6-2	195	Jr.	Chihuahua, Mexico (Western Neb. CC)	 AGUSTIN A AH-go-steer
2	Craig Cusick	G	6-2	185	Sr.	Orem, Utah (Utah)	SEE-no
3	Tyler Haws	G	6-5	200	So.	Alpine, Utah (Lone Peak HS)	_
5	Agustin Ambrosino	F	6-8	225	Jr.	Cordoba, Argentina (Salt Lake CC)	MATT CARL
10	Matt Carlino	G	6-2	175	So.	Scottsdale, Ariz. (Bloomington South HS)	car-LEE-no
12	Josh Sharp	F	6-7	185	So.	Highland, Utah (Utah)	- RAUL DELG
13	Brock Zylstra	G	6-6	210	Sr.	La Verne, Calif. (Bonita HS)	_ rah-OOL de
20	Anson Winder	G	6-3	195	So.	Las Vegas, Nev. (Bishop Gorman HS)	_
23	Cory Calvert	G	6-3	185	Fr.	Parker, Colo. (Chaparral HS)	IAN HARWA
30	Cooper Ainge	G	6-0	175	Fr.	Wellesley, Mass. (Wellesley HS)	- HAR-word
33	Nate Austin	F	6-10	230	So.	Alpine, Utah (Lone Peak HS	
42	lan Harward	С	6-11	215	Fr.	Orem, Utah (Orem HS)	
44	Bronson Kaufusi	F	6-7	260	Fr.	Provo, Utah (Timpview HS)	

GUSTIN AMBROSINO H-go-steen ahm-bro- =E-no	ANSON WINDER AN-sun WINE-der
ATT CARLINO	BROCK ZYLSTRA
ar-LEE-no	ZIL-stra
AUL DELGADO	TERRY NASHIF
h-OOL del-GAH-doh	NASH–if

IAN HARWARD

ROBERT RAMOS RAY-mus

Head Coach: Dave Rose, 8th year (Houston, 1983)

Assistant Coaches: Terry Nashif (BYU, 2005); Tim LaComb (Utah, 2006); Mark Pope (Kentucky, 1996) Director of Basketball Operations: Mike Hall (BYU, 2005)

Coordinator of Player Development: Garrett Faucette (BYU, 2008)

Team Trainer: Robert Ramos (BYU, 1995)

2012-13 SEASON AND CAREER HIGHS

#	Player		Points	Rebounds	Assists
0	Brandon Davies	Season: Career:	33 at Weber State same	17 at Baylor 22 vs. San Diego (11-12)	8 vs. San Diego-WCC same
1	Raul Delgado	Season: Career:	11 vs. NAU same	6 vs. ENMU same	3 vs. ENMU same
2	Craig Cusick	Season: Career:	12 vs. San Francisco 12, 3 times, last vs. USF (12-13)	8 vs. UTSA same	7 vs. Portland 8 vs. Weber State (11-12), vs. Iona (11-12)
3	Tyler Haws	Season: Career:	42 vs. Virginia Tech same	9 vs. FSU, vs. LMU 11, twice, last at UTEP (09-10)	5 vs. GSU, vs. FSU, vs. SCU 6 vs. Idaho State (09-10)
5	Agustin Ambrosino	Season: Career:	14 vs. ENMU same	8 vs. ENMU same	2 vs. UTSA, vs. ENMU, vs. NAU same
10	Matt Carlino	Season: Career:	28 vs. Santa Clara 30 at San Francisco (11-12)	7 at USF, vs. USD-WCC, vs. Wash. 7, 5 times, last vs. Washington (12-13)	10 vs. TSU 11 vs. Buffalo (11-12)
12	Josh Sharp	Season: Career:	14 at Gonzaga, vs. Santa Clara same	12 vs. LMU same	2, 5 times, last at San Diego 3 vs. Longwood (11-12)
13	Brock Zylstra	Season: Career:	18 vs. San Francisco 26 vs. Buffalo (11-12)	8 vs. Santa Clara 9 vs. Portland (11-12)	6 vs. Pepperdine same
20	Anson Winder	Season: Career:	10 at Santa Clara 20 vs. Buffalo (11-12)	4 at USC, vs. SMC, vs. USU 6 at San Francisco (11-12)	3 vs. ENMU, vs. Portland 9 vs. Northern Arizona (11-12)
23	Cory Calvert	Season: Career:	10 vs. ENMU same	3 vs. Virginia Tech same	3 vs. Washington same
33	Nate Austin	Season: Career:	9 at Gonzaga 15 vs. Weber State (11-12)	9 vs. San Diego 10 at Gonzaga (11-12)	4 vs. ENMU same
42	lan Harward	Season: Career:	7 vs. Notre Dame same	5 vs. Virginia Tech same	1 vs. Montana same
44	Bronson Kaufusi	Season: Career:	5 vs. San Francisco same	6 at LMU same	1 at Pepperdine same

GEOGRAPHIC BREAKDOWN					
Argentina	Agustin Ambrosino				
Mexico	Raul Delgado				
Arizona	Matt Carlino				
California	Brock Zylstra				
Colorado	Cory Calvert				
Massachusetts	Cooper Ainge				
Nevada	Anson Winder				
Utah	Nate Austin, Brandon Davies, Craig Cusick, Ian Harward, Tyler Haws, Josh Sharp				

CLASS BREAKDOWN								
Seniors	Juniors	Sophomores	Freshmen					
Craig Cusick	Agustin Ambrosino	Nate Austin	Cooper Ainge*					
Brandon Davies	Raul Delgado	Matt Carlino	Cory Calvert					
Brock Zylstra		Tyler Haws	lan Harward					
		Josh Sharp						
Anson Winder								
*Redshirting in 2012-13								

CAREER HIGHLIGHTS

- 207-65 overall record (second all-time at BYU in wins) for a BYU record .761 winning percentage
- With 185 victories through first seven seasons is fourth all-time for best career starts by wins in NCAA history
- With 159 victories through first six seasons is tied for third all-time for best career starts by wins in NCAA history
- Fourth among active coaches in career winning percentage, behind Roy Williams, Mark Few and John Calipari and ahead of Thad Matta and Mike Krzyzewski
- Four Mountain West Conference regular season titles, a BYU and MWC record
- Three-time MWC Coach of the Year (2006, 2007, 2011)
- Two-time USBWA District VIII Coach of the Year (2006, 2011)
- Naismith Coach of the Year Finalist in 2011
- Finalist for the Clair Bee Award in 2010
- · Honorable Mention for National Coach of the Year by Scout.com (2006)
- Six-consecutive trips to the NCAA Tournament, a BYU record
- Six-consecutive 25-win seasons, a BYU record
- BYU basketball has 11 25-win seasons in its 110-year history and Rose has been the head coach of six
 of those teams
- · Holds top two spots for wins in a season in BYU history with 32 in 2010-11 and 30 in 2009-10
- Only BYU coach to win at least 20 games in each of his first seven seasons
- Took BYU to the Sweet 16 in 2011 for the first time since 1981
- Coached Jimmer Fredette, the 2011 Consensus National Player of the Year (received the Wooden Award, Naismith Trophy, Oscar Robertson Trophy and other national awards)

COACHING EXPERIENCE

- BYU Head Coach (2005-present)
- BYU Associate Head Coach (2000-2005)
- BYU Assistant Coach (1997-2000)
- Dixie State Head Coach (1990-1997)
- Dixie State Assistant Coach (1987-1990)
- Assistant coach at Pine View High School (1986-87)
- Head coach at Millard High School (1983-86)

SERVICE

- A member of the National Coaches vs. Cancer Council that includes Mike Krzyzewski (Duke), Roy Williams (North Carolina), Jim Boeheim (Syracuse) and Mike Brey (Notre Dame)
- Assisting with the Hope Lodge, a facility to be constructed in Salt Lake City to house families of cancer patients
- NABC Game Pillar Award for Service in 2008
- 63rd recipient of the Dale Rex Memorial Award
- Honorary Chair of the Children with Cancer Christmas Foundation
- Was the first coach in the state of Utah to participate in the American Cancer Society's nationwide Coaches vs. Cancer campaign
- · Lobbied before Congress for more funding for cancer research in September 2010

EDUCATION

• Houston (1983, B.A.)

PLAYING CAREER

- · Played baseball and basketball at Dixie State College
- Played for Houston from 1980-83 (played in 1980-81 and 82-83, redshirted in 1981-82)
- Co-Captain on the famous "Phi-Slamma Jamma" team that featured Hakeem (then Akeem) Olajuwon and Clyde Drexler
- Helped Houston achieve a No. 1 ranking and reach the national championship game in 1983

MISSION

Manchester England (1977-79)

PERSONAL/FAMILY

- · Wife: Cheryl
- Children: Daughter Chanell and husband Brock Reichner, son Garrett and wife Brooke, daughter Taylor
 Dave and Cheryl Rose have seven grandchildren

ROSE'	S BYU	COACH	HING LE	EDGER									Luny	DIOWII, OOLA G	1300 01, 04	00 172	
Season	Overall	Pct.	Home	Pct.	Away	Pct.	Neutral	Pct.	Conf.	Pct.	Tourney	NCAA/NIT	RO	SE'S MIL	ESTONE VICTO	ORIES	
05-06	20-9	.690	14-1	.933	5-7	.417	1-2	.500	12-4	.750	0-1	0-1 NIT	Win	Date	Opponent	Score	ſ
06-07	25-9	.735	17-0	1.000	6-7	.462	2-2	.500	13-3	.813	2-1	0-1 NCAA	25	12/06/06	San Jose State	81-69	ſ
07-08	27-8	.771	16-0	1.000	9-3	.615	3-3	.500	14-2	.875	2-1	0-1 NCAA	50	11/23/07	vs. No. 6 Louisville	78-76	ſ
08-09	25-8	.758	14-2	.875	8-5	.750	2-3	.400	12-4	.750	1-1	0-1 NCAA	75	11/20/08	North Florida	74-41	ſ
09-10	30-6	.833	15-1	.938	10-4	.714	5-1	.833	13-3	.813	1-1	1-1 NCAA	100	11/20/09	at Hawaii	83-65	
10-11	32-5	.865	13-1	.929	10-1	.909	9-3	.750	14-2	.875	2-1	2-1 NCAA	125	03/06/10	at TCU	107-77	
11-12	26-9	.743	13-3	.813	8-3	.727	5-3	.625	12-4	.750	1-1	1-1 NCAA	150	02/09/11	at Air Force	90-52	
12-13	22-11	.667	14-3	.824	6-5	.545	2-3	.400	10-6	.625	1-0	1-0 NIT	175	01/16/12	at San Diego	82-63	ſ
Totals	207-65	.761	116-11	.913	62-35	.639	29-19	.604	100-28	.781	10-7	5-7	200	01/19/12	San Diego	74-57	

Scan to view Rose's profile on BYUcougars.com



TOP CAREER START BASED ON CURRENT NUMBER OF YEARS (THROUGH 2011-12)

	Coach, School	Yrs.	W	L	Pct.
	Steve Prohm, Murray State	1	31	2	.939
;	Andy Toole, Robert Morris	2	44	25	.638
	Shaka Smart, VCU	3	84	28	.750
	John Groce, Illinois	4	85	56	.603
	Brad Stevens, Butler	5	139	40	.777
	Anthony Grant, Alabama	6	139	64	.685
	Dave Rose, BYU	7	185	54	.774
	Sean Miller, Arizona	8	189	82	.697
	Jamie Dixon, Pittsburgh	9	238	77	.756
	Mike Anderson, Arkansas	10	218	112	.661
	Randy Bennett, Saint Mary's	11	235	118	.666
	Thad Matta, Ohio State	12	323	96	.771
	Mark Few, Gonzaga	13	342	90	.792
	Bruce Weber, Kansas State	14	313	155	.669
	Mark Gottfried, NC State	15	303	167	.645
	DECT OADEED CTADTO			000	

BEST CAREER STA	ARTS BY WI	NS, 7	SEAS	ONS
Coach, School	Date	W	L	Pct.
Mark Few, Gonzaga	2000-06	188	41	.821
Jamie Dixon, Pittsburgh	2004-10	188	54	.777
Everett Case, NC State	1947-53	187	45	.806
Dave Rose, BYU	2006-12	185	54	.774
Roy Williams, Kansas	1989-95	184	51	.783
Thad Matta, Butler, Xavier, OSU	2001-07	183	53	.775
Larry Brown, UCLA & Kansas	1980-81, 84-88	172	60	.741

11 #BYUhoops	

Record 25-11 (.694) 50-18 (.735) 75-26 (.743) 100-34 (.746)

125-38 (.767) 150-42 (.781) 175-49 (.781) 200-59 (.772)

DAVE ROSE



2012-13 SEASON HIGHS

PTS	33, Weber State – 12/15/12
1st H	18, WSU – 12/15/12, NAU – 12/27/12
2nd H	17, at Baylor – 12/21/12
REB	17, at Baylor – 12/21/12
AST	8, vs. USD – 3/8/13
STL	4, vs. Montana – 11/28/12
BLK	4, Tennessee State – 11/9/12
FGM	14, Weber State - 12/15/12
FGA	19, at Baylor – 12/21/12
3PM	1, 3 times, last at Baylor – 12/21/12
3PA	2, twice, last at Baylor - 12/21/12
FTM	11, at Baylor –12/21/12
FTA	17, vs. Montana – 11/28/12
_	

CAREER HIGHS

PTS	33, Weber State - 12/15/12
REB	22, San Diego – 12/31/11
AST	8, vs. USD – 3/8/13
STL	8, at Portland – 2/4/12
BLK	4, Tennessee State – 11/9/12
FGM	14, Weber State - 12/15/12
FGA	19, at Baylor – 12/21/12
3PM	1, four times, last at Baylor – 12/21/12
3PA	2, twice, last at Baylor – 12/21/12
FTM	15, at Pepperdine – 1/21/12
FTA	18, at Pepperdine – 1/21/12

MISCELLANEOUS Career 12-13 Double-Figure PTS 32 (22-10) 86 (66-20) 20-plus Pts 14 (10-4) 26 (18-7) Double-Figure REB 9 (6-3) 22 (16-6) Double-Doubles 9 (6-3) 22 (16-6) 3-plus STL 7 (4-3) 14 (8-6) 3-plus BLK 4 (4-0) 7 (7-0) 3-plus 3-point FG 0 (0-0) 0 (0-0) Scoring Leader 10 (5-5) 22 (12-10)

/27/12	Other												
	 Mother is Lind Played for Crasecond-place 	ig Drury a	t Pro	vo H									Bulld
	2012-13 GAN	IE-BY-G	AM	Ξ									
	Opponent	Date	GS	Min	FG	FGA	Pct	3FG	FGA	Pct	FT	FTA	Pc
	TENNESSEE STATE	11/09/12	*	31	7	9	.778	0	0	.000	2	4	.50
	GEORGIA STATE	11/13/12	*	29	10	14	.714	0	0	.000	8	10	.80
	vs. Florida State	11/16/12	*	21	6	11	.545	1	1	1.000	6	8	.75
1/12	vs. Notre Dame	11/17/12	*	18	4	11	.364	0	0	.000	4	7	.57
12	UTSA	11/21/12	*	26	7	13	.538	0	0	.000	8	8	1.0
	CS NORTHRIDGE	11/24/12	*	29	5	10	.500	0	0	.000	2	2	1.0
	vs. Montana	11/28/12	*	33	6	13	.462	0	1	.000	9	17	.52
	at Iowa State	12/01/12	*	30	7	17	.412	0	2	.000	6	10	.60

Last Time Out

0 - BRANDON DAVIES

· Had a near double-double with 22 points and 9 rebounds vs. Washington in the NIT 1st Round

In 2012-13

•

•

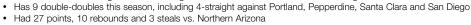
•

•

٠

•

Has scored in double figures in 32 of 33 games and shot .500 or better in 20 of 33 games ٠



2012-13 SEASON - PPG: 17.8 RPG: 7.8 APG: 2.5 SPG: 1.4 BPG: 1.0 FG%: .531 3FG%: .357 FT%: .677

- Totaled 26 points, 17 rebounds, 3 assists, 1 blocks and 3 steals at Baylor ... hit 11 of 15 from the free throw line
- Posted a career-high 33 points, including 18 in the first half, against Weber State
- Has dished out 3 or more assists 18 different times this season
- Scored 21 points and added 10 rebounds, 6 assists, 2 blocks and 4 steals vs. Montana
- Scored 22 points on 10 of 14 shooting from the field and 8 of 10 from the free throw line and added 9 boards, 3 assists, 3 blocks and 2 steals vs. Georgia State
- Named to the Wooden Award Preseason Top 50 list, the Lute Olson Preseason All-America team and the preseason All-WCC Team
- dogs to state titles as a sophomore and junior and a

Opponent	Date	GS	Min	FG	FGA	Pct	3FG	FGA	Pct	FT	FTA	Pct	Off	Def	TR	Avg	PF	FO	Α	TO	Blk	Stl	Pts	Avg
TENNESSEE STATE	11/09/12	*	31	7	9	.778	0	0	.000	2	4	.500	0	7	7	7.0	4	0	3	5	4	2	16	16.0
GEORGIA STATE	11/13/12	*	29	10	14	.714	0	0	.000	8	10	.800	2	7	9	8.0	3	0	3	3	3	2	28	22.0
vs. Florida State	11/16/12	*	21	6	11	.545	1	1	1.000	6	8	.750	2	3	5	7.0	4	0	1	3	2	0	19	21.0
vs. Notre Dame	11/17/12	*	18	4	11	.364	0	0	.000	4	7	.571	2	3	5	6.5	4	0	3	2	0	0	12	18.8
UTSA	11/21/12	*	26	7	13	.538	0	0	.000	8	8	1.000	3	7	10	7.2	3	0	3	6	1	0	22	19.4
CS NORTHRIDGE	11/24/12	*	29	5	10	.500	0	0	.000	2	2	1.000	1	7	8	7.3	3	0	3	1	1	1	12	18.2
vs. Montana	11/28/12	*	33	6	13	.462	0	1	.000	9	17	.529	3	7	10	7.7	0	0	6	1	2	4	21	18.6
at Iowa State	12/01/12	*	30	7	17	.412	0	2	.000	6	10	.600	3	3	6	7.5	4	0	3	3	1	2	20	18.8
UTAH	12/08/12	*	33	4	10	.400	0	0	.000	3	6	.500	4	2	6	7.3	3	0	0	3	3	2	11	17.9
at Weber State	12/15/12	*	36	14	17	.824	0	0	.000	5	6	.833	2	6	8	7.4	2	0	1	3	1	0	33	19.4
EASTERN NM	12/18/12	*	21	6	10	.600	1	1	1.000	4	5	.800	1	5	6	7.3	1	0	3	0	2	1	17	19.2
at Baylor	12/21/12	*	36	7	19	.368	1	2	.500	11	15	.733	5	12	17	8.1	3	0	3	4	1	3	26	19.8
NORTHERN ARIZONA	12/27/12	*	26	13	16	.813	0	1	.000	1	1	1.000	1	9	10	8.2	2	0	1	2	1	3	27	20.3
vs. Virginia Tech	12/29/12	*	25	5	7	.714	0	0	.000	7	9	.778	1	3	4	7.9	2	0	4	3	0	1	17	20.1
LMU	01/03/13	*	30	4	6	.667	0	0	.000	4	6	.667	0	9	9	8.0	1	0	3	1	1	0	12	19.5
at San Francisco	01/05/13	*	17	2	8	.250	0	1	.000	2	3	.667	1	1	2	7.6	5	1	3	3	0	0	6	18.7
PEPPERDINE	01/10/13	*	33	6	13	.462	0	0	.000	7	9	.778	4	5	9	7.7	2	0	2	1	1	2	19	18.7
at Santa Clara	01/12/13	*	33	4	8	.500	0	0	.000	5	8	.625	0	8	8	7.7	2	0	2	7	1	2	13	18.4
SAINT MARY'S	01/16/13	*	24	6	14	.429	0	1	.000	0	0	.000	0	0	0	7.3	5	1	2	2	1	0	12	18.1
SAN DIEGO	01/19/13	*	21	7	12	.583	0	0	.000	3	4	.750	1	6	7	7.3	4	0	0	2	0	2	17	18.0
at Gonzaga	01/24/13	*	29	5	13	.385	0	0	.000	4	5	.800	3	3	6	7.2	4	0	0	4	0	3	14	17.8
at Portland	01/26/13	*	34	7	14	.500	0	0	.000	6	11	.545	3	8	11	7.4	3	0	1	3	1	2	20	17.9
at Pepperdine	01/31/13	*	33	10	17	.588	0	1	.000	0	2	.000	4	8	12	7.6	3	0	3	1	1	0	20	18.0
SANTA CLARA	02/02/13	*	34	5	10	.500	0	0	.000	6	13	.462	2	9	11	7.8	3	0	2	3	1	2	16	17.9
at San Diego	02/07/13	*	34	8	14	.571	0	0	.000	4	10	.400	4	6	10	7.8	3	0	2	1	0	3	20	18.0
SAN FRANCISCO	02/09/13	*	31	4	12	.333	0	0	.000	5	7	.714	2	7	9	7.9	4	0	3	3	0	1	13	17.8
PORTLAND	02/16/13	*	29	8	12	.667	0	0	.000	7	8	.875	1	3	4	7.7	1	0	5	3	3	0	23	18.0
UTAH STATE	02/19/13	*	24	2	5	.400	0	0	.000	6	6	1.000	0	4	4	7.6	4	0	1	3	0	3	10	17.7
at Saint Mary's	02/21/13	*	38	10	16	.625	0	1	.000	5	7	.714	2	7	9	7.7	4	0	4	3	0	1	25	18.0
GONZAGA	02/28/13	*	29	4	11	.364	0	0	.000	4	4	1.000	2	9	11	7.8	4	0	3	2	0	0	12	17.8
at Loyola Marymount	03/02/13	*	21	4	6	.667	0	0	.000	3	5	.600	2	6	8	7.8	4	0	0	2	0	3	11	17.5
vs. San Diego	03/08/13	*	38	7	15	.467	1	1	1.000	5	9	.556	0	9	9	7.8	2	0	8	3	0	0	20	17.6
WASHINGTON	03/19/13	*	34	8	16	.500	1	1	1.000	5	7	.714	2	7	9	7.8	3	0	0	1	2	0	22	17.8
MERCER	03/25/13																							
Totals		33	960	212	399	.531	5	14	.357	157	232	.677	63	196	259	7.8	99	2	81	87	34	45	586	17.8

7 (2-5) CAREER STATISTICS (ALL GAMES

22 (14-8)

52 (36-16)

12 (7-5)

CAREE	n 914	1191	U3 (P			5)																			
Year	GP	GS	Min	Avg	FG	FGA	Pct	3FG	FGA	Pct	FT	FTA	Pct	Off	Def	TR	Avg	PF	FO	A	TO	Blk	Stl	Pts	Avg
2009-10	35	1	474	13.5	69	128	.539	0	1	.000	50	88	.568	30	74	104	3.0	91	1	9	47	14	13	188	5.4
2010-11	29	26	721	24.9	115	219	.525	0	0	.000	93	138	.674	63	117	180	6.2	90	4	43	44	27	20	323	11.1
2011-12	35	35	1002	28.6	196	380	.516	1	3	.333	139	210	.662	79	190	269	7.7	114	4	73	100	47	51	532	15.2
2012-13	33	33	960	29.1	212	399	.531	5	14	.357	157	232	.677	63	196	259	7.8	99	2	81	87	34	45	586	17.8
TOTAL	132	95	3157	23.9	592	1126	.526	6	18	.333	439	668	.657	235	577	812	6.2	394	11	206	278	122	129	1629	12.3

CAREE	r sta	TIST	ICS (C	ONF	EREN	ICE G	AME	S)																	
Year	GP	GS	Min	Avg	FG	FGA	Pct	3FG	FGA	Pct	FT	FTA	Pct	Off	Def	TR	Avg	PF	FO	Α	TO	Blk	Stl	Pts	Avg
2009-10	15	0	187	12.5	29	63	.460	0	1	.000	22	41	.537	13	35	48	3.2	35	0	3	21	5	6	80	5.3
2010-11	14	14	395	28.2	54	111	.486	0	0	.000	51	74	.689	30	72	102	7.3	46	2	29	25	16	13	159	11.4
2011-12	16	16	491	30.7	103	191	.539	0	0	.000	82	121	.678	37	92	129	8.1	54	2	35	55	25	29	288	18.0
2012-13	16	16	470	29.4	94	186	.505	0	4	.000	65	102	.637	31	95	126	7.9	52	2	35	41	10	21	253	15.8
TOTAL	61	46	1543	25.3	280	551	.508	0	5	.000	220	338	.651	111	294	405	6.6	187	6	102	142	56	69	780	12.8

12 #BYUhoops

Rebound Leader

Assist Leader

Scan for Davies' bio or BYUcougars.com

国家教教室国





2012	-13 SEASON HIGHS
PTS	11, NAU – 12/27/12
1st H	5, VT – 12/29/12
2nd H	8, NAU – 12/27/12
REB	6, ENMU – 12/18/12
AST	3, ENMU – 12/18/12
STL	2, twice, last vs. ENMU – 12/18/12
BLK	2, NAU – 12/27/12
FGM	4, NAU – 12/27/12
FGA	7, NAU – 12/27/12
3PM	3, NAU – 12/27/12
3PA	5, NAU – 12/27/12
FTM	2, Baylor - 12/21/12, LMU - 1/3/13
FTA	2, Baylor – 12/21/12, LMU – 1/3/13

MISCELLANE	OUS	
	12-13	Career
Double-Figure PTS	1 (1-0)	1 (1-0)
20-plus Pts	0 (0-0)	0 (0-0)
Double-Figure REB	0 (0-0)	0 (0-0)
Double-Doubles	0 (0-0)	0 (0-0)
3-plus STL	0 (0-0)	0 (0-0)
3-plus BLK	0 (0-0)	0 (0-0)
3-plus 3-point FG	1 (1-0)	0 (0-0)
Scoring Leader	0 (0-0)	0 (0-0)
Rebound Leader	0 (0-0)	0 (0-0)

0 (0-0)

0 (0-0)

Assist Leader

1 — RAUL DELGADO	6-2 • 195 • JUNIOR • GUARD • CHIHUAHUA, MEXICO (WESTERN	NEBRASKA CC)
2012-13 SEASON - PPG: 1.9	RPG: 1.0 APG: 0.5 SPG: 0.4 BPG: 0.2 FG%: .346 3FG%: .258	FT%: .800
Last Time Out		Scan for Delgado's bio on BYUcougars.com

• Did not play vs. Washington in the NIT 1st Round

In 2012-13

- Scored a career-best points in back-to-back games against Baylor and Northern Arizona with 7 and 11 points, respectively
- Scored a career-high 11 points against NAU while hitting 3 3-pointers, also a career high, and adding 2 blocks •
 - Scored 4 points and added 6 rebounds, 3 assists and 2 steals in 16 minutes against Eastern New Mexico
- Played 12 minutes and contributed 2 points, 2 rebounds, 2 assists and 2 steals against Weber State

Before BYU

- Played two seasons at Western Nebraska Community College for Russell Beck and was a team captain •
- As a sophomore in 2011-12 led WNCC to a 26-7 record, averaged 18.3 points, 3.2 rebounds and 1.8 steals per game while shooting .485 from the field, .433 from three and .768 from the free throw line

Other

- Parents are Luis Raul Delgado Torres and Maria de Los Angeles Cruz Muños and has one sister
- Lived with his adoptive family, David and Cheri Erekson and their five children, when he came to the United States

2012-13 GAM	E-BY-G	AM																						
Opponent	Date .	GS	Min	FG	FGA	Pct	3FG	FGA	Pct	FT	FTA	Pct	Off	Def	TR	Avg	PF	FO	А	TO	Blk	Stl	Pts	Avg
TENNESSEE STATE	11/09/12		5	0	0	.000	0	0	.000	0	0	.000	0	0	0	0.0	0	0	0	0	0	1	0	0.0
GEORGIA STATE	11/13/12		10	0	1	.000	0	1	.000	0	0	.000	1	3	4	2.0	2	0	1	0	0	0	0	0.0
vs. Florida State	11/16/12		7	0	2	.000	0	1	.000	0	0	.000	0	0	0	1.3	1	0	1	0	0	0	0	0.0
vs. Notre Dame	11/17/12	DNP	1		1			1			1													
UTSA	11/21/12	1	6	1	3	.333	0	0	.000	0	0	.000	0	0	0	1.0	1	0	1	0	0	0	2	0.5
CS NORTHRIDGE	11/24/12	DNP																						
vs. Montana	11/28/12		10	2	3	.667	1	2	.500	0	0	.000	0	0	0	0.8	2	0	1	0	0	1	5	1.4
at Iowa State	12/01/12		10	1	4	.250	0	1	.000	0	0	.000	1	1	2	1.0	1	0	0	1	0	0	2	1.5
UTAH	12/08/12		1	0	1	.000	0	1	.000	0	0	.000	1	0	1	1.0	0	0	0	0	0	0	0	1.3
at Weber State	12/15/12		12	1	2	.500	0	1	.000	0	0	.000	0	2	2	1.1	2	0	2	0	0	2	2	1.4
EASTERN NM	12/18/12		16	2	6	.333	0	2	.000	0	1	.000	1	5	6	1.7	3	0	3	3	0	2	4	1.7
at Baylor	12/21/12		17	2	5	.400	1	2	.500	2	2	1.000	0	2	2	1.7	2	0	0	0	0	0	7	2.2
NORTHERN ARIZONA	12/27/12		17	4	7	.571	3	5	.600	0	0	.000	0	0	0	1.5	0	0	2	0	2	1	11	3.0
vs. Virginia Tech	12/29/12		17	2	4	.500	1	3	.333	0	0	.000	1	2	3	1.7	3	0	0	1	0	1	5	3.2
LMU	01/03/13		9	2	6	.333	1	4	.250	2	2	1.000	1	0	1	1.6	4	0	0	2	0	1	7	3.5
at San Francisco	01/05/13		6	0	1	.000	0	1	.000	0	0	.000	0	0	0	1.5	0	0	1	0	0	0	0	3.2
PEPPERDINE	01/10/13		5	0	2	.000	0	2	.000	0	0	.000	0	0	0	1.4	1	0	0	1	0	0	0	3.0
at Santa Clara	01/12/13		0	0	0	.000	0	0	.000	0	0	.000	0	0	0	1.3	0	0	0	0	0	0	0	2.8
SAINT MARY'S	01/16/13	DNP																						
SAN DIEGO	01/19/13		2	0	0	.000	0	0	.000	0	0	.000	0	0	0	1.2	0	0	0	0	0	0	0	2.6
at Gonzaga	01/24/13		1	0	0	.000	0	0	.000	0	0	.000	0	0	0	1.2	0	0	0	0	0	0	0	2.5
at Portland	01/26/13	DNP																						
at Pepperdine	01/31/13	DNP																						
SANTA CLARA	02/02/13		2	0	1	.000	0	1	.000	0	0	.000	0	0	0	1.1	0	0	0	0	1	0	0	2.4
at San Diego	02/07/13	DNP																						
SAN FRANCISCO	02/09/13	DNP																						
PORTLAND	02/16/13		2	0	1	.000	0	1	.000	0	0	.000	0	0	0	1.1	0	0	0	0	0	0	0	2.3
UTAH STATE	02/19/13		2	0	0	.000	0	0	.000	0	0	.000	0	0	0	1.0	2	0	0	0	0	0	0	2.1
at Saint Mary's	02/21/13		7	1	1	1.000	1	1	1.000	0	0	.000	0	1	1	1.0	0	0	0	0	0	0	3	2.2
GONZAGA	02/28/13		3	0	1	.000	0	1	.000	0	0	.000	0	2	2	1.0	2	0	0	0	0	0	0	2.1
at Loyola Marymount	03/02/13		2	0	1	.000	0	1	.000	0	0	.000	0	0	0	1.0	2	0	0	0	0	0	0	2.0
vs. San Diego	03/08/13		1	0	0	.000	0	0	.000	0	0	.000	0	0	0	1.0	0	0	0	0	0	0	0	1.9
WASHINGTON	03/19/13	DNP																						
MERCER	03/25/13																							
Totals		0	170	18	52	.346	8	31	.258	4	5	.800	6	18	24	1.0	28	0	12	8	3	9	48	1.9

CAREE	R STA	TIST	ICS (A	LL G	AME	S)																			
Year	GP	GS	Min	Avg	FG	FGA	Pct	3FG	FGA	Pct	FT	FTA	Pct	Off	Def	TR	Avg	PF	FO	A	TO	Blk	Stl	Pts	Avg
2012-13	25	0	170	6.8	18	52	.346	8	31	.258	4	5	.800	6	18	24	1.0	28	0	12	8	3	9	48	1.9
2012-13	25	0	170	6.8	18	52	.346	8	31	.258	4	5	.800	6	18	24	1.0	28	0	12	8	3	9	48	1.9
CAREE	R STA	TIST	ICS (C	ONF	EREN	ICE G	AME	S)																	
Year	GP	GS	Min	Avg	FG	FGA	Pct	3FG	FGA	Pct	FT	FTA	Pct	Off	Def	TR	Avg	PF	FO	A	TO	Blk	Stl	Pts	Avg
2012-13	11	0	39	3.5	3	14	.214	2	12	.167	2	2	1.000	1	3	4	0.4	9	0	1	3	1	1	10	0.9
2012-13	11	0	39	3.5	3	14	.214	2	12	.167	2	2	1.000	1	3	4	0.4	9	0	1	3	1	1	10	0.9





2012	-13 SEASON HIGHS
PTS	12, San Francisco – 2/9/13
1st H	6, Portland – 2/16/13
2nd H	10, twice, last vs. Gonzaga – 2/28/13
REB	8, vs. UTSA – 11/21/12
AST	7, Portland – 2/16/13
STL	4, San Francisco – 2/9/13
BLK	_
FGM	4, Pepp - 1/10/13, USF - 2/9/13
FGA	11, vs. Florida State – 11/16/12
3PM	3, USF – 2/9/13, Portland – 2/16/13
3PA	7, vs. Florida State – 11/16/12
FTM	4, Gonzaga – 2/28/13
FTA	6, Gonzaga – 2/28/13

CAREER HIGHS

MISCELLANEOUS

Double-Figure PTS

Double-Figure REB

3-plus 3-point FG

Scoring Leader

Rebound Leader

Assist Leader

Double-Doubles

20-plus Pts

3-plus STL

3-plus BLK

PTS	12, 3 times, last vs. USF - 2/9/13
REB	8, vs. UTSA – 11/21/12
AST	8, 2 times, last vs. lona – 3/13/12
STL	4, at Portland – 2/4/12, USF – 2/9/13
BLK	—
FGM	4, 3 times, last vs. USF - 2/9/13
FGA	11, vs. Florida State – 11/16/12
3PM	3, 4 times, last at Portland – 2/16/13
3PA	7, vs. Florida State – 11/16/12
FTM	4, 3 times, last vs. Gonzaga - 2/28/13
FTA	6, twice, last vs. Gonzaga - 2/28/13

12-13

4 (1-3)

0 (0-0)

0 (0-0)

0 (0-0)

3 (2-1)

0 (0-0)

2 (1-1)

0 (0-0)

1 (1-0)

2 - CRAIG CUSICK



· Had 1 rebound and 1 assist vs. Washington in the NIT 1st Round

In 2012-13

٠

•

- Has hit a three in 19 of 33 games, and posted 2-plus assists in 22 of 33 games this season ٠ •
 - Tied his career highs with 12 points, 4 steals and 3 threes against San Francisco
 - Contributed a season-high 6 assists, 8 points, 5 rebounds and 2 steals against Eastern New Mexico
- Totaled 6 points, 3 rebounds, 2 assists and 3 steals vs. Montana •
- Posted 7 points on 3 of 3 shooting, a career-high 8 rebounds, 4 assists and 1 steal vs. UTSA
- Scored 10 points and added 2 rebounds and 3 assists vs. Florida State

In 2011-12

- Named Academic All-WCC and to the NABC Honors Court and received Silver Honors on the WCC Commissioner's Honor Roll ٠
- Posted season highs of 12 points, 4 rebounds, 8 assists and 4 steals

Other

- Parents are Randy and Debbie Cusick ٠
- · Wife's name is Sadie

2012-13 GAM	E-BY-G	AM	E																					
Opponent	Date	GS	Min	FG	FGA	Pct	3FG	FGA	Pct	FT	FTA	Pct	Off	Def	TR	Avg	PF	FO	А	TO	Blk	Stl	Pts	A
ENNESSEE STATE	11/09/12		22	2	4	.500	1	1	1.000	1	5	.200	0	4	4	4.0	0	0	4	3	0	0	6	6
EORGIA STATE	11/13/12		23	1	5	.200	1	4	.250	0	0	.000	0	1	1	2.5	1	0	2	1	0	2	3	4
s. Florida State	11/16/12		30	3	11	.273	2	7	.286	2	2	1.000	1	1	2	2.3	3	0	3	0	0	1	10	6
. Notre Dame	11/17/12		13	1	3	.333	1	2	.500	2	2	1.000	0	1	1	2.0	2	0	2	1	0	0	5	(
TSA	11/21/12		29	3	3	1.000	1	1	1.000	0	0	.000	0	8	8	3.2	1	0	4	3	0	1	7	(
S NORTHRIDGE	11/24/12	*	33	2	6	.333	1	4	.250	0	0	.000	1	2	3	3.2	0	0	2	2	0	1	5	1
s. Montana	11/28/12	*	27	2	6	.333	2	5	.400	0	0	.000	0	3	3	3.1	3	0	2	0	0	3	6	
lowa State	12/01/12	*	22	0	1	.000	0	1	.000	0	0	.000	0	3	3	3.1	1	0	3	1	0	1	0	Γ
ITAH	12/08/12	*	29	2	6	.333	2	5	.400	2	2	1.000	0	0	0	2.8	2	0	2	2	0	2	8	Γ
t Weber State	12/15/12	*	23	1	3	.333	0	1	.000	0	0	.000	0	4	4	2.9	3	0	1	0	0	0	2	Γ
ASTERN NM	12/18/12	*	21	3	5	.600	2	4	.500	0	0	.000	0	5	5	3.1	1	0	6	1	0	2	8	T
t Baylor	12/21/12	*	22	0	3	.000	0	2	.000	0	0	.000	1	2	3	3.1	1	0	2	4	0	1	0	Ī
ORTHERN ARIZONA	12/27/12		13	0	3	.000	0	3	.000	0	0	.000	0	2	2	3.0	2	0	0	1	0	2	0	T
s. Virginia Tech	12/29/12		12	0	2	.000	0	2	.000	0	0	.000	0	2	2	2.9	1	0	3	1	0	0	0	t
MU	01/03/13		18	2	3	.667	2	2	1.000	0	0	.000	1	3	4	3.0	1	0	2	1	0	0	6	Î
t San Francisco	01/05/13		17	1	3	.333	1	3	.333	1	2	.500	0	4	4	3.1	1	0	0	0	0	0	4	Î
EPPERDINE	01/10/13		20	4	6	.667	0	1	.000	0	0	.000	0	2	2	3.0	3	0	2	0	0	2	8	t
t Santa Clara	01/12/13		8	0	0	.000	0	0	.000	0	0	.000	0	1	1	2.9	0	0	0	0	0	0	0	t
SAINT MARY'S	01/16/13		11	0	0	.000	0	0	.000	0	0	.000	0	1	1	2.8	0	0	3	0	0	0	0	Ť
AN DIEGO	01/19/13		15	1	1	1.000	0	0	.000	0	0	.000	0	1	1	2.7	0	0	3	0	0	0	2	Î
it Gonzaga	01/24/13		16	0	1	.000	0	0	.000	2	2	1.000	0	0	0	2.6	1	0	2	0	0	1	2	Î
t Portland	01/26/13		12	1	1	1.000	1	1	1.000	0	0	.000	0	1	1	2.5	2	0	1	0	0	0	3	Î
t Pepperdine	01/31/13		6	0	1	.000	0	0	.000	0	0	.000	0	0	0	2.4	1	0	1	0	0	0	0	Î
SANTA CLARA	02/02/13		9	1	1	1.000	1	1	1.000	0	0	.000	0	0	0	2.3	2	0	2	0	0	0	3	Î
it San Diego	02/07/13		13	1	1	1.000	1	1	1.000	0	0	.000	0	1	1	2.2	1	0	0	2	0	1	3	t
SAN FRANCISCO	02/09/13		25	4	5	.800	3	3	1.000	1	2	.500	0	3	3	2.3	3	0	3	0	0	4	12	t
PORTLAND	02/16/13	*	36	3	7	.429	3	5	.600	1	2	.500	0	3	3	2.3	2	0	7	1	0	0	10	Ĩ
JTAH STATE	02/19/13	*	27	1	7	.143	0	4	.000	2	2	1.000	3	2	5	2.4	3	0	2	2	0	3	4	Î
at Saint Mary's	02/21/13	*	16	1	4	.250	1	2	.500	0	0	.000	0	1	1	2.3	5	1	0	0	0	0	3	Î
GONZAGA	02/28/13	*	30	2	6	.333	2	4	.500	4	6	.667	0	4	4	2.4	2	0	3	1	0	0	10	Ī
at Loyola Marymount	03/02/13	*	28	1	3	.333	1	1	1.000	0	0	.000	2	3	5	2.5	2	0	1	1	0	0	3	Ī
vs. San Diego	03/08/13		19	2	3	.667	0	0	.000	0	0	.000	0	1	1	2.4	3	0	1	0	0	1	4	Ì
WASHINGTON	03/19/13		10	0	2	.000	0	1	.000	0	0	.000	0	1	1	2.4	1	0	1	1	0	0	0	t
MERCER	03/25/13																							Î
Totals		12	655	45	116	.388	29	71	.408	18	27	.667	9	70	79	2.4	54	1	70	29	0	28	137	t

5 (3-2) CAREER STATISTICS (ALL GAMES)

OANEE			00 (7		-111-0	J																			
Year	GP	GS	Min	Avg	FG	FGA	Pct	3FG	FGA	Pct	FT	FTA	Pct	Off	Def	TR	Avg	PF	FO	А	TO	Blk	Stl	Pts	Avg
2011-12	35	3	588	16.8	33	89	.371	22	58	.379	22	34	.647	5	47	52	1.5	39	0	74	25	0	29	110	3.1
2012-13	33	12	655	19.8	45	116	.388	29	71	.408	18	27	.667	9	70	79	2.4	54	1	70	29	0	28	137	4.2
TOTAL	68	15	1243	18.3	78	205	.380	51	129	.395	40	61	.656	14	117	131	1.9	93	1	144	54	0	57	247	3.6

CAREER STATISTICS (CONFERENCE GAMES) Avg Avg Year GP GS Min Avg FG FGA Pct 3FG FGA Pct FT FTA Pct Off Def TR PF FO А TO Blk Stl Pts 2011-12 0 286 17.9 18 49 .367 14 30 .467 10 16 .625 4 21 25 1.6 17 0 29 12 0 17 60 3.8 16 2012-13 16 4 280 17.5 22 43 .512 16 24 .667 9 14 .643 З 28 31 1.9 26 1 30 6 0 8 69 4.3 TOTAL 32 4 566 17.7 40 92 .435 30 54 .556 19 30 .633 49 56 1.8 43 59 18 0 25 129 4.0 7 1

CRAIG CUSICK



2012-13 SEASON HIGHS 42, vs. VT - 12/29/12 PTS 29, vs. VT - 12/29/12 1st H 2nd H 20, vs. Washington - 3/19/13 9, FSU - 11/16/12, LMU - 1/3/13 REB 5, 3 times, last vs. Santa Clara – 2/2/13 AST STL 3, 5 times, last vs. USU - 2/19/13 BI K 1, 3 times, last vs. WSU - 12/15/1 FGM 15, vs. Washington - 3/19/13 FGA 25, at VT - 12/29/12 3PM 6, at VT - 12/29/12 3PA 8, at VT - 12/29/12 FTM 14, at LMU - 3/2/13 FTA 14, USU – 2/19/13, at LMU – 3/2

CAR	EER HIGHS
PTS	42, vs. VT – 12/29/12
REB	11, twice, last at UTEP – 1/9/10
AST	6, Idaho State – 11/17/09
STL	4, Air Force – 2/13/10
BLK	2, Idaho State – 11/17/09
FGM	15, vs. Washington – 3/19/13
FGA	25, at VT – 12/29/12
3PM	6, at VT – 12/29/12
3PA	8, twice, last at VT – 12/29/12
FTM	14, at LMU – 3/2/13
FTA	14, USU – 2/19/13, at LMU – 3/2/13

MISCELLANEOUS Car 12-13 Double-Figure PTS 31 (22-9) 52 (4 20-plus Pts 22 (17-5) 26 (2 Double-Figure REB 0 (0-0) 2 (2 Double-Doubles 0 (0-0) 2 (2-3-plus STL 5 (3-2) 7 (5 3-plus BLK 0 (0-0) 0 (0-3-plus 3-point FG 4 (4-0) 8 (7 Scoring Leader 19 (14-5) 24 (1 Rebound Leader 3 (2-1)

6 (1-5)

Assist Leader

3 - TYLER HAWS 6-5 • 200 • SOPHOMORE • GUARD • ALPINE, UTAH (LONE PEAK HS) 2012-13 SEASON - PPG: 21.4 RPG: 4.7 APG: 2.0 SPG: 1.3 BPG: 0.1 FG%: .480 3FG%: .385 FT%: .872 Scan for Cusick's bio or

Last Time Out

· Had 37 points on 15 of 24 shooting, 6 rebounds and 3 assists vs. Washington in the NIT 1st Round

In 2012-13

- Has scored 20-plus points in 22 games this season, scored in double figures in 31 and scored 30-plus in 3 ٠ •
- Finished the regular season as the West Coast Conference scoring leader
- ٠ Scored 24 points in consecutive games against Pepperdine and at Santa Clara •
 - Scored a career-high 42 points vs. Virginia Tech including 29 in the first half and added 3 boards and 2 steals
- Has shot a perfect 100 percent from the free throw line 14 times this season •
- Scored 32 points and hit a career-best 12 of 12 from the free throw line vs. CSUN Named to the Acura Coaches vs. Cancer Classic All-Tournament Team

In 2009-10

Named to All-MWC Third Team, averaged 11.3 points and 4.2 rebounds, shot .498 on FGs, .368 from three and .917 on FTs ٠

Other

- Named 5A state MVP as a junior and senior by the Salt Lake Tribune and as a sophomore by the Deseret News
- · Led Lone Peak to state titles as a sophomore and junior and a second-place finish as a senior

2012-13 GAME Opponent	Date	GS	Min	FG	FGA	Pct	3FG	FGA	Pct	FT	FTA	Pct	Off	Def	TR	Avg	PF	FO	A	TO	Blk	Stl	Pts	A
TENNESSEE STATE	11/09/12	*	30	7	15	.467	0	2	.000	8	9	.889	0	4	4	4.0	1	0	1	1	0	0	22	22
ORGIA STATE	11/13/12	*	32	8	12	.667	4	6	.667	2	2	1.000	1	6	7	5.5	0	0	5	4	0	2	22	22
vs. Florida State	11/16/12	*	35	10	20	.500	1	4	.250	2	2	1.000	6	3	9	6.7	3	0	5	3	1	3	23	22
s. Notre Dame	11/17/12	*	40	8	20	.400	0	2	.000	5	6	.833	2	6	8	7.0	2	0	4	2	0	2	21	22
JTSA	11/21/12	*	35	8	16	.500	2	4	.500	2	2	1.000	2	4	6	6.8	1	0	3	3	0	0	20	2
CS NORTHRIDGE	11/24/12	*	33	9	17	.529	2	4	.500	12	12	1.000	3	3	6	6.7	2	0	1	2	0	0	32	2
vs. Montana	11/28/12	*	31	6	12	.500	1	4	.250	5	6	.833	0	2	2	6.0	0	0	3	3	1	1	18	2
at Iowa State	12/01/12	*	29	4	13	.308	1	4	.250	0	0	.000	1	1	2	5.5	2	0	3	5	0	2	9	2
JTAH	12/08/12	*	34	2	10	.200	0	3	.000	10	10	1.000	2	4	6	5.6	2	0	1	1	0	1	14	2
at Weber State	12/15/12	*	38	6	15	.400	1	2	.500	10	10	1.000	2	4	6	5.6	2	0	3	1	1	2	23	2
EASTERN NM	12/18/12	*	26	9	15	.600	1	4	.250	0	0	.000	1	4	5	5.5	0	0	1	2	0	2	19	2
at Baylor	12/21/12	*	33	6	14	.429	0	2	.000	1	1	1.000	1	3	4	5.4	2	0	3	2	0	1	13	1
NORTHERN ARIZONA	12/27/12	*	25	5	10	.500	3	4	.750	2	2	1.000	3	1	4	5.3	1	0	4	3	0	2	15	1
vs. Virginia Tech	12/29/12	*	35	14	25	.560	6	8	.750	8	9	.889	0	3	3	5.1	2	0	1	1	0	2	42	2
LMU	01/03/13	*	31	6	13	.462	2	4	.500	6	6	1.000	3	6	9	5.4	0	0	1	1	0	1	20	2
at San Francisco	01/05/13	*	37	9	20	.450	1	2	.500	3	6	.500	0	4	4	5.3	1	0	1	1	0	0	22	2
PEPPERDINE	01/10/13	*	30	8	14	.571	1	3	.333	7	7	1.000	1	1	2	5.1	0	0	1	1	0	2	24	2
at Santa Clara	01/12/13	*	35	10	14	.714	1	2	.500	3	4	.750	2	3	5	5.1	2	0	1	2	0	3	24	2
SAINT MARY'S	01/16/13	*	38	8	16	.500	0	2	.000	7	8	.875	1	6	7	5.2	2	0	1	1	0	1	23	2
SAN DIEGO	01/19/13	*	34	8	20	.400	0	3	.000	9	9	1.000	1	1	2	5.1	0	0	1	2	0	0	25	2
at Gonzaga	01/24/13	*	33	0	9	.000	0	1	.000	1	2	.500	1	3	4	5.0	2	0	0	2	0	1	1	2
at Portland	01/26/13	*	35	5	14	.357	2	4	.500	7	10	.700	1	2	3	4.9	3	0	2	2	0	3	19	1
at Pepperdine	01/31/13	*	36	9	18	.500	3	6	.500	0	2	.000	0	2	2	4.8	1	0	3	3	0	0	21	2
SANTA CLARA	02/02/13	*	35	11	17	.647	0	2	.000	2	4	.500	1	1	2	4.7	1	0	5	2	0	1	24	2
at San Diego	02/07/13	*	40	10	17	.588	2	2	1.000	5	7	.714	2	1	3	4.6	2	0	0	3	0	3	27	2
SAN FRANCISCO	02/09/13	*	38	4	16	.250	0	4	.000	8	8	1.000	1	3	4	4.6	4	0	4	1	0	0	16	2
PORTLAND	02/16/13	*	35	13	19	.684	1	2	.500	1	2	.500	2	6	8	4.7	0	0	3	0	0	2	28	2
UTAH STATE	02/19/13	*	36	7	19	.368	1	5	.200	12	14	.857	1	1	2	4.6	2	0	0	1	0	3	27	2
at Saint Mary's	02/21/13	*	36	4	10	.400	0	0	.000	4	4	1.000	0	6	6	4.7	4	0	1	2	0	1	12	2
GONZAGA	02/28/13	*	37	8	18	.444	0	0	.000	3	5	.600	1	5	6	4.7	1	0	0	0	0	0	19	1
at Loyola Marymount	03/02/13	*	32	4	12	.333	2	4	.500	14	14	1.000	1	5	6	4.7	1	0	0	3	0	0	24	2
vs. San Diego	03/08/13	*	29	7	13	.538	1	2	.500	5	6	.833	0	1	1	4.6	2	0	0	2	0	2	20	2
WASHINGTON	03/19/13	*	38	15	24	.625	1	3	.333	6	6	1.000	3	3	6	4.7	2	0	3	2	0	1	37	2
MERCER	03/25/13																							T
Totals		33	1121	248	517	.480	40	104	.385	170	195	.872	46	108	154	4.7	50	0	65	64	3	44	706	T.

CAREE	R STA	TIST	ICS (A	LL G	AME	S)																			
Year	GP	GS	Min	Avg	FG	FGA	Pct	3FG	FGA	Pct	FT	FTA	Pct	Off	Def	TR	Avg	PF	FO	Α	TO	Blk	Stl	Pts	Avg
2009-10	35	33	924	26.4	131	263	.498	25	68	.368	110	120	.917	49	97	146	4.2	53	0	54	41	5	26	397	11.3
2012-13	33	33	1121	34.0	248	517	.480	40	104	.385	170	195	.872	46	108	154	4.7	50	0	65	64	3	44	706	21.4
TOTAL	68	66	2045	30.1	379	780	.486	65	172	.378	280	315	.889	95	205	300	4.4	103	0	119	105	8	70	1103	16.2

CAREE	R STA	TIST	ICS (C	CONF	EREN	ICE G	AME	S)																	
Year	GP	GS	Min	Avg	FG	FGA	Pct	3FG	FGA	Pct	FT	FTA	Pct	Off	Def	TR	Avg	PF	FO	А	TO	Blk	Stl	Pts	Avg
2009-10	16	16	424	26.5	57	129	.442	14	37	.378	51	55	.927	24	40	64	4.0	18	0	28	18	2	13	179	11.2
2012-13	16	16	562	35.1	117	247	.474	15	41	.366	80	98	.816	18	55	73	4.6	24	0	24	26	0	18	329	20.6
TOTAL	32	32	986	30.8	174	376	.463	29	78	.372	131	153	.856	42	95	137	4.3	42	0	52	44	2	31	508	15.9

TYLER HAWS





2012	-13 SEASON HIGHS
PTS	14, ENMU – 12/18/12
1st H	6, UTSA – 11/21/12
2nd H	11, ENMU – 12/18/12
REB	8, ENMU – 12/18/12
AST	2, 3 times, last vs. NAU – 12/27/12
STL	1, 3 times, last vs. LMU – 1/3/13
BLK	1, GSU – 11/13/12, FSU – 11/16/12
FGM	6, ENMU – 12/18/12
FGA	13, ENMU – 12/18/12
3PM	2, 3 times, last vs. NAU – 12/27/12
3PA	6, NAU – 12/27/12
FTM	2, Santa Clara – 2/2/13
FTA	2, 4 times, last at LMU – 3/2/13

MISCELLANEOUS 12-13 Career Double-Figure PTS 1 (1-0) 0 (0-0) 20-nlus Pts 0 (0-0) 0 (0-0)

20-pius ris	0 (0-0)	0 (0-0)
Double-Figure REB	0 (0-0)	0 (0-0)
Double-Doubles	0 (0-0)	0 (0-0)
3-plus STL	0 (0-0)	0 (0-0)
3-plus BLK	0 (0-0)	0 (0-0)
3-plus 3-point FG	0 (0-0)	0 (0-0)
Scoring Leader	0 (0-0)	0 (0-0)
Rebound Leader	1 (1-0)	0 (0-0)
Assist Leader	0 (0-0)	0 (0-0)

5 - AGUSTIN AMBROSINO 6-8 • 225 • JUNIOR • FORWARD • CORDOBA, ARGENTINA (SALT LAKE CC) 2012-13 SEASON - PPG: 1.8 RPG: 1.4 APG: 0.3 SPG: 0.1 BPG: 0.1 FG%: .385 3FG%: .324 FT%: .500 Scan for Ambrosino's bio on Last Time Out BYUcougars.com 1649; D

AGUSTIN AMBROSINO

п

· Played 6 minutes, had 1 rebound vs. Washington in the NIT 1st Round

In 2012-13

- Contributed career highs against Eastern New Mexico with 14 points and 8 rebounds
- Hit 2 of 2 from three for 6 points against Montana •
 - Posted career highs of 6 points, 2 made threes, 3 rebounds and 2 assists vs. UTSA
- Post 3 points in his BYU debut vs. Tennessee State

Before BYU

- Played at Salt Lake Community College for Todd Phillips in 2011-12
- Averaged 9.6 points and 5.3 rebounds while shooting .498 from the field, .438 from three and .778 from the free throw line as • SLCC went 22-9
- Earned All-SWAC honors

Other

- Parents are Nestor Ambrosino and Maria Alejandra Noriega and has two sisters
- His father Nestor played minor league basketball in Argentina

2012-13 GAM	E-BY-G	AM	Ξ																					
Opponent	Date	GS	Min	FG	FGA	Pct	3FG	FGA	Pct	FT	FTA	Pct	Off	Def	TR	Avg	PF	FO	Α	TO	Blk	Stl	Pts	Avg
TENNESSEE STATE	11/09/12		5	1	2	.500	1	2	.500	0	0	.000	0	0	0	0.0	1	0	0	0	0	0	3	3.0
GEORGIA STATE	11/13/12		7	0	2	.000	0	2	.000	0	0	.000	0	0	0	0.0	1	0	0	0	1	0	0	1.5
vs. Florida State	11/16/12		14	0	1	.000	0	1	.000	0	0	.000	0	1	1	0.3	1	0	0	1	1	1	0	1.0
vs. Notre Dame	11/17/12		2	0	1	.000	0	1	.000	0	0	.000	0	2	2	0.8	0	0	0	1	0	0	0	0.8
UTSA	11/21/12		9	2	2	1.000	2	2	1.000	0	0	.000	1	2	3	1.2	2	0	2	3	0	0	6	1.8
CS NORTHRIDGE	11/24/12	*	7	1	2	.500	0	1	.000	0	0	.000	0	1	1	1.2	3	0	0	1	0	0	2	1.8
vs. Montana	11/28/12		7	2	2	1.000	2	2	1.000	0	0	.000	1	0	1	1.1	0	0	0	1	0	0	6	2.4
at Iowa State	12/01/12		3	0	0	.000	0	0	.000	0	0	.000	0	0	0	1.0	1	0	0	0	0	0	0	2.1
UTAH	12/08/12	DNP																						
at Weber State	12/15/12		8	0	1	.000	0	1	.000	0	0	.000	0	0	0	0.9	0	0	0	0	0	0	0	1.9
EASTERN NM	12/18/12		22	6	13	.462	1	5	.200	1	2	.500	2	6	8	1.6	2	0	2	0	0	0	14	3.1
at Baylor	12/21/12		8	0	2	.000	0	1	.000	0	0	.000	1	2	3	1.7	0	0	1	0	0	0	0	2.8
NORTHERN ARIZONA	12/27/12		23	3	7	.429	2	6	.333	0	2	.000	0	4	4	1.9	1	0	2	0	0	1	8	3.3
vs. Virginia Tech	12/29/12		5	0	2	.000	0	1	.000	0	0	.000	1	0	1	1.8	1	0	0	1	0	0	0	3.0
LMU	01/03/13		9	2	3	.667	1	1	1.000	0	0	.000	1	3	4	2.0	1	0	1	1	0	1	5	3.1
at San Francisco	01/05/13	DNP																						
PEPPERDINE	01/10/13		10	1	3	.333	1	1	1.000	0	0	.000	2	3	5	2.2	0	0	0	1	0	0	3	3.1
at Santa Clara	01/12/13		5	0	0	.000	0	0	.000	0	0	.000	0	0	0	2.1	1	0	0	1	0	0	0	2.9
SAINT MARY'S	01/16/13		1	0	1	.000	0	1	.000	0	0	.000	0	0	0	1.9	0	0	0	0	0	0	0	2.8
SAN DIEGO	01/19/13		6	0	0	.000	0	0	.000	0	0	.000	0	2	2	1.9	1	0	0	0	0	0	0	2.6
at Gonzaga	01/24/13		1	0	0	.000	0	0	.000	0	0	.000	0	0	0	1.8	0	0	0	0	0	0	0	2.5
at Portland	01/26/13		1	0	0	.000	0	0	.000	0	0	.000	0	0	0	1.8	0	0	0	0	0	0	0	2.4
at Pepperdine	01/31/13		2	0	0	.000	0	0	.000	0	0	.000	0	0	0	1.7	0	0	0	0	0	0	0	2.2
SANTA CLARA	02/02/13		3	0	1	.000	0	0	.000	2	2	1.000	0	0	0	1.6	1	0	0	0	0	0	2	2.2
at San Diego	02/07/13		1	1	2	.500	1	2	.500	0	0	.000	0	0	0	1.5	0	0	0	1	0	0	3	2.3
SAN FRANCISCO	02/09/13		0+	0	0	.000	0	0	.000	0	0	.000	0	0	0	1.5	0	0	0	0	0	0	0	2.2
PORTLAND	02/16/13		1	0	0	.000	0	0	.000	0	0	.000	0	0	0	1.4	3	0	0	0	0	0	0	2.1
UTAH STATE	02/19/13		1	0	0	.000	0	0	.000	0	0	.000	0	0	0	1.3	0	0	0	0	0	0	0	2.0
at Saint Mary's	02/21/13	DNP																						
GONZAGA	02/28/13		3	0	1	.000	0	1	.000	0	0	.000	0	0	0	1.3	1	0	0	0	0	0	0	1.9
at Loyola Marymount	03/02/13		8	1	2	.500	0	1	.000	1	2	.500	0	3	3	1.4	1	0	0	0	0	0	3	2.0
vs. San Diego	03/08/13		8	0	0	.000	0	0	.000	0	0	.000	0	2	2	1.4	0	0	0	0	0	0	0	1.9
WASHINGTON	03/19/13		6	0	2	.000	0	2	.000	0	0	.000	1	0	1	1.4	1	0	0	0	0	0	0	1.8
MERCER	03/25/13																							
Totals		1	186	20	52	.385	11	34	.324	4	8	.500	10	31	41	1.4	23	0	8	12	2	3	55	1.8

CAREE	R STA	TIST	CS (A	LL G	AME	S)																			
Year GP GS Min Avg FG FGA Pct 3FG FGA Pct FT FTA Pct Off Def TR Avg PF FO A TO 2012-13 30 1 186 6.2 20 52 .385 11 34 .324 4 8 .500 10 31 41 1.4 23 0 8 .12															Blk	Stl	Pts	Avg							
2012-13	30	1	186	6.2	20	52	.385	11	34	.324	4	8	.500	10	31	41	1.4	23	0	8	12	2	3	55	1.8
2012-13	30	1	186	6.2	20	52	.385	11	34	.324	4	8	.500	10	31	41	1.4	23	0	8	12	2	3	55	1.8
CAREER STATISTICS (CONFERENCE GAMES)																									
Year	GP	GS	Min	Avg	FG	FGA	Pct	3FG	FGA	Pct	FT	FTA	Pct	Off	Def	TR	Avg	PF	FO	A	TO	Blk	Stl	Pts	Avg
2012-13	14	0	51	3.6	5	13	.385	3	7	.429	3	4	.750	3	11	14	1.0	9	0	1	4	0	1	16	1.1
2012-13	14	0	51	3.6	5	13	.385	3	7	.429	3	4	.750	3	11	14	1.0	9	0	1	4	0	1	16	1.1



2012-13 SEASON HIGHS PTS 28, Santa Clara - 2/2/13 1st H 12, LMU - 1/3/13 2nd H 18, vs. Washington - 3/19/13 REB 7, 3 times, last vs. UW - 3/19/13 10, Tennessee State - 11/9/12 AST STL 5, at USF - 1/5/13 1, SCU - 2/2/13, Portland - 2/16/13 BI K FGM 10, twice, last vs. SCU - 2/2/13 FGA 17, twice, last vs. SCU - 2/2/13 3PM 5, Utah - 12/8/12 3PA 10, Utah - 12/8/12 FTM 6, vs. Washington - 3/19/13 FTA 6, at USF – 1/5/13, vs. UW - 3/19/13

 CAREER HIGHS

 PTS
 30, at San Francisco – 2/16/12

 REB
 7, 5 times, last vs. UW – 3/19/13

 AST
 11, Buffalo – 12/20/11

	,
STL	5, at USF – 1/5/13
BLK	1, 9 times, last vs. Portland – 2/16/13
FGM	13, at San Francisco – 2/16/12
FGA	23, at Gonzaga – 2/23/12
3PM	5, Utah – 12/8/12
3PA	10, Utah – 12/8/12
FTM	7, at Portland – 2/4/12
FTA	8, at Portland – 2/4/12

MISCELLANEOUS

	12-13	Career
Double-Figure PTS	18 (14-4)	32 (23-9)
20-plus Pts	5 (5-0)	8 (8-0)
Double-Figure REB	0 (0-0)	0 (0-0)
Double-Doubles	0 (0-0)	1 (1-0)
3-plus STL	11 (9-2)	16 (14-2)
3-plus BLK	0 (0-0)	0 (0-0)
3-plus 3-point FG	4 (4-0)	11 (8-3)
Scoring Leader	5 (5-0)	8 (6-2)
Rebound Leader	0 (0-0)	0 (0-0)
Assist Leader	20 (17-3)	33 (25-8)

10 — MATT CARLINO 6-2 • 175 • SOPHOMORE • GUARD • SCOTTSDALE, ARIZ. (BLOOMINGTON SOUTH HS) 2012-13 SEASON – PPG: 11.0 RPG: 3.3 APG: 4.5 SPG: 1.8 BPG: 0.1 FG%: .415 3FG%: .318 FT%: .723

Last Time Out

 Finished with 20 points, 18 in the second half, made 4 3-pointers and added 9 assists, 7 rebounds and 2 steals vs. Washington in the NIT 1st Round

In 2012-13

- · Has posted 3-plus assists 24 times, including the first 13-straight WCC games
- Scored in double figures in the first 10-straight WCC games
- Averaged 13.8 ppg and 4.8 apg through WCC action
- Put up a season-high 28 points against Santa Clara
 Scored a season-high 24 points, shooting 10 for 17
- Scored a season-high 24 points, shooting 10 for 17 from the field, at Portland
- Scored back-to-back season-high points against LMU and USF with 21 and 22 points, respectively

In 2011-12

- Named All-WCC Honorable Mention and to the WCC All-Freshman Team
- Averaged 12.2 points, 4.6 assists, 3.0 rebounds and 1.4 steals and started in 24 of 25 games played

Other

- Redshirted at BYU in 2010-11 after transferring from UCLA
- Led Bloomington South to a 23-1 record while averaging 13.4 points, 5.9 rebounds and 4.3 assists per game

	2012-13 GAM	E-BY-G	AM	Е																					
	Opponent	Date	GS	Min	FG	FGA	Pct	3FG	FGA	Pct	FT	FTA	Pct	Off	Def	TR	Avg	PF	F0	Α	TO	Blk	Stl	Pts	Avg
	TENNESSEE STATE	11/09/12	*	30	3	6	.500	0	3	.000	3	4	.750	0	5	5	5.0	2	0	10	4	0	1	9	9.0
-	GEORGIA STATE	11/13/12	*	32	5	8	.625	1	2	.500	0	0	.000	0	4	4	4.5	1	0	7	4	0	4	11	10.0
4	vs. Florida State	11/16/12	*	16	0	9	.000	0	4	.000	0	1	.000	2	1	3	4.0	0	0	2	2	0	0	0	6.7
	vs. Notre Dame	11/17/12	*	30	1	5	.200	0	4	.000	0	0	.000	0	2	2	3.5	0	0	3	0	0	2	2	5.5
	UTSA	11/21/12	*	10	1	8	.125	0	2	.000	0	0	.000	2	0	2	3.2	1	0	3	1	0	0	2	4.8
	CS NORTHRIDGE	11/24/12		20	4	9	.444	0	2	.000	0	0	.000	2	0	2	3.0	1	0	6	1	0	1	8	5.3
	vs. Montana	11/28/12		24	2	4	.500	1	1	1.000	1	2	.500	1	1	2	2.9	2	0	2	0	0	1	6	5.4
	at Iowa State	12/01/12		24	5	11	.455	1	4	.250	1	1	1.000	0	3	3	2.9	1	0	3	1	0	0	12	6.3
	UTAH	12/08/12		30	7	13	.538	5	10	.500	0	0	.000	0	3	3	2.9	2	0	5	2	0	3	19	7.7
	at Weber State	12/15/12	*	30	3	7	.429	0	3	.000	0	0	.000	0	4	4	3.0	3	0	2	6	0	1	6	7.5
	EASTERN NM	12/18/12	*	16	1	3	.333	1	2	.500	0	0	.000	1	1	2	2.9	1	0	3	2	0	3	3	7.1
٦	at Baylor	12/21/12	*	27	4	9	.444	0	2	.000	0	0	.000	1	2	3	2.9	3	0	1	3	0	1	8	7.2
	NORTHERN ARIZONA	12/27/12	*	18	3	9	.333	0	1	.000	0	0	.000	0	2	2	2.8	1	0	6	3	0	2	6	7.1
┥	vs. Virginia Tech	12/29/12	*	20	3	7	.429	0	1	.000	3	4	.750	2	2	4	2.9	3	0	2	2	0	1	9	7.2
_	LMU	01/03/13	*	33	7	15	.467	4	8	.500	3	5	.600	1	4	5	3.1	0	0	5	4	0	4	21	8.1
	at San Francisco	01/05/13	*	38	8	15	.533	2	6	.333	4	6	.667	1	6	7	3.3	2	0	4	1	0	5	22	9.0
	PEPPERDINE	01/10/13	*	25	4	8	.500	3	4	.750	2	3	.667	0	4	4	3.4	2	0	4	0	0	2	13	9.2
	at Santa Clara	01/12/13	*	35	5	14	.357	1	4	.250	2	2	1.000	2	3	5	3.4	2	0	8	0	0	3	13	9.4
٦	SAINT MARY'S	01/16/13	*	34	6	12	.500	2	4	.500	2	3	.667	0	4	4	3.5	2	0	5	6	0	0	16	9.8
1	SAN DIEGO	01/19/13	*	29	5	14	.357	1	6	.167	0	1	.000	0	3	3	3.5	1	0	6	0	0	3	11	9.9
+	at Gonzaga	01/24/13	*	32	4	11	.364	1	7	.143	2	2	1.000	0	1	1	3.3	2	0	4	4	0	4	11	9.9
	at Portland	01/26/13	*	37	10	17	.588	2	2	1.000	2	3	.667	1	1	2	3.3	1	0	6	2	0	4	24	10.5
	at Pepperdine	01/31/13	*	31	3	11	.273	1	3	.333	5	5	1.000	2	3	5	3.3	1	0	4	3	0	3	12	10.6
	SANTA CLARA	02/02/13	*	33	10	17	.588	3	6	.500	5	5	1.000	0	3	3	3.3	1	0	6	4	1	2	28	11.3
1	at San Diego	02/07/13	*	37	4	14	.286	1	7	.143	0	0	.000	0	3	3	3.3	4	0	4	5	0	4	9	11.2
┥	SAN FRANCISCO	02/09/13	*	23	4	12	.333	1	4	.250	1	2	.500	0	0	0	3.2	2	0	3	1	0	0	10	11.2
4	PORTLAND	02/16/13	*	32	4	6	.667	1	1	1.000	1	1	1.000	0	2	2	3.1	1	0	7	2	1	2	10	11.1
	UTAH STATE	02/19/13	*	32	3	12	.250	1	7	.143	2	2	1.000	0	3	3	3.1	3	0	5	2	0	1	9	11.1
	at Saint Mary's	02/21/13	*	35	1	5	.200	0	3	.000	0	2	.000	0	1	1	3.1	2	0	2	5	0	0	2	10.8
	GONZAGA	02/28/13	*	23	3	11	.273	1	3	.333	0	0	.000	1	3	4	3.1	1	0	2	2	0	1	7	10.6
٦	at Loyola Marymount	03/02/13	*	28	4	6	.667	2	3	.667	1	3	.333	0	3	3	3.1	3	0	7	9	0	0	11	10.6
1	vs. San Diego	03/08/13	*	34	5	11	.455	2	5	.400	1	2	.500	1	6	7	3.2	0	0	2	4	0	1	13	10.7
-	WASHINGTON	03/19/13	*	28	5	11	.455	4	8	.500	6	6	1.000	1	6	7	3.3	2	0	9	5	0	2	20	11.0
-	MERCER	03/25/13																							
	Totals		29	926	137	330	.415	42	132	.318	47	65	.723	21	89	110	3.3	53	0	148	90	2	61	363	11.0

CAREE	R STA	TIST	ICS (A	LL G	AME	S)																			
Year	GP	GS	Min	Avg	FG	FGA	Pct	3FG	FGA	Pct	FT	FTA	Pct	Off	Def	TR	Avg	PF	FO	Α	TO	Blk	Stl	Pts	Avg
2011-12	25	24	692	27.7	110	274	.401	41	124	.331	44	58	.759	9	66	75	3.0	58	2	115	75	7	36	305	12.2
2012-13	33	29	926	28.1	137	330	.415	42	132	.318	47	65	.723	21	89	110	3.3	53	0	148	90	2	61	363	11.0
TOTAL	58	53	1618	27.9	247	604	.409	83	256	.324	91	123	.740	30	155	185	3.2	111	2	263	165	9	97	668	11.5
OADEE			00 //					2)																	

CAREE	RƏIA	1131	U 3 (U			ICE G		5)																	
Year	GP	GS	Min	Avg	FG	FGA	Pct	3FG	FGA	Pct	FT	FTA	Pct	Off	Def	TR	Avg	PF	FO	Α	TO	Blk	Stl	Pts	Avg
2011-12	16	16	437	27.3	72	177	.407	23	77	.299	29	41	.707	7	43	50	3.1	37	2	74	36	4	22	196	12.3
2012-13	16	16	505	31.6	82	188	.436	26	71	.366	30	43	.698	8	44	52	3.3	27	0	77	48	2	37	220	13.8
TOTAL	32	32	942	29.4	154	365	.422	49	148	.331	59	84	.702	15	87	102	3.2	64	2	151	84	6	59	416	13.0

Scan for Carlino's bio or



2012-13 SEASON HIGHS

14, at Gonzaga – 1/24/13, SCU – 2/2/13
10, at Gonzaga – 1/24/13
8, vs. VT - 12/29/12
12, LMU – 1/3/13
2, 5 times, last at USD – 2/7/13
2, 3 times, last at SCU – 1/12/13
2, twice, last CSUN - 11/24/12
6, vs. Montana – 11/28/12
8, vs. Montana – 11/28/12
1, SCU - 1/12/13, SMC - 1/16/13
1, 6 times, last at Gonzaga – 1/24/13
4, 3 times, last vs. Santa Clara – 2/2/13
6, at Gonzaga – 1/24/13

CAREER HIGHS

PTS	14, at Gonzaga – 1/24/13, SCU – 2/2/13
REB	12, LMU – 1/3/13
AST	3, Longwood – 11/18/11
STL	2, 3 times, last at SCU – 1/12/13
BLK	2, twice, last CSUN – 11/24/12
FGM	6, vs. Montana – 11/28/12
FGA	8, vs. Montana – 11/28/12
3PM	1, 3 times, last vs. SMC - 1/16/13
3PA	1, 11 times, last at Gonzaga – 1/24/13
FTM	4, 3 times, last vs. Santa Clara – 2/2/13
FTA	6, at Gonzaga – 1/24/13

MISCELLANEOUS

	12-13	Career
Double-Figure PTS	4 (3-1)	4 (3-1)
20-plus Pts	0 (0-0)	0 (0-0)
Double-Figure REB	3 (2-1)	3 (2-1)
Double-Doubles	0 (0-0)	0 (0-0)
3-plus STL	0 (0-0)	0 (0-0)
3-plus BLK	0 (0-0)	0 (0-0)
3-plus 3-point FG	0 (0-0)	0 (0-0)
Scoring Leader	1 (0-1)	1 (0-1)
Rebound Leader	4 (3-1)	3 (2-1)
Assist Leader	0 (0-0)	0 (0-0)

Assist Leade	er	0 (0	-0)	0 (0-0)																				
CAREE																									
Year	GP	GS	Min	Avg	FG	FGA	Pct	3FG	FGA	Pct	FT	FTA	Pct	Off	Def	TR	Avg	PF	FO	A	TO	Blk	Stl	Pts	Avg
2011-12	28	0	197	7.0	9	23	.391	1	5	.200	14	23	.609	16	22	38	1.4	21	0	12	12	3	4	33	1.2
2012-13	32	22	592	18.5	55	97	.567	2	6	.333	28	39	.718	60	64	124	3.9	68	0	21	21	7	13	140	4.4
TOTAL	60	22	789	13.2	64	120	.533	3	11	.273	42	62	.677	76	86	162	2.7	89	0	33	33	10	17	173	2.9
												-					•								
CAREE	R STA	ATIST	ICS (C	CONF	EREN	ICE G	AME	S)																	

CAREE	RSIA	IIST	ics (c	ONF	EKEN	ICE G		5)																	
Year	GP	GS	Min	Avg	FG	FGA	Pct	3FG	FGA	Pct	FT	FTA	Pct	Off	Def	TR	Avg	PF	FO	А	TO	Blk	Stl	Pts	Avg
2011-12	13	0	63	4.8	0	4	.000	0	1	.000	10	14	.714	6	4	10	0.8	7	0	3	2	3	2	10	0.8
2012-13	16	11	286	17.9	26	43	.605	2	3	.667	14	19	.737	33	27	60	3.8	32	0	15	9	0	8	68	4.3
TOTAL	29	11	349	12.0	26	47	.553	2	4	.500	24	33	.727	39	31	70	2.4	39	0	18	11	3	10	78	2.7

12 - JOSH SHARP

6-7 • 185 • SOPHOMORE • FORWARD • HIGHLAND, UTAH (UTAH) 2012-13 SEASON - PPG: 4.4 RPG: 3.9 APG: 0.6 SPG: 0.4 BPG: 0.2 FG%: .567 3FG%: .333 FT%: .718

Last Time Out

· Did not play vs. Washington in the NIT 1st Round due to a strained achilles

In 2012-13

- Scored a career-high 14 points on 5 of 6 shooting from the field and 4 of 6 shooting from the free throw line at ٠ Gonzaga
- · Finished with 12 rebounds against LMU, 8 on the offensive end to tie for the 2nd most in BYU history
- Tied his career-high 14 points against Santa Clara, shooting 4 for 4 from the free throw line •
 - Scored a career-high 13 points on 6 of 8 shooting and added 8 rebounds vs. Montana Scored a then career-best 9 points and added 3 rebounds and 2 blocks vs. CSUN
- •
- Totaled 7 points and 10 rebounds vs. Notre Dame

In 2011-12

Played in 28 games and averaged 1.2 points and 1.4 rebounds ... received Bronze Honors on the WCC Commissioner's Honor Roll ٠

- Parents are Joe and Debbie Sharp
- Wife's name is Jordan ٠
- Served a mission for The Church of Jesus Christ of Latter-day Saints in Houston ٠

;	2012-13 GAM	E-BY-G	AM	E																					
	Opponent	Date	GS	Min	FG	FGA	Pct	3FG	FGA	Pct	FT	FTA	Pct	Off	Def	TR	Avg	PF	FO	А	TO	Blk	Stl	Pts	Avg
	TENNESSEE STATE	11/09/12	*	26	3	5	.600	0	0	.000	1	2	.500	1	2	3	3.0	3	0	1	3	2	0	7	7.0
	GEORGIA STATE	11/13/12	*	25	2	4	.500	0	0	.000	0	0	.000	3	3	6	4.5	2	0	0	1	0	1	4	5.5
	vs. Florida State	11/16/12	*	9	0	0	.000	0	0	.000	0	0	.000	0	0	0	3.0	3	0	0	0	1	0	0	3.7
3	vs. Notre Dame	11/17/12	*	38	2	6	.333	0	1	.000	3	3	1.000	7	3	10	4.8	3	0	1	1	0	0	7	4.5
/13	UTSA	11/21/12	*	30	4	5	.800	0	0	.000	0	0	.000	2	4	6	5.0	2	0	0	1	1	1	8	5.2
/2/13	CS NORTHRIDGE	11/24/12		23	4	7	.571	0	0	.000	1	2	.500	1	2	3	4.7	3	0	1	2	2	0	9	5.8
	vs. Montana	11/28/12	*	25	6	8	.750	0	0	.000	1	2	.500	5	3	8	5.1	3	0	0	1	0	0	13	6.9
	at Iowa State	12/01/12	*	12	0	0	.000	0	0	.000	0	0	.000	0	2	2	4.8	1	0	0	1	1	0	0	6.0
	UTAH	12/08/12	*	31	1	6	.167	0	1	.000	0	2	.000	3	6	9	5.2	4	0	0	0	0	2	2	5.6
2/2/13	at Weber State	12/15/12	*	8	0	0	.000	0	0	.000	0	0	.000	0	2	2	4.9	4	0	1	0	0	0	0	5.0
	EASTERN NM	12/18/12		13	2	3	.667	0	0	.000	2	2	1.000	2	1	3	4.7	2	0	0	0	0	0	6	5.1
	at Baylor	12/21/12		10	0	0	.000	0	0	.000	0	0	.000	0	2	2	4.5	1	0	0	0	0	0	0	4.7
	NORTHERN ARIZONA	12/27/12	*	13	1	3	.333	0	0	.000	0	0	.000	0	4	4	4.5	0	0	1	1	0	0	2	4.5
	vs. Virginia Tech	12/29/12	*	24	3	5	.600	0	1	.000	4	5	.800	1	2	3	4.4	2	0	1	0	0	0	10	4.9
	LMU	01/03/13	*	27	3	5	.600	0	0	.000	1	2	.500	8	4	12	4.9	1	0	2	2	0	2	7	5.0
	at San Francisco	01/05/13	*	35	3	4	.750	0	0	.000	0	1	.000	4	6	10	5.2	1	0	0	2	0	0	6	5.1
	PEPPERDINE	01/10/13	*	19	0	3	.000	0	0	.000	0	0	.000	4	1	5	5.2	0	0	0	0	0	0	0	4.8
3	at Santa Clara	01/12/13	*	33	2	5	.400	1	1	1.000	0	0	.000	3	2	5	5.2	1	0	2	1	0	2	5	4.8
4/13	SAINT MARY'S	01/16/13	*	18	1	1	1.000	1	1	1.000	0	0	.000	1	1	2	5.0	2	0	2	0	0	1	3	4.7
2/13	SAN DIEGO	01/19/13	*	10	1	1	1.000	0	0	.000	1	2	.500	0	1	1	4.8	4	0	1	0	0	0	3	4.6
2/10	at Gonzaga	01/24/13	*	18	5	6	.833	0	1	.000	4	6	.667	0	1	1	4.6	4	0	0	0	0	0	14	5.0
	at Portland	01/26/13	*	27	3	4	.750	0	0	.000	0	0	.000	4	1	5	4.6	3	0	2	1	0	0	6	5.1
	at Pepperdine	01/31/13	*	10	0	1	.000	0	0	.000	0	0	.000	0	2	2	4.5	1	0	0	0	0	0	0	4.9
eer	SANTA CLARA	02/02/13		24	5	7	.714	0	0	.000	4	4	1.000	4	2	6	4.6	4	0	1	0	0	1	14	5.3
3-1)	at San Diego	02/07/13	*	9	0	0	.000	0	0	.000	0	0	.000	0	0	0	4.4	2	0	2	0	0	0	0	5.0
,	SAN FRANCISCO	02/09/13	*	23	2	3	.667	0	0	.000	2	2	1.000	3	3	6	4.5	2	0	1	1	0	1	6	5.1
)-0)	PORTLAND	02/16/13		12	0	1	.000	0	0	.000	0	0	.000	1	0	1	4.3	2	0	1	0	0	0	0	4.9
2-1)	UTAH STATE	02/19/13		13	0	1	.000	0	0	.000	2	2	1.000	1	1	2	4.3	1	0	0	1	0	1	2	4.8
)-0)	at Saint Mary's	02/21/13		1	0	0	.000	0	0	.000	0	0	.000	0	0	0	4.1	1	0	0	1	0	0	0	4.6
)-0)	GONZAGA	02/28/13		1	0	0	.000	0	0	.000	0	0	.000	0	0	0	4.0	0	0	0	0	0	0	0	4.5
)-0)	at Loyola Marymount	03/02/13		19	1	2	.500	0	0	.000	2	2	1.000	1	3	4	4.0	4	0	1	1	0	1	4	4.5
)-0)	vs. San Diego	03/08/13		6	1	1	1.000	0	0	.000	0	0	.000	1	0	1	3.9	2	0	0	0	0	0	2	4.4
	WASHINGTON	03/19/13	DNP																						
)-1)	MERCER	03/25/13																							
2-1)	Totals		22	592	55	97	.567	2	6	.333	28	39	.718	60	64	124	3.9	68	0	21	21	7	13	140	4.4
)-0)																									



JOSH SHARP



2012-13 SEASON HIGHS

13, at SCU - 1/12/13

8, Santa Clara - 2/2/13

3 (2-1)

9, CSUN - 11/24/12

CAREER HIGHS

MISCELLANEOUS

Double-Figure PTS

Double-Figure REB

3-plus 3-point FG

Scoring Leader

Rebound Leader

Assist Leader

Double-Doubles

20-plus Pts

3-plus STL

3-plus BLK

PTS

1st H

2nd H

REB

AST

STL

BI K

FGM

FGA

3PM

3PA

FTM

FTA

PTS

REB

AST

STL

BLK FGM

FGA

3PM

3PA

FTM

FTA

18, San Francisco - 2/9/13

13 – BROCK ZYLSTRA 2012-13 SEASON - PPG: 7.1 RPG: 3.8 APG: 2.0 SPG: 1.0 BPG: 0.2 FG%: .421 3FG%: .339 FT%: .721

Last Time Out

· Contributed 4 points, 4 rebounds, 3 assists and 2 steals vs. Washington in the NIT 1st Round

In 2012-13

- Has hit a three in 22 of 33 games including 2+ threes in 12 games ٠
- · Has scored in double figures 10 times, 6 of them in WCC action
- ٠ Posted season highs of 14 points, 7 rebounds, 5 assists and 1 block vs. CSUN •



- Against Florida State had 10 points, 3 rebounds, 4 assists and 4 steals •
- Against Tennessee State posted 11 points, 4 rebounds and 1 assist and hit 2 threes

In 2011-12

- Received the Most Improved Player Award at the team banquet and Bronze Honors on the WCC Commissioner's Honor Roll ٠
- Posted season highs of 26 points, 9 rebounds, 5 assists and 4 steals

Other

- Parents are Dave and Maxine Zylstra ٠
- · Wife's name is Sarah and they have a daughter, Sophia

	s, Santa Ciar	a – 2/2/13		Whe sharte is	Garanan	ia in	Cy 110		uuu	gritor,	Oop	na																
6	6, Pepperdin	e – 1/10/13		2012-13 GAM	E-BY-G	AM	E																					
4	1, vs. Florida	State - 11/1	6/12	Opponent	Date	GS	Min	FG	FGA	Pct	3FG	FGA	Pct	FT	FTA	Pct	Off	Def	TR	Avg	PF	FO	А	TO	Blk	Stl	Pts	Avg
1	. 4 times. la	ıst vs. SMC –	1/16/13	TENNESSEE STATE	11/09/12	*	22	4	7	.571	2	4	.500	1	1	1.000	0	4	4	4.0	2	0	1	1	0	0	11	11.0
	, ,	ist vs. USF – 2		GEORGIA STATE	11/13/12	*	16	3	7	.429	2	5	.400	0	0	.000	0	2	2	3.0	3	0	1	1	0	1	8	9.5
	2. USF – 2/			vs. Florida State	11/16/12	*	31	3	10	.300	2	5	.400	2	2	1.000	1	2	3	3.0	3	0	4	0	0	4	10	9.7
	,		1 1/10/10	vs. Notre Dame	11/17/12	*	35	4	9	.444	2	4	.500	0	0	.000	0	4	4	3.3	3	0	3	2	0	0	10	9.8
-	,	/5/13, at SCL	J = 1/12/13	UTSA	11/21/12	*	32	2	5	.400	1	3	.333	0	0	.000	0	5	5	3.6	0	0	3	0	0	1	5	8.8
	6, USF - 2/9/	-		CS NORTHRIDGE	11/24/12	*	36	4	9	.444	2	5	.400	4	5	.800	0	7	7	4.2	4	0	5	2	1	2	14	9.7
4	1, CSUN – 1	1/24/12, USF	- 2/9/13	vs. Montana	11/28/12	*	28	3	6	.500	2	5	.400	0	0	.000	1	4	5	4.3	4	0	2	1	0	1	8	9.4
5	5, CSUN – 1	1/24/12		at Iowa State	12/01/12	*	28	3	8	.375	1	5	.200	1	2	.500	1	2	3	4.1	2	0	2	1	0	2	8	9.3
				UTAH	12/08/12	*	21	0	6	.000	0	4	.000	0	0	.000	0	5	5	4.2	1	0	1	3	0	0	0	8.2
	ER HIG			at Weber State	12/15/12		11	0	2	.000	0	1	.000	0	0	.000	1	1	2	4.0	0	0	0	1	0	0	0	7.4
2	26, Buffalo –	12/20/11		EASTERN NM	12/18/12		11	2	3	.667	1	1	1.000	1	2	.500	0	2	2	3.8	0	0	0	0	0	0	6	7.3
9), Portland –	2/25/12		at Baylor	12/21/12		11	1	1	1.000	0	0	.000	0	0	.000	0	0	0	3.5	3	0	0	0	0	0	2	6.8
e	6, Pepperdin	e – 1/10/13		NORTHERN ARIZONA	12/27/12	*	19	2	4	.500	0	1	.000	2	3	.667	2	2	4	3.5	1	0	2	0	1	3	6	6.8
4	1, 3 times, la	ist vs. FSU – 1	11/16/12	vs. Virginia Tech	12/29/12	*	17	1	5	.200	0	2	.000	0	0	.000	2	2	4	3.6	1	0	4	1	0	0	2	6.4
1	12 times l	ast vs. SMC -	1/16/13	LMU	01/03/13	*	13	1	5	.200	0	3	.000	2	2	1.000	0	3	3	3.5	2	0	0	2	0	0	4	6.3
_), Buffalo – 1		1/10/10	at San Francisco	01/05/13	*	34	6	8	.750	3	4	.750	1	2	.500	1	6	7	3.8	2	0	1	1	1	2	16	6.9
	,			PEPPERDINE	01/10/13	*	27	2	7	.286	0	4	.000	1	2	.500	0	4	4	3.8	2	0	6	1	0	3	5	6.8
	6, Buffalo –			at Santa Clara	01/12/13	*	23	6	8	.750	3	4	.750	0	0	.000	0	2	2	3.7	4	0	3	0	0	0		7.2
6	6, vs. San Fra	ancisco – 1/7	/12	SAINT MARY'S	01/16/13	*	33	2	2	1.000	2	2	1.000	0	0	.000	0	4	4	3.7	0	0	3	2	1	0	6	7.2
1	0, Buffalo –	12/20/11		SAN DIEGO	01/19/13	*	29	4	8	.500	1	4	.250	1	2	.500	2	5	7	3.9	0	0	4	2	0	2	10	7.3
6	6, at Portlanc	1 – 2/4/12		at Gonzaga	01/24/13	*	20	1	6	.167	1	2	.500	3	3	1.000	1	3	4	3.9	2	0	1	1	0	1		7.2
Q), at Portland	1 – 2/4/12		at Portland	01/26/13	*	24	2	6	.333	1	4	.250	0	0	.000	0	3	3	3.8	5	1	3	2	0	2	5	7.1
	,			at Pepperdine	01/31/13	*	25	0	3	.000	0	3	.000	0	0	.000	0	2	2	3.7	2	0	1	2	0	0	0	6.8
SC	ELLANE	OUS		SANTA CLARA	02/02/13	*	32	3	4	.750	1	1	1.000	1	2	.500	0	8	8	3.9	1	0	3	0	0	2	8	6.9
		12-13	Career	at San Diego	02/07/13	*	28	0	7	.000	0	4	.000	0	0	.000	2	4	6	4.0	4	0	2	2	0	0	0	6.6
le-F	igure PTS	10 (6-4)	19 (15-4)	SAN FRANCISCO	02/09/13	*	31	6	12	.500	2	6	.333	4	4	1.000	0	3	3	4.0	2	0	1	0	0	1	18	7.0
lus	Pts	0 (0-0)	4 (4-0)	PORTLAND	02/16/13	*	25	3	6	.500	1	3	.333	2	2	1.000	0	6	6	4.0	2	0	0	2	0	1	9	7.1
le-F	igure REB	0 (0-0)	0 (0-0)	UTAH STATE	02/19/13	*	20	4	6	.667	2	4	.500	0	1	.000	1	2	3	4.0	4	0	1	1	0	1	10	7.2
	oubles	0 (0-0)	0 (0-0)	at Saint Mary's	02/21/13	*	25	2	3	.667	1	2	.500	1	2	.500	0	0	0	3.9	2	0	1	0	0	1	6	7.2
		()	. ,	GONZAGA	02/28/13	*	34	3	8	.375	3	5	.600	1	2	.500	2	3	5	3.9	1	0	2	2	0	0	10	7.3
IS S		3 (2-1)	6 (4-2)	at Loyola Marymount	03/02/13	*	27	3	7	.429	1	5	.200	1	2	.500	1	0	1	3.8	2	0	1	2	0	0	8	7.3
is B	LK	0 (0-0)	0 (0-0)	vs. San Diego	03/08/13	*	28	2	5	.400	0	2	.000	0	0	.000	0	4	4	3.8	5	1	1	1	0	0	4	7.2
IS 3	-point FG	3 (2-1)	10 (9-1)	WASHINGTON	03/19/13	*	32	1	4	.250	0	2	.000	2	2	1.000	0	4	4	3.8	2	0	3	1	0	2	4	7.1
ng l	eader	1 (0-1)	5 (4-1)	MERCER	03/25/13	00	0.00	00	107	101	07	100	000	04	40	704	10	100	100	0.0	74	0	05	07	4	00	004	7.4
und	Leader	0 (0-0)	2 (2-0)	Totals		30	828	83	197	.421	37	109	.339	31	43	.721	18	108	126	3.8	71	2	65	37	4	32	234	7.1
		0 (0 0)																										

2 (2-0) CAREER STATISTICS (ALL GAMES)

OANEE	1015		00 (7		-111-0	,																			
Year	GP	GS	Min	Avg	FG	FGA	Pct	3FG	FGA	Pct	FT	FTA	Pct	Off	Def	TR	Avg	PF	FO	А	TO	Blk	Stl	Pts	Avg
2009-10	20	0	63	3.2	7	18	.389	0	3	.000	5	8	.625	2	11	13	0.7	4	0	2	4	1	1	19	1.0
2010-11	29	0	150	5.2	10	32	.313	6	22	.273	7	12	.583	5	19	24	0.8	13	0	9	4	0	8	33	1.1
2011-12	34	28	959	28.2	97	213	.455	50	133	.376	38	59	.644	32	115	147	4.3	60	0	64	48	7	40	282	8.3
2012-13	33	30	828	25.1	83	197	.421	37	109	.339	31	43	.721	18	108	126	3.8	71	2	65	37	4	32	234	7.1
TOTAL	116	58	2000	17.2	197	460	.428	93	267	.348	81	122	.664	57	253	310	2.7	148	2	140	93	12	81	568	4.9

CAREE	R STA	TIST	ICS (C	CONF	EREN	ICE G	AME	S)																	
Year	GP	GS	Min	Avg	FG	FGA	Pct	3FG	FGA	Pct	FT	FTA	Pct	Off	Def	TR	Avg	PF	FO	Α	TO	Blk	Stl	Pts	Avg
2009-10	8	0	24	3.0	3	7	.429	0	1	.000	2	4	.500	1	1	2	0.3	2	0	1	2	0	0	8	1.0
2010-11	11	0	40	3.6	2	7	.286	0	3	.000	3	7	.429	2	5	7	0.6	4	0	2	0	0	2	7	0.6
2011-12	15	9	426	28.4	41	88	.466	20	57	.351	20	33	.606	17	57	74	4.9	27	0	23	19	2	17	122	8.1
2012-13	16	16	430	26.9	44	100	.440	20	56	.357	18	25	.720	9	56	65	4.1	33	1	32	21	2	15	126	7.9
TOTAL	50	25	920	18.4	90	202	.446	40	117	.342	43	69	.623	29	119	148	3.0	66	1	58	42	4	34	263	5.3

BYUcougars.con 动战回 п

Scan for Zylstra's bio on

BROCK ZYLSTRA

6-6 • 210 • SENIOR • GUARD • LA VERNE, CALIF, (BONITA HS)



2012-13 SEASON HIGHS 10, at SCU - 1/12/13 PTS 1st H 4, at SCU - 1/12/13 2nd H 6, 3 times, last at Pepp - 1/31/13 4, at SCU - 1/12/13, SMC - 1/16/13 REB 3, twice, last vs. Portland - 2/16/13 AST STL 3, at Pepperdine - 1/31/13 1, ENMU - 12/18/12 BI K FGM 2, 5 times, last at Pepp – 1/3 8, at Gonzaga – 1/24/13 FGA 3PM 2, at Pepperdine - 1/31/13 3PA 4, at Gonzaga – 1/24/13 FTM 6, at SCU – 1/12/13 FTA 8, at SCU – 1/12/13

0, 40000 17 12 10
EER HIGHS
20, Buffalo – 12/20/11
6, at San Francisco – 2/16/12
9, vs. Northern Arizona – 11/30/11
4, vs. Nevada – 11/25/11
2, vs. Northern Arizona – 11/30/11
7, Buffalo – 12/20/11
9, vs. Nevada - 11/25/11
6, Buffalo – 12/20/11
7, twice, last, Pepperdine – 2/11/12
6, at SCU – 1/12/13
8, at SCU – 1/12/13

20 - ANSON WINDER 6-3 • 195 • SOPHOMORE • GUARD • LAS VEGAS, NEV, (BISHOP GORMAN HS) 2012-13 SEASON - PPG: 2.2 RPG: 1.1 APG: 0.6 SPG: 0.6 BPG: 0.1 FG%: .380 3FG%: .250 FT%: .645 Scan for Winder's bio or

Last Time Out

· Played 3 minutes vs. Washington in the NIT 1st Round

In 2012-13

- Scored a season-high 10 points and grabbed a season-high 4 rebounds at Santa Clara ٠
- · Had four-straight games with 6 points against San Diego, Gonzaga, Portland and Pepperdine
- ٠ Had 6 points, 1 rebound, 2 assists and 2 steals at Gonzaga
- Had 10 points and 4 rebounds at Santa Clara
- Had 6 points in 10 minutes vs. San Diego

In 2011-12

- · Started 15 times and played in 34 games
- Posted season highs of 20 points, 4 rebounds, 9 assists, 4 steals and 2 blocks ٠
- · Was BYU's assist leader in 7 games, scored in double figures 5 times and had 3-plus steals 7 times

Other

- Parents are Chuck Winder and Teresa Williams
- · Also recruited by Nevada, SMU, Portland, UC Riverside and Idaho

7.01 0, 10100, 1	1431 13. 1 01114110 -	2/10/10																									
STL 3, at Pep	oerdine – 1/31/1	3	2012-13 GAM	E-BY-G	AME																						
BLK 1, ENMU	- 12/18/12		Opponent	Date	GS	Min	FG	FGA	Pct	3FG	FGA	Pct	FT	FTA	Pct	Off	Def	TR	Avg	PF	FO	Α	TO	Blk	Stl	Pts	Avç
FGM 2, 5 times	s, last at Pepp –	1/31/13	TENNESSEE STATE	11/09/12	DNP																						
	zaga — 1/24/13		GEORGIA STATE		DNP																						
	0	<u></u>	vs. Florida State	11/16/12		1	0	0	.000	0	0	.000	0	0	.000	0	0	0	0.0	1	0	0	0	0	0	0	0.0
	perdine - 1/31/1	3	vs. Notre Dame		DNP																						
	zaga — 1/24/13		UTSA	11/21/12		2	0	0	.000	0	0	.000	1	2	.500	0	0	0	0.0	0	0	0	0	0	0	1	0.
FTM 6, at SCU	- 1/12/13		CS NORTHRIDGE	11/24/12		7	0	0	.000	0	0	.000	0	0	.000	0	0	0	0.0	0	0	0	0	0	0	0	0.
FTA 8, at SCU	- 1/12/13		vs. Montana	11/28/12		4	0	1	.000	0	1	.000	0	0	.000	0	0	0	0.0	0	0	0	0	0	0	0	0.
CAREER HI			at Iowa State	12/01/12		4	0	0	.000	0	0	.000	0	0	.000	1	1	2	0.4	1	0	0	0	0	0	0	0.
			UTAH	12/08/12		8	1	4	.250	0	2	.000	1	2	.500	0	1	1	0.5	0	0	0	0	0	0	3	0.
	lo – 12/20/11		at Weber State		DNP					_						-				-			1	1.			
REB 6, at San	Francisco – 2/16	6/12	EASTERN NM	12/18/12		14	1	4	.250	0	1	.000	1	2	.500	0	1	1	0.6	0	0	3	1	1	1	3	1.
AST 9, vs. Nor	thern Arizona – 1	1/30/11	at Baylor	12/21/12		6	0	1	.000	0	0	.000	0	0	.000	0	0	0	0.5	0	0	0	0	0	0	0	0.
STL 4, vs. Nev	/ada – 11/25/11		NORTHERN ARIZONA	12/27/12		17	0	2	.000	0	2	.000	1	2	.500	0	3	3	0.8	2	0	2	1	0	1	1	0.
BLK 2. vs. Nor	thern Arizona – 1	1/30/11	vs. Virginia Tech	12/29/12		4	0	1	.000	0	0	.000	0	0	.000	0	1	1	0.8	2	0	1	1	0	0	0	0
,	- 12/20/11		LMU	01/03/13		4	2	2	1.000	0	0	.000	0	1	.000	0	0	0	0.7	0	0	0	0	0	2	4	1
	r = 12/20/11		at San Francisco	01/05/13		1	0	0	.000 .500	0	0	.000	0	0	.000	1	0	1	0.8	1	0	0	1	0	0	0	1
,			PEPPERDINE	01/10/13		5	1	2		0	0	.000	-	0	.000 .750	0	0	-		0	-	0	0	0		2	1
	- 12/20/11		at Santa Clara	01/12/13		14	2		.400	0	-	.000	6	8	.750	1	3	4	0.9	2	0	0	0	1	1	10	1
3PA 7, twice, I	ast, Pepperdine –	2/11/12	SAINT MARY'S	01/16/13 01/19/13		14	1	1	1.000	1	1	1.000	0	0	1.000	0	4	4	1.1	3	0	1	0	0	0	3	1
FTM 6, at SCU	- 1/12/13		SAN DIEGO	01/19/13		10	2	2	.250	1	4	.250	1		.500	1	0	2	1.2	3	0	-	0	0	2	6	2
FTA 8, at SCU	- 1/12/13		at Gonzaga			18	2	8	.250	0	4		2	2	.667	1	2	3	1.2	2	-	2	1		2		2
			at Portland at Pepperdine	01/26/13 01/31/13		15 25	2	3	.5007	0	3	.000 .667	2	0	.000	0	2	3	1.3	2	0	1	0	0	3	6 6	2.
MISCELLA		_	SANTA CLARA	02/02/13	*	12	0	4	.000	0	0	.000	0	0	.000	0	0	0	1.2	2	0	0	0	0	0	0	2.
	12-13	Career	at San Diego	02/02/13		13	1	3	.333	0	1	.000	0	0	.000	0	1	1	1.2	3	0	0	0	0	0	2	2.
Double-Figure PT	S 1 (1-0)	6 (6-0)	SAN FRANCISCO	02/09/13		6	0	0	.000	0	0	.000	2	2	1.000	0	0	0	1.1	1	0	0	0	0	0	2	2.
20-plus Pts	0 (0-0)	1 (1-0)	PORTLAND	02/16/13		10	1	2	.500	0	1	.000	0	0	.000	0	0	0	1.1	0	0	3	0	0	0	2	2
Double-Figure RE	B 0 (0-0)	0 (0-0)	UTAH STATE	02/19/13		11	0	0	.000	0	0	.000	4	6	.667	1	3	4	1.2	0	0	0	0	0	0	4	2
Double-Doubles	0 (0-0)	0 (0-0)	at Saint Mary's	02/21/13		4	0	0	.000	0	0	.000	0	0	.000	0	0	0	1.2	1	0	0	0	0	0	0	2
3-plus STL	1 (1-0)	8 (6-2)	GONZAGA	02/28/13		7	1	3	.333	0	2	.000	0	0	.000	1	0	1	1.2	1	0	2	0	0	0	2	2
· ·	. ,	. ,	at Loyola Marymount	03/02/13		2	0	0	.000	0	0	.000	0	0	.000	0	0	0	1.1	1	0	0	1	0	0	0	2
3-plus BLK	0 (0-0)	0 (0-0)	vs. San Diego	03/08/13		4	0	2	.000	0	0	.000	0	0	.000	0	1	1	1.1	0	0	0	0	0	0	0	2
3-plus 3-point FG	i 0 (0-0)	2 (2-0)	WASHINGTON	03/19/13		3	0	0	.000	0	0	.000	0	0	.000	0	0	0	1.1	0	0	0	1	0	0	0	2
Scoring Leader	0 (0-0)	0 (0-0)	MERCER	03/25/13		-	-	-		-			-	-		-	-	-		-		-	<u> </u>		-	-	_
Rebound Leader	0 (0-0)	1 (1-0)	Totals		1	245	19	50	.380	5	20	.250	20	31	.645	8	23	31	1.1	27	0	16	8	2	13	63	2
Assist Leader	0 (0-0)	7 (7-0)								-						-					-						_
																										_	_
CAREER S		`	- /							,																	
Year GF	9 GS Mir	n Avg F0	G FGA Pct 3F	G FGA	Pc	t	FT	FTA	4 P	ct	Off	Det	f 1	ΓR	Avg	PF	-	FO	A		TO	BI	k	Stl	Pts	s A	٩vg

Year	GP	GS	Min	Avg	FG	FGA	Pct	3FG	FGA	Pct	FT	FTA	Pct	Off	Def	TR	Avg	PF	FO	А	TO	Blk	Stl	Pts	Avg
2011-12	34	15	551	16.2	48	131	.366	25	84	.298	26	41	.634	3	50	53	1.6	40	0	57	32	3	35	147	4.3
2012-13	29	1	245	8.4	19	50	.380	5	20	.250	20	31	.645	8	23	31	1.1	27	0	16	8	2	13	63	2.2
TOTAL	63	16	796	12.6	67	181	.370	30	104	.288	46	72	.639	11	73	84	1.3	67	0	73	40	5	48	210	3.3

CAREE	R STA	TIST	ICS (C		EREN	ICE G	AME	S)																	
Year	GP	GS	Min	Avg	FG	FGA	Pct	3FG	FGA	Pct	FT	FTA	Pct	Off	Def	TR	Avg	PF	FO	А	TO	Blk	Stl	Pts	Avg
2011-12	16	7	238	14.9	23	62	.371	10	36	.278	11	14	.786	1	26	27	1.7	26	0	19	11	0	20	67	4.2
2012-13	16	1	160	10.0	17	35	.486	5	14	.357	12	17	.706	6	12	18	1.1	21	0	10	4	1	11	51	3.2
TOTAL	32	8	398	12.4	40	97	.412	15	50	.300	23	31	.742	7	38	45	1.4	47	0	29	15	1	31	118	3.7



BYUcougars.con



2012-13 SEASON HIGHS 10, ENMU - 12/18/12 PTS 1st H 5, vs. Washington - 3/19/13 2nd H 10, ENMU - 12/18/12 REB 3, vs. VT - 12/29/12 AST 3, vs. Washington - 3/19/13 STL 1, 5 times, last vs. UW - 3/19/13 BLK FGM 4, ENMU - 12/18/12 FGA 6, vs. Washington - 3/19/13 3PM 2, ENMU - 12/18/12 3PA 5, vs. Washington - 3/19/13 FTM 2, 4 times, last vs. UW – 3/19/13 FTA 3, NAU - 12/27/12

MISCELLANE	OUS	
	12-13	Career
Double-Figure PTS	1 (1-0)	1 (1-0)
20-plus Pts	0 (0-0)	0 (0-0)
Double-Figure REB	0 (0-0)	0 (0-0)
Double-Doubles	0 (0-0)	0 (0-0)
3-plus STL	0 (0-0)	0 (0-0)
3-plus BLK	0 (0-0)	0 (0-0)
3-plus 3-point FG	0 (0-0)	0 (0-0)
Scoring Leader	0 (0-0)	0 (0-0)
Rebound Leader	0 (0-0)	0 (0-0)
Assist Leader	0 (0-0)	0 (0-0)

23 - CORY CALVERT 6-3 • 185 • FRESHMAN • GUARD • PARKER, COLO, (CHAPARRAL HS) 2012-13 SEASON - PPG: 2.0 RPG: 0.8 APG: 0.6 SPG: 0.2 BPG: 0.0 FG%: .333 3FG%: .217 FT%: .833 Last Time Out

· Contributed 5 points, 4 rebounds, 3 assists and 1 steal vs. Washington in the NIT 1st Round

In 2012-13

- Against Virginia Tech had 4 points, 3 rebounds, 2 assists and 1 steal ٠
- Has played in 23 of 31 games this season
- · Had his first double-figure point performance of the season against ENMU, tallying a carer-high 10 points and going 2 for 2 from the 3-point line
- Had 9 points on 3 of 4 shooting at Weber State

Before BYU

- Named the 2012 5A MVP in Colorado by the Denver Post and MaxPreps.com
- Named first-team all-state, Continental League Player of the Year and the Joint Effort Co-Player of the Year
- Led Chaparral to the 2012 5A state title and a 25-3 record while averaging 22.3 points, 6.0 rebounds and 5.1 assists

Other

· Parents are Cory and Michelle and has three sisters

2012-13 GAM	E-BY-G	AM	Ξ																					
Opponent	Date	GS	Min	FG	FGA	Pct	3FG	FGA	Pct	FT	FTA	Pct	Off	Def	TR	Avg	PF	FO	A	TO	Blk	Stl	Pts	Avg
TENNESSEE STATE	11/09/12		10	1	3	.333	1	2	.500	0	0	.000	0	1	1	1.0	0	0	0	0	0	0	3	3.0
GEORGIA STATE	11/13/12		8	0	1	.000	0	0	.000	0	0	.000	0	0	0	0.5	0	0	0	0	0	0	0	1.5
vs. Florida State	11/16/12		12	2	5	.400	0	1	.000	0	0	.000	0	0	0	0.3	3	0	2	1	0	0	4	2.3
vs. Notre Dame	11/17/12		2	0	0	.000	0	0	.000	0	0	.000	0	0	0	0.3	1	0	0	0	0	0	0	1.8
UTSA	11/21/12		6	1	3	.333	0	2	.000	0	0	.000	0	1	1	0.4	0	0	0	0	0	1	2	1.8
CS NORTHRIDGE	11/24/12	DNP																						
vs. Montana	11/28/12		2	0	0	.000	0	0	.000	0	0	.000	0	0	0	0.3	1	0	1	0	0	0	0	1.5
at Iowa State	12/01/12		6	0	2	.000	0	1	.000	0	0	.000	0	1	1	0.4	1	0	0	1	0	0	0	1.3
UTAH	12/08/12	DNP																						
at Weber State	12/15/12		10	3	4	.750	1	1	1.000	2	2	1.000	0	1	1	0.5	1	0	0	1	0	0	9	2.3
EASTERN NM	12/18/12		16	4	5	.800	2	2	1.000	0	0	.000	0	2	2	0.7	1	0	2	0	0	0	10	3.1
at Baylor	12/21/12		10	0	2	.000	0	1	.000	0	0	.000	0	2	2	0.8	1	0	1	1	0	0	0	2.8
NORTHERN ARIZONA	12/27/12		12	1	4	.250	0	2	.000	1	3	.333	1	0	1	0.8	0	0	0	1	0	0	3	2.8
vs. Virginia Tech	12/29/12		16	1	2	.500	0	0	.000	2	2	1.000	1	2	3	1.0	2	0	2	2	0	1	4	2.9
LMU	01/03/13		3	1	1	1.000	0	0	.000	0	0	.000	0	0	0	0.9	0	0	1	0	0	0	2	2.8
at San Francisco	01/05/13	DNP																						
PEPPERDINE	01/10/13		6	0	2	.000	0	2	.000	0	0	.000	0	1	1	0.9	0	0	1	0	0	0	0	2.6
at Santa Clara	01/12/13	DNP										<u></u>												
SAINT MARY'S	01/16/13	DNP																						
SAN DIEGO	01/19/13		3	0	0	.000	0	0	.000	0	0	.000	0	0	0	0.9	0	0	0	1	0	0	0	2.5
at Gonzaga	01/24/13	DNP																						
at Portland	01/26/13	DNP																						
at Pepperdine	01/31/13		5	0	1	.000	0	0	.000	0	0	.000	0	1	1	0.9	0	0	0	0	0	0	0	2.3
SANTA CLARA	02/02/13		1	0	0	.000	0	0	.000	0	0	.000	0	0	0	0.8	1	0	0	1	0	0	0	2.2
at San Diego	02/07/13	DNP																						
SAN FRANCISCO	02/09/13		8	1	3	.333	0	2	.000	1	1	1.000	0	0	0	0.8	1	0	1	0	0	0	3	2.2
PORTLAND	02/16/13		2	0	1	.000	0	0	.000	0	0	.000	0	0	0	0.7	1	0	0	0	0	0	0	2.1
UTAH STATE	02/19/13		8	1	3	.333	0	1	.000	0	0	.000	0	0	0	0.7	1	0	1	1	0	1	2	2.1
at Saint Mary's	02/21/13		3	0	0	.000	0	0	.000	0	0	.000	0	0	0	0.7	0	0	0	1	0	0	0	2.0
GONZAGA	02/28/13		3	0	1	.000	0	0	.000	0	0	.000	0	0	0	0.6	0	0	0	1	0	1	0	1.9
at Loyola Marymount	03/02/13		10	1	4	.250	0	1	.000	2	2	1.000	2	0	2	0.7	0	0	0	0	0	0	4	2.0
vs. San Diego	03/08/13		5	0	1	.000	0	0	.000	0	0	.000	0	1	1	0.7	0	0	0	1	0	0	0	1.9
WASHINGTON	03/19/13		15	1	6	.167	1	5	.200	2	2	1.000	0	4	4	0.8	1	0	3	1	0	1	5	2.0
MERCER	03/25/13																							
Totals		0	182	18	54	.333	5	23	.217	10	12	.833	4	17	21	0.8	16	0	15	14	0	5	51	2.0

CAREE	R STA	TIST	ICS (A	LL G	AME	S)																			
Year	GP	GS	Min	Avg	FG	FGA	Pct	3FG	FGA	Pct	FT	FTA	Pct	Off	Def	TR	Avg	PF	FO	A	TO	Blk	Stl	Pts	Avg
2012-13	25	0	182	7.3	18	54	.333	5	23	.217	10	12	.833	4	17	21	0.8	16	0	15	14	0	5	51	2.0
2012-13	25	0	182	7.3	18	54	.333	5	23	.217	10	12	.833	4	17	21	0.8	16	0	15	14	0	5	51	2.0
CAREE	R STA	TIST	ICS (C	ONE	FREN	ICF G		S)																	
CAREE Year	R STA GP	GS	CS (C Min		EREN FG	ICE G	AME Pct	S) 3FG	FGA	Pct	FT	FTA	Pct	Off	Def	TR	Avg	PF	FO	A	TO	Blk	Stl	Pts	Avq
			È.	Avg 4.4				<u> </u>	FGA 5	Pct .000	FT 3	FTA 3	Pct 1.000	Off 2	Def 2	TR 4	Avg 0.4	PF 3	FO 0	A 3	TO 4	Blk 0	Stl 1	Pts 9	Avg 0.9

21 #BYUhoops

CORY CALVERT







2012	-13 SEASON HIGHS
PTS	9, at Gonzaga – 1/24/13
1st H	6, at Baylor – 12/21/12
2nd H	7, at Gonzaga – 1/24/13
REB	9, vs. USD - 1/19/13
AST	4, ENMU – 12/18/12
STL	3, at Iowa State – 12/1/12
BLK	3, at GU - 1/24/13, vs. UW - 3/19/13
FGM	4, twice, last at Gonzaga – 1/24/13
FGA	7, vs. VT – 12/29/12
3PM	1, 3 times, last at Gonzaga – 1/24/13
3PA	2, 3 times, last at Gonzaga – 1/24/13
FTM	5, NAU – 12/27/12
FTA	6, NAU – 12/27/12

CAREER HIGHS

MISCELLANEOUS

Double-Figure PTS

Double-Figure REB

3-plus 3-point FG

Scoring Leader

Rebound Leader

Assist Leader

Double-Doubles

20-plus Pts

3-plus STL

3-plus BLK

PTS	15, Weber State – 12/07/11
REB	10, at Gonzaga – 2/23/12
AST	4, ENMU – 12/18/12
STL	3, at Iowa State – 12/01/12
BLK	3, at GU – 1/24/13, vs. UW - 3/19/13
FGM	7, Weber State - 12/07/11
FGA	8, Weber State – 12/07/11
3PM	1, 10 times, last at Gonzaga – 1/24/13
3PA	2, 11 times, last at Gonzaga – 1/24/13
FTM	5, NAU – 12/27/12
FTA	6, NAU – 12/27/12

12-13

0 (0-0)

0 (0-0)

0 (0-0)

0 (0-0)

1 (0-1)

2 (1-1)

0 (0-0)

0 (0-0)

3 (3-0)

33 - NATE AUSTIN 6-11 • 230 • SOPHOMORE • FORWARD • ALPINE, UTAH (LONE PEAK HS) 2012-13 SEASON - PPG: 3.5 RPG: 4.2 APG: 0.5 SPG: 0.6 BPG: 0.5 FG%: .455 3FG%: .200 FT%: .568

Last Time Out

· Finished with 2 points, 5 rebounds, 2 assists, a career-high 3 blocks and 2 steals vs. Washington in the NIT 1st Round

In 2012-13

- · Posted 6 points and 8 rebounds vs. Virginia Tech
- Had 8 points, 2 rebounds, 1 block and 2 steals at Baylor •
 - Made his first start of the season at ENMU; contributed 5 points, 3 rebounds and a career-high 4 assists
 - Tallied a season-high 8 points and hit his first 3-pointer of the season against Iowa State
- Had 4 points, 8 rebounds and 1 steal vs. Florida State

In 2011-12

- Played in every game and started 1 game ٠
- Posted season highs of 15 points, 10 rebounds, 3 assists and 2 blocks
- · Career-high 15 points came on 7 of 8 shooting vs. Weber State

Other

•

•

- Served a mission for The Church of Jesus Christ of Latter-day Saints in McAllen, Texas ٠
 - Also recruited by Boise State and Utah State

																									_
2	2012-13 GAM	E-BY-G	AM	E																					
W - 3/19/13	Opponent	Date	GS	Min	FG	FGA	Pct	3FG	FGA	Pct	FT	FTA	Pct	Off	Def	TR	Avg	PF	FO	А	TO	Blk	Stl	Pts	Avg
- 1/24/13	TENNESSEE STATE	11/09/12		17	2	4	.500	0	0	.000	0	0	.000	1	6	7	7.0	4	0	0	0	2	0	4	4.0
1/2 1/10	GEORGIA STATE	11/13/12		16	2	5	.400	0	0	.000	0	0	.000	0	4	4	5.5	1	0	2	1	2	0	4	4.0
- 1/04/10	vs. Florida State	11/16/12		22	1	6	.167	0	1	.000	2	4	.500	6	2	8	6.3	2	0	0	1	0	1	4	4.0
ja – 1/24/13	vs. Notre Dame	11/17/12		11	2	5	.400	0	0	.000	0	0	.000	2	0	2	5.3	2	0	0	0	0	0	4	4.0
ja – 1/24/13	UTSA	11/21/12		7	0	0	.000	0	0	.000	2	2	1.000	1	1	2	4.6	2	0	0	1	0	0	2	3.6
	CS NORTHRIDGE	11/24/12		8	1	2	.500	0	0	.000	1	4	.250	2	3	5	4.7	1	0	0	0	1	0	3	3.5
	vs. Montana	11/28/12		2	0	0	.000	0	0	.000	0	0	.000	0	0	0	4.0	0	0	0	0	0	0	0	3.0
	at Iowa State	12/01/12		23	3	5	.600	1	2	.500	1	2	.500	4	1	5	4.1	0	0	1	3	0	3	8	3.6
	UTAH	12/08/12		9	1	4	.250	0	0	.000	0	0	.000	1	2	3	4.0	1	0	0	0	0	0	2	3.4
/11	at Weber State	12/15/12		20	1	2	.500	0	0	.000	1	2	.500	3	3	6	4.2	3	0	0	0	0	0	3	3.4
2	EASTERN NM	12/18/12	*	15	2	4	.500	1	2	.500	0	0	.000	2	1	3	4.1	2	0	4	1	1	1	5	3.5
	at Baylor	12/21/12	*	18	4	6	.667	0	0	.000	0	0	.000	2	0	2	3.9	5	1	0	0	1	2	8	3.9
12	NORTHERN ARIZONA	12/27/12		12	0	3	.000	0	0	.000	5	6	.833	2	2	4	3.9	1	0	0	0	0	0	5	4.0
W - 3/19/13	vs. Virginia Tech	12/29/12		17	3	7	.429	0	1	.000	0	0	.000	3	5	8	4.2	5	1	0	1	0	0	6	4.1
	LMU	01/03/13		17	1	4	.250	0	1	.000	0	0	.000	3	4	7	4.4	1	0	1	0	0	0	2	4.0
1	at San Francisco	01/05/13		10	1	3	.333	0	1	.000	0	0	.000	1	1	2	4.3	1	0	0	0	0	0	2	3.9
1	PEPPERDINE	01/10/13		15	1	3	.333	0	0	.000	0	1	.000	2	4	6	4.4	3	0	2	1	0	0	2	3.8
ga – 1/24/13	at Santa Clara	01/12/13		13	1	2	.500	0	1	.000	0	0	.000	1	3	4	4.3	1	0	2	0	0	1	2	3.7
ga – 1/24/13	SAINT MARY'S	01/16/13		27	3	4	.750	0	1	.000	0	1	.000	2	2	4	4.3	2	0	1	0	1	0	6	3.8
	SAN DIEGO	01/19/13		32	0	2	.000	0	0	.000	0	0	.000	2	7	9	4.6	4	0	1	1	2	1	0	3.6
	at Gonzaga	01/24/13		27	4	5	.800	1	2	.500	0	0	.000	5	0	5	4.6	3	0	0	2	3	2	9	3.9
	at Portland	01/26/13		15	1	1	1.000	0	0	.000	0	0	.000	0	2	2	4.5	5	1	0	0	2	0	2	3.8
	at Pepperdine	01/31/13		22	1	3	.333	0	0	.000	2	2	1.000	3	3	6	4.5	4	0	0	1	0	1	4	3.8
Career	SANTA CLARA	02/02/13		10	0	1	.000	0	0	.000	1	2	.500	1	4	5	4.5	3	0	0	0	0	0	1	3.7
2 (2-0)	at San Diego	02/07/13		21	1	4	.250	0	1	.000	1	3	.333	2	6	8	4.7	0	0	0	1	1	1	3	3.6
0 (0-0)	SAN FRANCISCO	02/09/13		10	1	1	1.000	0	0	.000	0	0	.000	0	1	1	4.5	2	0	0	1	0	0	2	3.6
. ,	PORTLAND	02/16/13		8	1	1	1.000	0	0	.000	0	1	.000	2	0	2	4.4	1	0	0	0	0	0	2	3.5
0 (0-0)	UTAH STATE	02/19/13		11	0	0	.000	0	0	.000	0	0	.000	2	1	3	4.4	4	0	0	1	0	1	0	3.4
0 (0-0)	at Saint Mary's	02/21/13		25	2	2	1.000	0	0	.000	2	2	1.000	1	1	2	4.3	3	0	1	2	1	1	6	3.5
0 (0-0)	GONZAGA	02/28/13		18	1	2	.500	0	1	.000	0	1	.000	3	0	3	4.3	5	1	0	0	0	1	2	3.4
2 (1-1)	at Loyola Marymount	03/02/13		11	1	1	1.000	0	0	.000	1	2	.500	1	1	2	4.2	3	0	0	0	0	1	3	3.4
0 (0-0)	vs. San Diego	03/08/13	*	21	2	6	.333	0	1	.000	2	2	1.000	3	1	4	4.2	5	1	0	1	0	0	6	3.5
0 (0-0)	WASHINGTON	03/19/13	*	33	1	1	1.000	0	0	.000	0	0	.000	0	5	5	4.2	4	0	2	0	3	2	2	3.5
. ,	MERCER	03/25/13																							
7 (6-1)	Totals		4	543	45	99	.455	3	15	.200	21	37	.568	63	76	139	4.2	83	5	17	19	20	19	114	3.5
0 (0-0)																									

0 (0-0) **CAREER STATISTICS (ALL GAMES)**

Year	GP	GS	Min	Avg	FG	FGA	Pct	3FG	FGA	Pct	FT	FTA	Pct	Off	Def	TR	Avg	PF	FO	Α	TO	Blk	Stl	Pts	Avg
2011-12	35	1	450	12.9	58	107	.542	7	23	.304	20	39	.513	53	79	132	3.8	95	6	19	20	15	9	143	4.1
2012-13	33	4	543	16.5	45	99	.455	3	15	.200	21	37	.568	63	76	139	4.2	83	5	17	19	20	19	114	3.5
TOTAL	68	5	993	14.6	103	206	.500	10	38	.263	41	76	.539	116	155	271	4.0	178	11	36	39	35	28	257	3.8


CAREER STATISTICS (CONFERENCE GAMES) Avg Avg Year GP GS Min FG FGA Pct 3FG FGA Pct FT FTA Pct Off Def TR Avg PF FO А TO Blk Stl Pts 2011-12 230 14.4 28 52 .538 2 10 .200 12 22 .545 33 36 69 4.3 48 4 9 8 5 5 70 4.4 16 1 2 2012-13 16 0 281 17.6 20 39 .513 1 8 .125 7 15 .467 29 39 68 4.3 41 8 9 10 9 48 3.0 TOTAL 32 511 16.0 48 91 .527 З 18 .167 19 37 .514 62 75 137 4.3 89 6 17 17 15 14 118 3.7 1



Scan for Austin's bio o



PTS



7, vs. Notre Dame – 11/17/12 1st H 7, vs. Notre Dame - 11/17/12

42 - IAN HARWARD

IAN HARWARD

Scan for Harward's bio on

6-11 • 215 • FRESHMAN • CENTER • OREM, UTAH (OREM HS)

2012-13 SEASON - PPG: 1.0 RPG: 1.0 APG: 0.1 SPG: 0.2 BPG: 0.1 FG%: .333 3FG%: .000 FT%: .667

Last Time Out

• Did not play vs. Washington in the NIT 1st Round

In 2012-13

- Had 2 points and 5 rebounds vs. Virginia Tech
- · Had 2 points, a career-best 4 rebounds and his first career block and first career assist vs. Montana
- · Scored 4 points and added a career-best 3 boards vs. UTSA .
 - Scored 7 points vs. Notre Dame on 2 of 3 shooting from the field and 3 of 4 shooting from the free throw line and added 1 steal
- Had 1 rebound vs. Florida State and 1 vs. Georgia State •

Before BYU

- Helped Orem to a 15-7 record and averaged 14.0 points per game
- Played for the Pump 'N Run AAU team run by John Palica and coached by O'Connor and Todd Phillips

Other

Parents are Brad and Alice Harward

Wife's name is Sarah

2nd H	2, vs. VT – 12/29/12	
REB	5, vs. VT – 12/29/12	
AST	1, vs. Montana – 11/28/12	
STL	1, 3 times, last vs. LMU – 1/3/13	
BLK	1, twice, last vs. Baylor – 12/21/12	
FGM	2, twice, last UTSA – 11/21/12	
FGA	4, twice, last vs. VT – 12/29/12	
3PM	—	
3PA	—	
FTM	3, vs. Notre Dame – 11/17/12	
FTA	4. vs. Notre Dame – 11/17/12	

12-13 Career Double-Figure PTS 0 (0-0) 0 (0-0)

Double Figure Filo	0 (0 0)	0 (0 0)
20-plus Pts	0 (0-0)	0 (0-0)
Double-Figure REB	0 (0-0)	0 (0-0)
Double-Doubles	0 (0-0)	0 (0-0)
3-plus STL	0 (0-0)	0 (0-0)
3-plus BLK	0 (0-0)	0 (0-0)
3-plus 3-point FG	0 (0-0)	0 (0-0)
Scoring Leader	0 (0-0)	0 (0-0)
Rebound Leader	0 (0-0)	0 (0-0)
Assist Leader	0 (0-0)	0 (0-0)

2012-13 GAM	E-BY-G	AM																						
Opponent	Date	GS	Min	FG	FGA	Pct	3FG	FGA	Pct	FT	FTA	Pct	Off	Def	TR	Avg	PF	FO	Α	TO	Blk	Stl	Pts	Avg
TENNESSEE STATE	11/09/12		2	0	0	.000	0	0	.000	0	0	.000	0	0	0	0.0	2	0	0	0	0	0	0	0.0
GEORGIA STATE	11/13/12		2	0	1	.000	0	0	.000	0	0	.000	0	1	1	0.5	1	0	0	1	0	0	0	0.0
vs. Florida State	11/16/12		2	0	0	.000	0	0	.000	0	0	.000	1	0	1	0.7	2	0	0	1	0	0	0	0.0
vs. Notre Dame	11/17/12		11	2	3	.667	0	0	.000	3	4	.750	0	0	0	0.5	5	1	0	0	0	1	7	1.8
UTSA	11/21/12		8	2	2	1.000	0	0	.000	0	0	.000	1	2	3	1.0	2	0	0	0	0	0	4	2.2
CS NORTHRIDGE	11/24/12		4	0	2	.000	0	0	.000	2	2	1.000	1	0	1	1.0	2	0	0	1	0	0	2	2.2
vs. Montana	11/28/12		7	1	3	.333	0	0	.000	0	0	.000	1	3	4	1.4	2	0	1	0	1	0	2	2.1
at Iowa State	12/01/12		9	1	4	.250	0	0	.000	1	2	.500	0	1	1	1.4	2	0	0	0	0	0	3	2.3
UTAH	12/08/12		4	1	1	1.000	0	0	.000	0	1	.000	2	0	2	1.4	1	0	0	0	0	0	2	2.2
at Weber State	12/15/12		4	0	1	.000	0	0	.000	0	0	.000	1	0	1	1.4	0	0	0	1	0	1	0	2.0
EASTERN NM	12/18/12		9	0	0	.000	0	0	.000	0	0	.000	0	0	0	1.3	1	0	0	1	0	0	0	1.8
at Baylor	12/21/12		2	0	0	.000	0	0	.000	0	0	.000	0	0	0	1.2	1	0	0	0	1	0	0	1.7
NORTHERN ARIZONA	12/27/12		5	0	1	.000	0	0	.000	0	0	.000	1	0	1	1.2	1	0	0	1	0	0	0	1.5
vs. Virginia Tech	12/29/12		8	1	4	.250	0	0	.000	0	0	.000	2	3	5	1.4	1	0	0	3	0	0	2	1.6
LMU	01/03/13		4	0	0	.000	0	0	.000	0	0	.000	0	0	0	1.3	2	0	0	0	0	1	0	1.5
at San Francisco	01/05/13		1	0	0	.000	0	0	.000	0	0	.000	0	0	0	1.3	2	0	0	0	0	0	0	1.4
PEPPERDINE	01/10/13	DNP														· · · · ·								
at Santa Clara	01/12/13		0+	0	0	.000	0	0	.000	0	0	.000	0	0	0	1.2	0	0	0	0	0	0	0	1.3
SAINT MARY'S	01/16/13	DNP																						
SAN DIEGO	01/19/13		2	0	1	.000	0	0	.000	0	0	.000	0	0	0	1.1	1	0	0	0	0	0	0	1.2
at Gonzaga	01/24/13	DNP																						
at Portland	01/26/13	DNP																						
at Pepperdine	01/31/13	DNP																						
SANTA CLARA	02/02/13		1	0	1	.000	0	0	.000	0	0	.000	0	0	0	1.1	1	0	0	0	0	0	0	1.2
at San Diego	02/07/13		1	0	0	.000	0	0	.000	0	0	.000	0	0	0	1.0	0	0	0	0	0	0	0	1.1
SAN FRANCISCO	02/09/13	DNP																						
PORTLAND	02/16/13	DNP																						
UTAH STATE	02/19/13	DNP																						
at Saint Mary's	02/21/13	DNP																						
GONZAGA	02/28/13		2	0	0	.000	0	0	.000	0	0	.000	1	0	1	1.0	0	0	0	0	0	0	0	1.0
at Loyola Marymount	03/02/13	DNP																						
vs. San Diego	03/08/13	DNP																						
WASHINGTON	03/19/13	DNP																						
1					í		r				<u> </u>				r				r	r				
MERCER	03/25/13																							

CAREE	R ST/	TIST	ICS (A	LL G	AME	S)																			
Year	GP	GS	Min	Avg	FG	FGA	Pct	3FG	FGA	Pct	FT	FTA	Pct	Off	Def	TR	Avg	PF	FO	A	TO	Blk	Stl	Pts	Avg
2012-13	21	0	88	4.2	8	24	.333	0	0	.000	6	9	.667	11	10	21	1.0	29	1	1	9	2	3	22	1.0
2012-13	21	0	88	4.2	8	24	.333	0	0	.000	6	9	.667	11	10	21	1.0	29	1	1	9	2	3	22	1.0
CAREE	R ST/	TIST	ICS (C	ONF	EREN	ICE G	AME	S)																	
Year	GP	GS	Min	Avg	FG	FGA	Pct	3FG	FGA	Pct	FT	FTA	Pct	Off	Def	TR	Avg	PF	FO	A	TO	Blk	Stl	Pts	Avg
2012-13	7	0	11	1.6	0	2	.000	0	0	.000	0	0	.000	1	0	1	0.1	6	0	0	0	0	1	0	0.0





2012-13 SEASON HIGHS 5, USF - 2/9/13 PTS 1st H 5, USF - 2/9/13 2nd H 2, LMU – 1/3/13, Portland – 2/16/13 REB 6, at LMU - 3/2/13 AST 1, twice, last, vs Gonzaga - 2/28/13 1, 5 times, last at LMU - 3/2/13 STL BLK 2, USU - 2/19/13 FGM 2, USF - 2/9/13 FGA 3, at LMU - 3/2/13 3PM 3PA 1, 3 times, last vs. Gonzaga - 2/28/13 FTM

MISCELLANE	OUS	
	12-13	Career
Double-Figure PTS	0 (0-0)	0 (0-0)
20-plus Pts	0 (0-0)	0 (0-0)
Double-Figure REB	0 (0-0)	0 (0-0)
Double-Doubles	0 (0-0)	0 (0-0)
3-plus STL	0 (0-0)	0 (0-0)
3-plus BLK	0 (0-0)	0 (0-0)
3-plus 3-point FG	0 (0-0)	0 (0-0)
Scoring Leader	0 (0-0)	0 (0-0)
Rebound Leader	0 (0-0)	0 (0-0)
Assist Leader	0 (0-0)	0 (0-0)

4, Gonzaga - 2/28/13

FTA

44 - BRONSON KAUFUSI 6-7 • 260 • FRESHMAN • FORWARD • PROVO, UTAH (TIMPVIEW HS)

2012-13 SEASON - PPG: 1.1 RPG: 1.6 APG: 0.1 SPG: 0.3 BPG: 0.2 FG%: .615 3FG%: .000 FT%: .273

Last Time Out

Played 1 minute vs. Washington in the NIT 1st Round

In 2012-13

- Scored a season-high 6 points at LMU in the final regular season game of the year
- Had 2 points and 1 steal in his collegiate basketball debut vs. LMU
- Scored a season-high 5 points against San Francisco

Before BYU

- Played basketball and football at Timpview High School
- Averaged 16.5 points per game as a sophomore and 15.0 points per game as a junior

Other

- · Parents are Steve (an assistant coach on the BYU football team) and Michelle and has four siblings
- Also plays for the BYU football team
- Registered 23 tackles, 5.5 tackles for loss, 4.5 sacks, 1 pass breakup and 1 fumble recovery as a freshman in 2012
- Served a mission for The Church of Jesus Christ of Latter-day Saints in New Zealand

2012-13 GAM	E-BY-G	AM	E																					
Opponent	Date	GS	Min	FG	FGA	Pct	3FG	FGA	Pct	FT	FTA	Pct	Off	Def	TR	Avg	PF	FO	Α	TO	Blk	Stl	Pts	Avg
TENNESSEE STATE	11/09/12	DNP																						
GEORGIA STATE	11/13/12	DNP																						
vs. Florida State	11/16/12	DNP																						
vs. Notre Dame	11/17/12	DNP																						
UTSA	11/21/12	DNP																						
CS NORTHRIDGE	11/24/12	DNP																						
vs. Montana	11/28/12	DNP																						
at Iowa State	12/01/12	DNP																						
UTAH	12/08/12	DNP																						
at Weber State	12/15/12	DNP																						
EASTERN NM	12/18/12	DNP																						
at Baylor	12/21/12	DNP																						
NORTHERN ARIZONA	12/27/12	DNP																						
vs. Virginia Tech	12/29/12	DNP																						
LMU	01/03/13		2	1	1	1.000	0	0	.000	0	0	.000	0	0	0	0.0	0	0	0	0	0	1	2	2.0
at San Francisco	01/05/13		4	1	1	1.000	0	0	.000	0	0	.000	1	0	1	0.5	0	0	0	0	0	0	2	2.0
PEPPERDINE	01/10/13		5	0	0	.000	0	0	.000	0	0	.000	0	0	0	0.3	1	0	0	0	0	1	0	1.3
at Santa Clara	01/12/13		1	0	0	.000	0	0	.000	0	0	.000	0	0	0	0.3	0	0	0	0	0	0	0	1.0
SAINT MARY'S	01/16/13	DNP																						
SAN DIEGO	01/19/13		7	0	1	.000	0	0	.000	0	0	.000	1	4	5	1.2	0	0	0	1	0	0	0	0.8
at Gonzaga	01/24/13		5	0	0	.000	0	0	.000	0	0	.000	0	1	1	1.2	0	0	0	0	1	0	0	0.7
at Portland	01/26/13	DNP					-		·															
at Pepperdine	01/31/13		5	0	1	.000	0	0	.000	0	0	.000	2	1	3	1.4	1	0	1	1	0	0	0	0.6
SANTA CLARA	02/02/13		4	0	0	.000	0	0	.000	0	0	.000	0	1	1	1.4	1	0	0	0	0	0	0	0.5
at San Diego	02/07/13		3	0	0	.000	0	0	.000	1	2	.500	1	0	1	1.3	0	0	0	0	0	0	1	0.6
SAN FRANCISCO	02/09/13		5	2	2	1.000	0	0	.000	1	1	1.000	1	0	1	1.3	2	0	0	0	0	1	5	1.0
PORTLAND	02/16/13		8	1	1	1.000	0	0	.000	0	0	.000	1	0	1	1.3	1	0	0	0	0	0	2	1.1
UTAH STATE	02/19/13	1	15	1	1	1.000	0	0	.000	0	0	.000	1	2	3	1.4	3	0	0	0	2	0	2	1.2
at Saint Mary's	02/21/13		10	0	0	.000	0	0	.000	0	2	.000	0	2	2	1.5	1	0	0	0	0	0	0	1.1
GONZAGA	02/28/13		10	1	1	1.000	0	0	.000	1	4	.250	2	0	2	1.5	5	1	1	0	0	1	3	1.2
at Loyola Marymount	03/02/13		12	1	3	.333	0	0	.000	0	2	.000	3	3	6	1.8	1	0	0	0	0	1	2	1.3
vs. San Diego	03/08/13		7	0	1	.000	0	0	.000	0	0	.000	0	1	1	1.8	2	0	0	1	0	0	0	1.2
WASHINGTON	03/19/13		1	0	0	.000	0	0	.000	0	0	.000	0	0	0	1.6	1	0	0	0	0	0	0	1.1
MERCER	03/25/13																_							
Totals		0	104	8	13	.615	0	0	.000	3	11	.273	13	15	28	1.6	19	1	2	3	3	5	19	1.1

CAREE	R STA	TIST	CS (A	LL G	AME	S)																			
Year	GP	GS	Min	Avg	FG	FGA	Pct	3FG	FGA	Pct	FT	FTA	Pct	Off	Def	TR	Avg	PF	FO	А	TO	Blk	Stl	Pts	Avg
2012-13	17	0	104	6.1	8	13	.615	0	0	.000	3	11	.273	13	15	28	1.6	19	1	2	3	3	5	19	1.1
2012-13	17	0	104	6.1	8	13	.615	0	0	.000	3	11	.273	13	15	28	1.6	19	1	2	3	3	5	19	1.1
CAREE	R STA	TIST	ICS (C	ONF	EREN	ICE G	AME	S)																	
CAREE Year	R STA GP	GS	CS (C Min	ONF Avg	EREN FG	FGA	AME Pct	S) 3FG	FGA	Pct	FT	FTA	Pct	Off	Def	TR	Avg	PF	FO	А	TO	Blk	Stl	Pts	Avg
			<u> </u>					<u> </u>	FGA 0	Pct .000	FT 3	FTA 11	Pct .273	Off 12	Def 12	TR 24	Avg 1.7	PF 13	FO 1	A 2	TO 2	Blk 1	Stl 5	Pts 17	Avg 1.2



5 players scored in double figures 2/9/13 vs. San Francisco, 99-76 L, Zylstra - 18, Haws - 16, Davies - 13, Cusick - 12, Carlino - 10

6 players scored in double figures 12/7/11 vs. Weber State, 94-66 W, Hartsock - 19, Austin -15, Abouo - 15, Rogers - 15, Zylstra - 15, Davies - 11

No players scored in double figures 2/21/05 at Air Force, 39-70 L

One player recorded a double-double 2/28/13 vs. Gonzaga Brandon Davies, 12 points, 11 rebounds

Two players recorded a double-double 2/23/12 at Gonzaga Brandon Davies, 23 points, 10 rebounds Charles Abouo, 10 points, 10 rebounds

 Two double-digit rebounders

 2/23/12
 at Gonzaga

 Davies, Abouo and Austin - 10 rebounds

Six players had 5 or more rebounds 1/1/11 vs. Fresno Pacific, C. Collinsworth-8, Rogers-5, Emery-5, Hartsock-5, Abouo-5, Davies-5

Five players had 6 or more rebounds 11/20/10 vs. Chicago State, Abouo-8, K. Collinsworth-7, Rogers-7, Anderson-6, C. Collinsworth-6, Davies-6

 Four players had 9 or more rebounds

 12/30/06
 vs. Seton Hall, Cummard-12, Plaisted-9

 Young-9, Ainge-9

Two players fouled out 2/28/13 vs. Gonzaga Nate Austin, Bronson Kaufusi

 Three or more players fouled out

 1/3/09
 vs. Wake Forest

 Chris Miles, Gavin MacGregor, Charles Abouo

A BYU player received a technical foul 3/2/13 at LMU, Craig Cusick

An opponent player received a technical foul 2/21/13 at Saint Mary's, Brad Waldow & Mitchell Young

BYU Coach received a technical foul 3/8/12 vs. Gonzaga - Dave Rose

An opponent Coach received a technical foul 1/19/13 vs. San Diego, Bill Grier

A BYU player ejected from a game 11/23/02 vs. Kansas State Travis Hansen (2 technical fouls)

An opponent player ejected from a game 1/30/10 vs. Utah - Marshall Henderson (flagrant foul)

A coach ejected from the game 11/30/05 vs. Lamar (at Delta Center) Lamar coach Billy Tubbs (2 technical fouls)

AT LEAST two players scored 20+ points 3/19/13 vs. Washington, Haws 37, Davies 22, Carlino 20

Three players scored 20+ points3/19/13vs. Washington, Haws 37, Davies 22, Carlino 20

Four players scored 20+ points 1/13/79 vs. UNM, D. Ainge-27, Scott Runia-25, Devin Durrant-20, Alan Taylor-20

Two players scored 25+ points 3/18/10 vs. Florida-NCAA 1st Round Jimmer Fredette 37, Michael Loyd, Jr. 26

A player scored 30+ points 3/19/13 vs. Washington, Tyler Haws, 37

A player attempted 20 or more field goals 1/5/13 at San Francisco, Tyler Haws, 20

A player with 5 or more steals 1/5/13 at San Francisco, Matt Carlino, 5

A player had double-digit assists 11/13/12 vs. Tennessee State, Matt Carlino, 10

A player made double-digit free throws 2/19/13 vs. Utah State, Tyler Haws (12-14)

A player shot 100% at the free throw line (min. 8 atts) 3/2/13 at LMU, Tyler Haws (14-14)

A player shot 100% from the floor (min. 5 atts) 1/7/12 vs. San Francisco, Brock Zylstra (8-8)

A player shot 100% on threes (min. 3 atts) 1/7/12 vs. San Francisco, Brock Zylstra (6-6)

Did not make a three 11/22/96 vs. CS Fullerton (0-9)

Last time opponent did not make a three 2/2/08 at Wyoming (0-15) **BYU had six or fewer turnovers** 1/10/13 vs. Pepperdine, 6

BYU committed 25-plus turnovers 12/15/07 vs. Pepperdine, 86-67 W (29)

BYU committed 11 or less team fouls in a game 1/21/12 at Pepperdine, 11

BYU scored 90 points 2/2/13 vs. Santa Clara, 96-79 W

BYU scored 100 points 3/5/11 vs. Wyoming, 102-78 W

BYU scored 110 points 12/22/09 vs. Nevada 110-104 W

BYU scored less than 50 points in a game 1/15/08 at UNLV 41-70 L

Held opponent to less than 50 points in a game 12/10/11~~at~Utah~61-42~W

BYU scored less than 40 points in a game 2/21/05 at Air Force 39-70 L

Held opponent to less than 40 points in a game 11/23/10~ vs. Mississippi Valley State ~83--36~W

Shot 60% from the field 3/6/10 at TCU, (.623), 38-61

Opponent shot 60% from the field 12/22/05 at Utah State, (.600), 36-60

Shot 70% from the field in a half 3/6/10 at TCU, (.720), 18-25

Did not miss a 2-point FG attempt in a half 2/23/04 vs. Air Force, 13-13 inside the arc, (14-17, .824 overall)

Shot less than 30% from the field 2/21/05 at Air Force, (.280), 14-50

Shot 100% from the free throw line 11/26/11 vs. Wisconsin (11-11)

Shot 90% from the free throw line (at least 10 attempts) 12/15/12 vs. Weber State, (.900), 18-20

Shot less than 50% from the free throw line 11/20/08 vs. North Florida, (.400), 4-10

Shot 60% on 3-pointers 1/7/12 vs. San Francisco, (.632), 12-19

Shot 70% on 3-pointers 1/26/08 vs. New Mexico, (.813), 13-16

Opponent scored less than 20 points in the 1st half 12/10/11 at Utah, 17 (25-17, 61-42 W)

Opponent scored less than 20 points in the 2nd half 1/10/13 vs. Pepperdine, 16 (46-16, 76-51 W)

BYU scored less than 20 points in the 1st half 2/21/05 at Air Force, 13 (BYU trailed 13-37)

BYU scored less than 20 points in the 2nd half 1/15/00 vs. Utah, 19

Opponent scored 50 or more points in a half 2/9/13 vs. San Francisco, 60 (second half)

BYU scored 50 or more points in the first half 12/29/12 vs. Virginia Tech, 56

BYU scored 50 or more points in the second half 3/19/13 vs. Washington, 57

BYU scored 60 or more points in the first half 11/20/10 vs. Chicago State, 60

BYU scored 60 or more points in the second half 12/22/09 vs. Nevada, 64

Won by 50 or more points (largest margin ever)12/22/06vs. W. Oregon (62) 102-40

Won by 50 or more points 11/23/10 vs. Mississippi Valley State (50) 86-36

Won by 40 or more points 1/3/13 vs. LMU (41) 92-51

Won by 30 or more points 1/3/13 vs. LMU (41) 92-51

Won by 25 or more points 1/10/13 vs. Pepperdine (25) 76-51

Lost by 35-plus points 11/22/04 vs. North Carolina (36) 86-50

Lost by 30-plus points 2/21/05 at Air Force (31) 39-70

Lost by 25-plus points 1/15/08 at UNLV (29) 70-41 Played an overtime game 3/24/11 vs. Florida, 74-83 (OT)

Won in single overtime 2/26/08 at New Mexico, 70-69

Lost in overtime 3/24/11 vs. Florida, 74-83 (OT)

Played a double OT game 11/26/10 vs. South Florida, 77-75 (2OT)

Played a triple OT game 2/28/98 at UTEP 76-75 W (3OT)

Won 15-straight games 2009-10 (15)

Won 10-straight games 2010-11 (10) Lost 3-straight games

Lost 3-straignt games 2004-05 (three times) last time - @ New Mexico, @ Air Force, @ Utah

Lost 4-straight games 2004-05 @ New Mexico, @ Air Force, @ Utah, UNLV

Lost 5-straight games 2004-05 @ UNM, @ AFA, @ Utah, UNLV, vs. UNM (at MWC)

Lost 9-straight games 1997-98

Lost 10-straight games 1996-97 (21) - school record

Played an NCAA tournament game 3/15/12 vs. Marquette-NCAA 2nd Round, 68-88

Won an NCAA Tournament game 3/13/12 vs. Iona-NCAA 1st Round, 78-72

 Won two
 NCAA Tournament games

 1980-81
 Princeton 60-51, UCLA 78-55, Notre Dame

 51-50, then lost to Virginia 60-74
 Volford 74-66, Gonzaga 89-67

Won threeNCAA Tournament games1980-81Princeton 60-51, UCLA 78-55, Notre Dame51-50, then lost to Virginia 60-74

Played in the NIT 3/19/13 vs. Washington 90-79 W

Won an NIT game 3/19/13 vs. Washington 90-79 W

 Won two NIT games

 1999-00
 Bowling Green 81-54, So. Illinois 82-57

 Then lost to Notre Dame in quarterfinals

Won three NIT games 1965-66 NIT CHAMPIONS 1950-51 NIT CHAMPIONS

Won a conference tournament 2000-01

Won a regular season conference title 2010-11

Won a conference regular season outright 2007-08

Defeated a ranked team 2/2/12 vs. Gonzaga (24/RV), 83-73

Defeated a ranked team at home 2/2/12 vs. Gonzaga (24/RV), 83-73

Defeated a ranked team on the road 2/26/11 at SDSU (6/4), 80-67

Was ranked in the top 25 AP Poll 3/14/11 Ranked 10th

Was ranked in the top 25 Coaches Poll 3/29/11 Ranked 13th

Finished season ranked in the top 25 polls 2010-11 10th (AP), 13th (Coaches)

25 #BYUhoops

THE LAST TIME

Official Basketball Box Score -- Game Totals -- Final Statistics Tennessee State vs BYU 11/09/12 7:05 pm at Provo, Utah, Marriott Center

Tennessee State 66 • 0-1, 0-0 OVC

Te	nnessee State 66 • 0-1	., ()-0 OVC	2											
			Total	3-Ptr			oun	ds							
##	Player		FG-FGA	FG-FGA	FT-FTA	Off	Def	Tot	PF	TP	А	то	Blk	Stl	Min
01	THORNTON, Kellen	*	9-18	2-5	0-0	4	4	8	2	20	1	3	0	1	31
02	MILLER, Patrick	*	3-10	2-3	4-4	0	4	4	4	12	9	3	0	3	33
04	RHETT, M.J.	*	1-3	0-0	3-5	3	5	8	3	5	0	2	0	1	17
33	COVINGTON, Robert	*	2-12	0-2	5-6	1	4	5	5	9	1	1	2	2	19
45	CYPHERS, Jordan	*	2-8	1-4	2-3	0	1	1	2	7	0	3	2	1	25
03	BUTCHER, Kharon		1-6	1-4	0-0	1	2	3	4	3	2	0	0	0	21
05	HARRIS, Jay		0-0	0-0	0-2	1	0	1	3	0	1	3	0	0	13
22	FREDRICK, Tashan		0-0	0-0	0-0	0	1	1	0	0	0	0	0	0	6
24	McCLUNG, Devante		1-2	0-0	0-1	0	2	2	1	2	0	2	0	0	10
32	WELLIAN, Chaed		0-2	0-1	0-0	0	0	0	0	0	0	0	0	0	5
44	GREEN, Michael		4-7	0-2	0-2	2	2	4	0	8	1	0	0	0	20
	Team					2	1	3							
	Totals		23-68	6-21	14-23	14	26	40	24	66	15	17	4	8	200
50	% 1st Half: 10-26 38.5%	2	Ibolf, 17	-42 31.0	10/ Car	ne: 2	2 60	22	.8%						Deadball
			i half: 2			ne: 2			.6%						ebounds
				-16 62.5		ne: 1									3
ΒY	U 81 • 1-0, 0-0 WCC														
			Total	3-Ptr		Reb	oun	ds							
##	Player		FG-FGA	FG-FGA	FT-FTA	Off	Def	Tot	PF	TP	А	то	Blk	Stl	Min
00	DAVIES, Brandon	*	7-9	0-0	2-4	0	7	7	4	16	3	5	4	2	31
03	HAWS, Tyler	*	7-15	0-2	8-9	0	4	4	1	22	1	1	0	0	30
10	CARLINO, Matt	*	3-6	0-3	3-4	0	5	5	2	9	10	4	0	1	30
12	SHARP, Josh	*	3-5	0-0	1-2	1	2	3	3	7	1	3	2	0	26
13	ZYLSTRA, Brock	*	4-7	2-4	1-1	0	4	4	2	11	1	1	0	0	22
01			0-0	0-0	0-0	0	0	0	0	0	0	0	0	1	5
02	CUSICK, Craig		2-4	1-1	1-5	0	4	4	0	6	4	3	0	0	22
05	AMBROSINO, Agustin		1-2	1-2	0-0	0	0	0	1	3	0	0	0	0	5
23	CALVERT, Corv		1-3	1-2	0-0	0	1	1	0	3	0	0	0	0	10
33	AUSTIN, Nate		2-4	0-0	0-0	1	6	7	4	4	0	0	2	0	17
42	HARWARD, Ian		0-0	0-0	0-0	0	0	0	2	0	0	0	0	0	2
	Team					1	4	5		-				-	
	Totals		30-55	5-14	16-25	3	37	40	19	81	20	17	8	4	200
						-							-		
				-26 61.5		ne: 3 ne: 3			.5%						Deadball ebounds
				-5 60.0		ne: 1 ne: 1								н	ebound: 5
	13cHail: 4 5 00.0 %	2110	111011. 12	20 00.0	dun Gun	iic. 1	0 25	04	.0 /0						
	ials: James Giron, Marc Beasle														
	nical fouls: Tennessee State-N	lon	e. BYU-No	one.											
Atte	ndance: 16283														
Sco	re by periods 1s	st	2nd Te	otal					In	0	ff	2nd	E:	ast	
	nessee State 2			56			Point	s	Paint	Τ/	0 0	Chanc	e Br	eak	Bench
BYU				31			TSU		18	1		11		2	13
010	J.		-17	· -			BYU		40	1	/	2	1	.8	16

Last FG - TSU 2nd-01:13, BYU 2nd-00:49. Largest lead - TSU by 5 1st-12:52, BYU by 19 2nd-02:07.

Official Basketball Box Score -- Game Totals -- Final Statistics Florida State vs BYU 11/16/12 7:10 p.m. at Brooklyn, N.Y. (Barclays Center)

Florida State 88 • 2-1

FIO	rida State 88 • 2-1														
			Total	3-Ptr		Rel	ooun	ds							
##	Player		FG-FGA	FG-FGA	FT-FTA	Off	Def	Tot	PF	TP	Α	то	Blk	Stl	Min
10	White, Okaro	f	5-6	1-2	6-7	0	6	6	2	17	2	2	2	0	23
11	Turpin, Kiel	С	1-3	0-0	0-0	3	2	5	1	2	1	0	2	1	14
05	Brandon, Montay	g	0-3	0-2	1-4	0	3	3	3	1	3	2	0	0	19
21	Snaer, Michael	g	4-9	3-5	5-5	0	10	10	2	16	4	5	0	1	32
30	Miller, Ian	g	6-8	3-5	0-0	2	1	3	3	15	2	2	0	0	27
01	Bookert, Devon		5-7	3-4	2-3	1	4	5	4	15	5	2	1	1	20
02	Shannon, Terrance		4-6	0-0	0-1	0	3	3	4	8	0	1	0	0	16
14	Gilchrist, Robert		0-1	0-0	0-0	0	0	0	0	0	0	0	1	0	5
15	Bojanovsky, Boris		1-1	0-0	2-2	0	2	2	1	4	2	1	2	1	18
25	Thomas, Aaron		2-4	0-0	2-4	1	1	2	1	6	1	2	0	0	14
31	Whisnant, Terry		1-2	1-2	1-1	0	0	0	1	4	0	1	0	0	10
50	Ojo, Michael		0-0	0-0	0-0	0	0	0	1	0	0	0	0	0	2
	Team					1	1	2				2			
	Totals		29-50	11-20	19-27	8	33	41	23	88	20	20	8	4	200
3FG	% 1st Half: 15-25 60.0% % 1st Half: 4-8 50.0% % 1st Half: 10-13 76.9%	2nc		-25 56.0 -12 58.3 -14 64.3	% Gan	ne: 2 ne: 1 ne: 1	1-20	55	.0% .0% .4%						Deadball Bebounds 2

BYU 70 • 2-1

	0,0011														
			Total	3-Ptr		Reb	ooun	ds							
##	Player		FG-FGA	FG-FGA	FT-FTA	Off	Def	Tot	PF	TP	Α	то	Blk	Stl	Min
00	DAVIES, Brandon	f	6-11	1-1	6-8	2	3	5	4	19	1	3	2	0	21
12	SHARP, Josh	f	0-0	0-0	0-0	0	0	0	3	0	0	0	1	0	9
03	HAWS, Tyler	g	10-20	1-4	2-2	6	3	9	3	23	5	3	1	3	35
10	CARLINO, Matt	g	0-9	0-4	0-1	2	1	3	0	0	2	2	0	0	16
13	ZYLSTRA, Brock	g	3-10	2-5	2-2	1	2	3	3	10	4	0	0	4	31
01	DELGADO, Raul		0-2	0-1	0-0	0	0	0	1	0	1	0	0	0	7
02	CUSICK, Craig		3-11	2-7	2-2	1	1	2	3	10	3	0	0	1	30
05	AMBROSINO, Agustin		0-1	0-1	0-0	0	1	1	1	0	0	1	1	1	14
20	WINDER, Anson		0-0	0-0	0-0	0	0	0	1	0	0	0	0	0	1
23	CALVERT, Cory		2-5	0-1	0-0	0	0	0	3	4	2	1	0	0	12
33	AUSTIN, Nate		1-6	0-1	2-4	6	2	8	2	4	0	1	0	1	22
42	HARWARD, Ian		0-0	0-0	0-0	1	0	1	2	0	0	1	0	0	2
	Team					3	5	8							
	Totals		25-75	6-25	14-19	22	18	40	26	70	18	12	5	10	200
FG	% 1st Half: 13-36 36.1%	2nc	half: 12	-39 30.8	% Gan	ne: 2	5-75	33	.3%					г	Deadball
3FG	% 1st Half: 3-12 25.0%	2nc	half: 3	13 23.1	% Gan	ne:	6-25		.0%					R	ebounds
FT	% 1st Half: 6-7 85.7%	2nc	d half: 8	12 66.7	'% Gan	ne: 1	4-19	73	.7%						1
Offic	ials: Karl Hess, Les Jones, Ra	v Na	atili												
	inical fouls: Florida State-Non														
Atte	ndance:														

 1st
 2nd
 Total

 44
 44
 88

 35
 35
 70
 In Off 2nd Fast Points Paint T/O Chance Break Bench FS 34 20 6 4 37 BYU 25 15 15 15 18 Score by periods Florida State BYU

Last FG - FS 2nd-04:01, BYU 2nd-02:08. Largest lead - FS by 27 2nd-09:47, BYU None.

26 #BYUhoops

2012-13 BOX SCORES

Score tied - 12 times. Lead changed - 10 times.

Official Basketball Box Score -- Game Totals -- Final Statistics Georgia State vs BYU 11/13/12 7:05 pm at Provo, Utah, Marriott Center

Score tied - 5 times. Lead changed - 8 times.

Score tied - 1 time. Lead changed - 0 times.

11/13/12 7:05 pm at Prov	o, Utah,	Marrio	tt Cente	er						
Georgia State 62 • 0-2										
5	Total	3-Ptr	I	Reboun		1				
## Player		FG-FGA						TOE		Stl Min
IL White, Beronica		0-6 0-5	4-4 8-9	1 4 2 5	5 0 7 1		3 2	5 2	0 1	3 36 2 34
22 Hunter, R.J. * 23 Atkins, Manny *		3-6	0-0	2 6	8 2		2	1	0	3 36
33 Crider, Markus *		0-0	0-0	0 1	1 1		0	2	0	0 13
45 Burguillos, Denny	4-6	0-0	1-2	3 3	6 4		0	0	1	1 28
02 Green, Ryann	0-1	0-1	0-0	0 0	0 0		0	0	0	0 1
20 Travers, David	0-0	0-0	0-0	0 0 1 0	0 0		1	0 2	0	1 3 0 5
 Solomon, Cameron Richardson, Rashaad 	0-3	0-0	0-0 0-0	0 2	1 0		2	2	0	3 32
31 Shipes, T.J.	0-2	0-0	0-0	1 0	1 2		0	1	0	0 8
50 Vincent, James	0-0	0-0	0-0	1 0	1 0	0	0	0	1	0 4
Team	0.0.45		10.15	0 1	1		-			
Totals	23-65	3-22	13-15	11 22	33 14	62	9	14	3 1	.3 200
	nd half: 14 nd half: 1-	-31 45.2 -10 10.0		ne: 23-65 ne: 3-22	35.4% 13.6%					Deadball Rebounds
		-9 77.8		ne: 13-15						0
BYU 80 • 2-0										
	Total	3-Ptr		Reboun						
## Player		FG-FGA	FT-FTA							Stl Min
00 DAVIES, Brandon	10 14	0-0	8-10	27	9 3		3	3	3	2 29
03 HAWS, Tyler *	0 12	4-6	2-2 0-0	1 6	7 0		5 7	4	0	2 32 4 32
10 CARLINO, Matt * 12 SHARP, Josh *	50	1-2 0-0	0-0	3 3	6 2		0	4	0	1 25
12 SHARF, Josh 13 ZYLSTRA, Brock *	4 7	2-5	0-0	0 2	2 3		1	1	0	1 16
01 DELGADO, Raul	0-1	0-1	0-0	1 3	4 2		1	0	0	0 10
02 CUSICK, Craig	1-5	1-4	0-0	0 1	1 1	-	2	1	0	2 23
05 AMBROSINO, Agustin	0-2	0-2	0-0	0 0	0 1		0	0	1	0 7
23 CALVERT, Cory 33 AUSTIN, Nate	0-1	0-0	0-0 0-0	00	0 0		0 2	0	0 2	0 8 0 16
AUSTIN, NateHARWARD, Ian	0-1	0-0	0-0	0 4	1 1		2	1	2	0 10
Team	01			1 2	3	Ŭ	Ŭ	-	Ŭ	° -
Totals	31-60	8-20	10-12	8 33	41 15	80	21	16	6 1	2 200
	nd half: 13			ne: 31-60						Deadball
		-8 25.0 -10 80.0		ne: 8-20 ne: 10-12	40.0% 83.3%					Rebounds 1
			out out	10 12						
Officials: Michael Reed, Gregory Nixo Technical fouls: Georgia State-None.	n, Mark Co BYU-None	ook								
Attendance: 13181										
Score by periods 1st		otal			Ir			2nd	Fast	
Georgia State 26		52		Point GSU			0 CI 5	hance 8	Breal 4	k Bench 6 7
BYU 44	36 8	30		BYU	4	2 20	D	7	14	7
Last FG - GSU 2nd-00:23, BYU 2nd-02:0	0.					Score ti		timor		
						Score ti	iea - u	umes	5.	
Largest lead - GSU None, BYU by 29 1st-	10:31.					Lead ch				
	10:31.									
	10:31.									
		me Tota	als Fi	nal Stat	tistics					
Largest lead - GSU None, BYU by 29 1st- Official Basketball Box Sco BYU vs Notre Dame	re Ga									
Largest lead - GSU None, BYU by 29 1st- Official Basketball Box Sco BYU vs Notre Dame	re Ga									
Largest lead - GSU None, BYU by 29 1st- Official Basketball Box Sco BYU vs Notre Dame	re Gai oklyn, N	I.Y. (Ba		Center)						
Largest lead - GSU None, BYU by 29 1st- Official Basketball Box Sco BYU vs Notre Dame 11/17/12 7:00 p.m. at Bro BYU 68 • 2-2	re Gan oklyn, N	I.Y. (Ba	rclays	Center)	ıds į	Lead ch	anged	I - 0 ti	mes.	
Largest lead - GSU None, BYU by 29 1st- Official Basketball Box Sco BYU vs Notre Dame 11/17/12 7:00 p.m. at Bro BYU 68 ● 2-2 ## Player	re Gan oklyn, N Total FG-FGA	3-Ptr FG-FGA	rclays	Center) Reboun	ids Tot Pf	Lead ch	A	TO 1	mes.	Stl Min
Largest lead - GSU None, BYU by 29 1st- Official Basketball Box Sco BYU vs Notre Dame 11/17/12 7:00 p.m. at Bro BYU 68 • 2-2 ## Player 00 DAVIES, Brandon 1	re Gar oklyn, N Total FG-FGA 4-11	3-Ptr FG-FGA 0-0	FT-FTA	Reboun Off Def 2 3	ids Tot Pf 5 4	Eead ch	A 3	TO 1	Blk S	0 18
Largest lead - GSU None, BYU by 29 1st- Official Basketball Box Sco BYU vs. Notre Dame 11/17/12 7:00 p.m. at Bro BYU 68 • 2-2 ## Player 00 DAVIES, Brandon 11 SHARP, Josh	re Gar oklyn, N Total FG-FGA F 4-11 F 2-6	3-Ptr FG-FGA 0-0 0-1	FT-FTA 4-7 3-3	Reboun Off Def 2 3 7 3	nds Tot Pf 5 4 10 3	TP 12 7	A 3 1	TO 1	Blk S	0 18 0 38
Largest lead - GSU None, BYU by 29 1st- Official Basketball Box Sco BYU vs Notre Dame 11/17/12 7:00 p.m. at Bro BYU 68 • 2-2 ## Player 00 DAVIES, Brandon 12 SHARP, Josh 13 HAWS, Tyler	re Gai oklyn, N Total FG-FGA 4-11 2-6 8-20	3-Ptr FG-FGA 0-0	FT-FTA	Reboun Off Def 2 3	nds Tot Pf 5 4 10 3 8 2	TP 12 7 21	A 3	TO 1	Blk S	0 18
Largest lead - GSU None, BYU by 29 1st- Official Basketball Box Sco BYU vs Notre Dame 11/17/12 7:00 p.m. at Bro BYU 68 • 2-2 ## Player 00 DAVIES, Brandon 12 SHARP, Josh 13 HAWS, Tyler	re Gai oklyn, N Total FG-FGA 4-11 2-6 3 8-20 3 1-5	3-Ptr FG-FGA 0-0 0-1 0-2	FT-FTA 4-7 3-3 5-6	Reboun Off Def 2 3 7 3 2 6	nds Tot Pf 5 4 10 3 8 2	Eead ch TP 12 7 2 21 2 2	A 3 1 4	TO 1 2 1 2	Bik S 0 0 0	0 18 0 38 2 40-
Argest lead - GSU None, BYU by 29 1st- Official Basketball Box Sco BYU vs Notre Dame 11/17/12 7:00 p.m. at Bro BYU 68 • 2-2 ## Player 0 DAVIES, Brandon 1 12 SHARP, Josh 1 0 HAWS, Tyler 0 10 CARLINO, Matt 2 13 ZYLSTRA, Brock 0 C CUSICK, Craig	re Gar oklyn, N Total FG-FGA 4-11 2-6 3 8-20 3 1-5 3 4-9 1-3	3-Ptr FG-FGA 0-0 0-1 0-2 0-4 2-4 1-2	FT-FTA 4-7 3-3 5-6 0-0 0-0 2-2	Reboun Off Def 2 3 7 3 2 6 0 2 0 4 0 1	nds Tot PF 5 4 10 3 8 2 2 0 4 3 1 2	TP 12 7 21 2 10 2 5	A 3 1 4 3 2	TO 1 2 1 2 0 2 1	Blk 5 0 0 0 0 0 0 0 0 0 0 0 0 0	0 18 0 38 2 40- 2 30 0 35 0 13
Largest lead - GSU None, BYU by 29 1st- Official Basketball Box Sco BYU vs Notre Dame 11/17/12 7:00 p.m. at Bro BYU 68 • 2-2 ## Player 00 DAVIES, Brandon 1 12 SHARP, Josh 1 13 HAWS, Tyler 0 14 CARLINO, Matt 0 13 ZYLSTRA, Brock 0 2 CUSICK, Craig 0 AMBROSINO, Agustin	re Gar oklyn, N FG-FGA 4-11 2-6 8-20 1-5 3 4-9 1-3 0-1	3-Ptr FG-FGA 0-0 0-1 0-2 0-4 2-4 1-2 0-1	FT-FTA 4-7 3-3 5-6 0-0 0-0 2-2 0-0	Reboun Off Def 2 3 7 3 2 6 0 2 0 4 0 1 0 2	nds <u>Tot</u> PF 5 4 10 3 8 2 2 0 4 3 1 2 2 0	Eead ch	A 3 1 4 3 2 0	TO 2 1 2 0 2 1 1 1	BIK 9 0 0 0 0 0 0 0 0 0 0 0 0 0 0	0 18 0 38 2 40- 2 30 0 35 0 13 0 2
Argest lead - GSU None, BYU by 29 1st- Official Basketball Box Sco BYU vs Notre Dame 11/17/12 7:00 p.m. at Bro BYU 68 • 2-2 ## Player 00 DAVIES, Brandon 1 12 SHARP, Josh 1 10 CARLINO, Matt 10 CARLINO, Matt 10 ZVISTRA, Brock 2 2 CUSICK, Craig 10 CANENO, Agustin 2 CAUXERT, Cory	re Gai oklyn, N Total FG-FGA 4-11 2-6 8-20 3 1-5 4-9 1-3 0-1 0-0	3-Ptr FG-FGA 0-0 0-1 0-2 0-4 2-4 1-2 0-1 0-0	FT-FTA 4-7 3-3 5-6 0-0 0-0 2-2 0-0 0-0	Rebourn Off Def 2 3 7 3 2 6 0 2 0 4 0 1 0 2 0 0 0 0	nds Tot PF 5 4 10 3 8 2 2 0 4 3 1 2 2 0 0 1	TP 12 7 21 20 10 5 0 0 0	A 3 1 4 3 2 0 0	TO 2 1 2 0 2 1 1 0 2 1 1 0	BIK 9 0 0 0 0 0 0 0 0 0 0 0 0 0 0 0 0 0 0 0	0 18 0 38 2 40- 2 30 0 35 0 13 0 2 0 2
Argest lead - GSU None, BYU by 29 1st- Official Basketball Box Sco BYU vs Notre Dame 11/17/12 7:00 p.m. at Bro BYU 68 • 2-2 ## Player 00 DAVIES, Brandon 11 23 HAWS, Tyler 20 10 CARLINO, Matt 20 13 ZYLSTRA, Brock 20 CUSICK, Craig 20 24 AMBROSINO, Agustin 22 24 CAUSTR, Cory 23 24 AUSTIN, Nate 20 24 AUSTIN, Nate 2	re Gai oklyn, N Total FG-FGA 4-11 2-6 3 8-20 3 1-5 4-9 1-3 0-1 0-0 0 2-5	3-Ptr FG-FGA 0-0 0-1 0-2 0-4 2-4 1-2 0-1	FT-FTA 4-7 3-3 5-6 0-0 0-0 2-2 0-0	Reboun Off Def 2 3 7 3 2 6 0 2 0 4 0 1 0 2 0 0 2 0 2 0	rtds Tot Pf 5 2 10 3 2 2 2 0 4 3 1 2 2 0 4 3 1 2 2 0 0 1 2 0 0 1 2 0 0 1 2 0 0 1 2 0 0 1 0 2 0 1 0 1 0 1 0 1 0 1 0 1 0 1 0 1	TP 12 21 22 10 2 0 0 0 0 4	A 3 1 4 3 2 0	TO 2 1 2 0 2 1 1 1	BIK 9 0 0 0 0 0 0 0 0 0 0 0 0 0 0	0 18 0 38 2 40- 2 30 0 35 0 13 0 2 0 2 0 2 0 11
Argest lead - GSU None, BYU by 29 1st- Official Basketball Box Sco BYU vs Notre Dame 11/17/12 7:00 p.m. at Bro BYU 68 • 2-2 ## Player 0 DAVIES, Brandon 1 12 SHARP, Josh 1 13 HAWS, Tyler 0 14 CALINO, Matt 2 13 ZYLSTRA, Brock 2 14 CALINO, Matt 2 15 CALINO, Matt 2 16 CARLINO, Matt 2 17 CARLINO, Matt 2 2 CUSICK, Craig 2 AMBROSINO, Agustin 2 3 AUSTIN, Nate 4 4 HARWARD, Ian	re Gai oklyn, N Total FG-FGA 4-11 2-6 8-20 3 1-5 4-9 1-3 0-1 0-0	3-Ptr FG-FGA 0-0 0-1 0-2 0-4 2-4 1-2 0-1 0-0	FT-FTA 4-7 3-3 5-6 0-0 0-0 2-2 0-0 0-0	Rebourn Off Def 2 3 7 3 2 6 0 2 0 4 0 1 0 2 0 0 0 0	nds Tot PF 5 4 10 3 8 2 2 0 4 3 1 2 2 0 0 1	TP 12 21 22 10 2 0 0 0 0 4	A 3 1 4 3 2 0 0	TO 2 1 2 0 2 1 1 0 2 1 1 0	BIK 9 0 0 0 0 0 0 0 0 0 0 0 0 0 0 0 0 0 0 0	0 18 0 38 2 40- 2 30 0 35 0 13 0 2 0 2
Argest lead - GSU None, BYU by 29 1st- Official Basketball Box Sco BYU vs Notre Dame 11/17/12 7:00 p.m. at Bro BYU 68 • 2-2 ## Player 00 DAVIES, Brandon 11 23 HARP, Josh 11 31 HAWS, Tyler 20 10 CARLINO, Matt 20 13 ZYLSTRA, Brock 20 CUSICK, Craig 25 AMBROSINO, Agustin 23 CALVERT, Cory 23 AUSTIN, Nate	re Gai oklyn, N Total FG-FGA 4-11 2-6 3 8-20 3 1-5 4-9 1-3 0-1 0-0 0 2-5	3-Ptr FG-FGA 0-0 0-1 0-2 0-4 2-4 1-2 0-1 0-0 0-0 0-0	FT-FTA 4-7 3-3 5-6 0-0 0-0 2-2 0-0 0-0	Rebound Off Def 2 3 7 3 2 6 0 2 0 4 0 1 0 2 0 0 2 0 3 0	nds <u>Tot</u> Pf 5 2 10 3 8 2 2 0 4 3 1 2 2 0 4 3 2 0 1 2 2 0 1 2 1 2 1 2 1 2 1 2 1 2 1 2 1 2	TP 12 12 12 10 5 0 0 4 7 7 2 10 5 0 0 4 7 7 7 2 10 5 0 0 10 5 7 0 10 5 10 7 7 10 10 10 10 10 10 10 10 10 10 10 10 10	A 3 1 4 3 2 0 0	TO 2 1 2 0 2 1 1 0 2 1 1 0	BIK 9 0 0 0 0 0 0 0 0 0 0 0 0 0 0 0 0 0 0 0	0 18 0 38 2 40- 2 30 0 35 0 13 0 2 0 2 0 2 0 11
Argest lead - GSU None, BYU by 29 1st- Official Basketball Box Sco BYU vs Notre Dame 11/17/12 7:00 p.m. at Bro BYU 68 • 2-2 ## Player 00 DAVIES, Brandon 11 23 HAWS, Josh 11 20 HAWS, Tyler 20 10 CARLINO, Matt 20 21 ZYLSTRA, Brock 20 20 CUSICK, Craig 20 23 AUSTIN, Nate 42 44 HARWARD, Ian Team Totals	re Gai oklyn, N Total FG-FGA 4-11 2-6 3 8-20 3 1-5 4-9 1-3 0-1 0-0 2-5 2-3	3-Ptr FG-FGA 0-0 0-1 0-2 0-4 1-2 0-1 0-0 0-0 0-0 0-0 3-14	FT-FTA 4-7 3-3 5-6 0-0 2-2 0-0 0-0 2-2 0-0 0-0 3-4 17-22	Rebound Off Def 2 3 7 3 2 6 0 2 0 4 0 1 0 2 0 0 2 0 3 0	nds <u>Tot</u> PF 5 2 10 3 8 2 2 0 4 3 2 0 1 2 2 0 1 2 2 0 3 3 37 22	 TP 12 12 12 12 12 10 2 10 2 4 7 7 2 10 2 2 68 	A 3 1 4 3 3 2 0 0 0 0 0 0	TO 2 1 2 0 2 1 1 0 0 0 0 0 0 0	Bik 9 0 0 0 0 0 0 0 0 0 0 0 0 0 0 0 0 0 0 0	0 18 0 38 2 40- 2 30 0 35 0 13 0 2 0 2 0 2 0 11 1 11
Argest lead - GSU None, BYU by 29 1st- Official Basketball Box Sco BYU vs Notre Dame 11/17/12 7:00 p.m. at Bro BYU 68 • 2-2 ## Player 00 DAVIES, Brandon 1 12 SHARP, Josh 1 13 HAWS, Tyler 2 10 CARLINO, Matt 2 2 CUSICK, Craig 13 AVSTN, Natt 2 2 CUSICK, Craig 13 AUSTIN, Natte 4 14 ARWARD, Ian Team Totals FG % 1st Half: 11-31 35.5% 27 36 A 1st Half: 2-8 25.0% 27	re Gai oklyn, N Total FG-FGA 2-6 3 8-20 9 1-5 9 4-9 1-3 0-1 0-0 2-5 2-3 2-3 24-63 d half: 13 d half: 13	3-Ptr FG-FGA 0-0 0-1 0-2 0-4 2-4 1-2 0-1 0-0 0-0 0-0 0-0 3-14 3-32 40.6	FT-FTA 4-7 3-3 5-6 0-0 0-0 2-2 0-0 0-0 0-0 0-0 0-0 3-4 17-22 5% Gar % Gar	Rebound Off Def 2 3 7 3 2 6 0 2 0 4 0 1 0 2 0 0 2 0 0 0 2 0 0 0 3 0 16 21 me: 3-14 	nds Tot Pf 5 2 10 3 8 2 2 0 4 3 1 2 2 0 1 2 2 0 1 2 2 0 3 37 22 3 38.1% 21.4%	 TP T2 7 2 10 2 5 0 0 4 7 2 68 	A 3 1 4 3 3 2 0 0 0 0 0 0	TO 2 1 2 0 2 1 1 0 0 0 0 0 0 0	Bik 9 0 0 0 0 0 0 0 0 0 0 0 0 0 0 0 0 0 0 0	0 18 0 38 2 40- 2 30 0 35 0 13 0 2 0 2 0 11 1 11 5 200 Deadball Rebounds
Argest lead - GSU None, BYU by 29 1st- Official Basketball Box Sco BYU vs Notre Dame 11/17/12 7:00 p.m. at Bro BYU 68 • 2-2 ## Player 00 DAVIES, Brandon 1 12 SHARP, Josh 1 13 HAWS, Tyler 2 10 CARLINO, Matt 2 2 CUSICK, Craig 13 AVSTN, Natt 2 2 CUSICK, Craig 13 AUSTIN, Natte 4 14 ARWARD, Ian Team Totals FG % 1st Half: 11-31 35.5% 27 36 A 1st Half: 2-8 25.0% 27	re Gai oklyn, N Total FG-FGA 4-11 2-6 3 8-20 3 1-5 3 4-9 1-3 0-1 0-0 2-5 2-3 2-3 24-63 ad half: 12	3-Ptr FG-FGA 0-0 0-1 0-2 0-4 2-4 1-2 0-1 0-0 0-0 0-0 0-0 3-14 3-32 40.6	FT-FTA 4-7 3-3 5-6 0-0 0-0 2-2 0-0 0-0 0-0 0-0 0-0 3-4 17-22 5% Gar % Gar	Rebound Off Def 2 3 7 3 2 6 0 2 0 4 0 1 0 2 0 0 2 0 0 0 2 0 0 0 3 0 16 21 me: 24-63	nds Tot Pf 5 2 10 3 8 2 2 0 4 3 2 0 4 3 2 0 1 2 2 0 1 2 2 0 1 2 2 0 1 3 3 37 22 3 38.1% 21.4%	 TP T2 7 2 10 2 5 0 0 4 7 2 68 	A 3 1 4 3 3 2 0 0 0 0 0 0	TO 2 1 2 0 2 1 1 0 0 0 0 0 0 0	Bik 9 0 0 0 0 0 0 0 0 0 0 0 0 0 0 0 0 0 0 0	0 18 0 38 2 40- 2 30 0 35 0 13 0 2 0 2 0 11 1 11 5 200 Deadball
Argest lead - GSU None, BYU by 29 1st- Official Basketball Box Sco BYU vs Notre Dame 11/17/12 7:00 p.m. at Bro BYU 68 • 2-2 ## Player 00 DAVIES, Brandon 1 12 SHARP, Josh 1 13 HAWS, Tyler 2 10 CARLINO, Matt 2 2 CUSICK, Craig 13 AVSTN, Natt 2 2 CUSICK, Craig 13 AUSTIN, Natte 4 14 ARWARD, Ian Team Totals FG % 1st Half: 11-31 35.5% 27 36 A 1st Half: 2-8 25.0% 27	re Gal oklyn, N Total FG-FGA 4-11 2-6 3 8-20 3 1-5 3 -2-6 3 -2-6 3 0-1 0-1 0-1 0-1 0-2-5 2-3 2-3 24-63 ad half: 12 d half: 19	3-Ptr FG-FGA 0-0 0-1 0-2 0-4 1-2 0-1 0-0 0-0 0-0 3-14 3-32 40.6 -6 16.2 -10 90.0	FT-FTA 4-7 3-3 5-6 0-0 0-0 2-2 0-0 0-0 0-0 0-0 0-0 3-4 17-22 5% Gar % Gar	Rebound Off Def 2 3 7 3 2 6 0 2 0 4 0 1 0 2 0 4 0 1 0 2 0 0 0 0 0 3 16 21 ne: 24-65 ne: 31-44 ne: 17-22	nds Tot Pf 5 2 10 3 8 2 2 0 4 3 2 0 4 3 2 2 0 5 3 37 22 3 38.1% 21.4% 2 77.3%	 TP T2 7 2 10 2 5 0 0 4 7 2 68 	A 3 1 4 3 3 2 0 0 0 0 0 0	TO 2 1 2 0 2 1 1 0 0 0 0 0 0 0	Bik 9 0 0 0 0 0 0 0 0 0 0 0 0 0 0 0 0 0 0 0	0 18 0 38 2 40- 2 30 0 35 0 13 0 2 0 2 0 11 1 11 5 200 Deadball Rebounds
Argest lead - GSU None, BYU by 29 1st- Official Basketball Box Sco BYU vs Notre Dame 11/17/12 7:00 p.m. at Bro BYU 68 • 2-2 ## Player 00 DAVIES, Brandon 11 2 SHARP, Josh 11 12 SHARP, Josh 11 13 ZHSTRA, Brock 2 10 CARLINO, Matt 2 10 CARLINO, Matt 2 2 CALVERT, Cory 3 3 AUSTIN, Nate 4 HARWARD, Ian Team Totals FG % 1st Half: 11-31 35.5% 2r SFG % 1st Half: 12-8 25.0% 2r FT % 1st Half: 18-12 66.7% 2r Notre Dame 78 • 3-1	re Gal oklyn, N Total FG-FGA 4-11 2-6 3 8-20 1 -5 3 4-9 1 -3 0 -0 2-5 2-3 2 -4-9 1 -3 0 -0 2-5 2-3 2 -4-9 1 -3 0 -0 2 -5 2 -3 2 -6 3 4-9 1 -3 0 -0 2 -5 3 -1 2 -6 3 4-9 1 -3 0 -0 2 -5 2 -3 1 -3 0 -0 2 -5 3 -1 2 -6 3 -1 2 -6 3 -1 2 -6 3 -1 2 -6 3 -1 2 -5 3 -1 2 -6 3 -1 2 -5 3 -1 2 -5 3 -1 2 -6 3 -1 2 -5 3 -1 -1 2 -5 3 -1 -1 2 -5 3 -1 -1 2 -5 3 -1 -1 -1 -1 -1 -1 -1 -1 -1 -1 -1 -1 -1 -	3-Ptr FG-FGA 0-0 0-1 0-2 0-4 2-4 1-2 0-1 2-4 1-2 0-0 0-0 0-0 0-0 3-14 3-32 40.4 -6 16.3 -10 90.6	FT-FTA 4-7 3-3 5-6 0-0 2-2 0-0 0-0 2-2 0-0 0-0 3-4 17-22 5% Gar % Gar	Reboun Off Def 2 3 7 3 2 6 0 2 0 4 0 2 0 0 2 0 0 0 2 0 0 0 3 0 0 0 3 0 16 2 17 22 8 3 9 16 10 17 2 2 3 0 3 0 16 2 17 22 16 2 17 22	nds Tot Pf 5 4 10 3 8 2 2 0 4 3 1 2 2 0 1 2 2 0 1 2 2 0 3 3 3 7 2 2 3 3 3 8.1% 2 1.4% 2 77.3%	 TP 12 7 2 10 2 0 0 4 7 68 	A 3 1 4 3 2 0 0 0 0 0 0 1 6	TO 1 2 1 2 1 1 2 0 0 0 0 0 9	Blk 5 0 0 0 0 0 0 0 0 0 0 0 0 0 0 0 0 0 0 0	0 18 0 38 2 40- 2 30 0 35 0 2 0 2 0 2 0 2 0 2 0 11 1 11 5 200 Deadball Rebounds
Largest lead - GSU None, BYU by 29 1st- Official Basketball Box Sco BYU vs Notre Dame 11/17/12 7:00 p.m. at Bro BYU 68 • 2-2 ## Player 00 DAVIES, Brandon fl 12 SHARP, Josh fl 10 CARLINO, Matt 10 CARLINO, Matt 20 CUSICK, Craig 05 AMBROSINO, Agustin 21 CALVERT, Cory 23 AUSTIN, Nate 42 HARWARD, Ian Team Totals F6 % 1st Half: 11-31 35.5% 2r F6 % 1st Half: 8-12 66.7% 2r Notre Dame 78 e 3-1 ## Player	re Gai oklyn, N Total FG-FGA 4-11 2-6 8-20 1-5 3-4-9 1-3 0-1 2-5 2-3 2-3 2-3 d half: 12 dd half: 12	3-Ptr FG-FGA 0-0 0-1 0-2 0-4 2-4 1-2 0-1 0-0 0-0 0-0 0-0 3-14 3-32 40.6 10 90.6 3-Ptr FG-FGA	FT-FTA 4-7 3-3 5-6 0-0 0-0 0-0 0-0 0-0 0-0 0-0 0-0 0-0 0	Reboun Off Def 2 3 7 3 2 6 0 2 0 4 0 1 0 2 0 0 2 0 0 0 2 0 0 0 16 21 ne: 24-65 ne: 3-14 ne: 17-22 Reboun Off Def	rds Tot Pf 5 4 10 3 8 2 2 0 4 3 2 0 4 3 2 2 0 5 3 3 3 7 22 3 38.1% 21.4% 2 1.4% 2 1.	 TP 12 7 21 21 21 21 21 21 32 44 57 68 68 7 	A 3 1 4 3 2 0 0 0 0 0 0 1 6 A	TO 1 2 1 2 1 1 2 0 0 0 0 0 9	Blk 5 0 0 0 0 0 0 0 0 0 0 0 0 0 0 0 0 0 0 0	0 18 0 38 2 40- 2 30 0 35 0 13 0 2 0 2 0 2 0 11 1 11 5 200 Deadball Rebounds 1 St Min
Largest lead - GSU None, BYU by 29 1st- Official Basketball Box Sco BYU vs Notre Dame 11/17/12 7:00 p.m. at Bro BYU 68 • 2-2 ## Player 00 DAVIES, Brandon 11 12 SHARP, Josh 11 13 AVIES, Tyler 6 10 CARLINO, Matt 2 20 CUSICK, Craig 0 05 AMBROSINO, Agustin 2 20 CUSICK, Craig 2 21 CALVERT, Cory 3 AUSTIN, Nate 22 HAIKS, 1a1 35.5% 2 76 1st Half: 1-31 35.5% 2 76 1st Half: 8-12 25.6% 2 77 1st Half: 8-12 25.6% 2 8 3 3 3 3 3 9 1st Half: 8-12 3 3 3 9 1st Half: 8-12 3 3 9 1stH	re Gal oklyn, N Total FG-FGA 4-11 1-5 2-6 3 8-20 3 1-5 2-6 3 1-5 4-9 1-3 0-1 2-5 2-3 2-4-9 1-3 0-1 2-5 2-3 24-63 3 d half: 12 5 16 5 16 5 16 5 16 5 16 5 16 5 16 5	3-Ptr FG-FGA 0-0 0-1 0-2 0-4 2-4 1-2 0-1 0-0 0-0 0-0 3-14 6-32 40.6 -6 16.2 -10 90.0 3-Ptr FG-FGA 1-4	FT-FTA 4-7 3-3 5-6 0-0 0-0 0-0 0-0 0-0 0-0 0-0 3-4 17-22 5% Gar 7% Gar 9% Gar 17-22 5% Gar 24	Reboun Off Def 2 3 7 3 2 6 0 2 0 4 0 1 0 2 0 0 2 0 4 0 1 0 2 0 0 0 3 0 3 0 16 21 ne: 24-65 ne: 17-22 Reboun Off Def 0 6	Inds Tot PI 5 4 3 2 0 5 4 3 1 2 0 1 2 2 0 3 3 3 2 77.3% adds 2 7 3 3 3 3 3 4 3 2 77.3%	 TP 12 17 21 12 10 23 10 0 	A 3 1 4 3 3 2 0 0 0 0 0 0 0 1 6	TO 2 1 2 0 2 1 1 1 0 0 0 0 9 9	BIK 5 0 0 0 0 0 0 0 0 0 0 0 0 0 0 0 0 0 0 0	0 18 0 38 2 40- 2 30 0 13 0 2 0 2 0 2 0 2 0 2 0 11 1 11 5 200 Deadball Rebounds 1 StH Min 0 39
Largest lead - GSU None, BYU by 29 1st- Offficial Basketball Box Sco BYU vs Notre Dame 11/17/12 7:00 p.m. at Bro BYU 68 • 2-2 ## Player 00 DAVIES, Brandon 12 SHARP, Josh 10 CARLINO, Matt 02 CUSICK, Craig 05 AMBROSINO, Agustin 10 CARLINO, Matt 20 CUSICK, Craig 05 AMBROSINO, Agustin 2 CALVERT, Cory 33 AUSTIN, Nate 42 HARWARD, Ian Team Totals FG % 1st Half: 11-31 35.5% 2r FF % 1st Half: 8-12 66.7% 2r Notre Dame 78 3-1 ## Player 24 CONNAUGHTON, Pat 45 COOLEY, Jack	re Gal oklyn, N Total FG-FGA 4-11 2-6 3 8-20 3 1-5 2-3 0-1 0-0 2-5 2-3 24-63 d half: 1 d half: 1 d half: 1 d half: 1 fG-FGA Total FG-FGA Total	3-Ptr FG-FGA 0-0 0-1 0-2 0-4 2-4 1-2 0-1 0-0 0-0 0-0 3-14 3-32 40.6 -6 16.3 -10 90.6 3-Ptr FG-FGA 1-4 0-1	FT-FTA 4-7 3-3 5-6 0-0 0-0 2-2 0-0 0-0 3-4 17-22 5% Gar 7% Gar 9% Gar 9% Gar 9% Gar 9% Gar 9% Gar 9% Gar	Rebound Off Def 2 3 7 3 2 6 0 2 0 4 0 1 0 2 0 0 2 0 0 4 0 2 0 0 2 0 0 1 0 2 0 0 2 0 0 0 2 0 0 0 2 0 0 0 2 0 0 0 2 0 0 0 1 0 2 1 0 0 2 0 0 0 0 1 0 2 0 0 0 0 0 0 0 0 0 0 0 0 0 0	Indis Tot Pf Tot 7 2 10 3 10 3 2 10 2 10 2 12 12 2 12 2 12 2 12 2 2 12 2 2 12 2 2 12 2 2 3 33 12 2 3 32 14 32 2 14 32 2 14 32 2 14 32 2 14 32 14 32 14 32 14 32 14 32 14 32 14 33 33 13 33 13 33 13 33 33 13 33 13 33 13 33 33 14 14 14 14 14 14 14 14 14 14 13 13 13 13 13 14 14 14 14 14 <td> TP 122 7 21 2 7 21 2 10 2 68 5 5 19 </td> <td>A 3 1 4 3 3 2 0 0 0 0 0 0 1 6 A 4 1</td> <td>TO 2 1 2 1 1 2 0 0 0 0 0 9 9</td> <td>Bik 5 0 0 0 0 0 0 0 0 0 0 0 0 0 0 0 0 0 0 0</td> <td>0 18 0 38 2 40- 2 30 0 13 0 2 0 2 0 2 0 11 1 11 5 200 Deatball Rebounds 1 Stl Min 0 39 0 38</td>	 TP 122 7 21 2 7 21 2 10 2 68 5 5 19 	A 3 1 4 3 3 2 0 0 0 0 0 0 1 6 A 4 1	TO 2 1 2 1 1 2 0 0 0 0 0 9 9	Bik 5 0 0 0 0 0 0 0 0 0 0 0 0 0 0 0 0 0 0 0	0 18 0 38 2 40- 2 30 0 13 0 2 0 2 0 2 0 11 1 11 5 200 Deatball Rebounds 1 Stl Min 0 39 0 38
Largest lead - GSU None, BYU by 29 1st- Offficial Basketball Box Sco BYU vs Notre Dame 11/17/12 7:00 p.m. at Bro BYU 68 • 2-2 ## Player 00 DAVIES, Brandon 12 SHARP, Josh 10 CARLINO, Matt 02 CUSICK, Craig 05 AMBROSINO, Agustin 10 CARLINO, Matt 20 CUSICK, Craig 05 AMBROSINO, Agustin 2 CALVERT, Cory 33 AUSTIN, Nate 42 HARWARD, Ian Team Totals FG % 1st Half: 11-31 35.5% 2r FF % 1st Half: 8-12 66.7% 2r Notre Dame 78 3-1 ## Player 24 CONNAUGHTON, Pat 45 COOLEY, Jack	re Gal oklyn, N Total FG-FGA 4-11 2-6 3-8-20 3-1-5 2-3 0-1 0-0 2-5 2-3 2-3 2-4-63 dhaff: 11 dhaff: 12 dhaff: 15 7-12 3-7-12 3-5-10	3-Ptr FG-FGA 0-0 0-1 0-2 0-4 2-4 1-2 0-1 0-0 0-0 0-0 3-14 6-32 40.6 -6 16.2 -10 90.0 3-Ptr FG-FGA 1-4	FT-FTA 4-7 3-3 5-6 0-0 0-0 0-0 0-0 0-0 0-0 0-0 3-4 17-22 5% Gar 7% Gar 9% Gar 17-22 5% Gar 24	Reboun Off Def 2 3 7 3 2 6 0 2 0 4 0 1 0 2 0 0 3 0 16 21 ne: :24-65 ne: :17-22 Reboun Off Def 0 6	Inds Tot PI 5 4 3 2 0 5 4 3 1 2 0 1 2 2 0 3 3 3 2 77.3% adds 2 7 3 3 3 3 3 4 3 2 77.3%	 TP TP TP TP TP TP TP TP TP 	A 3 1 4 3 3 2 0 0 0 0 0 0 0 1 6	TO 2 1 2 0 2 1 1 1 0 0 0 0 9 9	BIK 5 0 0 0 0 0 0 0 0 0 0 0 0 0 0 0 0 0 0 0	0 18 0 38 2 40- 2 30 0 13 0 2 0 2 0 2 0 2 0 2 0 11 1 11 5 200 Deadball Rebounds 1 StH Min 0 39
Largest lead - GSU None, BYU by 29 1st- Official Basketball Box Sco BYU vs Notre Dame 11/17/12 7:00 p.m. at Bro BYU 68 • 2-2 ## Player 00 DAVIES, Brandon 11 Stars 00 DAVIES, Brandon f1 12 SHARP, Josh f1 13 AVXES, Tyler g2 00 CARLINO, Matt g2 02 CUSICK, Craig g3 03 AUSTIN, Nate 42 14ARWARD, Ian Team Totals F6 % 1st Half: 11-31 35.5% 27 F7 % 1st Half: 11-31 35.5% 27 Notre Dame 78 • 3-1 ## Player 24 CONNAUGHTON, Pat f1 ## Player 24 CONLEY, Jack f1 45 COOLEY, Jack f1 64 67 64 CONLEY, Jack f1 MARTIN, Scott 67	re Gal oklyn, N Total FG-FGA 4-11 5 2-6 9 8-20 9 1-5 7 4-19 1-5 2-3 0-1 0-1 0-0 2-5 2-3 24-63 d half: 13 d half: 13 d half: 15 FG-FGA FG-FGA FG-FGA FG-FGA FG-FGA FG-FGA FG-FGA FG-FGA FG-FGA FG-FGA	3-Ptr FG-FGA 0-0 0-1 0-2 0-4 1-2 0-1 0-0 0-0 0-0 0-0 3-14 3-32 40.6 -6 16.5 -10 90.6 3-Ptr FG-FGA 1-4 0-1 3-4 1-4 0-1 3-4	FT-FTA 4-7 3-3 5-6 0-0 2-2 0-0 0-0 2-2 0-0 0-0 3-4 17-22 3% Gar 9% Gar 9% Gar 17-22 3% Gar 9%	Reboun Off Def 2 3 7 3 2 6 0 2 0 4 0 1 0 2 0 0 0 0 0 0 0 0 0 0 0 0 0 0 0 0 0 0 0 0 0 0 0 0 0 0 0 0 0 0 0 0 0 0 0 6 5 8 0 1	India Pir Tot PI 5 2 10 3 2 2 4 3 1 2 2 2 3 2 2 2 3 3 2 2 2 2 3 3 2 2 7 3 2 2 7 3 3 3 4 3 3 3 4 3 5 3 5 4 6 3 1 2 1 2	 TP T	A 3 1 4 3 3 2 0 0 0 0 0 0 0 0 0 0 0 0 0 0 0 0 0	TO 1 2 1 2 0 2 1 1 2 0 0 2 1 1 0 0 0 0 9 9	Bik 9 0 0 0 0 0 0 0 0 0 0 0 0 0 0 0 0 0 0 0	0 18 0 2 40- 2 40- 2 30 0 35 0 13 0 2 0 11 1 11 5 200 Deadball Rebuals 1 Stil Min 0 39 0 38
Argest lead - GSU None, BYU by 29 1st- Official Basketball Box Sco BYU vs Notre Dame 11/17/12 7:00 p.m. at Bro BYU 68 • 2-2 ## Player 00 DAVIES, Brandon 11 12 SHARP, Josh 11 13 HAWS, Tyler 20 10 CARLINO, Matt 20 13 ZYLSTRA, Brock 20 CUSICK, Craig 20 24 CARLINO, Agustin 20 25 AMBROSINO, Agustin 20 26 AUSTR, Cory 20 27 AUSTR, Nate 42 26 HARWARD, Ian Team Totals FG % 1st Half: 11-31 35.5% 21 FG % 1st Half: 8-12 66.7% 21 Notre Dame 78 • 3-1 ## Player 24 CONNAUGHTON, Pat 14 45 COOLEY, Jack 16 0 ATKINS, Eric 20 20 GRANT, Jerian 20 21 GRANT, Jerian 20 22 GRANT, Jerian 20 24 GRANT, Jerian 20 25 GRANT, Jerian 20 26 Contex Data 20 27 GANT, Jerian 20 28 GRANT, Jerian 20 29 GRANT, Jerian 20 20 BIEDSCHEID, Cameron 20 2	re Gal oklyn, N Total FG-FGA 4-11 2-6 3 8-20 3 1-5 3 -1-5 3 -1-5 2-3 0-1 0-0 2-5 2-3 24-63 modeline 1-5 7-12 5-10 2-4 3 -1-5 2-4 3 -15 2-4 3 -10 2-5 2-4 3 -15 2-4 3 -15 2-5 2-5 2-5 2-5 2-5 2-5 2-4 3 -15 2-5 2-5 2-5 2-5 2-5 2-5 2-5 2-	J.Y. (Ba 3-Ptr FG-FGA 0-0 0-1 0-2 0-4 1-2 0-1 0-0 3-14 -3-2 40.1 90.6 3-Ptr FG-FGA 1-4 0-1 3-4 1-1 1-2 0-1	FT-FTA 4-7 3-3 5-6 0-0 2-2 0-0 3-4 17-22 5-8 Gar FT-FTA 2-4 5-8 3-4 2-4 5-8 3-4 2-4 2-4 5-8 2-4 2-4 2-4 2-4 2-4 2-4 2-4 2-4 2-4 2-4 2-4 2-2	Rebound Off Def 2 3 7 3 2 6 0 2 0 4 0 1 0 2 0 0 2 0 4 0 1 0 0 0 0 0 3 0 0 0 3 0 16 21 ne: 24-65 0 0 0 6 5 8 0 1 1 5 0 0 1 1	ads FI Tot PI 5 4 10 3 2 2 0 1 2 2 0 1 2 2 0 1 2 2 3 38.1% 2 77.3% dds 1 2 7 dds 1 2 6 0 2 0 2 13 3 1 2 6 2 0 2 1 0 2 77.3%	 TP TP T2 T2 T2 T12 T2 T12 T2 T2 T2 T2 T2 T2 T2 T2 T3 T4 T6 T9 T6 	A 3 1 4 3 2 0 0 0 0 0 0 0 0 0 0 0 0 0 0 0 0 0 0	TO 1 2 1 2 1 1 2 2 1 1 1 0 0 0 0 9 9 7 1 1 2 3 0 0 4 0	Bik 5 0 0 0 0 0 0 0 0 0 0 0 0 0 0 0 0 0 0 0	0 18 0 38 0 35 0 35 0 13 0 2 0 11 1 11 5 200 Decedball Reboals 1 Sti Min 0 39 0 38 1 27 3 11 0 12
Largest lead - GSU None, BYU by 29 1st- Offficial Basketball Box Sco BYU vs Notre Dame 11/17/12 7:00 p.m. at Bro BYU 68 • 2-2 ## Player 00 DAVIES, Brandon 12 SHARP, Josh 01 CARLINO, Matt 02 CARLINO, Matt 03 CARUER, Craig 05 AMBROSINO, Agustin 13 ZYLSTRA, Brock 10 CARLINO, Matt 10 CARLINO, Matt 11 ZYLSTRA, Brock 12 GAUVERT, Cory 13 AUSTIN, Nate 42 HARWARD, Ian Team Totals FG % 1st Half: 11-31 35.5% 2r SFG % 1st Half: 2-8 25.0% 2r Notre Dame 78 3-1 ## Player 24 CONNAUGHTON, Pat 14 45 COOLEY, Jack 10 ATKINS, Eric 22 GRANT, Jerian 22 GRANT, Jerian 23 BEDSCHEID, Cameron 11 SHERMAN, Garrick	re Gal Total FG-FGA 4-11 2-6 3-2-6 3-4-9 1-3 0-0 2-5 24-63 4-9 1-3 0-0 2-5 24-63 4-9 1-3 0-0 2-5 24-63 4-9 7-12 5-10 3-2-6 4-9 7-12 5-10 3-2-6 4-9 1-5 7-12 5-10 3-2-6 4-9 1-5 7-12 1-5 1-5 1-5 1-5 1-5 1-5 1-5 1-5	3-Ptr FG-FGA 0-0 0-1 0-2 0-4 1-2 0-1 0-0 0-1 0-2 4 1-2 0-1 0-0 0-0 0-0 0-0 0-0 0-0 0-0 0-0 0-0 0-0 0-1 3-14 1-1 3-Ptr FG-FGAA 1-1 3-4 1-1	FT-FTA 4-7 3-3 5-6 0-0 2-2 0-0 0 0-17-22 17-22 17-22 17-22 17-22 17-22 17-22 17-22 17-22 17-22 17-22 17-22	Rebound Off Def 2 3 7 3 2 6 0 2 0 4 0 1 0 2 0 0 2 0 0 0 2 0 0 0 2 0 0 0 2 0 0 1 0 2 0 0 2 0 0 0 2 0 0 1 0 2 0 0 0 1 0 2 0 0 0 1 0 2 0 0 0 1 0 2 0 0 0 0 2 0 0 0 1 6 2 1 0 7 3 0 0 1 0 2 0 0 0 0 0 0 0 0 0 0 0 0 0 0	Indicate PI Tot PI 5 4 10 3 2 2 4 2 2 2 0 1 2 2 37 22 33 38.1.9 2 77.3% ods 1 13 3 13 2 13 2 14 2 15 2 10 2 12 2	 TP TP T2 T2 T2 T12 T2 T12 T2 T2 T2 T2 T2 T2 T2 T2 T3 T4 T6 T9 T6 	A 3 1 4 3 2 0 0 0 0 0 0 1 6 1 6 4 1 2 1 5	TO 1 2 1 2 1 2 1 1 2 0 0 2 1 1 1 0 0 0 9 9 7 1 2 3 0 4	BIK 5 0 0 0 0 0 0 0 0 0 0 0 0 0 0 0 0 0 0 0	0 18 0 38 2 40- 2 30 0 35 0 13 0 2 0 11 1 11 5 200 Deebballs rebounds 1 Deebballs 1 0 38 0 38 1 37 1 1 1 1 1 1 1 1 1 1 1 1 1
Argest lead - GSU None, BYU by 29 1st- Official Basketball Box Sco BYU vs Notre Dame 11/17/12 7:00 p.m. at Bro BYU 68 • 2-2 ## Player 00 DAVIES, Brandon 12 SHARP, Josh 13 ZYLSTRA, Brock 02 CUSICK, Craig 03 HAWS, Tyler 04 CARLINO, Matt 13 ZYLSTRA, Brock 02 CUSICK, Craig 03 AUSTIN, Nate 42 HARWARD, Ian Team Totals FG % 1st Half: 11-31 35.5% 2r FG % 1st Half: 8-12 66.7% 2r Notre Dame 78 • 3-1 ## Player 24 CONNAUGHTON, Pat 45 COOLEY, Jack 04 ATKINS, Eric 14 MARTIN, Scott 22 GRANT, Jerian 23 GAVICY, Jack 14 BIEDSCHEID, Cameron 11 SHERMAN, Garrick 21 GART, Jerian 22 GRANT, Garrick 23 GANCK, Garrick 24 RANT, Jerian	re Gal oklyn, N Total FG-FGA 4-11 2-6 3-8-20 3-1-5 2-3 0-1 0-0 2-5 2-3 2-4 0-1 0-0 2-5 2-3 1-5 7-12 3-7	3-Ptr FG-FGA 0-0 0-1 0-2 0-4 1-2 0-1 0-0 0-1 0-2 4 1-2 0-0 0-0 0-0 0-0 0-0 0-0 3-144 1-32 40.4 3-4 1-1 0-1 0-1 0-1 0-1	FT-FTA 4-7 3-3 5-6 0-0 2-2 0-0 0-0 3-4 17-22 5% 6% 6% 6% 6 2-4 5-8 3-4 FT-FTA 5-8 3-4 6-6 2-2 0-0	Rebound Off Def 2 3 7 3 2 6 0 2 0 4 0 1 0 2 0 0 0 0 0 0 0 0 0 0 0 0 0 0 0 0 0 0 0 0 0 0 0 0 0 0 0 0 0 0 0 6 5 8 0 1 0 2 0 0 0 1	India Pf Tot Pf 5 2 10 2 2 0 1 2 2 0 1 2 2 0 3 32.14% 2 27.3% dds 1 2 27.3% dds 1 1 2 1 2 1 2 1 2 1 2 2 7 3 3 3 3 4 3 3 3 1 2 2 7 2 2	 TP TP T2 T2 T2 T3 T4 T7 T68 T68 T68 T9 166 T9 68 T4 T68 T68 T68 T68 T68 T68 T68 T7 T68 T79 T69 T69 T69 T69 T68 T79 T79<td>A 3 1 4 3 3 2 0 0 0 0 0 0 0 0 0 0 1 6 1 6</td><td>TO 1 2 1 2 2 1 2 0 0 2 1 1 0 0 0 0 9 9 7 1 2 0 0 0 0 0 0 0 0 0 0 0 0 0 0 0 0 0 0</td><td>Bik 5 0 0 0 0 0 0 0 0 0 0 0 0 0 0 0 0 0 0 0</td><td>0 18 0 38 2 40- 2 30 0 35 0 13 0 2 0 11 1 11 5 200 Deadball Rebuals 1 Deadball 1</td>	A 3 1 4 3 3 2 0 0 0 0 0 0 0 0 0 0 1 6 1 6	TO 1 2 1 2 2 1 2 0 0 2 1 1 0 0 0 0 9 9 7 1 2 0 0 0 0 0 0 0 0 0 0 0 0 0 0 0 0 0 0	Bik 5 0 0 0 0 0 0 0 0 0 0 0 0 0 0 0 0 0 0 0	0 18 0 38 2 40- 2 30 0 35 0 13 0 2 0 11 1 11 5 200 Deadball Rebuals 1 Deadball 1
Largest lead - GSU None, BYU by 29 1st- Official Basketball Box Sco BYU vs Notre Dame 11/17/12 7:00 p.m. at Bro BYU 68 • 2-2 ## Player 00 DAVIES, Brandon 12 SHARP, Josh 13 24 AMKS, Tyler 05 CARLINO, Matt 05 25 26/LVERT, Coraj 26/LVERT, Cory 23 AUSTIN, Nate 42 HARWARD, Ian Team Totals FG % 1st Half: 11-31 75.50% 7F % 1st Half: 8-12 76 % 1st Half: 8-2 71 8 COOLEY, Jack 45 COOLEY, Jack 14 MARTIN, Scott 27 27 14 15 20 21 22 33 34	re Gal oklyn, N Total FG-FGA 4-11 2-6 3 8-20 1-5 2-3 0-1 0-0 2-5 2-3 24-63 modeline 1-5 7-12 3 5-10 2-4 3 5-10 2-5 2-3 2-4 3 5-20 3 2-4 3 5-20 3 5-20 5-20 5-20 5-20 5-20 5-20 5-20 5	3-Ptr FG-FGA 0-0 0-1 0-2 0-4 1-2 0-1 0-0 3-14 1-32 1-32 10 3-14 1-32 10 3-14 1-32 10 3-14 1-1 10 3-14 1-1 0-1 0-1 0-1 0-1 0-1 0-1 0-1 0-1 0-1 0-1 0-1 0-1 0-1 0-1 0-1 0-1 0-1 0-1	FT-FTA 4-7 3-3 5-6 0-0 2-2 0-0 0-0 3-3 17-22 5% 6 7% 6 2-4 5-8 3-4 17-22 5% 6 2-2-4 5-8 3-4 4-4 4-4 4-6 2-2 0-0 22-2-28	Rebound Off Def 2 3 7 3 2 6 0 2 0 4 0 1 0 2 0 0 0 0 0 0 0 0 0 0 0 0 0 0 0 0 0 0 0 6 5 8 0 1 1 5 0 0 0 1 0 2 1 0 0 1 0 2 1 4 7 27	India Indini India India <t< td=""><td> TP TP T2 T2 T2 T3 T4 T7 68 T8 </td><td>A 3 1 4 3 2 0 0 0 0 0 0 0 0 0 0 0 0 0 0 0 0 0 0</td><td>TO 1 2 1 2 1 1 2 2 1 1 1 0 0 0 0 9 9 7 1 1 2 3 0 0 4 0</td><td>BIK 5 0 0 0 0 0 0 0 0 0 0 0 0 0 0 0 0 0 0 0</td><td>0 18 0 38 0 35 0 35 0 2 0 13 0 2 0 13 0 2 0 11 1 11 5 200 Desoball Rebounds 1 Desoball 1 0 39 0 39 0 39 0 35 1 1 1 1 1 1 1 1 1 1 1 1 1</td></t<>	 TP TP T2 T2 T2 T3 T4 T7 68 T8 	A 3 1 4 3 2 0 0 0 0 0 0 0 0 0 0 0 0 0 0 0 0 0 0	TO 1 2 1 2 1 1 2 2 1 1 1 0 0 0 0 9 9 7 1 1 2 3 0 0 4 0	BIK 5 0 0 0 0 0 0 0 0 0 0 0 0 0 0 0 0 0 0 0	0 18 0 38 0 35 0 35 0 2 0 13 0 2 0 13 0 2 0 11 1 11 5 200 Desoball Rebounds 1 Desoball 1 0 39 0 39 0 39 0 35 1 1 1 1 1 1 1 1 1 1 1 1 1
Largest lead - GSU None, BYU by 29 1st- Official Basketball Box Sco BYU vs Notre Dame 11/17/12 7:00 p.m. at Bro BYU 68 • 2-2 ## Player 00 DAVIES, Brandon 12 SHARP, Josh 01 AdWS, Tyler 02 AVIES, Brandon 12 SHARP, Josh 10 CARLINO, Matt 02 CUSICK, Craig 05 AMBROSINO, Agustin 12 CALVERT, Cory 13 AVISTIN, Nate 42 HARWARD, Ian Team Totals FG % 1st Half: 11-31 35.5% 2r FT % 1st Half: 2-8 25.0% 2r FT % 1st Half: 8-12 66.7% 2r Notre Dame 78 - 3-1 ## Player 24 CONNAUGHTON, Pat 1 45 COOLEY, Jack 00 ATKINS, Eric 01 BIEDSCHELD, Cameron 02 BIEDSCHELD, Camerick 12 MARNAN, Garrick Team Totals FG % 1st Half: 11-26 42.3% 2r	re Gal oklyn, N Total FG-FGA 4-11 	J.Y. (Ba 3-Ptr FG-FGA 0-0 0-1 0-2 0-4 1-2 0-0 0-0 3-14 3-22 40.0 3-14 3-24 1-32 0-1 3-9tr FG-FGA 0-1 3-4t 1-1 1-2 0-1 3-0 6-13 4-1-1 1-2 0-1 0-2 6-13	FT-FTA 4-7 3-3 5-6 0-0 2-2 0-0 0-0 0-0 0-0 0-0 0-0 0-0 0-0 0-0 0-0 0-0 0-0 3-4 17-22 5-8 3-4 4-6 2-2 0-0 22-228 % Gar	Rebound Off Def 2 3 7 3 2 6 0 2 0 4 0 1 0 2 0 0 2 0 0 0 0 0 0 0 16 21 0 16 0 16 0 16 0 16 0 16 0 16 0 16 0 16 0 16 0 16 0 11 5 8 0 1 1 5 0 0 1 1 0 1 1 4 7 27 ne: 25-48	Index PI Tot PI 5 4 3 2 2 2 3 2 1 2 2 0 3 37 2 2 37 22 2 77.3% Hds 6 1 2 2 77.3% Hds 7 1 2 2 7 3 1 2 2 3 1 2 2 3 1 2 2 5 34 14 5 3 52.1%	 TP T	A 3 1 4 3 3 2 0 0 0 0 0 0 0 0 0 0 1 6 1 6	TO 1 2 1 2 2 1 2 0 0 2 1 1 0 0 0 0 9 9 7 1 2 0 0 0 0 0 0 0 0 0 0 0 0 0 0 0 0 0 0	BIK 5 0 0 0 0 0 0 0 0 0 0 0 0 0 0 0 0 0 0 0	0 18 0 38 2 40- 2 30 0 35 0 13 0 2 0 11 1 11 5 200 Deadball Rebuals 1 Deadball 1
Argest lead - GSU None, BYU by 29 1st- Official Basketball Box Sco BYU vs Notre Dame 11/17/12 7:00 p.m. at Bro BYU 68 • 2-2 ## Player 00 DAVIES, Brandon 12 SHARP, Josh 13 20 CARLINO, Matt 20 21 AWBROSINO, Agustin 20 21 CAUERT, Cory 23 AUSTIN, Nate 42 HARWARD, Ian Team Totals FG % Ist Half: 11-31 75.50% 2r FW Notre Dame 78 • 3-1 ## Player 24 CONLAUGHTON, Pat 45 COOLEY, Jack 0 ATKINS, Eric 14 MARTIN, Scott 22 GRANT, Jerian Totals FG % Ist Half: 11-26 42 MARTIN, Scott	re Gal oklyn, N Total FG-FGA 4-11 2-6 3-8-20 1-5 4-9 1-3 0-1 2-5 2-3 2-4-9 1-3 0-1 0-0 2-5 2-3 24-63 d half: 13 d half: 13 2-5 2-3 2-5 2-3 2-5 2-3 2-4 3 2-5 2-3 2-5 2-3 2-5 2-3 2-5 2-3 2-5 2-3 2-4 3 2-5 2-3 2-5 2-3 2-5 2-3 2-5 2-3 2-5 2-3 2-5 2-3 2-5 2-3 2-5 2-3 2-5 2-3 2-5 2-3 2-5 2-3 2-5 2-3 2-5 2-3 2-5 2-3 2-5 2-3 2-5 2-3 2-4 3 2-5 2-3 2-5 2-3 2-5 2-3 2-5 2-3 2-5 2-3 2-5 2-3 2-5 2-3 2-5 2-3 2-5 2-3 2-5 2-3 2-5 2-3 2-5 2-3 2-5 2-5 2-5 2-5 2-5 2-5 2-5 2-5	J.Y. (Ba 3-Ptr FG-FGA 0-0 0-1 0-2 0-4 1-2 0-1 0-0 3-14 1-32 100 0-0 3-14 1-32 100 3-14 1-32 100 3-14 1-10 90.0 3-9tr FG-FGA 3-4 1-12 0-1 0-1 0-2 3-4 1-12 0-1 0-2 6-13. -26 6-13.	FT-FTA 4-7 3-3 5-6 0-0 2-2 0-0 0-0 0-0 17-22 5% 6% 6% 6% 6% 64 2-2 0-0 2-2 3% 64 2-2 0-0 2-2 0-0 2-2-28 3% 6% 2-2-28 3% 6% 2-2-28 3% 6% 6% 6% 6% 6% 6% 6% 6% 6% 6% 6% 6% 6% 6% 6% 6% 6% 6% 6%	Rebound Off Def 2 3 7 3 2 6 0 2 0 4 0 1 0 2 0 0 0 0 0 0 0 0 0 0 0 0 0 0 0 0 0 0 0 6 5 8 0 1 1 5 0 0 0 1 0 2 1 0 0 1 0 2 1 4 7 27	India Indini India India <t< td=""><td> TP TP T2 T2 T2 T3 T4 T7 C68 T68 T9 C68 T9 C68 T9 C7 C7 C88 C7 C88 C7 C88 C7 C7 C7 C7 C12 C12</td><td>A 3 1 4 3 3 2 0 0 0 0 0 0 0 0 0 0 1 6 1 6</td><td>TO 1 2 1 2 2 1 2 0 0 2 1 1 0 0 0 0 9 9 7 1 2 0 0 0 0 0 0 0 0 0 0 0 0 0 0 0 0 0 0</td><td>BIK 5 0 0 0 0 0 0 0 0 0 0 0 0 0 0 0 0 0 0 0</td><td>0 18 0 38 2 40- 2 30 0 13 0 2 0 0 11 1 11 5 200 Deadball Rebonds 1 5 4 200 Deadball</td></t<>	 TP TP T2 T2 T2 T3 T4 T7 C68 T68 T9 C68 T9 C68 T9 C7 C7 C88 C7 C88 C7 C88 C7 C7 C7 C7 C12 C12	A 3 1 4 3 3 2 0 0 0 0 0 0 0 0 0 0 1 6 1 6	TO 1 2 1 2 2 1 2 0 0 2 1 1 0 0 0 0 9 9 7 1 2 0 0 0 0 0 0 0 0 0 0 0 0 0 0 0 0 0 0	BIK 5 0 0 0 0 0 0 0 0 0 0 0 0 0 0 0 0 0 0 0	0 18 0 38 2 40- 2 30 0 13 0 2 0 0 11 1 11 5 200 Deadball Rebonds 1 5 4 200 Deadball
Argest lead - GSU None, BYU by 29 1st- Official Basketball Box Sco BYU vs Notre Dame 11/17/12 7:00 p.m. at Bro BYU 68 • 2-2 ## Player 00 00 DAVIES, Brandon 12 SHARP, Josh 13 20 02 03 AWS, Tyler 02 03 20 04 20 05 37LSTRA, Brock 02 02 03 20 21 21 34WSR, Tyler 02 02 21 21 21 21 22 34USTIN, Nate 32 34USTIN, Nate 34 35.5% 27 76 36 376 376 37	re Gal oklyn, N Total FG-FGA 4-11 	J.Y. (Ba 3-Ptr FG-FGA 0-0 0-1 0-2 0-4 1-2 0-1 0-0 3-14 1-32 100 0-0 3-14 1-32 100 3-14 1-32 100 3-14 1-10 90.0 3-9tr FG-FGA 3-4 1-12 0-1 0-1 0-2 3-4 1-12 0-1 0-2 6-13. -26 6-13.	FT-FTA 4-7 3-3 5-6 0-0 2-2 0-0 0-0 0-0 17-22 5% 6% 6% 6% 6% 64 2-2 0-0 2-2 3% 64 2-2 0-0 2-2 0-0 2-2-28 3% 6% 2-2-28 3% 6% 2-2-28 3% 6% 6% 6% 6% 6% 6% 6% 6% 6% 6% 6% 6% 6% 6% 6% 6% 6% 6% 6%	Reboun Off Def 2 3 7 3 2 6 2 0 <t< td=""><td>India India Indini India India <t< td=""><td> TP TP T2 T2 T2 T3 T4 T7 C68 T68 T9 C68 T9 C68 T9 C7 C7 C88 C7 C88 C7 C88 C7 C7 C7 C7 C12 C12</td><td>A 3 1 4 3 3 2 0 0 0 0 0 0 0 0 0 0 1 6 1 6</td><td>TO 1 2 1 2 2 1 2 0 0 2 1 1 0 0 0 0 9 9 7 1 2 0 0 0 0 0 0 0 0 0 0 0 0 0 0 0 0 0 0</td><td>BIK 5 0 0 0 0 0 0 0 0 0 0 0 0 0 0 0 0 0 0 0</td><td>0 18 0 38 0 35 0 35 0 13 0 2 0 13 0 2 0 11 1 11 5 200 Deebdall Rebounds 1 Deebdall 8 4 200 Deebdall 8 4 200 Deebdall</td></t<></td></t<>	India Indini India India <t< td=""><td> TP TP T2 T2 T2 T3 T4 T7 C68 T68 T9 C68 T9 C68 T9 C7 C7 C88 C7 C88 C7 C88 C7 C7 C7 C7 C12 C12</td><td>A 3 1 4 3 3 2 0 0 0 0 0 0 0 0 0 0 1 6 1 6</td><td>TO 1 2 1 2 2 1 2 0 0 2 1 1 0 0 0 0 9 9 7 1 2 0 0 0 0 0 0 0 0 0 0 0 0 0 0 0 0 0 0</td><td>BIK 5 0 0 0 0 0 0 0 0 0 0 0 0 0 0 0 0 0 0 0</td><td>0 18 0 38 0 35 0 35 0 13 0 2 0 13 0 2 0 11 1 11 5 200 Deebdall Rebounds 1 Deebdall 8 4 200 Deebdall 8 4 200 Deebdall</td></t<>	 TP TP T2 T2 T2 T3 T4 T7 C68 T68 T9 C68 T9 C68 T9 C7 C7 C88 C7 C88 C7 C88 C7 C7 C7 C7 C12 C12	A 3 1 4 3 3 2 0 0 0 0 0 0 0 0 0 0 1 6 1 6	TO 1 2 1 2 2 1 2 0 0 2 1 1 0 0 0 0 9 9 7 1 2 0 0 0 0 0 0 0 0 0 0 0 0 0 0 0 0 0 0	BIK 5 0 0 0 0 0 0 0 0 0 0 0 0 0 0 0 0 0 0 0	0 18 0 38 0 35 0 35 0 13 0 2 0 13 0 2 0 11 1 11 5 200 Deebdall Rebounds 1 Deebdall 8 4 200 Deebdall 8 4 200 Deebdall
Argest lead - GSU None, BYU by 29 1st- Official Basketball Box Sco BYU vs Notre Dame 11/17/12 7:00 p.m. at Bro BYU 68 • 2-2 ## Player 00 DAVIES, Brandon 12 SHARP, Josh 13 24 74, Strandon 20 212 SHARP, Josh 10 213 21400, Matt 22 23 24 14, ARWARD, Jan Team Totals F6 % 1st Half: 11-31 75, Stol 76 % 1st Half: 8-12 25, COOLEY, Jack 45 CONLEY, Jack 45 22 34 34 35 26 27 14 45 200, LEY, Jack 14 45 200, LEY, Jack 214 217, Jarian	re Gal oklyn, N Total FG-FGA 4-11 2-6 3 8-20 1-5 2-3 0-1 0-0 2-5 2-3 24-63 d half: 11 d half: 11 FG-FGA 7-12 3 5-10 2-4 3 6-9 2-5 2-5 2-5 2-5 2-5 2-5 2-5 2-5	J.Y. (Ba 3-Ptr FG-FGA 0-0 0-1 0-2 0-4 1-2 0-1 0-0 3-14 1-32 100 0-0 3-14 1-32 100 3-14 1-32 100 3-14 1-10 90.0 3-9tr FG-FGA 3-4 1-12 0-1 0-1 0-2 3-4 1-12 0-1 0-2 6-13. -26 6-13.	FT-FTA 4-7 3-3 5-6 0-0 2-2 0-0 0-0 0-0 17-22 5% 6% 6% 6% 6% 64 2-2 0-0 2-2 3% 64 2-2 0-0 2-2 0-0 2-2-28 3% 6% 2-2-28 3% 6% 2-2-28 3% 6% 6% 6% 6% 6% 6% 6% 6% 6% 6% 6% 6% 6% 6% 6% 6% 6% 6% 6%	Reboun Off Def 2 3 7 3 2 6 2 0 <t< td=""><td>India India Indini India India <t< td=""><td> TP TP T2 T2 T2 T3 T4 T7 C68 T68 T9 C68 T9 C68 T9 C7 C7 C88 C7 C88 C7 C88 C7 C7 C7 C7 C12 C12</td><td>A 3 1 4 3 3 2 0 0 0 0 0 0 0 0 0 0 1 6 1 6</td><td>TO 1 2 1 2 2 1 2 0 0 2 1 1 0 0 0 0 9 9 7 1 2 0 0 0 0 0 0 0 0 0 0 0 0 0 0 0 0 0 0</td><td>BIK 5 0 0 0 0 0 0 0 0 0 0 0 0 0 0 0 0 0 0 0</td><td>0 18 0 38 0 35 0 35 0 13 0 2 0 13 0 2 0 11 1 11 5 200 Deebdall Rebounds 1 Deebdall 8 4 200 Deebdall 8 4 200 Deebdall</td></t<></td></t<>	India Indini India India <t< td=""><td> TP TP T2 T2 T2 T3 T4 T7 C68 T68 T9 C68 T9 C68 T9 C7 C7 C88 C7 C88 C7 C88 C7 C7 C7 C7 C12 C12</td><td>A 3 1 4 3 3 2 0 0 0 0 0 0 0 0 0 0 1 6 1 6</td><td>TO 1 2 1 2 2 1 2 0 0 2 1 1 0 0 0 0 9 9 7 1 2 0 0 0 0 0 0 0 0 0 0 0 0 0 0 0 0 0 0</td><td>BIK 5 0 0 0 0 0 0 0 0 0 0 0 0 0 0 0 0 0 0 0</td><td>0 18 0 38 0 35 0 35 0 13 0 2 0 13 0 2 0 11 1 11 5 200 Deebdall Rebounds 1 Deebdall 8 4 200 Deebdall 8 4 200 Deebdall</td></t<>	 TP TP T2 T2 T2 T3 T4 T7 C68 T68 T9 C68 T9 C68 T9 C7 C7 C88 C7 C88 C7 C88 C7 C7 C7 C7 C12 C12	A 3 1 4 3 3 2 0 0 0 0 0 0 0 0 0 0 1 6 1 6	TO 1 2 1 2 2 1 2 0 0 2 1 1 0 0 0 0 9 9 7 1 2 0 0 0 0 0 0 0 0 0 0 0 0 0 0 0 0 0 0	BIK 5 0 0 0 0 0 0 0 0 0 0 0 0 0 0 0 0 0 0 0	0 18 0 38 0 35 0 35 0 13 0 2 0 13 0 2 0 11 1 11 5 200 Deebdall Rebounds 1 Deebdall 8 4 200 Deebdall 8 4 200 Deebdall
Argest lead - GSU None, BYU by 29 1st- Official Basketball Box Sco BYU vs Notre Dame 11/17/12 7:00 p.m. at Bro BYU 68 • 2-2 ## Player 00 00 DAVIES, Brandon 12 SHARP, Josh 13 24 25 26 213 27LSTRA, Brock 20 20 213 214 24 AMBROSINO, Agustin 26 213 CALVERT, Cory 23 AUSTIN, Nate 42 HARWARD, Ian Team Totals F6% ist Half: 11-31 75.0% 2r Notre Dame 78 e 3-1 ## Player 24 CONLEY, Jack 0 31 25 26 27 27 28	re Gal oklyn, N Total FG-FGA 4-11 2-6 3 8-20 1-5 2-3 0-1 0-0 2-5 2-3 24-63 d half: 11 d half: 11 FG-FGA 7-12 3 5-10 2-4 3 6-9 2-5 2-5 2-5 2-5 2-5 2-5 2-5 2-5	J.Y. (Ba 3-Ptr FG-FGA 0-0 0-1 0-2 0-4 1-2 0-1 0-0 3-14 1-32 100 0-0 3-14 1-32 100 3-14 1-32 100 3-14 1-10 90.0 3-9tr FG-FGA 3-4 1-12 0-1 0-1 0-2 3-4 1-12 0-1 0-2 6-13. -26 6-13.	FT-FTA 4-7 3-3 5-6 0-0 2-2 0-0 0-0 0-0 17-22 3% Gar 7% Gar 6-6 2-2 0-0 2-2-28 3% Gar 2-2-28 3% 6-6 2-2 0-0	Reboun Off Def 2 3 7 3 2 6 2 0 <t< td=""><td>India India Indini India India <t< td=""><td> TP TP T2 T2 T2 T3 T4 T7 C68 T68 T9 C68 T9 C68 T9 C7 C7 C88 C7 C88 C7 C88 C7 C7 C7 C7 C12 C12</td><td>A 3 1 4 3 3 2 0 0 0 0 0 0 0 0 0 0 1 6 1 6</td><td>TO 1 2 1 2 2 1 2 0 0 2 1 1 0 0 0 0 9 9 7 1 2 0 0 0 0 0 0 0 0 0 0 0 0 0 0 0 0 0 0</td><td>BIK 5 0 0 0 0 0 0 0 0 0 0 0 0 0 0 0 0 0 0 0</td><td>0 18 0 38 0 35 0 35 0 13 0 2 0 13 0 2 0 11 1 11 5 200 Deebdall Rebounds 1 Deebdall 8 4 200 Deebdall 8 4 200 Deebdall</td></t<></td></t<>	India Indini India India <t< td=""><td> TP TP T2 T2 T2 T3 T4 T7 C68 T68 T9 C68 T9 C68 T9 C7 C7 C88 C7 C88 C7 C88 C7 C7 C7 C7 C12 C12</td><td>A 3 1 4 3 3 2 0 0 0 0 0 0 0 0 0 0 1 6 1 6</td><td>TO 1 2 1 2 2 1 2 0 0 2 1 1 0 0 0 0 9 9 7 1 2 0 0 0 0 0 0 0 0 0 0 0 0 0 0 0 0 0 0</td><td>BIK 5 0 0 0 0 0 0 0 0 0 0 0 0 0 0 0 0 0 0 0</td><td>0 18 0 38 0 35 0 35 0 13 0 2 0 13 0 2 0 11 1 11 5 200 Deebdall Rebounds 1 Deebdall 8 4 200 Deebdall 8 4 200 Deebdall</td></t<>	 TP TP T2 T2 T2 T3 T4 T7 C68 T68 T9 C68 T9 C68 T9 C7 C7 C88 C7 C88 C7 C88 C7 C7 C7 C7 C12 C12	A 3 1 4 3 3 2 0 0 0 0 0 0 0 0 0 0 1 6 1 6	TO 1 2 1 2 2 1 2 0 0 2 1 1 0 0 0 0 9 9 7 1 2 0 0 0 0 0 0 0 0 0 0 0 0 0 0 0 0 0 0	BIK 5 0 0 0 0 0 0 0 0 0 0 0 0 0 0 0 0 0 0 0	0 18 0 38 0 35 0 35 0 13 0 2 0 13 0 2 0 11 1 11 5 200 Deebdall Rebounds 1 Deebdall 8 4 200 Deebdall 8 4 200 Deebdall
Largest lead - GSU None, BYU by 29 1st- Offficial Basketball Box Sco BYU vs Notre Dame 11/17/12 7:00 p.m. at Bro BYU 68 ◆ 2-2 ## Player 00 DAVIES, Brandon 112 SHARP, Josh 113 SHARP, Josh 112 SHARP, Josh 113 CARLINO, Matt 113 ZYLSTRA, Brock 12 GARLINO, Matt 12 CUSICK, Craig 13 ZYLSTRA, Brock 14 ZARVARD, Ian Team Totals FG % 1st Half: 113 Start, Start 24 CONNAUGHTON, Pat 44 SCOOLEY, Jack 104 MARTIN, Scott 125 G% 1st Half: 126 GRANT, Jerian 127 STREMAN, Garrick 128 TEBMAN, Garrick Team Totals FG % 1st Half: 113 HERMAN, Garrick Team Totals FG % 1st Half: 1296 % 1st Half: 136 % 1st Half: 145 COOLEY, Jack 101 BIEDSCHEID, Cameron 113 HERMAN, Garrick Team <t< td=""><td>re Gal oklyn, N Total FG-FGA F 4-11 0-1 0-0 2-5 2-3 24-63 0-1 0-0 2-5 2-3 24-63 1-5 2-4 1-5 2-4 1-5 2-4 1-5 2-4 1-5 2-4 1-5 2-4 1-5 2-4 1-5 2-4 1-5 2-4 1-5 2-4 1-5 2-3 2-4 1-5 2-4 1-5 2-3 2-4 1-5 2-4 1-5 2-3 2-4 1-5 2-4 1-5 2-3 2-4 1-5 2-3 2-4 1-5 2-3 2-4 1-5 2-3 2-4 1-5 2-3 2-4 1-5 2-3 2-4 1-5 2-3 2-4 1-5 2-3 2-4 1-5 2-3 2-4 1-5 2-3 2-4 1-5 2-3 2-4 1-5 2-3 2-4 1-5 2-3 2-4 1-5 2-3 2-4 1-5 2-5 2-3 2-4 1-5 2-3 2-4 1-5 2-7 2-7 2-7 2-7 2-7 2-7 2-7 2-7</td><td>J.Y. (Ba 3-Ptr FG-FGA 0-0 0-1 0-2 0-4 1-2 0-0 0-0 3-14 3-22 40.0 3-14 3-24 1-2 0-0 3-14 3-24 1-2 0-1 3-24 1-14 1-12 0-1 0-1 3-24 0-1 3-44 1-12 0-1 0-2 6-13 4-2 6-13 -1-18 77.4</td><td>FT-FTA 4-7 3-3 5-6 0-0 2-2 0-0 0-0 0-0 17-22 3% Gar 7% Gar 6-6 2-2 0-0 2-2-28 3% Gar 2-2-28 3% 6-6 2-2 0-0</td><td>Reboun Off Def 2 3 7 3 2 6 0 2 0 4 0 1 0 2 0 0 10 2 0 0 2 0 0 1 0 2 0 0 0 0 0 0 0 0 0 0 0 0 0 0</td><td>Index Pf Tot Pf 5 2 0 2 2 0 3 2 0 1 2 2 0 1 2 2 33 38.19 21.494 2 21.494 3.38.19 21.494 3.38.19 21.405 2 7.307 22 7.334 16 46.293 37.86%</td><td> TP T</td><td>A 3 1 4 3 3 2 0 0 0 0 0 0 0 0 0 0 0 0 0 0 0 0 0</td><td>TO 2 1 2 1 2 1 1 2 0 0 2 1 1 0 0 0 0 0 0 0</td><td>Bik 5 0 0 0 0 0 0 0 0 0 0 0 0 0 0 0 0 0 0 0</td><td>0 18 0 38 0 38 0 35 0 13 0 2 0 13 0 2 0 11 1 11 5 200 Deadball Rebounds 1 5 2 0 1 2 1 1 1 1 1 1 1 1 1 1 1 1 1</td></t<>	re Gal oklyn, N Total FG-FGA F 4-11 0-1 0-0 2-5 2-3 24-63 0-1 0-0 2-5 2-3 24-63 1-5 2-4 1-5 2-4 1-5 2-4 1-5 2-4 1-5 2-4 1-5 2-4 1-5 2-4 1-5 2-4 1-5 2-4 1-5 2-4 1-5 2-3 2-4 1-5 2-4 1-5 2-3 2-4 1-5 2-4 1-5 2-3 2-4 1-5 2-4 1-5 2-3 2-4 1-5 2-3 2-4 1-5 2-3 2-4 1-5 2-3 2-4 1-5 2-3 2-4 1-5 2-3 2-4 1-5 2-3 2-4 1-5 2-3 2-4 1-5 2-3 2-4 1-5 2-3 2-4 1-5 2-3 2-4 1-5 2-3 2-4 1-5 2-3 2-4 1-5 2-3 2-4 1-5 2-5 2-3 2-4 1-5 2-3 2-4 1-5 2-7 2-7 2-7 2-7 2-7 2-7 2-7 2-7	J.Y. (Ba 3-Ptr FG-FGA 0-0 0-1 0-2 0-4 1-2 0-0 0-0 3-14 3-22 40.0 3-14 3-24 1-2 0-0 3-14 3-24 1-2 0-1 3-24 1-14 1-12 0-1 0-1 3-24 0-1 3-44 1-12 0-1 0-2 6-13 4-2 6-13 -1-18 77.4	FT-FTA 4-7 3-3 5-6 0-0 2-2 0-0 0-0 0-0 17-22 3% Gar 7% Gar 6-6 2-2 0-0 2-2-28 3% Gar 2-2-28 3% 6-6 2-2 0-0	Reboun Off Def 2 3 7 3 2 6 0 2 0 4 0 1 0 2 0 0 10 2 0 0 2 0 0 1 0 2 0 0 0 0 0 0 0 0 0 0 0 0 0 0	Index Pf Tot Pf 5 2 0 2 2 0 3 2 0 1 2 2 0 1 2 2 33 38.19 21.494 2 21.494 3.38.19 21.494 3.38.19 21.405 2 7.307 22 7.334 16 46.293 37.86%	 TP T	A 3 1 4 3 3 2 0 0 0 0 0 0 0 0 0 0 0 0 0 0 0 0 0	TO 2 1 2 1 2 1 1 2 0 0 2 1 1 0 0 0 0 0 0 0	Bik 5 0 0 0 0 0 0 0 0 0 0 0 0 0 0 0 0 0 0 0	0 18 0 38 0 38 0 35 0 13 0 2 0 13 0 2 0 11 1 11 5 200 Deadball Rebounds 1 5 2 0 1 2 1 1 1 1 1 1 1 1 1 1 1 1 1
Largest lead - GSU None, BYU by 29 1st- Official Basketball Box Sco BYU vs Notre Dame 11/17/12 7:00 p.m. at Bro BYU 68 • 2-2 ## Player 00 DAVIES, Brandon 12 SHARP, Josh 13 HWS, Tyler 02 CUSICK, Craig 03 CAUERT, Cory 23 CAUERT, Cory 23 CAUERT, Cory 23 CAUERT, Cory 23 AUSTIN, Nate 42 HARWARD, Ian Team Totals FG % 1st Half: 11-31<35.5% 2r	re Gal oklyn, N Total FG-FGA 4-11 2-6 3-8-20 3-1-5 2-3 0-1 0-0 2-5 2-3 24-63 0-1 0-0 2-5 2-3 24-63 0-1 0-0 2-5 2-3 1-5 7-12 3-510 2-5 2-3 25-48 do half: 12 6-9 2-5 2-3 25-48 do half: 12 1-5 7-12 3-5-10 2-5 2-3 2-5 2-4 2-5 2-3 2-5 2-3 2-5 2-3 2-5 2-3 2-5 2-3 2-5 2-3 2-5 2-3 2-5 2-3 2-5 2-3 2-5 2-3 2-5 2-3 2-5 2-3 2-5 2-3 2-5 2-3 2-5 2-4 2-5 2-3 2-5 2-4 2-5 2-4 2-5 2-4 2-5 2-4 2-5 2-4 2-5 2-4 2-5 2-4 2-5 2-4 2-5 2-4 2-5 2-4 2-5 2-4 2-5 2-4 2-5 2-4 2-5 2-4 2-5 2-4 2-5 2-4 2-5 2-4 2-5 2-4 2-5 2-4 2-4 2-5 2-4 2-5 2-4 2-5 2-4 2-4 2-5 2-4 2-4 2-5 2-4 2-5 2-4 2-5 2-4 2-5 2-4 2-5 2-4 2-5 2-4 2-5 2-4 2-5 2-4 2-5 2-4 2-5 2-4 2-5 2-4 2-5 2-4 2-5 2-4 2-5 2-4 2-5 2-5 2-5 2-5 2-5 2-5 2-5 2-5	J.Y. (Ba 3-Ptr FG-FGA 0-0 0-1 0-2 4 1-2 0-1 0-0 0-1 0-2 4 1-2 0-0 0-0 0-0 0-0 0-0 0-1 3-32 40.4 1-1 0-2 0-3.1+18 7.4	FT-FTA 4-7 3-3 5-6 0-0 2-2 0-0 0-0 0-0 17-22 3% Gar 7% Gar 6-6 2-2 0-0 2-2-28 3% Gar 2-2-28 3% 6-6 2-2 0-0	Reboun Off Def 2 3 7 3 2 6 2 0 <t< td=""><td>India India <th< td=""><td>TP TP TP TP TP TP TP TP TP TP</td><td>A 311 433 200 00 00 16 16 14 11 50 1 14</td><td>TO 2 1 2 1 2 0 2 1 1 0 0 0 0 9 9 7 1 1 2 3 0 0 0 0 9 9 1 1 2 3 0 0 0 0 0 1 1 1 2 1 1 1 2 1 1 1 2 1 1 1 2 1 1 1 1 2 1</td><td>Bik 5 0 0 0 0 0 0 0 0 0 0 0 0 0 0 0 0 0 0 0</td><td>0 18 0 38 0 38 0 35 0 13 0 2 0 13 0 2 0 11 1 11 5 200 Deadball Rebounds 1 5 2 0 1 2 1 1 1 1 1 1 1 1 1 1 1 1 1</td></th<></td></t<>	India India <th< td=""><td>TP TP TP TP TP TP TP TP TP TP</td><td>A 311 433 200 00 00 16 16 14 11 50 1 14</td><td>TO 2 1 2 1 2 0 2 1 1 0 0 0 0 9 9 7 1 1 2 3 0 0 0 0 9 9 1 1 2 3 0 0 0 0 0 1 1 1 2 1 1 1 2 1 1 1 2 1 1 1 2 1 1 1 1 2 1</td><td>Bik 5 0 0 0 0 0 0 0 0 0 0 0 0 0 0 0 0 0 0 0</td><td>0 18 0 38 0 38 0 35 0 13 0 2 0 13 0 2 0 11 1 11 5 200 Deadball Rebounds 1 5 2 0 1 2 1 1 1 1 1 1 1 1 1 1 1 1 1</td></th<>	TP TP TP TP TP TP TP TP TP TP	A 311 433 200 00 00 16 16 14 11 50 1 14	TO 2 1 2 1 2 0 2 1 1 0 0 0 0 9 9 7 1 1 2 3 0 0 0 0 9 9 1 1 2 3 0 0 0 0 0 1 1 1 2 1 1 1 2 1 1 1 2 1 1 1 2 1 1 1 1 2 1	Bik 5 0 0 0 0 0 0 0 0 0 0 0 0 0 0 0 0 0 0 0	0 18 0 38 0 38 0 35 0 13 0 2 0 13 0 2 0 11 1 11 5 200 Deadball Rebounds 1 5 2 0 1 2 1 1 1 1 1 1 1 1 1 1 1 1 1

Last FG - BYU 2nd-00:36, ND 2nd-03:36. Largest lead - BYU by 7 2nd-14:45, ND by 10 2nd-00:02.

Official Basketball Box Score -- Game Totals -- Final Statistics UTSA vs BYU 11/21/12 7:05 pm at Provo, Utah, Marriott Center

UTSA 62 • 3-2, 0-0 WAC													
		Total	3-Ptr		Ret	ounds							
## Player				FT-FTA		Def Tot		TP	Α	то		Stl	Min
03 Wilkins, Larry	*	2-6	0-0	0-0	0	1 1		4	3	2	0	0	26
11 Hale III, Michael	*	4-8 5-17	2-4	3-4	0	2 2 6 6		13	4	4	0	2	40- 37
12 Hill, Jeromie 22 Burrage, Kannon	*	9-21	0-4	1-2	0	6 6 3 3		12 22	2	1	0	1	37
22 Burrage, Kannon 32 Sims, Jordan	*	2-3	1-2	0-0	0	2 2		22	2	0	0	4	23
00 Price, A.J.		0-0	0-0	0-0	0	1 1		0	0	0	0	0	8
02 Thomas, Hyjii		1-2	0-0	0-1	0	2 2		2	0	1	0	0	11
10 Hines, Jeremy		0-0	0-0	0-0	0	0 0		0	0	0	0	0	0+
20 McGregor, Edrico		1-3	0-0	2-2	1	0 1	5	4	ŏ	1	Õ	ŏ	11
42 Wood, Tyler		0-1	0-1	0-0	0	0 0	0	0	0	1	0	1	7
Team					2	1 3							
Totals		24-61	4-15	10-13	3	18 21	16	62	10	11	0	9	200
FG % 1st Half: 11-28 39.3% 3FG % 1st Half: 1-5 20.0% FT % 1st Half: 5-8 62.5% BYU 81 • 3-2, 0-0 WCC	2nc		-33 39.4 10 30.0 -5 100)% Gar	ne: 2 ne: 1 ne: 1	4-15 26	9.3% 6.7% 5.9%						Deadball ebounds 1
		Total	3-Ptr		Ret	ounds							
## Player				FT-FTA				TP	Α	TO		Stl	Min
00 DAVIES, Brandon	*	7-13	0-0	8-8	3	7 10	3	22	3	6	1	0	26
03 HAWS, Tyler	*	8-16	2-4	2-2	2	4 6		20	3	3	0	0	35
10 CARLINO, Matt 12 SHARP, Josh	*	1-8 4-5	0-2 0-0	0-0	2	0 2 4 6	1	2	3 0	1	0	0	10 30
13 ZYLSTRA, Brock	*	2-5	1-3	0-0	0	5 5	0	5	3	0	0	1	32
01 DELGADO, Raul		1-3	0-0	0-0	0	0 0		2	1	0	0	0	6
02 CUSICK, Craig		3-3	1-1	0-0	0	8 8		7	4	3	0	1	29
05 AMBROSINO, Agustin		2-2	2-2	0-0	1	2 3		6	2	3	0	0	9
20 WINDER, Anson		0-0	0-0	1-2	Ō	0 0	0	1	0	0	Ő	Ő	2
23 CALVERT, Cory		1-3	0-2	0-0	0	1 1	0	2	0	0	0	1	6
33 AUSTIN, Nate		0-0	0-0	2-2	1	1 2	2	2	0	1	0	0	7
42 HARWARD, Ian		2-2	0-0	0-0	1	2 3	2	4	0	0	0	0	8
Team					0	22							
Totals		31-60	6-14	13-14	12	36 48	15	81	19	18	2	4	200
FG % 1st Half: 19-34 55.9% 3FG % 1st Half: 4-8 50.0% FT % 1st Half: 6-6 100.0 Officials: Donald McAllister, Justin Technical fouls: UTSA-None. BYU Attendance: 16475	2nc 2nc 1 Var	l half: 7 Duyne, 1	-6 33.3 -8 87.5	3% Gar		6-14 42	1.7% 2.9% 2.9%						Deadball ebounds 0
Score by periods	1st	2nd To	otal				In	O	ff	2nd	Fa	ast	
	28		52			Points	Paint 22	: T/ 9	0 0	hance	e Br		Bench 6
BYU	48	33 8	31			UTSA BYU	34	1		5 11		2	ь 24
Last FG - UTSA 2nd-00:39, BYU 2nd- Largest lead - UTSA by 2 1st-16:52,	02:30 BYU b). by 23 1st-0	11:54.				S	icore ti ead ch	ed - 4 ange	4 time d - 8 1	es. times	i.	
Official Basketball Box S Montana vs BYU 11/28/12 7:05 pm at Sa Montana 60 • 3-2, 0-0 B	lt L	ake Cit											
		Total	3-Ptr		Ret	ounds							
## Player		FG-FGA	FG-FGA	FT-FTA	Off		PF	TP	А	то	Blk	Stl	Min
02 HENDERSON, Kevin	*	0-2	0-1	0-0	0	0 0	0	0	0	0	0	0	14
20 DESHIELDS, Keron	*	3-8	1-1	5-5	1	2 3		12	2	3	0	0	26
32 JAMAR, Kareem	*	6-11	1-2	4-6	1	8 9		17	2	2	0	0	35
40 WARD, Mathias	*	3-8	0-3	1-2	0	1 1		7	0	3	0	0	19
41 MARTIN, Andy	*	0-2	0-0	6-6	1	2 3		6	0	2	1	0	19
10 GREGORY, Jordan		3-7	2-4	0-0	1	2 3		8	3	1	0	2	32
12 WILEY, Jake		0-1	0-0	0-0	0	2 2		0	0	1	0	0	11
15 EMERSON, Nick		0-0	0-0	0-0	0	0 0	0	0	0	0	0	0	2

			Iotai	3-Ptr		Rec	oun	as							
##	Player		FG-FGA	FG-FGA	FT-FTA	Off	Def	Tot	PF	TP	Α	то	Blk	Stl	Min
02	HENDERSON, Kevin	*	0-2	0-1	0-0	0	0	0	0	0	0	0	0	0	14
20	DESHIELDS, Keron	*	3-8	1-1	5-5	1	2	3	2	12	2	3	0	0	26
32	JAMAR, Kareem	*	6-11	1-2	4-6	1	8	9	1	17	2	2	0	0	35
40	WARD, Mathias	*	3-8	0-3	1-2	0	1	1	5	7	0	3	0	0	19
41	MARTIN, Andy	*	0-2	0-0	6-6	1	2	3	5	6	0	2	1	0	19
10	GREGORY, Jordan		3-7	2-4	0-0	1	2	3	1	8	3	1	0	2	32
12	WILEY, Jake		0-1	0-0	0-0	0	2	2	2	0	0	1	0	0	11
15	EMERSON, Nick		0-0	0-0	0-0	0	0	0	0	0	0	0	0	0	2
24	COLEMAN, Spencer		1-5	1-3	0-2	0	2	2	5	3	1	2	0	1	18
33	WEISNER, Mike		3-5	1-2	0-0	0	2	2	1	7	0	3	1	1	24
	Team					5	0	5							
	Totals		19-49	6-16	16-21	9	21	30	22	60	8	17	2	4	200
3FG	i % 1st Half: 12-25 48.0% i % 1st Half: 4-9 44.4% % 1st Half: 3-4 75.0%	2nc		24 29.2 -7 28.6 -17 76.5	% Gan	ne: 1 ne: 0 ne: 1	5-16	37	.8% .5% .2%						Deadball ebounds 3

BYU 85 • 5-2, 0-0 WCC

ы	0 85 • 5-2, 0-0 WCC														
			Total	3-Ptr		Reb	oun	ds							
##	Player		FG-FGA	FG-FGA	FT-FTA	Off	Def	Tot	PF	TP	Α	то	Blk	Stl	Min
00	DAVIES, Brandon	*	6-13	0-1	9-17	3	7	10	0	21	6	1	2	4	33
02	CUSICK, Craig	*	2-6	2-5	0-0	0	3	3	3	6	2	0	0	3	27
03	HAWS, Tyler	*	6-12	1-4	5-6	0	2	2	0	18	3	3	1	1	31
12	SHARP, Josh	*	6-8	0-0	1-2	5	3	8	3	13	0	1	0	0	25
13	ZYLSTRA, Brock	*	3-6	2-5	0-0	1	4	5	4	8	2	1	0	1	28
01	DELGADO, Raul		2-3	1-2	0-0	0	0	0	2	5	1	0	0	1	10
05	AMBROSINO, Agustin		2-2	2-2	0-0	1	0	1	0	6	0	1	0	0	7
10	CARLINO, Matt		2-4	1-1	1-2	1	1	2	2	6	2	0	0	1	24
20	WINDER, Anson		0-1	0-1	0-0	0	0	0	0	0	0	0	0	0	4
23	CALVERT, Cory		0-0	0-0	0-0	0	0	0	1	0	1	0	0	0	2
33	AUSTIN, Nate		0-0	0-0	0-0	0	0	0	0	0	0	0	0	0	2
42	HARWARD, Ian		1-3	0-0	0-0	1	3	4	2	2	1	0	1	0	7
	Team					0	0	0							
	Totals		30-58	9-21	16-27	12	23	35	17	85	18	7	4	11	200
3FG FT Offic Tech	6 % 1st Half: 6-10 60.0%	2nd 2nd sel,		-11 27.3 -16 62.5 Holmes	% Gan	ne: 3 ne: 9 ne: 1	9-21	42	.7% .9% .3%						Deadball ebounds 6

Score by periods	1st	2nd	Total
Montana	31	29	60
BYU	42	43	85
ast FG - UM 2nd-02:09, BYU 2nd- argest lead - UM None, BYU by 25			

Official Basketball Box Score -- Game Totals -- Final Statistics Cal State Northridge vs BYU 11/24/12 7:05 pm at Provo, Utah, Marriott Center

##	l State Northridge 75														
			Total	3-Ptr		Reb	ound	s							
	Player		FG-FGA		FT-FTA	Off	Def T	ot	PF	TP	А	то	Blk	Stl	Min
	Greene, Josh	*	4-12	3-7	2-2	1	1	2	1	13	2	1	0	0	30
03	Hicks, Stephan	*	7-13	2-2	9-11	3	5	8	3	25	1	1	0	1	33
21	Maxwell, Stephen	*	8-13	0-0	1-2	2	3	5	4	17	3	3	0	1	24
25	Guei, Allan	*	2-4	0-0	0-0	0	3	3	0	4	0	0	0	0	26
35	Hale-Edmerson, Tre	*	0-2	0-1	0-1	2	1	3	2	0	5	2	0	3	26
02	Drew, Landon		2-6	0-1	0-0	0	1	1	4	4	3	2	0	0	14
12	Johnson, Donovan		0-3	0-0	0-0	1	0	1	1	0	0	1	0	0	12
22	Tilford, Morgan		0-0	0-0	0-2	0	4	4	2	0	0	2	0	0	7
30	Williams, Trevone		2-7	0-2	2-2	1	5	6	2	6	1	1	0	0	17
32	Perry, Brandon		2-4	0-0	2-2	1	0	1	4	6	0	0	0	0	11
	Team					2	1	3						-	
	Totals		27-64	5-13	16-22	13	24 3	37	23	75	15	13	0	5	200
3FG FT	i % 1st Half: 13-28 46.4% i % 1st Half: 0-3 0.0% i % 1st Half: 14-18 77.8% U 87 • 4-2, 0-0	2nc		-36 38.9 -10 50.0 2-4 50.0	0% Gan	ne: 2 ne: ! ne: 1	5-13	38.	2% 5% 7%						Deadba eboun 3
	0 07 • 4-2, 0-0		Total	3-Ptr		Rot	ound	c							
##	Player				FT-FTA				PF	ΤР	А	то	Blk	Stl	Min
## 00	DAVIES, Brandon	*	5-10	0-0	2-2	1	7	8	3	12	<u>A</u>	10	<u>ык</u>	50 1	29
00	CUSICK, Craig	*	2-6	1-4	0-0	1	2	3	0	5	2	2	0	1	33
02	HAWS, Tyler	*	9-17	2-4	12-12	3	2	6	2	32	2	2	0	0	33
05	AMBROSINO, Agustin	*	1-2	0-1	0-0	0	1	1	3	2	0	1	0	0	7
13	ZYLSTRA, Brock	*	4-9	2-5	4-5	0	7	7	4	14	5	2	1	2	36
10	CARLINO, Matt		4-9	0-2	0-0	2	0	2	1	8	6	1	0	1	20
10			4-5	0-2	1-2	1	2	3	3	9	1	2	2	0	23
20	SHARP, Josh		0-0	0-0	0-0	0	0	0	0	0	0	0	0	0	23
	WINDER, Anson		1-2	0-0	1-4	2	3	5	1	3	0	0	1	0	8
33	AUSTIN, Nate		0-2	0-0	2-2	1	0	1	2	2	0	1	0	0	4
42	HARWARD, Ian		0-2	0-0	2-2	1	2	3	2	2	0	1	0	0	4
	Team Totals		30-64	5-16	22-27		_	39	19	87	18	12	5	5	200
FT Offic	6 % 1st Half: 1-9 11.1% 7 % 1st Half: 17-19 89.5% cials: Michael Greenstein, Kur nnical fouls: Cal State Northri	2nd rt Wa	l half: ! Iker, Milte	I-7 57.1 5-8 62.5 on Stowe osh. BYU-	5% Gan	ne: 2		81.	.3% .5%						eboun 3
DAV Atte	IES, Brandon. ndance: 20900 riott Center sellout														
DAV Atter Marr	ndance: 20900 riott Center sellout	let	2nd T	atal					In	0		and	E	t	
DAV Atter Marr	ndance: 20900 riott Center sellout re by periods	1st		otal 75			Points		In Paint	01 T/		2nd	Fa e Bri	ast eak	Bench
DAV Atter Marr Sco Cal	ndance: 20900 iott Center sellout re by periods State Northridge	1st 40 46	35	otal 75 37			CSUN		Paint 32	T/ 1	о с 3	hanc 17	e Br	eak 0	16
DAV Atter Marr <u>Sco</u> Cal BYU	ndance: 20900 iott Center sellout re by periods State Northridge	40 46	35 2 41 4	75 87					Paint 32 42 Sc	T/ 11 14	0 C 3 4 ied - 9	2hanc 17 13 9 tim	e Br	eak 0 .6	
DAV: Atten Marr Cal BYU Large Offi BYU 12-	ndance: 20900 iott Center sellout re by periods State Northridge FG - CSUN 2nd-04:01, BYU 2nd	40 46 -00:3 BYU	35 41 5. by 12 2nd e Gar	75 37 •00:20. ne Tota ilton Co			CSUN BYU	stic	Paint 32 42 Sc Le	T/ 11 14	0 C 3 4 ied - 9	2hanc 17 13 9 tim	e Bri 1 es.	eak 0 .6	
DAV: Atter Marr Cal BYU Last Large Offi BYU 12- BYU	ndance: 20900 iott Center sellout re by periods State Northridge FG - CSUN 2nd-04:01, BYU 2nd sst lead - CSUN by 4 1st-12:24, icial Basketball Box S J vs Iowa State 01-12 1 p.m. at Ame: U 62 • 5-3	40 46 -00:3 BYU	35 41 5. by 12 2nd e Gar owa - H Total	75 87 000:20. me Tota ilton Co	oliseum	Reb	csun BYU	stic	Paint 32 42 Sc Le	T/ 1 1 ore ti ad ch	O C 3 4 ied - 9 iange	Chanc 17 13 9 tim d - 4	e Bru 1 es. times	eak 0 .6	16 22
DAV: Atter Marr Sco Cal BYU Last Large Offi BYU 12- BYI 12-	ndance: 20900 iott Center sellout re by periods State Northridge FG - CSUN 2nd-04:01, BYU 2nd est lead - CSUN by 4 1st-12:24, icial Basketball Box S U vs Iowa State •01-12 1 p.m. at Ames U 62 • 5-3 Player	40 46	35 41 5. by 12 2nd e Gar owa - H Total FG-FGA	75 87 00:20. me Tota ilton Co 3-Ptr FG-FGA	ft-fta	Reb Off I	CSUN BYU	stic	Paint 32 42 Sc Le	T/ 11 1- oore ti ad ch	O C 3 4 ied	Chanc 17 13 9 tim d - 4	e Bri 1 es. times	eak 0 6 s. Stl	16 22 Min
DAV: Atten Marr Sco Cal BYU ast arge Dffi 12- BYU 12- BYU 12- BYU	ndance: 20900 ioti Center sellout re by periods State Northridge I Generation of the sellout State Northridge I Generation of the sellout State Northridge I Generation of the sellout State Northridge I I State Northridge I State Northridge I I I I I I I I I I I I I	40 46 00:33 BYU SCORE 5, IO	35 41 5. by 12 2nd e Gai wa - H Total FG-FGA 7-17	75 37 -00:20. me Tota ilton Cc 3-Ptr FG-FGA 0-2	FT-FTA 6-10	Reb Off I 3	csun BYU Statis	stic s ot 6	Paint 32 42 Sc Le	T/ 11 1- sore ti ad ch TP 20	0 C 3 4 ied - 9 anger	17 13 9 tim d - 4	e Bro 1 es. times <u>Blk</u> 1	eak 0 .6 s. Stl 2	16 22 Min 30
OAV: Atten Marr Cal: BYU ast arge Offfi BYU 12- BYU 12- BYU 12- 00 02	ndance: 20900 iott Center sellout re by periods State Northridge FG - CSUN 2nd-04:01, BYU 2nd est lead - CSUN by 4 1st-12:24, icial Basketball Box S J vs Iowa State 01-12 1 p.m. at Amer U 62 • 5-3 Player DAVIES, Brandon CUSICK, Craig	40 46 -00:33 BYU I	35 41 5. by 12 2nd by 12 2	75 37 00:20. me Tota ilton Cc 3-Ptr FG-FGA 0-2 0-1	FT-FTA 6-10 0-0	Reb Off I 3 0	ound:	stic s ot 3	Paint 32 42 Sc Le	T/ 11 14 sore ti ad ch TP 20 0	0 C 3 4 lied - 9 aanged A 3 3	TO 17 13 9 tim d - 4	Blk Blk 0	eak 0 .6 s. Stl 2 1	16 22 Min 30 22
OAV: Atten Marr Cal: BYU .ast I .arge Offfi BYU 12- BYI 12- BYI 12- 00 02 03	ndance: 20900 iott Center sellout re by periods State Northridge FG - CSUN 2nd-04:01, BYU 2nd est lead - CSUN by 4 1st-12:24, icial Basketball Box S J vs Jowa State 01-12 1 p.m. at Ames U 62 • 5-3 Player DAVIES, Brandon CUSICK, Craig HAWS, Tyler	40 46 -00:33 BYU SCORE 5, IO	35 41 5. by 12 2nd by 12 2	75 87 •00:20. me Tota ilton Co 3-Ptr FG-FGA 0-2 0-1 1-4	FT-FTA 6-10 0-0 0-0	Reb Off I 3 0 1	ounds ounds Def T 3 1	stic s ot 3 2	Paint 32 42 Sc Le	T/ 11 14 toore ti ad ch TP 20 0 9	0 C 3 4 led - 9 anged 3 3 3	TTO TTO TTO TTO TTO TTO TTO TTO	Blk Blk 0 0	eak 0.6 s. <u>Stl</u> 2 1 2	16 22 Min 30 22 29
DAV: Atten Marr Cal: BYU .ast : .arge Dfffi BYU 12- BYU 12- 00 02 03 12	ndance: 20900 iott Center sellout re by periods State Northridge FG - CSUN 2nd-04:01, BYU 2nd sst lead - CSUN by 4 1st-12:24, icial Basketball Box S J vs Iowa State 01-12 1 p.m. at Amer U 62 • 5-3 Player DAVIES, Brandon CUSICK, Craig HAWS, Tyler SHARP, Josh	40 46 -00:33 BYU BYU SCORE 5, IO	35 41 5. by 12 2nd b a Gal b wa - H Total FG-FGA 7-17 0-1 4-13 0-0	75 37 00:20. me Tota ilton Co 3-Ptr FG-FGA 0-2 0-1 1-4 0-0	FT-FTA 6-10 0-0 0-0 0-0	Reb Off I 3 0 1 0	csun BYU Statis	stic s ot 3 2 2	Paint 32 42 Sc Le	T/ 11 14 toore ti ad ch TP 20 0 9 0	A 3 4 4 ied - 9 anged 3 3 3 0	TO 17 13 9 tim d - 4 TO 3 1 5 1	Blk 1 0 0 1	eak 0 .6 	16 22 Min 30 22 29 12
DAV: Atten Marr Sco Cal : BYU .ast : .arge Dfffi BYU 12- BY .arge 00 02 03 12 13	ndance: 20900 iott Center sellout re by periods State Northridge F6 - CSUN 2nd-04:01, BYU 2nd sst lead - CSUN by 4 1st-12:24, icial Basketball Box S J vs Iowa State 01-12 1 p.m. at Ame: U 62 • 5-3 Player DAVIES, Brandon CUSICK, Craig HAWS, Tyler SHARP, Josh ZYLSTRA, Brock	40 46 -00:33 BYU SCORE 5, IO	35 41 5. by 12 2nd b 2 2nd b 4 c Ga c C c c	75 87 •00:20. me Tota ilton Co ^{3-Ptr} FG-FGA 0-2 0-1 1-4 0-0 1-5	FT-FTA 6-10 0-0 0-0 1-2	Reb Off I 3 0 1 0 1	ounds ounds Def T 3 1 2 2	stic ot 6 3 2 2 3	Paint 32 42 Sc Le	T/ 11 1/ core ti ad ch TP 20 0 9 0 8	A 3 4 4 1 1 1 1 1 1 1 1 1 1 1 1 1 1 1 1 1	TO 3 1 1 1 3 9 tim d - 4	Blk 1 0 0 1 0	Eak 0.6 .6 Stl 2 1 2 1 2 0 2	16 22 Min 30 22 29 12 28
OAV: Atter Marr Sco Cal BYU .ast I .arge Offi BYU 12- BYU	ndance: 20900 iott Center sellout re by periods State Northridge FG - CSUN 2nd-04:01, BYU 2nd sst lead - CSUN by 4 1st-12:24, icial Basketball Box S J vs Iowa State 01-12 1 p.m. at Amer U 62 • 5-3 Player DAVIES, Brandon CUSICK, Craig HAWS, Tyler SHARP, Josh	40 46 -00:33 BYU BYU SCORE 5, IO	35 41 5. by 12 2nd b a Gal b wa - H Total FG-FGA 7-17 0-1 4-13 0-0	75 37 00:20. me Tota ilton Co 3-Ptr FG-FGA 0-2 0-1 1-4 0-0	FT-FTA 6-10 0-0 0-0 0-0	Reb Off I 3 0 1 0	csun BYU Statis	stic s ot 3 2 2	Paint 32 42 Sc Le	T/ 11 14 toore ti ad ch TP 20 0 9 0	A 3 4 4 1 ied - 9 3 3 3 0	TO 17 13 9 tim d - 4 TO 3 1 5 1	Blk 1 0 0 1	eak 0 .6 	16 22

(10 CARLINO, Matt 20 WINDER, Anson 23 CALVERT, Cory AUSTIN, Nate HARWARD, Ian Team Totals _____
 FG % 1st Half:
 14-33
 42.4%
 2nd half:
 10-32
 31.3%
 Game:
 24-65
 36.9%

 3FG % 1st Half:
 3-9
 33.3%
 2nd half:
 1-11
 9.1%
 Game:
 4-20
 20.0%

 FT % 1st Half:
 6-9
 66.7%
 2nd half:
 4-8
 50.0%
 Game:
 10-17
 58.8%
 Deadball Rebounds

Iowa State 83 • 5-2

10/	Na State 65 • 5-2														
			Total	3-Ptr		Ret	ooun	ds							
##	Player		FG-FGA	FG-FGA	FT-FTA	Off	Def	Tot	PF	ΤP	Α	то	Blk	Stl	Min
02	Babb, Chris	*	2-6	1-5	0-0	0	0	0	1	5	0	0	0	1	32
03	Ejim, Melvin	*	5-8	1-2	2-2	4	4	8	1	13	2	4	1	1	28
13	Lucious, Korie	*	4-9	0-3	4-4	1	1	2	0	12	9	4	0	3	30
21	Clyburn, Will	*	9-16	4-7	10-11	1	4	5	0	32	0	2	2	2	30
22	Booker, Anthony	*	1-1	0-0	0-0	1	2	3	3	2	0	0	0	1	8
11	Okoro, Nkereuwem		0-0	0-0	0-0	0	0	0	0	0	0	0	0	0	2
12	McBeth, Austin		0-0	0-0	0-0	0	0	0	1	0	0	0	0	0	1
15	Long, Naz		0-0	0-0	0-0	0	0	0	1	0	1	1	0	0	4
24	Gibson, Percy		3-6	0-0	1-4	0	7	7	3	7	0	1	0	0	27
25	McGee, Tyrus		3-9	1-4	2-2	1	6	7	0	9	2	1	0	3	23
31	Niang, Georges		1-3	0-1	1-2	1	3	4	3	3	2	2	0	1	14
33	Ellerman, Tyler		0-0	0-0	0-0	0	0	0	0	0	0	0	0	0	1
	Team					1	3	4							
	Totals		28-58	7-22	20-25	10	30	40	13	83	16	15	3	12	200
3FG	6 % 1st Half: 15-29 51.7% 6 % 1st Half: 7-14 50.0% 7 % 1st Half: 11-15 73.3%	2nc		-29 44.8 -8 0.0 10 90.0	% Gan	ne: 2 ne: 7	7-22	31	.3% .8% .0%						Deadball ebounds 3
Tech	tials: Duke Edsall, Rick Craw nnical fouls: BYU-None. Iowa ndance: 13739			ess											
Sco	re by periods			otal					In	0		2nd		st	
BYU		37		52			Point BYU	ts	Paint 30	T/ 1		hance 8		eak 1	Bench 25
Iow	a State	48	35 8	33			ISU		32	2		12		1	19
1+	FC DVIL 2-4 01-51 TCU 2-4 (<i>c</i> .						

Last FG - BYU 2nd-01:51, ISU 2nd-01:24. Largest lead - BYU by 2 1st-10:21, ISU by 22 2nd-02:54.

Official Basketball Box Score -- Game Totals -- Final Statistics UTAH vs BYU 12/08/12 7:05 pm at Provo, Utah, Marriott Center

UTAH 58 • 6-3, 0-0 Pac 12

01	AH 30 • 0-3, 0-0 Pac 1	~													
			Total	3-Ptr		Reb	oun	ds							
##	Player		FG-FGA	FG-FGA	FT-FTA	Off [Def	Tot	PF	TP	Α	то	Blk	Stl	Min
01	Dean, Glen	*	3-10	3-6	1-2	0	4	4	1	10	3	3	0	0	32
05	DuBois, Jarred	*	1-8	0-6	2-4	0	2	2	4	4	2	6	0	1	33
21	Loveridge, Jordan	*	5-11	1-2	3-3	0	0	0	1	14	1	0	1	0	36
31	Bachynski, Dallin	*	2-3	0-0	3-4	2	7	9	4	7	2	2	1	0	16
43	Martin, Cedric	*	0-4	0-2	0-0	2	4	6	3	0	2	0	0	2	25
02	Dotson, Aaron		2-3	0-1	0-0	0	0	0	1	4	2	1	0	0	9
03	Seymour, Justin		1-6	1-5	2-2	0	6	6	2	5	0	2	0	0	18
10	Lenz, Renan		1-2	1-1	2-2	0	1	1	3	5	0	0	0	0	8
42	Washburn, Jason		4-5	0-0	1-1	3	4	7	2	9	0	1	2	0	23
	Team					2	3	5							
	Totals		19-52	6-23	14-18	9	31	40	21	58	12	15	4	3	200
3FG	6 % 1st Half: 13-28 46.4% 6 % 1st Half: 3-8 37.5% 7 % 1st Half: 6-7 85.7%	2nc	half: 3-	24 25.0 15 20.0	% Gan	ne: 19 ne: 6 ne: 14	5-23	26	.5% .1% .8%						Deadball ebounds 2

BYU 61 • 6-3, 0-0 WCC

BΥ	U 61 • 6-3, 0-0 WCC														
			Total	3-Ptr		Reb	oun	ds							
##	Player		FG-FGA	FG-FGA	FT-FTA	Off	Def	Tot	PF	TP	А	то	Blk	Stl	Min
00	DAVIES, Brandon	*	4-10	0-0	3-6	4	2	6	3	11	0	3	3	2	33
02	CUSICK, Craig	*	2-6	2-5	2-2	0	0	0	2	8	2	2	0	2	29
03	HAWS, Tyler	*	2-10	0-3	10-10	2	4	6	2	14	1	1	0	1	34
12	SHARP, Josh	*	1-6	0-1	0-2	3	6	9	4	2	0	0	0	2	31
13	ZYLSTRA, Brock	*	0-6	0-4	0-0	0	5	5	1	0	1	3	0	0	21
01	DELGADO, Raul		0-1	0-1	0-0	1	0	1	0	0	0	0	0	0	1
10	CARLINO, Matt		7-13	5-10	0-0	0	3	3	2	19	5	2	0	3	30
20	WINDER, Anson		1-4	0-2	1-2	0	1	1	0	3	0	0	0	0	8
33	AUSTIN, Nate		1-4	0-0	0-0	1	2	3	1	2	0	0	0	0	9
42	HARWARD, Ian		1-1	0-0	0-1	2	0	2	1	2	0	0	0	0	4
	Team					3	3	6							
	Totals		19-61	7-26	16-23	16	26	42	16	61	9	11	3	10	200
3FG Fl Offic Tech	5 % 1st Half: 9-31 29.0% 5 % 1st Half: 3-14 21.4% 7 % 1st Half: 5-6 83.3% cials: Mike Scyphers, Randy M nical fouls: UTAH-None. BYU- ndance: 16109	2nd 2nd cCal	i half: 4- i half: 11 I, Ken Dit	17 64.7 ty	3% Gan	ne: 1 ne: 7 ne: 1	7-26	26	.9%						Deadball Lebounds 2
0	and have an and a dia	1											-		

Score by periods	1st	2nd	Total		In	Off	2nd	Fast	
UTAH	35	23	58	Points	Paint 22	T/O	Chance	Break	Bench
BYU	26	35	61	UTAH BYU	18	13	9	4	23 26
Last FG - UTAH 2nd-07:05, BYU 2n Largest lead - UTAH by 12 1st-02:5			2nd-00:16				l - 6 times iged - 5 ti		

Official Basketball Box Score -- Game Totals -- Final Statistics Eastern New Mexico vs BYU 12/18/12 7:05 pm at Provo, Utah, Marriott Center

Eastern New Mexico 62 • 5-6, 0-0 LSC

			Total	3-Ptr		Rel	ooun	ds							
##	Player		FG-FGA	FG-FGA	FT-FTA	Off	Def	Tot	PF	TP	Α	то	Blk	Stl	Min
01	BLACKMON, Rodney	*	5-12	2-3	2-2	0	1	1	3	14	6	6	0	0	32
04	LOVE, Rafael	*	1-6	1-6	0-0	1	3	4	0	3	0	1	0	1	29
10	LANTZ, Kyle	*	0-3	0-1	0-0	0	2	2	0	0	0	0	0	2	18
11	HARDWELL, Dennis	*	3-8	1-2	2-2	1	3	4	0	9	3	1	0	1	21
20	MCFARLAND, Greg	*	4-7	0-2	0-0	2	1	3	3	8	2	2	0	0	24
03	HOULIHAN, Dylan		0-2	0-2	0-0	0	2	2	2	0	1	0	0	0	7
22	ROMERO, Jordan		4-9	4-9	0-0	1	4	5	2	12	1	1	0	0	23
23	DE LA CERDA, Deyton		0-3	0-1	0-0	1	1	2	2	0	0	0	0	0	12
24	AWOYE, Jordan		0-3	0-1	0-0	0	1	1	3	0	1	0	0	0	10
30	DOMINGO, Lawrence		4-8	0-0	2-5	1	4	5	1	10	1	3	0	0	16
32	HENRY, Phil		3-5	0-0	0-1	0	1	1	3	6	0	1	0	0	8
	Team					4	3	7							
	Totals		24-66	8-27	6-10	11	26	37	19	62	15	15	0	4	200
3FG	6 % 1st Half: 5-15 33.3%	2nc	half: 3	-34 35.3 -12 25.0 -6 100	0% Gan	ne:	24-66 8-27 6-10	29	.4% .6% .0%						Deadball ebounds 1

BYU 95 • 8-3, 0-0 WCC

			Total	3-PLF		, kei	Jour	us .							
##	Player		FG-FGA	FG-FGA	FT-FTA	Off	Def	Tot	PF	TP	Α	то	Blk	Stl	Min
00	DAVIES, Brandon	*	6-10	1-1	4-5	1	5	6	1	17	3	0	2	1	21
02	CUSICK, Craig	*	3-5	2-4	0-0	0	5	5	1	8	6	1	0	2	21
03	HAWS, Tyler	*	9-15	1-4	0-0	1	4	5	0	19	1	2	0	2	26
10	CARLINO, Matt	*	1-3	1-2	0-0	1	1	2	1	3	3	2	0	3	16
33	AUSTIN, Nate	*	2-4	1-2	0-0	2	1	3	2	5	4	1	1	1	15
01	DELGADO, Raul		2-6	0-2	0-1	1	5	6	3	4	3	3	0	2	16
05	AMBROSINO, Agustin		6-13	1-5	1-2	2	6	8	2	14	2	0	0	0	22
12	SHARP, Josh		2-3	0-0	2-2	2	1	3	2	6	0	0	0	0	13
13	ZYLSTRA, Brock		2-3	1-1	1-2	0	2	2	0	6	0	0	0	0	11
20	WINDER, Anson		1-4	0-1	1-2	0	1	1	0	3	3	1	1	1	14
23	CALVERT, Cory		4-5	2-2	0-0	0	2	2	1	10	2	0	0	0	16
42	HARWARD, Ian		0-0	0-0	0-0	0	0	0	1	0	0	1	0	0	9
	Team					0	1	1							
	Totals		38-71	10-24	9-14	10	34	44	14	95	27	11	4	12	200
3FG FT	6 % 1st Half: 17-35 48.6% 6 % 1st Half: 4-9 44.4% 7 % 1st Half: 6-8 75.0%	2nd 2nd	i half: 3	-15 40.0 -6 50.0	0% Gan 0% Gan	ne: 3 ne: 1 ne:	10-24	41							Deadball ebounds 2
	iale: Richard Rateoll, Michael						5 14	04	.570						

Rebounds

In Off 2nd Fast Paint T/O Chance Break Bench 22 11 12 2 28 45 15 11 17 43

Score tied - 2 times. Lead changed - 3 times.

Total 3-Ptr

Officials: Richard Batsell, Michael Eggers, Tom Spitznagel Technical fouls: Eastern New Mexico-None. BYU-None. Attendance: 15820

Attendance: 15820			
Score by periods	1st	2nd	Total
Eastern New Mexico	29	33	62
BYU	44	51	95

Last FG - ENMU 2nd-00:10, BYU 2nd-01:41. Largest lead - ENMU by 2 1st-19:27, BYU by 37 2nd-01:41.

Score tied - 3 times. Lead changed - 2 times.

Official Basketball Box Score -- Game Totals -- Final Statistics BYU vs Weber State 12/15/12 7:00 p.m. at Ogden, Utah (Dee Events Center)

BYU 78 • 7-3

BY	U 78 • 7-3														
			Total	3-Ptr		Reb	ound	is .							
##	Player		FG-FGA	FG-FGA	FT-FTA	Off I	Def 1	Гot	PF	TP	Α	то	Blk	Stl	Min
03	HAWS, Tyler	f	6-15	1-2	10-10	2	4	6	2	23	3	1	1	2	38
12	SHARP, Josh	f	0-0	0-0	0-0	0	2	2	4	0	1	0	0	0	8
00	DAVIES, Brandon	с	14-17	0-0	5-6	2	6	8	2	33	1	3	1	0	36
02	CUSICK, Craig	g	1-3	0-1	0-0	0	4	4	3	2	1	0	0	0	23
10	CARLINO, Matt	g	3-7	0-3	0-0	0	4	4	3	6	2	6	0	1	30
01	DELGADO, Raul		1-2	0-1	0-0	0	2	2	2	2	2	0	0	2	12
)5	AMBROSINO, Agustin		0-1	0-1	0-0	0	0	0	0	0	0	0	0	0	8
3	ZYLSTRA, Brock		0-2	0-1	0-0	1	1	2	0	0	0	1	0	0	11
23	CALVERT, Cory		3-4	1-1	2-2	0	1	1	1	9	0	1	0	0	10
3	AUSTIN, Nate		1-2	0-0	1-2	3	3	6	3	3	0	0	0	0	20
2	HARWARD, Ian		0-1	0-0	0-0	1	0	1	0	0	0	1	0	1	4
	Team					0	0	0							
	Totals		29-54	2-10	18-20	9	27	36	20	78	10	13	2	6	200
	ber State 68 • 4-3														
we			T 1	2.0											
			Total	3-Ptr			ound			-					
:#	Player		FG-FGA	FG-FGA		Off I	Def 1	Γot	PF	TP			Blk		Min
#	Player OTIS, Frank	f	FG-FGA 3-4	FG-FGA 0-0	0-1	Off I 2	Def 1	Гоt 7	1	6	1	3	0	0	25
:# .3 .5	Player OTIS, Frank BERRY, Davion	f	FG-FGA 3-4 10-14	FG-FGA 0-0 1-4	0-1 4-5	Off 1 2 0	Def 5 2	Fot 7 2	1 3	6 25	1 2	3	0	0 2	25 30
# 3 5 4	Player OTIS, Frank BERRY, Davion TRESNAK, Kyle	f	FG-FGA 3-4 10-14 1-4	FG-FGA 0-0 1-4 0-0	0-1 4-5 2-5	Off 1 2 0 1	Def 7 5 2 1	7 7 2 2	1 3 3	6 25 4	1 2 0	3 2 2	0 0 0	0 2 0	25 30 17
*# 3 5 4	Player OTIS, Frank BERRY, Davion TRESNAK, Kyle BAMFORTH, Scott	f c g	FG-FGA 3-4 10-14 1-4 1-8	FG-FGA 0-0 1-4 0-0 1-5	0-1 4-5 2-5 0-2	Off 2 0 1 0	Def 7 5 2 1	Fot 7 2 2 1	1 3 3 2	6 25 4 3	1 2 0 3	3 2 2 1	0 0 0	0 2 0	25 30 17 28
# 5 4 4 5	Player OTIS, Frank BERRY, Davion TRESNAK, Kyle BAMFORTH, Scott RICHARDSON, Jordan	f c g	FG-FGA 3-4 10-14 1-4 1-8 3-9	FG-FGA 0-0 1-4 0-0 1-5 2-7	0-1 4-5 2-5 0-2 0-0	Off 1 2 0 1 0 0	Def 5 2 1 1 2	Fot 7 2 2 1 2	1 3 3 2 1	6 25 4 3 8	1 2 0 3 2	3 2 2 1 0	0 0 0 0	0 2 0 0	25 30 17 28 29
# 3 5 4 4 5 0	Player OTIS, Frank BERRY, Davion TRESNAK, Kyle BAMFORTH, Scott RICHARDSON, Jordan WHEELWRIGHT, Gelau	f c g	FG-FGA 3-4 10-14 1-4 1-8 3-9 4-9	FG-FGA 0-0 1-4 0-0 1-5 2-7 0-3	0-1 4-5 2-5 0-2 0-0 4-4	Off 0 2 0 1 0 0 1	Def 7 5 2 1 1 2 1 2 1	Fot 7 2 2 1 2 2 2 2	1 3 2 1 3	6 25 4 3 8 12	1 2 0 3 2 3	3 2 2 1 0	0 0 0 0 0	0 2 0 0 0	25 30 17 28 29 20
3 5 4 5 0 1	Player OTIS, Frank BERRY, Davion TRESNAK, Kyle BAMFORTH, Scott RICHARDSON, Jordan WHEELWRIGHT, Gelau BOLOMBOY, Joel	f c g	FG-FGA 3-4 10-14 1-4 1-8 3-9 4-9 3-5	FG-FGA 0-0 1-4 0-0 1-5 2-7 0-3 0-0	0-1 4-5 2-5 0-2 0-0 4-4 1-4	Off 2 0 1 0 0 1 3	Def 7 5 2 1 1 2 1 2 1 4	Fot 7 2 2 1 2 2 2 2 7	1 3 2 1 3 3	6 25 4 3 8 12 7	1 2 0 3 2 3 0	3 2 2 1 0 1 1	0 0 0 0 0 0 1	0 2 0 0 0 1	25 30 17 28 29 20 27
2 # 3 5 4 4 5 0 1 2	Player OTIS, Frank BERRY, Davion TRESNAK, Kyle BAMFORTH, Scott RICHARDSON, Jordan WHEELWRIGHT, Gelau BOLOMBOY, Joel WILLIAMS, Royce	f c g	FG-FGA 3-4 10-14 1-4 1-8 3-9 4-9 3-5 0-0	FG-FGA 0-0 1-4 0-0 1-5 2-7 0-3 0-0 0-0	0-1 4-5 2-5 0-2 0-0 4-4 1-4 3-4	Off 1 2 0 1 0 0 1 3 3 0	Def 1 5 2 1 1 2 1 4 0	Fot 7 2 2 1 2 2 2 7 0	1 3 2 1 3 3 1	6 25 4 3 8 12 7 3	1 2 3 2 3 0 0	3 2 1 0 1 1 0	0 0 0 0 0 0 1	0 2 0 0 1 0 0	25 30 17 28 29 20 27 12
# 3 5 4 4 5 0 1 2	Player OTIS, Frank BERRY, Davion TRESNAK, Kyle BAMFORTH, Scott RICHARDSON, Jordan WHEELWRIGHT, Gelau BOLOMBOY, Joel WILLIAMS, Royce HAJEK, James	f c g	FG-FGA 3-4 10-14 1-4 1-8 3-9 4-9 3-5	FG-FGA 0-0 1-4 0-0 1-5 2-7 0-3 0-0	0-1 4-5 2-5 0-2 0-0 4-4 1-4	Off 1 2 0 1 0 0 1 3 0 3	Def 1 5 2 1 1 2 1 4 0 1	Fot 7 2 2 1 2 2 2 7 0 4	1 3 2 1 3 3	6 25 4 3 8 12 7	1 2 0 3 2 3 0	3 2 2 1 0 1 1	0 0 0 0 0 0 1	0 2 0 0 0 1	25 30 17 28 29 20 27
# 3 5 4 4 5 0 1 2	Player OTIS, Frank BERRY, Davion TRESNAK, Kyle BAMFORTH, Scott RICHARDSON, Jordan WHEELWRIGHT, Gelaul BOLOMBOY, Joel WILLIAMS, Royce HAJEK, James Team	f c g	FG-FGA 3-4 10-14 1-4 1-8 3-9 4-9 3-5 0-0 0-3	FG-FGA 0-0 1-4 0-0 1-5 2-7 0-3 0-0 0-0 0-0 0-0	0-1 4-5 2-5 0-2 0-0 4-4 1-4 3-4 0-0	Off 1 2 0 1 0 0 1 3 0 3 1	Def 1 5 2 1 1 2 1 4 0 1 0	Fot 7 2 2 1 2 2 7 0 4 1	1 3 2 1 3 3 1 2	6 25 4 3 8 12 7 3 0	1 2 3 2 3 0 0 0	3 2 1 0 1 1 0 1	0 0 0 0 0 1 0 0	0 2 0 0 1 0 1 0 1	25 30 17 28 29 20 27 12 12
## 13 15 14 04 05 00 21 32 15	Player OTIS, Frank BERRY, Davion TRESNAK, Kyle BAMFORTH, Scott RICHARDSON, Jordan WHEELWRIGHT, Gelau BOLOMBOY, Joel WILLIAMS, Royce HAJEK, James	f c g g	FG-FGA 3-4 10-14 1-4 1-8 3-9 4-9 3-5 0-0	FG-FGA 0-0 1-4 0-0 1-5 2-7 0-3 0-0 0-0 0-0 0-0 0-0 4-19	0-1 4-5 2-5 0-2 0-0 4-4 1-4 3-4 0-0 14-25	Off 1 2 0 1 0 0 1 3 0 3 1	Def 1 5 2 1 1 2 1 4 0 1 0 17	Fot 7 2 1 2 1 2 7 0 4 1 28	1 3 2 1 3 3 1 2 19	6 25 4 3 8 12 7 3	1 2 3 2 3 0 0 0	3 2 1 0 1 1 0	0 0 0 0 0 0 1	0 2 0 0 1 0 1 4	25 30 17 28 29 20 27 12 12 12 200
## 13 15 14 04 05 00 21 32 45 FG 3FG	Player OTIS, Frank BERRY, Davion TRESNAK, Kyle BAMFORTH, Scott RICHARDSON, Jordan WHEELWRIGHT, Gelau BOLOMBOY, Joel WILLIAMS, Royce HAJEK, James Team Totals	f c g g n 2nc 2nc	FG-FGA 3-4 10-14 1-4 1-8 3-9 4-9 3-5 0-0 0-3 25-56 half: 14	FG-FGA 0-0 1-4 0-0 1-5 2-7 0-3 0-0 0-0 0-0 0-0 0-0 4-19 -29 48.3 -7 28.6	0-1 4-5 2-5 0-2 0-0 4-4 1-4 3-4 0-0 14-25 % Gan	Off 1 2 0 1 0 0 1 3 0 3 1 11	Def 1 5 2 1 1 2 1 4 0 1 4 0 1 7 5-56 -19	Fot 7 7 2 2 1 2 2 1 2 7 0 4 1 28 44 21 2	1 3 2 1 3 1 2 19 .6%	6 25 4 3 8 12 7 3 0	1 2 3 2 3 0 0 0	3 2 1 0 1 1 0 1	0 0 0 0 0 1 0 0	0 2 0 0 1 0 1 4	25 30 17 28 29 20 27 12 12 12 200
## 13 15 44 04 05 00 21 32 45 FG 3FG FT Office	Player OTIS, Frank BERRY, Davion TRESNAK, Kyle BAMFORTH, Scott RICHARDSON, Jordan WHEELWRIGHT, Gelau BOLOMBOY, Joel WILLIAMS, Royce HAJEK, James Team Totals % Ist Half: 11-27 40.7% % Ist Half: 2-12 16.7%	f c g g n 2nc 2nc 2nc 2nc	FG-FGA 3-4 10-14 1-4 1-8 -3-9 4-9 3-5 0-0 0-3 25-56 half: 14 half: 12 sat, Deldr	FG-FGA 0-0 1-4 0-0 1-5 2-7 0-3 0-0 0-0 0-0 0-0 -0 -29 48.3 -7 28.6 -16 75.0	0-1 4-5 2-5 0-2 0-0 4-4 1-4 3-4 0-0 14-25 % Gan	Off 1 2 0 1 0 1 3 0 3 1 11 11 ne: 2 ne: 4	Def 1 5 2 1 1 2 1 4 0 1 4 0 1 7 5-56 -19	Fot 7 7 2 2 1 2 2 1 2 7 0 4 1 28 44 21 2	1 3 2 1 3 1 2 19 .6%	6 25 4 3 8 12 7 3 0	1 2 3 2 3 0 0 0	3 2 1 0 1 1 0 1	0 0 0 0 0 1 0 0	0 2 0 0 1 0 1 4	25 30 17 28 29 20 27 12 12 12 200
## 13 15 44 00 21 32 45 FG 3FG FT Offic Cech	Player OTIS, Frank BERRY, Davion TRESNAK, Kyle BAMFORTH, Scott RICHARDSON, Jordan WHEELWRIGHT, Gelau BOLOMBOY, Joel WILLIAMS, Royce HAJEK, James Team Totals % Ist Half: 11-27 40.7% % Ist Half: 2-12 16.7% % Ist Half: 2-9 22.2% % Ist Half: 2-9 20.2% % Ist Half: 2-9	f c g g n 2nc 2nc 2nc 2nc 2nc 2nc 1st	FG-FGA 3-4 10-14 1-8 3-9 4-9 3-5 0-0 0-3 25-56 half: 14 half: 2 half: 2 sat, Deldr te-None.	FG-FGA 0-0 1-4 0-0 1-5 2-7 0-3 0-0 0-0 0-0 0-0 -0 -29 48.3 -7 28.6 -16 75.0	0-1 4-5 2-5 0-2 0-0 4-4 1-4 3-4 0-0 14-25 % Gan	Off 1 2 0 1 0 1 3 0 3 1 11 11 ne: 2 ne: 4	Def 1 5 2 1 1 2 1 4 0 1 4 0 1 7 5-56 -19	Fot 7 7 2 2 1 2 2 1 2 7 0 4 1 28 44 21 2	1 3 2 1 3 3 1 2 19 .6% .1% .0%	6 25 4 3 8 12 7 3 0 68	1 2 0 3 2 3 0 0 0 0 111	3 2 2 1 0 1 1 1 11 21d	0 0 0 0 0 0 0 1 0 0 0 1 1	0 2 0 0 1 0 1 4 4	25 30 17 28 29 20 27 12 12 12 200 Decadball ebounds 4
## 13 15 44 00 21 32 45 FG 3FG FT Offic Cech	Player OTIS, Frank BERRY, Davion TRESNAK, Kyle BAMFORTH, Scott RICHARDSON, Jordan WHEELWRIGHT, Gelau WHEELWRIGHT, Gelau WHELLIAMS, Royce HAJEK, James Team Totals % 1st Half: 11-27 40.7% % 1st Half: 2-9 22.2% ials: Horace Shields, Klaus Ef ials: Horace Shields, Klaus Ef dance: 8695 re by periods	f c g g n 2nc 2nc 2nc 2nc r Sta	FG-FGA 3-4 10-14 1-4 1-8 3-9 4-9 3-5 0-0 0-3 25-56 half: 12 half: 12 sat, Deldr te-None. 2nd 7d 42	FG-FGA 0-0 1-4 0-0 1-5 2-7 0-3 0-0 0-0 0-0 0-0 4-19 -29 48.3 -7 28.6 -16 75.0 e Carr	0-1 4-5 2-5 0-2 0-0 4-4 1-4 3-4 0-0 14-25 % Gan	Off 2 0 1 0 0 1 3 0 3 1 11 11 ne: 2 ne: 4 ne: 1	Def 1 5 2 1 1 2 1 4 0 1 4 0 1 7 5-56 -19	Fot 7 2 1 2 7 0 4 21 56	1 3 2 1 3 3 1 2 2 19 .6% .1% .0%	6 25 4 3 8 12 7 3 0 68	1 2 3 2 3 0 0 0 11	3 2 2 1 0 1 1 1 11 21d	0 0 0 0 1 0 0 0 1 1 5 7 8 7 8 7 8 7	0 2 0 0 1 0 1 4 4	25 30 17 28 29 20 27 12 12 12 200

Last FG - BYU 2nd-00:40, WSU 2nd-00:32. Largest lead - BYU by 15 2nd-06:01, WSU by 2 1st-17:20.

Official Basketball Box Score -- Game Totals -- Final Statistics BYU vs Baylor 12/21/12 8:00 pm at Ferrell Center; Waco, Texas

BYU 64 • 8-4

			Total	3-Ptr		Rel	ooun	ds							
##	Player		FG-FGA	FG-FGA	FT-FTA	Off	Def	Tot	PF	TP	Α	то	Blk	Stl	Min
00	DAVIES, Brandon	f	7-19	1-2	11-15	5	12	17	3	26	3	4	1	3	36
33	AUSTIN, Nate	f	4-6	0-0	0-0	2	0	2	5	8	0	0	1	2	18
02	CUSICK, Craig	g	0-3	0-2	0-0	1	2	3	1	0	2	4	0	1	22
03	HAWS, Tyler	g	6-14	0-2	1-1	1	3	4	2	13	3	2	0	1	33
10	CARLINO, Matt	g	4-9	0-2	0-0	1	2	3	3	8	1	3	0	1	27
01	DELGADO, Raul		2-5	1-2	2-2	0	2	2	2	7	0	0	0	0	17
05	AMBROSINO, Agustin		0-2	0-1	0-0	1	2	3	0	0	1	0	0	0	8
12	SHARP, Josh		0-0	0-0	0-0	0	2	2	1	0	0	0	0	0	10
13	ZYLSTRA, Brock		1-1	0-0	0-0	0	0	0	3	2	0	0	0	0	11
20	WINDER, Anson		0-1	0-0	0-0	0	0	0	0	0	0	0	0	0	6
23	CALVERT, Cory		0-2	0-1	0-0	0	2	2	1	0	1	1	0	0	10
42	HARWARD, Ian		0-0	0-0	0-0	0	0	0	1	0	0	0	1	0	2
	Team					1	1	2							
	Totals		24-62	2-12	14-18	12	28	40	22	64	11	14	3	8	200
3FC	6 % 1st Half: 13-31 41.9% 6 % 1st Half: 1-3 33.3% 7 % 1st Half: 4-5 80.0%	2nc	half: 1	-31 35.5 -9 11.1 -13 76.9	% Gan		24-62 2-12 14-18	16	.7% .7% .8%						Deadball ebounds 1

Baylor 79 • 8-3

$\begin{array}{c ccccccccccccccccccccccccccccccccccc$	Baylor 79 • 8-	3														
34 Jefferson, Cory f 5-10 0-0 3-5 4 12 16 2 13 0 1 0 1 21 Austin, Isaiah c 5-15 1-3 3-5 4 6 10 4 14 2 3 5 0 1 0 1 0 1 0 1 21 Austin, Isaiah c 5-15 1-3 3-5 4 6 10 4 14 2 3 5 0 1 0 1 1 1 0 0 0 2 Watton, A.J. g 4-6 2-3 0-0 1 3 2 10 4 2 0 2 13 0 1 0 1				Total	3-Ptr		Re	boun	ds							
$ \begin{array}{c ccccccccccccccccccccccccccccccccccc$	## Player			FG-FGA	FG-FGA	FT-FTA	Off	Def	Tot	PF	TP	Α	то	Blk	Stl	Min
bis Heslip, Brady g 4-7 3-5 0-0 1 0 1 1 1 0 0 0 22 Walton, A.J. g 4-6 2-3 0-0 0 3 2 10 4 0 0 0 1 0 1 0 1 1 0 0 0 0 2 0 2 22 Walton, A.J. g 4-6 2-3 0-0 0 3 3 2 10 4 0 <t< td=""><td>34 Jefferson, C</td><td>ory</td><td>f</td><td>5-10</td><td>0-0</td><td>3-5</td><td>4</td><td>12</td><td>16</td><td>2</td><td>13</td><td>0</td><td>1</td><td>0</td><td>1</td><td>33</td></t<>	34 Jefferson, C	ory	f	5-10	0-0	3-5	4	12	16	2	13	0	1	0	1	33
22 Walton, A.J. 9 4-6 2-3 0-0 0 3 2 10 4 2 0 2 55 Jackson, Pierre 9 4-11 1-3 7-10 0 3 3 2 16 9 3 0 4 0 Rose, L.J. 0-1 0-1 0-1 0-0 0 0 0 1 0			c	5-15	1-3	3-5	4	6	10	4	14	2	3	5	0	
55 Jackson, Pierre g 4-11 1-3 7-10 0 3 3 2 16 g 3 0 4 01 Rose, L.J. 0-1 0-1 0-0 0 0 0 1 0	5 Heslip, Brad	у	g	4-7	3-5	0-0	1	0	1	0	11	1	0	0	0	33
01 Rose, L.J. 0-1 0-1 0-0 0	22 Walton, A.J.		g	4-6	2-3	0-0	0	3	3	2	10	4	2	0	2	24
20 Gathers, Rico 3-6 0-0 1-3 2 1 3 4 7 0 1 1 0 04 Franklin, Gary 2-3 2-3 2-2 0 2 2 1 8 2 1 0 2 14 Bello, Deuce 0-1 0-0 0-0 0 1 1 0	55 Jackson, Pie	rre	g	4-11	1-3	7-10	0	3		2	16	9	3	0	4	34
Operation Operation <t< td=""><td>01 Rose, L.J.</td><td></td><td></td><td>0-1</td><td>0-1</td><td>0-0</td><td>0</td><td>0</td><td>0</td><td>0</td><td>0</td><td>1</td><td>0</td><td>0</td><td>0</td><td>6</td></t<>	01 Rose, L.J.			0-1	0-1	0-0	0	0	0	0	0	1	0	0	0	6
14 Bello, Déuce 0-1 0-0 0-0 0 1 0	02 Gathers, Rid	:0		3-6	0-0	1-3	2	1		4		0	1	1	0	14
20 Lowery, Logan 0-0 0-0 0-0 0	04 Franklin, Ga	ry		2-3	2-3	2-2	0	2	2	1				0	2	17
23 Neubert, Jacob 0-0 0-0 0-0 0 0 0 0 0 0 0 0 0 0	14 Bello, Deuce	2		0-1	0-0	0-0	0	1	1	0	0	0	0	0	0	4
	20 Lowery, Log	an		0-0	0-0	0-0	0	0	0	0			0	0	0	1
	23 Neubert, Ja	cob		0-0	0-0	0-0	0	0	0	0	0	0	0	0	0	1
35 Prince, laurean 0-0 0-0 0-0 0 0 0 0 0 0 0 0 0 0	35 Prince, Taur	ean		0-0	0-0	0-0	0	0	0	0	0	0	0	0	0	1
Team 2 1 3	Team							1	3							
Totals 27-60 9-18 16-25 13 29 42 15 79 19 11 6 9 2	Totals			27-60	9-18	16-25	13	29	42	15	79	19	11	6	9	200
	3FG % 1st Half: 5	-10 50.0% 2	2nd	half: 4	-8 50.0	% Gan	ne:	9-18	50	.0%						Deadbal Lebound 1

Officials: Jimmy Casas, Daryl Gelinas, Casey McClellan Technical fouls: BYU-CUSICK, Craig. Baylor-Gathers, Rico. Attendance: 7239 Fouled Out: BYU #33 Austin 9:06

Score by periods	1st	2nd	Total
BYU	31	33	64
Baylor	40	39	79

Off 2nd Fast T/O Chance Break Bench 16 12 0 9 14 15 4 15 In Paint 42 34 Points BYU BU Score tied - 3 times. Lead changed - 2 times.

	rthern Arizona 54 • 4-8		Total	3-Ptr		Reh	oun	ds							
##	Player			FG-FGA	FT-FTA	Off		Tot	PF	TP	А	то	Blk	Stl	Mi
20	BEWERNICK, Gaellan	f	2-4	0-0	0-0	3	4	7	2	4	1	0	0	0	2
33	JACOBSEN, Max	f	3-6	0-0	0-0	1	1	2	1	6	0	2	Ő	2	2
1		q	2-13	0-6	4-5	1	2	3	0	8	3	10	0	0	3
	ROGERS, Gabe								3	9		4			
2		g	4-14	1-3	0-0	0	0	0			1		0	1	2
21	SALDIVAR, Stallon	g	3-6	2-3	0-0	1	8	9	2	8	4	3	0	3	3
1	HAMILTON, Blake		0-1	0-1	0-0	0	0	0	0	0	0	0	0	0	
12	DUNN, Michael		7-9	1-3	2-2	0	4	4	2	17	1	2	0	1	1
0	HEINE, Chris		0-0	0-0	0-0	0	0	0	0	0	0	0	0	1	
3	FLORES, Luis		0-2	0-2	0-0	0	0	0	0	0	0	0	0	0	
0	GOSAR, Bryce		0-0	0-0	0-0	0	0	0	0	0	0	1	0	0	
4	MARTIN, Jordyn		0-1	0-0	0-1	0	4	4	5	0	0	2	1	0	2
2	EKANEM, Ephraim		1-4	0-0	0-2	0	8	8	0	2	0	0	1	2	1
~	Team		÷ .	00	02	3	1	4	•	~	0	0	-	-	-
	Totals		22-60	4-18	6-10	9	32	41	15	54	10	24	2	10	20
						5	52	71	15	54	10	27	2	10	20
BFG FT	% 1st Half: 2-9 22.2% 2	2nc		-30 43.3 -9 22.2 -7 42.9	% Gan		2-60 4-18 5-10	22	.7% .2% .0%						Dead ebou 1
	0 04 0 5 4, 0 0		Total	3-Ptr		Reb	oun	ds							
#	Player			FG-FGA	FT-FTA			Tot	PF	TP	А	то	Blk	Stl	М
10	DAVIES, Brandon	f	13-16	0-1	1-1	1	9	10	2	27	1	2	1	3	2
12		f	1-3	0-0	0-0	0	4	4	0	2/	1	1	0	0	1
3	SHARP, Josh HAWS, Tyler		5-10	3-4	2-2	3	1	4	1	15	4	3	0	2	2
		g	3-10	0-1	0-0	0	2	2	1	15	6	3	0	2	1
0		g	2-4	0-1	2-3	2	2	4	1	6	2	3	1	2	1
	ZYLSTRA, Brock	g													
)1	DELGADO, Raul		4-7	3-5	0-0	0	0	0	0	11	2	0	2	1	1
12	CUSICK, Craig		0-3	0-3	0-0	0	2	2	2	0	0	1	0	2	1
15	AMBROSINO, Agustin		3-7	2-6	0-2	0	4	4	1	8	2	0	0	1	2
0	WINDER, Anson		0-2	0-2	1-2	0	3	3	2	1	2	1	0	1	1
3	CALVERT, Cory		1-4	0-2	1-3	1	0	1	0	3	0	1	0	0	1
	AUSTIN, Nate		0-3	0-0	5-6	2	2	4	1	5	0	0	0	0	1
33															
33 12			0-1		0-0	1		1	1	0					
	HARWARD, Ian			0-0	0-0		0	1		0	0	1	0	0	1
2 FG	HARWARD, Ian Team Totals % 1st Half: 19-36 52.8% 2 % 1st Half: 4-12 33.3% 2		0-1 32-69 half: 13	0-0 8-25	12-19 % Gan	1 1 11 ne: 3	0	4 43 46	1					0	20 Dead
FG FG FT offic ech	HARWARD, Ian Team Totals % 1st Half: 19-36 52.8% 2 % 1st Half: 4-12 33.3% 2 % 1st Half: 6-7 85.7% 2 ials: Michael Scyphers, Tony Pe incal fouls: Northern Arizona-N	2nc 2nc adi	0-1 32-69 half: 13 half: 4- half: 6- lla, Mark (0-0 8-25 -33 39.4 13 30.8 12 50.0 Cook	12-19 % Gan % Gan	1 1 11 ne: 3	0 32 2-69 3-25	4 43 46 32	1		0	1	0	0	20 Dead
FG FG FT Offic ech	HARWARD, Ian Team Totals % 1st Half: 19-36 52.8% 2 % 1st Half: 4-12 33.3% 2 % 1st Half: 6-7 85.7% 2 ials: Michael Scyphers, Tony Pa nical fouls: Northern Arizona-N ndance: 17342	2nc 2nc adi Ion	0-1 32-69 half: 13 half: 4- half: 6- lia, Mark (e. BYU-No	0-0 8-25 -33 39.4 13 30.8 12 50.0 Cook one.	12-19 % Gan % Gan	1 11 ne: 3 ne: 8	0 32 2-69 3-25	4 43 46 32	1 12 .4% .0% .2%	84	0	1	0	0 15 F	20 Dead
FG FG FT Offic fech tter	HARWARD, Ian Team Totals % 1st Half: 19-36 52.8% 2 % 1st Half: 4-12 33.3% 2 % 1st Half: 6-7 85.7% 2 ials: Michael Scyphers, Tony Panical fouls: Northern Arizona-Nadance: 1734 re by periods 1s	2nc 2nc adi Ion	0-1 32-69 half: 13 half: 4- half: 6- lhalf: 6- lla, Mark (e. BYU-No 2nd Tc	0-0 8-25 -33 39.4 13 30.8 12 50.0 Cook one.	12-19 % Gan % Gan	1 11 ne: 3 ne: 8	0 32 2-69 3-25 2-19 Point	4 43 46 32 63	1 12 .4% .0% .2%	84 01 T/	0 20	1	0 4	0 15 F	20 Dead ebou 1
2 FG FG FG ffic ech tter	HARWARD, Ian Team Totals % 1st Half: 19-36 52.8% % 1st Half: 4-12 33.3% % 1st Half: 6-7 85.7% 3las: Michael Scyphers, Tony Peinical fouls: Northern Arizona-Nindance: 17342 re by periods 1s hern Arizona 22	2nc 2nc adi Ion t	0-1 32-69 half: 13 half: 4- half: 6- lia, Mark (e. BYU-No 2nd Tc 31 5	0-0 8-25 -33 39.4 13 30.8 12 50.0 Cook one.	12-19 % Gan % Gan	1 11 ne: 3 ne: 8	0 32 2-69 3-25 2-19 Point NAU	4 43 46 32 63	1 .4% .0% .2%	84 01 T/	0 20	2nd hance 8	0 4 Fa	0 15 F	20 Dead ebou 1 Bend 19
FG FG FT ffic ech tter SCO	HARWARD, Ian Team Totals % 1st Half: 19-36 % 1st Half: 4-12 33.3% j% 1st Half: 6-7 85.7% aials: Michael Scyphers, Tony Paincial fouls: Northern Arizona-Nadance: 17342 re by periods 15 stern Arizona 22 48	2nc 2nc adi Ion t 3	0-1 32-69 1 half: 13 1 half: 4- 1 half: 4- 1 half: 6- 1 half: 6- 1 half: 6- 1 half: 6- 1 half: 6- 1 half: 6- 1 half: 7 2 half: 7 3 half: 7 5 half:	0-0 8-25 -33 39.4 13 30.8 12 50.0 Cook one.	12-19 % Gan % Gan	1 11 ne: 3 ne: 8	0 32 2-69 3-25 2-19 Point	4 43 46 32 63	1 .4% .0% .2% In Paint 18 40	84 01 T/ 6	0 20	1 13 2nd 2hanc 8 11	0 4 Fa Bru	0 15 F	20 Dead ebou 1 Bend 19
FG FG FT offic ech tter SCO Aort 3YU	HARWARD, Ian Team Totals % 1st Half: 19-36 52.8% 2 % 1st Half: 4-12 33.3% 2 % 1st Half: 6-7 85.7% 2 ials: Michael Scyphers, Tony P. Inical fouls: Northern Arizona-N ndance: 17342 re by periods 1 therm Arizona 2 Ker FG - NAU 2nd-04:56, BYU 2nd-05:	2nc 2nc adi lon t 3 3	0-1 32-69 1 half: 13 1 half: 4- 1 half: 6- Ila, Mark (0 e. BYU-No 2nd To 31 <u>5</u> 36 5	0-0 8-25 -33 39.4 13 30.8 12 50.0 Cook one. btal 54 54	12-19 % Gan % Gan	1 11 ne: 3 ne: 8	0 32 2-69 3-25 2-19 Point NAU	4 43 46 32 63	1 12 .4% .0% .2% In Paint 18 40	84 01 T/ 6 11 core ti	0 20	1 13 2nd chance 8 11 1 tim	e.	0 15 F	20 Dead ebou 1 Bend 19
FG FG FT ech tter SCO Nort	BARWARD, Ian Team Totals Totals % Ist Half: 19-36 % Ist Half: 4-12 33.3% % Ist Half: 6-7 85.7% alat: Michael Scyphers, Tony Panical foults: Northern Arizona-N incial foults: Northern Arizona-N thern Arizona 21 FG - NAU 2nd-04:56, BYU 2nd-05: stal ead - NAU by 2 1st-16:46, BYU stal Basketball Box Scot	2nc 2nc 2nc adi lon t 3 3 51. 51.	0-1 32-69 half: 13 half: 4- half: 6- lla, Mark (e. BYU-No 2nd Tc 31 5 36 5 y 38 2nd-10	0-0 8-25 -33 39.4 13 30.8 12 50.0 Cook one. Xtal 54 54 54 54	12-19 % Gan % Gan	1 1 11 ne: 3 ne: 4 ne: 1	0 32 2-69 3-25 2-19 Point NAU BYU	4 43 46 32 63	1 12 .4% .0% .2% In Paint 18 40 S	84 01 T/ 6	0 20	1 13 2nd chance 8 11 1 tim	e.	0 15 F	20 Dead ebou 1 Bend 19
FG FG FT ffic ech tter SCO Ioff	HARWARD, Ian Team Totals % 1st Half: 19-36 52.8%, 2 % 1st Half: 4-12 33.3%, 2 % 1st Half: 6-7 85.7%, 2 ials: Michael Scyphers, Tony Panical fouls: Northern Arizona-Nadance: 1734 re by periods 1s thern Arizona 22 thern Arizona 23 Ke Start Schwarz, Schwarz Schwarz, Schwarz	2nc 2nc 2nc adii lon t 3 3 51. J by Dro	0-1 32-69 Half: 13 Half: 4- Half: 6- Half: 6- Half	0-0 8-25 -33 39.4 13 30.6 12 50.0 Cook one. btal j4 34 0:16. me Total arriott (12-19 % Gan % Gan % Gan	1 1 11 ne: 3 ne: 4 ne: 1	0 32 2-69 3-25 2-19 Point NAU BYU	4 43 46 32 63	1 12 .4% .0% .2% In Paint 18 40 S	84 01 T/ 6 11 core ti	0 20	1 13 2nd chance 8 11 1 tim	e.	0 15 F	20 Dead ebou 1 Bend 19
FG FG FT officech ttter Sco Aort SYU ast arge	HARWARD, Ian Team Totals % 1st Half: 19-36 52.8% 2 % 1st Half: 4-12 33.3% 2 % 1st Half: 6-7 85.7% 2 ials: Michael Scyphers, Tony Panical fouls: Northern Arizona-Nadance: 17342 re by periods 1s ichern Arizona 22 456 456 FC - NAU 2nd-04:56, BYU 2nd-05: 687 istal Basketball Box Scotola 1st	2nc 2nc 2nc adii lon t 3 3 51. J by Dro	0-1 32-69 half: 13 half: 4- half: 4- half: 6- lla, Mark (e. BYU-No 2nd Tc 31 5 36 5 y 38 2nd-11 y 38 2nd-11 e Gar tah, Mat , 0-1 W	0-0 8-25 -33 39.4 13 30.8 12 50.0 Cook one.	12-19 % Gan % Gan % Gan	1 1 11 ne: 3 ne: 4 ne: 1	0 32 2-69 3-25 2-19 Point NAU BYU	4 43 46 32 63 s	1 12 .4% .0% .2% In Paint 18 40 S	84 01 T/ 6 11 core ti	0 20	1 13 2nd chance 8 11 1 tim	e.	0 15 F	20 Dead ebou 1 Bend 19
FG FG FT ech tter SCO Iort BYU ast arge Off	HARWARD, Ian Team Totals Totals % Ist Half: 19-36 % Ist Half: 4-12 % Ist Half: 6-7 85.7% alat: Michael Scyphers, Tony Paincial foults: Northern Arizona-Nindance: 17342 re by periods 15 them Arizona 22 FG - NAU 2nd-04:56, BYU 2nd-05: stal ale Scyphers, Tony Paincial foults: Northern Arizona-Nidance: 17342 FG - NAU 2nd-04:56, BYU 2nd-05: stal ale Arizona 24 FG - NAU 2nd-04:56, BYU 2nd-05: stal Basketball Box Sccolal Basketball Box Sccolar Basketball Box Basketball Box Sccolar B	2nc 2nc 2nc adii lon t 3 3 51. J by Dro	0-1 32-69 half: 13 half: 4- half: 6- lla, Mark (a. BYU-N. 2nd Tc 31 5 36 8 y 38 2nd-10 c Gar tah, Maa , 0-1 W Total	0-0 8-25 -33 39.4 12 50.0 Cook 54 54 54 54 54 54 54 54 54 54	12-19 % Gan % Gan	1 1 11 ne: 3 ne: 1	0 32 2-69 3-25 2-19 Point BYU	4 43 46 32 63 5 s	1 12 4% 0% 2% In Paint 18 40 S L	00 T/ 6 11 core ti	0 20 ff 0 0 s led - ange	1 13 2nd Chance 8 11 1 tim d - 4	0 4	0 15 Bast Bast Bast Bast Bast Bast Bast Bast	20 Dead ebou 1 Bend 19 28
FG FG FT offic ech tter SCO Nort SYU ast arge	HARWARD, Ian Team Totals % 1st Half: 19-36 % 1st Half: 4-12 % 1st Half: 6-7 % 1st Half: 6-7 8:57% alas: Michael Scyphers, Tony Panical Touls: Northern Arizona-Nadance: 1734 re by periods 1s them Arizona 22 them Arizona 23 FG - NAU 2nd-04:56, BYU 2nd-05: BYU 2nd-05: set lead - NAU by 2 1st-16:46, BYU Cola Marymount vs BYU (ala Basketball Box Scc Yola Marymount 51 • 7 Player Player	2nc 2nc 2nc adii lon t 3 3 51. J by Dro	0-1 32-69 1 half: 13 1 half: 4 half: 4 1 half: 6 1 half: 6 1 half: 6 1 half: 6 1 half: 6 1 half: 4 1 half: 4	0-0 8-25 -33 39.4 13 30.8 12 50.0 Cook me. bill 34 0:16. me Tota arriott (CC 3-Ptr FG-FGA	12-19 % Gan % Gan % Gan	1 1 11 ne: 3 ne: 1 ne: 1	0 32 2-69 3-25 2-19 Point BYU	4 43 46 32 63 53 isti	1 12 .4% .0% .2% In Paint 18 40 S L CS	00 T/ 6 11 core ti ead ch	0 20 ff 0 c s led - lange	1 13 2nd Chance 8 11 1 tim d - 4	0 4 Fa e Brin 1 1 e. times Blk	0 15 Bast eak 6-5 5.5	20 Dead ebou 19 28 Mi
FG FG FT offic ech tter SCO Aort SYU ast arge Offic ech tter SYU ast arge	HARWARD, Ian Team Totals % 1st Half: 19-36 52.8% 2 % 1st Half: 4-12 33.3% 2 % 1st Half: 6-7 85.7% 2 ials: Michael Scyphers, Tony Panical fouls: Northern Arizona-Nadance: 1734 re by periods 1s ichern Arizona 22 ichern Arizona 48 FG - NAU 2nd-04:56, BYU 2nd-05: 1st icical Basketball Box Sccc 1st icical Basketball Box Sccy 1st and marymount vs BYU 8/13 7:05 pm at Provo, yrola Marymount 51 • 7 Player IRELAND, Anthony Isteland, Anthony	2nc 2nc adii lon 51. J by 51. 51. 51. 51. 51. 51. 51. 51. 51. 51. 51. 51. 51. 51. 51. 51. 51. 51. 51. 51. 51. 51. 51. 51. 51. 51. 51. 51. 51. 51. 51. 51. 51. 51. 51. 51. 51. 51. 51. 51. 51. 51. 51. 51. 51. 51. 51. 51. 51. 51. 51. 51. 51. 51. 51. 51. 51. 51. 51. 51. 51. 51. 51. 51. 51. 51. 51. 51. 51. 51. 51. 51. 51. 51. 51. 51. 51. 51. 51. 51. 51. 51. 51. 51. 51. 51. 51. 51. 51. 51. 51. 51. 51. 51. 51. 51. 51. 51. 51. 51. 51. 51. 51. 51. 51. 51. 51. 51. 51. 51. 51. 51. 51. 51. 51. 51. 51. 51. 51. 51. 51. 51. 51. 51. 51. 51. 51. 51. 51. 51. 51. 51. 51. 51. 51. 51. 51. 51. 51. 51. 51. 51. 51. 51. 51. 51. 51. 51. 51. 51. 51. 51. 51. 51. 51. 51. 51. 51. 51. 51. 51. 51. 51. 51. 51. 51. 51. 51. 51. 51. 51. 51. 51. 51. 51. 51. 51. 51. 51. 51. 51. 51. 51. 51. 51. 51. 51. 51. 51. 51. 51. 51. 51. 51. 51. 51. 51. 51. 51. 51. 51. 51. 51. 51. 51. 51. 51. 51. 51. 51. 51. 51. 51. 51. 51. 51. 51. 51. 51. 51. 51. 51. 51. 51. 51. 51. 51. 51. 51. 51. 51. 51. 51. 51. 51. 51. 51. 51. 51. 51. 51. 51. 51. 51. 51. 51. 51. 51. 51. 51. 51. 51. 51. 51. 51. 51. 51. 51. 51. 51. 51. 51. 51. 51. 51. 51. 51. 51. 51. 51. 51. 51. 51. 51. 51. 51. 51. 51. 51. 51. 51. 51. 51. 51. 51. 51. 51. 51. 51. 51. 51. 51. 51. 51. 51. 51. 51. 51. 51. 51. 51. 51. 51. 51. 51. 51. 51. 51. 51. 51. 51. 51. 51. 51. 51. 51. 51. 51. 51. 51. 51. 51. 51. 51. 51. 51. 51. 51. 51. 51. 51. 51. 51. 51. 51. 51. 51	0-1 32-69 half: 13 half: 4- half: 6- half: 7- half: 7- half	0-0 8-25 -33 39.4 13 30.8 12 50.0 Cook one. 0:16. 0:16. 0:16. 0:16. 0:16. 0:16. 0:16. 0:16.	12-19 % Gan % Gan % Gan % Gan % Gan % Gan	1 1 11 ne: 3 ne: 4 ne: 1 ne: 1 Ne: 4 Ne: 4 Ne: 1 Ne: 4 Ne: 4 Ne: 1 Ne: 4 Ne: 1 Ne: 1	0 32 2-69 3-25 2-19 Point NAU BYU	4 46 32 63 s s isti 3	1 12 .4% .0% .2% In Paint 18 40 S L CS PF 4	00 T// 6 11 core ti sead ch	0 20 ff o c aange A 2	1 13 2nd Chance 8 11 1 tim d - 4 TO 3	0 4 Fa e Brines	0 15 Bast east 6 5 5 5 5 5 1	20 Dead ebou 19 28 Mi 3
FG FG FT offic ech tter SCO Nort ast arge Dff LOY	HARWARD, Ian Team Totals Totals % Ist Half: 19-36 52.8%, 2 % Ist Half: 4-12 33.3% 2 % Ist Half: 6-7 85.7% 2 ials: Michael Scyphers, Tony P inical fouls: Northern Arizona-N ndance: 17342 re by periods team rizona free to the team rizona-N team rizona for the team rizona-N team rizona for the team rizona-N team rizona for the team rizona for team rizona for the team	2nc 2nc 2nc adii lon t 3 3 51. J by 0 0 0 0 0 0 0 0 0 0 0 0 0 0 0 0 0 0 0	0-1 32-69 Half: 13 Half: 4- Half: 4- Half: 6- BYU-No 2nd TC 31 5 36 8 7 38 2nd-11 e Gar tah, Mat , 0-1 W Total FG-FGA 4-15 5-15	0-0 8-25 -33 39.4 13 30.8 12 50.0 Cook one. ttal 64 14 0:116. ttal 14 0:116. ttal 67 67 76 76 76 76 74 1-4 3-4	12-19 % Gan % Gan % Gan % Gan HIS Fi Center FT-FTA 0-0 3-3	1 1 11 ne: 3 ne: 4 ne: 1 1 ne: 1 1 Ret Off 2 3	0 32 2-69 3-25 2-19 Point NAU BYU	4 43 46 32 63 5 s s	1 12 .4% .0% .2% In Paint 18 40 S L CS PF 4 1	00 T/ 6 1 1 core ti ead ch TP 9 16	0 20 ff o c s s ied - iange	1 13 2nd 2nd 11 1 tim d - 4 TO 3 4	0 4 Fa e Bro 1 1 e. times Blk 0 0	0 15 F sast eak 6 5 5 5 5 5 1 1 1	20 Dead ebou 1 Beng 28 Mi 3 3
FG FG FT offic ech tter SYU ast arge off i 3 S 5 5 5	HARWARD, Ian Team Totals % 1st Half: 19-36 52.8% 2 % 1st Half: 4-12 33.3% 2 % 1st Half: 6-7 85.7% 2 ials: Michael Scyphers, Tony Pa nical fouls: Northern Arizona-N dance: 1734 re by periods tead - NAU by 2 1st-16:46, BYU cicial Basketball Box Scc icial Basketball Box Scc	2nc 2nc 2nc adii lon 51, J by 51 U -7	0-1 32-69 half: 13 half: 4- half: 4- half: 6- BYU-No 2nd Tc 31 5 36 8 7 38 2nd-1- 7 3	0-0 8-25 -33 39.4 13 30.8 12 50.0 Cook one. 0:16. 0:16. 0:16. 0:16. 0:16. 0:16. 0:16. 0:14. 0:14. 0:00 0:16. 0:14. 0	12-19 % Gan % Gan % Gan % Gan % FT-FTA 0-0 3-3 0-0	1 1 11 ne: 3 ne: 4 ne: 1 0 ff 2 3 2	0 32 2-69 3-25 2-19 Point NAU BYU Stat 0 0 0 1 1 1	4 43 46 32 63 s s isti 3 4 3	1 12 .4% .0% .2% In Paint 18 40 S L CS PF 4 1 3	OC T/ core ti ead ch	0 20 ff o c s s led - ange A 2 0	1 13 2nd 2nd 11 11 tim d - 4 TO 3 4 0	0 4 Fa e Bro 1 1 e. times Blk 0 0 1	0 15 F sast eak 6 5 5 5 5 1 1 1 2	20 Dead ebou 1 Beng 28 Mi 3 3 1
FG FG FT FT FT FT FT FT FT FT FT FT FT FT FT	HARWARD, Ian Team Totals % 1st Half: 19-36 52.8% 2 % 1st Half: 4-12 33.3% 2 % 1st Half: 6-7 85.7% 2 ials: Michael Scyphers, Tony Panical fouls: Northern Arizona-Nadance: 17342 re by periods 1s ichern Arizona 22 ichern Arizona 48 FG - NAU 2nd-04:56, BYU 2nd-05: 1st icher Arizona icial Basketball Box Scot Scola Marymount vs BYU Basketball Box Scot Scola Marymount 51 • 7 Player IRELAND, Anthony HAMLTON, Ashley OSBORNE, Alex FLINT, Chase 140	2nc 2nc 2nc adii lon t 3 3 51. J by 0 0 0 0 0 0 0 0 0 0 0 0 0 0 0 0 0 0 0	0-1 32-69 half: 13 half: 4- half: 6- in the field and the fi	0-0 8-25 -33 39.4 13 30.8 12 50.0 Cook one. 20 20 20 20 20 20 20 20 20 20	12-19 % Gan % Gan % Gan % Gan % Gan % Gan	1 1 11 ne: 3 ne: 4 ne: 1 Ne: 1 Ne: 1 Ne: 1 Ne: 2 Ne: 1 Ne: 2 Ne: 1 Ne: 2 Ne: 1 Ne: 3 Ne: 4 Ne: 1 Ne: 3 Ne: 4 Ne: 4 Ne: 1 Ne: 4 Ne: 1 Ne: 4 Ne: 1 Ne: 1	0 32 2-69 3-25 2-19 Point NAU BYU Stat 1 1 6	4 43 46 32 63 5 s s s s s	1 12 .4% .0% .2% Painta 18 40 S L CS PF 4 1 3 1	00 7/ 6 13 core ti ead ch	0 20 ff o c s s ied - iange A 2 2 0 2	1 13 2nd Chance 8 11 11 tim d - 4 TO 3 4 0 2	0 4 8 8 8 8 8 8 8 8 8 8 8 8 8 8 8 8 8 8	0 15 F S S S tl 1 1 2 0	20 Dead ebou 19 28 Mi 3 3 1 2
FG FG FT FT FT FT FT FT FT FT FT FT FT FT FT	HARWARD, Ian Team Totals % Ist Half: 19-36 52.8%, 2 % Ist Half: 4-12 33.3% 2 % Ist Half: 6-7 85.7% 2 ials: Michael Scyphers, Tony P; nical fouls: Northern Arizona-N ndance: 17342 re by periods tead - NAU by 2 1st-16:46, BYU cial Basketball Box Scc rola Marymount vs BYU //13 7:05 pm at Provo, //01a Marymount 51 • 7 Player IRELAND, Anthony HAMILTO, N, Ashley OSBORNE, Alex FLINT, Chase EGBEYEMI, Ayodeji	2nc 2nc 2nc adii lon 51, J by 51 U -7	0-1 32-69 half: 13 half: 4- half: 6- illa, Mark C e. BYU-NC 2nd Tc 31 5 36 8 y 38 2nd-1 c y 38 2nd-1 c tah, Mat FG-FGA 4-13 5-15 1-4 0-8 2-7	0-0 8-25 -33 39.4 13 30.6 Cook cook tal 44 	12-19 % Gan % Gan % Gan % Gan % FT-FTA 0-0 3-3 0-0 0-0 0-0	1 1 11 ne: 3 ne: 4 ne: 1	0 32 2-69 3-25 2-19 PointU BYU BYU Stat	4 43 63 63 s s isti 3 4 3 7 6	1 12 .4% .0% .2% In Paint 18 40 S L CS PF 4 1 3 1 2	84 00 7/ 6 11 core ti ead ch TP 9 16 2 0 5	0 20 ff o c 8 sided - aange A 2 2 0 2 3	1 13 2nd Chance 8 11 1 tim d - 4 TO 3 4 0 2 0	0 4 e Bri 1 e. times Blk 0 0 1 0 3	0 15 F Stl 1 1 2 0 0	20 Dead ebou 19 28 Mil 3 3 1 2 3
FG FG FT offic ech tter SCO Nort SYU ast argo ff SYU ast argo () () () () () () () () () () () () ()	HARWARD, Ian Team Totals % 1st Half: 19-36 52.8% 2 % 1st Half: 4-12 33.3% 2 % 1st Half: 6-7 85.7% 2 ials: Michael Scyphers, Tony Panical fouls: Northern Arizona-Nadance: 17342 re by periods 1s ichern Arizona 22 ichern Arizona 48 FG - NAU 2nd-04:56, BYU 2nd-05: 1st icher Arizona icial Basketball Box Scot Scola Marymount vs BYU Basketball Box Scot Scola Marymount 51 • 7 Player IRELAND, Anthony HAMLTON, Ashley OSBORNE, Alex FLINT, Chase 140	2nc 2nc 2nc adii lon 51, J by 51 U -7	0-1 32-69 11 half: 41 11 half: 4 11 half: 4 13 1 5 2 nd Tc 33 1 5 2 nd Tc 33 2 nd-11 5 -15 1-1 1-1	0-0 8-25 -33 39.4 13 30.8 12 50.0 Cook one. 20 20 20 20 20 20 20 20 20 20	12-19 % Gan % Gan % Gan % Gan % Gan % Gan	1 1 11 ne: 3 ne: 4 ne: 1 Ne: 1 Ne: 1 Ne: 1 Ne: 2 Ne: 1 Ne: 2 Ne: 1 Ne: 2 Ne: 1 Ne: 3 Ne: 4 Ne: 1 Ne: 3 Ne: 4 Ne: 4 Ne: 1 Ne: 4 Ne: 1 Ne: 4 Ne: 1 Ne: 1	0 32 2-69 3-25 2-19 Point NAU BYU Stat 1 1 6	4 43 46 32 63 5 s s s s s	1 12 .4% .0% .2% Painta 18 40 S L CS PF 4 1 3 1	00 T/ 6 11 core ti sead ch 9 9 16 2 0 0 5 3	0 20 ff 0 c 8 eed - aange A 2 2 0 2 3 0 2 3 0	1 2nd Chance 8 11 1 tim d - 4 TO 3 4 0 2 0 0	0 4 8 8 8 8 8 8 8 8 8 8 9 1 1 9 9 1 1 9 9 1 1 9 9 1 1 1 1	0 15 F S S S tl 1 1 2 0	20 Dead ebou 19 28 Mi 3 3 1 2
FG FG FG FT ech etter Soort SYU ast arge off i 3 S 5 5 5 3 4 0	HARWARD, Ian Team Totals % 1st Half: 19-36 52.8% 2 % 1st Half: 4-12 33.3% 2 % 1st Half: 6-7 85.7% 2 ials: Michael Scyphers, Tony Pa nical fouls: Northern Arizona-N dance: 17342 re by periods 1 % fc - NAU 2nd-04:56, BYU 2nd-05: st lead - NAU by 2 1st-16:46, BYU fcicial Basketball Box Scc tola Marymount vs BYU 8/13 7:05 pm at Provo, yola Marymount 51 • 7 Player IRELAND, Anthony HASMIDTN, Ashley OJBUTN, Chase EGBEYEMI, Ayodeji WALKER, Taylor	2nc 2nc 2nc adii lon 51, J by 51 U -7	0-1 32-69 half: 13 half: 4- half: 6- illa, Mark C e. BYU-NC 2nd Tc 31 5 36 8 y 38 2nd-1 c y 38 2nd-1 c tah, Mat FG-FGA 4-13 5-15 1-4 0-8 2-7	0-0 8-25 -33 39.4 13 30.6 Cook cook tal 44 	12-19 % Gan % Gan % Gan % Gan % FT-FTA 0-0 3-3 0-0 0-0 0-0	1 1 11 ne: 3 ne: 4 ne: 1	0 32 2-69 3-25 2-19 PointU BYU BYU Stat	4 43 63 63 s s isti 3 4 3 7 6	1 12 .4% .0% .2% In Paint 18 40 S L CS PF 4 1 3 1 2	84 00 7/ 6 11 core ti ead ch TP 9 16 2 0 5	0 20 ff o c 8 sided - aange A 2 2 0 2 3	1 13 2nd Chance 8 11 1 tim d - 4 TO 3 4 0 2 0	0 4 e Bri 1 e. times Blk 0 0 1 0 3	0 15 F Stl 1 1 2 0 0	20 Dead ebou 19 28 Mil 33 31 23
FG FG FF FT officech ttel SCO North SCO North SCO North SCO North SCO North SCO North SCO North SCO SCO North SCO SCO SCO SCO SCO SCO SCO SCO	HARWARD, Ian Team Totals Totals % Ist Half: 19-36 52.8%, 2 % Ist Half: 4-12 33.3%, 2 % Ist Half: 6-7 85.7% 2 % Ist Half: 6-7 85.7% 2 ials: Michael Scyphers, Tony P, mical fouls: Northern Arizona-N ndance: 17342 re by periods team in the intermediate set of the intermedi	2nc 2nc 2nc adii lon 51, J by 51 U -7	0-1 32-69 half: 13 half: 4-4 half: 6-4 half: 6-4 31 5 33 5 2-4 33 2-4 -1 -2 -2 -2 -2 -2 -2 -2 -2 -2 -2	0-0 8-25 	12-19 % Gan % Gan % Gan % 52 Fi Center FT-FIA 0-0 3-3 0-0 0-0 0-0 0-1-1 1-2	1 1 11 11 ne: 3 ne: 1 ne: 1 0 0 1 0 1	0 3 32 2-69 3-25 2-19 Point NAU BYU Stat 1 1 6 6 0 0	4 43 63 63 63 5 5 5 5 5 5 5 5 5 5 5 5 5 5 5	1 12 .4% .0% .2% In Paint 18 40 S L CS PF 4 1 3 1 2 1 2	00 T/ 6 1 1 core t t ead ch 9 16 2 0 5 3 8	0 20 ff o c s led - ange A 2 2 0 0 2 3 0 0 0	1 13 2nd Chance 8 11 1 tim d - 4 TO 3 4 0 2 0 0 4	0 4 8 8 8 8 8 8 8 8 8 8 9 9 9 9 9 9 9 9 9	0 15 sast east east 6.5 Stl 1 1 2 0 0 0 0 0 0 0	20 Dead ebou 19 28 Mi 3 3 1 2 3 1 2 3
FG FG FF officech ttel SCO Ion Ion Ion Ion Ion Ion Ion Ion	HARWARD, Ian Team Totals % Ist Half: 19-36 52.8% 2 % Ist Half: 4-12 33.3% 2 % Ist Half: 6-7 85.7% 2 ials: Michael Scyphers, Tony Pa nical fous: Northern Arizona-N ndance: 1734 re by periods table: 173	2nc 2nc 2nc adii lon 51, J by 51 U -7	0-1 32-69 Ihaif: 14 Ihaif: 4- 14 haif: 4- 13 haif: 4- 14 haif: 6- 15 haif: 6	0-0 8-25 -33 39.4 13 30.6 25.0 Cook me tal 14 14 14 14 14 14 14 14 14 14	12-19 12-19 % Gan % Gan % Gan % Enter FT-FTA 0-0 0-0 0-0 1-1 1-2 0-1	1 1 11 11 ne: 3 ne: 4 ne: 1 1 0 0 0 1 0 1 0	0 3 32 2-69 3-25 2-19 Point NAU BYU Stat 1 1 6 6 0 0 0 0	4 43 63 63 63 63 63 63 63 63 63 7 7 6 0 1 0	1 12 .4% .0% .2% Paint 18 40 S L CS PF 4 1 3 1 2 0	00 T/ 6 11 core ti ead ch TP 9 9 16 2 0 5 3 8 8 4	0 20 ff 0 c 8 bied 3 ange A 2 2 0 2 2 3 0 0 0 0 0 0 0	1 13 2nd chance 8 11 1 tim d - 4 TO 3 4 0 2 0 0 4 0 0	0 4 8 8 8 1 1 9 1 1 9 1 1 9 1 1 9 1 1 9 1 1 9 1 1 9 1 1 9 1 1 9 1 1 9 1 1 9 1 1 9 1 1 9 1 9 1 1 1 9 1 1 1 1 9 1	0 15 F sak 6 5 5 3. Stl 1 1 1 2 0 0 0 0 0 0 0 0 0	20 Dead ebou 19 28 Mi 33 31 22 31 23
FGG FT officechildren for the formation of the formation	HARWARD, Ian Team Totals % 1st Half: 19-36 52.8% 2 % 1st Half: 4-12 33.3% 2 % 1st Half: 6-7 85.7% 2 ials: Michael Scyphers, Tony Pa nical fouls: Northern Arizona-N ndance: 17342 re by periods is them Arizona 22 (FG - NAU 2nd-04:56, BYU 2nd-05: st lead - NAU by 2 1st-16:46, BYU actional Marymount 51 e 7 Player IRELAND, Anthony HASHORD, Anthony HASHORD, Ashley FLINT, Chase EGBEYEMI, Ayodeji WALKER, Taylor ENGLISH, Bruce STOVER, Nick DREXLER, Adam	2nc 2nc 2nc adii lon 51, J by 51 U -7	0-1 32-69 11 half: 41 11 half: 4 11 half: 4 13 half: 4 13 half: 4 15 half: 4 2 nd Tc 33 1 5 2 nd Tc 33 2 nd-11 1 5-15 1-4 4-13 5-15 1-4 4-13 5-15 1-4 1-3 9 2-6 0-8 2-7 0-8 2-7 0-8 2-7 0-8 2-6 0-8 1-1 1-1 1-1 1-1 1-1 1-1 1-1 1	0-0 8-25 -33 39.4 13 30.6 25.0 Ccook me Totz me Totz 0:16. me Totz 0:16. CC CC 3-Ptr FG-FGA 1-4 3-4 0-0 0-5 1-4 0-1 0-1 0-1 1-4 0-0	12-19 % Gan % Gan % Gan % 50-0 0-0 0-0 0-0 0-0 0-0 0-0 0-0 0-0 0-	1 1 11 11 ne: 3 ne: 4 ne: 1 1 0 0 0 1 0 0 0 1 0 0 0	0 3 32 2-69 3-25 2-19 Point NAU BYU Stat 1 1 6 6 0 0 0 0 0 0	4 43 46 32 63 5 isti 3 4 3 7 6 0 1 0 0 0	1 12 .4% .0% .2% In Paint 18 40 S L CS PF 4 1 3 1 2 0 0 0	00 T/ 6 11 core ti 22 0 5 3 8 4 0	0 20 ff o c 8 led - 2 2 0 2 3 0 0 2 3 0 0 0 0 0 0 0 0	1 13 2nd chance 8 11 1 tim d - 4 TO 3 4 0 2 0 0 4 0 1 1 1 1 1 1 1 1 1 1 1 1 1	0 4 8 8 1 1 1 1 1 1 1 1 1 1 1 1 1 1 1 1 1	0 15 F F S S S S S S S S S S S S S	20 Dead ebou 1 3 28 Mi 3 3 1 2 3 1 1 2 3
FG FG FT ffic ech tter ffic of ffic ffic ffic ffic ffic ffic f	HARWARD, Ian Team Totals Totals % Ist Half: 19-36 52.8%, 2 % Ist Half: 4-12 33.3%, 2 % Ist Half: 6-7 85.7%, 2 lais: Michael Scyphers, Tony P; nical fouis: Northern Arizona-N dance: 17342 re by periods teat Py total teat Py total teat (44 FG - NAU 2nd-04:56, BYU 2nd-05: st lead - NAU by 2 1st-16:46, BYU ficial Basketball Box Scc rola Marymount vs BYU By13 7:05 pm at Provo, rola Marymount 51 • 7 Player IRELAND, Anthony HAMILTON, Ashley OSBORNE, Alex FLINT, Chase EGBEYEMI, Ayodeji WALKER, Taylor ENGLISH, Bruce STOVER, Nick DREXLER, Adam OKONJI, Godwin	2nc 2nc 2nc adii lon 51, J by 51 U -7	0-1 32-69 Naff: 14 haff: 4-4 haff: 4-4 haff: 4-4 haff: 4-4 haff: 4-4 haff: 4-4 haff: 4-4 31 5 2 33 2 4 4 5 14 4 -13 5 1-4 4 -13 -15 -1-4 -	$\begin{array}{c} 0 - 0 \\ \hline 8 - 25 \\ -33 & 39.4 \\ 13 & 30.6 \\ 13 & 50.0 \\ \hline \\ \text{cook} \\ \hline \\ \hline \\ \hline \\ \text{cook} \\ \hline \\ $	12-19 % Gan % Gan % Gan % Gan % 50-0 0-0 0-0 0-0 0-0 1-1 1-2 0-1 0-0 0-0	1 1 11 11 ne: 3 ne: 1 ne: 1 0 0 1 2 3 2 2 1 0 0 0 1 1 0 0 0 0 0	0 3 32 2-69 3-25 2-19 BYU BYU BYU BYU BYU BYU BYU 1 1 1 1 6 6 0 0 0 1	4 43 46 32 63 5 s s s s tisti 3 4 3 7 6 0 1 0 0 1 0 0 1	1 12 .4% .0% .2% In Paint 18 40 S L CS PF 4 1 3 1 2 0 0 1	00 T/ iii core ti ti ead ch 20 05 33 84 40 04	0 20 ff 0 c 8 sided - aange 2 2 0 2 3 0 0 0 0 0 0 1	1 13 2nd chance 8 11 1 tim d - 4 TO 3 4 0 2 0 0 4 0 0 1 1 1 1 1 1 1 1 1 1 1 1 1	0 4 8 8 8 8 8 8 8 8 8 9 1 1 9 9 1 1 9 9 1 1 9 9 1 1 9 9 1 1 1 9 1 1 1 1 9 1	0 15 F F S S S S S S S S S S S S S	20 Dead ebou 1 3 28 Mi 3 3 1 2 3 1 1 2 3
FG FG FT ffic ech tter ffic of ffic ffic ffic ffic ffic ffic f	HARWARD, Ian Team Totals % 1st Half: 19-36 52.8% 2 % 1st Half: 4-12 33.3% 2 % 1st Half: 6-7 85.7% ist Half: 6-7 85.7% mical fouls: Northern Arizona-N ndance: 1734 re by periods 1st them Arizona 22 them Arizona 22 F6 - NAU 2nd-04:56, BYU 2nd-05: sst lead - NAU by 2 1st-16:46, BYU cicial Basketball Box Scc tola Marymount vs BYU 8/13 7:05 pm at Provo, yola Marymount 51 • 7 Player IRELAND, Anthony HAMILTON, Ashley OSBORNE, Alex FLINT, Chase EGBEYEMI, Ayodeji WALKER, Taylor ENGLISH, Bruce STOVER, Nick DREXLER, Adam OKONJI, Godwin MORNAR, Marin	2nc 2nc 2nc adii lon 51, J by 51 U -7	0-1 32-69 11 half: 41 11 half: 4 11 half: 4 13 half: 4 13 half: 4 15 half: 4 2 nd Tc 33 1 5 2 nd Tc 33 2 nd-11 1 5-15 1-4 4-13 5-15 1-4 4-13 5-15 1-4 1-3 9 2-6 0-8 2-7 0-8 2-7 0-8 2-7 0-8 2-6 0-8 1-1 1-1 1-1 1-1 1-1 1-1 1-1 1	0-0 8-25 -33 39.4 13 30.6 25.0 Ccook me Totz me Totz 0:16. me Totz 0:16. CC CC 3-Ptr FG-FGA 1-4 3-4 0-0 0-5 1-4 0-1 0-1 0-1 1-4 0-0	12-19 % Gan % Gan % Gan % 50-0 0-0 0-0 0-0 0-0 0-0 0-0 0-0 0-0 0-	1 1 11 11 ne: 3 ne: 4 ne: 1 1 0 0 0 1 0 0 0 1 0 0 0	0 3 32 2-69 3-25 2-19 Point NAU BYU Stat 1 1 6 6 0 0 0 0 0 0	4 43 46 32 63 63 isti 3 4 3 7 6 0 1 0 0 1 1	1 12 .4% .0% .2% In Paint 18 40 S L CS PF 4 1 3 1 2 0 0 0	00 T/ 6 11 core ti 22 0 5 3 8 4 0	0 20 ff o c 8 led - 2 2 0 2 3 0 0 2 3 0 0 0 0 0 0 0 0	1 13 2nd chance 8 11 1 tim d - 4 TO 3 4 0 2 0 0 4 0 1 1 1 1 1 1 1 1 1 1 1 1 1	0 4 8 8 1 1 1 1 1 1 1 1 1 1 1 1 1 1 1 1 1	0 15 F F S S S S S S S S S S S S S	20 Dead ebou 1 3 28 Mi 3 3 1 2 3 1 1 2 3
FG FG FT ffic ech tter ffic of ffic ffic ffic ffic ffic ffic f	HARWARD, Ian Team Totals Totals % Ist Half: 19-36 % Ist Half: 4-12 33.3% % Ist Half: 6-7 85.7% % Ist Half: 6-7 % Ist Half: 6-8 % Ist Half: 6-8 % Ist Half: 6-8 % Ist Half: 6-7	2nc 2nc 2nc adii lon 51, J by 51 U -7	0-1 32-69 half: 13 half: 4-4 half: 4-4 half: 4-4 half: 4-4 half: 4-4 half: 4-4 half: 4-4 half: 4-4 half: 4-1 33 z -6 z -7 x -1 x -2 x -0 x -0 x -2 x -0 x -0 x -2 x -0 x -1 x	0-0 8-25 	12-19 % Gan % Gan % Gan % 5000 % * * *0000 % *000 % *000 % * * *0000 % * * * *	1 1 1 1 1 1 1 1 1 1 1 1 1 1	0 3 32 2-69 3-25 2-19 Point BYU BYU Stat 1 1 1 6 6 0 0 0 0 1 1 1 1	4 43 46 32 63 5 s s s s s s	1 12 .4% .0% .2% Painti 18 40 S L Cs PF 4 1 3 1 2 0 0 1 0 1 0 1 0	00 T// 6 11 core ti bead ch 9 16 2 0 5 3 3 8 4 0 0 4 0 0 5 3 8 8 4 0 0	0 20 ff o c s led - led - leange 2 0 0 0 0 0 0 0 0 0 0 0 0 0	1 13 2nd Chance 8 11 1 tim d - 4 TO 3 4 0 0 0 0 4 0 0 11 1 1 1 1 1 1 1 1 1 1 1 1	0 4 8 8 8 8 8 8 8 8 9 9 1 1 9 9 1 9 9 9 9 9	0 15 ast eak 6 5 5 5 5 5 5 5 5 5 5 5 5 5	20 Dead ebou 19 28 Mi 33 11 23 11 12 33
FG FG FT FT SFG FT SFG FT SFG FT SFG FT SFG FT SFG SFG FT SFG SFG FT SFG SFG FT SFG SFG SFG SFG SFG SFG SFG SFG SFG SFG	HARWARD, Ian Team Totals % 1st Half: 19-36 52.8% 2 % 1st Half: 4-12 33.3% 2 % 1st Half: 6-7 85.7% ist Half: 6-7 85.7% mical fouls: Northern Arizona-N ndance: 1734 re by periods 1st them Arizona 22 them Arizona 22 F6 - NAU 2nd-04:56, BYU 2nd-05: sst lead - NAU by 2 1st-16:46, BYU cicial Basketball Box Scc tola Marymount vs BYU 8/13 7:05 pm at Provo, yola Marymount 51 • 7 Player IRELAND, Anthony HAMILTON, Ashley OSBORNE, Alex FLINT, Chase EGBEYEMI, Ayodeji WALKER, Taylor ENGLISH, Bruce STOVER, Nick DREXLER, Adam OKONJI, Godwin MORNAR, Marin	2nc 2nc 2nc adii lon 51, J by 51 U -7	0-1 32-69 Naff: 14 haff: 4-4 haff: 4-4 haff: 4-4 haff: 4-4 haff: 4-4 haff: 4-4 haff: 4-4 31 5 2 33 2 4 4 5 14 4 -13 5 1-4 4 -13 -15 -1-4 -	$\begin{array}{c} 0 - 0 \\ \hline 8 - 25 \\ -33 & 39.4 \\ 13 & 30.6 \\ 13 & 50.0 \\ \hline \\ \text{cook} \\ \hline \\ \hline \\ \hline \\ \text{cook} \\ \hline \\ $	12-19 % Gan % Gan % Gan % 5-7 7- 7- 7- 7- 7- 7- 7- 7- 7- 7- 7- 7- 7	1 1 11 11 ne: 3 ne: 1 ne: 1 0 0 1 2 3 2 2 1 0 0 0 1 1 0 0 0 0 0	0 3 32 2-69 3-25 2-19 Point NAU BYU Stat 1 1 1 6 6 0 0 0 0 1 1 1 1 8	4 43 46 32 63 63 s s s s s s s	1 12 .4% .0% .2% Painti 18 40 S L Cs PF 4 1 3 1 2 0 0 1 0 1 0 1 0	00 T/ iii core ti ti ead ch 20 05 33 84 40 04	0 20 ff o c s led - led - leange 2 0 0 0 0 0 0 0 0 0 0 0 0 0	1 13 2nd chance 8 11 1 tim d - 4 TO 3 4 0 2 0 0 4 0 0 1 1 1 1 1 1 1 1 1 1 1 1 1	0 4 8 8 8 8 8 8 8 8 8 9 1 1 9 9 1 1 9 9 1 1 9 9 1 1 9 9 1 1 1 9 1	0 15 ast eak 6 5 5 5 5 5 5 5 5 5 5 5 5 5	20 Dead ebou 19 28 MI 33 31 23

Total 3-Ptr

BYU 92 • 11-4, 1-0 WCC

			Total	3-PLF		ке	Joun	ius .							
##	Player		FG-FGA	FG-FGA	FT-FTA	Off	Def	Tot	PF	TP	Α	то	Blk	Stl	Min
00	DAVIES, Brandon	*	4-6	0-0	4-6	0	9	9	1	12	3	1	1	0	30
03	HAWS, Tyler	*	6-13	2-4	6-6	3	6	9	0	20	1	1	0	1	31
10	CARLINO, Matt	*	7-15	4-8	3-5	1	4	5	0	21	5	4	0	4	33
12	SHARP, Josh	*	3-5	0-0	1-2	8	4	12	1	7	2	2	0	2	27
13	ZYLSTRA, Brock	*	1-5	0-3	2-2	0	3	3	2	4	0	2	0	0	13
01	DELGADO, Raul		2-6	1-4	2-2	1	0	1	4	7	0	2	0	1	9
02	CUSICK, Craig		2-3	2-2	0-0	1	3	4	1	6	2	1	0	0	18
05	AMBROSINO, Agustin		2-3	1-1	0-0	1	3	4	1	5	1	1	0	1	9
20	WINDER, Anson		2-2	0-0	0-1	0	0	0	0	4	0	0	0	2	4
23	CALVERT, Cory		1-1	0-0	0-0	0	0	0	0	2	1	0	0	0	3
33	AUSTIN, Nate		1-4	0-1	0-0	3	4	7	1	2	1	0	0	0	17
42	HARWARD, Ian		0-0	0-0	0-0	0	0	0	2	0	0	0	0	1	4
44	KAUFUSI, Bronson		1-1	0-0	0-0	0	0	0	0	2	0	0	0	1	2
	Team					0	1	1							
	Totals		32-64	10-23	18-24	18	37	55	13	92	16	14	1	13	200
3FC	5 % 1st Half: 13-30 43.3% 5 % 1st Half: 5-13 38.5% 7 % 1st Half: 4-7 57.1%	2nc	i half: 19 i half: 5- i half: 14		% Gan	ne: 3 ne: 1 ne: 1	0-23	3 43							Deadball ebounds 2

Rehounds

Officials: Kevin Brill, Ken Ditty, Deldre Carr Technical fouls: Loyola Marymount-None. BYU-None. Attendance: 18160

Score by periods	1st	2nd	Total
Loyola Marymount	20	31	51
BYU	35	57	92
Last FG - LMU 2nd-00:02, BYU 2nd Largest lead - LMU by 6 1st-13:54,			nd-00:06.

Official Basketball Box Score -- Game Totals -- Final Statistics Virginia Tech vs BYU 12/29/12 12:05 pm at Salt Lake City, Utah, EnergySolutions

Virginia Tech 71 • 9-3, 0-0

		Total	3-Ptr		Roh	oun	de							
## Plaver		FG-FGA		FT-FTA				PF	тр	А	то		Stl	Min
	*		0-4	3-4				3					1	28
01 Robert Brown	*	5-12			0	5	5		13	1	2	0		
04 Cadarian Raines 11 Erick Green	*	0-2 4-17	0-0 0-5	0-6 4-6	2	3 1	5	4	0	0	1	0	1	22 31
	*													
31 Jarell Eddie	*	5-12	1-4	6-6	2	5	7	2	17	2	2	2	0	30
42 C.J. Barksdale	*	1-1	0-0	0-0	0	0	0	1	2	0	1	1	0	8
02 Joey van Zegeren		3-4	0-0	1-4	3	1	4	4	7	0	3	1	2	18
05 Marcus Patrick		0-1	0-0	0-2	0	1	1	1	0	0	0	0	0	2
10 Marquis Rankin		0-2	0-2	2-2	0	0	0	2	2	0	0	0	0	14
14 Greg Donlon		0-0	0-0	1-2	0	0	0	0	1	0	0	0	0	2
22 Christian Beyer		4-6	0-0	1-2	6	5	11	2	9	2	3	0	0	23
24 Joey Racer		1-1	0-0	0-0	0	0	0	0	2	0	0	0	0	6
25 Will Johnston		1-5	1-5	3-4	0	1	1	0	6	0	1	0	1	16
Team					4	0	4							
Totals		24-63	2-20	21-38	17	22	39	19	71	11	15	4	6	200
FG % 1st Half: 10-33 30.3%	200	half: 14	-30 46.7	'% Gan		4-63	20	.1%						Deadball
3FG % 1st Half: 1-8 12.5%			12 8.3	3% Gan		4-63 2-20		.1%						ebounds
FT % 1st Half: 10-19 52.6%	2nd	half: 11	-19 57.9	9% Gan	ne: 2	1-38	55	.3%						11
BYU 97 • 9-4, 0-0														
		Total	3-Ptr		Reb	oun	ds .							
## Player		FG-FGA	FG-FGA	FT-FTA	Off I	Def	Tot	PF	TP	Α	TO	Blk	Stl	Min
00 DAVIES, Brandon	*	5-7	0-0	7-9	1	3	4	2	17	4	3	0	1	25
03 HAWS, Tyler	*	14-25	6-8	8-9	0	3	3	2	42	1	1	0	2	35
10 CARLINO, Matt	*	3-7	0-1	3-4	2	2	4	3	9	2	2	Ō	1	20
12 SHARP, Josh	*	3-5	0-1	4-5	1	2	3	2	10	1	0	0	0	24
13 ZYLSTRA, Brock	*	1-5	0-2	0-0	2	2	4	1	2	4	1	0	Ō	17
01 DELGADO, Raul		2-4	1-3	0-0	1	2	3	3	5	0	1	Ő	1	17
02 CUSICK, Craig		0-2	0-2	0-0	Ō	2	2	1	Ő	3	1	õ	Ō	12
05 AMBROSINO, Agustin		0-2	0-1	0-0	1	0	1	1	0	0	1	0	0	5
20 WINDER, Anson		0-1	0-0	0-0	0	1	1	2	Ő	1	1	0	0	4
23 CALVERT, Cory		1-2	0-0	2-2	1	2	3	2	4	2	2	0	1	16
		3-7	0-0	0-0	3	2		5		2		0	0	
33 AUSTIN, Nate		1-4	0-0	0-0	2	3	8 5	1	6	0	1	0	0	17 8
42 HARWARD, Ian		1-4	0-0	0-0	6	1	7	1	2	0	2	0	0	0
Team				24.20		-								
Totala												0	C	
Totals		33-71	7-19	24-29	20	28	48	25	97	18	17	0	6	200
	2nd							.5%	97	18	17	0		200 Deadball
FG % 1st Half: 18-30 60.0% 3FG % 1st Half: 7-14 50.0%	2nd	I half: 15 I half: 0	-41 36.6 -5 0.0	5% Gan 0% Gan	ne: 3 ne: 7	3-71 7-19	46 36		97	18	17	0	C	Deadball ebounds
FG % 1st Half: 18-30 60.0%	2nd	half: 15	-41 36.6 -5 0.0	5% Gan 0% Gan	ne: 3 ne: 7	3-71	46 36	.5%	97	18	17	0	C	Deadball
FG % 1st Half: 18-30 60.0% 3FG % 1st Half: 7-14 50.0% FT % 1st Half: 13-16 81.3%	2nd 2nd	l half: 15 l half: 0 l half: 11	-41 36.6 -5 0.0 -13 84.6	5% Gan 0% Gan	ne: 3 ne: 7	3-71 7-19	46 36	.5% .8%	97	18	17	0	C	Deadball ebounds
FG % 1st Half: 18-30 60.0% 3FG % 1st Half: 7-14 50.0% FT % 1st Half: 13-16 81.3% Officials: Tommy Nunez, Jimmy (2nd 2nd Casas	l half: 15 l half: 0 l half: 11 , Horace :	-41 36.6 -5 0.0 -13 84.6	5% Gan 0% Gan	ne: 3 ne: 7	3-71 7-19	46 36	.5% .8%	97	18	17	0	C	Deadball ebounds
FG % 1st Half: 18-30 60.0% 3FG % 1st Half: 7-14 50.0% FT % 1st Half: 13-16 81.3%	2nd 2nd Casas	l half: 15 l half: 0 l half: 11 , Horace :	-41 36.6 -5 0.0 -13 84.6	5% Gan 0% Gan	ne: 3 ne: 7	3-71 7-19	46 36	.5% .8%	97	18	17	0	C	Deadball ebounds
FG % 1st Half: 18-30 60.0% 3FG % 1st Half: 7-14 50.0% FT % 1st Half: 13-16 81.3% Officials: Tommy Nunez, Jimmy 0 Technical fouls: Virginia Tech-TE Attendance: 15684	2nd 2nd Casas AM. B	I half: 15 I half: 0 I half: 11 , Horace : YU-None.	-41 36.6 -5 0.0 -13 84.6 Shields	5% Gan 0% Gan	ne: 3 ne: 7	3-71 7-19	46 36	.5% .8% .8%				-	D Ri	Deadball ebounds
FG % 1st Half: 18-30 60.0% 3FG % 1st Half: 7-14 50.0% FT % 1st Half: 13-16 81.3% Officials: Tommy Nunez, Jimmy (Technical fouls: Virginia Tech-TE Attendance: 15684 Score by periods	2nd 2nd Casas AM. B	I half: 15 I half: 0 I half: 11 , Horace S YU-None. 2nd To	-41 36.6 -5 0.0 -13 84.6 Shields otal	5% Gan 0% Gan	ne: 3 ne: 7 ne: 2	3-71 7-19 4-29	46 36 82	.5% .8% .8%	01	f	2nd	Fa	E Ri	Deadball ebounds 1
FG % List Half: 18-30 60.0% 3FG % List Half: 7-14 50.0% FT % List Half: 7-14 50.0% Officials: Tommy Nunez, Jimmy Technical fouls: Virginia Tech-TE Attendance: 15684 Score by periods Virginia Tech	2nd 2nd Casas AM. B 1st 31	I half: 15 I half: 0 I half: 11 , Horace ! YU-None. 2nd To 40 7	-41 36.6 -5 0.0 -13 84.6 Shields Shields	5% Gan 0% Gan	ne: 3 ne: 7 ne: 2	3-71 7-19 4-29 Point	46 36 82	.5% .8% .8%	OI T/	f	2nd Chanc	Fa e Bre	E Ri st	Deadball ebounds 1 Bench
FG % 1st Half: 18-30 60.0% 3FG % 1st Half: 7-14 50.0% FT % 1st Half: 13-16 81.3% Officials: Tommy Nunez, Jimmy (Technical fouls: Virginia Tech-TE Attendance: 15684 Score by periods	2nd 2nd Casas AM. B	I half: 15 I half: 0 I half: 11 , Horace ! YU-None. 2nd To 40 7	-41 36.6 -5 0.0 -13 84.6 Shields otal	5% Gan 0% Gan	ne: 3 ne: 7 ne: 2	3-71 7-19 4-29	46 36 82	.5% .8% .8% In Paint	01	f D C	2nd	Fa	E Ri st sak	Deadball ebounds 1
FG % 1st Half: 18-30 60.0% 3FG % 1st Half: 7-14 50.0% FT % 1st Half: 7-14 50.0% Officials: Tommy Nunez, Jimmy Technical fouls: Virginia Tech-TEL Attendance: 15684 Virginia Tech BYU	2nd 2nd Casas AM. B 1st 31 56	I half: 15 I half: 0 I half: 11 , Horace ! YU-None. 2nd To 40 7	-41 36.6 -5 0.0 -13 84.6 Shields Shields	5% Gan 0% Gan	ne: 3 ne: 7 ne: 2	3-71 7-19 4-29 Point VT	46 36 82	.5% .8% .8% In Paint 30 40	01 T/ 14	f D C)	2nd Chanc 10 18	Fa e Bre	E Ri st sak	Deadball ebounds 1 Bench 27
FG % 1st Half: 18-30 60.0% 3FG % 1st Half: 71-4 50.0% FT % 1st Half: 71-4 50.0% Officials: Tommy Nunez, Jimmy (Technical fouls: Virginia Tech-TE Attendance: 15684 Score by periods Virginia Tech BYU Last FG - VT 2nd-00:06, BYU 2nd-02	2nd 2nd Casas AM. B 1st 31 56 :00.	I half: 15 I half: 0 I half: 11 , Horace 3 YU-None. 3 2nd To 40 7 41 5	-41 36.6 -5 0.0 -13 84.6 Shields Shields	5% Gan 0% Gan	ne: 3 ne: 7 ne: 2	3-71 7-19 4-29 Point VT	46 36 82	.5% .8% .8% In Paint 30 40	01 T/ 14 core ti	f D C 1 ed - 1	2nd Chanc 10 18 0 time	Fa e Bre (IST Bak 5 7	Deadball ebounds 1 Bench 27
FG % 1st Half: 18-30 60.0% 3FG % 1st Half: 7-14 50.0% FT % 1st Half: 7-14 50.0% Officials: Tommy Nunez, Jimmy Technical fouls: Virginia Tech-TEL Attendance: 15684 Virginia Tech BYU	2nd 2nd Casas AM. B 1st 31 56 :00.	I half: 15 I half: 0 I half: 11 , Horace 3 YU-None. 3 2nd To 40 7 41 5	-41 36.6 -5 0.0 -13 84.6 Shields Shields	5% Gan 0% Gan	ne: 3 ne: 7 ne: 2	3-71 7-19 4-29 Point VT	46 36 82	.5% .8% .8% In Paint 30 40	01 T/ 14	f D C 1 ed - 1	2nd Chanc 10 18 0 time	Fa e Bre (IST Bak 5 7	Deadball ebounds 1 Bench 27
FG % Lst Half: 18-30 60.0% 3FG % Lst Half: 7-14 50.0% FT % 1st Half: 7-14 50.0% Officials: Tommy Nunez, Jimmy Technical fouls: Virginia Tech-TEr Attendance: 15684 Score by periods Virginia Tech BYU Last FG - VT 2nd-00:06, BYU 2nd-02 Largest lead - VT None, BYU by 32 2	2nd 2nd Casas AM. B 1st 31 56 :00. nd-15	I half: 15 I half: 10 I half: 11 , Horace 11 YU-None. 12 2nd Tc 40 7 41 5 :21.	-41 36.6 -5 0.0 -13 84.6 Shields I 1 1 7	5% Gan 1% Gan 1% Gan	ne: 3 ne: 7 ne: 2	3-71 7-19 4-29 Point VT BYU	46 36 82	.5% .8% .8% Paint 30 40 S L	01 T/ 14 core ti	f D C 1 ed - 1	2nd Chanc 10 18 0 time	Fa e Bre (L R Sak	Deadball ebounds 1 Bench 27
FG % List Half: 18-30 60.0% 3FG % List Half: 1-14 50.0% FT % List Half: 1-3-16 81.3% Officials: Tommy Nunez, Jimmy Technical fouls: Virginia Tech-TEL Attendance: 15684 Wirginia Tech BYU Last FG - VT 2nd-00:06, BYU 2nd-02 Largest lead - VT None, BYU by 32 2 Official Basketball Box S	2nd 2nd Casas AM. B 1st 31 56 :00. nd-15	I half: 15 I half: 10 I half: 11 , Horace 11 YU-None. 12 2nd Tc 40 7 41 5 :21.	-41 36.6 -5 0.0 -13 84.6 Shields I 1 1 7	5% Gan 1% Gan 1% Gan	ne: 3 ne: 7 ne: 2	3-71 7-19 4-29 Point VT BYU	46 36 82	.5% .8% .8% Paint 30 40 S L	01 T/ 14 core ti	f D C 1 ed - 1	2nd Chanc 10 18 0 time	Fa e Bre (L R Sak	Deadball ebounds 1 Bench 27
FG % Lst Half: 18-30 60.0% 3FG % Lst Half: 7-14 50.0% FT % 1st Half: 7-14 50.0% Officials: Tommy Nunez, Jimmy Technical fouls: Virginia Tech-TEr Attendance: 15684 Score by periods Virginia Tech BYU Last FG - VT 2nd-00:06, BYU 2nd-02 Largest lead - VT None, BYU by 32 2	2nd 2nd Casas AM. B 1st 31 56 :00. nd-15	I half: 15 I half: 10 I half: 11 , Horace 11 YU-None. 12 2nd Tc 40 7 41 5 :21.	-41 36.6 -5 0.0 -13 84.6 Shields I 1 1 7	5% Gan 1% Gan 1% Gan	ne: 3 ne: 7 ne: 2	3-71 7-19 4-29 Point VT BYU	46 36 82	.5% .8% .8% Paint 30 40 S L	01 T/ 14 core ti	f D C 1 ed - 1	2nd Chanc 10 18 0 time	Fa e Bre (L R Sak	Deadball ebounds 1 Bench 27
FG % List Half: 18-30 60.0% 3FG % List Half: 1-14 50.0% FT % List Half: 1-3-16 81.3% Officials: Tommy Nunez, Jimmy Technical fouls: Virginia Tech-TEL Attendance: 15684 Wirginia Tech BYU Last FG - VT 2nd-00:06, BYU 2nd-02 Largest lead - VT None, BYU by 32 2 Official Basketball Box S	2nd 2nd Casas AM. B 1st 31 56 :00. nd-15 	I half: 15 I half: 11 , Horace 9 11 , Horace 9 YU-None. 2nd Tc 40 7 41 5 :21. 5	-41 36.6 -5 0.0 -13 84.6 Shields Male 1 1 7 me Tota	5% Gan Gan 9% Gan	ne: 3 ne: 7 ne: 2	3-71 7-19 4-29 Pointt VT BYU	46 36 82 ss	.5% .8% .8% Paint 30 40 S L	Of T/ 10 14 core ti ead ch	f D C 1 ed - 1	2nd Chanc 10 18 0 time	Fa e Bre (L R Sak	Deadball ebounds 1 Bench 27
FG % 1st Half: 18-30 60.0% 3FG % 1st Half: 7-14 50.0% FT % 1st Half: 13-16 81.3% FT % 1st Half: 13-16 81.3% Officials: Tommy Nunez, Jimmy Technical fouls: Virginia Tech BYU Jimy Last FG - VT 2nd-00:06, BYU 2nd-02 Largest lead - VT None, BYU by 32 2 Official Basketball Box S BYU vs San Francisco D 01/05/13 7:05 pm at Sa Sa	2nd 2nd Casas AM. B 1st 31 56 :00. nd-15 	I half: 15 I half: 11 , Horace 9 11 , Horace 9 YU-None. 2nd Tc 40 7 41 5 :21. 5	-41 36.6 -5 0.0 -13 84.6 Shields Male 1 1 7 me Tota	5% Gan Gan 9% Gan	ne: 3 ne: 7 ne: 2	3-71 7-19 4-29 Pointt VT BYU	46 36 82 ss	.5% .8% .8% Paint 30 40 S L	Of T/ 10 14 core ti ead ch	f D C 1 ed - 1	2nd Chanc 10 18 0 time	Fa e Bre (L R Sak	Deadball ebounds 1 Bench 27
FG % 1st Half: 18-30 60.0% 3FG % 1st Half: 7-14 50.0% FT % 1st Half: 7-14 50.0% Officials: Tommy Nunez, Jimmy (Technical fouls: Virginia Tech-TE Attendance: 15684 Score by periods Wirginia Tech BYU Last FG - VT 2nd-00:06, BYU 2nd-02 Lasrgest lead - VT None, BYU by 32 2 Official Basketball Box S BYU vis San Francisco Dr	2nd 2nd Casas AM. B 1st 31 56 :00. nd-15 	I half: 15 I half: 11 , Horace 9 11 , Horace 9 YU-None. 2nd Tc 40 7 41 5 :21. 5	-41 36.6 -5 0.0 -13 84.6 Shields 	5% Gan Gan 9% Gan	ne: 3 ne: 7 ne: 2	3-71 7-19 4-29 Pointt VT BYU	46 36 82 ss	.5% .8% .8% Paint 30 40 S L	Of T/ 10 14 core ti ead ch	f D C 1 ed - 1	2nd Chanc 10 18 0 time	Fa e Bre (L R Sak	Deadball ebounds 1 Bench 27
FG % 1st Half: 18-30 60.0% 3FG % 1st Half: 7-14 50.0% FT % 1st Half: 13-16 81.3% FT % 1st Half: 13-16 81.3% Officials: Tommy Nunez, Jimmy Technical fouls: Virginia Tech BYU Jimy Last FG - VT 2nd-00:06, BYU 2nd-02 Largest lead - VT None, BYU by 32 2 Official Basketball Box S BYU vs San Francisco D 01/05/13 7:05 pm at Sa Sa	2nd 2nd Casas AM. B 1st 31 56 :00. nd-15 	I half: 15 I half: 10 I half: 11 , Horace 9 YU-None. 2nd Tc 40 7 41 5 :21. 5	-41 36.6 -5 0.0 -13 84.6 Shields Male 1 1 7 me Tota	5% Gan Gan 9% Gan	ne: 3 ne: 7 ne: 2	3-71 7-19 4-29 Pointt VT BYU	46 36 82 s	.5% .8% .8% Paint 30 40 S L	Of T/ 10 14 core ti ead ch	f D C 1 ed - 1	2nd Chanc 10 18 0 time	Fa e Bre (L R Sak	Deadball ebounds 1 Bench 27
FG % 1st Half: 18-30 60.0% 3FG % 1st Half: 7-14 50.0% FT % 1st Half: 13-16 81.3% FT % 1st Half: 13-16 81.3% Officials: Tommy Nunez, Jimmy Technical fouls: Virginia Tech BYU Jimy Last FG - VT 2nd-00:06, BYU 2nd-02 Largest lead - VT None, BYU by 32 2 Official Basketball Box S BYU vs San Francisco D 01/05/13 7:05 pm at Sa Sa	2nd 2nd Casas AM. B 1st 31 56 :00. nd-15 	I half: 15 I half: 10 half: 11 , Horace 3 YU-None. 3 2nd 7 40 7 41 5 :21. 3 e Gair Gair rancisc Total	-41 36.6 -5 0.0 -13 84.6 Shields tal /1 77 me Tota o, CA (5% Gan Gan 9% Gan	ne: 3 ne: 7 ne: 2	3-71 7-19 4-29 Point VT BYU Stat	46 36 82 s	.5% .8% .8% Paint 30 40 S L	Of T/ 10 14 core ti ead ch	f D C 1 ed - 1	2nd Chanc 10 18 0 time	Fa e Bre es. times	L R Sak	Deadball ebounds 1 Bench 27
FG % 1st Half: 18-30 60.0% 3FG % 1st Half: 7-14 50.0% FT % 1st Half: 7-14 50.0% Officials: Tommy Nunez, Jimmy (Technical fouls: Virginia Tech-TE Attendance: 15684 Score by periods Virginia Tech BYU Largest lead - VT None, BYU by 32 2 Official Basketball Box S BYU vs San Francisco Dr 01/05/13 7:05 pm at Se BYU 80 • 12-4 (2-0) ## Player	2nd 2nd Casas AM. B 1st 31 56 :00. nd-15 	I half: 15 I half: 10 half: 11 , Horace S YU-None. 2nd Tc 2nd Tc 40 7 41 5 :21. rancisc Total FG-FGA	-41 36.6 -5 0.0 -13 84.6 Shields tal /1 /7 me Tot: o, CA (3-Ptr FG-FGA	9% Gan 9% Gan 9% Gan 9% Gan 9% Gan	ne: 3 ne: 7 ne: 2 nal s ial G Reb	3-711 7-19 4-29 Point VT BYU Stat	46 36 82 ss tisti nas ds Tot	.5% .8% .8% Paint 30 40 S L ics ium]	O T/ 1' core ti ead ch	f C C C 1 ed - I ange	2nd Chanc 10 18 0 tim d - 0	Fa e Bre es. times Blk	sst eak 5 7	Bench 27 17
FG % 1st Half: 18-30 60.0% 3FG % 1st Half: 71-4 50.0% FT % 1st Half: 71-4 50.0% Officials: Tommy Nunez, Jimmy (Technical fouls: Virginia Tech-Tech Attendance: 15684 Score by periods Virginia Tech BYU Last FG - VT 2nd-00:06, BYU 2nd-02 Largest lead - VT None, BYU by 32 2 Official Basketball Box S BYU vs San Francisco Dr 01/05/13 7:05 pm at Sa BYU 80 • 12-4 (2-0) ## Player 00 DAVIES, Brandon	2nd 2nd Casas AM. B 1st 31 56 :00. nd-15 :00. nd-15	I half: 10 I half: 11 , Horace: 11 YU-None. 20 2nd 7 40 7 41 5 :21. 21. e Gai rancisc Total FG-FGA 2-8	-41 36.6 -5 0.0 -13 84.6 Shields tal '1 '7 me Tota o, CA (3-Ptr FG-FGA 0-1	9% Gan 9%	ne: 3 ne: 7 ne: 2 nal S ial G Reb Off	3-71 7-19 4-29 Point VT BYU Stat	46 36 82 ss tisti nas ds <u>Tot</u> 2	.5% .8% .8% Paint 30 40 S L ics ium	Of T// 14 2 core ti ead ch	f D C 1 ed - I ange	2nd Chanc 10 18 0 time d - 0 <u>TO</u> 3	Fa e Bre es. times	sst eak 5 7	Deadball ebounds 1 Bench 27 17
FG % 1st Half: 18-30 60.0% 3FG % 1st Half: 71-4 50.0% FT % 1st Half: 71-4 50.0% Officials: Tommy Nunez, Jimmy T Technical fouls: Virginia Tech-TEL Attendance: 15684 Virginia Tech BYU Last FG - VT 2nd-00:06, BYU 2nd-02 Largest lead - VT None, BYU by 32 2 Official Basketball Box S BYU vs San Francisco Dr 01/05/13 7:05 pm at Se BYU 80 • 12-4 (2-0) ## Player 00 DAVIES, Brandon 03 HAWS, Tyler	2nd 2nd Casas AM. B 1st 31 56 :00. nd-15 GCOPG DINS in Fi	I half: 15 I half: 0 half: 11 , Horace: 3 YU-None. 2 2nd 7 40 7 41 5 :21. 5 rancisc 7 Total FG-FGA FG-FGA 2-8 9-20 9-20	-41 36.6 -5 0.0 -13 84.6 Shields 	9% Gan 9%	ne: 3 ne: 2 ne: 2 nal 9 nal 9 nal 9 0ff 1 0	3-711 7-19 4-29 4-29 8YU Stat 9YU Stat 900un Def 1 4	46 36 82 ss tisti nas ds Tot 2 4	.5% .8% .8% Paint 30 40 S L L ics ium) PF 5 1	Of T/ 14 2 core ti ead ch TP 6 22	f O C H ed - I ange	2nd Chanc 10 18 0 time d - 0 <u>TO</u> 3 1	Fa e Bro es. times Blk 0 0	sst sst sak 5 7 7	Min 17 37
FG % 1st Half: 18-30 60.0% 3FG % 1st Half: 71-4 50.0% FT % 1st Half: 71-4 50.0% Officials: Tommy Nunez, Jimmy (Technical fouls: Virginia Tech-TE: Attendance: 15684 Score by periods Wirginia Tech BYU Last FG - VT 2nd-00:06, BYU 2nd-02 Last FG - VT 2nd-00:06, BYU 2nd-02 Last FG - VT 2nd-00:06, BYU 2nd-02 EBYU vs San Francisco Dr 01/05/13 7:05 pm at Sa BYU 80 • 12-4 (2-0) ## Player 00 DAVIES, Brandon 03 HAWS, Tyler 10 CARLINO, Matt	2nd 2nd Casas AM. B 1st 31 56 :00. nd-15 56 core 5 core 5 sin F	I half: 15 I half: 10 I half: 11 , Horace: YU-None. YU-None. 2 40 7 41 5 :21. 2 rancisc 7 Total FG-FGA 9-20 8-15	-41 36.6 -5 0.0 -13 84.6 Shields 	9% Gan 9%	ne: 3 ne: 7 ne: 2 nal S ial G Reb Off	3-711 7-19 4-29 4-29 8yU Stat ymu Def 1 4 6	46 36 82 ss tisti nas ds <u>Tot</u> 2 4 7	.5% .8% .8% .8% .0 .0 .0 .0 .0 .0 .0 .0 .0 .0 .0 .0 .0	00 T/ 11 1- core ti ead ch TP 6 22 22	f C C) t ed - I ange A 3 1 4	2nd Chanc 10 18 0 time d - 0 TO 3 1 1	Fa e Bra es. times Blk 0	st ast ask 57	Min 17 37 38
FG % 1st Half: 18-30 60.0% 3FG % 1st Half: 714 50.0% FT % 1st Half: 714 50.0% FT % 1st Half: 13-16 81.3% Officials: Tommy Nunez, Jimmy 1 Technical fouls: Virginia Tech-TE: Attendance: 15684 Score by periods Virginia Tech BYU Last FG - VT 2nd-00:06, BYU 2nd-02 Largest lead - VT None, BYU by 32 2 Official Basketball Box S BYU so San Francisco Dr 01/05/13 7:05 pm at Sa BYU 80 • 12-4 (2-0) ## Player 00 DAVIES, Brandon 03 HAWS, Tyler 10 CARLINO, Matt 12 SHARP, Josh	2nd 2nd 2nd 2nd 2nd 2nd 2nd 2nd 2nd 2nd	I half: 15 half: 0 I half: 11 , Horace 1 YU-None. 2nd Tc 40 2 21. e Gau rancisc Total FG-FGA 2-8 9-20 8-15 3-4	-41 36.6 -5 0.0 -13 84.6 Shields 	630 19% Gan 19% Gan	ne: 3 ne: 7 ne: 2 nal 9 al G Net Off 0 1 4	3-711 7-19 4-29 VT BYU Stat ymi Def 1 4 6 6	466 366 82 ss tisti ads Tot 2 4 7 10	.5% .8% .8% Paint 30 40 S L ics ium) 7 5 1 2 1	00 T/ 11 2 core ti ead ch TP 6 22 22 6	f C C) t ed - I ange A 3 1 4 0	2nd Chanc 10 18 0 tim d - 0 TO 3 1 1 2	Fa e Bre es. times Blk 0 0 0 0	st ast 224k 557	Peadball ebounds 1 Bench 27 17 Min 17 37 38 35
FG % LSt Half: 18-30 60.0% 3FG % LSt Half: 1-14 50.0% FT % LSt Half: 1-31-6 81.3% Officials: Tomy Nunez, Jimmy Technical fouls: Virginia Tech-TEL Attendance: 15684 Score by periods Virginia Tech BYU Largest lead - VT None, BYU by 32 Official Basketball Box S BYU vs San Francisco Dr 01/05/13 7:05 pm at Sc BYU 80 • 12-4 (2-0) ## Player 0 DAVIES, Brandon 03 HAWS, Tyler 10 10 CARLINO, Matt 12 2 SHARP, Josh 13	2nd 2nd 2nd 2nd 2nd 2nd 2nd 2nd 2nd 2nd	Inalf: 15 Inalf: 0 Inalf: 0 Inalf: 0 Inalf: 11 , Horace 1 YU-None. 2nd Tc 40 7 41 5 :21. e Gai FG-FGA P-20 8-15 3-4 6-8	-41 36.6 -5 0.0 -13 84.6 Shields 	9% Gan 9% Gan 9% Gan 9% Gan 9% Gan 12-5 10 1-2	ne: 3 ne: 2 ne: 2 nal S al G 0ff 1 0 1 4 1	3-71 7-19 4-29 4-29 Stat ymu Def 1 4 6 6 6	46 36 82 ss tisti nas ds Tot 2 4 7 10 7	.5% .8% .8% Paint 30 40 S L ics ium) 5 1 2 1 2	00 T/ 11 core ti ead ch TP 6 22 22 6 16	f c c c c c c c c c c c c c c c c c c c	2nd Chanc 10 18 0 timm d - 0 TO 3 1 1 2 1 2 1	Fa e Bre es. times Blk 0 0 0 0 1	st ast 2 3 5 7 7	Min 17 37 38 35 34
FG % 1st Half: 18-30 60.0% 3FG % 1st Half: 7-14 50.0% FT % 1st Half: 7-14 50.0% Officials: Tommy Nunez, Jimmy (Technical fouls: Virginia Tech-TE Attendance: 15684 Score by periods Virginia Tech BYU Last FG - VT 2nd-00:06, BYU 2nd-02 Largest lead - VT None, BYU by 32 2 Official Basketball Box S BYU s San Francisco Dr 01/05/13 7:05 pm at Sa BYU 80 • 12-4 (2-0) ## Player 00 CARLINO, Matt 12 SHARP, Josh 13 ZYLSTRA, Brock 10 ELGADO, Raul	2nd 2nd 2nd 2nd 2nd 2nd 2nd 2nd 2nd 2nd	half: 15 half: 0 half: 11 , Horace 1 yVU-None. 2nd Tc 40 Z 41 S :21. e Gau rancisc Total FG-FGA 2-8 9-20 8-15 3-4 6-8 0-1	-41 36.6 -5 0.0 -13 84.6 Shields -13 84.6 Shields -11 -7 	9% Gan	ne: 3 ne: 7 ne: 2 nal S ial G Ret Off 1 0 1 4 1 0	3-71 7-19 4-29 VT BYU Stat ymu Def 1 4 6 6 6 0	466 362 82 ss tisti nas ds Tot 2 4 7 10 7 0	.5% .8% .8% In Paint 30 40 S L L S S I I S 1 2 1 2 0	00 T// 11 1- core ti ead ch P 6 22 22 22 6 16 16 0	f C C C C C C C C C C C C C C C C C C C	2nd Chanc 10 18 0 timm d - 0 TO 3 1 1 2 1 0	Fa e Bre es. times Blk 0 0 0 0 0 1	st ast 2 3 5 7 7	Min 17 37 38 35 34 6
FG % 1st Half: 18-30 60.0% 3FG % 1st Half: 7.14 50.0% FT % 1st Half: 7.14 50.0% FT % 1st Half: 13-16 81.3% Officials: Tommy Nunez, Jimmy 1 Technical fouls: Virginia Tech-TE Attendance: 15684 Score by periods Virginia Tech BYU Last FG - VT 2nd-00:06, BYU 2nd-02 Largest lead - VT None, BYU by 32 2 Official Basketball Box S BYU so San Francisco Do 01/05/13 7:05 pm at Se BYU 80 • 12-4 (2-0) ## Player 00 DAVIES, Brandon 03 HAWS, Tyler 10 CARLINO, Matt 12 SHARP, Josh 13 ZYLSTRA, Brock 01 CBLGADO, Raul 02 CUSICK, Craig	2nd 2nd 2nd 2nd 2nd 2nd 2nd 2nd 2nd 2nd	Italf: 15 half: 0 half: 0 half: 11 , Horace S YU-None. 2nd TC 41 \$:21. ************************************	-41 36.6. -5 0.0.7 -13 84.6. Shields 	6 Gan 9% Gan 9% Gan 9% Gan 9% Gan 9% Gan 9% 9% 9% 9% 9% 9% 9% 9% 9% 9%	ne: 3 ne: 7 ne: 2 nal ! al G 0 1 0 1 4 1 0 0 0 1 0 0 0 1 0 0 0 1 0 0 0 1 0 0 0 0 0 0 0 0 0 0 0 0 0	3-71 7-19 4-29 VT BYU Stat ymi Def 1 4 6 6 6 6 6 0 4	466 362 82 ss tisti nas ds Tot 2 4 7 10 7 0 4	.5% .8% .8% In Paint 30 40 S L C S ium) 5 1 2 1 2 1 2 0 1	00 T/ 11 1- 20 20 20 6 10 10 10 10 10 10 10 10 10 10 10 10 10	f 0 c ed - I ange A 3 1 4 0 1 1 0	2nd Chanc 10 18 0 time d - 0 TO 3 1 1 1 2 1 0 0 0	Fa e Bre times Blk 0 0 0 0 1 0 0 0	st aak 5 7	Min 17 8 8 8 9 17 17 17 17 17 17 17 17 17 17 17 17 17
FG % 1st Half: 18-30 60.0% 3FG % 1st Half: 7-14 50.0% FT % 1st Half: 7-14 50.0% Officials: Tommy Nunez, Jimmy (Technical fouls: Virginia Tech-TE: Attendance: 15684 Score by periods Wirginia Tech BYU Last FG - VT 2nd-00:06, BYU 2nd-02 Last FG - VT 2nd-00:06, BYU 2nd-02 Last FG - VT 2nd-00:06, BYU 2nd-02 Last FG - VT 2nd-00:06, BYU 2nd-02 BYU vs San Francisco Dr 01/05/13 7:05 pm at Se BYU 80 • 12-4 (2-0) ## Player 00 DAVIES, Brandon 03 HAWS, Tyler 10 CARLINO, Matt 12 SHARP, Josh 13 ZYLSTRA, Brock 01 DELGADO, Raul 02 WINDER, Anson	2nd 2nd 2nd 2nd 2nd 2nd 2nd 2nd 2nd 2nd	half: 15 half: 0 half: 11 half: 0 half: 11 half: 0 half: 11 half: 0 half: 11 half: 1	-41 36.6.5 -5 0.0.7 -13 84.6 shields 	6 Gan 1% Gan	ne: 3 ne: 2 nal S al G Ret Off 1 0 1 4 1 0 0 1 4 1 0 0 1 4 1 0 0 1 4 1 0 0 1 1 1 1 1 1 1 1 1 1 1 1 1	3-71 7-19 4-29 VT BYU Stat ymi Def 1 4 6 6 6 6 6 6 0 4 0	466 362 82 ss tisti ds <u>Tot</u> 2 4 7 10 7 0 4 1	.5% .8% .8% Paint 30 40 S L ics ium) 5 1 2 1 2 1 2 1 2 1 1 2 0 1 1	00 T/ 11 1- core ti ead ch P 6 22 22 6 16 0 0 4 4 0	f C C C C C C C C C C C C C C C C C C C	2nd Chanc 10 18 0 time d - 0 TO 3 1 1 2 1 0 0 1 1 1 2 1 0 0 1 1 1 1 1 1 1 1 1 1 1 1 1	Fa e Bre es. times Blk 0 0 0 0 0 0 0 0 0 0 0 0 0 0 0 0 0 0 0	sst aak 57	Bench 27 17 Min 17 38 35 34 6 17 1
FG % 1st Half: 18-30 60.0% 3FG % 1st Half: 714 50.0% FT % 1st Half: 714 50.0% FT % 1st Half: 13-16 81.3% Officials: Tommy Nunez, Jimmy 1 Technical fouls: Virginia Tech-TE; Attendance: 15684 Score by periods Virginia Tech BYU Last FG - VT 2nd-00:06, BYU 2nd-02 Largest led - VT None, BYU by 322 Control Score Sco	2nd 2nd 2nd 2nd 2nd 2nd 2nd 2nd 2nd 2nd	half: 15 half: 0 half: 11 yU-None. 2nd To 40 7 41 5 :21. 2nd To 41 5 :21. 2nd To 40 7 41 5 :21. 2nd To 40 7 41 5 :21. 2nd To 40 7 41 5 :21. 2nd To 40 7 241 5 :21. 2nd To 40 7 21. 2nd To 40 7 21. 2nd To 40 7 21. 2nd To 40 7 21. 2nd To 40 7 21. 2nd To 40 7 21. 2nd To 40. 2nd To 40 7 21. 2nd To 400 7 21. 2nd To 400 7 21. 2nd To 400 7 7	-41 36.6. -5 0.0.7 -113 84.6 -113 84.6 -	% Gan % Gan % Gan s% Gan s% fT-FTA 4-6 0-1 1-2 0-0 1-2 0-0 0-0	ne: 3 ne: 7 ne: 2 nal 9 nal 9 nal 9 nal 9 1 0 1 4 1 0 0 1 1 1	3-71 7-19 4-29 VT BYU Stat 9 00un Def 1 4 6 6 6 6 0 4 0 1	466 362 82 ss tisti ads <u>Tot</u> 2 4 7 10 7 0 4 1 2	.5% .8% .8% In Paint 30 40 S L I ics ium 5 1 2 1 2 0 1 1 1 1	O(T// 1/1 core ti ti ead ch 7/ 6 222 22 6 16 0 4 0 4 0 2	f c c c c c c c c c c c c c c c c c c c	2nd Chance 10 13 0 tim d - 0 TO 3 1 1 2 1 0 0 0 1 1 1 1 1 1 0 1 0 1 1 1 1 0 1 0 1 1 1 1 1 0 1 1 1 1 0 0 0 1 1 1 1 0 0 0 0 1 1 1 0 0 0 0 1 1 1 0 0 0 0 1 1 1 0 0 0 0 0 1 1 1 0 0 0 0 0 0 1 1 1 0 0 0 0 0 1 1 1 0 0 0 0 0 1 1 1 0 0 0 1 1 1 1 1 1 1 1 1 1 1 1 1	Fa e Brok es. times Blk 0 0 0 0 0 0 0 0 0 0 0 0 0 0 0 0 0 0 0	st R Stl 0 0 2 0 0 0 0 0 0 0 0 0 0 0 0 0 0 0 0	Min 17 17 17 17 17 17 17 17 17 17 17 17 17
FG % 1st Half: 18-30 60.0% 3FG % 1st Half: 7-14 50.0% FT % 1st Half: 7-14 50.0% Officials: Tommy Nune2, Jimmy (Technical fouls: Virginia Tech-TE Attendance: 15684 Score by periods Virginia Tech BYU Largest lead - VT None, BYU by 32 2 Official Basketball Box S BYU vs San Francisco Dr 01/05/13 7:05 pm at Se BYU 80 ● 12-4 (2-0) ## Player 10 CARLINO, Matt 12 SHARP, Josh 13 ZYLSTRA, Brock 10 EUGADO, Craig 20 WINDER, Anson 33 AUSTIN, Nate 42 HARWARD, Ian	2nd 2nd 2nd 2nd 2nd 2nd 2nd 2nd 2nd 2nd	half: 15 half: 0 half: 11 half: 11 half	-41 36.6.5 -5 0.0.7 -5 0	% Gan % Gan % Gan shift of the second shift of	ne: 3 ne: 7 ne: 2 ne: 2 ne: 2 ne: 2 ne: 2 ne: 2 ne: 2 ne: 1 ne: 1 ne: 1 ne: 1 ne: 1 ne: 2	3-71 7-19 4-29 VT BYU Stat 0000 1 4 6 6 6 6 0 4 0 1 0	466 363 82 ss tisti nas ds Tot 2 4 7 10 7 0 4 1 2 0	.5% .8% .8% In Paint 30 40 S L ics ium) F 5 1 2 1 2 1 2 0 1 1 1 2 2	0 T/ 11 12 12 core ti ead ch 22 22 22 22 22 22 22 6 16 0 4 4 0 0 2 0	f co co to	2nd Chance 10 10 11 18 0 timmed - 0 TO 3 11 1 2 11 0 0 0 0 0 0 0 0 0 0 0 0 0	Fa e Brok times Blk 0 0 0 0 0 0 0 0 0 0 0 0 0 0 0 0 0 0 0	st R Stl 0 0 0 2 0 0 0 0 0 0 0 0 0 0 0 0 0 0 0	Min 17 37 38 35 34 6 17 11 0 1
FG % 1st Half: 18-30 60.0% 3FG % 1st Half: 18-30 60.0% 3FG % 1st Half: 7-14 50.0% Officials: Tommy Nunez, Jimmy (Technical fouls: Virginia Tech-TE Attendance: 15684 Score by periods Wirginia Tech BYU Last FG - VT 2nd-00:06, BYU 2nd-02 Largest lead - VT None, BYU by 32 2 Official Basketball Box S BYU vs San Francisco Dr 01/05/13 7:05 pm at Sa BYU 80 ● 12-4 (2-0) ## Player 00 DAVIES, Brandon 03 HAWS, Tyler 10 CARLINO, Matt 12 SHARP, Josh 13 ZYLSTRA, Brock 10 DELGADO, Raul 10 CUSICK, Craig 20 WINDER, Anson 33 AUSTIN, Nate 24 HARWARD, Ian 44 KAUFUSI, Bronson	2nd 2nd 2nd 2nd 2nd 2nd 2nd 2nd 2nd 2nd	half: 15 half: 0 half: 11 yU-None. 2nd To 40 7 41 5 :21. 2nd To 41 5 :21. 2nd To 40 7 41 5 :21. 2nd To 40 7 41 5 :21. 2nd To 40 7 41 5 :21. 2nd To 40 7 241 5 :21. 2nd To 40 7 21. 2nd To 40 7 21. 2nd To 40 7 21. 2nd To 40 7 21. 2nd To 40 7 21. 2nd To 40 7 21. 2nd To 40. 2nd To 40 7 21. 2nd To 400 7 21. 2nd To 400 7 21. 2nd To 400 7 7	-41 36.6. -5 0.0.7 -113 84.6 -113 84.6 -	% Gan % Gan % Gan s% Gan s% fT-FTA 4-6 0-1 1-2 0-0 1-2 0-0 0-0	ne: 3 ne: 7 ne: 2 nal S al G 0ff 1 0 1 4 1 0 0 1 1 0 1 1 0 1 1 0 1 1 0 1 1 0 1 1 0 1 1 0 1 1 1 1 1 1 1 1 1 1 1 1 1	3-71 7-19 4-29 VT BYU Stat 9 00un Def 1 4 6 6 6 6 0 4 0 1 0 0 0	466 363 82 ss tisti nas ds Tot 2 4 7 10 7 0 4 1 2 0 4 1 2 0 1	.5% .8% .8% In Paint 30 40 S L I ics ium 5 1 2 1 2 0 1 1 1 1	O(T// 1/1 core ti ti ead ch 7/ 6 222 22 6 16 0 4 0 4 0 2	f c c c c c c c c c c c c c c c c c c c	2nd Chance 10 13 0 tim d - 0 TO 3 1 1 2 1 0 0 0 1 1 1 1 1 1 0 1 1 1 1 1 0 1 0 1 1 1 1 1 1 0 1 1 1 1 0 1 1 1 1 0 0 0 1 1 1 1 0 0 0 1 1 1 1 0 0 0 0 1 1 1 1 0 0 0 0 0 1 1 1 0 0 0 0 0 0 1 1 1 0 0 0 0 0 1 1 1 0 0 0 0 1 1 1 0 0 0 0 1 1 1 1 1 1 1 1 1 1 1 1 1	Fa e Brok times Blk 0 0 0 0 0 0 0 0 0 0 0 0 0 0 0 0 0 0 0	st R Stl 0 0 2 0 0 0 0 0 0 0 0 0 0 0 0 0 0 0 0	Min 17 17 17 17 17 17 17 17 17 17 17 17 17
FG % 1st Half: 18-30 60.0% 3FG % 1st Half: 714 50.0% FT % 1st Half: 714 50.0% FT % 1st Half: 13-16 81.3% Officials: Tommy Nunez, Jimmy 1 Technical fouls: Virginia Tech-TE: Attendance: 15684 Score by periods Virginia Tech BYU Last FG - VT 2nd-00:06, BYU 2nd-02 Largest lead - VT None, BYU by 322 Official Basketball Box S BYU so San Francisco Dr 01/05/13 7:05 pm at Sa BYU 80 ● 12-4 (2-0) ## Player 00 DAVIES, Brandon 03 HAWS, Tyler 10 CARLINO, Matt 12 SHARP, Josh 13 ZYLSTRA, Brock 10 DELGADO, Raul 02 CUSICK, Craig 10 WINDER, Anson 13 AUSTIN, Nate 14 KAUFUSI, Bronson Team	2nd 2nd 2nd 2nd 2nd 2nd 2nd 2nd 2nd 2nd	half: 15 half: 0 half: 11 half: 11 yu-None. 2nd Tc 41 5 :21. 21. 21. 21. 21. 21. 21. 21. 21. 21.	-41 36.6.5 -5 0.0.7 -13 84.6 -13	% Gan % Gan % Gan second second % Gan second % Gan % Gan Second % Second % Second	ne: 3 ne: 7 ne: 2 nal 9 nal 9 nal 9 nal 9 1 0 1 1 0 1 1 0 1 1 0 0 1 1 0 0 1 1 0 0 1 0 0 1 0 0 1 0 0 0 1 0 0 0 1 0 0 0 1 0	3-71 7-19 4-29 4-29 Stat ymu 5 5 5 5 5 6 6 6 6 6 6 6 6 6 6 6 0 4 0 1 0 0 0 0 0	466 363 82 ss tisti nas ds Tot 2 4 7 10 7 0 4 1 2 0 4 1 0 7 0 1 0	.5% .8% .8% Paints 30 40 S L L S S 1 2 1 2 2 0 1 1 1 2 0 1 1 1 2 0	OTT// 1/1 1/1 core ti ti ead ch TP 6 22 222 6 16 0 0 2 2 22 6 16 0 0 2 2 2 2 2 2 6 10 0 0 2 2 2 2 2 2 6 10 0 0 2 2 2 2 2 2 2 2 2 2 2 2 2 2 2 2	f c0 + ed - 1 ange A 3 1 1 4 0 0 1 1 1 0 0 0 0 0	2nd Chance 10 18 0 time d - 0 TO 3 1 1 2 1 0 0 0 1 0 0 0 0 0 0 0 0 0 0 0 0 0	Faa e Bree es. times Blk 0 0 0 0 0 0 0 0 0 0 0 0 0 0 0 0 0 0 0	Stl 0 0 0 0 0 0 0 0 0 0 0 0 0 0 0 0 0 0 0	Bench 27 17 Min 17 37 38 35 34 6 17 11 10 11 4
FG % 1st Half: 18-30 60.0% 3FG % 1st Half: 18-30 60.0% 3FG % 1st Half: 7-14 50.0% Officials: Tommy Nunez, Jimmy (Technical fouls: Virginia Tech-TE Attendance: 15684 Score by periods Wirginia Tech BYU Last FG - VT 2nd-00:06, BYU 2nd-02 Largest lead - VT None, BYU by 32 2 Official Basketball Box S BYU vs San Francisco Dr 01/05/13 7:05 pm at Sa BYU 80 ● 12-4 (2-0) ## Player 00 DAVIES, Brandon 03 HAWS, Tyler 10 CARLINO, Matt 12 SHARP, Josh 13 ZYLSTRA, Brock 10 DELGADO, Raul 10 CUSICK, Craig 20 WINDER, Anson 33 AUSTIN, Nate 24 HARWARD, Ian 44 KAUFUSI, Bronson	2nd 2nd 2nd 2nd 2nd 2nd 2nd 2nd 2nd 2nd	half: 15 half: 0 half: 11 half: 11 half	-41 36.6.5 -5 0.0.7 -13 84.6 -13	% Gan % Gan % Gan shift of the second shift of	ne: 3 ne: 7 ne: 2 nal 9 nal 9 nal 9 nal 9 1 0 1 1 0 1 1 0 1 1 0 0 1 1 0 0 1 1 0 0 1 0 0 1 0 0 1 0 0 0 1 0 0 0 1 0 0 0 1 0	3-71 7-19 4-29 VT BYU Stat 9 00un Def 1 4 6 6 6 6 0 4 0 1 0 0 0	466 363 82 ss tisti nas ds Tot 2 4 7 10 7 0 4 1 2 0 4 1 2 0 1	.5% .8% .8% Paints 30 40 S L L S S 1 2 1 2 2 0 1 1 1 2 0 1 1 1 2 0	00 T/ 11 12 12 core ti ead ch 22 22 22 22 22 22 22 2 2 2 2 2 2 2 2	f c0 + ed - 1 ange A 3 1 1 4 0 0 1 1 1 0 0 0 0 0	2nd Chance 10 10 11 18 0 timmed - 0 TO 3 11 1 2 11 0 0 0 0 0 0 0 0 0 0 0 0 0	Fa e Brok times Blk 0 0 0 0 0 0 0 0 0 0 0 0 0 0 0 0 0 0 0	st R Stl 0 0 0 2 0 0 0 0 0 0 0 0 0 0 0 0 0 0 0	Bench 27 17 Min 17 37 38 35 34 6 17 11 10 11 4
FG % 1st Half: 18-30 60.0% 3FG % 1st Half: 13-16 81.3% Officials: Tommy Nunez, Jimmy 1 Technical fouls: Virginia Tech-TE Attendance: 15684 Score by periods Virginia Tech BYU Last FG - VT 2nd-00:06, BYU 2nd-02 Largest lead - VT None, BYU by 32 2 Official Basketball Box S BYU vs San Francisco Dr 01/05/13 7:05 pm at Sa BYU 80 ● 12-4 (2-0) ## Player 00 DAVIES, Brandon 03 HAWS, Tyler 10 CARLINO, Matt 12 SHARP, Josh 13 ZYLSTRA, Brock 01 DELGADO, Raul 02 CUSICK, Craig 20 WINDER, Anson 13 AUSTIN, Nate 14 HARWARD, Ian 4 KAUFUSI, Bronson Team Totals	2nd 2nd 2asas 2asas 31 56 :00. nd-15 :00. nd-15 :00. score cons ::::::::::::::::::::::::::::::::::::	half: 15 half: 0 half: 0 half: 11 yU-None. 2nd Tc 40 7 41 9 :21. 21. 21. 21. 21. 21. 21. 21. 21. 21.	-41 36.6. -5 0.0.7 -113 84.6 -113 84.6 -114 -114 -114 -114	% Gan % Gan % Gan als Fi Memori 1-2 0-0 0-0 0-0 0-0 0-0 11-20	ne: 3 ne: 7 ne: 2 al G 0ff 1 0 1 4 1 0 0 1 1 1 0 0 1 1 1 0 0 1 1 0 1 1 0 0 1 1 0 0 1 1	3-71 7-19 4-29 9 4-29 8 YU Stat 9 0 0 1 4 6 6 6 6 6 6 0 4 0 0 1 0 0 0 2 8	466 363 363 82 ss tisti ads Tot 2 4 7 10 7 0 4 1 1 0 3 8	.5% .8% .8% Paint 30 40 5 1 2 1 2 1 2 1 1 1 1 2 0 1 1 1 1 2 0 1 1 1 1	OTT// 1/1 1/1 core ti ti ead ch TP 6 22 222 6 16 0 0 2 2 22 6 16 0 0 2 2 2 2 2 2 6 10 0 0 2 2 2 2 2 2 6 10 0 0 2 2 2 2 2 2 2 2 2 2 2 2 2 2 2 2	f c0 + ed - 1 ange A 3 1 1 4 0 0 1 1 1 0 0 0 0 0	2nd Chance 10 18 0 time d - 0 TO 3 1 1 2 1 0 0 0 1 0 0 0 0 0 0 0 0 0 0 0 0 0	Faa e Bree es. times Blk 0 0 0 0 0 0 0 0 0 0 0 0 0 0 0 0 0 0 0	Stl 00 00 00 00 00 00 00 00 00 00 00 00 00	Bench 27 17 Min 17 37 38 35 34 6 17 1 10 1 4 2200
FG % 1st Half: 18-30 60.0% 3FG % 1st Half: 18-30 60.0% 3FG % 1st Half: 7-14 50.0% Officials: Tommy Nunez, Jimmy (Technical fouls: Virginia Tech-TE Attendance: 15684 Score by periods Virginia Tech BYU Last FG - VT 2nd-00:06, BYU 2nd-02 Last FG - VT 2nd-00:06, BYU 2nd-02 Last FG - VT 2nd-00:06, BYU 2nd-02 Last FG - VT 2nd-00:06, BYU 2nd-02 BYU vs San Francisco Dr 01/05/13 7:05 pm at Sa BYU 80 ● 12-4 (2-0) ## Player 00 DAVIES, Brandon 03 HAWS, Tyler 10 CARLINO, Matt 12 SHARP, Josh 13 ZYLSTRA, Brock 10 DELGADO, Raul 10 CUSICK, Craig 20 WINDER, Anson 33 AUSTIN, Nate 24 HARWARD, Ian 44 KAUFUSI, Bronson Team Totals FG % 1st Half: 14-32 43.8%	2nd 2nd 2nd 2asas AM. B 1st 31 56 :00. nd-15 :00. nd-15 :00. score ons in Fi	$\begin{array}{c c c c c c c c c c c c c c c c c c c $	-41 36.6. -5 0.0.7 -113 84.6 -113 84.6 -114 -114 -114 -114	% Gan % Gan % Gan als Fi Memori FT-FTA 2-3 3-6 0-1 1-2 0-0 0-0 0-0 0-0 0-0 0-0 11-20 0-0 3% Gan	ne: 3 ne: 7 ne: 2 nal 9 nal 9 nal 9 nal 9 1 0 1 1 0 1 1 0 1 1 0 0 1 1 0 0 1 1 0 0 1 0 0 1 0 0 1 0 0 0 1 0 0 0 1 0 0 0 1 0	3-71 7-19 4-29 VT BYU Stat 90000 Def 1 4 6 6 6 6 0 1 0 0 1 0 0 2 8 31-63	466 363 82 ss tisti nas ds Tot 2 4 7 0 10 7 0 4 1 2 0 4 3 8 3 4 9 3 4 9	.5% .8% .8% Paints 30 40 S L L S S 1 2 1 2 2 0 1 1 1 2 0 1 1 1 2 0	OTT// 1/1 1/1 core ti ti ead ch TP 6 22 222 6 16 0 0 2 2 22 6 16 0 0 2 2 2 2 2 2 6 10 0 0 2 2 2 2 2 2 6 10 0 0 2 2 2 2 2 2 2 2 2 2 2 2 2 2 2 2	f c0 + ed - 1 ange A 3 1 1 4 0 0 1 1 1 0 0 0 0 0	2nd Chance 10 18 0 time d - 0 TO 3 1 1 2 1 0 0 0 1 0 0 0 0 0 0 0 0 0 0 0 0 0	Faa e Bree es. times Blk 0 0 0 0 0 0 0 0 0 0 0 0 0 0 0 0 0 0 0	stl 8 57 7	Bench 27 17 Min 17 37 38 35 34 6 17 11 0 11 4
FG % 1st Half: 18-30 60.0% 3FG % 1st Half: 18-30 60.0% 3FG % 1st Half: 7-14 50.0% Officials: Tommy Nunez, Jimmy (Technical fouls: Virginia Tech-TE Attendance: 15684 Score by periods Virginia Tech BYU Last FG - VT 2nd-00:06, BYU 2nd-02 Last FG - VT 2nd-00:06, BYU 2nd-02 Last FG - VT 2nd-00:06, BYU 2nd-02 Last FG - VT 2nd-00:06, BYU 2nd-02 BYU vs San Francisco Dr 01/05/13 7:05 pm at Sa BYU 80 ● 12-4 (2-0) ## Player 00 DAVIES, Brandon 03 HAWS, Tyler 10 CARLINO, Matt 12 SHARP, Josh 13 ZYLSTRA, Brock 10 DELGADO, Raul 10 CUSICK, Craig 20 WINDER, Anson 33 AUSTIN, Nate 24 HARWARD, Ian 44 KAUFUSI, Bronson Team Totals FG % 1st Half: 14-32 43.8%	2nd 2nd 2asas AM. B 1st 31 56 ::00. nd-15 ::00. nd-15 ::00. nd-15 ::00. nd-15 ::00. nd-15 ::00. nd-15 ::00. nd-15 ::00. nd-15 ::00. :00. :00. :00. :00. :00. :00. :0	half: 15 half: 0 half: 11 half: 11 yu-None. 2nd Tc 41 5 :21. 21. 21. 21. 21. 21. 21. 21. 21. 21.	-41 36.6.5 -5 0.0.7 -5 0.0.7 -1 3 84.6 -5	% Gan % Gan % Gan als Fi Memori 2-3 3-6 4-6 0-1 1-2 0-0 0-0 0-0 0-0 0-0 0-0 0-0 0-0 0-0 0	ne: 3 ne: 7 ne: 2 nal 9 nal 9 nal 9 nal 9 nal 9 1 0 1 1 0 0 1 1 0 0 1 1 0 0 1 1 0 0 1 1 1 0 0 1 1 1 0 0 1 1 0 0 1 1 0 0 1 1 0 0 1 1 0 0 1 0 1 0 0 1 0 0 1 0 0 1 0 0 0 1 0 0 0 0 1 0	3-71 7-19 4-29 Point VT BYU Stat 9 00 1 4 6 6 6 0 0 1 0 0 0 28 8 1-63 7-18	466 366 82 82 s tisti nas ds Tot 2 4 7 10 7 0 4 1 2 0 4 1 2 0 0 3 8 3 8 3 8 3 8 3 8 2	.5% .8% .8% .8% .0 .0 .0 .0 .0 .0 .0 .0 .0 .0 .0 .0 .0	OTT// 1/1 1/1 core ti ti ead ch TP 6 22 222 6 16 0 0 2 2 22 6 16 0 0 2 2 2 2 2 2 6 10 0 0 2 2 2 2 2 2 6 10 0 0 2 2 2 2 2 2 2 2 2 2 2 2 2 2 2 2	f c0 + ed - 1 ange A 3 1 1 4 0 0 1 1 1 0 0 0 0 0	2nd Chance 10 18 0 time d - 0 TO 3 1 1 2 1 0 0 0 1 0 0 0 0 0 0 0 0 0 0 0 0 0	Faa e Bree es. times Blk 0 0 0 0 0 0 0 0 0 0 0 0 0 0 0 0 0 0 0	stl 8 57 7	Min 1 8 8 9 9 9 9 9 9 9 9 9 9 9 9 9 9 9 9 9

San Francisco Dons 76 • 8-7 (0-2)

			Total	3-Ptr		Reb	oun	ds							
##	Player		FG-FGA	FG-FGA	FT-FTA	Off	Def	Tot	PF	TP	Α	то	Blk	Stl	Min
10	ADAMS, Chris	*	3-6	3-6	0-0	0	1	1	1	9	0	0	0	0	29
15	XU, Tao	*	1-4	0-0	0-0	0	1	1	4	2	0	2	0	0	13
25	DICKERSON, Cole	*	8-13	3-4	3-6	3	6	9	3	22	2	3	0	1	36
32	DERKSEN, Tim	*	3-7	1-4	2-4	0	7	7	3	9	3	3	0	0	35
45	DOOLIN, Cody	*	8-13	2-4	4-5	0	4	4	2	22	10	4	0	1	38
03	CHRISTIANSEN, Matt		1-3	0-0	0-0	0	1	1	2	2	0	1	0	0	13
11	HOFFMANN, Gavin		0-0	0-0	0-0	0	0	0	1	0	0	0	0	0	1
12	HOLMES, Avry		1-4	1-2	0-0	1	2	3	2	3	0	1	0	1	17
23	TOLLEFSEN, Mark		3-6	1-4	0-0	0	5	5	1	7	0	0	0	0	18
31	ROGERS, Frank		0-0	0-0	0-0	0	0	0	0	0	0	0	0	0	0+
	Team					0	3	3							
	Totals		28-56	11-24	9-15	4	30	34	19	76	15	14	0	3	200
3FC	5 % 1st Half: 16-26 61.5% 5 % 1st Half: 9-13 69.2% 7 % 1st Half: 5-7 71.4%	2nd		-30 40.0 -11 18.2 -8 50.0	% Gan	ne: 2 ne: 1 ne: 9		45	.0% .8% .0%						Deadball ebounds 1

Officials: Tony Padilla, Deron White, Horace Shields Technical fouls: BYU-None. San Francisco Dons-None. Attendance: 2123

Score by periods	1st	2nd	Total
BYU	37	43	80
San Francisco Dons	46	30	76

Last FG - BYU 2nd-01:51, USF 2nd-00:25. Largest lead - BYU by 6 2nd-01:51, USF by 14 1st-03:30.

Official Basketball Box Score -- Game Totals -- Final Statistics Pepperdine vs BYU 01/10/13 7:05 pm at Provo, Utah, Marriott Center

Despending E1 + 0 7 1 2

Pe	pperdine 51 • 9-7, 1-2													
	Disusa		Total	3-Ptr		1	ounds		TO		то		~	
##	Player	*			FT-FTA 1-2				TP	<u>A</u>		Blk	Stl	Min
00	JACKSON, Lorne	*	3-8 7-12	1-5 2-3	4-4	0		0 2 5 2	8 20	0 3	3 6	0	0	21 33
01 05	BAKER, Jordan DAVIS, Stacy	*	2-6	0-0	0-0	0		8 0	4	0	0	0	1	30
45	RAINES, Jett	*	1-3	0-0	0-0	0		4 2	2	0	3	0	0	24
55	MAEHLEN, Jan	*	1-1	0-0	0-0	2		4 3	2	0	0	0	0	13
11	RUSSELL, Atif		0-1	0-0	1-4	0		0 3	1	1	0	Ő	0	6
13	MILLS, Austin		1-7	1-5	1-2	0		1 1	4	2	1	0	0	25
31	SKOUEN, Nikolas		2-4	2-4	0-0	2		3 1	6	1	3	0	2	21
34	OCHENJE, Manny		1-2	0-0	0-0	0	0 (0 2	2	0	0	0	0	5
50	DE FREITAS, Moriba		1-4	0-0	0-0	1	3 4	4 2	2	0	0	1	0	22
	Team					1		4						
	Totals		19-48	6-17	7-12	7	26 3	3 18	51	7	16	1	3	200
3FG	i % 1st Half: 5-9 55.6%	2nd	d half: 1	-22 27.3 -8 12.5 -8 37.5	5% Gar		5-17 3	39.6% 35.3% 58.3%						Deadball ebounds 2
BY	U 76 • 13-4, 3-0													
	Disuer		Total	3-Ptr		1	ounds				T ^		<u></u>	
##	Player	*		FG-FGA			Def To		TP	<u>A</u>		Blk	Stl	Min
00	DAVIES, Brandon	*	6-13	0-0	7-9	4		9 2	19	2	1	1	2	33
03	HAWS, Tyler	*	8-14	1-3	7-7	1		2 0	24	1	1	0	2	30
10	CARLINO, Matt	*	4-8	3-4	2-3	0		4 2	13	4	0	0	2	25
12	SHARP, Josh	*	0-3	0-0	0-0	4		5 0 4 2	0	0	0	0	0	19 27
13	ZYLSTRA, Brock	Ŧ	0-2	0-4	0-0	0				-	-			27
01 02	DELGADO, Raul		4-6	0-2	0-0	0		0 1 2 3	0	0	1 0	0	0	20
02	CUSICK, Craig AMBROSINO, Agustin		1-3	1-1	0-0	2		5 0	3	0	1	0	0	10
20	WINDER, Anson		1-3	0-0	0-0	0			2	0	0	0	1	5
20	CALVERT, Cory		0-2	0-2	0-0	0		1 0	0	1	0	0	0	6
33	AUSTIN, Nate		1-3	0-0	0-1	2		5 3	2	2	1	0	0	15
44	KAUFUSI, Bronson		0-0	0-0	0-0	0		0 1	0	0	0	0	1	5
	Team					1		1	-				-	
	Totals		27-63	5-17	17-22	14	25 3	9 14	76	18	6	1	13	200
FG	i % 1st Half: 9-32 28.1%	200	d half: 18	-31 58.1	I% Gar	ne: 2	7-63	12.9%						Deadball
	i % 1st Half: 2-11 18.2%			-6 50.0				29.4%						ebounds
FI	% 1st Half: 10-12 83.3%	2nd	d half: 7	10 70.0)% Gar	ne: 1	7-22	77.3%						1
	ndance: 14888													
	perdine 3	st 5 0	16 5	otal 51 76			Points PEP BYU	In Pain 22 26	0f t T/ 2	0 0	2nd Chanc 10 14	e Bre	ast eak D .6	Bench 15 15
Pep BYL Last	perdine 3	15 10 :37.	16 46	51 76			PEP	Pain 22 26	t T/ 2	D C 3 ed -∶	Chanc 10 14 1 time	e Bre (1 e.	eak D .6	15
Pep BYL Last Larg Off Sai	Perdine 3 3 FG - PEP 2nd-02:41, BYU 2nd-01:	:37. U by	16 2 46 7 25 2nd-01 e Gar	51 76 1:37. me Tota		nal S	PEP BYU	Pain 22 26	t T/0 2 23 Score ti	D C B ed -∶	Chanc 10 14 1 time	e Bre (1 e.	eak D .6	15
Pep BYL Last Larg Off Sai 01,	perdine 3 FG - PEP 2nd-02:41, BYU 2nd-01: sst lead - PEP by 9 1st-04:44, BYU icial Basketball Box Sc nt Mary's vs BYU /16/13 9:05 pm at Pro	15 10 :37. U by cor	16 2 46 7 25 2nd-01 e Gar	51 76 1:37. me Tota		nal S	PEP BYU	Pain 22 26	t T/0 2 23 Score ti	D C B ed -∶	Chanc 10 14 1 time	e Bre (1 e.	eak D .6	15
Pep BYL Last Larg Off Sai 01, Sai	perdine 3 FG - PEP 2nd-02:41, BYU 2nd-01: sst lead - PEP by 9 1st-04:44, BYU icial Basketball Box Sc nt Mary's vs BYU /16/13 9:05 pm at Pro int Mary's 70 • 14-4, 3	15 10 :37. U by cor	16 5 46 7 25 2nd-01 e Gar , Utah, Total	51 76 1:37. me Tota Marrio 3-Ptr	tt Cento	nal S er	PEP BYU Statis	Pain 22 26	t T/i 2 Score ti Lead ch	O C 3 ed - :: ange	Chanc 10 14 1 time d - 5	e Bre (1 e. times	eak 0 .6	15 15
Pep BYL Last Larg Offf Sai 01, Sai *#	perdine 3 FG - PEP 2nd-02:41, BYU 2nd-01: sst lead - PEP by 9 1st-04:44, BYU icial Basketball Box Sc nt Mary's vs BYU /16/13 9:05 pm at Pro int Mary's 70 • 14-4, 3 Player	:37. U by	16 <u>5</u> 46 <u>7</u> 25 2nd-01 e Gar , Utah, Total FG-FGA	1:37. me Tota Marrio 3-Ptr FG-FGA	tt Cento	nal S er Reb	ounds	tics	t T/4 2 Score ti Lead ch	O C 3 ed - ∷ ange	Chanc 10 14 1 tim d - 5	e Bre (1 e. times	eak 0 6 	15 15 Min
Pep BYL Last Larg Off Sai 01, Sai (1, Sai (1,) Sai (1,) (1,) (1,) (1,) (1,) (1,) (1,) (1	perdine 3 FG - PEP 2nd-02:41, BYU 2nd-01: st lead - PEP by 9 1st-04:44, BYU icial Basketball Box Sc nt Mary's vs BYU /16/13 9:05 pm at Pro int Mary's 70 ● 14-4, 3 Player WALDOW, Brad	:37. U by cor 3-1	16 <u>5</u> 46 <u>7</u> 25 2nd-01 e Gar , Utah, Total FG-FGA 1-3	1 76 .::37. me Tota Marrio 3-Ptr FG-FGA 0-0	FT-FTA 2-2	nal S er Reb Off I	ounds	Pain 22 26 tics	t T/4 2 Score ti Lead ch	0 C 3 ed - : ange	Chanc 10 14 1 time d - 5 TO 4	e Bra (1 e. times	eak 0 6 5 5 1	15 15 Min 20
Pep BYL Last Larg Offf Sai 01, Sai 01, Sai 01, 01	perdine 3 FG - PEP 2nd-02:41, BYU 2nd-01: sst lead - PEP by 9 1st-04:44, BYU icial Basketball Box Sc nt Mary's vs BYU /16/13 9:05 pm at Pro int Mary's 70 • 14-4, 3 Player WALDOW, Brad PAGE, Jorden	5 30 :37. U by :0 0 0 0 0 0 0 0 0 0 0 0 0 0 0 0 0 0 0	16 <u>5</u> 46 7 25 2nd-01 e Gar b, Utah, FG-FGA 1-3 0-2	51 76 ::37. me Tota Marrio 3-Ptr FG-FGA 0-0 0-2	FT-FTA 2-2 0-0	Reb Off I 5 0	ounds Def To 0	Pain 22 26 tics	t T// 2 Score ti Lead ch TP 4 0	0 0 0 0 0 0 0 0 0 0 0 0 0 0 0 0 0 0 0	TO TO TO TO	e Bra (1 e. times Blk 1 0	eak 0.6 5. Stl 0 0	15 15 Min 20 3
Pep BYL Last Last Sai 01, Sai 01, 01 01 03	perdine 3 FG - PEP 2nd-02:41, BYU 2nd-01: st lead - PEP by 9 1st-04:44, BYU icial Basketball Box Sc nt Mary's vs BYU /16/13 9:05 pm at Pro int Mary's 70 • 14-4, 3 Player WALDOW, Brad PAGE, Jorden YOUNG, Mitchell	35 30 37. 37. 50 50 50 50 50 50 50 50 50 50 50 50 50	16 5 46 7 25 2nd-01 e Gar , Utah, Total FG-FGA 1-3 0-2 5-8	1 76 	FT-FTA 2-2 0-0 0-0	Reb Off I 5 0 1	ounds Def To 6	Pain 22 26 tics t PF 7 3 0 1 7 1	t T// 2 2: Score ti Lead ch TP 4 0 10	A 1 0 2	TO 10 14 1 tim. d - 5 TO 4 0 1	Blk Blk 1 0 1	Eak 0.6 5. 5. 0 0 0 0	15 15 Min 20 3 25
Pep BYU Last Larg Offf Sai 01, Sai 01, 01 00 01 03 04	perdine 3 FG - PEP 2nd-02:41, BYU 2nd-01: st lead - PEP by 9 1st-04:44, BYU icial Basketball Box Sc int Mary's vs BYU /16/13 9:05 pm at Pro int Mary's 70 • 14-4, 3 Player WALDOW, Brad PAGE, Jorden YOUNG, Mitchell DELLAVEDOVA, Matthe	35 30 37. U by sor ovo 3-1 * * *	16 5 46 7 25 2nd-01 e Gar , Utah, Total FG-FGA 1-3 0-2 5-8 6-16	3-Ptr FG-FGA 0-0 0-2 0-3-8	FT-FTA 2-2 0-0 0-0 3-4	nal S er 0ff I 5 0 1 0	ounds Def To 2 2 2	Pain 22 26 tics tics 7 3 0 1 7 1 2 4	t T// 2 23 Score ti Lead ch TP 4 0 10 18	A 1 0 2 8	TO TO TO TO 11 11 11 11 11 11 11 11 11 1	Blk Blk 0 1 0 1 0	Eak 0.6 5.6 0.0 0 0 0 0 0 2	Min 20 3 25 36
Pep BYU Last Larg Offf Sai 01, Sai 01, 03 04 14	perdine 3 FG - PEP 2nd-02:41, BYU 2nd-01: sst lead - PEP by 9 1st-04:44, BYU icial Basketball Box Sc nt Mary's vs BYU /16/13 9:05 pm at Pro int Mary's 70 • 14-4, 3 Player WALDOW, Brad PAGE, Jorden YOUNG, Mitchell DELLAVEDOVA, Matthe HOLT, Stephen	35 30 37. 37. 50 50 50 50 50 50 50 50 50 50 50 50 50	16 5 46 7 25 2nd-01 e Gar , Utah, Total FG-FGA 1-3 0-2 5-8 6-16 8-16	51 76 .::37. me Tota Marrio 3-Ptr FG-FGA 0-0 0-2 0-0 0-2 0-0 3-8 5-9	FT-FTA 2-2 0-0 0-0 3-4 1-3	Reb Off I 5 0 1 0 1	ounds Def To 2 4	Pain 22 26 tics tics 1 7 1 7 1 2 4 5 2	TP 4 0 10 18 22	A A 1 0 2 8 1	TO TO TO TO 1 time d - 5	Blk Blk 0 1 0 1 0 0	Eak 0.6 5.6 0 0 0 0 0 0 0 0 0 0	Min 20 3 25 36 38
Pep BYL Last Larg Offf Sai 01, Sai 01, 03 04 14 05	perdine 3 FG - PEP 2nd-02:41, BYU 2nd-01: st lead - PEP by 9 1st-04:44, BYU iccial Basketball Box Sc nt Mary's vs BYU /16/13 9:05 pm at Pro int Mary's 70 • 14-4, 3 Player WALDOW, Brad PAGE, Jorden YOUNG, Mitchell DELLAVEDOVA, Matthe HOLT, Stephen ROWLEY, Kyle	35 30 37. U by sor ovo 3-1 * * *	16 5 46 7 25 2nd-01 e Gar , Utah, FG-FGA 1-3 0-2 5-8 6-16 8-16 0-0	51 76 .::37. me Tota Marrio 3-Ptr FG-FGA 0-0 0-2 0-0 3-8 5-9 0-0	FT-FTA 2-2 0-0 0-0 3-4 1-3 0-0	Reb Off 1 5 0 1 0 1 0	ounds Def To 2 6 2 4 2 0	Paining 22 26 tics tics 7 3 7 3 7 3 7 3 7 1 2 4 5 2 2 0 0	TP TP 4 0 10 18 22 0	A 1 0 2 8 1 0	TO 10 14 1 time d - 5 TO 4 0 1 1 0 0 0	Blk Blk 1 0 1 0 0 0 0 0	Eak 0.6 5. 0 0 0 0 0 0 0 0 0 0 0	15 15 Min 20 3 25 36 38 5
Pep BYL Last Larg Offf Sai 01, Sai 01, 01 03 04 14 05 12	perdine 3 G - PEP 2nd-02:41, BYU 2nd-01: st lead - PEP by 9 1st-04:44, BYU icial Basketball Box Sc nt Mary's vs BYU 16/13 9:05 pm at Pro int Mary's 70 • 14-4, 3 Player WALDOW, Brad PAGE, Jorden YOUNG, Mitchell DELLAVEDOVA, Matthe HOLT, Stephen ROWLEY, Kyle GIUSTI, Jordan	35 30 37. U by sor ovo 3-1 * * *	16 5 46 2 2 25 2nd-01 e Gar r, Utah, Total FG-FGA 1-3 0-2 5-8 6-16 8-16 0-3	51 76 	FT-FTA 2-2 0-0 0-0 3-4 1-3 0-0 0-0	Reb Off 1 5 0 1 0 1 0 1 0	ounds Def To 2 0 4 2 2 2 2 2 2 2 2 2	Paining 222 26 ttics ttics	TP 4 0 10 18 22 25 25 25 25 25 25 25 25 25 25 25 25	A A A A A A A A A A A A A A	TO 10 14 1 timm d - 5 TO 4 0 1 1 0 0 0 0 0	Blk 1 0 1 1 0 1 0 0 0 0 1	Eak 0.6 5. 0 0 0 0 0 0 0 2 0 0 2	Min 20 3 25 36 38 5 14
Pep BYL Last Larg Offf Sai 01, Sai 01, 03 04 14 05 12 15	perdine 3 FG - PEP 2nd-02:41, BYU 2nd-01: sst lead - PEP by 9 1st-04:44, BYU icial Basketball Box Sc nt Mary's vs BYU /16/13 9:05 pm at Pro int Mary's 70 • 14-4, 3 Player WALDOW, Brad PAGE, Jorden YOUNG, Mitchell DELLAVEDOVA, Matthe HOLT, Stephen ROWLEY, Kyle GIUSTI, Jordan LEVESQUE, Beau	35 30 37. U by sor ovo 3-1 * * *	16 5 46 7 25 2nd-01 25 2nd-01 e Gar , Utah, FG-FGA 1-3 0-2 5-8 6-16 8-16 0-3 0-2 0-2	51 76 76 76 76 76 76 76 76	FT-FTA 2-2 0-0 0-0 3-4 1-3 0-0 0-0 1-2	Reb Off I 5 0 1 0 1 0 1 0 1 1	PEP BYU Statis Ounds Def Tc 0 6 2 4 0 2 0 2 0	Paining 222 26 ttics ttics	TP 4 0 10 12 2 2 2 2 2 2 2 2 2 2 2 2 2 2 2 2	A A A 1 0 2 8 1 0 1 2	TO 10 14 1 timm d - 5 TO 4 0 1 1 0 0 0 0 2	Blk 1 0 1 1 8 1 0 0 0 0 0 1 0	Eak 0.6 5 5 5 5 5 5 5 5 5 5 5 5 5	Min 20 325 36 38 5 14 21
Pep BYL Last Last Larg Offf Sai 01, Sai 01, 03 04 14 05 12 15 33	perdine 3 FG - PEP 2nd-02:41, BYU 2nd-01: st lead - PEP by 9 1st-04:44, BYU icial Basketball Box Sc int Mary's vs BYU /16/13 9:05 pm at Pro int Mary's 70 • 14-4, 3 Player WALDOW, Brad PAGE, Jorden YOUNG, Mitchell DELLAVEDOVA, Matthe HOLT, Stephen ROWLEY, Kyle GIUSTI, Jordan LEVESQUE, Beau HODGSON, Matt	35 30 37. U by sor ovo 3-1 * * *	16 5 46 7 25 2nd-01 a a c <t< td=""><td>51 76 </td><td>FT-FTA 2-2 0-0 0-0 3-4 1-3 0-0 0-0 0-0 1-2 2-2</td><td>Reb Off I 5 0 1 0 1 0 1 1 0 1 1 0</td><td>Ounds Otatis Statis Ounds O 0 6 2 4 0 4 0 1</td><td>Pain 22 26 26 26 1 2 1 2 4 5 5 2 0 0 1 2 4 5 2 1 2 1 2 1</td><td>TP TP 4 0 10 18 22 0 0 0 11 2</td><td>A 1 0 2 8 1 0 1 2 0 1 2 0</td><td>TO 10 14 1 timm d - 5 TO 4 0 1 1 0 0 0 0 2 0</td><td>Blk Blk 1 0 1 0 0 0 0 0 0 0 0 0 0 0 0 0</td><td>Eak 0.6 5 5 5 5 5 5 5 5 5 5 5 5 5</td><td>Min 20 3 25 36 38 5 14 21 11</td></t<>	51 76 	FT-FTA 2-2 0-0 0-0 3-4 1-3 0-0 0-0 0-0 1-2 2-2	Reb Off I 5 0 1 0 1 0 1 1 0 1 1 0	Ounds Otatis Statis Ounds O 0 6 2 4 0 4 0 1	Pain 22 26 26 26 1 2 1 2 4 5 5 2 0 0 1 2 4 5 2 1 2 1 2 1	TP TP 4 0 10 18 22 0 0 0 11 2	A 1 0 2 8 1 0 1 2 0 1 2 0	TO 10 14 1 timm d - 5 TO 4 0 1 1 0 0 0 0 2 0	Blk Blk 1 0 1 0 0 0 0 0 0 0 0 0 0 0 0 0	Eak 0.6 5 5 5 5 5 5 5 5 5 5 5 5 5	Min 20 3 25 36 38 5 14 21 11
Pep BYL Last Last Larg Off Sai 01, Sai 01, 03 04 14 05 12 15	perdine 3 FG - PEP 2nd-02:41, BYU 2nd-01: sst lead - PEP by 9 1st-04:44, BYU icial Basketball Box Sc nt Mary's vs BYU /16/13 9:05 pm at Pro int Mary's 70 • 14-4, 3 Player WALDOW, Brad PAGE, Jorden YOUNG, Mitchell DELLAVEDOVA, Matthe HOLT, Stephen ROWLEY, Kyle GIUSTI, Jordan LEVESQUE, Beau HODGSON, Matt WALKER III, James	35 30 37. U by sor ovo 3-1 * * *	16 5 46 7 25 2nd-01 25 2nd-01 e Gar , Utah, FG-FGA 1-3 0-2 5-8 6-16 8-16 0-3 0-2 0-2	51 76 76 76 76 76 76 76 76	FT-FTA 2-2 0-0 0-0 3-4 1-3 0-0 0-0 1-2	Reb Off I 5 0 1 0 1 0 1 1 0 3	ounds Def To 2 0 4 2 0 0 2 1 4 1 0 1 2 1 1 4	Paining 22 26 tics tics tics tics 1 2 4 5 2 0 0 2 1 2 4 5 2 0 0 3 3 2 2 1 2 2 7 0	TP 4 0 10 12 2 2 2 2 2 2 2 2 2 2 2 2 2 2 2 2	A A A 1 0 2 8 1 0 1 2	TO 10 14 1 timm d - 5 TO 4 0 1 1 0 0 0 0 2	Blk 1 0 1 1 8 1 0 0 0 0 0 1 0	Eak 0.6 5 5 5 5 5 5 5 5 5 5 5 5 5	Min 20 325 36 38 5 14 21
Pep BYL Last Last Larg Offf Sai 01, Sai 01, 03 04 14 05 12 15 33	perdine 3 FG - PEP 2nd-02:41, BYU 2nd-01: st lead - PEP by 9 1st-04:44, BYU icial Basketball Box Sc nt Mary's vs BYU /16/13 9:05 pm at Pro int Mary's 70 • 14-4, 3 Player WALDOW, Brad PAGE, Jorden YOUNG, Mitchell DELLAVEDOVA, Matthe HOLT, Stephen ROWLEY, Kyle GIUSTI, Jordan LEVESQUE, Beau HODGSON, Matt WALKER III, James Team	5 30 37. U by 500 5-1 * * * *	16 € 46 2 25 2nd-01 25 2nd-01 e Gan , Utah, Total FG-FGA 1-3 0-5 8-16 0-0 0-3 0-2 0-1 5-9	51 76 3-Ptr FG-FGA 0-0 0-2 0-0 3-8 5-9 0-1 0-0 0-2 0-1 0-0 0-2 0-1 0-0 0-2 0-1 0-0 0-2 5-9	FT-FTA 2-2 0-0 0-0 3-4 1-3 0-0 0-0 1-2 2-2 1-2	Reb Off I 5 0 1 0 1 0 1 1 0 3 2	Ounds Def Tot 2 0 4 0 2 0 1	Pain PF 22 26 22 26 1 2 1 2 2 0 0 1 1 2 2 0 0 3 2 1 2 2 0 3	TP 4 0 10 10 12 13	A 1 0 2 8 1 0 1 2 0 0 0	TO 10 14 1 timu d - 5 TO 4 0 1 1 1 0 0 0 2 0 2	Blk 1 0 1 0 0 0 0 0 0 0 0 0 0 0 0 0 0 0 0	Eak 0.6 5 5 5 5 1 0 0 0 0 0 0 0 0 0 0 0 0 0	Min 20 3 25 36 38 5 14 21 11 127
Pep BYL Last Larg Off Sai 01, Sai 01, Sai 01, 03 04 14 05 12 15 33 35 	perdine 3 FG - PEP 2nd-02:41, BYU 2nd-01: st lead - PEP by 9 1st-04:44, BYU icial Basketball Box Sc nt Mary's vs BYU /16/13 9:05 pm at Pro int Mary's 70 • 14-4, 3 Player WALDOW, Brad PAGE, Jorden YOUNG, Mitchell DELLAVEDOVA, Matthe HOLT, Stephen ROWLEY, Kyle GIUSTI, Jordan LEVESQUE, Beau HODGSON, Matt WALKER III, James Team Totals % 1st Half: 11-31 % 1st Half: 3-14 21.4%	35 30 :37. U by Sor Sor Sor Sor Sor Sor Sor Sor Sor Sor	16 5 46 7 46 7 46 7 47 25 2nd-01 48 7 49 7 49 7 40 7 40 7 40 7 40 7 40 7 40 7 40 7 40 7 40 7 40 7 40 7 40 7 40 7 40 7 40 7 40 7 40 7 57 8 61 8 60 7 40 7 40 7 40 7 40 7 40 7 40 7 40 7 <t< td=""><td>51 6 </td><td>FT-FTA 2-2 0-0 0-0 3-4 1-3 0-0 0-0 1-2 2-2 1-2 10-15 3% Gar 3% Gar</td><td>Reb Off I 5 0 1 0 1 0 1 1 0 3 2 14 ne: 2 14</td><td>PEP BYU Statis Statis 0 0 0 0 0 1 1 2 1 5-60 25-50</td><td>Paining 22226 tics tics tics tics tics tics tics tics</td><td>TP 4 0 10 10 12 13</td><td>A 1 0 2 8 1 0 1 2 0 0 0</td><td>TO 10 14 1 timu d - 5 TO 4 0 1 1 1 0 0 0 2 0 2</td><td>Blk Blk 1 0 1 0 0 0 0 0 0 0 0 0 0 0 0 0</td><td>seak 0.6 5 5 5 5 5 5 5 5 5 5 5 5 5</td><td>Min 20 3 25 36 38 5 14 21 11</td></t<>	51 6 	FT-FTA 2-2 0-0 0-0 3-4 1-3 0-0 0-0 1-2 2-2 1-2 10-15 3% Gar 3% Gar	Reb Off I 5 0 1 0 1 0 1 1 0 3 2 14 ne: 2 14	PEP BYU Statis Statis 0 0 0 0 0 1 1 2 1 5-60 25-50	Paining 22226 tics tics tics tics tics tics tics tics	TP 4 0 10 10 12 13	A 1 0 2 8 1 0 1 2 0 0 0	TO 10 14 1 timu d - 5 TO 4 0 1 1 1 0 0 0 2 0 2	Blk Blk 1 0 1 0 0 0 0 0 0 0 0 0 0 0 0 0	seak 0.6 5 5 5 5 5 5 5 5 5 5 5 5 5	Min 20 3 25 36 38 5 14 21 11
Pep BYL Last Larg Off Sai 01, Sa 01, 03 04 14 05 12 15 33 35 570 FT	perdine 3 FG - PEP 2nd-02:41, BYU 2nd-01:st lead - PEP by 9 1st-04:44, BYU icical Basketball Box Sc nt Mary's vs BYU /16/13 9:05 pm at Pro inint Mary's 70 • 14-4, 3 Player WALDOW, Brad PAGE, Jorden YOUNG, Mitchell DELLAVEDOVA, Matthe HOLT, Stephen ROWLEY, Kyle GIUSTI, Jordan LEVESQUE, Beau HODGSON, Matt WALKER III, James Team Totals % 1st Half: 11-31 35.5% % 1st Half: 2-2 100.0	35 30 :37. U by Sor Sor Sor Sor Sor Sor Sor Sor Sor Sor	16 5 46 7 46 7 46 7 47 25 48 7 49 7 49 7 40 7	51 6 	FT-FTA 2-2 0-0 0-0 3-4 1-3 0-0 0-0 1-2 2-2 1-2 10-15 3% Gar 3% Gar	Reb Off I 5 0 1 0 1 0 1 1 0 3 2 14 ne: 2 14	PEP BYU Statis Statis 0 2 0 4 2 0 1 22 31 22 31 55-60	Paining 22226 tics tics tics tics tics tics tics tics	TP 4 0 10 10 12 13	A 1 0 2 8 1 0 1 2 0 0 0	TO 10 14 1 timu d - 5 TO 4 0 1 1 1 0 0 0 2 0 2	Blk 1 0 1 0 0 0 0 0 0 0 0 0 0 0 0 0 0 0 0	seak 0.6 5 5 5 5 5 5 5 5 5 5 5 5 5	Min 20 3 25 36 38 5 14 21 11 27 200 Deadball
Pep BYL Last Larg Off Sai 01, Sa 01, 03 04 14 05 12 15 33 35 570 570 570	perdine 3	35 30 :37. U by Sor Sor Sor Sor Sor Sor Sor Sor Sor Sor	16 5 46 7 46 7 46 7 47 25 2nd-01 48 7 49 7 49 7 40 7	51 6 137. me Tota Marrio 6 7 6 7 6 7 9 0 0 0 0 0 0 0 0 0 0 0 0 0	FT-FTA 2-2 0-0 0-0 3-4 1-3 0-0 0-0 1-2 2-2 1-2 10-15 3% Gar 3% Gar	Reb Off I 5 0 1 0 1 1 0 1 1 0 1 1 0 1 1 0 1 1 0 1 1 0 1 1 0 1 1 0 1 1 0 1 1 0 8 2 1 14 1 8 2 1 14 18 19 19 19 19 19 19 19 19 19 19 19 19 19	PEP BYU Statis Ounds Def To 2 0 4 2 0 1 22 30 5-60 0-25 0-15 0unds	Paining 22226 titcs ttics ttics ttics 7 7 3 0 1 1 7 1 1 2 4 4 5 2 0 0 0 1 2 4 4 5 2 0 0 0 7 0 2 1 2 1 2 1 2 1 2 1 2 1 2 1 2 1 2 1 2 1	TP 4 0 10 11 22 23 25 25 25 25 27 2 13 70 10 10 10 10 10 10 10 10 10 1	A ange A 1 0 2 8 1 0 1 2 0 1 1 2 0 0 1 1 5 1 5 1 5 1 1 1 1 1 1 1 1 1 1 1 1 1	TO 14 1 timm d - 5 TO 4 0 1 1 1 1 1 1 1 1 1 1 1 1 1	Blk 1000 1100 1000 1000 1000 1000 1000 10	Eak 0.6 5 5 5 5 5 6 6 7 7 7 7 7 7 7 7 7 7 7 7 7	Min 20 3 25 36 38 5 14 21 11 27 200 Deadball
Pep BYL Last Larg Offf Sai 01, Sai 01, Sai 01, 03 04 14 05 12 15 33 35 FC 35FC FT	perdine 3 FG - PEP 2nd-02:41, BYU 2nd-01:st lead - PEP by 9 1st-04:44, BYU riccial Basketball Box Sc nt Mary's vs BYU /16/13 9:05 pm at Pro inint Mary's 70 • 14-4, 3 Player WALDOW, Brad PAGE, Jorden YOUNG, Mitchell DELLAVEDOVA, Matthe HOLT, Stephen ROWLEY, Kyle GIUSTI, Jordan LEVESQUE, Beau HODGSON, Matt WALKER III, James Team Totals % 1st Half: 11-31 35.5% % 1st Half: 2-2 100.0 UG 9 • 14-5, 4-1 Player	37. 37. 37. 37. 37. 37. 37. 37.	16 5 46 7 46 7 46 7 47 25 2nd-01 48 7 49 7 49 7 40 7	31 76 3-Ptr FG-FGA 0-0 0-2 0-0 3-8 5-9 10-25 11 61.31 61.72	FT-FTA 2-2 0-0 3-4 1-3 0-0 0-0 1-2 1-2 1-2 1-2 10-15 3% Gar 5% Gar	Reb Off I 0 1 0 1 0 1 0 1 0 1 0 1 0 1 0 3 2 14 ne: 14 Net: 1 0	PEP PEP BYU Statis Statis Galaxies O Galaxies Q Galaxies	Pain 22 26 tics tics tics tics 17 7 1 2 4 5 2 6 17 7 1 2 2 4 5 2 5 17 7 1 2 7 0 0 3 2 2 1 2 2 6 7 1 2 7 5 2 6 7 7 1 2 2 6 8 7 7 7 7 8 7 1 2 2 6 8 7 7 7 7 7 7 7 7 7 7 7 7 7 7 7 7 7 7	TP TP TP TP TP TP TP TP TP TP	A 1 0 2 8 1 0 1 2 0 1 1 5 A	TO TO TO TO TO TO TO	Blk Blk Blk Blk Blk	Stl 0 Stl 0 Stl 5 Stl 5	Min 20 33 25 36 5 14 27 200 Deadball 200 Deadball 200 Min
Pep BYL Last Larg 01, Sai 01, Sai 01, 03 04 14 05 12 15 33 35 570 FT BY	perdine 3 G - PEP 2nd-02:41, BYU 2nd-01: st lead - PEP by 9 1st-04:44, BYU icial Basketball Box Sca in t Mary's vs BYU /16/13 9:05 pm at Pro int Mary's 70 • 14-4, 3 Player WALDOW, Brad PAGE, Jorden YOUNG, Mitchell DELLAVEDOVA, Matthe HODGSON, Matt WALESQUE, Beau HODGSON, Matt WALKER III, James Team Totals % 1st Half: 12-31 % 1st Half: 2-2 HOG 9 • 14-5, 4-1 Player DAVIES, Brandon	5 0 :37. U by :-1 * * * * *	16 E 46 7 46 7 46 7 47 25 2nd-01 48 7 49 7 49 7 40 7 40 7 40 7 40 7 40 7 41 7	3-Ptr FG-FGA 0-0 0-2 0-0 0-2 0-0 0-2 0-1 0-2 10-25 110-25 -29 13-Ptr FG-FGA 3-Ptr FG-FGA 0-1 0-25	FT-FTA 2-2 0-0 3-4 1-3 0-0 10-15 3% Gar 5% Gar FT-FTA 0-0	Reb Off I 0 1 0 1 0 1 0 1 0 1 0 1 0 1 0 1 0 3 2 14 ne: 12 Reb Off I 0	PEP PEP BYU Statis Statis 0 0 0 0 0 1 3 5-60 2 4 1 1 3 5-60 2 0 0 0-25 6 0-25 0 0-25 0 0-25 0 0-25 0 0-25 0 0-25 0	Pain 22226 tics tics tics tics tics tics tics tics	TP 4 0 10 10 12 13 70 TP 12	A 1 0 2 8 1 0 1 2 0 0 1 5 A 2	TO 10 11 1 timm d - 5 TO 4 0 0 0 2 10 TO 2	Blk 1 0 0 0 0 3 Blk 1 1 0 0 0 0 1 1 0 0 0 1 0 0 0 1 0 0 0 1 0 0 0 1 1 0 0 0 1 1 0 0 1 0 1 1 0 1 1 0 1 0 1 0 1 0 1 0 1 0 1 0 1 0 1 0 1 0 1 0 1 0 1 0 1 0 0 1 0 1 0 1 0 1 0 1 0 1 0 1 0 1 0 1 0 1 0 1 0 1 0 0 0 0 1 0 0 0 1 0 1 0 0 0 1 0 0 1 0 0 0 0 1 0	Stl 0 0 0 0 0 0 0 0 0 0 0 0 0 0 0 0 0 0 0	Min 20 3 25 36 38 5 14 21 11 27 200 Deadball 2 2 2 0 0 0 2 0 2 0 0 2 0 0 2 0 15
Pep BYL Last Larg Off Sai 01, Sai 01, Sai 01, 03 04 14 00 01 03 04 12 15 33 35 FC Sff F	perdine 3 3 3 FG - PEP 2nd-02:41, BYU 2nd-01: st lead - PEP by 9 1st-04:44, BYU icical Basketball Box Sc nt Mary's vs BYU /16/13 9:05 pm at Pro int Mary's 70 • 14-4, 3 Player WALDOW, Brad PAGE, Jorden YOUNG, Mitchell DELLAVEDOVA, Matthe HOLT, Stephen ROWLEY, Kyle GIUSTI, Jordan LEVESQUE, Beau HODGSON, Matthe HODGSON, Matthe MALKER III, James Team Totals % 1st Half: 11-31 35.5% % 1st Half: 2-2 100.0 U 69 • 14-5, 4-1 Player DAVIES, Brandon HAWS, Tyler	5 0 :37. U by :-1 * * * * * *	16 5 46 7 46 7 46 7 47 25 2nd-01 48 7 49 7 49 7 40 7 40 7 41 7 41 7 41 7 41 7 41 7 41 4161: 7 41 4161: 7 41 4161: 7 41 4161: 14 42 4161: 14 43 4161: 14 44 516	31 76 3-Ptr 76-FGA 0-0 0-2 0-0 0-1 0-2 110-25 2-9 111 61.3 3-Ptr FG-FGA 0-0 0-1 0-2 3-Ptr FG-FGA 0-1 0-2 3-Ptr FG-FGA 0-1 0-2	FT-FTA 2-2 0-0 3-4 1-3 0-0 2-2 1-2 10-15 3% Gar FT-FTA 0-0 7-8	Reb Off I 0 1 0 1 0 1 0 1 0 1 0 1 0 1 0 3 2 14 ne: 14 Net: 1 0	PEP Per BYU Statis Statis Statis Ounds Statis Def Tc O 0 0 2 2 0 1 2 30 0 1 1 2 0 1 0 0 1 2 0 1	Pain 22226 tics tics tics tics tics 7 3 0 1 2 4 2 4 7 0 2 1 2 4 2 6 0 0 3 2 2 6 7 0 1 2 1 2 2 4 5 17 7 1 2 4 5 0 7 2 7 0 1 2 7 0 3 3 7 1 2 4 7 0 3 3 7 1 2 4 7 0 7 3 1 2 2 6 6 7 1 3 7 1 2 4 7 1 2 4 7 1 2 4 7 1 2 7 7 2 1 2 7 7 1 2 7 7 2 2 6 7 7 1 7 1 2 4 7 1 2 4 7 1 7 1 2 4 7 7 7 1 2 4 7 7 7 1 2 4 7 7 7 7 1 2 4 7 7 7 7 7 7 7 7 7 7 7 7 7 7 7 7 7 7 7	TP TP 4 0 10 10 12 13 70 TP 12 23	A A 1 0 2 8 1 0 1 2 0 0 1 5 A 2 1 1 1 1 1 1 1 1 1 1 1 1 1	TO TO TO TO TO TO TO	Blk Blk Blk Blk Blk	Stl 0 0 0 0 0 0 0 0 0 0 0 0 0 0 0 0 0 0 0	Min 200 3 25 36 5 11 21 11 27 200 200 200 200 200 200 200 38 38 38 38 38 38 34 21 11 27 200 Win 24 38
Pep BYL Last Last Larg 01, Sai 01, 03 00 01 03 04 14 05 12 15 33 35 FC SFC FT BY BY	perdine 3 G - PEP 2nd-02:41, BYU 2nd-01:st lead - PEP by 9 1st-04:44, BYU icial Basketball Box Sc in Mary's vs BYU /16/13 9:05 pm at Pro int Mary's 70 • 14-4, 3 Player WALDOW, Brad PAGE, Jorden YOUNG, Mitchell DELLAVEDOVA, Matthe HOLT, Stephen ROWLEY, Kyle GIUSTI, Jordan LEVESQUE, Beau HODGSON, Matt WALKER III, James Team Totals '% 1st Half: 1-31 '% 1st Half: 3-14 '% 1st Half: 3-14 '% 1st Half: 2-2 '00.00 UG 9 • 14-5, 4-1 Player DAVIES, Brandon HAWS, Tyler CARLINO, Matt	5 0 :37. U by : -1 * * * * * * * * *	16 5 46 7 46 7 46 7 47 25 2nd-01 48 7 49 7 49 7 40 7	31 T6	FT-FTA 2-2 0-0 3-4 10-15 3% Gar 5% Gar 5% Gar 2-2 10-15 3% Gar 5% Gar 5% Gar 5% Gar 5% Gar 5% Gar 5% 63 64 64 64 64 64 64 64 64 64 64 64 64 64 64 64 64 64 64 74 75	Reb Off I 5 0 1 0 1 1 0 1 1 0 1 1 0 1 1 0 2 14 ne: 1 Reb Off I 0 1 0 0 1 1 0 0 1 1 0 0 1 0 0 1 1 0 0 1 0 0 1 0 0 1 1 0 0 0 1 1 0 0 0 1 1 0 0 0 1 1 0 0 0 1 1 0 0 0 1 1 0 0 0 1 1 0 0 0 1 1 0 0 0 1 1 0 0 0 1 1 0 0 0 1 1 0 0 0 1 1 0 0 0 1 1 1 0 0 0 1 1 0 0 0 1 1 1 0 0 0 1 1 0 0 0 1 1 1 0 0 0 1 1 1 0 0 0 1 1 1 0 0 0 1 1 1 0 0 0 1 1 1 0 0 0 1 1 0 0 0 1 1 1 0 0 1 0 1 1 0 0 1 1 0 1 0 1 0 1 0 1 0 1 1 1 0 1 0 1 1 0 1	PEP BYU Statis Ounds Def Tat Q	Pain main from the second seco	TP 4 0 10 18 22 5core ti Lead ch 10 18 22 0 0 11 2 13 70 70	A 1 0 2 8 1 0 1 2 0 0 15 A 2 15	TO 14 1 timm d - 5 TO 4 0 1 1 0 0 2 10 10 11 1 1 1 1 1 1 1 1 1 1 1 1	Blk Blk 1 0 1 0 0 1 0 0 1 0 0 0 0 0 0 0 0 0 0 0 0 0	Stl 0 0 0 0 0 0 0 0 0 0 0 0 0 0 0 0 0 0 0	Min 20 325 36 8 9 11 27 200 >eadball 20 2 Min 24 38 34
Pep BYL Last Last Larg 01, Sai 01, Sai 01, 03 01 03 04 14 05 12 15 33 35 FC 3FC SFC BY ## 00 03	gerdine 3 G - PEP 2nd-02:41, BYU 2nd-01: st lead - PEP by 9 1st-04:44, BYU icial Basketball Box Sc nt Mary's vs BYU /16/13 9:05 pm at Pro int Mary's 70 • 14-4, 3 Player WALDOW, Brad PAGE, Jorden YOUNG, Mitchell DELLAVEDOVA, Matthe HODGSON, Matt WALKER III, James Team Totals :% 1st Half: 11-31 35.5% :% 1st Half: 11-31 35.5% :% 1st Half: 22 100.0 UG 9 • 14-5, 4-1 Player DAVIES, Brandon HAWS, Tyler CARLINO, Matt SHARP, Josh	5 0 :37. U by core core core core core core core core	16 5 46 7 46 7 46 7 47 25 48 6-16 8 6-16 8 6-16 8 6-16 8 6-16 9 25 9 25 9 25 16 1-1 17 7-3 18 16 19 17 18 16 6-12 1-1	3-Ptr FG-FGA 0-0 0-2 0-0 0-2 0-3-8 5-9 0-0 0-1 0-0 0-0 0-1 0-2 10-25 110-25 3-Ptr FG-FGA 0-1 0-2 13 61-7 0-1 0-2 3-Ptr FG-FGA 0-1 0-2 10-25	FT-FTA 2-2 0-0 3-4 1-3 0-0 1-2 1-2 1-2 1-2 1-2 10-15 3% Gar FT-FTA 0-0 7-8 2-3 0-0	Reb Off I 5 0 1 0 1 1 0 1 1 0 1 1 0 3 2 1 4 8 8 8 9 0 1 0 0 1 1 0 0 0 1 1 0 0 0 1 1 0 0 0 1 1 0 0 0 0 1 1 0 0 0 1 1 0 0 0 1 1 0 0 0 0 1 1 0 0 0 0 0 0 1 1 0	PEP BYU Statis Ounds Def Tc 2 0 4 2 0 2 0 2 0 1 22 30 0 1 22 30 0 1 22 30 5-60 0 0 1 22 30 5-60 0 0 0 0 1 0 1	Paining 222 26 tics tics tics tics tics tics tics tics	TP 4 4 0 10 10 10 10 18 8 22 0 0 11 2 13 70 70 70	A 1 0 2 8 1 0 1 2 0 0 1 5 2 2	TO TO TO TO TO TO TO TO C C TO C C C C C C C C C C C C C	Blk Blk 1 0 0 0 0 0 0 0 0 0 0 0 0 0	Stl 00 00 20 00 20 00 20 00 20 00 20 00 20 00 20 00 20 00 20 00 20 00 20 00 20 00 20 00 20 00 20 00 20 00 10 10 10 10 10 10 10 10 10 10 10 10	Min 20 38 5 36 5 36 5 38 5 11 27 200 Deadball bebounds 2 Min 24 38 34 18
Pep BYU Last Last Larg 01, Sai 01, Sai 01, Sai 01, Sai 01, Sai 01, 15 33 35 57 57 87 87 87 87 87 87 87 87 87 87 87 87 87	perdine 3	5 0 :37. U by : -1 * * * * * * * * *	16 5 46 7 46 7 46 7 47 25 2nd-01 48 7 49 7 49 7 40 7	51 76 76 3-Ptr Marrio 3-Ptr 76-FGA 0-0 0-0 0-2 0-0 0-0 10-25 10-00 11 63.13 13 61.5 3-Ptr 7 FG-FGA 0-0 0-0 0-2 3-9 16.5 3-Ptr FG-FGA 0-1 0-2 2-2 2.4 1-2 2-2	FT-FTA 2-2 0-0 0-0 3-4 1-3 0-0 0-0 1-3 0-0 1-2 2-2 1-2 1-2 10-15 9% 6ar 6ar FT-FTA 0-0 7-8 2-3 0-0 0-0	Reb Off I 5 0 1 0 1 1 0 1 1 0 1 1 1 0 0 1 1 1 0 0 3 2 14 ne: 1 0 0 1 0 0 1 0 0 1 0 0 1 0 0 1 0 0 1 0 0 1 0 0 1 0 0 1 1 0 0 0 1 1 0 0 0 1 1 0 0 1 1 0 0 0 1 1 0 0 0 1 1 0 0 0 1 1 0 0 0 1 1 0 0 0 1 1 0 0 0 1 1 0 0 0 1 1 0 0 0 1 1 0 0 0 1 1 0 0 1 1 0 0 1 1 1 0 0 1 1 0 0 1 1 0 0 1 1 0 0 1 1 1 0 0 0 1 1 0 0 0 1 1 0 0 0 1 1 0 0 0 0 0 0 1 0 0 0 0 0 1 0	PEP PEP BYU Statis Statis 0 Def Tot 2 Q 0 Q 2 Q 0 Q 2 Q 1 Q 1 Q 0 Q	Paining 222 26 7 7 7 7 7 7 7 7 7 7 7 7 7 7 7 7	TP 4 0 10 18 22 Score ti ti ead ch 18 22 0 0 0 1 1 2 13 70 70 70 70	A 1 0 2 8 1 0 1 2 0 0 1 5 2 3 3	TO TO TO TO TO TO TO TO 2 10 TO 2 10 TO 2 10 2 10 10 14 11 11 11 11 11 11 11 11 11	Blk 1 0 1 0 0 0 0 0 0 0 0 0 0 0 0 0	Eak 0.6 5.5 5.5 5.5 5.5 6 5.5 7 7 7 7 7 7 7 7 7 7 7 7 7 7 7 7 7 7	Min 200 325 36 5 14 200 Deadball 200 Min 24 200 Min 24 38 34 38 34 38 34 33
Pep BYU Last Last Larg Off Sai 01, 03 04 14 05 12 13 35 57 57 57 57 8 7 8 7 8 7 8 7 8 7 8 7 8	perdine 3 G - PEP 2nd-02:41, BYU 2nd-01: st lead - PEP by 9 1st-04:44, BYU icial Basketball Box Sc int Mary's vs BYU /16/13 9:05 pm at Pro int Mary's 70 • 14-4, 3 Player WALDOW, Brad PAGE, Jorden YOUNG, Mitchell DELLAVEDOVA, Matthe HOLT, Stephen ROWLEY, Kyle GIUSTI, Jordan LEVESQUE, Beau HODGSON, Matt WALKER III, James Team Totals :% 1st Half: 13-14 :9% 1st Half: 1-21 :9% 1st Half: 12-21 :9% 1st Half: 12-21 :9% 1st Half: 12-21 :9% 1st Half: 13-14 :160.0 UG9 • 14-5, 4-1 Player DAVIES, Brandon HAWS, Tyler CARLINO, Matt SHARP, Josh ZYLSTRA, Brock CUSICK, Craig	5 0 :37. U by core core core core core core core core	16 5 46 7 46 7 46 7 47 25 2nd-01 48 7 49 7 49 7 40 7 40 <tr tr=""> <tr tr=""> <tr tr=""></tr></tr></tr>	51 76 76 3-Ptr FG-FGA 0-0 0-2 0-0 0-3-8 5-9 5-9 48.3 11 63.3 13 61.1 7-25 -29 7-8 76-FGA 0-1 6.3 3-Ptr FG-FGA 70-1 6.2 0-2 -24 11 6.3 0-1 0-2 0-2 -24 1-1 2-2 1-1 2-2 1-1 2-2 1-1 2-2 1-1 2-2 1-1 2-2	FT-FTA 2-2 0-0 0-0 3-4 1-3 0-0 0-12 2-2 1-2 1-2 10-15 3% FT-FTA 0-0 7-8 Gar 7-8 Gar 0-0 0-0 0-0 0-0 0-0 0-0	Reb Off 1 5 0 1 1 0 1 1 0 1 1 0 1 1 0 1 1 0 1 1 0 0 1 1 0 0 1 1 0 0 1 1 0 0 1 1 0 0 1 1 0 0 1 1 0 0 1 1 0 0 1 1 0 0 1 1 0 0 1 1 0 0 1 0 0 1 1 0 0 0 1 0 0 0 1 0 0 0 1 0 0 0 1 0 0 0 1 0 0 0 1 0 0 0 0 1 0 0 0 1 0 0 0 0 1 0 0 0 1 0 0 0 0 0 0 1 0 0 0 0 0 0 0 0 1 0	PEP Per BYU Statis Ounds Def To 2 0 2 0 2 0 2 0 1 2 2 0 1 1 22 30 0-15 0 0 0 1 1 2 30 0-15 0 0 1	Paining 222 26 7 7 7 7 7 1 2 2 4 7 1 2 4 2 4 2 7 1 2 7 1 2 2 4 2 7 3 7 3 7 3 7 3 7 7 1 2 7 3 7 7 3 1 7 7 1 2 7 3 7 7 3 1 7 7 3 1 7 7 3 1 7 7 3 1 7 7 3 1 7 7 3 1 7 7 3 1 7 7 3 1 7 7 3 1 7 7 3 1 7 7 3 1 7 7 3 1 7 7 3 1 7 7 1 1 7 7 7 1 1 7 7 1 1 7 7 1 1 7 7 1 1 7 7 1 1 7 7 1 1 7 7 1 1 7 7 1 1 7 7 1 1 7 7 1 1 7 7 1 1 7 7 1 1 7 7 1 1 7 7 7 1 1 7 7 1 1 7 7 7 1 1 7 7 7 1 1 7 7 7 1 1 7 7 7 1 1 7 7 7 7 1 1 7	TP 4 4 0 10 10 18 22 0 0 10 18 22 0 0 1 2 13 13 70 70	A ange A 1 0 2 8 1 0 0 0 1 5 2 3 3 3	TO 10 14 1 time d - 5 TO 4 0 0 1 1 1 1 1 1 1 1 1 1 1 1 1	Blk 10000 10000 3 Blk 10000 3 Blk 10000 00000 100000 100000000000000000	Eak 0.6 5.5 5.5 5.5 6 7 8 7 8 7 8 7 8 7 8 7 8 7 8 7 8 7 8 7	Min 20 3 25 36 38 5 14 21 200 Deadball 200 Deadball 21 22 Min 24 38 34 18 33 11
Pep BYU Last Last Larg Off Sai 01, 33 35 57 57 8 8 8 8 8 8 8 8 8 9 8 9 8 9 9 9 9 9 9	perdine 3 3 FG - PEP 2nd-02:41, BYU 2nd-01: st lead - PEP by 9 1st-04:44, BYU icical Basketball Box Sc nt Mary's vs BYU /16/13 9:05 pm at Pro int Mary's 70 • 14-4, 3 Player WALDOW, Brad PAGE, Jorden YOUNG, Mitchell DELLAVEDOVA, Matthe HOLT, Stephen ROWLEY, Kyle GIUSTI, Jordan LEVESQUE, Beau HODGSON, Matt WALKER III, James Team Totals *% 1st Half: 11-31 35.5% *% 1st Half: 2-2 100.0 U G9 • 14-5, 4-1 Player DAVIES, Brandon HAWS, Tyler CARLINO, Matt SHARP, Josh ZYLSTRA, Brock	5 0 :37. U by core core core core core core core core	16 5 46 7 46 7 46 7 47 25 2nd-01 48 7 49 7 49 7 40 7	51 76 76 3-Ptr Marrio 3-Ptr 76-FGA 0-0 0-0 0-2 0-0 0-0 10-25 10-00 11 63.13 13 61.5 3-Ptr 7 FG-FGA 0-0 0-0 0-2 3-9 16.5 3-Ptr FG-FGA 0-1 0-2 2-2 2.4 1-2 2-2	FT-FTA 2-2 0-0 0-0 3-4 1-3 0-0 0-0 1-3 0-0 1-2 2-2 1-2 1-2 10-15 9% 6ar 6ar FT-FTA 0-0 7-8 2-3 0-0 0-0	Reb Off I 5 0 1 0 1 1 0 1 1 0 1 1 1 0 0 1 1 1 0 0 3 2 14 ne: 1 0 0 1 0 0 1 0 0 1 0 0 1 0 0 1 0 0 1 0 0 1 0 0 1 0 0 1 1 0 0 0 1 1 0 0 0 1 1 0 0 1 1 0 0 0 1 1 0 0 0 1 1 0 0 0 1 1 0 0 0 1 1 0 0 0 1 1 0 0 0 1 1 0 0 0 1 1 0 0 0 1 1 0 0 0 1 1 0 0 1 1 0 0 1 1 1 0 0 1 1 0 0 1 1 0 0 1 1 0 0 1 1 1 0 0 0 1 1 0 0 0 1 1 0 0 0 1 1 0 0 0 0 0 0 1 0 0 0 0 0 1 0	PEP PEP BYU Statis Statis Statis Ounds Statis Def Tc O Q C	Paining 222 26 7 7 7 7 7 7 7 7 7 7 7 7 7 7 7 7	TP 4 0 10 18 22 Score ti ti ead ch 18 22 0 0 0 1 1 2 13 70 70 70 70	A 1 0 2 8 1 0 1 2 0 0 1 5 2 3 3	TO TO TO TO TO TO TO TO 2 10 TO 2 10 TO 2 10 2 10 10 14 11 11 11 11 11 11 11 11 11	Blk 1 0 0 0 0 0 0 0 0 0 0 0 0 0 0 0 0 0 0 0	Eak 0.6 5.5 5.5 5.5 5.5 6 5.5 7 7 7 7 7 7 7 7 7 7 7 7 7 7 7 7 7 7	Min 200 325 36 5 14 200 Deadball 200 Min 24 200 Min 24 38 34 33 34 33

20 WINDER, Anson 33 AUSTIN, Nate 1-1 3-4 1-1 0-1 0-0 0-1 0 2 4 4 2 4 1 2 3 1 0 0 0 14 6 1 0 1 0 27 Team Totals 27-51 6-13 9-12 5 24 3 29 14 69 18 11 3 2 200
 FG % 1st Half:
 15-28
 53.6%
 2nd half:
 12-23
 52.2%
 Game:
 27-51
 52.9%

 3FG % 1st Half:
 3-7
 42.9%
 2nd half:
 3-6
 50.0%
 Game:
 6-13
 46.2%

 FT % 1st Half:
 1-3
 33.3%
 2nd half:
 8-9
 88.9%
 Game:
 9-12
 75.0%
 Deadball Rebounds 0

Officials: Michael Irving, Richard Cartmell, Michael Scyphers Technical fouls: Saint Mary's-None. BYU-None. Attendance: 14857

re by periods	1st	2nd	Total
aint Mary's	27	43	70
BYU	34	35	69
ast FG - SMC 2nd-00:00, BYU argest lead - SMC by 6 2nd-12			1st-12:36.

Official Basketball Box Score -- Game Totals -- Final Statistics BYU vs Santa Clara 01/12/13 1:30 pm at Santa Clara, Calif.

BYU 82 • 14-4, 4-0 WCC

BYU 82 • 14-4, 4-0 WCC														
Discourse		Total	3-Ptr			oun							اربي	
## Player	-		FG-FGA				Tot	PF	TP	<u>A</u>		Blk	Stl	Min
00 DAVIES, Brandon	f	4-8	0-0	5-8	0	8	8	2	13	2	7	1	2	33
12 SHARP, Josh	f	2-5	1-1	0-0	3	2	5	1	5	2	1	0	2	33
03 HAWS, Tyler	g	10-14	1-2	3-4	2	3	5	2	24	1	2	0	3	35
10 CARLINO, Matt	g	5-14	1-4	2-2	2	3	5	2	13	8	0	0	3	35
13 ZYLSTRA, Brock	g	6-8	3-4	0-0	0	2	2	4	15	3	0	0	0	23
01 DELGADO, Raul		0-0	0-0	0-0	0	0	0	0	0	0	0	0	0	0+
02 CUSICK, Craig		0-0	0-0	0-0	0	1	1	0	0	0	0	0	0	8
05 AMBROSINO, Agustin		0-0	0-0	0-0	0	0	0	1	0	0	1	0	0	5
20 WINDER, Anson		2-5	0-0	6-8	1	3	4	2	10	0	0	1	1	14
33 AUSTIN, Nate		1-2	0-1	0-0	1	3	4	1	2	2	0	0	1	13
42 HARWARD, Ian		0-0	0-0	0-0	0	0	0	0	0	0	0	0	0	0+
44 KAUFUSI, Bronson		0-0	0-0	0-0	0	0	0	0	0	0	0	0	0	1
Team		20 50	6.12	16.22	3	0		1.5	0.2	10	11		12	200
Totals		30-56	6-12	16-22	12	25	37	12	82	18	11	2	12	200
FG % 1st Half: 17-32 53.1% 3FG % 1st Half: 4-8 50.0% FT % 1st Half: 3-4 75.0%	2nd	d half: 13 d half: 2 d half: 13	-4 50.0	1% Gan	ne: 3 ne: 6 ne: 1	5-12	50	.6% .0% .7%						Deadball ebounds 0
Santa Clara 64 • 12-6, 1	-3 1	WCC Total	3-Ptr		Reh	oun	ds							
## Player			FG-FGA	FT-FTA				PF	TP	А	то	Blk	Stl	Min
15 TRASOLINI, Marc	f	8-12	0-1	1-1	6	8	14	3	17	0	3	1	1	32
42 COWELS, Raymond III	f	5-13	4-7	0-0	4	4	8	4	14	1	1	0	4	26
35 GARRETT, Robert	c	0-2	0-0	0-0	1	1	2	3	0	0	0	1	1	13
00 ROQUEMORE, Evan	g	1-10	0-4	1-4	0	0	0	2	3	8	4	1	0	33
21 FOSTER, Kevin	g	9-19	3-8	1-2	Ő	1	1	1	22	3	4	1	1	38
03 CLARK, Brandon	9	0-2	0-1	0-0	0	2	2	Ō	0	3	2	1	1	18
20 JOHNSON, Denzel		0-0	0-0	0-0	Ő	0	0	Ő	0	0	0	Ō	0	2
24 CLARKE, Julian		0-1	0-1	0-0	0	0	0	0	Ő	0	0	0	0	4
25 McARTHUR, John		0-0	0-0	0-0	3	0	3	4	ŏ	0	0	1	0	8
31 HARRISON, Niyi		0-1	0-0	3-4	0	2	2	1	3	0	1	1	1	15
44 ATANGA, Yannick		2-5	0-0	1-4	3	1	4	2	5	0	0	0	0	11
Team		2.5	00	1 1	2	0	2	2	5	0	0	0	Ŭ	
Totals		25-65	7-22	7-15	19	19	38	20	64	15	15	7	9	200
									0.1	10	10			
FG % 1st Half: 12-29 41.4% 3FG % 1st Half: 4-10 40.0% FT % 1st Half: 4-6 66.7%	2nd		-36 36.1 -12 25.0 -9 33.3	1% Gan		5-65 7-22 7-15	31	.5% .8% .7%						Deadball ebounds 4,1
Officials: Frank Harvey, Glen May			chu											
Technical fouls: BYU-None. Santa Attendance: 2853	Clai	a-mone.												
Kevin Foster broke the WCC recor	rd fo	r career tl	hrees mad	le at 10:4	4, 1s	tН								
	1st		otal			Point	~	In Paint	0 T/		2nd	Fa e Bri	ist	Bench
	41		32			BYU	.5	36	1		14		4	12
Santa Clara	32	32 6	54			SCU		26	1	0	9		D	8
Last FG - BYU 2nd-03:02, SCU 2nd-0	0.18							c	core t	iod - i	1 tim			
Largest lead - BYU by 21 2nd-00:47,			8:37.						ead ch					
Official Basketball Box S						-								
	COL	e Gai	ne rota	ais ri	nar	Stat	isu	cs						
San Diego vs BYU		likah	Manula	th Cant										
01/19/13 7:05 pm at Pr	000	, otan,	marrio	u cento	er									
San Diego 57 • 11-9, 4-1	1													
Cu.: 510g0 57 - 11-5, 4	-	Total	3-Ptr		Ret	ooun	de							
## Player			FG-FGA	FT-FTA		Def		PF	TP	А	то	Blk	Stl	Min
00 ANDERSON, Chris	*	3-4	0-0	7-12	0	4	4	2	13	7	2	0	2	32
01 DEE, Johnny	*	5-13	5-10	0-0	0	5	5	3	15	1	0	0	0	33
05 MANRESA, Chris	*	3-7	0-0	1-2	0	6	6	0	7	1	1	2	0	19
25 FAJEMISIN, Simi	*	1-2	0-0	3-4	2	2	4	3	5	1	3	0	0	18
32 RANCIFER, Ken	*	3-8	2-5	0-0	1	1	2	5	8	1	3	0	0	23
32 RANCIFER, Ken 02 DAVIS, Mike	*	2-5	0-2	0-0	0	0	0	0	4	0	0	0	0	17
32 RANCIFER, Ken	*													

			Total	3-Ptr		Ret	ooun	ds							
##	Player		FG-FGA	FG-FGA	FT-FTA	Off	Def	Tot	PF	TP	Α	то	Blk	Stl	Min
00	ANDERSON, Chris	*	3-4	0-0	7-12	0	4	4	2	13	7	2	0	2	32
01	DEE, Johnny	*	5-13	5-10	0-0	0	5	5	3	15	1	0	0	0	33
05	MANRESA, Chris	*	3-7	0-0	1-2	0	6	6	0	7	1	1	2	0	19
25	FAJEMISIN, Simi	*	1-2	0-0	3-4	2	2	4	3	5	1	3	0	0	18
32	RANCIFER, Ken	*	3-8	2-5	0-0	1	1	2	5	8	1	3	0	0	23
02	DAVIS, Mike		2-5	0-2	0-0	0	0	0	0	4	0	0	0	0	17
13	STACKHOUSE, Keith		0-0	0-0	0-0	0	0	0	0	0	0	1	0	0	4
20	MILES, Cameron		0-4	0-0	0-0	0	1	1	0	0	1	1	0	0	15
23	GUIDRY, Trey		0-1	0-0	0-0	0	0	0	0	0	0	0	0	0	3
31	SINIS, John		0-3	0-2	0-0	0	1	1	0	0	0	0	0	1	10
33	KOK, Jito		0-0	0-0	3-5	0	3	3	2	3	0	1	4	0	18
40	KRAMER, Dennis		1-2	0-1	0-0	0	1	1	3	2	0	1	0	0	8
	Team					0	2	2							
	Totals		18-49	7-20	14-23	3	26	29	18	57	12	13	6	3	200
FG	6 % 1st Half: 9-25 36.0%	2nc	d half: 9	-24 37.5	% Gan	ne: 1	8-49	36	.7%					0	Deadball
3FG	6 % 1st Half: 5-7 71.4%	2nc	d half: 2	-13 15.4	% Gan	ne:	7-20	35	.0%					R	ebounds
FT	% 1st Half: 8-11 72.7%	2nc	d half: 6	-12 50.0	1% Gan	ne: 1	.4-23	60	.9%						4

BYU 74 • 15-5, 5-1

BY	U 74 • 15-5, 5-1														
			Total	3-Ptr		Reb	ounc	ds .							
##	Player		FG-FGA	FG-FGA	FT-FTA	Off I	Def 1	Tot	PF	TP	Α	то	Blk	Stl	Min
00	DAVIES, Brandon	*	7-12	0-0	3-4	1	6	7	4	17	0	2	0	2	21
03	HAWS, Tyler	*	8-20	0-3	9-9	1	1	2	0	25	1	2	0	0	34
10	CARLINO, Matt	*	5-14	1-6	0-1	0	3	3	1	11	6	0	0	3	29
12	SHARP, Josh	*	1-1	0-0	1-2	0	1	1	4	3	1	0	0	0	10
13	ZYLSTRA, Brock	*	4-8	1-4	1-2	2	5	7	0	10	4	2	0	2	29
01	DELGADO, Raul		0-0	0-0	0-0	0	0	0	0	0	0	0	0	0	2
02	CUSICK, Craig		1-1	0-0	0-0	0	1	1	0	2	3	0	0	0	15
05	AMBROSINO, Agustin		0-0	0-0	0-0	0	2	2	1	0	0	0	0	0	6
20	WINDER, Anson		2-2	1-1	1-1	1	1	2	3	6	0	1	0	1	10
23	CALVERT, Cory		0-0	0-0	0-0	0	0	0	0	0	0	1	0	0	3
33	AUSTIN, Nate		0-2	0-0	0-0	2	7	9	4	0	1	1	2	1	32
42	HARWARD, Ian		0-1	0-0	0-0	0	0	0	1	0	0	0	0	0	2
44	KAUFUSI, Bronson		0-1	0-0	0-0	1	4	5	0	0	0	1	0	0	7
	Team					3	2	5							
	Totals		28-62	3-14	15-19	11	33	44	18	74	16	10	2	9	200
3FG	5 % 1st Half: 16-33 48.5% 5 % 1st Half: 1-7 14.3% 7 % 1st Half: 10-12 83.3%	2nd		-29 41.4 -7 28.6 -7 71.4	% Gan	ne: 2 ne: 3 ne: 1	3-14	21	.2% .4% .9%						Deadball ebounds 1
	ials: Dennis Flannery Jr., Sam														

Technical fouls: San Diego-RANCIFER, Ken; TEAM. BYU-None. Attendance: 17281

Score by periods	1st	2nd	Total
San Diego	31	26	57
BYU	43	31	74

Last FG - USD 2nd-02:21, BYU 2nd-02:54. Largest lead - USD by 5 1st-18:37, BYU by 19 1st-04:37.

Points USD BYU	In Paint 18 32	Off T/O 0 17	2nd Chance 3 11	Fast Break 2 16	Bench 9 8
			- 0 times aed - 1 ti		

Score tied - 1 time. Lead changed - 0 times.

Official Basketball Box Score -- Game Totals -- Final Statistics BYU COUGARS vs GONZAGA BULLDOGS 01/24/13 8:00 pm at McCARTHEY ATHLEIC CENTER - SPOKANE, WA

BYU COUGARS 63 • 15-6; 5-2

| Plaver | | | EG-EGA
 | ET-ETA |
 |
 | - I | PF
 | тр | Δ | то | BIĿ | Stil | Min
 |
|--|--|--
--
---|---
--
---	---
--	---
	f
 | 4-5 | 3
 | 3
 | |
 | | 0 | | 0 | 3 | 29
 |
| | | |
 | |
 | -
 | |
 | | | | | | 18
 |
| HAWS, Tyler | q | 0-9 | 0-1
 | 1-2 | 1
 | 3
 | 4 | 2
 | 1 | 0 | 2 | 0 | 1 | 33
 |
| CARLINO, Matt | g | 4-11 | 1-7
 | 2-2 | 0
 | 1
 | 1 | 2
 | 11 | 4 | 4 | 0 | 4 | 32
 |
| ZYLSTRA, Brock | g | 1-6 | 1-2
 | 3-3 | 1
 | 3
 | 4 | 2
 | 6 | 1 | 1 | 0 | 1 | 20
 |
| DELGADO, Raul | | |
 | |
 |
 | |
 | | | | | | 1
 |
| CUSICK, Craig | | |
 | | -
 | -
 | - 1 | -
 | | - | | - | - 1 | 16
 |
| | | |
 | |
 |
 | |
 | | | | | | 1
 |
| | | |
 | |
 |
 | |
 | | | | | | 18
27
 |
| | | |
 | |
 |
 | |
 | | | | | | 5
 |
| | | 00 | 00
 | 00 |
 |
 | | 0
 | 0 | 0 | | 1 | 0 | 5
 |
| | | 21-59 | 4-17
 | 17-22 |
 |
 | | 20
 | 63 | 9 | | 4 | 14 | 200
 |
| 6 % 1st Half: 1-10 10.0%
7 % 1st Half: 4-5 80.0% | 2nd
2nd | i half: 3
I half: 13 | -7 42.9
-17 76.5
 | % Gan | ne: 4
 | -17
 | 23. | 5%
 | | | | | | eadball
ebounds
2
 |
| | | Total | 3-Ptr
 | |
 |
 | ds . |
 | | | | | |
 |
| Player | | FG-FGA | FG-FGA
 | FT-FTA | Off I
 | Def '
 | Tot | PF
 | TP | А | то | Blk | Stl | Min
 |
| OLYNYK, Kelly | f | 9-9 | 0-0
 | 8-8 | 1
 | 8
 | 9 | 0
 | 26 | 5 | 3 | 1 | 1 | 31
 |
| HARRIS, Elias | f | 8-11 | 0-1
 | 9-13 | 4
 |
 | 10 | 2
 | 25 | 1 | 1 | 2 | 1 | 33
 |
| PANGOS, Kevin | g | |
 | |
 | _
 | - 1 |
 | | | | | | 38
 |
| BELL JR., Gary | | |
 | |
 |
 | |
 | | | | | | 27
 |
| | g | |
 | |
 |
 | |
 | | | | | | 18
 |
| | | |
 | |
 |
 | |
 | | | | | | 5
 |
| | | |
 | |
 |
 | |
 | | | | | | 18
 |
| | k | |
 | |
 |
 | |
 | | | | | | 6
 |
| | | |
 | | 2
 | 1
 | | 2
 | | | | | | 10
 |
| | | 1-3 | 0-2
 | 0-0 | 0
 | 1
 | 1 | 0
 | 2 | 0 | 0 | 0 | 0 | 11
 |
| Team | | |
 | | 1
 | 3
 | 4 |
 | | | | | |
 |
| Totals | | 29-51 | 6-18
 | 19-23 | 10
 | 27
 | 37 | 18
 | 83 | 17 | 19 | 5 | 9 | 200
 |
| | Scypi | ci 5, 5 | iy cusus
 | |
 |
 | |
 | | | | | |
 |
| nnical fouls: BYU COUGARS-
ndance: 6000
ore by periods | 1st | 2nd To | ONZAGA
 | BULLDOG |
 |
 | | In
 | Of | f | 2nd | | ist | Ponch
 |
| nnical fouls: BYU COUGARS-
ndance: 6000
re by periods
I COUGARS | 1st
21 | 2nd To
42 (| onzaga
otal
53
 | BULLDOG |
 | Point:
BYU
 | s | Paint
28
 | T/0
19 |) (| hanc
13 | e Bro | eak
5 | Bench
 |
| nnical fouls: BYU COUGARS-
ndance: 6000
vre by periods
U COUGARS
NZAGA BULLDOGS | 1st
21
40 | P, Josh. G
2nd To
42 (
43 8 | ONZAGA
 | BULLDOG |
 | Point
 | s | Paint
28
42
 | T/0
19
17 | | hanc
13
12 | e Bro | eak | Bench
17
10
 |
| nnical fouls: BYU COUGARS-
indance: 6000
Ir COUGARS
VZAGA BULLDOGS
FG - BYU 2nd-02:59, GON 2nd-
est lead - BYU None, GON by 2: | 1st
21
40
-00:26
3 2nd- | 2nd To
42 (
43 8
19:36. | onzaga
 | |
 | Point:
BYU
GON
 | | Paint
28
42
So
Le
 | T/0
19 | 0 C | hano
13
12
) time | e Bro | eak
5
5 | 17
 |
| Inical fouls: BYU COUGARS-
Indance: 6000
IF COUGARS
I COUGARS
I COUGARS
FG - BYU 2nd-02:59, GON 2nd-
est lead - BYU None, GON by 2:
Icial Basketball Box 5
gham Young vs Pepp
/31/13 7:03 p.m. at
Igham Young 63 • 17 | shari
21
40
-00:26
3 2nd-
Score
erdi
Mali | 2nd Tr
42 C
43 E
 | onzaga
<u>stal</u>
<u>33</u>
me Tota
f. (Fire
C
3-Ptr
 | ils Fi
stone F | nal S
ieldl
 | Point:
BYU
GON
 | istic
se) | Paint
28
42
Se
Le
 | T/C
19
17
core tie
ad cha |) C | (hanc
13
12
0 time
d - 0 | e Bro
es.
times | 2ak
5
5 | 17 10
 |
| Inical Fouls: BYU COUGARS-
Indance: 6000
IF COUGARS
I COUGARS | 1st 21 40 | P. Josh. G 2nd Tc 42 C 43 E 19:36. e Gar ne pu, Cali 7-2 WCt Total FG-FGA | onzaga
<u>otal</u>
<u>33</u>
me Tota
f. (Fire
C
3-Ptr
FG-FGA | ils Fi
stone F | nal S
ieldl
Reb | Point:
BYU
GON | istic
se) | Paint
28
42
Se
Le | T/C
19
17
core tio
ad chi | A | thanc
13
12
0 time
d - 0 | e Bro
es.
times | sak
5
5 | 17
10
Min |
| Inicial Fouls: BYU COUGARS-
indance: 6000
re by periods
I COUGARS
VZAGA BULLDOGS
FG - BYU 2nd-02:59, GON 2nd-
est lead - BYU None, GON by 2
icial Basketball Box 5
gham Young vS Pepp
/31/13 7:03 p.m. at
igham Young G3 • 17
Player
DAVIES, Brandon | 1st 21 21 40 -00:26 3 2nd- Scorrdi Malili Y-6, 2 f | P. Josh. G 2nd Tc 42 (2) 43 2 43 8 19:36. 19:36. 19:36. 19:36. 19:36. 19:36. | onzaga
<u>stal</u>
<u>53</u>
<u>33</u>
me Tota
f. (Fire
G
3-Ptr
FG-FGA
0-1
 | nls Fi
stone F
FT-FTA
0-2 | nal S
Fieldl
Off I
4
 | Point:
BYU
GON
Stati
 | istic
se) | Paint
28
42
Sc
Le
 | TP
20 | ed - (
ange | thanc
13
12
0 time
d - 0 | e Bru
es.
times | stl | 17
10
<u>Min</u>
33
 |
| Inicial Fouls: BYU COUGARS-
indance: 6000
re by periods
I COUGARS
VZAGA BULLDOGS
FG - BYU 2nd-02:59, GON 2nd-
est lead - BYU None, GON by 2
icial Basketball Box 5
gham Young vS Pepp
/31/13 7:03 p.m. at
igham Young G3 • 17
Player
DAVIES, Brandon | 1st 21 21 40 -00:26 3 2nd- Scorrdi Malil 7-6, 7 f f f | 2nd Tr 42 4 43 4 19:36. 19:36. 10:16. 10:7-2 FG-FGA 10-17 | onzaga
<u>stal</u>
<u>33</u>
me Tota
f. (Fire
C
<u>3-Ptr</u>
<u>FG-FGA</u>
0-1
0-0
 | Ils Fi
stone F
FT-FTA
0-2
0-0 | nal S
Fieldl
Off I
4
0
 | Point:
BYU
GON
Stati
 | istic
se)
ds
Tot
12
2 | Paint
28
42
So
Le
CS
 | T/(
19
17
core the
ead char
TP
20
0 | A
0
0
0
0
0 | TTO
10
11
12
12
12
12
12
12
12
10 | e Bro
es.
times
Blk
1
0 | Stl
0
0 | Min
33
10
 |
| Inicial Fouls: BYU COUGARS-
indiance: 6000 Ire by periods I COUGARS VZAGA BULLDOGS F6 - BYU And-02-59, GON 2nd
est lead - BYU None, GON by 22 icial Basketball Box 5
gham Young vs Pepp
/31/13 7:03 p.m. at 1 igham Young 63 • 17
Player DAVIES, Brandon
SHARP, Josh
HAWS, Tyler | 1st 21 21 40 -00:26 3 2nd- SScorrdierdii Malili 2'-6, 2 f f f g g | P. Josh. G 2nd Tc 42 (43 & i9:36. a Gar ne bu, Cali 7-2 WC0 Total FG-FGA 10-17 0-1 9-18 | onzaga
<u>stal</u>
<u>33</u>
me Tota
f. (Fire
C
<u>3-Ptr</u>
FG-FGA
0-1
0-1
0-1
0-3-6
 | HS Fi
stone F
FT-FTA
0-2
0-0
0-2 | nal S
Fieldl
Off I
4
0
0
 | Point:
BYU
GON
Stati
 | istic
se)
ds
Tot
12
2
2 | Paint 28 42 Set Le
 | T/(
19
17
core ti
ead chi
TP
20
0
21 | A
3
0
3 | TTO
13
12
0 time
d - 0 | Blk
Blk
0
0 | Sti
0
0 | 17
10
Min
33
10
36
 |
| Inical fouls: BYU COUGARS-
indance: 6000
re by periods
I COUGARS
VZAGA BULLDOGS
FG - BYU 2nd-02:59, GON 2nd-
est lead - BYU None, GON by 2:
icial Basketball Box 5
gham Young 63 • 17
Player
Player
PAVIES, Brandon
SHARP, Josh
HAWS, Tyler
CARLINO, Matt | 1st 21 21 40 -00:26 3 2nd- SScorrdie 9 Y-6, 7 7 f f g g | P, Josh. G
2nd Tc
42 (
43 8
19:36.
P-2 WCC
Total
FG-FGA
10-17
0-1
9-18
3-11 | onzaga
<u>btal</u>
<u>53</u>
<u>53</u>
<u>53</u>
<u>53</u>
<u>53</u>
<u>53</u>
<u>53</u>
<u>53</u>
<u>53</u>
<u>53</u>
<u>53</u>
<u>53</u>
<u>53</u>
<u>53</u>
<u>53</u>
<u>53</u>
<u>53</u>
<u>53</u>
<u>53</u>
<u>53</u>
<u>53</u>
<u>53</u>
<u>53</u>
<u>53</u>
<u>53</u>
<u>53</u>
<u>53</u>
<u>53</u>
<u>53</u>
<u>53</u>
<u>53</u>
<u>53</u>
<u>53</u>
<u>53</u>
<u>53</u>
<u>53</u>
<u>53</u>
<u>53</u>
<u>53</u>
<u>53</u>
<u>53</u>
<u>54</u>
<u>54</u>
<u>54</u>
<u>54</u>
<u>54</u>
<u>54</u>
<u>54</u>
<u>54</u>
<u>54</u>
<u>54</u>
<u>54</u>
<u>54</u>
<u>54</u>
<u>54</u>
<u>54</u>
<u>54</u>
<u>54</u>
<u>54</u>
<u>54</u>
<u>54</u>
<u>54</u>
<u>54</u>
<u>54</u>
<u>54</u>
<u>54</u>
<u>54</u>
<u>54</u>
<u>54</u>
<u>54</u>
<u>54</u>
<u>54</u>
<u>54</u>
<u>54</u>
<u>54</u>
<u>54</u>
<u>54</u>
<u>54</u>
<u>54</u>
<u>54</u>
<u>54</u>
<u>54</u>
<u>54</u>
<u>54</u>
<u>54</u>
<u>54</u>
<u>54</u>
<u>54</u>
<u>54</u>
<u>54</u>
<u>54</u>
<u>54</u>
<u>54</u>
<u>54</u>
<u>54</u>
<u>54</u>
<u>54</u>
<u>54</u>
<u>54</u>
<u>54</u>
<u>54</u>
<u>54</u>
<u>54</u>
<u>54</u>
<u>54</u>
<u>54</u>
<u>54</u>
<u>54</u>
<u>54</u>
<u>54</u>
<u>54</u>
<u>54</u>
<u>54</u>
<u>54</u>
<u>54</u>
<u>54</u>
<u>54</u>
<u>54</u>
<u>54</u>
<u>54</u>
<u>54</u>
<u>54</u>
<u>54</u>
<u>54</u>
<u>54</u>
<u>54</u>
<u>54</u>
<u>54</u>
<u>54</u>
<u>54</u>
<u>54</u>
<u>54</u>
<u>54</u>
<u>54</u>
<u>54</u>
<u>54</u>
<u>54</u>
<u>54</u>
<u>54</u>
<u>54</u>
<u>54</u>
<u>54</u>
<u>54</u>
<u>54</u>
<u>54</u>
<u>54</u>
<u>54</u>
<u>54</u>
<u>54</u>
<u>54</u>
<u>54</u>
<u>54</u>
<u>54</u>
<u>54</u>
<u>54</u>
<u>54</u>
<u>54</u>
<u>54</u>
<u>54</u>
<u>54</u>
<u>54</u>
<u>54</u>
<u>54</u>
<u>54</u>
<u>54</u>
<u>54</u>
<u>54</u>
<u>54</u>
<u>54</u>
<u>54</u>
<u>54</u>
<u>54</u>
<u>54</u>
<u>54</u>
<u>54</u>
<u>54</u>
<u>54</u>
<u>54</u>
<u>54</u>
<u>54</u>
<u>54</u>
<u>54</u>
<u>54</u>
<u>54</u>
<u>54</u>
<u>54</u>
<u>54</u>
<u>54</u>
<u>54</u>
<u>54</u>
<u>54</u>
<u>54</u>
<u>54</u>
<u>54</u>
<u>54</u>
<u>54</u>
<u>54</u>
<u>54</u>
<u>54</u>
<u>54</u>
<u>54</u>
<u>54</u>
<u>54</u>
<u>54</u>
<u>54</u>
<u>54</u>
<u>54</u>
<u>54</u>
<u>54</u>
<u>54</u>
<u>54</u>
<u>54</u>
<u>54</u>
<u>54</u>
<u>54</u>
<u>54</u>
<u>54</u>
<u>54</u>
<u>54</u>
<u>54</u>
<u>54</u>
<u>54</u>
<u>54</u>
<u>54</u>
<u>54</u>
<u>54</u>
<u>54</u>
<u>54</u>
<u>54</u>
<u>54</u>
<u>54</u>
<u>54</u>
<u>54</u>
<u>54</u>
<u>54</u>
<u>54</u>
<u>54</u>
<u>54</u>
<u>54</u>
<u>54</u>
<u>54</u>
<u>54</u>
<u>54</u>
<u>54</u>
<u>54</u>
<u>54</u>
<u>54</u>
<u>54</u>
<u>54</u>
<u>54</u>
<u>54</u>
<u>54</u>
<u>54</u>
<u>54</u>
<u>54</u>
<u>54</u>
<u>54</u>
<u>54</u>
<u>54</u>
<u>54</u>
<u>54</u>
<u>54</u>
<u>54</u>
<u>54</u>
<u>54</u>
<u>54</u>
<u>54</u>
<u>54</u>
<u>54</u>
<u>54</u>
<u>54</u>
<u>54</u>
<u>54</u>
<u>54</u>
<u>54</u>
<u>54</u>
<u>54</u>
<u>54</u>
<u>54</u>
<u>54</u>
<u>54</u>
<u>54</u>
<u>54</u>
<u>54</u>
<u>54</u>
<u>54</u>
<u>54</u>
<u>54</u>
<u>54</u>
<u>54</u>
<u>54</u>
<u>54</u>
<u>54</u>
<u>54</u>
<u>54</u>
<u>54</u>
<u>54</u>
<u>54</u>
<u>54</u>
<u>54</u>
<u>54</u>
<u>54</u>
<u>54</u>
<u>54</u>
<u>54</u>
<u>54</u>
<u>54</u>
<u>54</u>
<u>54</u>
<u>54</u>
<u>54</u>
<u>54</u>
<u>54</u>
<u>54</u>
<u>54</u>
<u>54</u>
<u>54</u>
<u>54</u>
<u>54</u>
<u>54</u>
<u>54</u>
<u>54</u>
<u>54</u>
<u>54</u>
<u>54</u>
<u>54</u>
<u>54</u>
<u>54</u>
<u>54</u>
<u>54</u>
<u>54</u>
<u>54</u>
<u>54</u>
<u>54</u>
<u>54</u>
<u>54</u>
<u>54</u>
<u>54</u>
<u>5</u>
 | HIS Fi
stone F
0-2
0-2
5-5 | nal S
Fieldl
Off I
4
0
0
2
 | Point:
BYU
GON
Stati
 | istic
se)
ds
Tot
12
2
2
5 | Paint 28
42
So
Lee
PF
3
1
1
1
 | T/C
19
17
core tike
ad chi
TP
20
0
21
12 | A
3
4 | TO
13
12
0 time
d - 0
1
0
3
3 | Blk
Blk
0
0
0 | Stl
0
0
3 | Min
33
10
36
31
 |
| Inical Fouls: BYU COUGARS-
Indance: 6000
I COUGARS
I | 1st 21 21 40 -00:26 3 2nd- SScorrdierdii Malili 2'-6, 2 f f f g g | 2nd To
42 C
43 E
19:36. | onzaga
btal
j3
33
me Tota
f. (Fire
C
3-Ptr
<u>FG-FGA</u>
0-1
0-0
3-6
1-3
0-3 | HS Fi
stone F
6-2
0-0
0-2
5-5
0-0 | Rebl
Off I
4
0
0
2
0 | Point:
BYU
GON
Stati
nous
2
2
3
2 | istic
se)
ds
Tot
2
2
5
2 | Paint 28
42
So
Lee
PF
3
1
1
1
2 | T/(
19
17
core tic
haad cha
20
0
21
12
0 | A
3
0
3
4
1 | TO
13
12
0 time
d - 0
1
0
3
3
2 | Blk
Blk
1
0
0
0
0 | Stl
0
0
0
3
0 | Min
33
10
36
31
25 |
| Inicial Fouls: BYU COUGARS-
indiance: 6000
vzAGA BULLDOGS
FG - BYU 2nd-02:59, GON 2nd-
est lead - BYU None, GON by 2:
ficial Basketball Box 5
gham Young vs Pepp
/31/13 7:03 p.m. at
igham Young 63 • 17
Player
DAVIES, Brandon
SHARP, Josh
HAWS, Tyler
CARLINO, Matt
ZYLSTRA, Brock
CUSICK, Craig | 1st 21 21 40 -00:26 3 2nd- SScorrdie 9 Y-6, 7 7 f f g g | 2nd Tr
42 (
43 (
19:36.
19:36.
re Gar
ne
bu, Cali
r-2 WCC
Total
FG-FGA
10-17
0-1
9-18
3-11
0-3
0-1 | onzaga
<u>stal</u>
<u>s3</u>
<u>s3</u>
me Tota
<u>f. (Fire</u>
<u>C</u>
<u>3-Ptr</u>
<u>FG-FGA</u>
<u>0-1</u>
<u>0-1</u>
<u>0-1</u>
<u>0-1</u>
<u>0-1</u>
<u>0-1</u>
<u>0-3</u>
<u>3-6</u>
<u>1-3</u>
<u>0-0</u>
 | FT-FTA
0-2
0-0
0-2
5-5
0-0
0-0 | nal \$
ieldl
Off I
4
0
0
2
0
0
 | Point:
BYU
GON
Stati
nous
2
2
3
2
0
 | istic
se)
ds
Tot
12
2
2
5
2
0 | Paint 28 42 54 Le
 | T/C 19
17
17
core tik
had cha
20
0
21
12
0
0
0 | A
3
0
3
4
1
1 | TO
13
12
0 time
d - 0
1
0
3
3
2
0 | Blk
Blk
1
0
0
0
0
0
0 | Stl
0
0
0
3
0
0
0 | Min
33
10
36
31
25
6
 |
| Inical fouls: BYU COUGARS-
indiance: 6000
re by periods
I COUGARS
VZAGA BULLDOGS
FG - BYU 2nd-02:59, GON 2nd-
est lead - BYU None, GON by 2:
icial Basketball Box 5
gham Young 63 v 17
gham Young 63 • 17
Player
DAVIES, Brandon
SHARP, Josh
HAWS, Tyler
CASLINO, Matt
ZYLSTRA, Brock
CUSICK, Craig
AMBROSINO, Agustin | 1st 21 21 40 -00:26 3 2nd- SScorrdie 9 Y-6, 7 7 f f g g | 2nd To
42 C
43 E
19:36. | onzaga
btal
33
33
33
me Tota
5. (Fire
C
3-Ptr
FG-FGA
0-1
0-0
3-6
1-3
0-3
0-3
0-0
 | HS Fi
stone F
0-2
0-0
0-2
5-5
0-0
0-0
0-0 | Rebl
Off I
4
0
0
2
0
 | Point:
BYU
GON
Stati
nous
2
2
3
2
 | istic
se)
ds
Tot
2
2
5
2 | Paint 28
42
So
Lee
PF
3
1
1
1
2
 | T/(
19
17
core tik
ad chi
20
0
21
12
0
0
0
0
0 | A
3
0
3
4
1 | TO
13
12
0 time
d - 0
1
0
3
3
2
0
0
0 | Blk
Blk
1
0
0
0
0
0
0
0 | Stl
0
0
0
0
0
0
0
0
0
0
0
0
0
0
0
0
0
0
0 | Min
33
10
36
31
25
6
2
 |
| Inical Fouls: BYU COUGARS-
indiance: 6000 re by periods I COUGARS VZAGA BULLDOGS FG - BYU 2nd-02:59, GON 2nd-
est lead - BYU None, GON by 2: icial Basketball Box 5
gham Young vs Pepp
/31/13 7:03 p.m. at 1 igham Young 63 • 17
Player DAVIES, Brandon
SHARP, Josh
HAWS, Tyler
CARLINA, Matt
ZYLSTRA, Brock
CUSICK, Craig
AMBROSINO, Agustin
WINDER, Anson | 1st 21 21 40 -00:26 3 2nd- SScorrdie 9 Y-6, 7 7 f f g g | 2nd Tr
42 (43 4
i9:36.
i9:36.
i9:36.
i9:36.
r- Gar
ne
bu, Cali
r-2 WC0
Total
FG-FGA 10-17
0-1
9-18
3-11
0-3
0-1
0-0 | onzaga
<u>stal</u>
<u>s3</u>
<u>s3</u>
me Tota
<u>f. (Fire</u>
<u>C</u>
<u>3-Ptr</u>
<u>FG-FGA</u>
<u>0-1</u>
<u>0-1</u>
<u>0-1</u>
<u>0-1</u>
<u>0-1</u>
<u>0-1</u>
<u>0-3</u>
<u>3-6</u>
<u>1-3</u>
<u>0-0</u>
 | FT-FTA
0-2
0-0
0-2
5-5
0-0
0-0 | nal 5
Fieldl
Off 1
4
0
2
0
0
0
0
0
 | Point:
BYU
GON
Stati
nous
2
2
2
3
2
0
0
 | istic
se)
ds
Tot
12
2
2
5
2
0
0 | Paint 28 42 54 Le
 | T/C 19
17
17
core tik
had cha
20
0
21
12
0
0
0 | A
3
0
3
4
1
1
0 | TO
13
12
0 time
d - 0
1
0
3
3
2
0 | Blk
Blk
1
0
0
0
0
0
0 | Stl
0
0
0
3
0
0 | Min
33
10
36
31
25
6
 |
| Inical fouls: BYU COUGARS-
indiance: 6000
re by periods
I COUGARS
VZAGA BULLDOGS
FG - BYU 2nd-02:59, GON 2nd-
est lead - BYU None, GON by 2:
icial Basketball Box 5
gham Young 63 v 17
gham Young 63 • 17
Player
DAVIES, Brandon
SHARP, Josh
HAWS, Tyler
CASLINO, Matt
ZYLSTRA, Brock
CUSICK, Craig
AMBROSINO, Agustin | 1st 21 21 40 -00:26 3 2nd- SScorrdie 9 Y-6, 7 7 f f g g | 2nd Tc
42 (
43 8
19:36.
2 Gar
ne
5-2 WC0
Total
FG-FGA
10-17
9-18
3-11
0-3
0-1
0-24 | onzaga
<u>one Tota</u>
33
33
33
33
33
33
33
33
33
33
33
35
35
35
36
37
17
17
17
17
17
17
17
17
17
17
17
17
17
17
17
17
17
17
17
17
17
17
17
17
17
17
17
17
17
17
17
17
17
17
17
17
17
17
17
17
17
17
17
17
17
17
17
17
17
17
17
17
17
17
17
17
17
17
17
17
17
17
17
17
17
17
17
17
17
17
17
17
17
17
17
17
17
17
17
17
17
17
17
17
17
17
17
17
17
17
17
17
17
17
17
17
17
17
17
17
17
17
17
17
17
17
17
17
17
17
17
17
17
17
17
17
17
17
17
17
17
17
17
17
17
17
17
17
17
17
17
17
17
17
17
17
17
17
17
17
17
17
17
17
17
17
17
17
17
17
17
17
17
17
17
17
17
17
17
17
17
17
17
17
17
17
17
17
17
17
17
17
17
17
17
17
17
17
17
17
17
17
17
17
17
17
17
17
17
17
17
17
17
17
17
17
17
17
17
17
17
17
17
17
17
17
17
17
17
17
17
17
17
17
17
17
17
17
17
17
17
17
17
17
17
17
17
17
17
17
17
17
17
17
17
17
17
17
17
17
17
17
17
17
17
17
17
17
17
17
17
17
17
17
17
17
17
17
17
17
17
17
17
17
17
17
17
17
17
17
17
17
17
17
17
17
17
17
17
17
17
17
17
17
17
17
17
17
17
17
17
17
17
17
17
17
17
17
17
17
17
17
17
17
17
17
17
17
17
17
17
17
17
17
17
17
17
17
17
17
17
17
 | FT-FTA
0-2
0-0
0-2
5-5
0-0
0-0
0-0
0-0
0-0 | nal 5
Fieldl
0ff 1
4
0
2
0
0
0
0
0
0
0
0
0
 | Point:
BYU
GON
Stati
nous
2
2
3
2
0
0
1
 | istic
se)
ds
Tot
12
2
2
5
2
0
0
1 | Paint 28 42 56 Le
 | T/(
19
17
core the
ead char
20
0
21
12
0
0
0
0
0
0
0
0
0
0
0
0
0
0 | A
A
A
3
0
3
4
1
1
0
1 | TO
13
12
0 time
d - 0
1
0
3
2
0
0
0
0
0
0
0 | e Bro
es.
times
Blk
1
0
0
0
0
0
0
0
0
0
0 | Stl 0
0
0
0
0
0
3
0
0
0
3
0
0
0
3 | Min
33
10
36
31
25
6
2
25
 |
| Inical Fouls: BYU COUGARS-
indiance: 6000
re by periods
I COUGARS
VZAGA BULLDOGS
FG - BYU 2nd-02:59, GON 2nd-
est lead - BYU None, GON by 2
icial Basketball Box 5
gham Young vs Pepp
/31/13 7:03 p.m. at
gham Young G3 • 17
Player
DAVIES, Brandon
SHARP, Josh
HAWS, Tyler
CARLINO, Matt
ZYLSTRA, Brock
CUSICK, Craig
AMBROSINO, Agustin
WINDER, Anson
CALVERT, Cory | 1st 21 21 40 -00:26 3 2nd- SScorrdie 9 Y-6, 7 7 f f g g | 2nd Tr
42 (
43 8
19:36.
e Gar
ne
bu, Cali
FG-FGA
10-17
0-1
9-18
3-11
0-3
0-1
0-2-4
0-1 | onzaga
btal
33
33
me Tota
f. (Fire
C
3-Ptr
FG-FGA
0-1
0-0
3-6
1-3
0-3
0-0
0-0
2-3
0-0
 | HS Fi
stone F
 | nal \$
Fieldl
0ff 1
4
0
0
0
0
0
0
0
0
0
0
3
2
 | Point:
BYU
GON
 | istic
se)
ds
Tot
12
2
2
5
2
0
0
1
1 | Paint 28 42 56 Le
 | T/(
19
17
core tik
ad chi
TP
20
0
21
12
0
0
0
0
0
0
0
0
0
0
0
0
0
0 | A
A
A
A
A
A
A
A
A
1
1
0
1
0 | TO
13
12
0 time
d - 0
1
0
3
3
2
0
0
0
0
0
0
0
0 | Blk
Blk
1
0
0
0
0
0
0
0
0
0
0
0
0
0
0
0
0
0 | Stl
0
0
0
0
0
0
0
0
0
0
0
0
0
0
0
0
0
0
0 | Min
33
10
36
31
25
6
2
25
5
 |
| Inical fouls: BYU COUGARS-
indance: 6000
Tre by periods
I COUGARS
VZAGA BULLDOGS
FG - BYU 2nd-02:59, GON 2nd-
est lead - BYU None, GON by 2:
icial Basketball Box 5
gham Young constant
gham Young constant
I gham Young con | 1st 21 21 40 -00:26 3 2nd- SScorrdie 9 Y-6, 7 7 f f g g | Product Product 2nd T T 42 4 4 4 43 8 4 6 19:36. - - - 19:36. - - - 20:37. - - - 10:37. - - - 10:17 0-1 - - 0:1 0-0 2-4 - 1-3 0-1 - 0-1 | stal stal 133 33 334 33 335 33 | IS Fi
Stone F
 | nal 5
Fieldl
Off 1
4
0
0
2
0
0
0
0
0
0
0
0
0
0
0
3
2
0 | Point:
BYU
GON
Stati
nous
2
2
3
2
2
0
0
1
1
1
3
1
2 | istic
se)
ds
Tot
12
2
2
5
2
2
0
0
1
1
1
6
3
2 | Paint 28
42
50
Le
PF
3
1
1
1
2
1
0
2
0
4
1 | T/(
19
17
core tit
aad cha
TP
20
0
21
12
0
0
0
21
12
0
0
0
6
0
0
4
0
0
4
0 | A
3
3
4
1
1
0
1
0
0
1 | TO
13
12
0 time
d - 0
1
0
3
2
0
0
0
0
0
0
1
1
1
2
1
2
1
2
1
2
1
2
1
2
1
2
1
2
1
2
1
2
1
2
1
2
1
2
1
2
1
2
1
2
1
2
1
2
1
2
1
2
1
2
1
2
1
2
1
2
1
2
1
2
1
2
1
2
1
2
1
2
1
2
1
1
2
1
1
2
1
1
2
1
1
1
1
1
1
1
1
1
1
1
1
1 | Blk
Blk
1
0
0
0
0
0
0
0
0
0
0
0
0
0
0
0
0
0
0 | Stl
0
0
0
0
0
0
0
0
0
0
0
0
0
0
0
0
0
0
0 | Min
33
10
36
31
25
5
22
5
5 |
| Inicial Fouls: BYU COUGARS-
indiance: 6000
vzAGA BULLDOGS
FG - BYU 2nd-02:59, GON 2nd-
est lead - BYU None, GON by 2:
ficial Basketball Box 5
gham Young vs Pepp
/31/13 7:03 p.m. at 1
gham Young 63 • 17
Player
DAVIES, Brandon
SHARP, Josh
HAWS, Tyler
CARLINO, Matt
ZYLSTRA, Brock
CUSICK, Craig
AMBROSINO, Agustin
WINDER, Anson
CALVERT, Cory
AUSTIN, Nate
KAUFUSI, Bronson | 1st 21 21 40 -00:26 3 2nd- SScorrdie 9 Y-6, 7 7 f f g g | P: Josh. G 2nd Tc 42 (43) 43 (43) 19:36. (14) 19:36. (14) 19:36. (14) 19:36. (14) 10:17 (14) 7-2 WC(17) 10:17 (14) 10:17 (14) 9:18 (14) 3:11 (12) 0:3 (12) 0:1 (13) 0:1 (13) | onzaga
btal
53
33
me Tota
f. (Fire
C
3-Ptr
FG-FGA
0-1
0-0
3-6
1-3
0-0
0-0
2-3
0-0
0-0
 | FT-FTA 0-2 0-0 0-5-5 0-0 0-0 0-0 0-0 0-0 0-0 0-0 0-0 0-0 0-2 | nal 5
Fieldl
Off 1
4
0
0
2
0
0
0
0
0
0
0
0
0
0
0
3
2
0
 | Point:
BYU
GON
Stati
nous
2
2
3
2
2
0
0
1
1
1
3
1
2
 | istic
se)
ds
Tot
12
2
2
5
2
2
0
0
0
1
1
1
6
3
2 | Paint 28
42
So
Le
So
Le
So
Le
So
Le
So
Le
So
Le
So
So
So
So
So
So
So
So
So
So
So
So
So
 | T/(
19
17
core tik
head chi
20
0
21
12
0
0
0
0
0
0
0
0
0
0
0
0
0
0 | A
3
3
4
1
1
0
1
0
0
1 | TO
13
12
0 timmed - 0
1
0
3
3
2
0
0
0
0
0
0
0
0
0
1 | Blk
Blk
1
0
0
0
0
0
0
0
0
0
0
0
0
0
0
0
0
0
0 | Stl
0
0
0
0
0
0
0
0
0
0
0
0
0
0
0
0
0
0
0 | Min
333
10
36
31
25
5
22
5
5
22
5
 |
Inical fouls: BYU COUGARS- indance: 6000 Interest of the second s	Ist 21 40 -00:26 -00:26 3 2nd- Scorrdi	Product Product 2nd T T 42 4 4 4 42 4 4 4 19:36. 1 1 1 19:36. 1 1 1 10:37 1 1 1 10:3 1 1 1 1 0:3 1 1 0 1 1 0:3 1 1 0 1	tal	FT-FTA 0-2 0-0 0-2 0-0 0-2 0-0 2-2 0-0 7-11 % Gara	nal 5 Fieldl 0ff 1 4 0 0 2 0 0 0 0 0 0 0 0 0 0 0 0 0 0 0 0	Point: BYU GON Stati nous 2 2 3 2 0 0 1 1 3 1 2 2 5	istic (istaction)	Paint 28 42 55 Le PF 3 1 1 1 2 1 0 2 0 4 1 1 1 2 0 4 1 1 1 0 2 0 4 1 1 1 7% 5%	T/(19 17 core tit aad cha TP 20 0 21 12 0 0 0 21 12 0 0 0 6 0 0 4 0 0 4 0	A 3 3 4 1 1 0 1 0 0 1	TO 13 12 0 time d - 0 1 0 3 2 0 0 0 0 0 0 1 1 1 2 1 1 2 1 1 1 1 1 1 1 1 1 1 1 1 1	Blk Blk 1 0 0 0 0 0 0 0 0 0 0 0 0 0 0 0 0 0 0	Stl 0 0 0 0 0 0 0 0 0 0 0 0 0 0 0 0 0 0 0	Min 33 10 36 31 25 5 22 5 5
Inical fouls: BYU COUGARS- indance: 6000 Interest of the second s	Ist 21 40 -00:26 -00:26 3 2nd- Scorrdi	Product Product 2nd T T 42 4 4 4 43 4 4 4 19:36. 5 5 5 9:36. 5 5 5 9:36. 5 5 5 9:36. 5 5 5 9:36. 5 5 5 10:17 0.1 5 5 0:1 0.0 0.2 4 0.1 0:3 0.0 0.2 1.3 0.1 25:600 1.3 1.3 1.3 1.3 10:16:17 7 WCC 2 4	Image Image <th< td=""><td>FT-FTA 0-2 0-0 0-2 0-0 0-2 0-0 7-11 % Gan % Gan</td><td>nal S Fieldl Off I 4 0 0 0 0 0 0 0 0 0 0 0 0 0 0 0 0 0 0</td><td>Point: BYU GON Stati hous 0 0 1 1 3 2 2 0 0 1 1 3 1 2 25 5-60 5-16 11</td><td>istic se) ds Tot 12 2 2 5 2 0 0 1 1 1 6 3 2 3 6 37. 63.</td><td>Paint 28 42 55 Le PF 3 1 1 1 2 1 0 2 0 4 1 1 1 2 0 4 1 1 1 0 2 0 4 1 1 1 7% 5%</td><td>T/(19 17 core tit aad cha TP 20 0 21 12 0 0 0 21 12 0 0 0 6 0 0 4 0 0 4 0</td><td>A 3 3 4 1 1 0 1 0 0 1</td><td>TO 13 12 0 time d - 0 1 0 3 2 0 0 0 0 0 0 1 1 1 2 1 1 2 1 1 1 1 1 1 1 1 1 1 1 1 1</td><td>Blk Blk 1 0 0 0 0 0 0 0 0 0 0 0 0 0 0 0 0 0 0</td><td>Stl 0 0 0 0 0 0 0 0 0 0 0 0 0 0 0 0 0 0 0</td><td>Min 33 10 36 31 25 5 22 5 22 5 200 200</td></th<>	FT-FTA 0-2 0-0 0-2 0-0 0-2 0-0 7-11 % Gan % Gan	nal S Fieldl Off I 4 0 0 0 0 0 0 0 0 0 0 0 0 0 0 0 0 0 0	Point: BYU GON Stati hous 0 0 1 1 3 2 2 0 0 1 1 3 1 2 25 5-60 5-16 11	istic se) ds Tot 12 2 2 5 2 0 0 1 1 1 6 3 2 3 6 37. 63.	Paint 28 42 55 Le PF 3 1 1 1 2 1 0 2 0 4 1 1 1 2 0 4 1 1 1 0 2 0 4 1 1 1 7% 5%	T/(19 17 core tit aad cha TP 20 0 21 12 0 0 0 21 12 0 0 0 6 0 0 4 0 0 4 0	A 3 3 4 1 1 0 1 0 0 1	TO 13 12 0 time d - 0 1 0 3 2 0 0 0 0 0 0 1 1 1 2 1 1 2 1 1 1 1 1 1 1 1 1 1 1 1 1	Blk Blk 1 0 0 0 0 0 0 0 0 0 0 0 0 0 0 0 0 0 0	Stl 0 0 0 0 0 0 0 0 0 0 0 0 0 0 0 0 0 0 0	Min 33 10 36 31 25 5 22 5 22 5 200 200
Inical fouls: BYU COUGARS- indance: 6000 Interest of the second s	Ist 21 40 -00:26 -00:26 3 2nd- Scorrdi	Product Product 2nd TC 42 42 43 42 43 43 19:36. 19:36. 19:36. 19:36. 19:36. 10:17 10:17 10:17 10:17 0:1 0:3 0:11 0:3 0:11 0:3 0:11 0:3 0:11 0:3 0:11 0:3 0:11 0:3 0:11 0:3 0:11 0:41 11:15 10:17 10:17 0:11 10:13 0:11 10:13 0:11 10:13 0:11 10:13 0:11 10:13 0:11 10:13 0:11 10:13 10:11 11:14 10:11 11:14 10:11 11:14 10:11 11:14 10:11 11:14	Ital Ital 133 33 333 33 111 133 111 133 111 133 111 131 111	FT-FTA 0-2 0-0 0-2 0-0 0-2 0-0 7-11 % Gan % Gan	nal \$ ieldl Off 1 4 0 0 0 0 0 0 3 2 0 0 11 1 ne: 2 0 0 8 2 0 0 11 1 ne: 2 Reb	Point: BYU GON 5tati nous 2 2 3 2 2 0 0 1 1 3 1 2 2 5 5-60 5-16	istic se) ds Tot 12 2 2 2 0 0 1 1 6 3 2 3 6 41. 37. 63. ds	Paint 28 42 55 Le PF 3 1 1 1 2 1 0 2 0 4 1 1 1 2 0 4 1 1 1 0 2 0 4 1 1 1 7% 5%	T/(19 17 core tit aad cha TP 20 0 21 12 0 0 0 21 12 0 0 0 6 0 0 4 0 0 4 0	A 3 0 3 4 1 1 0 0 1 1 1 4	TO 13 12 0 time d - 0 1 0 3 2 0 0 0 0 0 0 1 1 1 2 1 1 2 1 2 1 1 2 1 1 2 1 1 1 1 1 1 1 1 1 1 1 1 1	e Bru es. times Blk 1 0 0 0 0 0 0 0 0 0 0 0 1	Stl 0 0 0 0 0 0 0 0 0 0 0 0 0 0 0 0 0 0 0	Min 33 10 36 31 25 5 22 5 225 5 220 200 eeadball
	2YLSTRA, Brock DELGADO, Raul CUSICK, Craig AMBROSINO, Agustin WINDER, Anson AUSTIN, Nate KAUFUSI, Bronson Team Totals 5 % 1st Half: 8-31 25.8% 6 % 1st Half: 1-10 10.0% 7 % 1st Half: 4-5 80.0% DNZAGA BULLDOGS 8 Player OLYNYK, Kelly HARRIS, Elias PANGOS, Kevin BELL JR, Gary HART, Mike DRANGINIS, Kyle EDI, Guy Landry STOCKTON, David KARNOWSKI, Przemel DOWER, Sam BARHAM, Drew Team Totals 3 % 1st Half: 15-29 51.7% 3 % 1st Half: 15-29 51.7%	DAVIES, Brandon f SHARP, Josh f HAWS, Tvler g CARLINO, Matt g DELGADO, Raul CUSICK, Craig AMBROSINO, Agustin WINDER, Anson AUSTIN, Nate KAUFUSI, Bronson Team Totals 3 % 1st Half: 8-31 25.8% 2nd 3 % 1st Half: 8-31 25.8% 2nd 3 % 1st Half: 1-10 10.0% 2nd DNZAGA BULLDOGS 83 • 3 Player OLYNYK, Kelly f HARRIS, Elias f PANGOS, Kevin g HART, Mike g DRANGINS, Kyle EDI, Guy Landry STOCKTON, David KARNOWSKI, Przemek DOWER, Sam BARHAM, Drew Team Totals 3 % 1st Half: 15-29 51.7% 2nd 5 % 1st Half: 2-9 22.2% 2nd 7 % 1st Half: 2-9 21.7% 2nd 5 % 1st Half: 2-9 22.2% 2nd 7 % 1st Half: 2-9 21.7% 2nd 5 % 1st Half: 2-9 21.7% 2nd 5 % 1st Half: 2-9 22.2% 2nd 7 % 1st Half: 8-10 80.0% 2nd	DAVIES, Brandon f 5-13 SHARP, Josh f 5-6 HAWS, Tyler q 0-9 CARLINO, Matt g 4-11 ZVLSTRA, Brock g 1-6 DELGADO, Raul 0-0 0-0 CUSICK, Craig 0-1 0-0 MBROSINO, Agustin 0-0 0-0 MUSTIN, Nate 4-5 KAUFUSI, Bronson 0-0 Totals 21-59 3 14 Haff: 8-31 25.8% 2nd half: 3 3 % 1st Half: 1-10 10.0% 2nd half: 3 3 16 Half: 4-5 80.0% 2nd half: 3 DNZAGA BULLDOGS 83 8 - 18-2; 5 5 7 dhalf: 3 16 Player Total FG-FGA 7 dhalf: 3 17 OLYNYK, Kelly f 9-9 4-9 4-9 HARRIS, Elias f 8 -11 7 dhalf: 13 2-10 MART, Mike g 2-2 0 0-0 2-10 HARRIS, Elias f 1-3 1-3 <td>DAVIES, Brandon f 5-13 0-0 SHARP, Josh f 5-6 0-1 HAWS, Tyler q 0-9 0-1 CARLINO, Matt g 4-11 1-7 ZVLSTRA, Brock g 1-6 1-2 DELGADO, Raul 0-0 0-0 0-0 CUSICK, Craig 0-1 0-0 0-0 MBROSINO, Agustin 0-0 0-0 0-0 MUNDER, Anson 2-8 1-4 AUSTIN, Nate 4-5 1-2 KAUFUST, Bronson 0-0 0-0 Totals 21-59 4-17 5 % 1st Half: 1-10 10.0% 2nd half: 13-28 46.4 5 % 1st Half: 1-10 10.0% 2nd half: 3-75.5 5 DXAGA BULLDOGS 83 5 18-2; 5-0 Total 3-Ptr Player FG-FGA FG-FGA FG-FGA FG-FGA OLYNYK, Kelly f 9-9 0-0 0 BELL JR., G</td> <td>DAVIES, Brandon f 5-13 0-0 4-5 SHARP, Josh f 5-6 0-1 4-6 HAWS, Tyler q 0-9 0-1 1-2 CARLINO, Matt g 4-11 1-7 2-2 CARLINO, Matt g 4-6 1-2 3-3 DELGADO, Raul 0-0 0-0 0-0 0-0 CUSTCR, Craig 0-1 0-0 2-2 AMBROSINO, Agustin 0-0 0-0 0-0 MUDER, Anson 2-8 1-4 1-2 0-0 KAUFUSI, Bronson 0-0 0-0 0-0 Totals 21-59 4-17 17-22 0-0 KAUFUSI, Bronson 0-0 0-0 0-0 Totals 21-59 4-17 17-22 0-0 S-3 15-13 7-8 6-4% Gar S 's Ist Half: 1-10.00% 2nd half: 13-17 76.5% Gar DULYNK, Kelly f 9-9 0-0 8-8 HARRIS, Elias 6<!--</td--><td>Player FG-FGA FG-FGA<</td><td>Player FG-FGA FG-FGA FG-FGA FT-FTA Off Def DAVIES, Brandon f 5-6 0-1 4-5 3 3 SHARP, Josh f 5-6 0-1 4-6 0 1 HAWS, Tyler g 0-9 0-1 1-2 1 3 CARLINO, Matt g 4-11 1-7 2-2 0 1 TYLSTRA, Brock g 1-6 1-2 3-3 1 3 DELGADO, Raul 0-0 0-0 0-0 0<!--</td--><td>Player FG-FGA FG-FGA FG-FGA FT-FTA Off Def Tot DAVIES, Brandon f 5-6 0-1 4-5 3 3 6 SHARP, Josh f 5-6 0-1 4-6 0 1 1 HAWS, Tyler g 0-9 0-1 1-2 1 3 4 CARLINO, Matt g 4-6 1 1 7 2-2 0 1 1 ZYLSTRA, Brock g 1-6 1-2 3-3 1 3 4 DELGADO, Raul 0-0 0-0 0-0 0<</td><td>DAVIES, Brandon f 5-13 0-0 4-5 3 3 6 4 SHARP, Josh f 5-6 0-1 4-6 0 1 1 4 HAWS, Tyler q 0-9 0-1 1-2 1 3 4 2 CARLINO, Matt g 4-11 1-7 2-2 0 1 1 2 ZVLSTRA, Brock g 1-6 1-2 3 3 4 2 DELGADO, Raul 0-0 0-0 0-0 <</td><td>DAVIES, Brandon f 5-13 0-0 4-5 3 3 6 4 14 SHARP, Josh f 5-6 0-1 4-6 0 1 1 4 14 HAWS, Tyler q 0-9 0-1 1-2 1 3 4 2 1 CARLINO, Matt g 4-61 1-2 3 1 3 4 2 1 CARLINO, Matt g 1-6 1-2 3 1 3 4 2 1 CARLINO, Matt g 0-0 0-0 0</td><td>DAVIES, Brandon f 5-13 0-0 4-5 3 3 6 4 14 0 SHARP, Josh f 5-6 0-1 4-6 0 1 1 4 14 0 HAWS, Tyler q 0-9 0-1 1-2 1 3 4 2 1 0 CARLINO, Matt g 1-6 1-2 3 1 3 4 2 6 1 DELGADO, Raul 0-0 0-0 <t< td=""><td>DAVIES, Brandon f 5-13 0-0 4-5 3 3 6 4 14 0 4 SHARP, Josh f 5-6 0-1 4-6 0 1 1 4 14 0 0 HAWS, Tyler q 0-9 0-1 1-2 1 3 4 2 1 0 2 CARLINO, Matt g 1-6 1-2 3 1 3 4 2 1 4 4 ZVLSTRA, Brock g 1-6 1-2 2.3 1 3 4 2 6 1 1 0</td><td>DAVIES, Brandon f 5-13 0-0 4-5 3 3 6 4 14 0 0 SHARP, Josh f 5-6 0-1 4-6 0 1 1 4 14 0 0 0 0 1 1 2 1 0</td><td>DAVIES, Brandon f 5-13 0-0 4-5 3 3 6 4 14 0 0 0 0 HAWS, Tyler q 0-9 0-1 1-2 1 3 4 2 1 0 0 0 0 0 CARLINO, Matt g 4-11 1-7 2-2 0 1 1 2 1 1 4 0 4 0</td></t<></td></td></td>	DAVIES, Brandon f 5-13 0-0 SHARP, Josh f 5-6 0-1 HAWS, Tyler q 0-9 0-1 CARLINO, Matt g 4-11 1-7 ZVLSTRA, Brock g 1-6 1-2 DELGADO, Raul 0-0 0-0 0-0 CUSICK, Craig 0-1 0-0 0-0 MBROSINO, Agustin 0-0 0-0 0-0 MUNDER, Anson 2-8 1-4 AUSTIN, Nate 4-5 1-2 KAUFUST, Bronson 0-0 0-0 Totals 21-59 4-17 5 % 1st Half: 1-10 10.0% 2nd half: 13-28 46.4 5 % 1st Half: 1-10 10.0% 2nd half: 3-75.5 5 DXAGA BULLDOGS 83 5 18-2; 5-0 Total 3-Ptr Player FG-FGA FG-FGA FG-FGA FG-FGA OLYNYK, Kelly f 9-9 0-0 0 BELL JR., G	DAVIES, Brandon f 5-13 0-0 4-5 SHARP, Josh f 5-6 0-1 4-6 HAWS, Tyler q 0-9 0-1 1-2 CARLINO, Matt g 4-11 1-7 2-2 CARLINO, Matt g 4-6 1-2 3-3 DELGADO, Raul 0-0 0-0 0-0 0-0 CUSTCR, Craig 0-1 0-0 2-2 AMBROSINO, Agustin 0-0 0-0 0-0 MUDER, Anson 2-8 1-4 1-2 0-0 KAUFUSI, Bronson 0-0 0-0 0-0 Totals 21-59 4-17 17-22 0-0 KAUFUSI, Bronson 0-0 0-0 0-0 Totals 21-59 4-17 17-22 0-0 S-3 15-13 7-8 6-4% Gar S 's Ist Half: 1-10.00% 2nd half: 13-17 76.5% Gar DULYNK, Kelly f 9-9 0-0 8-8 HARRIS, Elias 6 </td <td>Player FG-FGA FG-FGA<</td> <td>Player FG-FGA FG-FGA FG-FGA FT-FTA Off Def DAVIES, Brandon f 5-6 0-1 4-5 3 3 SHARP, Josh f 5-6 0-1 4-6 0 1 HAWS, Tyler g 0-9 0-1 1-2 1 3 CARLINO, Matt g 4-11 1-7 2-2 0 1 TYLSTRA, Brock g 1-6 1-2 3-3 1 3 DELGADO, Raul 0-0 0-0 0-0 0<!--</td--><td>Player FG-FGA FG-FGA FG-FGA FT-FTA Off Def Tot DAVIES, Brandon f 5-6 0-1 4-5 3 3 6 SHARP, Josh f 5-6 0-1 4-6 0 1 1 HAWS, Tyler g 0-9 0-1 1-2 1 3 4 CARLINO, Matt g 4-6 1 1 7 2-2 0 1 1 ZYLSTRA, Brock g 1-6 1-2 3-3 1 3 4 DELGADO, Raul 0-0 0-0 0-0 0<</td><td>DAVIES, Brandon f 5-13 0-0 4-5 3 3 6 4 SHARP, Josh f 5-6 0-1 4-6 0 1 1 4 HAWS, Tyler q 0-9 0-1 1-2 1 3 4 2 CARLINO, Matt g 4-11 1-7 2-2 0 1 1 2 ZVLSTRA, Brock g 1-6 1-2 3 3 4 2 DELGADO, Raul 0-0 0-0 0-0 <</td><td>DAVIES, Brandon f 5-13 0-0 4-5 3 3 6 4 14 SHARP, Josh f 5-6 0-1 4-6 0 1 1 4 14 HAWS, Tyler q 0-9 0-1 1-2 1 3 4 2 1 CARLINO, Matt g 4-61 1-2 3 1 3 4 2 1 CARLINO, Matt g 1-6 1-2 3 1 3 4 2 1 CARLINO, Matt g 0-0 0-0 0</td><td>DAVIES, Brandon f 5-13 0-0 4-5 3 3 6 4 14 0 SHARP, Josh f 5-6 0-1 4-6 0 1 1 4 14 0 HAWS, Tyler q 0-9 0-1 1-2 1 3 4 2 1 0 CARLINO, Matt g 1-6 1-2 3 1 3 4 2 6 1 DELGADO, Raul 0-0 0-0 <t< td=""><td>DAVIES, Brandon f 5-13 0-0 4-5 3 3 6 4 14 0 4 SHARP, Josh f 5-6 0-1 4-6 0 1 1 4 14 0 0 HAWS, Tyler q 0-9 0-1 1-2 1 3 4 2 1 0 2 CARLINO, Matt g 1-6 1-2 3 1 3 4 2 1 4 4 ZVLSTRA, Brock g 1-6 1-2 2.3 1 3 4 2 6 1 1 0</td><td>DAVIES, Brandon f 5-13 0-0 4-5 3 3 6 4 14 0 0 SHARP, Josh f 5-6 0-1 4-6 0 1 1 4 14 0 0 0 0 1 1 2 1 0</td><td>DAVIES, Brandon f 5-13 0-0 4-5 3 3 6 4 14 0 0 0 0 HAWS, Tyler q 0-9 0-1 1-2 1 3 4 2 1 0 0 0 0 0 CARLINO, Matt g 4-11 1-7 2-2 0 1 1 2 1 1 4 0 4 0</td></t<></td></td>	Player FG-FGA FG-FGA<	Player FG-FGA FG-FGA FG-FGA FT-FTA Off Def DAVIES, Brandon f 5-6 0-1 4-5 3 3 SHARP, Josh f 5-6 0-1 4-6 0 1 HAWS, Tyler g 0-9 0-1 1-2 1 3 CARLINO, Matt g 4-11 1-7 2-2 0 1 TYLSTRA, Brock g 1-6 1-2 3-3 1 3 DELGADO, Raul 0-0 0-0 0-0 0 </td <td>Player FG-FGA FG-FGA FG-FGA FT-FTA Off Def Tot DAVIES, Brandon f 5-6 0-1 4-5 3 3 6 SHARP, Josh f 5-6 0-1 4-6 0 1 1 HAWS, Tyler g 0-9 0-1 1-2 1 3 4 CARLINO, Matt g 4-6 1 1 7 2-2 0 1 1 ZYLSTRA, Brock g 1-6 1-2 3-3 1 3 4 DELGADO, Raul 0-0 0-0 0-0 0<</td> <td>DAVIES, Brandon f 5-13 0-0 4-5 3 3 6 4 SHARP, Josh f 5-6 0-1 4-6 0 1 1 4 HAWS, Tyler q 0-9 0-1 1-2 1 3 4 2 CARLINO, Matt g 4-11 1-7 2-2 0 1 1 2 ZVLSTRA, Brock g 1-6 1-2 3 3 4 2 DELGADO, Raul 0-0 0-0 0-0 <</td> <td>DAVIES, Brandon f 5-13 0-0 4-5 3 3 6 4 14 SHARP, Josh f 5-6 0-1 4-6 0 1 1 4 14 HAWS, Tyler q 0-9 0-1 1-2 1 3 4 2 1 CARLINO, Matt g 4-61 1-2 3 1 3 4 2 1 CARLINO, Matt g 1-6 1-2 3 1 3 4 2 1 CARLINO, Matt g 0-0 0-0 0</td> <td>DAVIES, Brandon f 5-13 0-0 4-5 3 3 6 4 14 0 SHARP, Josh f 5-6 0-1 4-6 0 1 1 4 14 0 HAWS, Tyler q 0-9 0-1 1-2 1 3 4 2 1 0 CARLINO, Matt g 1-6 1-2 3 1 3 4 2 6 1 DELGADO, Raul 0-0 0-0 <t< td=""><td>DAVIES, Brandon f 5-13 0-0 4-5 3 3 6 4 14 0 4 SHARP, Josh f 5-6 0-1 4-6 0 1 1 4 14 0 0 HAWS, Tyler q 0-9 0-1 1-2 1 3 4 2 1 0 2 CARLINO, Matt g 1-6 1-2 3 1 3 4 2 1 4 4 ZVLSTRA, Brock g 1-6 1-2 2.3 1 3 4 2 6 1 1 0</td><td>DAVIES, Brandon f 5-13 0-0 4-5 3 3 6 4 14 0 0 SHARP, Josh f 5-6 0-1 4-6 0 1 1 4 14 0 0 0 0 1 1 2 1 0</td><td>DAVIES, Brandon f 5-13 0-0 4-5 3 3 6 4 14 0 0 0 0 HAWS, Tyler q 0-9 0-1 1-2 1 3 4 2 1 0 0 0 0 0 CARLINO, Matt g 4-11 1-7 2-2 0 1 1 2 1 1 4 0 4 0</td></t<></td>	Player FG-FGA FG-FGA FG-FGA FT-FTA Off Def Tot DAVIES, Brandon f 5-6 0-1 4-5 3 3 6 SHARP, Josh f 5-6 0-1 4-6 0 1 1 HAWS, Tyler g 0-9 0-1 1-2 1 3 4 CARLINO, Matt g 4-6 1 1 7 2-2 0 1 1 ZYLSTRA, Brock g 1-6 1-2 3-3 1 3 4 DELGADO, Raul 0-0 0-0 0-0 0<	DAVIES, Brandon f 5-13 0-0 4-5 3 3 6 4 SHARP, Josh f 5-6 0-1 4-6 0 1 1 4 HAWS, Tyler q 0-9 0-1 1-2 1 3 4 2 CARLINO, Matt g 4-11 1-7 2-2 0 1 1 2 ZVLSTRA, Brock g 1-6 1-2 3 3 4 2 DELGADO, Raul 0-0 0-0 0-0 <	DAVIES, Brandon f 5-13 0-0 4-5 3 3 6 4 14 SHARP, Josh f 5-6 0-1 4-6 0 1 1 4 14 HAWS, Tyler q 0-9 0-1 1-2 1 3 4 2 1 CARLINO, Matt g 4-61 1-2 3 1 3 4 2 1 CARLINO, Matt g 1-6 1-2 3 1 3 4 2 1 CARLINO, Matt g 0-0 0-0 0	DAVIES, Brandon f 5-13 0-0 4-5 3 3 6 4 14 0 SHARP, Josh f 5-6 0-1 4-6 0 1 1 4 14 0 HAWS, Tyler q 0-9 0-1 1-2 1 3 4 2 1 0 CARLINO, Matt g 1-6 1-2 3 1 3 4 2 6 1 DELGADO, Raul 0-0 0-0 0 <t< td=""><td>DAVIES, Brandon f 5-13 0-0 4-5 3 3 6 4 14 0 4 SHARP, Josh f 5-6 0-1 4-6 0 1 1 4 14 0 0 HAWS, Tyler q 0-9 0-1 1-2 1 3 4 2 1 0 2 CARLINO, Matt g 1-6 1-2 3 1 3 4 2 1 4 4 ZVLSTRA, Brock g 1-6 1-2 2.3 1 3 4 2 6 1 1 0</td><td>DAVIES, Brandon f 5-13 0-0 4-5 3 3 6 4 14 0 0 SHARP, Josh f 5-6 0-1 4-6 0 1 1 4 14 0 0 0 0 1 1 2 1 0</td><td>DAVIES, Brandon f 5-13 0-0 4-5 3 3 6 4 14 0 0 0 0 HAWS, Tyler q 0-9 0-1 1-2 1 3 4 2 1 0 0 0 0 0 CARLINO, Matt g 4-11 1-7 2-2 0 1 1 2 1 1 4 0 4 0</td></t<>	DAVIES, Brandon f 5-13 0-0 4-5 3 3 6 4 14 0 4 SHARP, Josh f 5-6 0-1 4-6 0 1 1 4 14 0 0 HAWS, Tyler q 0-9 0-1 1-2 1 3 4 2 1 0 2 CARLINO, Matt g 1-6 1-2 3 1 3 4 2 1 4 4 ZVLSTRA, Brock g 1-6 1-2 2.3 1 3 4 2 6 1 1 0	DAVIES, Brandon f 5-13 0-0 4-5 3 3 6 4 14 0 0 SHARP, Josh f 5-6 0-1 4-6 0 1 1 4 14 0 0 0 0 1 1 2 1 0	DAVIES, Brandon f 5-13 0-0 4-5 3 3 6 4 14 0 0 0 0 HAWS, Tyler q 0-9 0-1 1-2 1 3 4 2 1 0 0 0 0 0 CARLINO, Matt g 4-11 1-7 2-2 0 1 1 2 1 1 4 0 4 0

##	Player		FG-FGA	FG-FGA	FT-FTA	Off	Def	Tot	PF	TP	Α	TO	Blk	Stl	Min
45	RAINES, Jett	f	4-6	0-0	0-0	1	7	8	1	8	1	1	1	1	29
50	DE FREITAS, Moriba	f	0-3	0-0	0-0	5	2	7	1	0	2	2	2	1	21
00	JACKSON, Lorne	g	3-12	0-7	2-2	0	2	2	3	8	7	4	0	5	32
01	BAKER, Jordan	g	4-10	2-4	2-5	0	2	2	2	12	2	2	0	1	24
31	SKOUEN, Nikolas	g	6-9	4-7	0-0	0	3	3	3	16	0	2	0	0	38
05	DAVIS, Stacy		5-9	0-0	7-8	1	6	7	1	17	2	1	0	0	32
11	RUSSELL, Atif		0-2	0-1	0-0	0	0	0	2	0	1	1	0	0	14
13	MILLS, Austin		0-1	0-1	0-0	0	0	0	0	0	0	0	0	0	4
55	MAEHLEN, Jan		0-0	0-0	0-0	0	0	0	2	0	0	1	0	0	6
	Team					0	4	4							
	Totals		22-52	6-20	11-15	7	26	33	15	61	15	14	3	8	200
3FG	5 % 1st Half: 11-28 39.3% 5 % 1st Half: 3-11 27.3% 7 % 1st Half: 6-6 100.0	2nd		-24 45.8 -9 33.3 -9 55.6	3% Gan	ne: 2 ne: ne: 1	6-20	30	.0%						Deadball ebounds 2

Officials: Richard Batsell, Daryl Gelinas, Deldre Carr Technical fouls: Brigham Young-None. Pepperdine-None.

Attendance:	1824		

ore by periods	1st	2nd	Total		In	Off	2nd	Fast	
righam Young	20	43	63	Points	Paint	T/O	Chance	Break	
Pepperdine	31	30	61	BYU PFP	26 20	21	11	4	10 17

Largest lead - BYU by 4 2nd-04:36, PEP by 12 2nd-19:07.

Official Basketball Box Score -- Game Totals -- Final Statistics BYU vs Portland 01/26/13 7:30 PM at Portland, Ore. (Chiles Center)

BYU 85 • 16-6, 6-2 WCC		BTU	85	•	10-	ь,	6-2	wcc	
------------------------	--	-----	----	---	-----	----	-----	-----	--

			Total	3-Ptr		Ret	ooun	ds							
##	Player		FG-FGA	FG-FGA	FT-FTA	Off	Def	Tot	PF	ΤP	А	то	Blk	Stl	Min
00	DAVIES, Brandon	f	7-14	0-0	6-11	3	8	11	3	20	1	3	1	2	34
12	SHARP, Josh	f	3-4	0-0	0-0	4	1	5	3	6	2	1	0	0	27
03	HAWS, Tyler	g	5-14	2-4	7-10	1	2	3	3	19	2	2	0	3	35
10	CARLINO, Matt	g	10-17	2-2	2-3	1	1	2	1	24	6	2	0	4	37
13	ZYLSTRA, Brock	a	2-6	1-4	0-0	0	3	3	5	5	3	2	0	2	24
02	CUSICK, Craig	5	1-1	1-1	0-0	0	1	1	2	3	1	0	0	0	12
05	AMBROSINO, Agustin		0-0	0-0	0-0	0	0	0	0	0	0	0	0	0	1
20	WINDER, Anson		2-3	0-1	2-3	1	2	3	2	6	1	1	0	1	15
33	AUSTIN, Nate		1-1	0-0	0-0	0	2	2	5	2	0	0	2	0	15
	Team					0	0	0							
	Totals		31-60	6-12	17-27	10	20	30	24	85	16	11	3	12	200
50	6 % 1st Half: 15-29 51.7%	2		5-31 51.6		ne: 3			70/						
	6 % 1st Half: 15-29 51.7%			i-7 71.4		ne: J			.0%						Deadball ebounds
	% 1st Half: 8-12 66.7%		i half: 9			ne: 1									3
Po	rtland 67 • 8-14, 1-6	wc													
			Total	3-Ptr			ooun								
##	Player		FG-FGA	FG-FGA	FT-FTA	Off	Def	Tot		TP	Α	то	Blk	Stl	Min
00	BAILEY, Kevin	f	5-9	0-1	2-3	1	0	1	5	12	0	3	0	1	21
12	VAN DER MARS, Thom	a f	3-6	0-0	1-2	1	3	4	2	7	1	1	1	0	20
32	NICHOLAS, Ryan	С	6-11	2-3	2-4	1	10	11	3	16	1	3	0	2	32
15	RODGERS, Derrick	g	2-2	0-0	2-2	0	0	0	0	6	4	5	0	0	28
45	REINFELDS, Oskars	g	1-5	1-3	3-7	1	5	6	2	6	4	2	0	0	28
01	PRESSLEY, Bryce		3-5	0-1	0-0	1	2	3	1	6	4	0	0	3	27
03	RILEY, Tanner		1-1	1-1	0-0	0	1	1	1	3	0	0	0	0	1
11	EHLERS, Jake		0-1	0-0	1-2	1	0	1	2	1	1	1	0	0	11
14	BARKER, Riley		1-5	0-1	2-4	1	3	4	2	4	0	2	2	1	17
21	THIELEKE, Korey		1-4	0-2	4-6	2	0	2	1	6	0	0	2	1	15
	Team					1	2	3							
	Totals		23-49	4-12	17-30	10	26	36	19	67	15	17	5	8	200
FC	6 % 1st Half: 12-25 48.0%	2.04	1 holf, 11	-24 45.8	20/ Car	ne: 2	12 40		00/						Deadball
	6 % 1st Half: 2-4 50.0%			-24 45.0		ne: 2			.3%						ebounds
	% 1st Half: 3-8 37.5%			-22 63.6		ne: 1									9
	ials: Michael Greenstein, Mil nical fouls: BYU-None. Port														
	ndance: 3078	anu-r	alli, iai	iner.											
	No. 3 Tanner Riley Ejected														
Co.	ve hu neviede	1	2nd To	otal						~		2-1			
BYU	re by periods	1st 39		otal 35			Poin	ts	In Paint	0 T/		2nd hanc	Fa e Bro	est eak	Bench
-	land	29		57			BYU		36	ź	4	11	1	3	11
Port	land	29	30 t	57			POR		24	4	ţ	10		4	20

Last FG - BYU 2nd-00:41, POR 2nd-03:14. Largest lead - BYU by 21 2nd-14:53, POR None.

Official Basketball Box Score -- Game Totals -- Final Statistics Santa Clara vs BYU 02/02/13 7:05 p.m. at Marriott Center, Provo, Utah

			Total	3-Ptr		Reb	ooun	ds							
##	Player		FG-FGA	FG-FGA	FT-FTA	Off	Def	Tot	PF	TP	Α	то	Blk	Stl	Min
00	ROQUEMORE, Evan	*	4-10	1-4	5-5	0	1	1	3	14	2	1	0	3	23
15	TRASOLINI, Marc	*	5-10	0-0	5-6	4	4	8	1	15	0	0	0	0	32
21	FOSTER, Kevin	*	6-18	3-9	3-4	0	4	4	4	18	9	4	0	1	36
42	COWELS, Raymond III	*	3-9	3-8	4-4	0	3	3	2	13	0	1	0	2	31
44	ATANGA, Yannick	*	1-3	0-0	0-3	4	5	9	3	2	0	2	0	0	18
03	CLARK, Brandon		4-9	1-2	2-3	0	2	2	1	11	2	1	0	0	23
04	PERRICONE, Kyle		0-0	0-0	0-0	0	0	0	0	0	0	0	0	0	1
20	JOHNSON, Denzel		0-0	0-0	2-2	0	1	1	0	2	0	0	0	0	1
24	CLARKE, Julian		1-2	1-1	0-0	1	0	1	1	3	1	0	0	0	7
25	McARTHUR, John		0-0	0-0	0-0	0	0	0	2	0	0	0	0	0	10
31	HARRISON, Niyi		0-1	0-0	1-2	2	0	2	3	1	0	2	0	0	13
35	GARRETT, Robert		0-1	0-0	0-0	0	0	0	3	0	0	0	1	0	5
	Team					1	1	2							
	Totals		24-63	9-24	22-29	12	21	33	23	79	14	11	1	6	200
				29 31.0		ne: 2			.1%						Deadb
			i half: 2- i half: 13	-12 16.7 -20 65.0			9-24 22-29		.5% .9%					R	ebour

BYU 96 • 18-6, 8-2

			Total	3-Ptr		Reb	oun	ds							
##	Player		FG-FGA	FG-FGA	FT-FTA	Off [Def	Tot	PF	TP	Α	то	Blk	Stl	Min
00	DAVIES, Brandon	*	5-10	0-0	6-13	2	9	11	3	16	2	3	1	2	34
03	HAWS, Tyler	*	11-17	0-2	2-4	1	1	2	1	24	5	2	0	1	35
10	CARLINO, Matt	*	10-17	3-6	5-5	0	3	3	1	28	6	4	1	2	33
13	ZYLSTRA, Brock	*	3-4	1-1	1-2	0	8	8	1	8	3	0	0	2	32
20	WINDER, Anson	*	0-0	0-0	0-0	0	0	0	1	0	0	0	0	0	12
01	DELGADO, Raul		0-1	0-1	0-0	0	0	0	0	0	0	0	1	0	2
02	CUSICK, Craig		1-1	1-1	0-0	0	0	0	2	3	2	0	0	0	9
05	AMBROSINO, Agustin		0-1	0-0	2-2	0	0	0	1	2	0	0	0	0	3
12	SHARP, Josh		5-7	0-0	4-4	4	2	6	4	14	1	0	0	1	24
23	CALVERT, Cory		0-0	0-0	0-0	0	0	0	1	0	0	1	0	0	1
33	AUSTIN, Nate		0-1	0-0	1-2	1	4	5	3	1	0	0	0	0	10
42	HARWARD, Ian		0-1	0-0	0-0	0	0	0	1	0	0	0	0	0	1
44	KAUFUSI, Bronson		0-0	0-0	0-0	0	1	1	1	0	0	0	0	0	4
	Team					2	3	5							
	Totals		35-60	5-11	21-32	10	31	41	20	96	19	10	3	8	200
3FG	6 % 1st Half: 2-5 40.0%	2nc		-33 60.6 -6 50.0 -11 54.5	% Gan	ne: 3! ne: 5 ne: 2:	-11	45	.5%						Deadball ebounds 5
Tech	tials: Tommy Nunez, Brett Nan Inical fouls: Santa Clara-None. Indance: 17228			asley											

by periods	1st	2nd	Total		In	Off	2nd	Fast
Clara	46	33	79	Points	Paint	T/0	Chance	Break
	47	49	96	SCU BYU	20 50	11 17	15	4 20

Official Basketball Box Score -- Game Totals -- Final Statistics BYU vs San Diego 2/7/13 7:05 pm at San Diego, CA (Jenny Craig Pavilion)

BYU 68 • 18-7 (8-3 WCC)														
-		Total	3-Ptr		1	ound	- I		1					
## Player 00 DAVIES, Brandon		<u>G-FGA</u> 8-14	FG-FGA 0-0	FT-FTA 4-10	Off I	Def 6	Tot 10	PF 3	TP 20	<u>A</u> 2	<u>то</u> 1	Blk 0	Stl 3	Min 34
00 DAVIES, Brandon 12 SHARP, Josh		0-0	0-0	0-0	0	0	0	2	20	2	0	0	0	9
03 HAWS, Tyler	g 1	0-17	2-2	5-7	2	1	3	2	27	0	3	0	3	40-
10 CARLINO, Matt	-	4-14	1-7	0-0	0	3	3	4	9	4	5	0	4	37
13 ZYLSTRA, Brock 02 CUSICK, Craig	g	0-7	0-4	0-0	2	4	6 1	4	0	2	2	0	0	28 13
05 AMBROSINO, Agustin		1-2	1-2	0-0	0	0	0	0	3	0	1	0	0	1
20 WINDER, Anson		1-3	0-1	0-0	0	1	1	3	2	0	0	0	0	13
33 AUSTIN, Nate		1-4	0-1	1-3	2	6	8	0	3	0	1	1	1	21
42 HARWARD, Ian 44 KAUFUSI, Bronson		0-0	0-0	0-0	1	0	0	0	0	0	0	0	0	1
Team					1	0	1	-	_					-
Totals	2	6-62	5-18	11-22	12	22	34	19	68	10	15	1	12	200
	2nd h 2nd h	alf: 11 alf: 2	-33 33.3 -8 25.0		ne: 2	6-62 5-18		.9% .8%						eadball ebounds
	2nd h	alf: 8-	15 53.3		ne: 1			.0%						4
		Total	3-Ptr	I — — .		oun							1	
## Player			FG-FGA					PF	TP	A	TO		Stl	Min
05 MANRESA, Chris 32 RANCIFER, Ken	-	5-11 6-13	0-0 3-6	0-0	3	7	10 2	1	10 16	1 6	2	0 2	0	28 31
40 KRAMER, Dennis		4-7	0-1	0-2	2	8	10	4	8	2	3	1	Ő	19
00 ANDERSON, Chris		2-6	0-1	2-2	0	4	4	1	6	5	6	0	4	36
11 DEE, Johnny 13 STACKHOUSE, Keith		6-10 0-0	3-6 0-0	4-5 0-0	1	1 0	2	2 0	19 0	0	3 0	0	0	36 2
20 MILES, Cameron		1-2	0-0	2-2	0	4	4	0	4	0	3	0	0	15
25 FAJEMISIN, Simi		2-2	0-0	3-3	1	1	2	1	7	0	1	0	0	10
31 SINIS, John		0-2	0-2	0-0	1	1	2	1	0	2	1	0	0	11
33 KOK, Jito Team		2-3	0-0	0-0	0	2	2	2	4	0	0	2	0	12
Totals	2	8-56	6-17	12-16	9		41	17	74	16	20	5	4	200
		alf: 12			ne: 2	8-56		.0%						eadball
3FG % 1st Half: 1-6 16.7%	2nd h 2nd h	alf: 5-	-11 45.5 -9 55.6	6% Gan		5-17	35	.3% .0%					R	ebounds 1
Officials: Jimmy Casas, Kurt Walke	r, Ror	ald Bro												
Technical fouls: BYU-None. San Die Attendance: 3296	go-N	one.												
Score by periods 1s	t 2r	nd To	otal					In	0	ff	2nd	Fa	st	
BYU 30			58			Point BYU	s	Paint 38	T/ 2		hance 2		ak	Bench 12
San Diego 40) 3	4 7	74			USD		32	1		7	4		15
Last FG - BYU 2nd-00:13, USD 2nd-03:	02.							s	core ti	ed - 5	5 time	s.		
Largest lead - BYU by 8 1st-13:50, USE) by 1	1 2nd-1												
			5.50.					Ŀ	ead ch	angeo	d - 8	times		
			5.50.					Ŀ	ead ch	angeo	d - 8	times.		
	-		5.50.					L	ead ch	ange	d - 8	times		
Official Basketball Box Sc	ore -			als Fi	nal S	Stat	isti		ead ch	ange	d - 8	times		
Official Basketball Box Sc Portland vs BYU 02/16/12 2005 pm at Bro		Gai	ne Tota			Stat	isti		ead ch	angeo	d - 8 '	times.		
Portland vs BYU 02/16/13 7:05 pm at Pro	vo, I	Gai	ne Tota			Stat	isti		ead ch	ange	d - 8 '	times.		
Portland vs BYU	vo, l)	Gaı Utah,	ne Tota Marrio		er				ead ch	ange	d - 8 '	times.		
Portland vs BYU 02/16/13 7:05 pm at Prov Portland 72 • 10-18, 3-10	vo, l	Gar Utah, ^{Total}	me Tota Marrio	tt Cento	er Reb	oun	ds ,			A				Min
Portland vs BYU 02/16/13 7:05 pm at Prov Portland 72 • 10-18, 3-10	vo, l) F(Gar Utah, ^{Total}	ne Tota Marrio	tt Cento	er Reb	oun		cs	TP 6		TO 2		Stl 0	<u>Min</u> 19
Portland vs BYU 02/16/13 7:05 pm at Prov Portland 72 • 10-18, 3-10 ## Player 00 BAILEY, Kevin 01 PRESSLEY, Bryce	vo, l) 	Gar Utah, Total <u>G-FGA</u> 3-8 1-4	ne Tota Marrio ^{3-Ptr} FG-FGA 0-2 0-3	FT-FTA 0-0 0-0	Reb Off 1 0	oouno Def 1 3	ds Tot 2 3	PF 3 0	TP 6 2	A 1 8	T0 2 1	Blk 0	Stl 0 4	19 34
Portland vs BYU 02/16/13 7:05 pm at Prov Portland 72 • 10-18, 3-10 ## Player 00 BAILEY, Kevin 01 PRESSLEY, Bryce 12 VAN DER MARS, Thoma	vo, l) F(* *	Gar Utah, Total <u>G-FGA</u> 3-8 1-4 7-10	ne Tota Marrio G-Ptr FG-FGA 0-2 0-3 0-0	FT-FTA 0-0 0-0 5-7	Reb Off 1 0 1	Def 1 3 3	ds Tot 2 3 4	PF 3 0 3	TP 6 2 19	A 1 8 2	TO 2 1 2	Blk 0 0	Stl 0 4 1	19 34 22
Portland vs BYU 02/16/13 7:05 pm at Prov Portland 72 • 10-18, 3-10 ## Player 00 BAILEY, Kevin 01 PRESSLEY, Bryce 12 VAN DER MARS, Thoma 15 RODGERS, Derrick	vo, l) 	Gar Utah, Total <u>G-FGA</u> 3-8 1-4	ne Tota Marrio ^{3-Ptr} FG-FGA 0-2 0-3	FT-FTA 0-0 0-0	Reb Off 1 0	oouno Def 1 3	ds Tot 2 3	PF 3 0	TP 6 2	A 1 8	T0 2 1	Blk 0	Stl 0 4	19 34
Portland vs BYU 02/16/13 7:05 pm at Prov Portland 72 • 10-18, 3-10 ## Player 00 BAILEY, Kevin 01 PRESSLEY, Bryce 12 VAN DER MARS, Thoma 15 RODGERS, Derrick 32 NICHOLAS, Ryan 03 RILEY, Tanner	vo, l) * * *	Gar Utah, Total <u>G-FGA</u> 3-8 1-4 7-10 2-9 3-7 5-8	ne Tota Marrio FG-FGA 0-2 0-3 0-0 0-2 1-1 4-6	FT-FTA 0-0 0-0 5-7 0-0 0-0 1-2	Reb Off 1 0 1 0 0 0 0	00000 Def 1 3 1 3 1 3 1	ds Tot 2 3 4 1 3 1	PF 3 0 3 0 3 0 3 0	TP 6 2 19 4 7 15	A 1 8 2 5 0 2	TO 2 1 2 2 1 1 1	Blk 0 0 0 0 0 0	Stl 0 4 1 1 0 0 0	19 34 22 28 26 19
Portland vs BYU 02/16/13 7:05 pm at Prov Portland 72 • 10-18, 3-10 ## Player 00 BAILEY, Kevin 01 PRESSLEY, Bryce 12 VAN DER MARS, Thoma 15 RODGERS, Derrick 32 NICHOLAS, Ryan 03 RILEY, Tanner 11 EHLERS, Jake	vo, l) * * *	Gar Utah, Total G-FGA 3-8 1-4 7-10 2-9 3-7 5-8 3-4	ne Tota 3-Ptr FG-FGA 0-2 0-3 0-0 0-2 1-1 4-6 2-3	FT-FTA 0-0 0-0 5-7 0-0 0-0 1-2 0-0	Reb Off 1 0 1 0 0 0 0	00000 Def 3 3 1 3 1 3	ds Tot 2 3 4 1 3 1 4	PF 3 0 3 0 3 0 0 3 0 0 0	TP 6 2 19 4 7 15 8	A 1 8 2 5 0 2 1	TO 2 1 2 2 1 1 1 1	Blk 0 0 0 0 0 0 0	Stl 0 4 1 1 0 0 1	19 34 22 28 26 19 18
Portland vs BYU 02/16/13 7:05 pm at Prov Portland 72 • 10-18, 3-10 ## Player 00 BAILEY, Kevin 01 PRESSLEY, Bryce 12 VAN DER MARS, Thoma 15 RODGERS, Derrick 32 NICHOLAS, Ryan 03 RILEY, Tanner	vo, l) * * *	Gar Utah, Total <u>G-FGA</u> 3-8 1-4 7-10 2-9 3-7 5-8 3-7 5-8 3-4 0-2	3-Ptr FG-FGA 0-2 0-3 0-0 0-2 1-1 4-6 2-3 0-0	FT-FTA 0-0 0-0 5-7 0-0 0-0 0-0 1-2 0-0 1-2	Reb 0ff 1 0 1 0 0 0 1 0 0	00000 Def 1 3 1 3 1 3 1 3 1 3 1	ds Tot 2 3 4 1 3 1 4 1 4 1	PF 3 0 3 0 3 0 0 2	TP 6 2 19 4 7 15 8 1	A 1 8 2 5 0 2 1 0	TO 2 1 2 2 1 1 1 1 1	Blk 0 0 0 0 0 0 0 0 1	Stl 0 4 1 1 0 0 1 0	19 34 22 28 26 19 18 14
Portland vs BYU 02/16/13 7:05 pm at Prov Portland 72 • 10-18, 3-10 ## Player 00 BAILEY, Kevin 01 PRESSLEY, Bryce 12 VAN DER MARS, Thoma 15 RODGERS, Derrick 32 NICHOLAS, Ryan 03 RILEY, Tanner 11 EHLERS, Jake 14 BARKER, Riley	vo, l) * * *	Gar Utah, Total G-FGA 3-8 1-4 7-10 2-9 3-7 5-8 3-4	ne Tota 3-Ptr FG-FGA 0-2 0-3 0-0 0-2 1-1 4-6 2-3	FT-FTA 0-0 0-0 5-7 0-0 0-0 1-2 0-0	Reb Off 1 0 1 0 0 1 0 0 1 0 0 2	00000 Def 3 3 1 3 1 3	ds Tot 2 3 4 1 3 1 4 1 0 3	PF 3 0 3 0 3 0 0 3 0 0 0	TP 6 2 19 4 7 15 8	A 1 8 2 5 0 2 1	TO 2 1 2 2 1 1 1 1	Blk 0 0 0 0 0 0 0	Stl 0 4 1 1 0 0 1	19 34 22 28 26 19 18
Portland vs BYU 02/16/13 7:05 pm at Prov Portland 72 • 10-18, 3-10 ## Player 00 BAILEY, Kevin 01 PRESSLEY, Bryce 12 VAN DER MARS, Thoma 15 RODGERS, Derrick 21 NICHOLAS, Ryan 03 RILEY, Tanner 11 EHLERS, Jake 14 BARKER, Riley 25 AHERN, David 45 REINFELDS, Oskars Team	ro, (Gan Jtah, Total <u>G-FGA</u> 3-8 1-4 2-9 3-7 5-8 3-4 0-2 0-0 4-8	3-Ptr FG-FGA 0-2 0-3 0-0 0-2 1-1 4-6 2-3 0-0 0-0 2-5	FT-FTA 0-0 0-0 5-7 0-0 0-0 1-2 0-0 1-2 0-1 0-2	Reb Off 1 0 1 0 0 1 0 0 1 0 0 2 5	Def 1 3 1 3 1 3 1 3 1 0 1 1 1 1 1 1 1 1 1 1 1 1 1	ds Tot 2 3 4 1 3 1 4 1 0 3 6	PF 3 0 3 0 3 0 0 2 0 2	TP 6 2 19 4 7 15 8 1 0 10	A 1 8 2 5 0 2 1 0 0 3	TO 2 1 2 2 1 1 1 1 1 1 0 1	Blk 0 0 0 0 0 0 0 0 1 0 0	Stl 0 4 1 1 0 0 1 0 0 0 0 0	19 34 22 28 26 19 18 14 0 20
Portland vs BYU 02/16/13 7:05 pm at Prov Portland 72 • 10-18, 3-10 ## Player 00 BAILEY, Kevin 01 PRESSLEY, Bryce 12 VAN DER MARS, Thoma 15 RODGERS, Derrick 21 NICHOLAS, Ryan 03 RILEY, Tanner 11 EHLERS, Jake 14 BARKER, Riley 14 BARKER, Riley 15 AHERN, David 45 REINFELDS, Oskars Team Totals	vo, l F(* * * * * * *	Gar Utah, Total 3-8 1-4 7-10 2-9 3-7 5-8 3-4 0-2 0-0 4-8 28-60	Marrio 3-Ptr FG-FGA 0-2 0-3 0-0 0-2 1-1 4-6 2-3 0-0 0-0 2-5 9-22	FT-FTA 0-0 0-0 5-7 0-0 1-2 0-0 1-2 0-1 0-2 7-14	Reb Off 1 0 1 0 0 0 0 1 0 0 0 1 0 0 2 5 10	00000 Def 1 3 1 3 1 3 1 3 1 3 1 0 1 1 1 1 1 3 1 1 3 1 1 3 1 1 3 1 1 3 1 1 3 1 1 1 1 1 1 1 1 1 1 1 1 1	ds Tot 2 3 4 1 3 1 4 1 0 3 6 28	PF 3 0 3 0 0 3 0 0 2 0 2 1 3	TP 6 2 19 4 7 15 8 1 0 10	A 1 8 2 5 0 2 1 0 0	TO 2 1 2 2 1 1 1 1 1 1 0 1	Blk 0 0 0 0 0 0 0 0 0 0 1 0	Stl 0 4 1 1 0 0 1 0 0 0 7	19 34 22 28 26 19 18 14 0 20 200
Portland vs BYU 02/16/13 7:05 pm at Prov Portland 72 • 10-18, 3-10 ## Player 00 BAILEY, Kevin 01 PRESSLEY, Bryce 12 VAN DER MARS, Thoma 15 RODGERS, Derrick 21 NICHOLAS, Ryan 03 RILEY, Tanner 11 EHLERS, Jake 14 BARKER, Riley 14 BARKER, Riley 14 BARKER, Riley 15 AHERN, David 45 REINFELDS, Oskars Team Totals FG % 1st Half: 10-30 33.3%	vo, l F(* * * * * * * * * * * * * * * * * *	Gar Jtah, G-FGA 3-8 1-4 7-10 2-9 3-7 5-8 3-4 0-2 0-2 0-2 0-0 4-8 28-60 alf: 18 28-60	3-Ptr FG-FGA 0-2 0-3 0-0 0-2 1-1 4-6 2-30 0-0 2-5 9-22 -30 -30 11 54.5	FT-FTA 0-0 0-0 5-7 0-0 0-0 1-2 0-1 0-2 7-14 0% Gar	Reb Off 1 0 1 0 0 0 1 0 0 0 1 0 0 2 5 10 ne: 2	Def 1 3 1 3 1 3 1 0 1 1 18 8-60 0-22	ds Tot 2 3 4 1 3 1 4 1 0 3 6 28 46 40	PF 3 0 3 0 0 2 0 2 1 3 7% 9%	TP 6 2 19 4 7 15 8 1 0 10	A 1 8 2 5 0 2 1 0 0 3	TO 2 1 2 2 1 1 1 1 1 1 0 1	Blk 0 0 0 0 0 0 0 0 1 0 0	Stl 0 4 1 1 0 0 0 0 0 7	19 34 22 28 26 19 18 14 0 20 200 200
Portland vs BYU 02/16/13 7:05 pm at Prov Portland 72 • 10-18, 3-10 ## Player 00 BAILEY, Kevin 01 PRESSLEY, Bryce 12 VAN DER MARS, Thoma 15 RODGERS, Derrick 21 NICHOLAS, Ryan 03 RILEY, Tanner 11 EHLERS, Jake 14 BARKER, Riley 14 BARKER, Riley 15 REINFELDS, Oskars Team Totals FG % 1st Half: 10-30 33.3% 15G % 1st Half: 10-30 33.3%	vo, l F(* * * * * * * 22nd h	Gar Jtah, G-FGA 3-8 1-4 7-10 2-9 3-7 5-8 3-4 0-2 0-2 0-2 0-0 4-8 28-60 alf: 18 28-60	3-Ptr FG-FGA 0-2 0-3 0-0 0-2 1-1 4-6 2-30 0-0 2-5 9-22 -30 -30 11 54.5	FT-FTA 0-0 0-0 5-7 0-0 0-0 1-2 0-1 0-2 7-14 0% Gar	Reb Off 1 0 1 0 0 0 1 0 0 0 2 5 10 ne: 2 ne: 5	000000 Def 1 3 1 8 8 8 8 8 8 8 8 8 8 8 8 8	ds Tot 2 3 4 1 3 1 4 1 0 3 6 28 46 40	PF 3 0 3 0 0 2 0 2 1 3 .7%	TP 6 2 19 4 7 15 8 1 0 10	A 1 8 2 5 0 2 1 0 0 3	TO 2 1 2 2 1 1 1 1 1 1 0 1	Blk 0 0 0 0 0 0 0 0 1 0 0	Stl 0 4 1 1 0 0 0 0 0 7	19 34 22 28 26 19 18 14 0 20 200
Portland vs BYU 02/16/13 7:05 pm at Prov Portland 72 • 10-18, 3-10 ## Player 00 BAILEY, Kevin 01 PRESSLEY, Bryce 12 VAN DER MARS, Thoma 15 RODGERS, Derrick 21 NICHOLAS, Ryan 03 RILEY, Tanner 11 EHLERS, Jake 14 BARKER, Riley 14 BARKER, Riley 14 BARKER, Riley 15 AHERN, David 45 REINFELDS, Oskars Team Totals FG % 1st Half: 10-30 33.3%	F(* * * * * * * * * * * * * * * * * * *	Gai Jutah, G-FGA 3-8 1-4 7-10 2-9 3-7 5-8 3-7 5-8 3-4 0-2 4-8 28-60 0-0 4-8 28-60 aif: 18 28-60 aif: 5 5 28-60	me Tota Marrio FG-FGA 0-2 0-3 0-0 2-3 0-0 2-5 9-22 -30 60.0 -9 55.6	FT-FTA 0-0 0-0 5-7 0-0 0-0 1-2 0-1 0-2 7-14 0% Gar	Reb Off 1 0 1 0 0 0 0 0 1 0 0 0 0 1 0 0 0 2 5 5 1 0 0 0 0 1 0 0 0 1 0 0 0 0 1 0 0 0 0	Dound Def 1 3 1 3 1 3 1 3 1 3 1 0 1 1 1 8 8-600 -222 7-14	ds <u>Tot</u> 2 3 4 1 3 1 4 1 0 3 6 28 46 40 50	PF 3 0 3 0 0 2 0 2 1 3 7% 9%	TP 6 2 19 4 7 15 8 1 0 10	A 1 8 2 5 0 2 1 0 0 3	TO 2 1 2 2 1 1 1 1 1 1 0 1	Blk 0 0 0 0 0 0 0 0 1 0 0	Stl 0 4 1 1 0 0 0 0 0 7	19 34 22 28 26 19 18 14 0 20 200 200
Portland vs BYU 02/16/13 7:05 pm at Prov Portland 72 • 10-18, 3-10 ## Player 00 BAILEY, Kevin 01 PRESSLEY, Bryce 12 VAN DER MARS, Thoma 15 RODGERS, Derrick 32 NICHOLAS, Ryan 03 RILEY, Tanner 13 EHLERS, Jake 14 BARKER, Riley 14 BARKER, Riley 15 AHERN, David 15 REINFELDS, Oskars Team Totals FG % 1st Half: 3-11 27.3% FT % 1st Half: 2-5 40.0%	F(* * * * * * * 22nd h 2nd h	Gar Utah, 3-8 1-4 7-10 3-7 5-8 3-4 0-2 0-2 0-2 0-2 0-2 0-2 0-2 8-60 alf: 18 alf: 5 28-60 alf: 18 3-15 5-5 28-60 alf: 18 5-5 5-5 5-5 5-5 5-5 5-5 5-5 5-5 5-5 5-	ne Tota Marrio FG-FGA 0-2 0-2 1-1 4-6 2-3 0-0 2-5 9-22 -30 60.0 -9 55.6 3-Ptr	FT-FTA 0-0 0-0 5-7 0-0 0-0 1-2 0-0 1-2 0-1 0-2 7-14 9% Gar	Reb Off 1 0 1 0 0 0 1 0 0 0 1 0 0 0 1 0 0 0 1 0 0 0 1 0 0 0 1 0 0 0 1 0 0 0 0 1 0 0 0 0 0 0 0 0 0 0 0 0 0	Dound Def 1 3 1 3 1 3 1 3 1 3 1 3 1 1 1 1 1 1 1 1 1 1 1 1 1 1 1 1 1 1 1 1	ds Tot 2 3 4 1 3 1 4 1 0 3 6 28 46 400 50 ds	PF 3 0 3 0 0 2 0 2 1 3 7% 9%	TP 6 2 19 4 7 15 8 1 0 10 72	A 1 8 2 5 0 2 1 0 0 3 2 2 2	TO 2 1 2 2 1 1 1 1 1 1 1 1 1 1 1 2 2 1 1 1 1 1 1 1 1 2 1 2 1	Blk 0 0 0 0 0 0 0 1 1 0 0	Stl 0 4 1 1 0 0 0 1 0 0 0 7	19 34 22 8 26 19 18 14 0 20 200 200 200 200
Portland vs BYU 02/16/13 7:05 pm at Prov Portland 72 • 10-18, 3-10 ## Player 00 BAILEY, Kevin 01 PRESSLEY, Bryce 12 VAN DER MARS, Thoma 15 RODGERS, Derrick 22 NICHOLAS, Ryan 03 RILEY, Tanner 11 EHLERS, Jake 14 BARKER, Riley 25 AHERN, David 45 REINFELDS, Oskars Team Totals FG % 1st Half: 10-30 33.3% 3FG % 1st Half: 3-11 27.3% FT % 1st Half: 2-5 40.0% BYU 86 6 19-8, 9-4	vo, l F(* * * * * * * * * * * * * * * * * * *	Gar Utah, 3-8 1-4 7-10 3-7 5-8 3-4 0-2 0-2 0-2 0-2 0-2 0-2 0-2 8-60 alf: 18 alf: 5 28-60 alf: 18 3-15 5-5 28-60 alf: 18 5-5 5-5 5-5 5-5 5-5 5-5 5-5 5-5 5-5 5-	me Tota Marrio FG-FGA 0-2 0-3 0-0 2-3 0-0 2-5 9-22 -30 60.0 -9 55.6	FT-FTA 0-0 0-0 5-7 0-0 0-0 1-2 0-0 1-2 0-1 0-2 7-14 9% Gar	Reb Off 1 0 1 0 0 0 1 0 0 0 1 0 0 0 1 0 0 0 1 0 0 0 1 0 0 0 1 0 0 0 1 0 0 0 0 1 0 0 0 0 0 0 0 0 0 0 0 0 0	Dound Def 1 3 1 3 1 3 1 3 1 3 1 3 1 1 1 1 1 1 1 1 1 1 1 1 1 1 1 1 1 1 1 1	ds Tot 2 3 4 1 3 1 4 1 0 3 6 28 46 400 50 ds	PF 3 0 3 0 2 0 2 13 .7% .9%	TP 6 2 19 4 7 15 8 1 0 10	A 1 8 2 5 0 2 1 0 0 3	TO 2 1 2 2 1 1 1 1 1 1 0 1	Blk 0 0 0 0 0 0 0 1 1 0 0	Stl 0 4 1 1 0 0 0 0 0 7	19 34 22 28 26 19 18 14 0 20 200 200
Portland vs BYU 02/16/13 7:05 pm at Prov Portland 72 • 10-18, 3-10 ## Player 00 BAILEY, Kevin 01 PRESSLEY, Bryce 12 VAN DER MARS, Thoma 15 RODGERS, Derrick 32 NICHOLAS, Ryan 03 RILEY, Tanner 11 EHLERS, Jake 14 BARKER, Riley 25 AHERN, David 45 REINFELDS, Oskars Team Totals FG % 1et Haff: 10-30 33.3% 3FG % 1et Haff: 3-11 27.3% FT % 1st Haff: 2-5 40.0% BYU 86 • 19-8, 9-4 ## Player 00 DAVIES, Brandon 02 CUSICK, Craig	vo, l F(* * * * * * * * * * * * * * * * * * *	Gar Jtah, G-FGA 3-8 7-10 2-9 3-7 5-8 3-4 0-2 0-2 0-2 0-2 0-2 0-2 0-2 0-2 0-2 0-2	ne Tota 3-Ptr FG-FGA 0-2 0-3 0-1 1-1 4-6 2-3 0-0 0-2 2-30 60.0 9-22 55.6 3-Ptr FG-FGA 0-0 3-5	FT-FTA 0-0 0-0 0-0 0-1 0-2 0-1 0-2 7-14 % Gar FT-FTA 7-8 1-2	Reb Off 1 0 1 0 0 1 0 0 0 1 0 0 2 5 10 ne: 2 ne: 5 Reb Off 1 0 0 0 1 0 0 0 1 0 0 0 0 1 0 0 0 0 0 0 0 0 0 0 0 0 0	Def 1 3 3 1 3 1 3 1 3 1 3 1 3 1 1 1 1 8 8-60 0 -22 7-14 0 0 1 1 3 3 1 1 3 1 1 3 1 1 3 1 1 3 1 1 3 1 1 3 1 1 3 1 1 3 1 1 1 1 1 1 1 1 1 1 1 1 1	ds Tot 2 3 4 1 3 1 4 1 3 6 28 40 50 50 ds Tot 4 3	PF 3 0 3 0 0 2 13 .7% .9% .0% PF 1 2	TP 6 2 19 4 7 15 8 1 0 0 10 72 72 72	A 1 8 2 5 0 2 1 0 0 3 2 2 2 2 2 2 2 2 2 2 2 2 2 2 2 2 2	TO 2 1 2 2 1 1 1 1 1 1 1 1 1 1 1 2 2 1 1 1 1 1 2 1 2 2 1 1 1 1 1 1 1 1 2 1 2 1	Blk 0 0 0 0 0 0 0 0 1 0 0 0 1 1 1 1	Stl 0 4 1 1 0 0 0 0 7 7 <i>L</i> R Stl 0 0 0	19 34 22 28 26 19 18 14 0 20 200 200 200 200 S
Portland vs BYU 02/16/13 7:05 pm at Prov Portland 72 • 10-18, 3-10 ## Player 00 BAILEY, Kevin 01 PRESSLEY, Bryce 12 VAN DER MARS, Thoma 15 RODGERS, Derrick 23 NICHOLAS, Ryan 03 RILEY, Tanner 11 EHLERS, Jake 14 BARKER, Riley 25 AHERN, David 45 REINFELDS, Oskars Team Totals FG % 1st Half: 10-30 33.3% 15G % 1st Half: 2-5 40.0% FT % 1st Half: 2-5 40.0%	vo, l F(* * * * * * * * * * * * * * * * * * *	Gar Jtah, G-FGA 3-8 1-4 7-10 2-9 3-7 5-8 3-4 0-2 0-0 4-8 8-60 alf: 18 alf: 6-5 alf: 5 5 7 total <u>G-FGA</u> 8-12 3-7 3-7 3-7	ne Totz 3-Ptr 7G-FGA 0-2 0-3 0-2 1-1 4-6 2-30 0-0 2-5 9-22 -30 9-55.6 3-Ptr FG-FGA 0-0 3-5 3-Ptr FG-FGA 0-0 3-5	FT-FTA 0-0 0-7 0-0 5-7 0-0 1-2 0-1 0-2 7-14 1% Gar 5% Gar 5% Gar 5% Gar 7-14 7-8 1-2 1-2	Reb Off 1 0 1 0 0 0 1 0 0 0 1 0 0 0 1 0 0 0 1 0 0 0 0 1 0 0 0 0 0 1 0 0 0 0 0 0 0 0 0 0 0 0 0	Doumo Def 1 3 3 1 3 1 3 1 3 1 3 1 3 1 3 1 1 3 1 1 1 1 8 8-60 0 -22 7-14	ds Tot 2 3 4 1 3 1 4 1 0 3 6 28 40 50 50 ds Tot 4 3 8	PF 3 0 3 0 0 2 0 2 13 .7% .0% PF 1 2 0	TP 6 2 19 4 7 15 8 8 1 0 10 10 72 72 72	A 1 8 2 5 0 2 1 0 0 3 2 2 2 2 2 2 2 2 2 3	TO 2 1 2 2 1 1 1 1 1 1 1 1 1 1 1 1 2 1 2	Blk 0 0 0 0 0 0 0 0 0 0 1 0 0 0 1 0 0 0 0	Stl 0 4 1 1 0 0 1 0 0 7 Image: Comparison of the second secon	19 34 22 28 26 19 18 14 0 20 200 200 200 200 200 200 200 200 2
Portland vs BYU 02/16/13 7:05 pm at Prov Portland 72 • 10-18, 3-10 ## Player 00 BAILEY, Kevin 01 PRESSLEY, Bryce 12 VAN DER MARS, Thoma 15 RODGERS, Derrick 13 RODGERS, Derrick 14 BARKER, Riley 13 EHLERS, Jake 14 BARKER, Riley 15 AHERN, David 14 EHLERS, Jake 14 BARKER, Riley 15 AHERN, David 15 REINFELDS, Oskars Team Totals FG % 1st Half: 10-30 33.3% 3FG % 1st Half: 2-5 40.0% 3FG % 19-8, 9-4 ## Player 00 DAVIES, Brandon 02 CUSICK, Craig 03 HAWS, Tyler 10 CARLINO, Matt	vo, l F(* * * * * * * * * * * * * * * * * * *	Gan Jtah, Jtah, J-4 7-10 2-9 3-7 5-8 3-4 0-2 0-2 0-2 0-2 0-2 0-2 0-2 0-2 0-2 0-2	ne Totz 3-Ptrr FG-FGA 0-2 1-1 4-6 2-3 0-0 2-5 9-22 -30 60.0 9-22 -30 FGA 0-0 3-Ptrr FG-FGA 0-0 3-Ptr FG-FGA 0-0 3-5 11 54.5 0-0 3-5 1-1	FT-FTA 0-0 0-0 0-0 0-1 0-2 0-1 0-2 7-14 % Gar FT-FTA 7-8 1-2	Reb Off 1 0 1 0 0 1 0 0 0 1 0 0 2 5 10 ne: 2 ne: 5 Reb Off 1 0 0 0 1 0 0 0 1 0 0 0 0 1 0 0 0 0 0 0 0 0 0 0 0 0 0	Def 1 3 3 1 3 1 3 1 3 1 3 1 3 1 1 1 1 8 8-60 0 -22 7-14 0 0 1 1 3 3 1 1 3 1 1 3 1 1 3 1 1 3 1 1 3 1 1 3 1 1 3 1 1 3 1 1 1 1 1 1 1 1 1 1 1 1 1	ds Tot 2 3 4 1 3 1 4 1 0 3 6 28 40 50 40 50 ds Tot 4 3 8 2	PF 3 0 3 0 0 2 0 2 13 .7% .9% .9% .0% PF 1 2 0 1 1 2 0 1 1 2 0 1 1 2 0 1 1 1 2 1 1 1 1 1 1 1 1 1 1 1 1 1	TP 6 2 19 4 7 15 8 1 0 10 10 72 72 TP 23 10 28 10	A 1 8 2 5 0 2 1 0 0 3 2 2 2 2 2 2 2 2 2 2 2 2 2 2 2 2 2	TO 2 1 2 2 1 1 1 1 1 1 1 1 1 2 1 2 3 1 0 2	Blk 0 0 0 0 0 0 0 0 1 0 0 0 1 1 1 1	Stl 0 4 1 1 0 0 0 0 7 7 <i>L</i> R Stl 0 0 0	19 34 22 28 26 19 18 14 0 20 200 200 200 200 200 200 200 200 2
Portland vs BYU 02/16/13 7:05 pm at Prov Portland 72 • 10-18, 3-10 ## Player 00 BAILEY, Kevin 01 PRESSLEY, Bryce 12 VAN DER MARS, Thoma 15 RODGERS, Derrick 23 NICHOLAS, Ryan 03 RILEY, Tanner 11 EHLERS, Jake 14 BARKER, Riley 25 AHERN, David 45 REINFELDS, Oskars Team Totals FG % 1st Half: 10-30 33.3% 15G % 1st Half: 2-5 40.0% FT % 1st Half: 2-5 40.0%	<pre>vo, l Ff(* * * * * * 2 2 2 2 2 2 2 2 2 2 2 4 4 5 5 6 7 7 7 7 7 7 7 7 7 7 7 7 7 7 7 7 7</pre>	Gar Jtah, G-FGA 3-8 1-4 7-10 2-9 3-7 5-8 3-4 0-2 0-0 4-8 8-60 alf: 18 alf: 6-5 alf: 5 5 7 total <u>G-FGA</u> 8-12 3-7 3-7 3-7	ne Totz 3-Ptrr	FT-FTA 0-0 0-0 0-0 0-1 0-2 0-1 0-2 7-14 % Gar FT-FTA 1-2 1-2 1-2 1-2 1-2 1-2 1-1	Reb Off 1 0 1 0 0 0 0 0 0 0 0 0 0 0 0 0	Def 1 3 1 3 1 3 1 3 1 3 1 1 1 1 1 1 1 1 1 1 1 1 1	ds Tot 2 3 4 1 3 1 4 1 3 1 4 1 3 6 28 46 400 50 ds Tot 4 3 8 2 6 0	PF 3 0 3 0 0 2 0 2 13 .0% PF 1 2 0 1 2 0 1 2 0 1 2 0 1 3 0 0 2 1 3 0 0 0 0 0 0 0 0 0 0 0 0 0	TP 6 2 19 4 7 7 5 8 1 0 10 72 72 72 72 72 72 72 72 72 72 72 72 72	A 11 82 55 00 21 00 00 33 222 A 57 73 70 00	TO 2 1 2 1 1 1 1 1 1 1 1 1 1 1 1 2 1 1 1 1 2 1	Blk 0 0 0 0 0 0 0 0 0 0 1 1 1 1 1 1	Stl 0 0 4 1 1 0 0 0 0 1 0 0 0 7 I R Stl 0 0 2 2 1 0 0 0 2 1 0	19 34 22 28 26 19 18 14 0 20 200 200 200 200 200 200 200 200 2
Portland vs BYU 02/16/13 7:05 pm at Prov Portland 72 • 10-18, 3-10 ## Player 00 BAILEY, Kevin 01 PRESSLEY, Bryce 12 VAN DER MARS, Thoma 15 RODGERS, Derrick 32 NICHOLAS, Ryan 03 RILEY, Tanner 13 EHLERS, Jake 14 BARKER, Riley 14 BARKER, Riley 14 BARKER, Riley 15 AHERN, David 15 REINFELDS, Oskars Team Totals FG % 1st Half: 3-11 27.3% FT % 1st Half: 3-11 27.	<pre>vo, l Ff(* * * * * * 2 2 2 2 2 2 2 2 2 2 2 4 4 5 5 6 7 7 7 7 7 7 7 7 7 7 7 7 7 7 7 7 7</pre>	Gai G-FGA 3-8 1-4 7-10 2-9 3-7 3-7 3-7 3-7 4-8 8-60 aif: 18 aif: 6-5 aif: 55-8 8-60 aif: 18 aif: 6-5 7 Total 3-7 3-19 3-7 3-19 4-6 3-6 0-1 0-0	ne Tota 3-Ptr FG-FGA 0-2 0-3 0-1 4-6 2-3 9-22 3-Ptr FG-FGA 0-0 3-Ptr FG-FGA 0-3-5 1-1 1-3 0-1	FT-FTA 0-0 0-0 5-7 0-0 1-2 0-1 7-14 %6 Gar 6-7-7 7-14 %6 Gar 1-2 1-2 1-2 1-2 1-2 1-2 1-2 0-0 0-1	Reb Off 1 0 1 0 0 0 0 0 0 0 0 0 0 0 0 0	Doumn Def 1 3 3 1 3 1 3 1 3 1 3 1 3 1 0 1 1 1 8 8-60 0 22 7-14 3 3 6 2 6 0 0	ds Tot 2 3 4 1 3 4 1 3 4 1 0 3 6 28 40 50 ds Tot 4 3 8 20 6 0 0	PF 3 0 3 0 0 2 0 0 2 13 .7% .9% .0% PF 1 2 0 1 2 0 3 .0% .0% .0% .0% .0% .0% .0% .0%	TP 6 2 19 4 7 5 8 10 10 72 72 72 72 72 72 72 72 72 72 72 72 72	A 1 8 2 5 0 2 1 0 0 3 2 2 2 2 2 2 2 2 3 7 7 0 0 0 0 0 0 0	TO 2 1 2 2 1 1 1 1 1 1 1 1 1 1 1 1 2 2 1 1 1 1 1 1 2 2 1	Blk 0 0 0 0 0 0 0 0 0 0 0 1 0 0 0 1 0	Stl 0 4 1 1 0 0 1 0 0 7 Image: Rel constraints Stl 0 0 2 1 0 0 0 2 1 0 0 0 0	19 34 22 28 19 19 18 14 0 20 200 200 200 200 200 200 200 200 2
Portland vs BYU 02/16/13 7:05 pm at Prov Portland 72 • 10-18, 3-10 ## Player 00 BAILEY, Kevin 01 PRESSLEY, Bryce 12 VAN DER MARS, Thoma 15 RODGERS, Derrick 21 VICHOLAS, Ryan 03 RILEY, Tanner 11 EHLERS, Jake 14 BARKER, Riley 25 AHERN, David 15 REINFEDS, Oskars Team Totals FG % 1st Half: 10-30 33.3% 15FG % 1st Half: 2-5 40.0% FT % 1st Half: 2-5 4	<pre>vo, l Ff(* * * * * * 2 2 2 2 2 2 2 2 2 2 2 4 4 5 5 6 7 7 7 7 7 7 7 7 7 7 7 7 7 7 7 7 7</pre>	Gar JJtah, Total 3-8 1-4 7-10 2-9 3-7 5-8 3-7 5-8 3-7 0-2 0-2 0-2 0-2 0-2 0-2 0-2 0-2	ne Totz 3-Ptr G-2 0-3 0-2 1-1 4-6 2-30 9-22 -30 60.0 9-23 9-30 9-55.6 3-Ptr FG-FGA 0-0 3-5 3-700 1 55.6 3-Ptr FG-FGA 0-0 3-5 1-2 1-1 0-1 0-0	FT-FTA 0-0 0-0 0-0 5-7 0-0 1-2 0-1 0-2 7-14 9% Gar 6Gar FT-FTA 7-8 6Gar 1-2 1-2 1-2 1-2 1-2 1-2 0-0 0-0 0-0	Reb Off 1 0 0 1 0 0 0 1 0 0 0 1 0 0 1 0 0 1 0 0 0 1 0 0 0 1 0 0 0 1 0 0 0 0 1 0 0 0 0 0 1 0 0 0 0 0 0 0 0 0 0 0 0 0	Def 1 3 1 3 1 3 1 3 1 3 1 3 1 1 1 1 1 1 1 1 1 1 1 1 1	ds Tot 2 3 4 1 3 1 4 1 0 3 6 28 40 50 ds Tot 4 3 8 2 6 0 0 1	PF 3 0 3 3 0 0 2 0 2 1 1 3 7% 9% 0% 1 2 0 0 1 2 0 0 1 2 2 0 1 2 2 0 3 3 2 2 0 2 2 0 0 2 2 0 0 2 2 0 0 3 0 0 2 2 0 0 0 3 0 0 2 0 0 0 3 0 0 0 3 0 0 0 0	TP 6 2 19 4 7 15 8 1 0 10 10 72 72 72 72 72 72 72 70 9 0 0 0 0 0	A 1 1 8 2 5 5 0 2 1 0 0 0 3 2 2 2 2 2 2 2 2 2 2 2 2 2 2 2 2	TO 2 1 1 2 2 1 1 1 1 1 1 1 1 1 1 1 1 2 2 2 0 0 0 0	Blk 0 0 0 0 0 0 0 0 0 0 0 0 1 0 0 0 1 0	Stl 0 4 1 1 0 0 1 0 0 7 Image: Reserve to the second s	19 34 22 28 26 19 18 14 0 20 200 200 200 200 200 200 200 200 2
Portland vs BYU 02/16/13 7:05 pm at Prov Portland 72 • 10-18, 3-10 ## Player 00 BAILEY, Kevin 01 PRESSLEY, Bryce 12 VAN DER MARS, Thoma 13 RODGERS, Derrick 13 RODGERS, Derrick 13 ROLGERS, Derrick 14 BARKER, Riley 13 EHLERS, Jake 14 BARKER, Riley 15 AHERN, David 14 BARKER, Riley 15 AHERN, David 14 STRINFELDS, Oskars Team Totals FG % 1st Half: 10-30 33.3% 3FG % 1st Half: 3-11 27.3% FT % 1st Half: 3-11 27.3% FT % 1st Half: 3-11 27.3% FT % 1st Half: 3-12 40.0% 3FG % 1st Half: 3-11 27.3% FT % 1st Half: 3-11 27.3% Totals FT % 1st Half: 2-5 40.0% 3FG % 1st Half: 3-11 27.3% TOTALS FT % 1st Half:	<pre>vo, l Ff(* * * * * * 2 2 2 2 2 2 2 2 2 2 2 4 4 5 5 6 7 7 7 7 7 7 7 7 7 7 7 7 7 7 7 7 7</pre>	Gai Jtah, Total G-FGA 3-8 1-4 2-9 3-7 102 2-9 3-7 102 2-9 3-7 102 2-9 3-7 102 2-9 3-8 3-8 1-4 0-0 4-8 28-60 0-0 4-8 28-60 0-1 0-1 1-2 1-2 1-2 1-2 1-2 1-2 1-2 1	ne Tota 3-Ptr FG-FGA 0-2 0-3 0-1 4-6 2-3 9-22 3-Ptr FG-FGA 0-0 3-Ptr FG-FGA 0-3-5 1-1 1-3 0-1	FT-FTA 0-0 0-0 5-7 0-0 1-2 0-1 7-14 %6 Gar 6-7-7 7-14 %6 Gar 1-2 1-2 1-2 1-2 1-2 1-2 1-2 0-0 0-1	Reb Off 1 0 1 0 0 0 0 0 0 0 0 0 0 0 0 0	Doumn Def 1 3 3 1 3 1 3 1 3 1 3 1 3 1 0 1 1 1 8 8-60 0 22 7-14 3 3 6 2 6 0 0	ds Tot 2 3 4 1 3 4 1 3 4 1 0 3 6 28 40 50 ds Tot 4 3 8 20 6 0 0	PF 3 0 3 0 0 2 0 0 2 13 .7% .9% .0% PF 1 2 0 1 2 0 3 .0% .0% .0% .0% .0% .0% .0% .0%	TP 6 2 19 4 7 5 8 10 10 72 72 72 72 72 72 72 72 72 72 72 72 72	A 1 8 2 5 0 2 1 0 0 3 2 2 2 2 2 2 2 2 3 7 7 0 0 0 0 0 0 0	TO 2 1 2 2 1 1 1 1 1 1 1 1 1 1 1 1 2 2 1 1 1 1 1 1 2 2 1	Blk 0 0 0 0 0 0 0 0 0 0 0 1 0 0 0 1 0	Stl 0 4 1 1 0 0 1 0 0 7 Image: Rel and the second seco	19 34 22 28 19 19 18 14 0 20 200 200 200 200 200 200 200 200 2
Portland vs BYU 02/16/13 7:05 pm at Prov Portland 72 • 10-18, 3-10 ## Player 00 BAILEY, Kevin 01 PRESSLEY, Bryce 12 VAN DER MARS, Thoma 15 RODGERS, Derrick 20 NICHOLAS, Ryan 03 RILEY, Tanner 11 EHLERS, Jake 14 BARKER, Riley 14 BARKER, Riley 14 BARKER, Riley 15 REINFELDS, Oskars Team Totals FG % 1st Half: 10-30 33.3% 15G % 1st Half: 2-5 40.0% 15G % 1st Half: 2-5 40.0% 15G % 15H Half: 2-5 40.0% 15G XUSICK, Craig 03 HAWS, Tyler 10 CARLINO, Matt 13 ZYLSTA, Brock 01 DELGADO, Raul 05 AMBROSINO, Agustin 12 SHARP, Josh 20 WINDER, Anson 23 CALVERT, Cory 33 AUSTIN, Nate	<pre>vo, l Ff(* * * * * * 2 2 2 2 2 2 2 2 2 2 2 4 4 5 5 6 7 7 7 7 7 7 7 7 7 7 7 7 7 7 7 7 7</pre>	Gar JJtah, Total 3-8 1-4 7-10 2-9 3-7 5-8 3-7 5-8 3-7 0-2 0-2 0-2 0-2 0-2 0-2 0-2 0-2	ne Totz 3-Ptr FG-FGA 0-2 1-1 4-6 2-30 0-0 2-5 9-22 -30 -9 55.6 3-Ptr FG-FGA 0-0 -3-30 0-1 0-3 1-1 1-3 0-1 0-0 0-1 0-0 0-1 0-0	FT-FTA 0-0 0-0 0-0 5-7 0-0 1-2 0-1-2 0-1 7-14 % Gar FT-FTA % Gar 1-1 2-2 1-1 2-2 1-1 2-2 0-0 0-0 0-0 0-0 0-0 0-0 0-0 0-0 0-0 0-0 0-0 0-0	Reb Off 1 0 1 0 0 1 0 0 1 0	Def 1 3 1 3 1 3 1 3 1 3 1 0 1 1 3 1 0 1 1 3 1 0 1 1 3 1 1 3 1 1 3 1 1 3 1 1 3 1 1 3 1 1 3 1 1 3 1 1 3 1 1 3 1 1 3 1 1 3 1 1 1 3 1 1 3 1 1 1 3 1 1 1 1 1 1 1 1 1 1 1 1 1	ds Tot 2 3 4 1 3 1 4 1 3 1 4 1 0 3 6 28 46 50 50 ds Tot 4 3 8 2 6 0 0 1 0 0 2	PF 3 0 3 0 0 2 0 2 13 .9% .0% PF 1 2 0 1 2 0 1 2 0 0 2 0 0 2 0 0 2 0 0 2 0 0 0 0 2 0 0 0 0 0 0 0 0 0 0 0 0 0	TP 6 2 19 4 7 5 8 1 0 0 0 72 72 72 72 72 72 72 72 72 72 72 72 72	A 1 8 2 2 5 0 0 2 2 1 0 0 3 2 2 2 2 2 2 3 7 7 0 0 0 1 3 0 0 0 1 3 0 0 0 0 3	TO 2 1 2 2 2 1 1 1 1 1 1 1 1 1 1 1 1 1 1	Blk 0 0 0 0 0 0 0 0 0 0 0 0 0 0 1 1 0	Stl 0 4 1 1 0 0 0 0 0 7 Image: Comparison of the second secon	19 34 22 28 26 19 19 18 14 0 20 200 200 200 200 200 200 200 200 2
Portland vs BYU 02/16/13 7:05 pm at Prov Portland 72 • 10-18, 3-10 ## Player 00 BAILEY, Kevin 01 PRESSLEY, Bryce 12 VAN DER MARS, Thoma 15 RODGERS, Derrick 24 NICHOLAS, Ryan 03 RILEY, Tanner 11 EHLERS, Jake 14 BARKER, Riley 15 AHERN, David 14 BARKER, Riley 14 BARKER, Riley 15 AHERN, David 15 REINFELDS, Oskars Team Totals FG % 1st Half: 10-30 33.3% : 3FG % 1st Half: 3-11 27.3% : FT % 1st Half: 3-11 27.3% : FT % 1st Half: 2-5 40.0% : BYU 86 • 19-8, 9-4 ## Player 00 DAVIES, Brandon 02 CUSICK, Craig 03 HAWS, Tyler 10 CARLINO, Matt 13 ZYLSTRA, Brock 05 AMBROSINO, Agustin 12 SHARP, Josh 20 WINDER, Anson 23 CALVERT, Cory 33 AUSTIN, Nate	<pre>vo, l Ff(* * * * * * 2 2 2 2 2 2 2 2 2 2 2 4 4 5 5 6 7 7 7 7 7 7 7 7 7 7 7 7 7 7 7 7 7</pre>	Gar Utah, Total G-FGA 3-8 1-4 2-9 0-2 0-2 0-2 0-2 0-2 0-2 0-2 0-2	ne Totz 3-Ptr 76-FGA 0-2 0-3 0-12 1-1 4-6 2-30 9-22 -30 9-9 55.6 1-2 1-1 1-3 0-1 1-3 0-1 1-3 0-1 0-0 0-1 0-0 0-1 0-0 0-1	FT-FTA 0-0 0-0 0-0 5-7 0-0 1-2 0-1 7-14 % FT-FTA 7-8 % Gar 1-2 1-2 1-2 1-2 1-2 1-2 0-0 0-0 0-0 0-0 0-0 0-0	Reb Off 1 0 0 0 0 0 0 0 0 0 0 0 0 0 0 0 0 0 0	Def 1 1 3 1 3 1 3 1 3 1 3 1 1 3 1 1 3 1 1 3 1 1 3 1 1 3 1 1 3 1 1 3 1 1 3 1 1 3 1 1 3 1 1 3 1 1 3 1 1 3 1 1 3 1 1 3 1 1 1 3 1 1 1 3 1 1 1 3 1 1 1 1 1 1 1 1 1 1 1 1 1	ds Tot 2 3 4 1 3 1 4 1 3 1 4 4 0 3 6 28 46 400 50 ds Tot 4 3 8 2 6 0 0 1 0 0 2 1	PF 3 0 3 0 0 2 0 2 13 .7% .9% 0.0% PF 1 2 0 1 2 0 1 2 0 1 2 0 1 2 0 1 2 0 1 2 0 1 2 0 1 1 1 2 0 1 1 1 1 1 1 1 1 1 1 1 1 1	TP 6 2 19 4 7 15 8 8 1 0 10 72 72 72 72 72 72 72 0 0 0 0 0 0 0 0 0	A 1 8 2 5 0 2 1 0 0 3 2 2 2 2 2 2 2 2 2 2 2 2 2 2 2 2 2	TO 2 1 2 2 2 1 1 1 1 1 1 1 1 1 1 2 2 0 0 0 0	Blk 0 0 0 0 0 0 0 0 0 0 0 0 0 1 0 0 0 1 0	Stl 0 4 1 0 0 1 0 0 0 7 7 R 0 0 2 1 0 0 0 0 0 0 0 0 0 0 0 0 0 0 0 0 0	19 34 22 28 26 19 18 14 0 20 200 200 200 200 200 200 200 5 5 32 25 21 12 10 22 10 2
Portland vs BYU 02/16/13 7:05 pm at Prov Portland 72 • 10-18, 3-10 ## Player 00 BAILEY, Kevin 01 PRESSLEY, Bryce 12 VAN DER MARS, Thoma 15 RODGERS, Derrick 23 NICHOLAS, Ryan 03 RILEY, Tanner 11 EHLERS, Jake 14 BARKER, Riley 25 AHERN, David 45 REINFELDS, Oskars Team Totals FG % 1st Half: 10-30 33.3% 3FG % 1st Half: 2-5 40.0% FT % 1st Half: 2-5 4	F(* * * * * * * * * * * * * * * * *	Gar JJtah, J-tah, 3-8 1-4 2-9 3-7 5-8 3-4 0-2 0-0 4-8 8-10 3-7 5-8 3-4 0-2 0-0 4-8 8-10 3-7 5-8 3-7 3-7 3-7 5-8 3-7 3-7 5-8 3-7 5-8 3-7 5-8 3-7 5-8 3-7 5-8 3-7 5-8 3-7 5-8 3-7 5-8 3-7 5-8 3-7 5-8 3-7 3-7 5-8 3-7 3-7 3-7 3-7 3-7 3-7 3-7 3-7 3-7 3-7	ne Totz 3-Ptr 76-FGA 0-2 0-3 0-2 1-1 9-22 -30 60.0 9-22 -30 60.7 9-9 55.6 3-Ptr FG-FGA 0-0 3-5 0-1 0-0 0-1 0-0 0-1 0-0 0-0 0-1 0-0 0-0	FT-FTA 0-0 0-0 5-7 0-0 5-7 0-0 1-2 0-1 0-2 0-1 0-2 0-1 7-14 7-8 Gar 1-2 1-2 1-2 1-2 1-2 1-2 0-0 0-0 0-0 0-0 0-0 0-0 0-1 0-2 0-1 0-2 0-1 0-0 0-1 0-1 0-1 0-1 0-1 0-1 0-1 0-1	Reb Off 1 0 0 1 0 0 0 0 0 0 0 0 0 0 0 0 0 0 0	Def 1 3 3 1 3 1 3 1 1 3 1 1 1 1 8 8-60 0 -22 27-14 0 1 1 1 8 8-60 0 -22 27-14 0 0 0 0 0 0 0 0 0 0 0 0 0	ds Tot 2 3 4 1 3 1 4 1 3 1 4 1 0 3 6 28 46 400 50 ds Tot 4 3 8 2 6 0 0 1 0 0 2 1 4 4 1 3 4 4 1 50 50 4 4 1 50 50 50 50 50 50 50 50 50 50 50 50 50	PF 3 0 3 0 0 2 13 .7% .9% .0% PF 1 2 0 0 1 1 2 0 0 1 1 2 0 0 1 1 2 0 0 1 1 2 0 0 1 1 1 1 1 1 1 1 1 1 1 1 1	TP 6 2 9 4 7 5 8 1 0 10 72 72 72 72 72 72 10 9 0 0 0 2 2 2 2	A 1 8 2 5 0 2 1 0 0 3 2 2 1 0 0 3 2 2 2 2 2 2 2 2 3 7 7 0 0 0 0 1 3 7 7 0 0 0 0 3 0 0 0 0 3	TO 2 1 1 1 1 1 1 1 1 2 2 1 1 1 1 1 1 1 1	Blk 0 0 0 0 0 0 0 0 0 0 0 0 0 1 0 0 0 0 1 0	Stl 0 4 1 0 0 0 0 0 0 7 I R Stl 0 0 0 0 0 0 0 0 0 0 0 0 0 0 0 0 0 0 0 0 0 0 0 0	19 34 22 28 26 19 18 14 0 200 200 200 200 200 200 200 200 200
Portland vs BYU 02/16/13 7:05 pm at Prov Portland 72 • 10-18, 3-10 ## Player 00 BAILEY, Kevin 01 PRESSLEY, Bryce 12 VAN DER MARS, Thoma 15 RODGERS, Derrick 13 RILEY, Tanner 13 EHLERS, Jake 14 BARKER, Riley 14 BARKER, Riley 15 AHERN, David 15 REINFEDS, Oskars 16 % 1st Half: 10-30 33.3% 17 % 1st Half: 2-5 40.0% 17 % 1st Half: 2-5 40.0% 17 % 1st Half: 2-5 40.0% 18 YU 86 • 19-8, 9-4 ## Player 00 DAVIES, Brandon 02 CUSICK, Craig 03 HAWS, Tyler 10 CARLINO, Matt 13 ZYLSTRA, Brock 01 DELGADO, Raul 05 AMBROSINO, Agustin 12 SHARP, Josh 20 WINDER, Anson 23 CALVERT, Cory 33 AUSTIN, Nate 44 KAUFUSI, Bronson 1 Eam	F(************************************	Gar Jtah, Jtah, J-4 3-8 1-4 2-9 3-7 5-8 3-4 0-2 0-2 0-2 0-2 0-2 0-2 0-2 0-2 0-2 0-2	ne Totz 3-Ptr 7G-FGA 0-2 0-3 0-2 1-1 4-6 2-30 0-0 2-5 9-222 -30 9-55.6 3-Ptr FG-FGA 0-0 3-5 3-Ptr FG-FGA 0-0 1-2 1-1 0-0 0-1 0-0 0-1 0-0 0-1 0-0 0-1 0-0 0-1 0-0 0-1 0-0 0-1 0-0 0-1 0-1 0-0 0-0 0-1 0-0 0-1 0-1 0-1 0-1 0-1 0-1 <t< td=""><td>FT-FTA 0-0 0-0 0-0 0-1 0-2 0-1 0-2 0-1 0-2 7-14 0% Gar 7-8 Gar 1-2 1-2 1-2 0-0 0-1 0-2 7-14 7-8 Gar 1-2 0-0 0-0 0-0 0-1 0-2 1-1 2-2 0-0 0-0 0-0 0-1 0-0 0-1 0-0 12-16</td><td>Reb Off 1 0 0 0 0 0 0 0 0 0 0 0 0 0</td><td>Definition of the second secon</td><td>ds Tot 2 3 4 1 3 1 4 1 0 3 6 2 8 4 6 400 50 ds Tot 4 3 8 2 6 6 0 0 1 0 0 2 1 4 3 1 3 3 50 50 50 50 50 50 50 50 50 50 50 50 50</td><td>PF 3 0 3 0 0 2 0 0 2 13 .7% .9% .0% PF 1 2 0 0 1 1 2 0 0 1 1 1 1 1 1 1 1 1 1 1 1 1</td><td>TP 6 2 9 4 7 5 8 1 0 10 72 72 72 72 72 72 10 9 0 0 0 2 2 2 2</td><td>A 1 8 2 2 5 0 0 2 2 1 0 0 3 2 2 2 2 2 2 2 2 2 3 7 7 0 0 0 1 3 7 0 0 0 1 1 3 0 0 0 1 1 0 0 0 1 0 1 0 0 0 1 0 0 0 0</td><td>TO 2 1 2 2 2 1 1 1 1 1 1 1 1 1 1 1 1 1 1</td><td>Blk 0 0 0 0 0 0 0 0 0 0 0 0 0 0 1 1 0</td><td>Stl 0 0 4 1 1 0 0 1 0 0 0</td><td>19 34 22 28 26 19 18 14 0 200 200 200 200 200 200 200 200 200</td></t<>	FT-FTA 0-0 0-0 0-0 0-1 0-2 0-1 0-2 0-1 0-2 7-14 0% Gar 7-8 Gar 1-2 1-2 1-2 0-0 0-1 0-2 7-14 7-8 Gar 1-2 0-0 0-0 0-0 0-1 0-2 1-1 2-2 0-0 0-0 0-0 0-1 0-0 0-1 0-0 12-16	Reb Off 1 0 0 0 0 0 0 0 0 0 0 0 0 0	Definition of the second secon	ds Tot 2 3 4 1 3 1 4 1 0 3 6 2 8 4 6 400 50 ds Tot 4 3 8 2 6 6 0 0 1 0 0 2 1 4 3 1 3 3 50 50 50 50 50 50 50 50 50 50 50 50 50	PF 3 0 3 0 0 2 0 0 2 13 .7% .9% .0% PF 1 2 0 0 1 1 2 0 0 1 1 1 1 1 1 1 1 1 1 1 1 1	TP 6 2 9 4 7 5 8 1 0 10 72 72 72 72 72 72 10 9 0 0 0 2 2 2 2	A 1 8 2 2 5 0 0 2 2 1 0 0 3 2 2 2 2 2 2 2 2 2 3 7 7 0 0 0 1 3 7 0 0 0 1 1 3 0 0 0 1 1 0 0 0 1 0 1 0 0 0 1 0 0 0 0	TO 2 1 2 2 2 1 1 1 1 1 1 1 1 1 1 1 1 1 1	Blk 0 0 0 0 0 0 0 0 0 0 0 0 0 0 1 1 0	Stl 0 0 4 1 1 0 0 1 0 0 0	19 34 22 28 26 19 18 14 0 200 200 200 200 200 200 200 200 200
Portland vs BYU 02/16/13 7:05 pm at Prov Portland 72 • 10-18, 3-10 ## Player 00 BAILEY, Kevin 01 PRESSLEY, Bryce 12 VAN DER MARS, Thoma 15 RODGERS, Derrick 13 RILEY, Tanner 13 EHLERS, Jake 14 BARKER, Riley 14 BARKER, Riley 15 AHERN, David 15 REINFELDS, Oskars 16 % 1st Half: 10-30 33.3% 17 % 1st Half: 10-30 33.3% 17 % 1st Half: 2-5 40.0% 17 % 1st Half: 2-5 40.0% 18 VI 86 • 19-8, 9-4 ## Player 10 CARLINO, Matt 13 ZYLSTRA, Brock 10 DELGADO, Raul 10 AMUSTIN, Agustin 12 SHARP, Josh 20 KINCERT, Cory 33 AUSTIN, Nate 44 KAUFUSI, Bronson 16 % 1st Half: 17-28 60.7% 19 G % 1st Half: 17-28 60.7%	F(************************************	Gar JJtah, Jtah, J-4 3-7 5-8 3-4 2-9 3-7 5-8 3-4 0-2 0-2 0-2 0-2 0-2 0-2 0-2 0-2 0-2 0-2	ne Totz 3-Ptr 76-FGA 0-2 0-3 0-2 1-1 9-22 -30 60.0 9-22 -30 60.7 9-9 55.6 3-Ptr FG-FGA 0-0 3-5 0-1 0-0 0-1 0-0 0-1 0-0 0-0 0-0	FT-FTA 0-0 0-0 0-0 5-7 0-0 0-1 0-2 0-1 0-2 7-14 0-6 7-8% Gar 7-8% Gar 7-12 1-2 1-2 1-2 1-2 1-2 1-2 1-2 0-0 0-0 0-1 0-0 0-0 0-1 0-0 0-1 0-0 0-1 0-1 0-0 0-2 12-16	Reb Off 1 0 0 0 0 0 0 0 0 0 0 0 0 0 0 0 0 0 0	Doumin Def 1 3 3 1 3 1 3 1 3 1 3 1 3 1 3 1 1 3 1 1 3 1 1 3 1 1 3 1 1 3 1 1 1 1 1 1 1 1 1 1 1 1 1	ds Tot 2 3 4 1 3 1 4 1 0 3 6 28 40 50 ds Tot 4 3 8 2 6 0 0 1 1 0 0 2 1 4 3 8 2 6 0 0 1 1 50 4 50 50 50 50 50 50 50 50 50 50 50 50 50	PF 3 0 3 0 0 2 13 7% 9% 0% 0% PF 1 2 0 1 1 2 0 1 1 1 1 1 1 4 .6%	TP 6 2 9 4 7 5 8 1 0 10 72 72 72 72 72 72 10 9 0 0 0 2 2 2 2	A 1 8 2 5 0 2 1 0 0 3 2 2 1 0 0 3 2 2 2 2 2 2 2 2 3 7 7 0 0 0 0 1 3 7 7 0 0 0 0 3 0 0 0 0 3	TO 2 1 1 1 1 1 1 1 1 2 2 1 1 1 1 1 1 1 1	Blk 0 0 0 0 0 0 0 0 0 0 0 0 0 1 0 0 0 0 1 0	Sti 0 4 1 1 0 0 1 1 0 0 0 7 I R Sti 0 0 2 2 1 0 <td>19 34 22 28 26 19 18 14 0 200 200 200 200 200 200 200 200 200</td>	19 34 22 28 26 19 18 14 0 200 200 200 200 200 200 200 200 200

FT % 1st Half: 8-11 72.7% 2nd half: 4-5 80.0% Game: 12-16 75.0% Officials: Richard Cartmell, Richard Batsell, James Giron Technical fouls: Portland-None. BYU-None. Attendance: 17009

San Francisco 99 • 11-13, 4-7

San	Flancisco	99 •	11-13,	4-/
				Tabal

I Min
2 28
31
12
13
1 28
1 28
20
30
16
10
1 200
4 200
Deadbal
Rebound
9
l Min
1 31
38
23
1 23
1 31
1 25
0+
6
10
1 5
2 200
3 200
Deadbal
Rebound
2
Bench 49
24
st ak

Official Basketball Box Score -- Game Totals -- Final Statistics Utah State vs BYU 02/19/13 7:05 pm at Provo, Utah, Marriott Center

Utah State 68 • 18-7, 9-5 WAC

			Total	3-Ptr		Rel	oour	ds							
##	Player		FG-FGA	FG-FGA	FT-FTA	Off	Def	Tot	PF	TP	Α	то	Blk	Stl	Min
00	Davis, Marcel	*	2-6	0-3	1-2	0	2	2	4	5	0	3	0	1	34
01	Clifford, Ben	*	2-3	0-0	0-0	0	2	2	4	4	2	2	1	0	27
05	Shaw, Jarred	*	6-11	0-0	1-4	0	8	8	5	13	0	4	2	1	28
15	Jean, Marvin	*	4-11	2-8	1-2	2	2	4	1	11	4	5	1	2	37
21	Butterfield, Spencer	*	6-16	2-8	7-8	4	10	14	4	21	5	3	0	1	36
04	Lopez, Matt		0-0	0-0	0-0	0	0	0	1	0	0	0	0	0	0+
20	Roland, TeNale		1-2	1-2	2-2	1	1	2	4	5	1	1	0	0	13
25	Stone, Jordan		2-3	0-0	5-9	3	0	3	1	9	2	0	4	0	25
	Team					3	1	4							
	Totals		23-52	5-21	17-27	13	26	39	24	68	14	18	8	5	200
3FC	6 % 1st Half: 11-25 44.0% 6 % 1st Half: 2-13 15.4% 7 % 1st Half: 8-15 53.3%	2nd		-27 44.4 -8 37.5 -12 75.0	% Gan	ne: 2 ne: ne: 1	5-21	23	.2% .8% .0%						Deadball ebounds 5

BYU 70 • 20-8, 9-4 WCC

BY	U 70 • 20-8, 9-4 WCC														
			Total	3-Ptr		Reb	oun	ds							
##	Player		FG-FGA	FG-FGA	FT-FTA	Off	Def	Tot	PF	TP	Α	то	Blk	Stl	Min
00	DAVIES, Brandon	*	2-5	0-0	6-6	0	4	4	4	10	1	3	0	3	24
02	CUSICK, Craig	*	1-7	0-4	2-2	3	2	5	3	4	2	2	0	3	27
03	HAWS, Tyler	*	7-19	1-5	12-14	1	1	2	2	27	0	1	0	3	36
10	CARLINO, Matt	*	3-12	1-7	2-2	0	3	3	3	9	5	2	0	1	32
13	ZYLSTRA, Brock	*	4-6	2-4	0-1	1	2		4	10	1	1	0	1	20
01	DELGADO, Raul		0-0	0-0	0-0	0	0	0	2	0	0	0	0	0	2
05	AMBROSINO, Agustin		0-0	0-0	0-0	0	0	0	0	0	0	0	0	0	1
12	SHARP, Josh		0-1	0-0	2-2	1	1	2	1	2	0	1	0	1	13
20	WINDER, Anson		0-0	0-0	4-6	1	3	4	0	4	0	0	0	0	11
23	CALVERT, Cory		1-3	0-1	0-0	0	0	0	1	2	1	1	0	1	8
33	AUSTIN, Nate		0-0	0-0	0-0	2	1	3	4	0	0	1	0	1	11
44	KAUFUSI, Bronson		1-1	0-0	0-0	1	2	3	3	2	0	0	2	0	15
	Team					2	2	4							
	Totals		19-54	4-21	28-33	12	21	33	27	70	10	12	2	14	200
				-30 26.7		ne: 1									Deadball
				-10 10.0		ne:			.0%					R	ebounds 2
FT	"% 1st Half: 16-20 80.0%	2nd	half: 12	-13 92.3	5% Gan	ne: 2	8-33	84	.8%						2
	ials: Larry Spaulding, Eric Cur nnical fouls: Utah State-None,			iil											

recnnical fouls: Utah State-None. BYU-None. Attendance: 16569

Score by periods	1st	2nd	Total
Utah State	32	36	68
BYU	41	29	70

Last FG - USU 2nd-01:33, BYU 2nd-00:01. Largest lead - USU by 2 1st-18:55, BYU by 11 2nd-19:04.

	In	Off	2nd	Fast		
oints	Paint	T/O	Chance	Break	Bench	
SU	28	14	15	6	14	
YU	14	18	12	5	10	
			- 3 times ged - 5 ti			

Official Basketball Box Score -- Game Totals -- Final Statistics BYU vs Saint Mary's (CA) 2/21/13 8pm at Moraga, Calif.

BYU 57 • 20-9, 9-5 WCC

	Total	3-Ptr		Reb	oun	ds							
## Player	FG-FGA	FG-FGA	FT-FTA	Off	Def	Tot	PF	TP	А	то	Blk	Stl	Min
00 DAVIES, Brandon f	10-16	0-1	5-7	2	7	9	4	25	4	3		1	38
02 CUSICK, Craig g		1-2	0-0	0	1	1	5	3	0	0	0	0	16
03 HAWS, Tyler		0-0	4-4	0	6	6	4	12	1	2	0	1	36
10 CARLINO, Matt		0-3	0-2	0	1	1	2	2	2	5		0	35
13 ZYLSTRA, Brock		1-2	1-2	0	0	0	2	6	1	0		1	25
01 DELGADO, Raul	1-1	1-1	0-0	0	1	1	0	3	0	0	0	0	7
12 SHARP, Josh	0-0	0-0	0-0	0	0	0	1	0	Õ	1		0	1
20 WINDER, Anson	0-0	0-0	0-0	0	0	0	1	0	0	0	0	0	4
23 CALVERT, Cory	0-0	0-0	0-0	ŏ	õ	ŏ	Ô	õ	õ	1		ŏ	3
33 AUSTIN, Nate	2-2	0-0	2-2	1	1	2	3	6	1	2	1	1	25
44 KAUFUSI, Bronson	0-0	0-0	0-2	0	2	2	1	0	0	0	0	0	10
Team			02	2	2	4	-	Ŭ	Ŭ	Ű	Ŭ	Ŭ	10
Totals	21-41	3-9	12-19	5	21	26	23	57	9	14	1	4	200
		-19 42.1 -4 25.0		ne: 2	3-9		.2%						Deadball ebounds
	d half: 8			ne: 1									3
Saint Mary's (CA) 64 • 23-	5, 12-2	wcc											
	Total	3-Ptr		Reb	oun	ds							
## Player	FG-FGA	FG-FGA	FT-FTA	Off	Def	Tot	PF	TP	Α	то	Blk	Stl	Min
00 WALDOW, Brad f	3-5	0-0	2-4	4	2	6	4	8	1	0	0	1	25
03 YOUNG, Mitchell f	1-4	0-0	3-4	1	1	2	1	5	0	0	0	0	13
01 PAGE, Jorden g	0-2	0-2	0-0	0	1	1	0	0	0	0	0	1	10
04 DELLAVEDOVA, Matthe	6-14	3-9	FC	1	3	4	0	20	4	3	0	1	40
			5-6	1 1					-	3	0		
14 HOLT, Stephen g		0-6	3-3	2	2	4	2	7	2	1		2	38
14 HOLT, Stephen g 05 ROWLEY, Kyle					2 1	4	2 0				0	0	38 5
	2-9	0-6	3-3	2	2	4	2	7	2	1	0		
05 ROWLEY, Kyle	2-9 0-1	0-6 0-0	3-3 0-0	2 0	2 1	4	2 0	7 0	2 0	1 0	0 0 0	0	5
05 ROWLEY, Kyle 12 GIUSTI, Jordan	2-9 0-1 1-4	0-6 0-0 0-2	3-3 0-0 2-2	2 0 1	2 1 2	4 1 3	2 0 2	7 0 4	2 0 2	1 0 0	000000000000000000000000000000000000000	0	5 27
 ROWLEY, Kyle GIUSTI, Jordan LEVESQUE, Beau 	2-9 0-1 1-4 4-8	0-6 0-0 0-2 2-3	3-3 0-0 2-2 7-7	2 0 1 1	2 1 2 7	4 1 3 8	2 0 2 4	7 0 4 17	2 0 2 0	1 0 0 2	000000000000000000000000000000000000000	0 2 1	5 27 30
 not represent the second sec	2-9 0-1 1-4 4-8 0-0	0-6 0-0 0-2 2-3 0-0	3-3 0-0 2-2 7-7 0-0	2 0 1 1	2 1 2 7 0	4 1 3 8 1	2 0 2 4 2	7 0 4 17 0	2 0 2 0	1 0 0 2 0	0 0 0 0 2	0 2 1 0	5 27 30 7
os ROWLEY, Kyle 12 GIUSTI, Jordan 15 LEVESQUE, Beau 33 HODGSON, Matt 35 WALKER III, James	2-9 0-1 1-4 4-8 0-0	0-6 0-0 0-2 2-3 0-0	3-3 0-0 2-2 7-7 0-0	2 0 1 1 1 1	2 1 2 7 0 1	4 1 3 8 1 2	2 0 2 4 2 0	7 0 4 17 0	2 0 2 0	1 0 2 0 0	0 0 0 0 2	0 2 1 0	5 27 30 7 5
os ROWLEY, Kyle 12 GIUSTI, Jordan 15 LEVESQUE, Beau 13 HODGSON, Matt 15 WALKER III, James Team Totals	2-9 0-1 1-4 4-8 0-0 1-3 18-50	0-6 0-0 2-3 0-0 1-2 6-24	3-3 0-0 2-2 7-7 0-0 0-0 22-26	2 0 1 1 1 1 1 1 13	2 1 2 7 0 1 0 20	4 1 8 1 2 1 33	2 0 2 4 2 0	7 0 4 17 0 3	2 0 2 0 0	1 0 2 0 0 4	0 0 0 2 0	0 2 1 0 0	5 27 30 7 5 200
05 ROWLEY, Kyle 12 GIUSTI, Jordan 15 LEVESQUE, Beau 13 HODGSON, Matt 15 WALKER III, James Team Totals FG % 1st Half: 9-26 34.6% 2r	2-9 0-1 1-4 4-8 0-0 1-3 18-50 d half: 9	0-6 0-0 2-3 0-0 1-2 6-24 -24 37.5	3-3 0-0 2-2 7-7 0-0 0-0 22-26 % Gan	2 0 1 1 1 1 1 13 ne: 1	2 1 2 7 0 1 0 20 8-50	4 1 3 1 2 1 33 36	2 0 2 4 2 0	7 0 4 17 0 3	2 0 2 0 0	1 0 2 0 0 4	0 0 0 2 0	0 2 1 0 0 8	5 27 30 7 5 200
05 ROWLEY, Kyle 12 GIUSTI, Jordan 15 LEVESQUE, Beau 33 HODGSON, Matt 35 WALKER III, James Team Totals FG % 1st Half: 9-26 34.6% 2r 36 % 1st Half: 4-14 28.6% 2r	2-9 0-1 1-4 4-8 0-0 1-3 18-50 d half: 9	0-6 0-0 2-3 0-0 1-2 6-24 -24 37.5 -10 20.0	3-3 0-0 2-2 7-7 0-0 0-0 22-26 % Gan	2 0 1 1 1 1 1 1 13	2 1 2 7 0 1 0 20 8-50 5-24	4 1 3 1 2 1 33 36 25	2 0 2 4 2 0 15 .0%	7 0 4 17 0 3	2 0 2 0 0	1 0 2 0 0 4	0 0 0 2 0	0 2 1 0 0 8	5 27 30 7 5 200
05 ROWLEY, Kyle 12 GIUSTI, Jordan 15 LEVESQUE, Beau 33 HODGSON, Matt 35 WALKER III, James Team Totals FG % 1st Half: 9-26 34.6% 2r FG % 1st Half: 4-14 28.6% 2r FT % 1st Half: 6-9 66.7% 2r	2-9 0-1 1-4 4-8 0-0 1-3 18-50 d half: 9 d half: 2 d half: 16	0-6 0-0 2-3 0-0 1-2 6-24 -24 37.5 -10 20.0 -17 94.1	3-3 0-0 2-2 7-7 0-0 0-0 22-26 % Gan	2 0 1 1 1 1 13 ne: 1 ne: 0	2 1 2 7 0 1 0 20 8-50 5-24	4 1 3 1 2 1 33 36 25	2 0 2 4 2 0 15 .0%	7 0 4 17 0 3	2 0 2 0 0	1 0 2 0 0 4	0 0 0 2 0	0 2 1 0 0 8	5 27 30 7 5 200 200 Deadball ebounds
05 ROWLEY, Kyle 12 GIUSTI, Jordan 15 LEVESQUE, Beau 33 HODGSON, Matt 33 HODGSON, Matt 34 HODGSON, Matt 35 WALKER III, James Team Totals FG % 1st Half: 9-26 34.6% 27 376 % 1st Half: 9-26 77 % 1st Half: 6-7.0% Officials: Michael Reed, Gregory Nixo	2-9 0-1 1-4 4-8 0-0 1-3 18-50 d half: 9 d half: 2 d half: 16 n, Tommy	0-6 0-0 2-3 0-0 1-2 6-24 -24 37.5 -10 20.0 -17 94.1 Nunez	3-3 0-0 2-2 7-7 0-0 0-0 22-26 % Gan % Gan	2 0 1 1 1 1 13 ne: 1 ne: 2	2 1 2 7 0 1 0 20 8-50 5-24 2-26	4 1 3 1 2 1 33 33 36 25 84	2 0 2 4 2 0 15 .0% .6%	7 0 4 17 0 3	2 0 2 0 0	1 0 2 0 0 4	0 0 0 2 0	0 2 1 0 0 8	5 27 30 7 5 200 200 Deadball ebounds
05 ROWLEY, Kyle 12 GIUSTI, Jordan 15 LEVESQUE, Beau 33 HODGSON, Matt 35 WALKER III, James Team Totals FG % 1st Half: 9-26 34.6% 2r FG % 1st Half: 4-14 28.6% 2r FT % 1st Half: 4-9 66.7% 2r Officials: Michael Reed, Gregory Nixs 9 67.7% 2r	2-9 0-1 1-4 4-8 0-0 1-3 18-50 d half: 9 d half: 2 d half: 16 n, Tommy	0-6 0-0 2-3 0-0 1-2 6-24 -24 37.5 -10 20.0 -17 94.1 Nunez	3-3 0-0 2-2 7-7 0-0 0-0 22-26 % Gan % Gan	2 0 1 1 1 1 13 ne: 1 ne: 2	2 1 2 7 0 1 0 20 8-50 5-24 2-26	4 1 3 1 2 1 33 33 36 25 84	2 0 2 4 2 0 15 .0% .6%	7 0 4 17 0 3	2 0 2 0 0	1 0 2 0 0 4	0 0 0 2 0	0 2 1 0 0 8	5 27 30 7 5 200 200 Deadball ebounds
05 ROWLEY, Kyle 12 GIUSTI, Jordan 15 LEVESQUE, Beau 33 HODGSON, Matt 33 HODGSON, Matt 34 HODGSON, Matt 35 WALKER III, James Team Totals FG % 1st Half: 9-26 34.6% 27 376 % 1st Half: 9-26 77 % 1st Half: 6-7.0% Officials: Michael Reed, Gregory Nixo	2-9 0-1 1-4 4-8 0-0 1-3 18-50 d half: 9 d half: 2 d half: 16 n, Tommy	0-6 0-0 2-3 0-0 1-2 6-24 -24 37.5 -10 20.0 -17 94.1 Nunez	3-3 0-0 2-2 7-7 0-0 0-0 22-26 % Gan % Gan	2 0 1 1 1 1 13 ne: 1 ne: 2	2 1 2 7 0 1 0 20 8-50 5-24 2-26	4 1 3 1 2 1 33 33 36 25 84	2 0 2 4 2 0 15 .0% .6%	7 0 4 17 0 3	2 0 2 0 0	1 0 2 0 0 4	0 0 0 2 0	0 2 1 0 0 8	5 27 30 7 5 200 200 Deadball ebounds
05 ROWLEY, Kyle 12 GIUSTI, Jordan 15 LEVESQUE, Beau 33 HODGSON, Matt 35 WALKER III, James Team Totals F6 % 1st Half: 9-26 34.6% 27 36 % 1st Half: 4-26 34.6% 27 76 % 1st Half: 4-26 66.7% 27 Officials: Michael 66.7% 27 Officials: Michael Reed, Gregory Nixc Technical fouls: BYU-DAVIES, Brandor Mitchell. Attendance: 3500 3500 350 360	2-9 0-1 1-4 4-8 0-0 1-3 18-50 d half: 9 d half: 2 d half: 16 n, Tommy n. Saint M	0-6 0-0 0-2 2-3 0-0 1-2 6-24 -24 37.5 -10 20.0 -17 94.1 Nunez ary's (CA)	3-3 0-0 2-2 7-7 0-0 0-0 22-26 % Gan % Gan	2 0 1 1 1 1 13 ne: 1 ne: 2	2 1 2 7 0 1 0 20 8-50 5-24 2-26	4 1 3 1 2 1 33 33 36 25 84	2 0 2 4 2 0 15 .0% .6% G,	7 0 4 17 0 3 64	2 0 2 0 0 0 0	1 0 2 0 0 4 10	00020	0 2 1 0 0	5 27 30 7 5 200 200 Deadball ebounds
05 ROWLEY, Kyle 12 GIUSTI, Jordan 13 LEVESQUE, Beau 33 HODGSON, Matt 35 WALKER III, James Team Totals FG % 1st Half: 9-26 34.6% 2r 36 % 1st Half: 4-14 28.6% 2r 76 % 1st Half: 4-14 28.6% 2r 7 FT % 1st Half: 4-14 28.6% 2r 7 FT % 1st Half: 4-14 28.6% 2r 7 Officials: Michael Reed, Gregory Nixo Technical fouls: BYU-DAVIES, Brando Mitchell. Attendance: 3500 Score by periods 1st	2-9 0-1 1-4 4-8 0-0 1-3 1-3 18-50 d half: 9 d half: 2 d half: 2 d half: 16 n, Tommy n. Saint M	0-6 0-0 0-2 2-3 0-0 1-2 6-24 37.5 10 20.0 5-17 94.1 Nunez ary's (CA)	3-3 0-0 2-2 7-7 0-0 0-0 22-26 % Gan % Gan	2 0 1 1 1 1 13 ne: 1 ne: 2	2 1 2 7 0 1 0 20 8-500 5-24 2-26	4 1 3 1 2 1 33 33 36 255 84	2 0 2 4 2 0 15 .0% .6% G,	7 0 4 17 0 3 64	2 0 0 0 0 9	1 0 2 0 0 4 10	0 0 2 0 2 7	0 2 1 0 0 8 8	5 27 30 7 5 200 Deadball ebounds 3
05 ROWLEY, Kyle 12 GIUSTI, Jordan 15 LEVESQUE, Beau 33 HODGSON, Matt 35 WALKER III, James Team Totals F6 % 1st Half: 9-26 34.6% 27 36 % 1st Half: 4-26 34.6% 27 76 % 1st Half: 4-26 66.7% 27 Officials: Michael 66.7% 27 Officials: Michael Reed, Gregory Nixc Technical fouls: BYU-DAVIES, Brandor Mitchell. Attendance: 3500 3500 350 360	2-9 0-1 1-4 4-8 0-0 1-3 18-50 d half: 9 d half: 2 d half: 16 n, Tommy n. Saint M	0-6 0-0 0-2 2-3 0-0 1-2 6-24 37.5 10 20.0 -17 94.1 Nunez ary's (CA)	3-3 0-0 2-2 7-7 0-0 0-0 22-26 % Gan % Gan	2 0 1 1 1 1 13 ne: 1 ne: 2	2 1 2 7 0 1 0 20 8-50 5-24 2-26	4 1 3 1 2 1 33 33 36 255 84	2 0 2 4 2 0 15 .0% .6% G,	7 0 4 17 0 3 64	2 0 0 0 0 9	1 0 2 0 0 4 10	0 0 0 2 0 2	0 2 1 0 0 8 8	5 27 30 7 5 200 200 Deadball ebounds

Last FG - BYU 2nd-02:07, SMC 2nd-02:22. Largest lead - BYU by 7 1st-14:25, SMC by 7 2nd-00:03.

Official Basketball Box Score -- Game Totals -- Final Statistics BYU vs Loyola Marymount 03/02/13 8:00 p.m. at Los Angeles, CA (Gersten Pavilion)

BYU 73 • 21-10,10-6 WCC

Bĭ	0 73 • 21-10,10-6 WC	L	-												
			Total	3-Ptr			ooun								
##	Player		FG-FGA	FG-FGA	FT-FTA	Off	Def	Tot	PF	TP	Α	TO	Blk	Stl	Min
00	DAVIES, Brandon	f	4-6	0-0	3-5	2	6	8	4	11	0	2	0	3	21
02	CUSICK, Craig	g	1-3	1-1	0-0	2	3	5	2	3	1	1	0	0	28
03	HAWS, Tyler	g	4-12	2-4	14-14	1	5	6	1	24	0	3	0	0	32
10	CARLINO, Matt	g	4-6	2-3	1-3	0	3	3	3	11	7	9	0	0	28
13	ZYLSTRA, Brock	g	3-7	1-5	1-2	1	0	1	2	8	1	2	0	0	27
01	DELGADO, Raul		0-1	0-1	0-0	0	0	0	2	0	0	0	0	0	2
05	AMBROSINO, Agustin		1-2	0-1	1-2	0	3	3	1	3	0	0	0	0	8
12	SHARP, Josh		1-2	0-0	2-2	1	3	4	4	4	1	1	0	1	19
20	WINDER, Anson		0-0	0-0	0-0	0	0	0	1	0	0	1	0	0	2
23	CALVERT, Cory		1-4	0-1	2-2	2	0	2	0	4	0	0	0	0	10
33	AUSTIN, Nate		1-1	0-0	1-2	1	1	2	3	3	0	0	0	1	11
44	KAUFUSI, Bronson		1-3	0-0	0-2	3	3	6	1	2	0	0	0	1	12
	Team					1	2	3							
	Totals		21-47	6-16	25-34	14	29	43	24	73	10	19	0	6	200
											Deadball Bebounds 4,1				

Score tied - 9 times. Lead changed - 12 times.

Loyola Marymount 70 • 8-22, 1-15 WCC

			Total	3-Ptr		Reb	oun	ds							
##	Player		FG-FGA	FG-FGA	FT-FTA	Off	Def	Tot	PF	TP	Α	то	Blk	Stl	Min
05	HAMILTON, Ashley	f	5-14	1-3	7-10	2	4	6	2	18	2	4	0	2	39
15	OSBORNE, Alex	f	3-5	0-0	2-2	2	2	4	5	8	0	1	0	2	19
00	WALKER, Taylor	g	1-4	1-3	0-0	0	0	0	5	3	0	0	0	0	12
03	IRELAND, Anthony	g	9-22	4-10	2-3	0	2	2	2	24	5	2	0	0	38
23	FLINT, Chase	g	1-7	0-5	0-0	0	3	3	2	2	5	0	0	4	33
01	ENGLISH, Bruce		0-3	0-1	0-0	0	1	1	0	0	0	1	0	0	12
11	STOVER, Nick		3-3	2-2	0-0	0	0	0	3	8	0	0	0	0	10
21	DREXLER, Adam		1-1	0-0	0-0	0	0	0	1	2	0	0	1	0	9
22	OKONJI, Godwin		0-0	0-0	2-4	4	3	7	5	2	0	0	3	2	15
42	MORNAR, Marin		1-3	1-1	0-0	2	0	2	1	3	0	1	3	0	13
	Team					1	1	2							
	Totals		24-62	9-25	13-19	11	16	27	26	70	12	9	7	10	200
3FG	% 1st Half: 2-11 18.2%	2nd		-31 41.9 -14 50.0 -11 81.8	0% Gan	ne: 2 ne: 9 ne: 1	9-25	36	.7% .0% .4%						Deadball ebounds 3,1

Officials: Tommy Nunez, Tom Spitznagel, Bruce Hicks Technical fouls: BYU-CUSICK, Craig. Loyola Marymount-HAMILTON, Ashley. Attendance: 1911

y periods	1st	2nd	Total		In	Off	2nd	Fast	
	34	39	73	Points	Paint	T/O	Chance 10	Break	В
a Marymount	28	42	70	BYU	18 20	22	13	2	

Official Basketball Box Score -- Game Totals -- Final Statistics Gonzaga vs BYU 02/28/13 9:05 pm at Provo, Utah, Marriott Center

Gonzaga 70 • 28-2, 15-0

Gonzaga 70 • 28-2, 15-	•0													
		Total	3-Ptr		Rel	ooun	ds							
## Player		FG-FGA	FG-FGA	FT-FTA	Off	Def	Tot	PF	ΤP	Α	то	Blk	Stl	Min
04 PANGOS, Kevin	*	2-13	1-12	2-2	1	2	3	3	7	1	0	0	1	35
05 BELL JR., Gary	*	5-10	4-8	1-2	1	1	2	3	15	2	1	0	0	33
13 OLYNYK, Kelly	*	7-10	0-1	5-9	1	2	3	3	19	2	2	2	0	35
20 HARRIS, Elias	*	3-6	0-1	5-8	1	8	9	2	11	4	2	0	1	26
30 HART, Mike	*	0-1	0-1	0-1	2	6	8	2	0	0	2	0	2	28
03 DRANGINIS, Kyle		1-1	1-1	0-2	0	0	0	0	3	0	0	0	0	4
10 EDI, Guy Landry		0-0	0-0	0-0	0	0	0	0	0	0	0	0	0	1
11 STOCKTON, David		1-5	0-3	2-3	0	4	4	2	4	4	0	0	1	16
24 KARNOWSKI, Przemel	k	0-1	0-0	0-2	0	0	0	0	0	0	0	0	0	3
35 DOWER, Sam		3-3	0-0	2-2	1	1	2	3	8	1	0	0	0	11
43 BARHAM, Drew		0-3	0-3	3-3	0	4	4	0	3	1	0	0	0	8
Team					3	1	4							
Totals		22-53	6-30	20-34	10	29	39	18	70	15	7	2	5	200
FG % 1st Half: 10-27 37.0% 3FG % 1st Half: 3-16 18.8% FT % 1st Half: 12-18 66.7% BYU 65 • 20-10,9-6	2nc	d half: 12 d half: 3- d half: 8-	-14 21.4	W Gan	ne: 2 ne: ne: 2	6-30	20	.5% .0% .8%						Deadball ebounds 8
		Total	3-Ptr		Rel	ooun	ds							
## Player		FG-FGA	FG-FGA	FT-FTA	Off	Def	Tot	PF	TP	А	то	Blk	Stil	Min
00 DAVIES, Brandon	*	4-11	0-0	4-4	2	9	11	4	12	3	2	0	0	29
02 CUSICK, Craig	*	2-6	2-4	4-6	0	4	4	2	10	3	1	Ő	Ő	30
03 HAWS, Tyler	*	8-18	0-0	3-5	1	5	6	1	19	0	Ō	ŏ	ŏ	37
10 CARLINO, Matt	*	3-11	1-3	0-0	1	3	4	1	7	2	2	Ő	1	23
13 ZYLSTRA, Brock	*	3-8	3-5	1-2	2	3	5	1	10	2	2	Õ	0	34
01 DELGADO, Raul		0-1	0-1	0-0	0	2	2	2	0	0	0	0	0	3
05 AMBROSINO, Agustin		0-1	0-1	0-0	0	0	0	1	0	0	0	0	0	3
12 SHARP, Josh		0-0	0-0	0-0	0	0	0	0	0	0	0	0	0	1
20 WINDER, Anson		1-3	0-2	0-0	1	0	1	1	2	2	0	Ō	ō	7
23 CALVERT, Cory		0-1	0-0	0-0	0	0	0	0	0	0	1	0	1	3
33 AUSTIN, Nate		1-2	0-1	0-1	3	0	3	5	2	0	0	0	1	18
42 HARWARD, Ian		0-0	0-0	0-0	1	0	1	0	0	0	0	0	0	2
44 KAUFUSI, Bronson		1-1	0-0	1-4	2	0	2	5	3	1	0	0	1	10
Team					3	1	4							
Totals		23-63	6-17	13-22	16	27	43	23	65	13	8	0	4	200
FG % 1st Half: 12-34 35.3% 3FG % 1st Half: 2-9 22.2% FT % 1st Half: 5-11 45.5% Officials: Michael Greenstein, Mi Technical fouls: Gonzaga-None.	2nd 2nd chael	d half: 8 Irving, Ke	-8 50.0 -11 72.7	0% Gan	ne: 2 ne: ne: 1	6-17	35	.5% .3% .1%						Deadball ebounds 4
Attendance: 19731														
Score by periods	1st	2nd Te	otal					In	о	ff	2nd	Fa	st	
Gonzaga	35		70			Point		Paint	Τ/	0 0	Chance	e Bre	eak	Bench
BYU	31		55			GON BYU		30 22	1		16 19		4 2	18 7
Last FG - GON 2nd-00:43, BYU 2nd Largest lead - GON by 11 2nd-10:5	-02:49					510		S	core t	ied -	1 time d - 0	e	-	,

Official Basketball Box Score -- Game Totals -- Final Statistics San Diego vs BYU 03/08/13 8:30 pm at Orleans Arena (Las Vegas, NV)

San Diego 72 • 16-17

Sa	n Diego 72 • 16-17														
			Total	3-Ptr		Rel	ooun	ds							
##	Player		FG-FGA	FG-FGA	FT-FTA	Off	Def	Tot	PF	TP	Α	то	Blk	Stl	Min
05	MANRESA, Chris	f	1-4	0-0	1-4	0	10	10	3	3	2	2	1	0	31
32	RANCIFER, Ken	f	5-9	3-5	2-4	1	2	3	2	15	3	1	0	1	32
40	KRAMER, Dennis	f	0-1	0-0	0-0	0	0	0	2	0	0	0	0	0	7
00	ANDERSON, Chris	g	5-11	2-4	4-4	0	3	3	0	16	6	2	1	2	33
01	DEE, Johnny	g	7-17	3-10	8-11	0	2	2	0	25	1	3	0	2	33
02	DAVIS, Mike		2-3	0-1	2-2	1	1	2	3	6	0	0	0	1	14
20	MILES, Cameron		0-2	0-1	0-0	0	1	1	0	0	2	1	0	1	7
25	FAJEMISIN, Simi		0-1	0-0	0-0	0	3	3	4	0	0	1	0	0	17
31	SINIS, John		0-1	0-0	0-1	1	1	2	1	0	0	1	0	0	7
33	KOK, Jito		3-4	0-0	1-2	4	1	5	3	7	0	1	2	0	19
	Team					1	3	4							
	Totals		23-53	8-21	18-28	8	27	35	18	72	14	12	4	7	200
3FG	6 % 1st Half: 4-14 28.6%	2nc	i half: 10 i half: 4 i half: 13	-7 57.1	% Gan	ne: 2 ne: ne: 1	8-21	38	.4% .1% .3%						Deadball ebounds 3
BY	BYU 69 • 21-11														
			Total	3-Ptr			ooun								
##	Player		FG-FGA	FG-FGA	FT-FTA	Off	Def	Tot	PF	TP	A	TO	Blk	Stl	Min

##	Player		FG-FGA	FG-FGA	FT-FTA	Off	Def	Tot	PF	TP	A	то	Blk	StI	Min
00	DAVIES, Brandon	f	7-15	1-1	5-9	0	9	9	2	20	8	3	0	0	38
33	AUSTIN, Nate	f	2-6	0-1	2-2	3	1	4	5	6	0	1	0	0	21
03	HAWS, Tyler	g	7-13	1-2	5-6	0	1	1	2	20	0	2	0	2	29
10	CARLINO, Matt	g	5-11	2-5	1-2	1	6	7	0	13	2	4	0	1	34
13	ZYLSTRA, Brock	g	2-5	0-2	0-0	0	4	4	5	4	1	1	0	0	28
01	DELGADO, Raul		0-0	0-0	0-0	0	0	0	0	0	0	0	0	0	1
02	CUSICK, Craig		2-3	0-0	0-0	0	1	1	3	4	1	0	0	1	19
05	AMBROSINO, Agustin		0-0	0-0	0-0	0	2	2	0	0	0	0	0	0	8
12	SHARP, Josh		1-1	0-0	0-0	1	0	1	2	2	0	0	0	0	6
20	WINDER, Anson		0-2	0-0	0-0	0	1	1	0	0	0	0	0	0	4
23	CALVERT, Cory		0-1	0-0	0-0	0	1	1	0	0	0	1	0	0	5
44	KAUFUSI, Bronson		0-1	0-0	0-0	0	1	1	2	0	0	1	0	0	7
	Team					4	2	6							
	Totals		26-58	4-11	13-19	9	29	38	21	69	12	13	0	4	200
3FG	6 % 1st Half: 11-31 35.5% 6 % 1st Half: 1-6 16.7% 7 % 1st Half: 5-8 62.5%	2nd		-27 55.6 -5 60.0 11 72.7	% Gan	ne: 2 ne: 1	4-11	36	.8% .4% .4%						Deadball ebounds 2

Officials: Tony Padilla, Richard Batsell, James Giron Technical fouls: San Diego-None. BYU-None.

Attendance: 7896			
Score by periods	1st	2nd	Tota
San Diego	35	37	72
BYU	28	41	69

Points USD BYU	In Paint 28 32	Off T/O 15 8	2nd Chance 7 8	Fast Break 6 0	Bench 13 6
			- 7 times ged - 9 ti		

Last FG - USD 2nd-02:12, BYU 2nd-00:08. Largest lead - USD by 11 1st-04:18, BYU by 2 1st-19:47.

Official Basketball Box Score -- Game Totals -- Final Statistics Washington vs BYU 03/19/13 7:40 pm at Provo, Utah, Marriott Center

Washington 79 • 18-16, 9-9															
	-		Total	3-Ptr			ound								
##	Player		FG-FGA	FG-FGA	FT-FTA	Off	Def '		PF	TP			Blk		Min
00	Gaddy, Abdul	*	4-11	1-6	0-0	1	1	2	2	9	9	2	0	2	30
05	N'Diaye, Aziz	*	4-8	0-0	2-2	0	3	3	3	10	1	0	2	2	19
15	Suggs, Scott	*	1-9	1-4	2-2	1	4	5	3	5	0	2	0	2	29
23	Wilcox, C.J.	*	7-18	4-8	2-2	0	1	1	2	20	0	0	2	0	36
40	Kemp, Jr., Shawn	*	7-9	0-0	1-2	3		11	2	15	0	0	1	0	32
12			4-9	2-4	2-3	0	3	3	4	12	4	4		1	28
30	Simmons, Desmond		1-3	0-0	4-4	0	2	2	1	6	4	2	0	1	22
33			0-0	0-0	2-2	1	0	1	1	2	0	0	0	0	4
	Team		20.67	0.00	45.47	3	3	6	10	70	10	10	-	_	200
	Totals		28-67	8-22	15-17	9	25	34	18	79	18	10	5	8	200
FG % 1st Half: 1-232 37.5% 2nd half: 16-35 45.7% Game: 28-67 41.8% Deadball SFG % 1st Half: 6-10 60.0% 2nd half: 2-12 16.7% Game: 8-22 36.4% Rebounds SF % 1st Half: 5-6 83.3% 2nd half: 10-11 90.9% Game: 15-17 88.2% 1															
Total 3-Ptr Rebounds															
##	Player		FG-FGA	FG-FGA	FT-FTA	Off	Def -	Tot	PF	TP	А	то	Blk	Stl	Min
00	DAVIES, Brandon	*	8-16	1-1	5-7	2	7	9	3	22	0	1	2	0	34
03	HAWS, Tyler	*	15-24	1-3	6-6	3	3	6	2	37	3	2	0	1	38
10	CARLINO, Matt	*	5-11	4-8	6-6	1	6	7	2	20	9	5	0	2	28
13		*	1-4	0-2	2-2	0	4	4	2	4	3	1	0	2	32
33	AUSTIN, Nate	*	1-1	0-0	0-0	0	5	5	4	2	2	0	3	2	33
02			0-2	0-1	0-0	0	1	1	1	0	1	1	0	0	10
05	AMBROSINO, Agustin		0-2	0-2	0-0	1	0	1	1	0	0	0	0	0	6
20	WINDER, Anson		0-0	0-0	0-0	0	0	0	0	0	0	1	0	0	3
23	CALVERT, Cory		1-6	1-5	2-2	0	4	4	1	5	3	1	0	1	15
44	KAUFUSI, Bronson		0-0	0-0	0-0	0	0	0	1	0	0	0	0	0	1
	Team		31-66	7-22	21-23	5 12	1 31	6 43	17	90	21	12	5		200
3FC FT	Totals 5 % 1st Half: 10-30 33.3% 5 % 1st Half: 2-12 16.7% 6 % 1st Half: 11-12 91.7% Fisher Bick Batcoll Jim Giron	2nc 2nc	i half: 21 i half: 5- i half: 10	-36 58.3 -10 50.0 -11 90.9	' I% Gan I% Gan	ne: 3 ne: 3 ne: 3	1-66 7-22	47 31	.0% .8%	90	21	12	5		200 Deadball ebounds 0
Officials: Rick Batsell, Jim Giron, Wilson Holland Technical Fousi: Washington-None. BYU-None. Attendance: 7511 NIT First Round															
		1st 35		otal 79			Point:	s	In Paint	01 T/		2nd hanc	Fa e Bri	ast Pak	Bench
BYL	. J.:.	33		9			WASH		30	í:	1	9		2	20
DIC	1	55	57				BYU		32	1	3	7	1	.2	5
	FG - WASH 2nd-01:55, BYU 2nd est lead - WASH by 3 1st-15:59,			11:07.						core ti ad ch			es. times		

2012-13 BOX SCORES

2012-13 SEASON STATISTICS BYU Combined Team Statistics (as of Mar 19, 2013) All games

RECORD:	OVERALL	HOME	AWAY	NEUTRAL
ALL GAMES	22-11	14-3	6-5	2-3
CONFERENCE	10-6	5-3	5-3	0-0
NON-CONFERENCE	12-5	9-0	1-2	2-3

					Total		3-Poir	nt	F-Thro	w		Rebou	inds									
##	Player	gp-gs	min	avg	fg-fga	fg%	3fg-fga	3fg%	ft-fta	ft%	off	def	tot	avg	pf	dq	а	to	blk	stl	pts	avg
03	HAWS, Tyler	33-33	1121	34.0	248-517	.480	40-104	.385	170-195	.872	46	108	154	4.7	50	0	65	64	3	44	706	21.4
00	DAVIES, Brandon	33-33	960	29.1	212-399	.531	5-14	.357	157-232	.677	63	196	259	7.8	99	2	81	87	34	45	586	17.8
10	CARLINO, Matt	33-29	926	28.1	137-330	.415	42-132	.318	47-65	.723	21	89	110	3.3	53	0	148	90	2	61	363	11.0
13	ZYLSTRA, Brock	33-30	828	25.1	83-197	.421	37-109	.339	31-43	.721	18	108	126	3.8	71	2	65	37	4	32	234	7.1
12	SHARP, Josh	32-22	592	18.5	55-97	.567	2-6	.333	28-39	.718	60	64	124	3.9	68	0	21	21	7	13	140	4.4
02	CUSICK, Craig	33-12	655	19.8	45-116	.388	29-71	.408	18-27	.667	9	70	79	2.4	54	1	70	29	0	28	137	4.2
33	AUSTIN, Nate	33-4	543	16.5	45-99	.455	3-15	.200	21-37	.568	63	76	139	4.2	83	5	17	19	20	19	114	3.5
20	WINDER, Anson	29-1	245	8.4	19-50	.380	5-20	.250	20-31	.645	8	23	31	1.1	27	0	16	8	2	13	63	2.2
23	CALVERT, Cory	25-0	182	7.3	18-54	.333	5-23	.217	10-12	.833	4	17	21	0.8	16	0	15	14	0	5	51	2.0
01	DELGADO, Raul	25-0	170	6.8	18-52	.346	8-31	.258	4-5	.800	6	18	24	1.0	28	0	12	8	3	9	48	1.9
05	AMBROSINO, Agustin	30-1	186	6.2	20-52	.385	11-34	.324	4-8	.500	10	31	41	1.4	23	0	8	12	2	3	55	1.8
44	KAUFUSI, Bronson	17-0	104	6.1	8-13	.615	0-0	.000	3-11	.273	13	15	28	1.6	19	1	2	3	3	5	19	1.1
42	HARWARD, lan	21-0	88	4.2	8-24	.333	0-0	.000	6-9	.667	11	10	21	1.0	29	1	1	9	2	3	22	1.0
	Team										58	54	112					2				
	Total	33	6600		916-2000	.458	187-559	.335	519-714	.727	390	879	1269	38.5	620	12	521	403	82	280	2538	76.9
	Opponents	33	6600		798-1887	.423	224-676	.331	473-699	.677	332	822	1154	35.0	612	15	461	466	115	212	2293	69.5

TEAM STATISTICS	BYU	OPP		Date	Opponent		Score	Att.
SCORING	2538	2293	_	11/09/12	TENNESSEE STATE	W	81-66	16283
Points per game	76.9	69.5		11/13/12	GEORGIA STATE	W	80-62	13181
Scoring margin	+7.4	-		11/16/12	vs Florida State	L	70-88	6433
FIELD GOALS-ATT	916-2000	798-1887		11/17/12	vs Notre Dame	L	68-78	5502
Field goal pct	.458	.423		11/21/12	UTSA	W	81-62	16475
3 POINT FG-ATT	187-559	224-676		11/24/12	CAL STATE NORTHRIDGE	W	87-75	20900
3-point FG pct	.335	.331		11/28/12	vs Montana	W	85-60	12378
3-pt FG made per game	5.7	6.8		12/01/12	at Iowa State	L	62-83	13739
FREE THROWS-ATT	519-714	473-699		12/08/12	UTAH	W	61-58	16109
Free throw pct	.727	.677		12/15/12	at Weber State	W	78-68	8695
F-Throws made per game	15.7	14.3		12/18/12	EASTERN NEW MEXICO	W	95-62	15820
REBOUNDS	1269	1154		12/21/12	at Baylor	L	64-79	7239
Rebounds per game	38.5	35.0		12/27/12	NORTHERN ARIZONA	W	84-54	17342
Rebounding margin	+3.5	-		12/29/12	vs Virginia Tech	W	97-71	15684
ASSISTS	521	461	*	01/03/13	LOYOLA MARYMOUNT	W	92-51	18160
Assists per game	15.8	14.0	*	01/05/13	at San Francisco Dons	W	80-76	2123
TURNOVERS	403	466	*	01/10/13	PEPPERDINE	W	76-51	14888
Turnovers per game	12.2	14.1	*	01/12/13	at Santa Clara	W	82-64	2853
Turnover margin	+1.9	-	*	01/16/13	SAINT MARY'S	L	69-70	14857
Assist/turnover ratio	1.3	1.0	*	01/19/13	SAN DIEGO	W	74-57	17281
STEALS	280	212	*	01/24/13	at GONZAGA BULLDOGS	L	63-83	6000
Steals per game	8.5	6.4	*	01/26/13	at Portland	W	85-67	3078
BLOCKS	82	115	*	01/31/13	at Pepperdine	W	63-61	1824
Blocks per game	2.5	3.5	*	02/02/13	SANTA CLARA	W	96-79	17228
ATTENDANCE	274821	102151	*	02/07/13	at San Diego	L	68-74	3296
Home games-Avg/Game	17-16166	11-4933	*	02/09/13	SAN FRANCISCO	L	87-99	15477
Neutral site-Avg/Game	-	5-9579	*	02/16/13	PORTLAND	W	86-72	17009
				02/19/13	UTAH STATE	W	70-68	16569
	2nd Totals		*	2/21/13	at Saint Mary's (CA)	L	57-64	3500
	1303 2538		*	02/28/13	GONZAGA	L	65-70	19731
Opponents 1094	1199 2293		*	03/02/13	at Loyola Marymount	W	73-70	1911
				03/08/13	vs San Diego	L	69-72	7896
				03/19/13	WASHINGTON	W	90-79	7511

* - Conference game

2012-13 SEASON STATISTICS BYU Combined Team Statistics (as of Mar 02, 2013) Conference games

RECORD:	OVERALL	HOME	AWAY	NEUTRAL
ALL GAMES	10-6	5-3	5-3	0-0
CONFERENCE	10-6	5-3	5-3	0-0
NON-CONFERENCE	0-0	0-0	0-0	0-0

					Total		3-Poir	nt	F-Thro	w		Rebou	inds									
##	Player	gp-gs	min	avg	fg-fga	fg%	3fg-fga	3fg%	ft-fta	ft%	off	def	tot	avg	pf	dq	а	to	blk	stl	pts	avg
03	HAWS, Tyler	16-16	562	35.1	117-247	.474	15-41	.366	80-98	.816	18	55	73	4.6	24	0	24	26	0	18	329	20.6
00	DAVIES, Brandon	16-16	470	29.4	94-186	.505	0-4	.000	65-102	.637	31	95	126	7.9	52	2	35	41	10	21	253	15.8
10	CARLINO, Matt	16-16	505	31.6	82-188	.436	26-71	.366	30-43	.698	8	44	52	3.3	27	0	77	48	2	37	220	13.8
13	ZYLSTRA, Brock	16-16	430	26.9	44-100	.440	20-56	.357	18-25	.720	9	56	65	4.1	33	1	32	21	2	15	126	7.9
02	CUSICK, Craig	16-4	280	17.5	22-43	.512	16-24	.667	9-14	.643	3	28	31	1.9	26	1	30	6	0	8	69	4.3
12	SHARP, Josh	16-11	286	17.9	26-43	.605	2-3	.667	14-19	.737	33	27	60	3.8	32	0	15	9	0	8	68	4.3
20	WINDER, Anson	16-1	160	10.0	17-35	.486	5-14	.357	12-17	.706	6	12	18	1.1	21	0	10	4	1	11	51	3.2
33	AUSTIN, Nate	16-0	281	17.6	20-39	.513	1-8	.125	7-15	.467	29	39	68	4.3	41	2	8	9	10	9	48	3.0
44	KAUFUSI, Bronson	14-0	81	5.8	7-11	.636	0-0	.000	3-11	.273	12	12	24	1.7	13	1	2	2	1	5	17	1.2
05	AMBROSINO, Agustin	14-0	51	3.6	5-13	.385	3-7	.429	3-4	.750	3	11	14	1.0	9	0	1	4	0	1	16	1.1
01	DELGADO, Raul	11-0	39	3.5	3-14	.214	2-12	.167	2-2	1.000	1	3	4	0.4	9	0	1	3	1	1	10	0.9
23	CALVERT, Cory	10-0	44	4.4	3-13	.231	0-5	.000	3-3	1.000	2	2	4	0.4	3	0	3	4	0	1	9	0.9
42	HARWARD, lan	7-0	11	1.6	0-2	.000	0-0	.000	0-0	.000	1	0	1	0.1	6	0	0	0	0	1	0	0.0
	Team										23	22	45					1				
	Total	16	3200		440-934	.471	90-245	.367	246-353	.697	179	406	585	36.6	296	7	238	178	27	136	1216	76.0
	Opponents	16	3200		385-895	.430	122-345	.354	216-327	.661	157	386	543	33.9	293	8	230	215	54	97	1108	69.2

SCORING 1216 1108 * 01/03/13 LOYOLA MARYMOUNT W 92-51 18160 Points per game 76.0 69.2 * 01/05/13 at San Francisco Dons W 80-76 2123 Scoring margin +6.8 - * 01/10/13 PEPPERDINE W 76-51 14888 FIELD GOALS-ATT 440-934 385-895 * 01/12/13 at Santa Clara W 82-64 2853 Field goal pct .471 .430 * 01/16/13 SAINT MARY'S L 69-70 14857 3 POINT FG-ATT 90-245 122-345 * 01/19/13 SAN DIEGO W 74-57 17281 3-point FG pct .367 .354 * 01/24/13 at GONZAGA BULLDOGS L 63-83 6000 3-pt FG made per game 5.6 7.6 * 01/26/13 at Portland W 85-67 3078	TEAM STATISTICS	BYU	OPP	_	Date	Opponent		Score	Att.
Scoring margin +6.8 - * 01/10/13 PEPPERDINE w 76-51 14888 FIELD GOALS-ATT 440-934 385-895 * 01/12/13 at Santa Clara w 82-64 2853 Field goal pct .471 .430 * 01/16/13 SAINT MARY'S L 69-70 14857 3 POINT FG-ATT 90-245 122-345 * 01/19/13 SAN DIEGO w 74-57 17281 3-point FG pct .367 .354 * 01/24/13 at GONZAGA BULLDOGS L 63-83 6000 3-pt FG made per game 5.6 7.6 * 01/26/13 at Portland w 85-67 3078	SCORING	1216	1108	*	01/03/13	LOYOLA MARYMOUNT	W	92-51	18160
Scoring margin +6.8 - * 01/10/13 PEPPERDINE w 76-51 14888 FIELD GOALS-ATT 440-934 385-895 * 01/12/13 at Santa Clara w 82-64 2853 Field goal pct .471 .430 * 01/16/13 SAINT MARY'S L 69-70 14857 3 POINT FG-ATT 90-245 122-345 * 01/19/13 SAN DIEGO w 74-57 17281 3-point FG pct .367 .354 * 01/24/13 at GONZAGA BULLDOGS L 63-83 6000 3-pt FG made per game 5.6 7.6 * 01/26/13 at Portland w 85-67 3078	Points per game	76.0	69.2	*	01/05/13	at San Francisco Dons	W	80-76	2123
Field goal pct .471 .430 * 01/16/13 SAINT MARY'S L 69-70 14857 3 POINT FG-ATT 90-245 122-345 * 01/19/13 SAN DIEGO w 74-57 17281 3-point FG pct .367 .354 * 01/24/13 at GONZAGA BULLDOGS L 63-83 6000 3-pt FG made per game 5.6 7.6 * 01/26/13 at Portland w 85-67 3078	Scoring margin	+6.8	-	*	01/10/13		W		14888
3 POINT FG-ATT 90-245 122-345 * 01/19/13 SAN DIEGO w 74-57 17281 3-point FG pct .367 .354 * 01/24/13 at GONZAGA BULLDOGS L 63-83 6000 3-pt FG made per game 5.6 7.6 * 01/26/13 at Portland w 85-67 3078	FIELD GOALS-ATT	440-934	385-895	*	01/12/13	at Santa Clara	W	82-64	2853
3-point FG pct .367 .354 * 01/24/13 at GONZAGA BULLDOGS L 63-83 6000 3-pt FG made per game 5.6 7.6 * 01/26/13 at Portland w 85-67 3078	Field goal pct	.471	.430	*	01/16/13	SAINT MARY'S	L	69-70	14857
3-pt FG made per game 5.6 7.6 * 01/26/13 at Portland w 85-67 3078	3 POINT FG-ATT	90-245	122-345	*	01/19/13	SAN DIEGO	W	74-57	17281
	3-point FG pct	.367	.354	*	01/24/13	at GONZAGA BULLDOGS	L	63-83	6000
	3-pt FG made per game	5.6	7.6	*	01/26/13	at Portland	W	85-67	3078
	FREE THROWS-ATT	246-353	216-327	*	01/31/13	at Pepperdine	W	63-61	1824
Free throw pct .697 .661 + 02/02/13 SANTA CLARA w 96-79 17228	Free throw pct	.697	.661	*	02/02/13	SANTA CLARA	W	96-79	17228
F-Throws made per game 15.4 13.5 * 02/07/13 at San Diego L 68-74 3296	F-Throws made per game	15.4	13.5	*	02/07/13	at San Diego	L	68-74	3296
REBOUNDS 585 543 + 02/09/13 SAN FRANCISCO L 87-99 15477		585	543	*	02/09/13	SAN FRANCISCO	L	87-99	15477
Rebounds per game 36.6 33.9 + 02/16/13 PORTLAND w 86-72 17009	Rebounds per game	36.6	33.9	*	02/16/13	PORTLAND	W	86-72	17009
Rebounding margin +2.6 - * 2/21/13 at Saint Mary's (CA) L 57-64 3500	Rebounding margin	+2.6	-	*	2/21/13	at Saint Mary's (CA)	L	57-64	3500
ASSISTS 238 230 + 02/28/13 GONZAGA L 65-70 19731	ASSISTS			*	02/28/13	GONZAGA	L	65-70	19731
Assists per game 14.9 14.4 * 03/02/13 at Loyola Marymount w 73-70 1911	Assists per game			*	03/02/13	at Loyola Marymount	W	73-70	1911
TURNOVERS 178 215	TURNOVERS					, ,			
Turnovers per game 11.1 13.4 * - Conference game	Turnovers per game	11.1	13.4	*	- Conference	game			
Turnover margin +2.3 -	Turnover margin	+2.3	-			-			
Assist/turnover ratio 1.3 1.1	Assist/turnover ratio								
STEALS 136 97	STEALS	136	97						
Steals per game 8.5 6.1	Steals per game								
BLOCKS 27 54	BLOCKS	27							

Blocks per game

Score by Periods

BYU

Opponents

Home games-Avg/Game

Neutral site-Avg/Game

ATTENDANČE

1.7

-

134631

8-16829

1216

1108

1st 2nd Totals

574 642

532 576

3.4

0-0

24585

8-3073



