

Kyle Chilton, BYU Athletic Communications | O: (801) 422-4909 | C: (801) 372-2080 | kyle_chilton@byu.edu | facebook.com/byubasketball, @byubasketball

	B	/U 2012-13 9	CHEDUL	E
024	Wed	Cougar Tipoff (Ex)		84-70
026	Fri	SE Okla. State (Ex)	BYUtv	W, 103-57
N3	Sat	Findlay (Ex)	BYUtv	W, 90-61
N9	Fri	Tennessee State#	BYUtv	W, 81-66
N13	Tue	Georgia State#	BYUtv	W, 80-62
N16	Fri	vs. Florida State#	truTV	L, 70-88
N17	Sat	vs. Notre Dame#	truTV	L, 68-78
N21	Wed	UT-San Antonio	BYUtv	W, 81-62
N24	Sat	Cal State Northridge	BYUtv	W, 87-75
N28	Wed	vs. Montana^	BYUtv	W, 85-60
D1	Sat	at Iowa State	Cyclones.tv	L, 62-83
D8	Sat	Utah	BYUtv	W, 61-58
D15	Sat	at Weber State	BYUtv	W, 78-68
D18	Tue	Eastern New Mexico	BYUtv	W, 95-62
D21	Fri	at Baylor	ESPN2	L, 64-79
D27	Thu	Northern Arizona	BYUtv	W, 84-54
D29	Sat	vs. Virginia Tech^	ESPNU	W, 97-71
J3	Thu	Loyola Marymount*	BYUtv	W, 92-51
J5	Sat	at San Francisco*	BYUtv	W, 80-76
J10	Thu	Pepperdine*	BYUtv	W, 76-51
J12	Sat	at Santa Clara*	TWC/Root	W, 82-64
J16	Wed	Saint Mary's*	ESPNU	L, 69-70
J19	Sat	San Diego*	BYUtv	W, 74-57
J24	Thu	at Gonzaga*	ESPN2	L, 63-83
J26	Sat	at Portland*	ESPNU	W, 85-67
J31	Thu	at Pepperdine*	TWC/Root	W, 63-61
F2	Sat	Santa Clara*	BYUtv	W, 96-79
F7	Thu	at San Diego*	BYUtv	L, 68-74
F9	Sat	San Francisco*	BYUtv	L, 87-99
F16	Sat	Portland*	BYUtv	7 p.m.
F19	Tue	Utah State	BYUtv	7 p.m.
F21	Thu	at Saint Mary's*	ESPN2	8 p.m.
F28	Thu	Gonzaga*	ESPN2	9 p.m.
M2	Sat	at Loyola Marymount	ESPNU	8 p.m.
M6-1	1 WCC	Championships	ESPNU/ESPN2/E	SPN

All times local to site

Acura Coaches vs. Cancer Classic

^ at EnergySolutions Arena

* West Coast Conference game



PORTLAND (10-17, 3-9 WCC)

Head Coach.....Eric Reveno
Alma Mater....Stanford, 1989
Division I Career Record ...95-122 (7th)
Record at PortlandSame

GAME INFORMATION

SERIES INFORMATION



BYU (18-8, 8-4 WCC) COUGARS

Head Coach.....Dave Rose
Alma Mater.....Houston, 1983
Division I Career Record . . 203-62 (8th)
Record at BYU....Same

BYU STORYLINES

- BYU fell to 18-8 overall and 8-4 in WCC play with a 99-87 loss to San Francisco on Saturday. Brock Zylstra scored a season-high 18 points to lead BYU while Tyler Haws added 16 points and 4 assists, Brandon Davies had 13 points and 9 rebounds and Craig Cusick and Matt Carlino had 12 and 10 points, respectively.
- Tyler Haws has scored 20-plus points in 17 games and Matt Carlino has scored in double figures in 11 of 12 conference games. Brandon Davies has 8 double-doubles this season.
- BYU is 8-0 all-time against Portland, including 5-0 under Dave Rose. The Cougars won at Portland 85-67 behind 24 points, 6 assists and 4 steals from Matt Carlino, 20 points and 11 rebounds from Brandon Davies and 19 points and 3 assists from Tyler Haws.

#10 | Matt Carlino GP/GS I



Guard 26/2 Last 0
6-2 | 175 | So. Notes
Scottsdale, Ariz. 11 tim
Bloomington South HS Week



#13 | Brock Zylstra Guard 6-6 | 210 | Sr. La Verne, Calif. Bonita HS



#3 | Tyler Haws Guard 6-5 | 200 | So. Alpine, Utah Lone Peak HS



#12 | Josh Sharp Forward 6-7 | 185 | So. Highland, Utah Lone Peak HS



#0 | Brandon Davies Forward 6-9 | 235 | Sr. Provo, Utah

Provo HS

GP/GS	MPG	Pts	Reb	Ast	Stl	FG%	3PT%	FT%
26/22	27.5	11.2	3.2	4.4	2.1	.418	.304	.735

Last Game: Had 10 points and 3 assists vs. San Francisco

Notes: Has scored in double figures in 10 of 12 league games ... has totaled 3-plus steals 11 times this season, including 8 times in the last 12 games ... Feb. 4 WCC Player of the Week

GP/GS	MPG	Pts	Reb	Ast	Stl	FG%	3PT%	FT%
26/23	24.5	7.0	4.0	22	1.0	411	337	750

Last Game: Scored a season-high 18 points and added 3 rebounds against San Francisco **Notes:** Has collected 2-plus steals 9 times this season, including a season-high 4 against Florida State and 3 against NAU and Pepperdine

GP/GS	MPG	Pts	Reb	Ast	Stl	FG%	3PT%	FT%
26/26	33.8	20.7	4.6	2.2	1.3	.473	.386	.868

Last Game: Scored 16 points and had 4 rebounds and 4 assists against San Francisco **Notes:** Has scored 20-plus points 17 times and has led the team in scoring 13 times ... two-time WCC Player of the Week (Dec. 31, Jan. 14)

ı	GP/GS	MPG	Pts	Reb	Ast	Stl	FG%	3PT%	FT%
	26/22	20.8	5.1	4.5	0.7	0.4	.576	.333	.686

Last Game: Totaled 6 points, 6 boards, 1 assist and 1 steal against San Francisco **Notes:** Has scored in double figures 4 times this season and has posted 5 or more rebounds 12 times

GP/GS	MPG	Pts	Reb	Ast	Blk	FG%	3PT%	FT%
26/26	28.7	17.8	7.9	2.3	1.1	.531	.273	.656

Last Game: Had 13 points, 9 rebounds, 3 assists and 1 steal against San Francisco **Notes:** Is averaging at least one of everything (points, rebounds, assists, blocks, steals) and has 8 double-doubles this season ... Dec. 17 WCC Player of the Week

0	OFF THE BENCH									
No.	Name	Pos.	Ht.	Wt.	Yr.	Pts.	Reb.	Hometown (Previous School)	Notes	
1	Raul Delgado	G	6-2	195	Jr.	2.4	1.1	Chihuahua, Mexico (Western Neb. CC)	Did not play against San Francisco	
2	Craig Cusick	G	6-2	185	Sr.	4.0	2.3	Orem, Utah (Utah)	Had season highs of 12 points, 4 steals and 3 made threes against San Francisco	
5	Agustin Ambrosino	F	6-8	225	Jr.	2.2	1.5	Cordoba, Argentina (Salt Lake CC)	Played 1 minute against San Francisco	
20	Anson Winder	G	6-3	195	So.	2.5	1.1	Las Vegas, Nev. (Bishop Gorman HS)	Had 2 points in 6 minutes against San Francisco	
23	Cory Calvert	G	6-3	185	Fr.	2.2	8.0	Parker, Colo. (Chaparral HS)	Scored 3 points and had 1 assist against San Francisco	
30	Cooper Ainge	G	6-0	175	Fr.	_	_	Wellesley, Mass. (Wellesley HS)	Is redshirting in 2012-13	
33	Nate Austin	F	6-11	230	So.	3.6	4.5	Alpine, Utah (Lone Peak HS)	Had 2 points and 1 rebound against San Francisco	
42	lan Harward	С	6-11	215	Fr.	1.1	1.0	Orem, Utah (Orem HS)	Did not play against San Francisco	
44	Bronson Kaufusi	F	6-7	260	Fr.	1.0	1.3	Provo, Utah (Timpview HS)	Scored a career-high 5 points against San Francisco	

PORTLAND

Overall Series Record: BYU leads 8-0 BYU Record in Provo: 4-0 BYU Record in Portland: 4-0 BYU Record at Neutral Sites: N/A BYU Record Under Dave Rose: 6-0

Series vs. Portland

12-14-57	Portland	63-54	W
12-3-58	at Portland	77-72	W
11-22-06	Portland	79-50	W
12-1-07	at Portland	78-54	W
12-13-08	Portland	91-76	W
2-4-12	at Portland	79-60	W
2-25-12	Portland	76-66	W
1-26-13	at Portland	85-67	W

Portland's projected starting lineup

No.	Name	Ht.	Pos.	Ppg	Rpg
15	Derrick Rodgers	6-1	G	6.0	2.6
1	Bryce Pressley	6-4	G	3.3	2.5
00	Kevin Bailey	6-5	G	11.3	2.3
32	Ryan Nicholas	6-7	F	13.3	9.1
12	Thomas van der Mars	6-11	С	7.4	5.4

Portland's last game

W, 78-76 at San Francisco, 2/14/13

BYU	CATEGORY	PORTLAND
18-8, 8-4	W-L	10-17, 3-9
6-4	Last 10	3-7
3-2	Last 5	2-3
78.0	PPG	60.7
69.2	Opp PPG	67.2
+8.8	Margin	-6.5
.459	FG%	.412
.424	FG% Def	.426
.336	3FG%	.310
5.8	3FG/Game	4.2
.339	Opp 3FG%	.361
.721	FT%	.680
38.9	RPG	35.5
35.3	Opp RPG	32.1
+3.6	Margin	+3.4
16.2	Assist/Game	12.3
12.2	TO/Game	15.3
14.9	Opp TO/Game	12.1
+2.7	Margin	-3.2
9.0	Steals/Game	5.8
2.7	Blocks/Game	4.0

BY THE NUMBERS

Dave Rose and the Cougars have the second-longest current streak of consecutive 25-win campaigns in the country at six (2006-07 to 2011-12). Only Bill Self and Kansas, owners of seven-consecutive 25-win seasons (2005-06 to 2011-12), have a longer current streak. BYU has also advanced to the NCAA Tournament for six-straight seasons.

Brandon Davies has taken 18 charges through 26 games, including a season high of three vs. Tennessee State. He has now taken 49 charges the last two seasons, including 31 in 2011-12. Nate Austin has taken seven charges this season after drawing 29 offensive fouls last season.

Brandon Davies has eight double-doubles this season, with 22 points and 10 rebounds vs. UTSA, 21 and 10 vs. Montana, 26 and 17 at Baylor, 27 and 10 vs. Northern Arizona, 20 and 10 at Portland, 20 and 12 at Pepperdine, 16 and 11 vs. Santa Clara and 20 and 10 at San Diego. He now has 21 career double-doubles, including nine last season.

The number of points Tyler Haws scored against Virginia Tech, a career high and the second-most scored by an individual in the NCAA Division I this season. The 42 points are also a BYU sophomore record and tied for the eighth most in program history. Haws also broke the family record of 40 set by his father Marty Haws in 1989.

Dave Rose (2005 to present) is second all-time in BYU basketball history with 203 career victories, behind only the great Stan Watts, who coached the Cougars to 371 wins from 1949 to 1972 and was inducted into the Naismith Memorial Basketball Hall of Fame in 1986.

CARLINO NAMED WCC PLAYER OF THE WEEK - FEB. 2, 2013

Matt Carlino was named WCC Player of the Week after leading BYU to wins over Pepperdine and Santa Clara while averaging 20.0 points, 5.0 assists and 2.5 steals while shooting .464 on FGs, .444 from three and 1.000 on FTs.

HAWS NAMED WCC PLAYER OF THE WEEK - JAN. 14, 2013

Tyler Haws was named WCC Player of the Week after leading BYU to wins over Pepperdine and Santa Clara while averaging 24.0 points and shooting .643 from the field, .400 from three and .909 from the free throw line.

HAWS NAMED WCC, SI.COM, NBC SPORTS PLAYER OF THE WEEK - DEC. 31, 2012

Tyler Haws was named player of the week by the WCC, Sl.com and NBC Sports after leading BYU to wins over Northern Arizona and Virginia Tech. Haws averaged 28.5 points, 3.5 rebounds, 2.5 assists and 2.0 steals.

DAVIES NAMED WCC PLAYER OF THE WEEK - DEC. 17, 2012

The WCC named Brandon Davies the Men's Basketball Player of the Week for his career-high 33 points and added eight rebounds and one block in BYU's 78-68 victory at Weber State.

BYU BASKETBALL ON KSL NEWSRADIO, 102.7 FM AND 1160 AM; SIRIUSXM 143

The "Voice of the Cougars" is KSL's Greg Wrubell, in his 17th season as the play-by-play broadcaster for BYU Basketball. Joining Wrubell on the broadcasts is former Cougar letterman Mark Durrant, in his 16th year as game analyst. All game broadcasts start one hour prior to tipoff with "Cougar Pregame Live."

Other Ways to Listen

Fans can listen to the radio broadcasts via ksl.com and byuradio.org, and via the KSL and KSLGameCenter apps for iPhone and Android. Those in the Marriott Center can listen to home game broadcasts by tuning their portable radios to KSL's delay-free and static-free in-arena translator at 1100 AM.

Network Affiliates

KMGR 95.9 FM - Manti, Utah KSUB 590 AM - Cedar City, UT KDXU 890 AM - St. George, Utah KTHK 105.5 FM - Idaho Falls, Idaho

"BYU Basketball with Head Coach Dave Rose" on KSL Newsradio/BYU Radio

Dave Rose's weekly radio show is broadcast live from Legends Grille on the BYU campus, Tuesdays from 7 to 8 p.m. MST. The show will feature appearances by BYU players and coaches, and a question-and-answer segment with Coach Rose.

"BYU Basketball with Head Coach Dave Rose" on KSL 5 TV

Dave Rose's weekly television show airs Sunday evenings at 11:05 p.m. MST. The show will include game recaps and previews, and an "X's and O's" segment with Coach Rose.

LAST TIME OUT - BYU CANNOT OVERCOME SAN FRANCISCO'S HOT SHOOTING

PROVO, Utah – The BYU men's basketball team could not overcome a hot shooting night from the San Francisco Dons in a 99-87 loss on Saturday night at the Marriott Center.

"I thought that San Francisco played a great second half," said BYU head coach Dave Rose. "We had a difficult time containing the ball in whatever defense we were in. They drove against us pretty well and kicked it to open shooters, and really got on a roll there in the second half. We had a hard time matching it and kind of lost the momentum. They just didn't let up."

BYU led by nine at the half (48-39) but shot just 35.5 percent in the second half while San Francisco shot 72.0 percent, including an incredible 9 of 10 from 3-point land. The Dons shot 57.1 percent overall for the game including 14 of 23 from three (60.9 percent) while the Cougars were just 31.6 percent from downtown for the game.

BYU had five players in double figures. Brock Zylstra led with 18, Tyler Haws had 16, Brandon Davies added 13 and Craig Cusick and Matt Carlino added 12 and 10, respectively. San Francisco matched it with five of their own in double digits en route to outscoring the Cougars 60-39 in the second half.

Both teams got off to a slow start; BYU missing its first three attempts from downtown but kept up with the Dons for an 8-8 tie with 15:26 to go in the first half.

BYU picked up a 22-17 lead with the help of Bronson Kaufusi's back-to-back buckets. Both baskets came inside and he added a free throw after his second for a three-point play. Cory Calvert got another three-point play at the 10:37 mark in the first half.

San Francisco kept in it with Chris Adams knocking down his third three of the half to cut the Cougar lead to 28-24. BYU responded with a quick six points to make it 34-26 with just over four minutes until the break.

Zylstra knocked down a three to give BYU a 13-point advantage but San Francisco answered right back to make it 44-34 with one minute to go. BYU took a 48-39 lead into the locker room thanks to Zylstra and Davies who had 13 and 10 points, respectively.

Zylstra drilled his second three of the game and Craig Cusick added a long two to extend the BYU lead to 60-47 just five minutes into the second half.

Back-to-back triples from San Francisco cut BYU's lead down to six at 66-60 halfway through the second half. San Francisco continued its torrid scoring pace to trim the deficit to just 70-69 with 7:03 to go in the game.

The Dons retook the lead with their 12th make from outside the arc and added another one on the next possession to give them a 75-72 lead with 5:56 remaining.

The Cougars trailed the Dons 83-77 with 2:48 to play but San Francisco pushed its lead to 88-79 at the 1:24 mark. BYU tried extending the game with fouls but eventually fell 99-87.

BYU BASKETBALL NOTES

QUICK FACTS

University Information

Location: Provo, Utah 84602 Elevation: 4,553 feet Enrollment: 32,955 (Daytime) Founded: October 15, 1875

Owned: The Church of Jesus Christ of Latter-day Saints

Nickname: Cougars Mascot: Cosmo Colors: Blue and White

Arena (capacity): Marriott Center (20,900) Conference: West Coast Conference President: Cecil O. Samuelson (Utah, 1966) Athletic Director: Tom Holmoe (BYU, 1983) Athletic Website: BYUcougars.com Tickets: (801) 422-BYU1 or (800) 322-BYU1

2012-13 Preview

Lettermen Returning/Lost: 8/6

Newcomers: 4

Returning Redshirt Freshmen: 1 Starters Returning/Lost: 4/2*

Returning Points: 56.9% (1,552 of 2,727 points)
Returning Rebounds: 66.1% (890 of 1,347 rebounds)
Returning Assists: 69.1% (414 of 599 assists)
Returning Blocks: 53.2% (82 of 154 blocks)
Returning Minutes: 63.4% (4,439 of 7,000 minutes)
*Includes Tyler Haws, who started as a freshman

2011-12 Review

Overall Record: 26-9

Conference Record/Finish: 12-4 (3rd)

2012 Postseason: (1-1) Lost, NCAA Second Round (Louisville) vs. Marquette, 68-882012 Final National Ranking: NR/NR

BYU Coaching Staff

Head Coach: Dave Rose

Alma Mater (year): Houston (1983) Record at School (years): 203-62 (8th year) Career Division I Record (years): same Basketball Office Fax: (801) 422-5965 Assistant Coaches (Alma Mater, year)

Terry Nashif (BYU, 2005) Tim LaComb (Utah, 2006) Mark Pope (Kentucky, 1996)

Dir. of Basketball Operations: Mike Hall (BYU, 2005) Coord. of Player Development: Garrett Faucette (BYU, 2008)

BYU History

First Year of Basketball: 1903

Overall All-Time Record: 1684-1022 (.622)

Winning Seasons: 85 (last 2012)

Regular Season Conf. Championships: 29 (last 2011) Postseason Appearances (record): 37 (26-37)

Total NCAA Appearances (record): 27 (15-29)

Last NCAA Appearance: 2012

First Round: W vs. No. 14 seed Iona, 78-72 Second Round: L vs. No. 3 seed Marquette, 68-88

Total NIT Appearances (Record): 10 (12-8) Last NIT Appearance: 2006

Result: (0-1) lost at Houston, 77-67

MOST POIN	ITC IN A CA	ME _ 2011	2-13 NC A A

Name	Opponent	Date	Pts
Nate Wolters, SDSU	IPFW	2/7/13	53
Travis Bader, Oakland	IUPUI	1/24/13	47
Tyler Haws, BYU	Virginia Tech	12/29/12	42
Preston Blackman, Savannah St.	Morgan St.	1/14/13	41
Andre Hollins, Minnesota	Memphis	11/23/12	41
Trevis Simpson, UNC Greensboro	Chattanooga	1/27/13	41
Corey Hawkins, UC Davis	Hawaii	1/19/13	40
Matt Hunter, Central Conn. St.	Indiana	12/8/12	40
Lamont Jones, Iona	Quinnipiac	11/16/12	40
Elston Turner, Texas A&M	Kentucky	1/12/13	40

2012-13 STORYLINES AND NOTES

Player and team notes

- Dave Rose earned his 200th career victory with a 74-57 win over San Diego on Jan. 19, 2013. Stan Watts is
 the only other coach in BYU history with 200-plus wins. Watts won his 200th game during his 12th season at
 the helm on Feb. 2, 1961 at New Mexico. It was his 329th career game (Watts' career record was 371-254 in
 23 seasons). Rose is in his eighth season and earned win number 200 in his 259th game.
- Tyler Haws has scored 20-plus points 17 times this season. He opened the year with six-straight 20-point games and later had a streak of seven-consecutive 20-point games.
- Matt Carlino has scored in double figures in 11 of 12 WCC games. During that stretch he is averaging 15.8 points, 3.5 rebounds, 4.9 assists and 2.8 steals. His assist to turnover ratio during that time is 1.97 to 1.
- BYU has completed four comebacks after trailing at the half this season. The Cougars trailed Utah and San Francisco by nine at the half and won 61-58 and 80-76. BYU trailed Pepperdine by five at the half at home and came back to win 76-51. The Cougars trailed at Pepperdine 31-20 but bounced back in the second half to win 63-61.
- BYU's 96 points scored against Santa Clara on Feb. 2 are the most scored by the Cougars in a WCC game since joining the league last season. The previous high was 95 in a home game against Santa Clara in 2012.
 BYU also shot a season-best 58.3 percent against the Broncos while hitting 55.6 percent in the first half and 60.6 percent in the second half.
- BYU has been a better shooting team since starting league play. The Cougars are shooting better from the field (.470 in WCC play to .450 in nonconference games) and from three (.363 to .315). BYU has also shown big improvements in the steals category, increasing its per game average from 8.4 per game in non-league games to 9.8 per game in WCC games. At 9.03 steals per game in all games, the Cougars are on pace to set the program record for steals per game and steals in a season.
- Tyler Haws has shot 100 percent from the line while attempting at least 10 free throws in three games this season, tied with Russell Larson (1993-94) and Ken Roberts (1994-95) for most perfect days from the line (minimum of 10 attempts). Haws has four such games in his career, tied for the most in BYU history with Jimmer Fredette. Danny Ainge, Lee Cummard, Larson and Roberts are tied for second on the career list with three.

Haws's big day

On Dec. 29, 2012, Tyler Haws scored a career-high 42 points against Virginia Tech as he hit 14 of 25 from the field, 6 of 8 from three and 8 of 9 from the free throw line. See below for some of the records Haws set in his breakout game:

- Most points scored by a BYU sophomore
- Tied for eighth-most points scored by an individual in BYU history
- · Most points scored by a BYU player not named Jimmer Fredette since 1961 (Bob Skousen, 47 vs. UCLA)
- Gives BYU a father-son duo in the 40-point club (Haws's father Marty scored 40 vs. Siena in 1989)

Haws the closer

Tyler Haws has played some of his best basketball in the final five minutes of games this season. Against Cal State Northridge, BYU trailed 74-73 with less than four minutes remaining. Haws hit a jumper with 3:44 to go to give BYU the lead and had 10 of the Cougars' final 14 points to help secure the 87-75 win. Against Utah, BYU trailed 58-56 before Haws completed a three-point play with 2:47 to go. He added two free throws with 16 seconds remaining to secure the 61-58 win. After struggling from the field the first 35 minutes at Weber State, Haws scored nine points in the last five minutes on 3 of 3 shooting from the field and 2 of 2 from the free throw line. Against Saint Mary's he scored six points in the final five minutes, including four in the last 41 seconds. For the season, Haws is 28 of 43 from the field, 6 of 8 from three and 20 of 22 from the free throw line in the last five minutes of games.

Fast start for Tyler Haws

Tyler Haws opened 2012-13 with six-straight 20-point games, the second best such streak in program history. Only Devin Durrant started a season with more consecutive 20-point games, seven in 1983-84. Danny Ainge, Kresimir Cosic and Michael Smith started seasons with five-straight 20-point games.

Davies does it all

Brandon Davies has stuffed the stat sheet this season, averaging 18.0 points, 7.8 rebounds, 2.3 assists, 1.2 blocks and 1.5 steals in 25 games. Last season he became the second Cougar in program history to average at least one of everything (points, rebounds, assists, steals and blocks). Russell Larson is the only other BYU player to produce a 'one of everything' season and did so twice, in 1993-94 and 1994-95 (blocks and steals were not tracked until the 1977-78 season).

Dave Rose

BYU head coach Dave Rose has led BYU to its most successful eight-year run since taking over in 2005. His career record of 203-62 ranks him second in BYU history in total victories and first in winning percentage (.766). Rose has been named conference coach of the year three times, district coach of the year twice and has guided the Cougars to four conference titles, six NCAA Tournament appearances and six 25-win seasons. In 2010 he led BYU to its first NCAA Tournament win in 17 years and the Cougars have also won at least one tournament game in the two seasons since, including a trip to the Sweet 16 in 2011.

Rose among the nation's best

Dave Rose is sixth in career winning percentage among active NCAA Division I head coaches (as of 2/12/13). Coach Yrs. W L Pct. Coach Yrs. w L Pct. Roy Williams, UNC 691 176 Dave Rose, BYU 203 62 .766 25 .797 8 Mark Few, Gonzaga 7 948 293 .764 2 14 365 92 798 Mike Krzyzewski, Duke 38 8 3 Brad Stevens, Butler 6 159 44 .783 Bo Ryan, Wisconsin 29 668 211 .760 Thad Matta, Ohio State 13 340 102 .769 Jamie Dixon, Pittsburgh 10 258 82 .759 John Calipari, Kentucky 21 522 158 .768 10 Bill Self, Kansas 20 496 162 .754

HONORS CANDIDATES

Brandon Davies • All-Conference Candidate

- Has scored in double figures 25 times and shot .500 or better in 16 of 26 games
- · WCC Player of the Week Dec. 17
- Had four-consecutive double-doubles with 20 and 11 at Portland, 20 and 12 at Pepperdine, 16 and 11 vs. Santa Clara and 20 and 10 at San Diego
- Posted 27 points and 10 rebounds vs. Northern Arizona for his fourth double-double of the season
- Had 33 points on 14 of 17 shooting at Weber State and added 8 boards
- At Baylor had 26 points and a season-high 17 rebounds
- Totaled 21 points, 10 boards, 6 assists, 2 blocks and 4 steals vs. Montana
- Registered a double-double with 22 points and 10 rebounds vs. UTSA and added 3 assists and a block
- Posted 28 points, 9 boards, 3 assists, 3 blocks and 2 steals vs. Georgia State
- Earned a spot on the Wooden Award Preseason Top 50 and the Lute Olson Award Preseason All-America team
- Named preseason All-WCC by the league's coaches

Tyler Haws • All-WCC Candidate

- Has scored 20-plus points in 17 of 26 games and double figures in 24 of 26 games
- WCC Player of the Week Dec. 31 and Jan. 14
- Scored a career-high 42 points vs. Virginia Tech, the second-most scored in NCAA Division I this season
- Scored 27 points at San Diego on 10 of 17 shooting from the field and 2 of 2 from three
- Had 24 points on 8 of 14 shooting from the field and 7 of 7 from the FT line against Pepperdine
- Had 24 points on 10 of 14 shooting and added 5 rebounds and 3 steals at Santa Clara
- Totaled 23 points and 7 boards vs. Saint Mary's
- Had 23 points, 6 rebounds and 3 assists at Weber State
- Scored 32 points vs. CSUN
- Scored 20 points and added 6 rebounds and 3 assists vs. UTSA
- Had 21 points, 8 rebounds, 4 assists and 2 steals vs. Notre Dame and earned a spot on the Acura CVC Classic All-Tournament Team
- Totaled 22 points and 4 boards and hit 8 of 9 free throws in season opener vs. Tennessee State

Matt Carlino • All-WCC Candidate

- In league games is averaging 15.8 points, 3.5 rebounds, 4.9 assists and 2.8 steals per game
- Has posted 3-plus steals in 8 of 12 conference games
- Named WCC Player of the Week, Feb. 4
- Scored 28 and added 6 assists and 2 steals vs.
 Pepperdine
- Scored 20-plus points in consecutive games for the first time in his career (vs. LMU and at San Francisco)
- At Santa Clara had 13 points, 8 assists, 5 rebounds and 3 steals
- Had 12 points, 5 rebounds, 4 assists and 3 steals at Pepperdine
- Totaled 13 points, 4 assists, 4 rebounds and 2 steals vs. Pepperdine
- At San Francisco scored a season-high 22 points and added 7 rebounds, 4 assists and 5 steals
- Had 21 points, 5 rebounds, 5 assists and 4 steals in the WCC opener vs. LMU
- Against Utah had 19 points, hit 5 3-pointers and added 5 assists and 3 steals

2012-13 BYU STARTING LINEUPS						
Opponent	(1)	(2)	(3)	(4)	(5)	
Tennessee State	Carlino	Zylstra	Haws	Sharp	Davies	
Georgia State	Carlino	Zylstra	Haws	Sharp	Davies	
vs. Florida State	Carlino	Zylstra	Haws	Sharp	Davies	
vs. Notre Dame	Carlino	Zylstra	Haws	Sharp	Davies	
UTSA	Carlino	Zylstra	Haws	Sharp	Davies	
Cal State Northridge	Cusick	Zylstra	Haws	Ambrosino	Davies	
vs. Montana	Cusick	Zylstra	Haws	Sharp	Davies	
at Iowa State	Cusick	Zylstra	Haws	Sharp	Davies	
Utah	Cusick	Zylstra	Haws	Sharp	Davies	
at Weber State	Carlino	Cusick	Haws	Sharp	Davies	
Eastern New Mexico	Carlino	Cusick	Haws	Austin	Davies	
at Baylor	Carlino	Cusick	Haws	Austin	Davies	
Northern Arizona	Carlino	Zylstra	Haws	Sharp	Davies	
vs. Virginia Tech	Carlino	Zylstra	Haws	Sharp	Davies	
Loyola Marymount	Carlino	Zylstra	Haws	Sharp	Davies	
at San Francisco	Carlino	Zylstra	Haws	Sharp	Davies	
Pepperdine	Carlino	Zylstra	Haws	Sharp	Davies	
at Santa Clara	Carlino	Zylstra	Haws	Sharp	Davies	
Saint Mary's	Carlino	Zylstra	Haws	Sharp	Davies	
San Diego	Carlino	Zylstra	Haws	Sharp	Davies	
at Gonzaga	Carlino	Zylstra	Haws	Sharp	Davies	
at Portland	Carlino	Zylstra	Haws	Sharp	Davies	
at Pepperdine	Carlino	Zylstra	Haws	Sharp	Davies	
Santa Clara	Carlino	Winder	Haws	Zylstra	Davies	
at San Diego	Carlino	Zylstra	Haws	Sharp	Davies	
San Francisco	Carlino	Zylstra	Haws	Sharp	Davies	
Portland						
Utah State						
at Saint Mary's						
Gonzaga						
at Loyola Marymount						
Won-Loss Records	(1)	(2)	(3)	(4)	(5)	
12-6	Carlino	Zylstra	Haws	Sharp	Davies	
2-1	Cusick	Zylstra	Haws	Sharp	Davies	
1-1	Carlino	Cusick	Haws	Austin	Davies	
1-0	Carlino	Cusick	Haws	Sharp	Davies	
1-0	Cusick	Zylstra	Haws	Ambrosino	Davies	
1-0	Carlino	Winder	Haws	Zylstra	Davies	

GAMES PLAYED		
	2012-13	Career
Brandon Davies	26 (18-8)	125 (101-24)
Brock Zylstra	26 (18-8)	109 (85-24)
Tyler Haws	26 (18-8)	61 (48-13)
Craig Cusick	26 (18-8)	61 (44-17)
Nate Austin	26 (18-8)	61 (44-17)
Anson Winder	22 (15-7)	56 (41-15)
Josh Sharp	26 (18-8)	54 (38-16)
Matt Carlino	26 (18-8)	51 (36-15)
Agustin Ambrosino	24 (16-8)	same
Raul Delgado	19 (15-4)	same
Cory Calvert	18 (13-5)	same
lan Harward	20 (15-5)	same
Bronson Kaufusi	10 (7-3)	same

GAMES STARTED				
	2012-13	Career		
Brandon Davies	26 (18-8)	88 (68-20)		
Tyler Haws	26 (18-8)	59 (46-13)		
Brock Zylstra	23 (16-7)	51 (36-15)		
Matt Carlino	22 (15-7)	46 (33-13)		
Anson Winder	1 (1-0)	16 (13-3)		
Craig Cusick	7 (5-2)	10 (7-3)		
Josh Sharp	22 (15-7)	same		
Nate Austin	2 (1-1)	3 (2-1)		
Agustin Ambrosino	1 (1-0)	same		
-				

STREAKS		
Streak	12-13	Overall
Current won/loss streak	2 losses	same
At home	1 loss	same
On the road	1 loss	same
On a neutral floor	2 wins	same
At home vs. Nonconference	7 wins	10 wins
At home vs. WCC	1 loss	same
On the road vs. Nonconference	1 loss	same
On the road vs. WCC	1 loss	same
On a neutral floor vs. Nonconference	2 wins	same
On a neutral floor vs. WCC	_	1 loss
At regular season tournament	2 losses	same
At WCC Tournament	_	1 loss
NCAA Tournament	_	1 loss
At NIT	_	2 losses
Games with a 3-point make	26	536

LEADS AND DEFICIT	S, BYU'S BIGGEST
halftime lead	25 (twice, last vs. VT, 12/29/12)
halftime lead lost in defeat	9 (48-39 vs. USF, 2/9/13)
halftime deficit	19 (21-40 at Gonzaga, 1/24/13)
halftime deficit erased in victory	11 (20-31 at Pepperdine, 1/31/13)
overall lead	44 (92-48 vs. LMU, 1/3/13)
margin of victory	41 (92-51 vs. LMU, 1/3/13)
margin of defeat	21 (62-83 at Iowa State, 12/1/12)
lead lost in defeat	16 (20-4 vs. SMC, 1/16/13)
overall deficit	27 (50-77 vs. Florida St., 11/16/12)
deficit overcome in victory	12 (19-31 vs. Utah, 12/8/12) 12 (32-44 at USF, 1/5/13)
	12 (22-34 at Pepperdine, 1/31/13)

BYU BASKETBALL NOTES

											10120
BYU CARE	ER AND S	SEASC	N RA	NKINGS							
CAREER				04 Denmi Pouser 10	07.00	77 011	200	E Martillaura 1000 00 100 500 41 10	Durandon Davido a 000	00.40	04
CAREER Points					97-99 00-03	77-211 76-206			. Brandon Davies 200 Fred Roberts 197		21 20
Name	Years	GP	Points			72-226					20 18
1. Jimmer Fredette	2007-11	139	2599), 12-13), 12-13						18
Danny Ainge	1977-81	118	2467	Tyloi Hallo Go I	, . <u> </u>	00 100	.0.0				17
Michael Smith	83-84, 86-89	122	2319	Rebounds							17
4. Devin Durrant	78-80, 82-84	117	2285	Name Y	ears	GP R	ebounds	2. Noah Hartsock 2008-11 129 177 20.	Jim Eakins 196	65-68	16
Russell Larson	1991-95	129	1885	 Michael Smith 83-8 	4, 86-89	122	922		Tom Gneiting 198	84-87	16
Fred Roberts	1978-82	119	1841		70-73	79	919	5. Alan Taylor 1976-80 110 119			
7. Jeff Chatman	1984-88	122	1824		76-80	110	919		ASON		
8. Mekeli Wesley	1997-01	115	1740	•	79-83	112	847		ints Per Game	CD	Daluda Aun
9. Mark Bigelow 10. Ken Roberts	98-99, 01-04	120	1715 1652		78-82	119	838 835		me Seas Jimmer Fredette 2010-		Points Avg 1068 28.9
11. Lee Cummard	90-91, 93-96 2005-09	126 131	1569		78-82 91-95	116 129	821		Jimmer Fredette 2010- Devin Durrant 1983-		866 27.9
12. Jonathan Tavernari		132	1519		54-57	78	803		Michael Smith 1988-		765 26.4
13. Kresimir Cosic	1970-73	79	1513		73-77	96	801		Danny Ainge 1980-		782 24.4
14. Brandon David			1506		60-63	78	776		Dick Nemelka 1965-		599 24.0
15. Jay Cheesman	1973-77	103	1408	11. Brandon Davies 20	09-13	125	<i>7</i> 58	2. Danny Ainge 1977-81 118 195 6. E	Devin Durrant 1982-	-83 29	662 22.8
16. Roland Minson	1948-51	106	1407	Ken Roberts 90-9	1, 93-96	126	753	3. Marty Haws 1986-90 123 182 7. kg	Kresimir Cosic 1971-		581 22.3
17. Andy Toolson	84-85, 87-90	117	1388		53-56	73	721		limmer Fredette 2009-		751 22.1
18. Trent Plaisted	2004-08	103	1372	,	73-77	103	712		imo Saarelainen 1984-		639 22.0
19. Joe Nelson	1947-50	89	1360		84-88	122	696		John Fairchild 1964-		602 21.5
20. Marty Haws	1986-90	123	1337		05-09	131	686		Michael Smith 1987-		679 21.2
21. Dick Nemelka	1963-66	78	1299		04-08	103	686 678		Danny Ainge 1977- Triler Haws 2012-		632 21.1 539 20.7
22. Alan Taylor 23. Jackson Emery	1976-80 05-06, 08-11	110 133	1284 1235		63-65 51-54	53 77	673		John Fairchild 1963-		507 20.3
24. Doug Richards	1971-74	78	1218		06-10	132	660		Doug Richards 1973-		527 20.3
25. Gary Trost	87-88, 90-93	114	1205		66-69	76	655	12. Randy Reid 1992-96 125 118		20	
26. Eldon Brinley	1927-31		1195		0, 82-84	117	643	*	eals Per Game		
27. Noah Hartsock	2008-12	134	1191		97-01	115	617	,	me Seas	on GP	Steals Avg
28. Joe Richey	1950-53	89	1177					15. Justin Weidauer 91-92, 95-98 85 102 1. J	Jackson Emery 2010-	-11 37	101 2.73
29. Randy Reid	1992-96		1170	Offensive Rebounds					Jackson Emery 2009-		91 2.60
30. Kari Liimo	1966-69		1156		ears		Off Reb		Marty Haws 1989-		66 2.20
31. Elwood Romney	1929-33	_	1150		1,93-96	126	268		Matt Carlino 2012		54 2.08
32. Doug Howard	1967-70 2000-03	79 86	1143 1137		91-95 04-08	129 103	245 231		Danny Ainge 1977- Robbie Reid 1994-		60 2.00 61 1.91
33. Travis Hansen 34. Steve Schreiner	1988-91	93	1128	4. Brandon Davies 20		103 125	226		Robbie Reid 1994- Terrell Lyday 1999-		62 1.88
35. Mel Hutchins	47-48, 49-51	95 95	1123		8, 90-93	114	210		Danny Ainge 1978-		46 1.70
36. John Fairchild	1963-65	53	1109	•	05-09	131	202		Marty Haws 1988-		48 1.66
37. Gary Earnest	1958-61	77	1108		04-07	188	201	*	Brett Applegate 1983-		51 1.45
38. Terrell Lyday	1999-01	66	1105	.				25. Brian Taylor 82-84, 86-88 118 84			
39. Mark Handy	1973-77	96	1098	Assists				25. Andy Toolson 84-85, 87-90 117 84 SII	NGLE GAME		
40. Bruce Burton	1960-63	78	1089		ears		Assists	, ,	oints		
41. Keena Young	2004-07	88	1068	•	7, 99-02	122	570	28. Bob Capener 81-83, 85-87 97 82 Na	, .	Opponent	Points
42. Scott Runia	1976-80	110	1051		77-81	118	539			1, vs. New M	
43. Bernie Fryer	1970-72	55	1030		8,90-92	129	528			/09, at Arizona	
44. Dave Eastis Tyler Haws	1958-61	69 61	1015 936		07-11 86-90	139 123	515 502	•		11, at Utah 31, UCLA	47 47
Tylel Haws	09-10, 12-13	, 01	930	•	92-96	125	458	,		10. vs. TCU	47
Free Throw Perc	entage (Min	. 100 att	empts)		76-80	110	405	•), New Mexico	
Name	Years	FTM-FTA			05-09	131	372			1, San Diego	
1. Tyler Haws	09-10, 12-13	235-264	.890		03-07	101	355			1, at Colorado	
2. Jimmer Fredette	2007-11	627-711	.882	 Fred Roberts 19 	78-82	119	341	37. Brett Applegate 1982-84 60 74 8.	Tyler Haws 12/29	9/12, vs. Va	a. Tech 42
Michael Smith	83-84, 86-89	431-491	.878	11. Brian Taylor 82-8	4, 86-88	118	330				
4. Lee Cummard	2005-09	294-349			6, 78-81	112	329	Steals Per Game			
5. Reid, Randy	1992-96	338-407			4, 86-89	122	317	Name Years GP Steals Avg			
6. Mark Heslop	1988-92 82-84, 86-88	101-122		•	6, 08-11	133	312	1. Jackson Emery 05-06, 08-11 133 249 1.87 2. Matt Carlino 2011-13 51 90 1.76			
Brian Taylor Nick Sanderson	1991-93	181-219			81-85 82-85	115 85	311 299	2. Matt Carlino 2011-13 51 90 1.76 3. Danny Ainge 1977-81 118 195 1.65			
9. Gary Batchelor	1960-63	251-304			1,93-96	126	272	4. Terrell Lyday 1999-01 66 99 1.50			
10. Scott Runia	1976-80	161-195			0, 82-84	117	268	5. Mike Hall 2003-05 60 89 1.48			
					9, 01-04	120	260	6. Marty Haws 1986-90 123 182 1.48			
3-Point Field Go	als Made			20. Mark Durrant 89-9	0, 92-95	128	258				
Name	Years 3	BFGM-3FG		 Chris Nikchevich 19 	82-85	88	250	Wins Played In			
1. Jimmer Fredette	2007-11	296-752			3, 85-87	97	235	Name Years GP Wins			
2. Jonathan Tavernari	2006-10	265-698			11-13	51	229	1. Charles Abouo 2008-12 141 113			
Jackson Emery Mort Bigglow	05-06, 08-11				93-95	64	226	2. Jimmer Fredette 2007-11 139 112			
4. Mark Bigelow	98-99, 01-04				6, 98-01	122	208	3. Noah Hartsock 2008-12 134 107			
5. Mike Rose 6. Lee Cummard	2003-07 2005-09	163-381 153-355			5, 87-90 78-82	117 116	198 195	4. Jackson Emery 05-06, 08-11 133 106 5. Jonathan Tavernari 2006-10 132 103			
7. Andy Toolson	84-85, 87-90				88-90	59	193	Brandon Davies 2009-13 125 101			
8. Nick Sanderson	1991-93	129-350			8, 90-93	114	186				
9. Terrell Lyday	1999-01	127-321		30. Brandon Davies 20		125	185	Double-Doubles			
10. Mark Heslop	1988-92	126-283		31. Jonathan Tavernari 20	06-10	132	182	Name Years DDs			
11. Michael Smith	83-84, 86-89				7, 98-00	63	171	1. Kresimir Cosic 1970-73 47			
12. Randy Reid	1992-96	114-355			8, 79-82	106	168	2. John Fairchild 1964-65 38			
13. Austin Ainge	2003-07	113-281			97-99	55	157	3. Alan Taylor 1976-80 34			
14. Nathan Call	86-88, 90-92				06-08	66	157	4. Steve Trumbo 1978-82 30			
15. Jimmy Balderson	01-02, 04-07				97-01	115	154	5. Michael Smith 83-84, 86-89 29			
16. Todd Christensen 17. Robbie Reid	95-96, 98-00 1993-95	104-264 96-265		37. Travis Hansen 20	00-03	86	150	6. Brett Applegate 1982-84 28 7. Russell Larson 1991-95 27			
18. Mekeli Wesley	1993-95	90-200		Assists Per Game				7. Russell Larson 1991-95 27 8. Jay Cheesman 1973-77 26			
19. Brock Zylstra		85-244		Name Year	s 0	iP Ast	t Avg	9. Rafael Araujo 2002-04 24			
20. Sam Burgess	04-05, 06-08	81-196		1. Matt Montague 96-97, 9		22 570		9. Kari Liimo 1966-69 24			
21. Shane Knight	1991-95	80-245		2. Danny Ainge 1977-		18 539		11. Mark Handy 1973-77 22			
22. Mike Hall	2003-05	78-228		3. Matt Carlino 2011		1 229		12. Bruce Burton 1960-63 21			
22. Michael Vranes	96-97, 98-00			4. Nathan Call 86-88, 9		29 528		12. Paul Ruffner 1968-70 21			

BYU BASKETBALL

BYU'S RECORD WHEN		
Venue	2012-13	Under Rose
Overall	18-8	203-62
Home	11-2	113-10
Away	5-4	61-34
Neutral	2-2	29-18
Lead at the half/end of game	2012-13	Under Rose
BYU leads at the half	14-3	171-18
Opponent leads at the half	4-5	27-40
Score tied at the half	0-0	5-4
BYU leads w/5 min left	17-1	192-6
Opponent leads w/5 min left	1-7	9-55
Score tied w/5 min left	0-0	2-1
BYU leads w/1 min left	18-0	198-0
Opponent leads w/1 min left	0-7	3-58
Score tied w/1 min left	0-1	2-4
Game goes into overtime	0-0	6-3
BYU scores	2012-13	Under Rose
100-plus points	0-0	9-0
90-99 points	4-0	34-0
80-89 points	9-1	66-7
70-79 points	3-1	72-20
60-69 points	2-6	19-30
60 or less points	0-0	3-5
Opponent scores	2012-13	Under Rose
100-plus points	0-0	1-0
90-99 points	0-1	3-6
80-89 points	0-3	9-22
70-79 points	4-4	35-29
60-69 points	9-0	91-5
50-59 points	5-0	47-0
50 or less points	0-0	18-0
BYU double figure scorers	2012-13	Under Rose
One player in double figures	0-0	1-4
Two players in double figures	2-3	24-17
Three players in double figures	12-3	80-28
Four players in double figures	3-1	66-11
Five players in double figures	1-1	26-2
Six players in double figures	0-0	6-0
Shooting and rebounding	2012-13	Under Rose
BYU shoots 50% or better	10-1	91-8
Opponent shoots 50% or better	1-4	13-25
BYU outshoots opponent	15-1	166-11
Opponent outshoots BYU	3-7	36-49
Teams shoot equal FG%	0-0	1-2
BYU outrebounds opponent	15-1	155-14
Opponent outrebounds BYU	2-7	39-45
BYU, opponent tie in rebounds	1-0	9-3
Wins, losses and rest	2012-13	Under Rose
Coming off a win	12-6	152-51
Coming off a loss	6-2	51-11
Two-plus days between games	13-6	175-49
One day between games	5-1	19-3
Playing the next day	0-1	9-10
	2012-13	Under Rose
Days		
Monday	0-0	2-0
Tuesday	2-0	30-3
Wednesday	2-1	47-11
Thursday	4-2	21-13
Friday	1-2	21-6
Saturday	9-3	82-29


Jaluluay
6 #BYUhoops

BYU'S RECORD WHEN	i	
On television	2012-13	Under Rose
All games on TV	18-7	167-55
On BYUtv	14-2	50-6
On ESPN	0-0	0-1
On ESPN2	0-2	2-8
On ESPNU	2-1	7-2
On TWC/Root Sports	2-0	2-0
On truTV	0-2	1-2
On CBS	0-0	4-5
Top 25	2012-13	Under Rose
vs. a top 25 opponent	0-2	8-18
as a top 25 team	0-0	57-16
Months	2012-13	Under Rose
November	5-2	38-8
December	5-2	49-13
January	7-2	49-17
February	1-2	43-9
March	0-0	24-15
Margin of victory/defeat	2012-13	Under Rose
1-4 points	3-1	19-13
5-9 points	0-1	35-14
10-15 points	2-3	49-20
16-19 points	6-1	25-11
20-29 points	4-2	46-4
30-39 points	2-0	18-0
40-49 points	1-0	7-0
50+ points	0-0	4-0

DUNKS		
	2012-13	Career
Brandon Davies	24	81
Nate Austin	4	8
Brock Zylstra	_	2
Tyler Haws	4	6
Josh Sharp	10	11
Anson Winder	1	2
Raul Delgado	1	1
Matt Carlino	1	1
BYU	45	
Opponents	31	

FREE THROW STREAKS				
Haws	50	2/13/10 - 11/9/12		
Haws	26	12/8/12 - 12/29/12		
Haws	19	11/21/12 - 11/28/12		
Haws	15	11/9/12 - 11/17/12		
Haws	15	1/16/13 - 1/25/13		
Haws	14	12/29/12 - 1/5/13		
Davies	12	11/21/12 - 11/28/12		
Haws	11	2/7/12 - current		
Zylstra	11	3/13/12 - 11/24/12		

LATE GAME FREE THROWS					
Player	5:00-2:00	2:00-0:00			
Brandon Davies	13-20 (.650)	2-2 (1.000)			
Matt Carlino	7-9 (.778)	6-7 (.857)			
Tyler Haws	12-13 (.923)	6-7 (.857)			
Craig Cusick	0-0 (.000)	3-6 (.500)			
Anson Winder	2-3 (.667)	4-8 (.500)			
Josh Sharp	1-2 (.500)	0-0 (.000)			
lan Harward	0-0 (.000)	1-2 (.500)			
Agustin Ambrosino	0-0 (.000)	2-5 (.400)			
Cory Calvert	1-2 (.500)	2-2 (1.000)			
Raul Delgado	0-0 (.000)	2-2 (1.000)			
Nate Austin	0-1 (.000)	1-2 (.500)			
Totals	36-50 (.720)	29-43 (.674)			
Under Rose	469-652 (.719)	594-785 (.757)			





BYU BASKETBALL

TENNESSEE STATE 34-28 +6 48.3-38.5 47-38 +9 61.5-31.0	2012-13 SCOR	ING BY	HALF (BYU-OP	PONENT	Γ)							
GEORGIA STATE	Opponent	1st half	Margin	FG %	2nd half	Margin	FG %	OT	Margin	FG %	Final	Margin	FG %
R. Florida State 35-44 -9 36.1-60.0 35-44 -9 30.8-56.0 — — 70-88 -18 33.3-58.0 R. Notre Dame 32-31 +1 42.3-35.5 36-47 -11 40.6-63.6 — — 87-87 -10 38.1-52.1 JTSA 48-28 +20 55.9-39.3 33-34 -1 46.2-39.4 — — 81-62 +19 51.7-39.3 SNORTHRIDGE 46-40 +6 42.4-46.4 41-35 +6 51.6-38.9 — — 87-75 +12 46.9-42.8 Montana 42-31 +11 62.5-48.0 43-29 +14 44.1-29.2 — — 85-60 +25 51.7-38.8 at lows State 37-48 -11 42.4-51.7 25-35 -10 31.3-44.8 — — 62-83 -21 36.9-48.3 JTAH 26-35.4 +10 48.0-40.7 42-42 0 58.6-48.3 — — 61-58 +3 31.1-36.5 at Weber State 36-26 +10 48.0-40.7 42-42 0 58.6-48.3 — — 78-68 +10 53.7-44.6 EASTERN NM 44-29 +15 48.6-37.5 51-33 +18 58.3-35.3 — — 95-62 +33 53.5-36.4 at Baylor 31-40 -9 41.9-41.4 33-39 -6 35.5-48.4 — — 64-79 -15 38.7-45.0 MORTHERN ARIZONA 48-23 +25 52.8-30.0 36-31 +5 39.4-43.3 — 84-54 +30 46.3-36.7 MU 35-20 +15 43.3-23.5 57-31 +26 55.9-38.7 — 97-71 +26 46.5-38.1 MU 35-20 +15 43.3-23.5 57-31 +26 55.9-38.7 — — 92-51 +41 50.0-30.8 EXPERIBINE 30-35 -5 28.1-50.0 46-16 +30 58.1-27.3 — — 76-51 +25 42.9-39.6 at Santa Clara 41-32 +9 53.1-41.4 42-31 +9 54.2-36.1 — — 82-64 +18 53.6-38.5 SAINT MARY'S 34-27 +7 53.6-35.5 35-43 -8 52.2-48.3 — — 69-70 -1 52.9-41.7 53.0-33.9 +9 48.6-45.2 39-60 -21 35.5-72.0 — — 87-99 -12 42.4-57.1 53.0-33.8 HE DIGINAL 47-46 +1 55.6-44.1 49-33 +16 60.6-31.0 — — 87-99 +12 42.4-57.1 53.6-35.3 SAINT MARY'S 34-27 +7 53.6-35.5 35-43 -8 52.2-48.3 — — 69-70 -1 52.9-41.7 53.0-33.8 HE DIGINAL 47-46 +1 55.6-44.1 49-33 +16 60.6-31.0 — — 87-99 +12 42.4-57.1 53.6-35.8 SAINT MARY'S 34-27 +7 53.6-35.5 35-43 -8 52.2-48.3 — — 63-61 +2 41.7-42.3 SAINT MARY'S 34-27 +7 55.6-35.5 35-43 -8 52.2-48.3 — — 63-61 +2 41.7-42.3 SAINT MARY'S 34-27 +7 53.6-35.5 35-43 -8 52.2-48.3 — — 63-61 +2 41.7-42.3 SAINT MARY'S 34-27 +7 53.6-35.5 35-43 -8 52.2-48.3 — — 63-61 +2 41.7-42.3 SAINT MARY'S 34-27 +7 53.6-35.5 35-43 -8 52.2-48.3 — — 63-61 +2 41.7-42.3 SAINT MARY'S 34-27 +7 53.6-35.5 35-43 -8 52.2-48.3 — — 63-61 +2 41.7-42.3 SAINT MARY'S 34-27 +7 53.6-45.5 39-60 -21 35.5-72.0 — — 63-67 +1 64.19.5 50.0 SAINT MARY'S 30-64.5	TENNESSEE STATE	34-28	+6	48.3-38.5	47-38	+9	61.5 -31.0	_	_	_	81-66	+15	54.5-33.8
SE Notre Dame 32-31 +1 42.3-35.5 36-47 -11 40.6-63.6 — — 68-78 -10 38.1-52.1 JTSA 48-28 +20 55.9-39.3 33-34 -1 46.2-39.4 — — 81-62 +19 51.7-39.3 SE NORTHRIDGE 46-40 +6 42.4-46.4 41-35 +6 51.6-38.9 — — 87-75 +12 46.9-42.2 st. Montana 42-31 +11 62.5-48.0 43-29 +14 44.1-29.2 — — 85-60 +22 51.7-38.8 at lowa State 37-48 -11 42.4-51.7 25-35 -10 31.3-44.8 — — 62-83 -21 36.9-48.3 JTAH 26-35 -9 29.0-46.4 35-23 +12 33.3-25.0 — — 61-58 +3 31.1-36.5 at Weber State 36-26 +10 48.0-40.7 42-42 0 58.6-48.3 — — 78-68 +10 53.7-44.6 at Baylor 31-40 -9 419-41.4 33-39 -6 35.5-48.4 — — 64-79 -15 38.7-45.0 NORTHERN ARIZONA 48-23 +25 52.8-30.0 36-31 +5 39.4-43.3 — — 84-54 +30 46.4-36.7 st. St. Virginia Tech 56-31 +25 60.0-30.3 41-40 +1 36.6-46.7 — — 97-71 +26 46.5-38.1 MU 35-20 +15 43.3-23.5 57-31 +26 59.38.7 — — 92-51 +41 50.0-30.8 at San Francisco 37-46 -9 43.8-61.5 43-30 +13 54.8-40.0 — — 80-76 +4 49.2-50.0 \$2.9-10.1 \$1.3-41.4 \$4.2-31 +9 54.2-36.1 — — 80-76 +4 49.2-50.0 \$2.9-10.1 \$1.3-41.4 \$4.2-31 +9 54.2-36.1 — — 80-76 +4 49.2-50.0 \$2.9-10.1 \$1.3-3.3-3.3 \$1.3-3.3 \$1.3-3.3 \$1.3-3.3 \$1.3-3.3 \$1.3-3.3 \$1.3-3.3 \$1.3-3.3 \$1.3-3.3 \$1.3-3.3 \$1.3-3.3 \$1.3-3.3 \$1.3-3.3 \$1.3-3.3 \$1.3-3.3 \$1.3-3.3 \$1.3-3.3 \$1.3-3.3 \$1.3-3.3 \$1.3-3.3 \$1.3-3.3 \$1.3-3.3 \$1.3-3.3 \$1.3-3.3 \$1.3-3.3 \$1.3-3.3 \$1.3-3.3 \$1.3-3.3 \$1.3-3.3 \$1.3-3.3 \$1.3-3.3 \$1.3-3.3 \$1.3-3.3 \$1.3-3.3 \$1.3-3.3 \$1.3-3.3 \$1.3-3.3 \$1.3-3.3 \$1.3-3.3 \$1.3-3.3 \$1.3-3.3 \$1.3-3.3 \$1.3-3.3 \$1.3-3.3 \$1.3-3.3 \$1.3-3.3 \$1.3-3.3 \$1.3-3.3 \$1.3-3.3 \$1.3-3.3 \$1.3-3.3 \$1.3-3.3 \$1.3-3.3 \$1.3-3.3 \$1.3-3.3 \$1.3-3.3 \$1.3-3.3 \$1.3-3.3 \$1.3-3.3 \$1.3-3.3 \$1.3-3.3 \$1.3-3.3 \$1.3-3.3 \$1.3-3.3 \$1.3-3.3 \$1.3-3.3 \$1.3-3.3 \$1.3-3.3 \$1.3-3.3 \$1.3-3.3 \$1.3-3.3 \$1.3-3.3 \$1.3-3.3 \$1.3-3.3 \$1.3-3.3 \$1.3-3.3 \$1.3-3.3 \$1.3-3.3 \$1.3-3.3 \$1.3-3.3 \$1.3-3.3 \$1.3-3.3 \$1.3-3.3 \$1.3-3.3 \$1.3-3.3 \$1.3-3.3 \$1.3-3.3 \$1.3-3.3 \$1.3-3.3 \$1.3-3.3 \$1.3-3.3 \$1.3-3.3 \$1.3-3.3 \$1.3-3.3 \$1.3-3.3 \$1.3-3.3 \$1.3-3.3 \$1.3-3.3 \$1.3-3.3 \$1.3-3.3 \$1.3-3.3 \$1.3-3.3 \$1.3-3.3 \$1.3-3.3 \$1.3-3.3 \$1.3-3.3 \$1.3-3.3 \$1.3-3.3 \$1.3-3.3 \$1.3-3.3 \$1.3-3.3 \$1.3-3	GEORGIA STATE	44-26	+18	58.1-26.5	36-36	0	44.8-45.2	_	_	_	80-62	+18	51.7-35.4
STISA	vs. Florida State	35-44	-9	36.1-60.0	35-44	-9	30.8-56.0	_	_	_	70-88	-18	33.3-58.0
SNORTHRIDGE	vs. Notre Dame	32-31	+1	42.3-35.5	36-47	-11	40.6-63.6	_	_	_	68-78	-10	38.1-52.1
AS Montana 42-31 +11 62.5-48.0 43-29 +14 44.1-29.2 — — 85-60 +25 51.7-38.8 at lowa State 37-48 -11 42.4-51.7 25-35 -10 31.3-44.8 — — 62-83 -21 36.9-48.3 JTAH 26-35 -9 29.0-46.4 35-23 +12 33.3-25.0 — — 61-58 +3 31.1-36.5 at Weber State 36-26 +10 48.0-40.7 42-42 0 58.6-48.3 — — 78-68 +10 53.7-44.6 ATSTERN NM 44-29 +15 48.6-37.5 51-33 +18 58.3-35.3 — — 95-62 +33 53.5-34.4 at Baylor 31-40 -9 41.9-41.4 33-39 -6 35.5-48.4 — — 64-79 -15 38.7-45.0 NORTHERN ARIZONA 48-23 +25 52.8-30.0 36-31 +5 39.4-43.3 — 84-54 +30 46.4-36.7 s. Virginia Tech 56-31 +25 60.0-30.3 41-40 +1 36.6-46.7 — — 97-71 +26 46.5-38.1 LMU 35-20 +15 43.3-23.5 57-31 +26 55.9-38.7 — — 92-51 +41 50.0-30.8 at San Francisco 37-46 -9 43.8-61.5 43-30 +13 54.8-40.0 — — 80-76 +4 49.2-50.0 PEPPERDINE 30-35 -5 28.1-50.0 46-16 +30 58.1-27.3 — — 76-51 +25 42.9-39.6 at Santa Clara 41-32 +9 53.1-41.4 42-31 +9 54.2-36.1 — — 82-64 +18 53.6-38.5 SANT MARY'S 34-27 +7 53.6-35.5 33-5-43 -8 52.2-48.3 — — 74-57 +17 45.2-36.7 at Gonzaga 21-40 -19 25.8-51.7 42-43 -1 46.4-63.6 — — 74-57 +17 45.2-36.7 at Gonzaga 21-40 -19 25.8-51.7 42-43 -1 46.4-63.6 — — 74-57 +17 45.2-36.7 at Gonzaga 21-40 -19 25.8-51.7 42-43 -1 46.4-63.6 — — 63-83 -20 35.6-56.9 at Portland 39-29 +10 51.7-48.0 46-38 +8 51.6-45.8 — — 74-57 +17 45.2-36.7 at Gonzaga 21-40 -19 25.8-51.7 42-43 -1 46.4-63.6 — — 74-57 +17 45.2-36.7 at Gonzaga 21-40 -19 25.8-51.7 42-43 -1 46.4-63.6 — — 74-57 +17 45.2-36.7 at Gonzaga 21-40 -19 25.8-51.7 42-43 -1 46.4-63.6 — — 74-57 +17 45.2-36.7 at Gonzaga 21-40 -19 25.8-51.7 42-43 -1 46.4-63.6 — — 74-57 +17 45.2-36.7 at Gonzaga 21-40 -19 25.8-51.7 42-43 -1 46.4-63.6 — — 74-57 +17 45.2-36.7 at Gonzaga 21-40 -19 25.8-51.7 42-43 -1 46.4-63.6 — — 74-57 +17 45.2-36.7 at Gonzaga 21-40 -19 25.8-51.7 42-43 -1 46.4-63.6 — — 74-57 +17 45.2-36.7 at Gonzaga 21-40 -19 25.8-51.7 42-43 -1 46.4-63.6 — — 74-57 +17 45.2-36.7 at Gonzaga 21-40 -19 25.8-51.7 42-43 -1 46.4-63.6 — — 74-57 +17 45.2-36.7 at Gonzaga 21-40 -19 25.8-51.7 42-43 -1 46.4-63.6 — — 74-57 +17 45.2-36.7 at Gonzaga 34-44 47-46 +1 55.6-44	UTSA	48-28	+20	55.9-39.3	33-34	-1	46.2-39.4	_	_	_	81-62	+19	51.7-39.3
at lowa State 37-48 -11 42.4-51.7 25-35 -10 31.3-44.8 62-83 -21 36.9-48.3 JTAH 26-35 -9 29.0-46.4 35-23 +12 33.3-25.0 61-58 +3 31.1-36.5 at Weber State 36-26 +10 48.0-40.7 42-42 0 58.6-48.3 78-68 +10 53.7-44.6 At Baylor 31-40 -9 41.9-41.4 33-39 -6 35.5-48.4 64-79 -15 38.7-45.0 VORTHERN ARIZONA 48-23 +25 52.8-30.0 36-31 +5 39.4-43.3 - 84-54 +30 46.4-36.7 vs. Virginia Tech 56-31 +25 60.0-30.3 41-40 +1 36.6-46.7 97-71 +26 46.5-38.1 LMU 35-20 +15 43.3-23.5 57-31 +26 55.9-38.7 92-51 +41 50.0-30.8 at San Francisco 37-46 -9 43.8-61.5 43-30 +13 54.8-40.0 80-76 +4 49.2-50.0 PEPPERDINE 30-35 -5 28.1-50.0 46-16 +30 58.1-27.3 82-64 +18 53.6-38.5 SAINT MARY'S 34-27 +7 53.6-35.5 35-43 +8 52.2-48.3 69-70 -1 52.9-41.7 45.2-36.7 at Gonzaga 21-40 -19 25.8-51.7 42-43 -1 46.4-63.6 63-83 -20 35.6-56.9 at Portland 39-29 +10 51.7-48.0 46-38 +8 51.6-45.8 63-61 +2 41.7-42.3 SANTA CLARA 47-46 +1 55.6-44.1 49-33 +16 60.6-31.0 96-79 +17 53.3-39.3 43-30 +13 53.6-45.8 63-61 +2 41.7-42.3 SANTA CLARA 47-46 +1 55.6-44.1 49-33 +16 60.6-31.0 96-79 +17 53.3-33. at San Francisco 48-39 +9 48.6-45.2 39-60 -21 35.5-72.0 - 87-99 +12 42.4-57.1 at Saint Mary's 30-40 -4 51.7-48.5 32-34 -2 33.3-52.2 68-74 -6 41.9-50.0 SAN FRANCISCO 48-39 +9 48.6-45.2 39-60 -21 35.5-72.0 - 87-99 +12 42.4-57.1 at Saint Mary's 30-45.4 at LMU	CS NORTHRIDGE	46-40	+6	42.4-46.4	41-35	+6	51.6-38.9	_	_	_	87-75	+12	46.9-42.2
JTAH 26-35 -9 29.0-46.4 35-23 +12 33.3-25.0 — — 61-58 +3 31.1-36.5 at Weber State 36-26 +10 48.0-40.7 42-42 0 58.6-48.3 — — 78-68 +10 53.7-44.6 53.7-44.6 54.5 at Baylor 31-40 -9 41.9-41.4 33-39 -6 35.5-36.4 — — 64-79 -15 38.7-45.0 NORTHERN ARIZONA 48-23 +25 52.8-30.0 36-31 +5 39.4-43.3 — — 84-54 +30 46.4-53.8 .1 s. Virginia Tech 56-31 +25 60.0-30.3 41-40 +1 36.6-46.7 — — 97-71 +26 46.5-38.1 s. MU 35-20 +15 43.3-23.5 57-31 +26 55.9-38.7 — — 92-51 +41 50.0-30.8 at Santa Clara 41-32 +9 53.1-41.4 42-31 +9 54.2-36.1 — — 80-76 +4 49.2-50.0 PEPPERDINE 30-35 -5 28.1-50.0 46-16 +30 58.1-27.3 — — 76-51 +25 42.9-39.6 at Santa Clara 41-32 +9 53.1-41.4 42-31 +9 54.2-36.1 — — 82-64 +18 53.6-38.5 SANT MARY'S 34-27 +7 53.6-35.5 35-43 -8 52.2-48.3 — — 69-70 -1 52.9-41.7 at Gonzaga 21-40 -19 25.8-51.7 42-43 -1 46.4-63.6 — — 63-83 -20 35.6-56.9 at Pepperdine 20-31 -11 31.3-39.3 43-30 +13 53.6-45.8 — — 63-61 +2 41.7-42.3 SANTA CLARA 47-46 +1 55.6-44.1 49-33 +16 60.6-31.0 — — 87-99 +17 58.3-81.1 TATE at LIMU	vs. Montana	42-31	+11	62.5 -48.0	43-29	+14	44.1-29.2	_	_	_	85-60	+25	51.7-38.8
at Weber State 36-26 +10 48.0-40.7 42-42 0 56.6-48.3 — — 78-68 +10 53.7-44.6 EASTERN NM 44-29 +15 48.6-37.5 51-33 +18 58.3-35.3 — — 95-62 +33 53.5-36.4 at Baylor 31-40 -9 41.9-41.4 33-39 -6 35.5-48.4 — — 64-79 -15 38.7-45.0 VORTHERN ARIZONA 48-23 +25 52.8-30.0 36-31 +5 39.4-43.3 — — 84-54 +30 46.4-36.7 vs. Virginia Tech 56-31 +225 60.0-30.3 41-40 +1 36.6-46.7 — — 97-71 +26 46.5-38.1 LMU 35-20 +15 43.3-23.5 57-31 +26 55.9-38.7 — — 92-51 +41 50.0-30.8 PEPPERDINE 30-35 -5 28.1-50.0 46-16 +30 58.1-27.3 — — 76-51 +25 42.9-39.6 at Santa Clara 41-32 +9 53.1-41.4 42-31 +9 54.2-36.1 — — 82-64 +18 53.6-38.5 SAINT MARY'S 34-27 +7 53.6-35.5 35-43 -8 52.2-48.3 — — 69-70 -1 52.9-41.7 SAN DIEGO 43-31 +12 48.5-36.0 31-26 +5 41.4-37.5 — — 74-57 +17 452-36.7 at Gronzaga 21-40 -19 25.8-51.7 42-43 -1 46.4-63.6 — — 63-61 +2 41.7-42.3 at Pepperdine 20-31 -11 31.3-39.3 43-30 +13 53.6-45.8 — — 85-67 +18 51.7-46.9 SANTA CLARA 47-46 +1 55.6-44.1 49-33 +16 60.6-31.0 — — 96-79 +17 58.3-38.1 TIAM STATE at Saint Mary's 30-00000000000000000000000000000000000	at Iowa State	37-48	-11	42.4-51.7	25-35	-10	31.3-44.8	_	I —	_	62-83	-21	36.9-48.3
## ASTERN NM	UTAH	26-35	-9	29.0-46.4	35-23	+12	33.3- 25.0	_	T —	_	61-58	+3	31.1-36.5
at Baylor 31-40 -9 41.9-41.4 33-39 -6 35.5-48.4 — — 64-79 -15 38.7-45.0 NORTHERN ARIZONA 48-23 +25 52.8-30.0 36-31 +5 39.4-43.3 — — 84-54 +30 46.4-36.7 vs. Virginia Tech 56-31 +25 60.0-30.3 41-40 +1 36.6-46.7 — — 97-71 +26 46.5-38.1 LMU 35-20 +15 43.3-23.5 57-31 +26 55.9-38.7 — — 92-51 +41 50.0-30.8 at San Francisco 37-46 -9 43.8-61.5 43-30 +13 54.8-40.0 — — 80-76 +4 49.2-50.0 PEPPERDINE 30-35 -5 28.1-50.0 46-16 +30 58.1-27.3 — — 76-51 +25 42.9-39.6 at Santa Clara 41-32 +9 53.1-41.4 42-31 +9 54.2-36.1 — — 82-64 +18 53.6-38.5 SAINT MARY'S 34-27 +7 53.6-35.5 35-43 -8 52.2-48.3 — — 69-70 -1 52.9-41.7 SAN DIEGO 43-31 +12 48.5-36.0 31-26 +5 41.4-37.5 — — 74-57 +17 45.2-36.7 at Gonzaga 21-40 -19 25.8-51.7 42-43 -1 46.4-63.6 — — 63-83 -20 35.6-56.9 at Portland 39-29 +10 51.7-48.0 46-38 +8 51.6-45.8 — — 85-67 +18 51.7-46.9 at Pepperdine 20-31 -11 31.3-39.3 43-30 +13 53.6-45.8 — — 66-70 +17 58.3-38.1 at San Diego 36-40 -4 51.7-48.5 32-34 -2 33.3-52.2 — — 68-74 -6 41.9-50.0 JTAH STATE at LIMU	at Weber State	36-26	+10	48.0-40.7	42-42	0	58.6-48.3	_	l —	_	78-68	+10	53.7-44.6
NORTHERN ARIZONA 48-23 +25 52.8-30.0 36-31 +5 39.4-43.3 — — 84-54 +30 46.4-36.7 INDICATE SET INSTITUTE SET INST	EASTERN NM	44-29	+15	48.6-37.5	51-33	+18	58.3-35.3	_	T —	_	95-62	+33	53.5-36.4
## Page 12 ## Page 13 ## Page 14 ## Pa	at Baylor	31-40	-9	41.9-41.4	33-39	-6	35.5-48.4	_	l —	_	64-79	-15	38.7-45.0
AMU 35-20 +15 43.3-23.5 57-31 +26 55.9-38.7 — — 92-51 +41 50.0-30.8 at San Francisco 37-46 -9 43.8-61.5 43-30 +13 54.8-40.0 — — 80-76 +4 49.2-50.0 PEPPERDINE 30-35 -5 28.1-50.0 46-16 +30 58.1-27.3 — — 76-51 +25 42.9-39.6 at Santa Clara 41-32 +9 53.1-41.4 42-31 +9 54.2-36.1 — — 82-64 +18 53.6-38.5 SAINT MARY'S 34-27 +7 53.6-35.5 35-43 -8 52.2-48.3 — — 69-70 -1 52.9-41.7 SAN DIEGO 43-31 +12 48.5-36.0 31-26 +5 41.4-37.5 — — 74-57 +17 45.2-36.7 at Gonzaga 21-40 -19 25.8-51.7 42-43 -1 46.4-63.6 — — 63-83 -20 35.6-56.9 at Portland 39-29 +10 51.7-48.0 46-38 +8 51.6-45.8 — — 85-67 +18 51.7-46.9 at Pepperdine 20-31 -11 31.3-39.3 43-30 +13 53.6-45.8 — — 63-61 +2 41.7-42.3 SANTA CLARA 47-46 +1 55.6-44.1 49-33 +16 60.6-31.0 — — 96-79 +17 58.3-38.1 at San Diego 36-40 -4 51.7-48.5 32-34 -2 33.3-52.2 — — 68-74 -6 41.9-50.0 SAN FRANCISCO 48-39 +9 48.6-45.2 39-60 -21 35.5-72.0 — — 87-99 -12 42.4-57.1 but MU	NORTHERN ARIZONA	48-23	+25	52.8-30.0	36-31	+5	39.4-43.3	_	I —	_	84-54	+30	46.4-36.7
at San Francisco 37-46 -9 43.8-61.5 43-30 +13 54.8-40.0 — — 80-76 +4 49.2-50.0 PEPPERDINE 30-35 -5 28.1-50.0 46-16 +30 58.1-27.3 — — 76-51 +25 42.9-39.6 at Santa Clara 41-32 +9 53.1-41.4 42-31 +9 54.2-36.1 — — 82-64 +18 53.6-38.5 SAINT MARY'S 34-27 +7 53.6-35.5 35-43 -8 52.2-48.3 — — 69-70 -1 52.9-41.7 SAN DIEGO 43-31 +12 48.5-36.0 31-26 +5 41.4-37.5 — — 74-57 +17 45.2-36.7 at Gonzaga 21-40 -19 25.8-51.7 42-43 -1 46.4-63.6 — — 63-83 -20 35.6-56.9 at Portland 39-29 +10 51.7-48.0 46-38 +8 51.6-45.8 — — 85-67 +18 51.7-46.9 at Pepperdine 20-31 -11 31.3-39.3 43-30 +13 53.6-45.8 — — 63-61 +2 41.7-42.3 san Diego 36-40 -4 51.7-48.5 32-34 -2 33.3-52.2 — — 68-74 -6 41.9-50.0 SAN FRANCISCO 48-39 +9 48.6-45.2 39-60 -21 35.5-72.0 — — 87-99 -12 42.4-57.1 DUTAH STATE at Saint Mary's GONZAGA at LMU	vs. Virginia Tech	56 -31	+25	60.0-30.3	41-40	+1	36.6-46.7	_	l —	_	97 -71	+26	46.5-38.1
PEPPERDINE 30-35 -5 28.1-50.0 46- 16 +30 58.1-27.3 — — — 76-51 +25 42.9-39.6 at Santa Clara 41-32 +9 53.1-41.4 42-31 +9 54.2-36.1 — — 82-64 +18 53.6-38.5 SAINT MARY'S 34-27 +7 53.6-35.5 35-43 -8 52.2-48.3 — — 69-70 -1 52.9-41.7 SAN DIEGO 43-31 +12 48.5-36.0 31-26 +5 41.4-37.5 — — 74-57 +17 45.2-36.7 at Gonzaga 21-40 -19 25.8-51.7 42-43 -1 46.4-63.6 — — 63-83 -20 35.6-56.9 at Portland 39-29 +10 51.7-48.0 46-38 +8 51.6-45.8 — — 85-67 +18 51.7-46.9 at Pepperdine 20-31 -11 31.3-39.3 43-30 +13 53.6-45.8 — — 63-61 +2 41.7-42.3 SANTA CLARA 47-46 +1 55.6-44.1 49-33 +16 60.6-31.0 — — 96-79 +17 58.3-38.1 at San Diego 36-40 -4 51.7-48.5 32-34 -2 33.3-52.2 — — 68-74 -6 41.9-50.0 SAN FRANCISCO 48-39 +9 48.6-45.2 39-60 -21 35.5-72.0 — — 87-99 -12 42.4-57.1 DUTAH STATE at Saint Mary's GONZAGA at LMU	LMU	35- 20	+15	43.3- 23.5	57 -31	+26	55.9-38.7	_	_	_	92- 51	+41	50.0- 30.8
at Santa Clara	at San Francisco	37-46	-9	43.8-61.5	43-30	+13	54.8-40.0	_	l —	_	80-76	+4	49.2-50.0
SAINT MARY'S 34-27 +7 53.6-35.5 35-43 -8 52.2-48.3 — — — 69-70 -1 52.9-41.7 SAN DIEGO 43-31 +12 48.5-36.0 31-26 +5 41.4-37.5 — — 74-57 +17 45.2-36.7 at Gonzaga 21-40 -19 25.8-51.7 42-43 -1 46.4-63.6 — — 63-83 -20 35.6-56.9 at Portland 39-29 +10 51.7-48.0 46-38 +8 51.6-45.8 — — 85-67 +18 51.7-46.9 at Pepperdine 20-31 -11 31.3-39.3 43-30 +13 53.6-45.8 — — 63-61 +2 41.7-42.3 SANTA CLARA 47-46 +1 55.6-44.1 49-33 +16 60.6-31.0 — — 96-79 +17 58.3-38.1 at San Diego 36-40 -4 51.7-48.5 32-34 -2 33.3-52.2 — — 68-74 -6 41.9-50.0 SAN FRANCISCO 48-39 +9 48.6-45.2 39-60 -21 35.5-72.0 — — 87-99 -12 42.4-57.1 DITAH STATE at Saint Mary's GONZAGA at LMU	PEPPERDINE	30-35	-5	28.1-50.0	46- 16	+30	58.1-27.3	_	-	_	76-51	+25	42.9-39.6
SAN DIEGO 43-31 +12 48.5-36.0 31-26 +5 41.4-37.5 — — 74-57 +17 45.2-36.7 at Gonzaga 21-40 -19 25.8-51.7 42-43 -1 46.4-63.6 — — 63-83 -20 35.6-56.9 at Portland 39-29 +10 51.7-48.0 46-38 +8 51.6-45.8 — — 85-67 +18 51.7-46.9 at Pepperdine 20-31 -11 31.3-39.3 43-30 +13 53.6-45.8 — — 63-61 +2 41.7-42.3 SANTA CLARA 47-46 +1 55.6-44.1 49-33 +16 60.6-31.0 — — 96-79 +17 58.3-38.1 at San Diego 36-40 -4 51.7-48.5 32-34 -2 33.3-52.2 — — 68-74 -6 41.9-50.0 SAN FRANCISCO 48-39 +9 48.6-45.2 39-60 -21 35.5-72.0 — — 87-99 -12 42.4-57.1 DITAH STATE at Saint Mary's GONZAGA at LMU	at Santa Clara	41-32	+9	53.1-41.4	42-31	+9	54.2-36.1	_	_	_	82-64	+18	53.6-38.5
at Gonzaga 21-40 -19 25.8-51.7 42-43 -1 46.4-63.6 — — — 63-83 -20 35.6-56.9 at Portland 39-29 +10 51.7-48.0 46-38 +8 51.6-45.8 — — — 85-67 +18 51.7-46.9 at Pepperdine 20-31 -11 31.3-39.3 43-30 +13 53.6-45.8 — — — 63-61 +2 41.7-42.3 SANTA CLARA 47-46 +1 55.6-44.1 49-33 +16 60.6-31.0 — — 96-79 +17 58.3-38.1 at San Diego 36-40 -4 51.7-48.5 32-34 -2 33.3-52.2 — — — 68-74 -6 41.9-50.0 SAN FRANCISCO 48-39 +9 48.6-45.2 39-60 -21 35.5-72.0 — — 87-99 -12 42.4-57.1 DITAH STATE at Saint Mary's GONZAGA at LMU	SAINT MARY'S	34-27	+7	53.6-35.5	35-43	-8	52.2-48.3	_	_	_	69-70	-1	52.9-41.7
at Portland 39-29 +10 51.7-48.0 46-38 +8 51.6-45.8 — — — 85-67 +18 51.7-46.9 at Pepperdine 20-31 -11 31.3-39.3 43-30 +13 53.6-45.8 — — — 63-61 +2 41.7-42.3 SANTA CLARA 47-46 +1 55.6-44.1 49-33 +16 60.6-31.0 — — 96-79 +17 58.3-38.1 at San Diego 36-40 -4 51.7-48.5 32-34 -2 33.3-52.2 — — — 68-74 -6 41.9-50.0 SAN FRANCISCO 48-39 +9 48.6-45.2 39-60 -21 35.5-72.0 — — 87-99 -12 42.4-57.1 DITAH STATE at Saint Mary's GONZAGA at LMU	SAN DIEGO	43-31	+12	48.5-36.0	31-26	+5	41.4-37.5	_	-	_	74-57	+17	45.2-36.7
at Pepperdine 20-31 -11 31.3-39.3 43-30 +13 53.6-45.8 — — — 63-61 +2 41.7-42.3 SANTA CLARA 47-46 +1 55.6-44.1 49-33 +16 60.6-31.0 — — — 96-79 +17 58.3 -38.1 at San Diego 36-40 -4 51.7-48.5 32-34 -2 33.3-52.2 — — — 68-74 -6 41.9-50.0 SAN FRANCISCO 48-39 +9 48.6-45.2 39-60 -21 35.5-72.0 — — 87-99 -12 42.4-57.1 UTAH STATE at Saint Mary's GONZAGA at LMU	at Gonzaga	21-40	-19	25.8-51.7	42-43	-1	46.4-63.6	_	_	_	63-83	-20	35.6-56.9
SANTA CLARA 47-46 +1 55.6-44.1 49-33 +16 60.6-31.0 — — — 96-79 +17 58.3 -38.1 at San Diego 36-40 -4 51.7-48.5 32-34 -2 33.3-52.2 — — — 68-74 -6 41.9-50.0 SAN FRANCISCO 48-39 +9 48.6-45.2 39-60 -21 35.5-72.0 — — 87-99 -12 42.4-57.1 PORTLAND UTAH STATE at Saint Mary's GONZAGA at LMU	at Portland	39-29	+10	51.7-48.0	46-38	+8	51.6-45.8	_	_	_	85-67	+18	51.7-46.9
at San Diego 36-40 -4 51.7-48.5 32-34 -2 33.3-52.2 — — — 68-74 -6 41.9-50.0 SAN FRANCISCO 48-39 +9 48.6-45.2 39-60 -21 35.5-72.0 — — 87-99 -12 42.4-57.1 PORTLAND UTAH STATE at Saint Mary's GONZAGA at LMU	at Pepperdine	20-31	-11	31.3-39.3	43-30	+13	53.6-45.8	_	_	_	63-61	+2	41.7-42.3
SAN FRANCISCO 48-39 +9 48.6-45.2 39-60 -21 35.5-72.0 — — 87-99 -12 42.4-57.1 PORTLAND UTAH STATE at Saint Mary's GONZAGA at LMU	SANTA CLARA	47-46	+1	55.6-44.1	49-33	+16	60.6-31.0	_	_	_	96-79	+17	58.3 -38.1
PORTLAND JITAH STATE at Saint Mary's GONZAGA at LMU	at San Diego	36-40	-4	51.7-48.5	32-34	-2	33.3-52.2	_	_	_	68-74	-6	41.9-50.0
UTAH STATE at Saint Mary's GONZAGA at LMU	SAN FRANCISCO	48-39	+9	48.6-45.2	39-60	-21	35.5-72.0	_	_	_	87-99	-12	42.4-57.1
at Saint Mary's GONZAGA at LMU	PORTLAND												
GONZAGA at LMU	UTAH STATE												
at LMU	at Saint Mary's												
	GONZAGA												
Season Totals 38.1-33.7 +4.4 45.7-41.9 39.9-35.5 +4.5 46.1-42.9 — — 78.0-69.2 +8.8 45.9-42.4	at LMU												
	Season Totals	38.1-33.7	+4.4	45.7-41.9	39.9-35.5	+4.5	46.1-42.9			_	78.0-69.2	+8.8	45.9-42.4

^{*} Superlatives in bold

2012-13 OFFENSIVE TRENDS (BYU-OPPONENT)												
Opponent	Pts/I	Paint	Pts 0	off TO	2nd Cha	ance Pts	Fastbre	eak Pts	Bend	h Pts	Big Run	Big Lead
TENNESSEE STATE	40-18	+22	17-17	0	2-11	-9	18-2	+16	16-13	+3	9-0/7-0	19/5
GEORGIA STATE	42-24	+18	20-15	+5	7-8	-1	14-4	+10	7-6	+1	16-0/9-0	29/-
vs. Florida State	25-34	-9	15-20	-5	15-6	+9	15-4	+11	18-37	-19	12-0/13-0	-/27
vs. Notre Dame	28-30	-2	13-8	+5	19 -4	+15	4-4	0	16-10	+6	7-0/12-0	7/10
UTSA	34-22	+12	15-9	+6	11-5	+6	12-2	+10	24-6	+18	8-0/7-0	23/2
CS NORTHRIDGE	42-32	+10	14-13	+1	13-17	-4	16-0	+16	22-16	+6	12-0/8-0	12/4
vs. Montana	32-16	+16	26 -7	+19	9-7	+2	4-0	+4	19-18	+1	12-0/6-0	25/-
at Iowa State	30-32	-2	13-21	-8	8-12	-4	4-4	0	25-19	+6	5-0/12-0	2/22
UTAH	18-22	-4	13-6	+7	9-8	+1	4-0	+4	26-23	+3	6-0/7-0	3/12
at Weber State	36-30	+6	14-18	-4	6-6	0	0-0	0	14-22	-8	8-0/9-0	15/2
EASTERN NM	45-22	+23	15-11	+4	11-12	-1	17-2	+15	43 -28	+15	10-0/9-0	37/2
at Baylor	42-34	+8	16-14	+2	12-15	-3	0-4	-4	9-15	-6	9-0/12-0	11/23
NORTHERN ARIZONA	40-18	+22	18-6	+12	11-8	+3	15-6	+9	28-19	+9	18-0 /12-0	38/2
vs. Virginia Tech	40-30	+10	14-10	+4	18-10	+8	7-6	+1	17-27	-10	9-0/12-0	32/-
LMU	36-18	+18	19-8	+11	9-2	+7	12-4	+8	28-19	+9	16-0/8-0	44 /6
at San Francisco	34-28	+6	19-13	+6	12-3	+9	2-0	+2	8-12	-4	9-0/9-0	6/12
PEPPERDINE	26-22	+4	23-2	+21	14-10	+4	16-0	+16	15-15	0	12-0/8-0	25/9
at Santa Clara	36-26	+10	18-10	+8	14-9	+5	4-0	+4	12-8	+4	18-0 /6-0	21/2
SAINT MARY'S	20-22	-2	7-13	-6	10-4	+6	8-4	+4	9-16	-7	9-0/7-0	16/6
SAN DIEGO	32-18	+14	17-0	+17	11-3	+8	16-2	+14	8-9	-1	8-0/6-0	19/5
at Gonzaga	28-42	-14	19-17	+2	13-12	+1	6-5	+1	17-10	+7	7-0/12-0	-/23
at Portland	36-24	+12	24-4	+20	11-10	+1	8-4	+4	11-20	-9	7-0/5-0	21/-
at Pepperdine	26-20	+6	21-9	+12	11-4	+7	4-10	-6	10-17	-7	9-0/6-0	4/12
SANTA CLARA	50 -20	+30	17-11	+6	15-15	0	20 -4	+16	20-17	+3	9-0/5-0	23/3
at San Diego	38-32	+6	23-15	+8	2-7	-5	8-4	+4	12-15	-3	8-0/7-0	8/11
SAN FRANCISCO	32-28	+4	12-13	-1	6-5	+1	0-2	-2	24-49	-25	9-0/12-0	15/16
PORTLAND												
UTAH STATE												
at Saint Mary's												
GONZAGA												
at LMU												
Season Totals	884-668	+216	442-290	+152	279-213	+66	234-77	+157	458-466	-8		
Times Led, Record (W/L/T)	17-3/1	-5/0-0	16-4/1	-4/1-0	12-5/4	-3/2-0	16-4/1	-2/1-2	11-3/6	6-5/1-0		
Under Rose (W/L/T)	135-21/5	8-39/10-2	159-23/3	37-37/7-2	128-22/62	2-37/13-3	146-30/38	3-20/19-12	116-29/8	31-32/6-1		

^{*} Superlatives in bold



2012-13 WCC Standings (as of 2/15/13)

	Overall	Pct	WCC	Pct
Gonzaga	24-2	.923	11-0	1.000
Saint Mary's	21-5	.808	10-2	.833
BYU	18-8	.692	8-4	.667
Santa Clara	18-8	.692	6-5	.545
San Diego	13-14	.481	6-6	.500
Pepperdine	12-13	.480	4-8	.333
San Francisco	11-14	.440	4-8	.333
Portland	10-17	.370	3-9	.250
Loyola Marymount	8-17	.320	1-11	.083

WCC Players of the Week

Nov. 12	Kevin Foster, Santa Clara
Nov. 19	Johnny Dee, San Diego
Nov. 26	Elias Harris, Gonzaga
Dec. 3	Cole Dickerson, San Francisco
Dec. 10	Johnny Dee, San Diego
Dec. 17	Brandon Davies, BYU
Dec. 24	Marc Trasolini, Santa Clara
Dec. 31	Tyler Haws, BYU
Jan. 7	Kelly Olynyk, Gonzaga
Jan. 14	Tyler Haws, BYU
Jan. 21	Kevin Foster, Santa Clara
Jan. 28	Beau Levesque, Saint Mary's
Feb. 4	Matt Carlino. BYU

2012-13 WCC Preseason Poll

Te	eam (First Place Votes)	Points
1.	Gonzaga (7)	63
2.	BYU (1)	55
3.	Saint Mary's (1)	52
4.	Loyola Marymount	37
5.	San Diego	36
6.	Santa Clara	35
7.	San Francisco	19
8.	Portland	15

2012-13 Preseason All-WCC Team

Player	School	Yr.	Pos.
Gary Bell, Jr.	Gonzaga	So.	G
Brandon Davies	BYU	Sr.	F
Johnny Dee	San Diego	So.	G
Matthew Dellavedova	Saint Mary's	Sr.	G
Sam Dower	Gonzaga	Jr.	С
Kevin Foster	Santa Clara	Sr.	G
Elias Harris	Gonzaga	Sr.	F
Stephen Holt	Saint Mary's	Jr.	G
Anthony Ireland	Loyola Marymount	Jr.	G
Kevin Pangos	Gonzaga	So.	G

TEAM	All	01
WCC Stats (2/15/13)	All	Conf
Scoring Offense	1st	1st
Scoring Defense	7th	5th
Scoring Margin	4th	3rd
FT Percentage	3rd	4th
FG Percentage	3rd	3rd
FG Percentage Defense	5th	5th
3FG Percentage	7th	4th
3FG Percentage Defense	3rd	5th
3-Point FG Made/Game	7th	6th
Rebounding Offense	1st	1st
Rebounding Defense	8th	6th
Rebounding Margin	3rd	5th
Blocked Shots	7th	9th
Assists	1st	2nd
Steals	1st	1st
Turnover Margin	2nd	1st
Assist/Turnover Ratio	2nd	2nd
Offensive Rebounds	3rd	5th
Defensive Rebounds	1st	1st
Defensive Reb Pct	2nd	2nd
Offensive Reb Pct	6th	8th
NCAA Stats (2/14/13)	Rank	Actual
Won-Lost Percentage	74	769.2
Scoring Offense	5	78.0
Scoring Defense	235	69.2
Scoring Margin	59	8.8
Field-Goal Percentage	60	45.9
Field-Goal Pct Defense	171	42.4
3-Point Field Goals/Game	205	5.8
3-Point Field-Goal Pct	176	33.6
3-Point FG Defense	196	33.9
Free-Throw Percentage	78	72.1
Rebound Margin	78	3.6
Assists Per Game	15	16.2
Assist Turnover Ratio	22	1.32
Blocked Shots Per Game	262	2.7
Steals Per Game	17	9.0
Turnovers Per Game	72	12.2
Turnover Margin	41	2.7

INDIVIDUAL		
WCC (2/15/13)	Top BYU player - All	Top BYU player - Conf
Scoring	Tyler Haws - 1st	Tyler Haws - 1st
Rebounding	Brandon Davies - 4th	Brandon Davies - 3rd
FG Percentage	Brandon Davies - 4th	Brandon Davies - 7th
Assists	Matt Carlino - 6th	Matt Carlino - 4th
FT Percentage	Tyler Haws - 3rd	Tyler Haws - 7th
Steals	Matt Carlino - 3rd	Matt Carlino - 1st
3FG Percentage	Tyler Haws - T12th	Matt Carlino - 15th
3FG Made/Game	_	Matt Carlino - T9th
Blocked Shots	Brandon Davies - 5th	Nate Austin - 11th
Assist/TO Ratio	Matt Carlino - 6th	Matt Carlino - 5th
Offensive Rebounds	Josh Sharp - 9th	Josh Sharp - 5th
Defensive Rebounds	Brandon Davies - 3rd	Brandon Davies - 3rd
Minutes Played	Tyler Haws - 3rd	Tyler Haws - 2nd
NCAA Stats (2/14/13)	BYU Player - Rank	Actual
Points Per Game	Tyler Haws - 10	20.7
	Brandon Davies - 53	17.8
Field Goal Percentage	Brandon Davies - 51	53.1
	Tyler Haws - 130	47.3
Free Throw Percentage	Tyler Haws - 32	86.8
Rebounds Per Game	Brandon Davies - 113	7.9
Assists Per Game	Matt Carlino - 106	4.4
Blocked Shots Per Game	Brandon Davies - 229	1.12
Steals Per Game	Matt Carlino - 48	2.08
Assist/Turnover Ratio	Matt Carlino - 112	1.87
Double-Doubles	Brandon Davies - 52	8

BYU BASKETBALL						ROSTER	R AND CAREER HIGHS
No. Name	Pos.	Ht.	Wt.	Yr.	Hometown (Previous School)	Pronunciations	
0 Brandon Davies	F	6-9	235	Sr.	Provo, Utah (Provo HS)	- AGUSTIN AMBROSINO	ANSON WINDER
1 Raul Delgado	G	6-2	195	Jr.	Chihuahua, Mexico (Western Neb. CC)	- AH-go-steen ahm-bro-	ANSON WINDER AN-sun WINE-der
2 Craig Cusick	G	6-2	185	Sr.	Orem, Utah (Utah)	SEE-no	7 II V Sail VVIIVE aci
3 Tyler Haws	G	6-5	200	So.	Alpine, Utah (Lone Peak HS)	_	BROCK ZYLSTRA
5 Agustin Ambrosino	F	6-8	225	Jr.	Cordoba, Argentina (Salt Lake CC)	MATT CARLINO	ZIL-stra
10 Matt Carlino	G	6-2	175	So.	Scottsdale, Ariz. (Bloomington South HS)	car-LEE-no	
12 Josh Sharp	F	6-7	185	So.	Highland, Utah (Utah)	- RAUL DELGADO	TERRY NASHIF
13 Brock Zylstra	G	6-6	210	Sr.	La Verne, Calif. (Bonita HS)	rah-OOL del-GAH-doh	NASH-if
20 Anson Winder	G	6-3	195	So.	Las Vegas, Nev. (Bishop Gorman HS)	_	
23 Cory Calvert	G	6-3	185	Fr.	Parker, Colo. (Chaparral HS)	IAN HARWARD	ROBERT RAMOS
30 Cooper Ainge	G	6-0	175	Fr.	Wellesley, Mass. (Wellesley HS)	- HAR-word	RAY-mus
33 Nate Austin	F	6-10	230	So.	Alpine, Utah (Lone Peak HS	_	
42 Ian Harward	С	6-11	215	Fr.	Orem, Utah (Orem HS)	_	
44 Bronson Kaufusi	F	6-7	260	Fr.	Provo, Utah (Timpview HS)		
Head Casabi Dava Dasa	Otlo	/	- 1000			•	

Head Coach: Dave Rose, 8th year (Houston, 1983)

Assistant Coaches: Terry Nashif (BYU, 2005); Tim LaComb (Utah, 2006); Mark Pope (Kentucky, 1996)

Director of Basketball Operations: Mike Hall (BYU, 2005)

Coordinator of Player Development: Garrett Faucette (BYU, 2008)

Team Trainer: Robert Ramos (BYU, 1995)

201	2-13 SEASON ANI	CAREE	R HIGHS		
#	Player		Points	Rebounds	Assists
0	Brandon Davies	Season: Career:	33 at Weber State same	17 at Baylor 22 vs. San Diego (11-12)	6 vs. Montana 6, 3 times, last vs. Montana (12-13)
1	Raul Delgado	Season: Career:	11 vs. NAU same	6 vs. ENMU same	3 vs. ENMU same
2	Craig Cusick	Season: Career:	12 vs. San Francisco 12, 3 times, last vs. USF (12-13)	8 vs. UTSA same	6 vs. ENMU 8 vs. Weber State (11-12), vs. Iona (11-12)
3	Tyler Haws	Season: Career:	42 vs. Virginia Tech same	9 vs. FSU, vs. LMU 11, twice, last at UTEP (09-10)	5 vs. GSU, vs. FSU, vs. SCU 6 vs. Idaho State (09-10)
5	Agustin Ambrosino	Season: Career:	14 vs. ENMU same	8 vs. ENMU same	2 vs. UTSA, vs. ENMU, vs. NAU same
10	Matt Carlino	Season: Career:	28 vs. Santa Clara 30 at San Francisco (11-12)	7 at San Francisco 7, 3 times, last at USF (12-13)	10 vs. TSU 11 vs. Buffalo (11-12)
12	Josh Sharp	Season: Career:	14 at Gonzaga, vs. Santa Clara same	12 vs. LMU same	2, 5 times, last at San Diego 3 vs. Longwood (11-12)
13	Brock Zylstra	Season: Career:	18 vs. San Francisco 26 vs. Buffalo (11-12)	8 vs. Santa Clara 9 vs. Portland (11-12)	6 vs. Pepperdine same
20	Anson Winder	Season: Career:	10 at Santa Clara 20 vs. Buffalo (11-12)	4 at Santa Clara, vs. Saint Mary's 6 at San Francisco (11-12)	3 vs. ENMU 9 vs. Northern Arizona (11-12)
23	Cory Calvert	Season: Career:	10 vs. ENMU same	3 vs. Virginia Tech same	2 vs. FSU, vs. ENMU, vs. Virginia Tech same
33	Nate Austin	Season: Career:	9 at Gonzaga 15 vs. Weber State (11-12)	9 vs. San Diego 10 at Gonzaga (11-12)	4 vs. ENMU same
42	lan Harward	Season: Career:	7 vs. Notre Dame same	5 vs. Virginia Tech same	1 vs. Montana same
44	Bronson Kaufusi	Season: Career:	5 vs. San Francisco same	5 vs. San Diego same	1 at Pepperdine same

GEOGRAPHIC BREAKDOWN	
Argentina	Agustin Ambrosino
Mexico	Raul Delgado
Arizona	Matt Carlino
California	Brock Zylstra
Colorado	Cory Calvert
Massachusetts	Cooper Ainge
Nevada	Anson Winder
Utah	Nate Austin, Brandon Davies, Craig Cusick, Ian Harward, Tyler Haws, Josh Sharp

CLASS BREAKDOWN								
Seniors	Juniors	Sophomores	Freshmen					
Craig Cusick Brandon Davies Brock Zylstra	Agustin Ambrosino Raul Delgado	Nate Austin Matt Carlino Tyler Haws Josh Sharp Anson Winder	Cooper Ainge* Cory Calvert Ian Harward					
*Redshirting in 2012-13								

BYU BASKETBALL

CAREER HIGHLIGHTS

- · 203-62 overall record (second all-time at BYU in wins) for a BYU record .766 winning percentage
- · With 185 victories through first seven seasons is fourth all-time for best career starts by wins in NCAA history
- · With 159 victories through first six seasons is tied for third all-time for best career starts by wins in NCAA history
- Fourth among active coaches in career winning percentage, behind Roy Williams, Mark Few and John Calipari and ahead of Thad Matta and Mike Krzyzewski
- Four Mountain West Conference regular season titles, a BYU and MWC record
- Three-time MWC Coach of the Year (2006, 2007, 2011)
- Two-time USBWA District VIII Coach of the Year (2006, 2011)
- · Naismith Coach of the Year Finalist in 2011
- Finalist for the Clair Bee Award in 2010
- · Honorable Mention for National Coach of the Year by Scout.com (2006)
- · Six-consecutive trips to the NCAA Tournament, a BYU record
- · Six-consecutive 25-win seasons, a BYU record
- BYU basketball has 11 25-win seasons in its 110-year history and Rose has been the head coach of six of those teams
- · Holds top two spots for wins in a season in BYU history with 32 in 2010-11 and 30 in 2009-10
- Only BYU coach to win at least 20 games in each of his first seven seasons
- Took BYU to the Sweet 16 in 2011 for the first time since 1981
- · Coached Jimmer Fredette, the 2011 Consensus National Player of the Year (received the Wooden Award, Naismith Trophy, Oscar Robertson Trophy and other national awards)

COACHING EXPERIENCE

- BYU Head Coach (2005-present)
- BYU Associate Head Coach (2000-2005)
- BYU Assistant Coach (1997-2000)
- Dixie State Head Coach (1990-1997)
- Dixie State Assistant Coach (1987-1990)
- · Assistant coach at Pine View High School (1986-87)
- · Head coach at Millard High School (1983-86)

SERVICE

- · A member of the National Coaches vs. Cancer Council that includes Mike Krzyzewski (Duke), Roy Williams (North Carolina), Jim Boeheim (Syracuse) and Mike Brey (Notre Dame)
- · Assisting with the Hope Lodge, a facility to be constructed in Salt Lake City to house families of cancer patients
- · NABC Game Pillar Award for Service in 2008
- 63rd recipient of the Dale Rex Memorial Award
- · Honorary Chair of the Children with Cancer Christmas Foundation
- · Was the first coach in the state of Utah to participate in the American Cancer Society's nationwide Coaches vs. Cancer campaign
- Lobbied before Congress for more funding for cancer research in September 2010

EDUCATION

Houston (1983, B.A.)

PLAYING CAREER

- · Played baseball and basketball at Dixie State College
- Played for Houston from 1980-83 (played in 1980-81 and 82-83, redshirted in 1981-82)
- Co-Captain on the famous "Phi-Slamma Jamma" team that featured Hakeem (then Akeem) Olajuwon and
- · Helped Houston achieve a No. 1 ranking and reach the national championship game in 1983

MISSION

• Manchester England (1977-79)

PERSONAL/FAMILY

- · Wife: Chervl
- · Children: Daughter Chanell and husband Brock Reichner, son Garrett and wife Brooke, daughter Taylor
- Dave and Cheryl Rose have seven grandchildren

ROSE'	S BYU	COACH	HING LE	DGER								
Season	Overall	Pct.	Home	Pct.	Away	Pct.	Neutral	Pct.	Conf.	Pct.	Tourney	NCAA/NIT
05-06	20-9	.690	14-1	.933	5-7	.417	1-2	.500	12-4	.750	0-1	0-1 NIT
06-07	25-9	.735	17-0	1.000	6-7	.462	2-2	.500	13-3	.813	2-1	0-1 NCAA
07-08	27-8	.771	16-0	1.000	9-3	.615	3-3	.500	14-2	.875	2-1	0-1 NCAA
08-09	25-8	.758	14-2	.875	8-5	.750	2-3	.400	12-4	.750	1-1	0-1 NCAA
09-10	30-6	.833	15-1	.938	10-4	.714	5-1	.833	13-3	.813	1-1	1-1 NCAA
10-11	32-5	.865	13-1	.929	10-1	.909	9-3	.750	14-2	.875	2-1	2-1 NCAA
11-12	26-9	.743	13-3	.813	8-3	.727	5-3	.625	12-4	.750	1-1	1-1 NCAA
12-13	18-8	.692	11-2	.846	5-4	.556	2-2	.500	8-4	.667	0-0	_
Totals	203-62	.766	113-10	.919	61-34	.642	29-18	.617	98-26	.790	9-7	4-7



Scan to view Rose's profile on BYUcougars.com



NUMBER OF YEARS (T				
Coach, School	Yrs.	W	L	Pct.
Steve Prohm, Murray State	1	31	2	.939
Andy Toole, Robert Morris	2	44	25	.638
Shaka Smart, VCU	3	84	28	.750
John Groce, Illinois	4	85	56	.603
Brad Stevens, Butler	5	139	40	.777

Andy Toole, Robert Morris	2	44	25	.638
Shaka Smart, VCU	3	84	28	.750
John Groce, Illinois	4	85	56	.603
Brad Stevens, Butler	5	139	40	.777
Anthony Grant, Alabama	6	139	64	.685
Dave Rose, BYU	7	185	54	.774
Sean Miller, Arizona	8	189	82	.697
Jamie Dixon, Pittsburgh	9	238	77	.756
Mike Anderson, Arkansas	10	218	112	.661
Randy Bennett, Saint Mary's	11	235	118	.666
Thad Matta, Ohio State	12	323	96	.771
Mark Few, Gonzaga	13	342	90	.792
Bruce Weber, Kansas State	14	313	155	.669
Mark Gottfried, NC State	15	303	167	.645

BEST CAREER STA	ARTS BY WI	NS, 7	SEAS	ONS
Coach, School	Date	W	L	Pct.
Mark Few, Gonzaga	2000-06	188	41	.821
Jamie Dixon, Pittsburgh	2004-10	188	54	.777
Everett Case, NC State	1947-53	187	45	.806
Dave Rose, BYU	2006-12	185	54	.774
Roy Williams, Kansas	1989-95	184	51	.783
Thad Matta, Butler, Xavier, OSU	2001-07	183	53	.775
Larry Brown, UCLA & Kansas	1980-81, 84-88	172	60	.741

	RO	SE'S MIL	ESTONE VICTO	ORIES	
	Win	Date	Opponent	Score	Record
	25	12/06/06	San Jose State	81-69	25-11 (.694)
	50	11/23/07	vs. No. 6 Louisville	78-76	50-18 (.735)
	75	11/20/08	North Florida	74-41	75-26 (.743)
	100	11/20/09	at Hawaii	83-65	100-34 (.746)
	125	03/06/10	at TCU	107-77	125-38 (.767)
	150	02/09/11	at Air Force	90-52	150-42 (.781)
	175	01/16/12	at San Diego	82-63	175-49 (.781)
_	200	01/19/12	San Diego	74-57	200-59 (.772)

BRANDON DAVIES BRANDON DAVIES

0 - BRANDON DAVIES

6-9 • 235 • SENIOR • FORWARD • PROVO, UTAH (PROVO HS)

BYUcougars.com

2012-13 SEASON - PPG: 17.8 RPG: 7.9 APG: 2.4 SPG: 1.5 BPG: 1.2 FG%: .531 3FG%: .273 FT%: .656

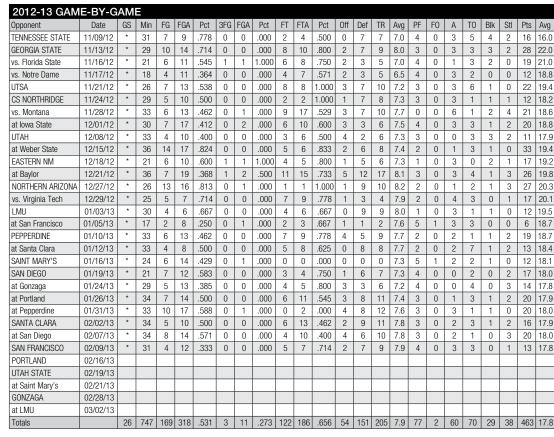
Last Time Out

• Finished with 13 points, 9 rebounds, 3 assists and 1 steal against San Francisco

- Has scored in double figures in 25 of 26 games and shot .500 or better in 16 of 26 games
 Has 8 double-doubles this season including 4-straight against Portland, Pepperdine, Santa Clara and San Diego
- Had 27 points, 10 rebounds and 3 steals vs. Northern Arizona
- Totaled 26 points, 17 rebounds, 3 assists, 1 blocks and 3 steals at Baylor ... hit 11 of 15 from the free throw line
- Posted a career-high 33 points, including 18 in the first half, against Weber State
- · Has dished out 3 or more assists 12 different times this season
- Scored 21 points and added 10 rebounds, 6 assists, 2 blocks and 4 steals vs. Montana
- Scored 22 points on 10 of 14 shooting from the field and 8 of 10 from the free throw line and added 9 boards, 3 assists, 3 blocks and 2 steals vs. Georgia State
- · Named to the Wooden Award Preseason Top 50 list, the Lute Olson Preseason All-America team and the preseason All-WCC Team

Other

- Mother is Linda Kathleen Davies and has one brother and one sister
- Played for Craig Drury at Provo High School where he helped lead the Bulldogs to state titles as a sophomore and junior and a second-place finish as a senior



2012-13 SEASON HIGHS

PIS	33, Weber State – 12/15/12
1st H	18, WSU – 12/15/12, NAU 12/27/12
2nd H	17, at Baylor – 12/21/12
REB	17, at Baylor – 12/21/12
AST	6, vs. Montana – 11/28/12
STL	4, vs. Montana – 11/28/12
BLK	4, Tennessee State – 11/9/12
FGM	14, Weber State – 12/15/12
FGA	19, at Baylor – 12/21/12
3PM	1, 3 times, last at Baylor – 12/21/12
3PA	2, twice, last at Baylor - 12/21/12
FTM	11, at Baylor -12/21/12
FTA	17, vs. Montana – 11/28/12

PTS	33, Weber State – 12/15/12
REB	22, San Diego – 12/31/11
AST	6, 3 times, last vs. Montana –
OTI	0 1 0 11 1 0 4440

CAREER HIGHS

AST	6, 3 times, last vs. Montana – 11/28/12
STL	8, at Portland – 2/4/12
BLK	4, Tennessee State – 11/9/12
FGM	14, Weber State - 12/15/12
FGA	19, at Baylor – 12/21/12
3PM	1, four times, last at Baylor - 12/21/12
3PA	2, twice, last at Baylor - 12/21/12
FTM	15, at Pepperdine - 1/21/12

18, at Pepperdine - 1/21/12

MISCELLANE	OUS	
	12-13	Career
Double-Figure PTS	25 (18-7)	79 (62-17)
20-plus Pts	10 (7-3)	22 (16-5)
Double-Figure REB	8 (6-2)	21 (16-5)
Double-Doubles	8 (6-2)	21 (16-5)
3-plus STL	5 (2-3)	12 (6-6)
3-plus BLK	3 (3-0)	6 (6-0)
3-plus 3-point FG	0 (0-0)	0 (0-0)
Scoring Leader	8 (5-3)	20 (12-8)
Rebound Leader	17 (12-5)	47 (34-13)
Assist Leader	4 (2-2)	9 (7-2)

CAREE	R STA	usu	CS (A	LLL G	AME	S)																			
Year	GP	GS	Min	Avg	FG	FGA	Pct	3FG	FGA	Pct	FT	FTA	Pct	Off	Def	TR	Avg	PF	FO	Α	TO	Blk	Stl	Pts	Avg
2009-10	35	1	474	13.5	69	128	.539	0	1	.000	50	88	.568	30	74	104	3.0	91	1	9	47	14	13	188	5.4
2010-11	29	26	721	24.9	115	219	.525	0	0	.000	93	138	.674	63	117	180	6.2	90	4	43	44	27	20	323	11.1
2011-12	35	35	1002	28.6	196	380	.516	1	3	.333	139	210	.662	79	190	269	7.7	114	4	73	100	47	51	532	15.2
2012-13	26	26	747	28.7	169	318	.531	3	11	.273	122	186	.656	54	151	205	7.9	77	2	60	70	29	38	463	17.8
TOTAL	125	88	2944	23.6	549	1045	.525	4	15	.267	404	622	.650	226	532	758	6.1	372	11	185	261	117	122	1506	12.0

CAREER STATISTICS (CONFERENCE GAMES)																									
Year	GP	GS	Min	Avg	FG	FGA	Pct	3FG	FGA	Pct	FT	FTA	Pct	Off	Def	TR	Avg	PF	FO	Α	TO	Blk	Stl	Pts	Avg
2009-10	15	0	187	12.5	29	63	.460	0	1	.000	22	41	.537	13	35	48	3.2	35	0	3	21	5	6	80	5.3
2010-11	14	14	395	28.2	54	111	.486	0	0	.000	51	74	.689	30	72	102	7.3	46	2	29	25	16	13	159	11.4
2011-12	16	16	491	30.7	103	191	.539	0	0	.000	82	121	.678	37	92	129	8.1	54	2	35	55	25	29	288	18.0
2012-13	12	12	353	29.4	68	141	.482	0	3	.000	46	78	.590	24	70	94	7.8	39	2	23	31	7	17	182	15.2
TOTAL	57	42	1426	25.0	254	506	.502	0	4	.000	201	314	.640	104	269	373	6.5	174	6	90	132	53	65	709	12.4

BYU BASKETBALL RAUL DELGADO



1 - RAUL DELGADO

6-2 • 195 • JUNIOR • GUARD • CHIHUAHUA, MEXICO (WESTERN NEBRASKA CC)

2012-13 SEASON - PPG: 2.4 RPG: 1.1 APG: 0.6 SPG: 0.5 BPG: 0.2 FG%: .354 3FG%: .259 FT%: .800

Last Time Out

· Did not play against San Francisco

In 2012-13

- Scored a career-best points in back-to-back games against Baylor and Northern Arizona with 7 and 11 points, respectively
- · Scored a career-high 11 points against NAU while hitting 3 3-pointers, also a career high, and adding 2 blocks
- Scored 4 points and added 6 rebounds, 3 assists and 2 steals in 16 minutes against Eastern New Mexico
- · Played 12 minutes and contributed 2 points, 2 rebounds, 2 assists and 2 steals against Weber State

BYUcougars.con

Refore BYU

- Played two seasons at Western Nebraska Community College for Russell Beck and was a team captain
- As a sophomore in 2011-12 led WNCC to a 26-7 record, averaged 18.3 points, 3.2 rebounds and 1.8 steals per game while shooting .485 from the field, .433 from three and .768 from the free throw line

- Parents are Luis Raul Delgado Torres and Maria de Los Angeles Cruz Muños and has one sister
- · Lived with his adoptive family, David and Cheri Erekson and their five children, when he came to the United States

2012-13 GAM	E-BY-G	AMI																						
Opponent	Date	GS	Min	FG	FGA	Pct	3FG	FGA	Pct	FT	FTA	Pct	Off	Def	TR	Avq	PF	F0	Α	TO	Blk	Stl	Pts	Avg
TENNESSEE STATE	11/09/12		5	0	0	.000	0	0	.000	0	0	.000	0	0	0	0.0	0	0	0	0	0	1	0	0.0
GEORGIA STATE	11/13/12		10	0	1	.000	0	1	.000	0	0	.000	1	3	4	2.0	2	0	1	0	0	0	0	0.0
vs. Florida State	11/16/12		7	0	2	.000	0	1	.000	0	0	.000	0	0	0	1.3	1	0	1	0	0	0	0	0.0
vs. Notre Dame	11/17/12	DNP																						
UTSA	11/21/12		6	1	3	.333	0	0	.000	0	0	.000	0	0	0	1.0	1	0	1	0	0	0	2	0.5
CS NORTHRIDGE	11/24/12	DNP																						
vs. Montana	11/28/12		10	2	3	.667	1	2	.500	0	0	.000	0	0	0	0.8	2	0	1	0	0	1	5	1.4
at Iowa State	12/01/12		10	1	4	.250	0	1	.000	0	0	.000	1	1	2	1.0	1	0	0	1	0	0	2	1.5
UTAH	12/08/12		1	0	1	.000	0	1	.000	0	0	.000	1	0	1	1.0	0	0	0	0	0	0	0	1.3
at Weber State	12/15/12		12	1	2	.500	0	1	.000	0	0	.000	0	2	2	1.1	2	0	2	0	0	2	2	1.4
EASTERN NM	12/18/12		16	2	6	.333	0	2	.000	0	1	.000	1	5	6	1.7	3	0	3	3	0	2	4	1.7
at Baylor	12/21/12		17	2	5	.400	1	2	.500	2	2	1.000	0	2	2	1.7	2	0	0	0	0	0	7	2.2
NORTHERN ARIZONA	12/27/12		17	4	7	.571	3	5	.600	0	0	.000	0	0	0	1.5	0	0	2	0	2	1	11	3.0
vs. Virginia Tech	12/29/12		17	2	4	.500	1	3	.333	0	0	.000	1	2	3	1.7	3	0	0	1	0	1	5	3.2
LMU	01/03/13		9	2	6	.333	1	4	.250	2	2	1.000	1	0	1	1.6	4	0	0	2	0	1	7	3.5
at San Francisco	01/05/13		6	0	1	.000	0	1	.000	0	0	.000	0	0	0	1.5	0	0	1	0	0	0	0	3.2
PEPPERDINE	01/10/13		5	0	2	.000	0	2	.000	0	0	.000	0	0	0	1.4	1	0	0	1	0	0	0	3.0
at Santa Clara	01/12/13		0	0	0	.000	0	0	.000	0	0	.000	0	0	0	1.3	0	0	0	0	0	0	0	2.8
SAINT MARY'S	01/16/13	DNP																						
SAN DIEGO	01/19/13		2	0	0	.000	0	0	.000	0	0	.000	0	0	0	1.2	0	0	0	0	0	0	0	2.6
at Gonzaga	01/24/13		1	0	0	.000	0	0	.000	0	0	.000	0	0	0	1.2	0	0	0	0	0	0	0	2.5
at Portland	01/26/13	DNP																						
at Pepperdine	01/31/13	DNP																						
SANTA CLARA	02/02/13		2	0	1	.000	0	1	.000	0	0	.000	0	0	0	1.1	0	0	0	0	1	0	0	2.4
at San Diego	02/07/13	DNP																						
SAN FRANCISCO	02/09/13	DNP																						
PORTLAND	02/16/13																							
UTAH STATE	02/19/13																							
at Saint Mary's	02/21/13																							
GONZAGA	02/28/13																							
at LMU	03/02/13																							
Totals		0	153	17	48	.354	7	27	.259	4	5	.800	6	15	21	1.1	22	0	12	8	3	9	45	2.4

CAREE	R STA	TIST	ICS (A	LL G	AMES	S)																			
Year	GP	GS	Min	Avg	FG	FGA	Pct	3FG	FGA	Pct	FT	FTA	Pct	Off	Def	TR	Avg	PF	FO	Α	TO	Blk	Stl	Pts	Avg
2012-13	19	0	153	8.1	17	48	.354	7	27	.259	4	5	.800	6	15	21	1.1	22	0	12	8	3	9	45	2.4
2012-13	19	0	153	8.1	17	48	.354	7	27	.259	4	5	.800	6	15	21	1.1	22	0	12	8	3	9	45	2.4

CAREE	R ST/	ATIST	ics (c	CONF	EREN	ICE G	AME	S)																	
Year	GP	GS	Min	Avg	FG	FGA	Pct	3FG	FGA	Pct	FT	FTA	Pct	Off	Def	TR	Avg	PF	FO	Α	TO	Blk	Stl	Pts	Avg
2012-13	7	0	25	3.6	2	10	.200	1	8	.125	2	2	1.000	1	0	1	0.1	5	0	1	3	1	1	7	1.0
2012-13	7	0	25	3.6	2	10	.200	1	8	.125	2	2	1.000	1	0	1	0.1	5	0	1	3	1	1	7	1.0

2012	-13 SEASON HIGHS
PTS	11, NAU – 12/27/12
1st H	5, VT - 12/29/12
2nd H	8, NAU - 12/27/12
REB	6, ENMU – 12/18/12
AST	3, ENMU - 12/18/12
STL	2, twice, last vs. ENMU - 12/18/12
BLK	2, NAU - 12/27/12
FGM	4, NAU – 12/27/12
FGA	7, NAU – 12/27/12
3PM	3, NAU - 12/27/12
3PA	5, NAU - 12/27/12
FTM	2, Baylor – 12/21/12, LMU – 1/3/13
FTA	2, Baylor – 12/21/12, LMU – 1/3/13

OUS	
12-13	Career
1 (1-0)	1 (1-0)
0 (0-0)	0 (0-0)
0 (0-0)	0 (0-0)
0 (0-0)	0 (0-0)
0 (0-0)	0 (0-0)
0 (0-0)	0 (0-0)
1 (1-0)	0 (0-0)
0 (0-0)	0 (0-0)
0 (0-0)	0 (0-0)
0 (0-0)	0 (0-0)
	12-13 1 (1-0) 0 (0-0) 0 (0-0) 0 (0-0) 0 (0-0) 0 (0-0) 1 (1-0) 0 (0-0) 0 (0-0)

BYU BASKETBALL CRAIG CUSICK

2 - CRAIG CUSICK

6-2 • 185 • SENIOR • GUARD • OREM, UTAH (UTAH)

2012-13 SEASON - PPG: 4.0 RPG: 2.3 APG: 2.1 SPG: 0.9 BPG: 0.0 FG%: .417 3FG%: .407 FT%: .647

Last Time Out

· Tied career highs with 12 points, 4 steals and 3 made threes against USF and added 3 assists and 3 boards

n 2012-13

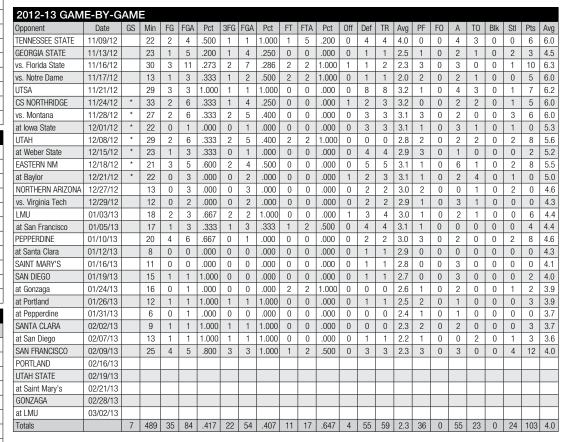
- Has hit a three in 15 of 26 games, and posted 2-plus assists in 19 of 26 games this season
- Tied his career highs with 12 points, 4 steals and 3 threes against San Francisco
- · Contributed a season-high 6 assists, 8 points, 5 rebounds and 2 steals against Eastern New Mexico
- Totaled 6 points, 3 rebounds, 2 assists and 3 steals vs. Montana
- · Posted 7 points on 3 of 3 shooting, a career-high 8 rebounds, 4 assists and 1 steal vs. UTSA
- · Scored 10 points and added 2 rebounds and 3 assists vs. Florida State

In 2011-12

- · Named Academic All-WCC and to the NABC Honors Court and received Silver Honors on the WCC Commissioner's Honor Roll
- Posted season highs of 12 points, 4 rebounds, 8 assists and 4 steals

Other

- Parents are Randy and Debbie Cusick
- · Wife's name is Sadie



2012-13 SEASON HIGHS

P15	12, San Francisco – 2/9/13
1st H	5 vs. Utah – 12/8/12
2nd H	10, vs. Florida State – 11/16/12
REB	8, vs. UTSA - 11/21/12
AST	6, ENMU – 12/18/12
STL	4, San Francisco – 2/9/13
BLK	_
FGM	4, Pepp - 1/10/13, USF - 2/9/13
FGA	11, vs. Florida State – 11/16/12
3PM	3, San Francisco - 2/9/13
3PA	7, vs. Florida State – 11/16/12
FTM	2, 4 times, last vs. Gonzaga - 1/24/13
FTA	5, Tennessee State – 11/9/12

PTS 12 3 times last vs

P15	12, 3 times, tast vs. USF – 2/9/13
REB	8, vs. UTSA - 11/21/12
AST	8, 2 times, last vs. lona – 3/13/12
STL	4, at Portland - 2/4/12, USF - 2/9/13
BLK	_
FGM	4, 3 times, last vs. USF - 2/9/13
FGA	11, vs. Florida State – 11/16/12
3PM	3, 3 times, last vs. USF - 2/9/13
3PA	7, vs. Florida State – 11/16/12
FTM	4, twice, last at Pepperdine - 1/21/12
FTA	6. at Pepperdine – 1/21/12

MISCELLANEOUS Career 12-13 Double-Figure PTS 2(0-2)5 (2-3) 20-plus Pts 0(0-0)0(0-0)Double-Figure REB 0 (0-0) 0 (0-0) Double-Doubles 0(0-0)0 (0-0) 3-plus STL 3 (2-1) 2(1-1)3-plus BLK 0 (0-0) 0 (0-0) 3-plus 3-point FG 1 (0-1) 3 (1-2) Scoring Leader 0 (0-0) 0 (0-0) Rebound Leader 0(0-0)0(0-0)Assist Leader 3 (2-1) 9 (5-4)

CAREE	r sta	TIST	CS (A	ALL G	AMES	S)																			
Year	GP	GS	Min	Avg	FG	FGA	Pct	3FG	FGA	Pct	FT	FTA	Pct	Off	Def	TR	Avg	PF	FO	Α	TO	Blk	Stl	Pts	Avg
2011-12	35	3	588	16.8	33	89	.371	22	58	.379	22	34	.647	5	47	52	1.5	39	0	74	25	0	29	110	3.1
2012-13	26	7	489	18.8	35	84	.417	22	54	.407	11	17	.647	4	55	59	2.3	36	0	55	23	0	24	103	4.0
TOTAL	61	10	1077	17.7	68	173	.393	44	112	.393	33	51	.647	9	102	111	1.8	75	0	129	48	0	53	213	3.5

CAREE	R STA	TIST	ICS (C	ONF	EREN	ICE G	AME	S)																	
Year	GP	GS	Min	Avg	FG	FGA	Pct	3FG	FGA	Pct	FT	FTA	Pct	Off	Def	TR	Avg	PF	FO	Α	ТО	Blk	StI	Pts	Avg
2011-12	16	0	286	17.9	18	49	.367	14	30	.467	10	16	.625	4	21	25	1.6	17	0	29	12	0	17	60	3.8
2012-13	12	0	170	14.2	15	23	.652	9	12	.750	4	6	.667	1	17	18	1.5	15	0	19	3	0	8	43	3.6
TOTAL	28	0	456	16.3	33	72	.458	23	42	.548	14	22	.636	5	38	43	1.5	32	0	48	15	0	25	103	3.7



BYU BASKETBALL TYLER HAWS

3 - TYLER HAWS

6-5 • 200 • SOPHOMORE • GUARD • ALPINE, UTAH (LONE PEAK HS)

BYUcougars.con

2012-13 SEASON - PPG: 20.7 RPG: 4.6 APG: 2.2 SPG: 1.3 BPG: 0.1 FG%: .473 3FG%: .386 FT%: .868

Last Time Out

• Had 16 points, 4 assists, 4 rebounds and went 8 for 8 from the free throw line against San Francisco

In 2012-13

- · Has scored 20-plus points in 17 of 26 games this season and scored in double figures in 24 of 26 games
- Scored 24 points in consecutive games against Pepperdine and at Santa Clara
- Scored a career-high 42 points vs. Virginia Tech including 29 in the first half and added 3 boards and 2 steals
- Has shot a perfect 100 percent from the free throw line 12 times this season
- · Scored 32 points and hit a career-best 12 of 12 from the free throw line vs. CSUN
- Named to the Acura Coaches vs. Cancer Classic All-Tournament Team
- · Posted a near double-double with 23 points, 9 rebounds, 5 steals, 1 block and 3 steals vs. Florida State

In 2009-10

• Named to All-MWC Third Team, averaged 11.3 points and 4.2 rebounds, shot .498 on FGs, .368 from three and .917 on FTs

Other

- · Named 5A state MVP as a junior and senior by the Salt Lake Tribune and as a sophomore by the Deseret News
- · Led Lone Peak to state titles as a sophomore and junior and a second-place finish as a senior

2012-13 GAM	E-BY-G	AM																						
Opponent	Date	GS	Min	FG	FGA	Pct	3FG	FGA	Pct	FT	FTA	Pct	Off	Def	TR	Avg	PF	F0	Α	TO	Blk	Stl	Pts	Avg
TENNESSEE STATE	11/09/12	*	30	7	15	.467	0	2	.000	8	9	.889	0	4	4	4.0	1	0	1	1	0	0	22	22.0
GEORGIA STATE	11/13/12	*	32	8	12	.667	4	6	.667	2	2	1.000	1	6	7	5.5	0	0	5	4	0	2	22	22.0
vs. Florida State	11/16/12	*	35	10	20	.500	1	4	.250	2	2	1.000	6	3	9	6.7	3	0	5	3	1	3	23	22.3
vs. Notre Dame	11/17/12	*	40	8	20	.400	0	2	.000	5	6	.833	2	6	8	7.0	2	0	4	2	0	2	21	22.0
UTSA	11/21/12	*	35	8	16	.500	2	4	.500	2	2	1.000	2	4	6	6.8	1	0	3	3	0	0	20	21.6
CS NORTHRIDGE	11/24/12	*	33	9	17	.529	2	4	.500	12	12	1.000	3	3	6	6.7	2	0	1	2	0	0	32	23.3
vs. Montana	11/28/12	*	31	6	12	.500	1	4	.250	5	6	.833	0	2	2	6.0	0	0	3	3	1	1	18	22.6
at Iowa State	12/01/12	*	29	4	13	.308	1	4	.250	0	0	.000	1	1	2	5.5	2	0	3	5	0	2	9	20.9
UTAH	12/08/12	*	34	2	10	.200	0	3	.000	10	10	1.000	2	4	6	5.6	2	0	1	1	0	1	14	20.1
at Weber State	12/15/12	*	38	6	15	.400	1	2	.500	10	10	1.000	2	4	6	5.6	2	0	3	1	1	2	23	20.4
EASTERN NM	12/18/12	*	26	9	15	.600	1	4	.250	0	0	.000	1	4	5	5.5	0	0	1	2	0	2	19	20.3
at Baylor	12/21/12	*	33	6	14	.429	0	2	.000	1	1	1.000	1	3	4	5.4	2	0	3	2	0	1	13	19.7
NORTHERN ARIZONA	12/27/12	*	25	5	10	.500	3	4	.750	2	2	1.000	3	1	4	5.3	1	0	4	3	0	2	15	19.3
vs. Virginia Tech	12/29/12	*	35	14	25	.560	6	8	.750	8	9	.889	0	3	3	5.1	2	0	1	1	0	2	42	20.9
LMU	01/03/13	*	31	6	13	.462	2	4	.500	6	6	1.000	3	6	9	5.4	0	0	1	1	0	1	20	20.9
at San Francisco	01/05/13	*	37	9	20	.450	1	2	.500	3	6	.500	0	4	4	5.3	1	0	1	1	0	0	22	20.9
PEPPERDINE	01/10/13	*	30	8	14	.571	1	3	.333	7	7	1.000	1	1	2	5.1	0	0	1	1	0	2	24	21.1
at Santa Clara	01/12/13	*	35	10	14	.714	1	2	.500	3	4	.750	2	3	5	5.1	2	0	1	2	0	3	24	21.3
SAINT MARY'S	01/16/13	*	38	8	16	.500	0	2	.000	7	8	.875	1	6	7	5.2	2	0	1	1	0	1	23	21.4
SAN DIEGO	01/19/13	*	34	8	20	.400	0	3	.000	9	9	1.000	1	1	2	5.1	0	0	1	2	0	0	25	21.6
at Gonzaga	01/24/13	*	33	0	9	.000	0	1	.000	1	2	.500	1	3	4	5.0	2	0	0	2	0	1	1	20.6
at Portland	01/26/13	*	35	5	14	.357	2	4	.500	7	10	.700	1	2	3	4.9	3	0	2	2	0	3	19	20.5
at Pepperdine	01/31/13	*	36	9	18	.500	3	6	.500	0	2	.000	0	2	2	4.8	1	0	3	3	0	0	21	20.5
SANTA CLARA	02/02/13	*	35	11	17	.647	0	2	.000	2	4	.500	1	1	2	4.7	1	0	5	2	0	1	24	20.7
at San Diego	02/07/13	*	40	10	17	.588	2	2	1.000	5	7	.714	2	1	3	4.6	2	0	0	3	0	3	27	20.9
SAN FRANCISCO	02/09/13	*	38	4	16	.250	0	4	.000	8	8	1.000	1	3	4	4.6	4	0	4	1	0	0	16	20.7
PORTLAND	02/16/13																							
UTAH STATE	02/19/13																							
at Saint Mary's	02/21/13																							
GONZAGA	02/28/13																							
at LMU	03/02/13																							
Totals		26	878	190	402	.473	34	88	.386	125	144	.868	38	81	119	4.6	38	0	58	54	3	35	539	20.7



CAR	EER HIGHS
PTS	42, vs. VT – 12/29/12
REB	11, twice, last at UTEP - 1/9/10
AST	6, Idaho State – 11/17/09
STL	4, Air Force – 2/13/10
BLK	2, Idaho State – 11/17/09
FGM	14, at VT - 12/29/12
FGA	25, at VT – 12/29/12
3PM	6, at VT - 12/29/12
3PA	8, twice, last at VT - 12/29/12
FTM	12, CSUN - 11/24/12
FTA	12, CSUN - 11/24/12

12, CSUN - 11/24/12

12, CSUN - 11/24/12

FTM

FTA

MISCELLANE	OUS	
	12-13	Career
Double-Figure PTS	24 (19-5)	45 (38-7)
20-plus Pts	17 (13-4)	21 (17-4)
Double-Figure REB	0 (0-0)	2 (2-0)
Double-Doubles	0 (0-0)	2 (2-0)
3-plus STL	4 (2-2)	6 (4-2)
3-plus BLK	0 (0-0)	0 (0-0)
3-plus 3-point FG	4 (4-0)	8 (7-1)
Scoring Leader	13 (10-3)	18 (15-3)
Rebound Leader	2 (1-1)	10 (8-2)
Assist Leader	6 (1-5)	8 (3-5)

CAREE	R STA	TIST	ICS (A	LL G	AME	S)																			
Year	GP	GS	Min	Avg	FG	FGA	Pct	3FG	FGA	Pct	FT	FTA	Pct	Off	Def	TR	Avg	PF	FO	Α	TO	Blk	Stl	Pts	Avg
2009-10	35	33	924	26.4	131	263	.498	25	68	.368	110	120	.917	49	97	146	4.2	53	0	54	41	5	26	397	11.3
2012-13	26	26	878	33.8	190	402	.473	34	88	.386	125	144	.868	38	81	119	4.6	38	0	58	54	3	35	539	20.7
TOTAL	61	59	1802	29.5	321	665	.483	59	156	.378	235	264	.890	87	178	265	4.3	91	0	112	95	8	61	936	15.3

CAREE	r sta	TIST	ICS (C	ONF	EREN	ICE G	AME	S)																	
Year	GP	GS	Min	Avg	FG	FGA	Pct	3FG	FGA	Pct	FT	FTA	Pct	Off	Def	TR	Avg	PF	FO	Α	TO	Blk	Stl	Pts	Avg
2009-10	16	16	424	26.5	57	129	.442	14	37	.378	51	55	.927	24	40	64	4.0	18	0	28	18	2	13	179	11.2
2012-13	12	12	422	35.2	88	188	.468	12	35	.343	58	73	.795	14	33	47	3.9	18	0	20	21	0	15	246	20.5
TOTAL	28	28	846	30.2	145	317	.457	26	72	.361	109	128	.852	38	73	111	4.0	36	0	48	39	2	28	425	15.2



BYU BASKETBALL AGUSTIN AMBROSINO



14, ENMU – 12/18/12 6, UTSA – 11/21/12

11, ENMU - 12/18/12

8, ENMU - 12/18/12

6. ENMU - 12/18/12

13, ENMU - 12/18/12

6. NAU - 12/27/12

MISCELLANEOUS

Double-Figure PTS

Double-Figure REB

Double-Doubles

3-plus 3-point FG

Scoring Leader

Rebound Leader

Assist Leader

20-plus Pts

3-plus STL

3-plus BLK

1, ENMU - 12/18/12

2, 3 times, last vs. NAU - 12/27/12

1. GSU - 11/13/12. FSU - 11/16/12

2, 3 times, last vs. NAU - 12/27/12

2, twice, last vs. NAU - 12/27/12

12-13

1 (1-0)

0(0-0)

0(0-0)

0(0-0)

0(0-0)

0(0-0)

0 (0-0)

0(0-0)

1 (1-0)

0(0-0)

Career

0 (0-0)

0(0-0)

0(0-0)

0(0-0)

0(0-0)

0(0-0)

0 (0-0)

0 (0-0)

0(0-0)

0(0-0)

1, 3 times, last vs. LMU - 1/3/13

1st H 2nd H

REB

AST

STL

BI K

FGM

FGA

3PM

3PA

FTM

FTA

5 — AGUSTIN AMBROSINO 6-8 • 225 • JUNIOR • FORWARD • CORDOBA, ARGENTINA (SALT LAKE CC)

2012-13 SEASON - PPG: 2.2 RPG: 1.5 APG: 0.4 SPG: 0.1 BPG: 0.1 FG%: .404 3FG%: .367 FT%: .500

Last Time Out

· Played 1 minute against San Francisco

In 2012-13

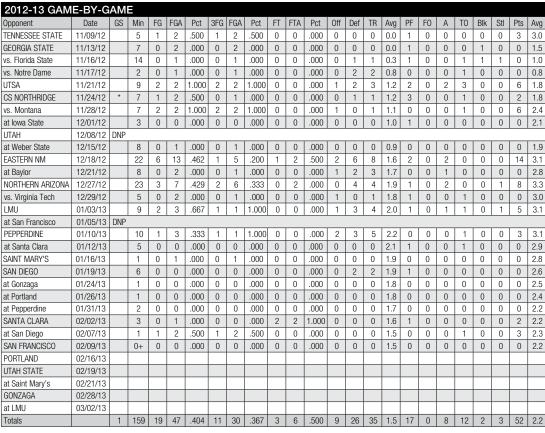
- Contributed career highs against Eastern New Mexico with 14 points and 8 rebounds
- Hit 2 of 2 from three for 6 points against Montana
- Posted career highs of 6 points, 2 made threes, 3 rebounds and 2 assists vs. UTSA
- Post 3 points in his BYU debut vs. Tennessee State

Before BYU

- Played at Salt Lake Community College for Todd Phillips in 2011-12
- Averaged 9.6 points and 5.3 rebounds while shooting .498 from the field, .438 from three and .778 from the free throw line as SLCC went 22-9
- · Earned All-SWAC honors

Othor

- Parents are Nestor Ambrosino and Maria Alejandra Noriega and has two sisters
- · His father Nestor played minor league basketball in Argentina



CAREE	R STA	TIST	ICS (A	LL G	AME	S)																			
Year	GP	GS	Min	Avg	FG	FGA	Pct	3FG	FGA	Pct	FT	FTA	Pct	Off	Def	TR	Avg	PF	FO	Α	TO	Blk	Stl	Pts	Avg
2012-13	24	1	159	6.6	19	47	.404	11	30	.367	3	6	.500	9	26	35	1.5	17	0	8	12	2	3	52	2.2
2012-13	24	1	159	66	19	47	.404	11	30	367	3	6	500	9	26	35	1.5	17	0	8	12	2	3	52	22

CAREE	R STA	TIST	ics (c	CONF	EREN	ICE G	AME:	S)																	
Year	GP	GS	Min	Avg	FG	FGA	Pct	3FG	FGA	Pct	FT	FTA	Pct	Off	Def	TR	Avg	PF	FO	Α	TO	Blk	Stl	Pts	Avg
2012-13	11	0	39	3.5	4	10	.400	3	5	.600	2	2	1.000	3	8	11	1.0	4	0	1	4	0	1	13	1.2
2012-13	11	0	39	3.5	4	10	.400	3	5	.600	2	2	1.000	3	8	11	1.0	4	0	1	4	0	1	13	1.2



Scan for Ambrosino's bio on

BYU BASKETBALL



10 — MATT CARLINO 6-2 • 175 • SOPHOMORE • GUARD • SCOTTSDALE, ARIZ, (BLOOMINGTON SOUTH HS) 2012-13 SEASON - PPG: 11.2 RPG: 3.2 APG: 4.4 SPG: 2.1 BPG: 0.0 FG%: .418 3FG%: .304 FT%: .735

Last Time Out

• Finished with 10 points and 3 assists against San Francisco

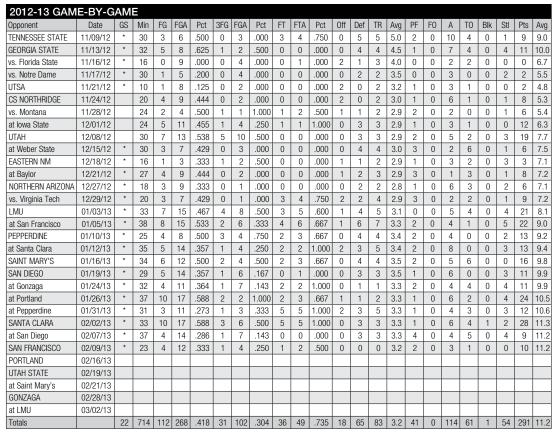
- Has posted 3-plus assists 21 times, including the last 12 games
- Scored in double figures in the first 10-straight WCC games
- Is averaging 16.4 ppg and 5.1 apg through WCC action
- Put up a season-high 28 points against Santa Clara
- Scored a season-high 24 points, shooting 10 for 17 from the field, at Portland
- Scored back-to-back season-high points against LMU and USF with 21 and 22 points, respectively

In 2011-12

- Named All-WCC Honorable Mention and to the WCC All-Freshman Team
- Averaged 12.2 points, 4.6 assists, 3.0 rebounds and 1.4 steals and started in 24 of 25 games played
- Posted season highs of 30 points, 7 rebounds, 11 assists and 4 steals

Other

- Redshirted at BYU in 2010-11 after transferring from UCLA
- · Led Bloomington South to a 23-1 record while averaging 13.4 points, 5.9 rebounds and 4.3 assists per game





PTS	28, Santa Clara – 2/2/13
1st H	12, LMU – 1/3/13
2nd H	16, at Portland – 1/26/13
REB	7, at USF - 1/5/13
AST	10, Tennessee State - 11/9/12
STL	5, at USF - 1/5/13
BLK	1, Santa Clara – 2/2/13
FGM	10, at Portland – 1/26/13
FGA	17, at Portland – 1/26/13
3PM	5, Utah - 12/8/12
3PA	10, Utah – 12/8/12
FTM	5, at Pepp - 1/31/13, SCU - 2/2/13
FTA	6, at USF - 1/5/13

CA				

CAR	EER HIGHS
PTS	30, at San Francisco – 2/16/12
REB	7, 3 times, last at USF - 1/5/13
AST	11, Buffalo – 12/20/11
STL	5, at USF - 1/5/13
BLK	1, 7 times, last vs. San Diego - 3/2/12
FGM	13, at San Francisco – 2/16/12
FGA	23, at Gonzaga – 2/23/12
3PM	5, Utah - 12/8/12
3PA	10, Utah – 12/8/12
FTM	7, at Portland – 2/4/12
FTA	8, at Portland – 2/4/12

MISCELLANE	OUS	
	12-13	Career
Double-Figure PTS	14 (11-3)	28 (20-8)
20-plus Pts	4 (4-0)	7 (7-0)
Double-Figure REB	0 (0-0)	0 (0-0)
Double-Doubles	0 (0-0)	1 (1-0)
3-plus STL	11 (9-2)	16 (14-2)
3-plus BLK	0 (0-0)	0 (0-0)
3-plus 3-point FG	3 (3-0)	10 (7-3)
Scoring Leader	5 (5-0)	8 (6-2)
Rebound Leader	0 (0-0)	0 (0-0)
Assist Leader	16 (13-3)	29 (21-8)

CAREE	R STA	TIST	CS (A	LL G	AME	S)																			
Year	GP	GS	Min	Avg	FG	FGA	Pct	3FG	FGA	Pct	FT	FTA	Pct	Off	Def	TR	Avg	PF	FO	Α	TO	Blk	Stl	Pts	Avg
2011-12	25	24	692	27.7	110	274	.401	41	124	.331	44	58	.759	9	66	75	3.0	58	2	115	75	7	36	305	12.2
2012-13	26	22	714	27.5	112	268	.418	31	102	.304	36	49	.735	18	65	83	3.2	41	0	114	61	1	54	291	11.2
TOTAL	51	46	1406	27.6	222	542	.410	72	226	.319	80	107	.748	27	131	158	3.1	99	2	229	136	8	90	596	11.7

CAREE	r sta	TIST	ICS (C	CONF	EREN	ICE G	AME	S)																	
Year	GP	GS	Min	Avg	FG	FGA	Pct	3FG	FGA	Pct	FT	FTA	Pct	Off	Def	TR	Avg	PF	FO	Α	TO	Blk	Stl	Pts	Avg
2011-12	16	16	437	27.3	72	177	.407	23	77	.299	29	41	.707	7	43	50	3.1	37	2	74	36	4	22	196	12.3
2012-13	12	12	387	32.2	70	160	.438	22	61	.361	28	37	.757	7	35	42	3.5	20	0	59	30	1	34	190	15.8
TOTAL	28	28	824	29.4	142	337	.421	45	138	.326	57	78	.731	14	78	92	3.3	57	2	133	66	5	56	386	13.8



BYU BASKETBALL JOSH SHARP

12 - JOSH SHARP

6-7 • 185 • SOPHOMORE • FORWARD • HIGHLAND, UTAH (UTAH)

2012-13 SEASON - PPG: 5.1 RPG: 4.5 APG: 0.7 SPG: 0.4 BPG: 0.3 FG%: .576 3FG%: .333 FT%: .686

Last Time Out

• Had 6 points, 6 rebounds, 1 assist and 1 steal against San Francisco

In 2012-13

- Scored a career-high 14 point on 5 of 6 shooting from the field and 4 of 6 shooting from the free throw line
- Finished with 12 rebounds against LMU, 8 of them coming on the offensive end to tie for the 2nd most in BYU history
- Tied his career-high 14 points against Santa Clara, shooting 4 for 4 from the free throw line
- Scored a career-high 13 points on 6 of 8 shooting and added 8 rebounds vs. Montana
- Scored a then career-best 9 points and added 3 rebounds and 2 blocks vs. CSUN
- · Totaled 7 points and 10 rebounds vs. Notre Dame

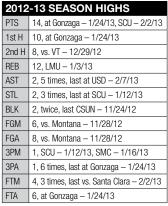
In 2011-12

• Played in 28 games and averaged 1.2 points and 1.4 rebounds ... received Bronze Honors on the WCC Commissioner's Honor Roll

Other

- · Parents are Joe and Debbie Sharp
- Wife's name is Jordan
- Served a mission for The Church of Jesus Christ of Latter-day Saints in Houston

Opponent	Date	GS	Min	FG	FGA	Pct	3FG	FGA	Pct	FT	FTA	Pct	Off	Def	TR	Avg	PF	F0	Α	TO	Blk	Stl	Pts	A۷
TENNESSEE STATE	11/09/12	*	26	3	5	.600	0	0	.000	1	2	.500	1	2	3	3.0	3	0	1	3	2	0	7	7.
GEORGIA STATE	11/13/12	*	25	2	4	.500	0	0	.000	0	0	.000	3	3	6	4.5	2	0	0	1	0	1	4	5.
vs. Florida State	11/16/12	*	9	0	0	.000	0	0	.000	0	0	.000	0	0	0	3.0	3	0	0	0	1	0	0	3.
vs. Notre Dame	11/17/12	*	38	2	6	.333	0	1	.000	3	3	1.000	7	3	10	4.8	3	0	1	1	0	0	7	4.
UTSA	11/21/12	*	30	4	5	.800	0	0	.000	0	0	.000	2	4	6	5.0	2	0	0	1	1	1	8	5.
CS NORTHRIDGE	11/24/12		23	4	7	.571	0	0	.000	1	2	.500	1	2	3	4.7	3	0	1	2	2	0	9	5.
vs. Montana	11/28/12	*	25	6	8	.750	0	0	.000	1	2	.500	5	3	8	5.1	3	0	0	1	0	0	13	6.
at Iowa State	12/01/12	*	12	0	0	.000	0	0	.000	0	0	.000	0	2	2	4.8	1	0	0	1	1	0	0	6.
UTAH	12/08/12	*	31	1	6	.167	0	1	.000	0	2	.000	3	6	9	5.2	4	0	0	0	0	2	2	5.
at Weber State	12/15/12	*	8	0	0	.000	0	0	.000	0	0	.000	0	2	2	4.9	4	0	1	0	0	0	0	5.
EASTERN NM	12/18/12		13	2	3	.667	0	0	.000	2	2	1.000	2	1	3	4.7	2	0	0	0	0	0	6	5
at Baylor	12/21/12		10	0	0	.000	0	0	.000	0	0	.000	0	2	2	4.5	1	0	0	0	0	0	0	4
NORTHERN ARIZONA	12/27/12	*	13	1	3	.333	0	0	.000	0	0	.000	0	4	4	4.5	0	0	1	1	0	0	2	4
vs. Virginia Tech	12/29/12	*	24	3	5	.600	0	1	.000	4	5	.800	1	2	3	4.4	2	0	1	0	0	0	10	4
LMU	01/03/13	*	27	3	5	.600	0	0	.000	1	2	.500	8	4	12	4.9	1	0	2	2	0	2	7	5
at San Francisco	01/05/13	*	35	3	4	.750	0	0	.000	0	1	.000	4	6	10	5.2	1	0	0	2	0	0	6	5.
PEPPERDINE	01/10/13	*	19	0	3	.000	0	0	.000	0	0	.000	4	1	5	5.2	0	0	0	0	0	0	0	4.
at Santa Clara	01/12/13	*	33	2	5	.400	1	1	1.000	0	0	.000	3	2	5	5.2	1	0	2	1	0	2	5	4.
SAINT MARY'S	01/16/13	*	18	1	1	1.000	1	1	1.000	0	0	.000	1	1	2	5.0	2	0	2	0	0	1	3	4.
SAN DIEGO	01/19/13	*	10	1	1	1.000	0	0	.000	1	2	.500	0	1	1	4.8	4	0	1	0	0	0	3	4.
at Gonzaga	01/24/13	*	18	5	6	.833	0	1	.000	4	6	.667	0	1	1	4.6	4	0	0	0	0	0	14	5.
at Portland	01/26/13	*	27	3	4	.750	0	0	.000	0	0	.000	4	1	5	4.6	3	0	2	1	0	0	6	5.
at Pepperdine	01/31/13	*	10	0	1	.000	0	0	.000	0	0	.000	0	2	2	4.5	1	0	0	0	0	0	0	4.
SANTA CLARA	02/02/13		24	5	7	.714	0	0	.000	4	4	1.000	4	2	6	4.6	4	0	1	0	0	1	14	5.
at San Diego	02/07/13	*	9	0	0	.000	0	0	.000	0	0	.000	0	0	0	4.4	2	0	2	0	0	0	0	5.
SAN FRANCISCO	02/09/13	*	23	2	3	.667	0	0	.000	2	2	1.000	3	3	6	4.5	2	0	1	1	0	1	6	5.
PORTLAND	02/16/13																							Г
UTAH STATE	02/19/13																							
at Saint Mary's	02/21/13																							
GONZAGA	02/28/13																							
at LMU	03/02/13																							Г
Totals		22	540	53	92	.576	2	6	.333	24	35	.686	56	60	116	4.5	58	0	19	18	7	11	132	5



CAR	EER HIGHS
PTS	14, at Gonzaga – 1/24/13, SCU – 2/2/13
REB	12, LMU – 1/3/13
AST	3, Longwood – 11/18/11
STL	2, Utah - 12/8/12, LMU - 1/3/13
BLK	2, twice, last CSUN - 11/24/12
FGM	6, vs. Montana – 11/28/12
FGA	8, vs. Montana – 11/28/12
3PM	1, 3 times, last vs. SMC - 1/16/13
3PA	1, 11 times, last at Gonzaga – 1/24/13
FTM	4, 3 times, last vs. Santa Clara – 2/2/13
FTA	6, at Gonzaga – 1/24/13

MISCELLANE	OUS	
	12-13	Career
Double-Figure PTS	4 (3-1)	4 (3-1)
20-plus Pts	0 (0-0)	0 (0-0)
Double-Figure REB	3 (2-1)	3 (2-1)
Double-Doubles	0 (0-0)	0 (0-0)
3-plus STL	0 (0-0)	0 (0-0)
3-plus BLK	0 (0-0)	0 (0-0)
3-plus 3-point FG	0 (0-0)	0 (0-0)
Scoring Leader	1 (0-1)	1 (0-1)
Rebound Leader	4 (3-1)	3 (2-1)
Assist Leader	0 (0-0)	0 (0-0)

CAREE	R STA	TIST	ICS (A	ALL G	AMES	S)																			
Year	GP	GS	Min	Avg	FG	FGA	Pct	3FG	FGA	Pct	FT	FTA	Pct	Off	Def	TR	Avg	PF	FO	Α	ТО	Blk	Stl	Pts	Avg
2011-12	28	0	197	7.0	9	23	.391	1	5	.200	14	23	.609	16	22	38	1.4	21	0	12	12	3	4	33	1.2
2012-13	26	22	540	20.8	53	92	.576	2	6	.333	24	35	.686	56	60	116	4.5	58	0	19	18	7	11	132	5.1
TOTAL	54	22	737	13.6	62	115	.539	3	11	.273	38	58	.655	72	82	154	2.9	79	0	31	30	10	15	165	3.1

CAREE	R STA	TIST	ICS (C	ONF	EREN	ICE G	AME	S)																	
Year	GP	GS	Min	Avg	FG	FGA	Pct	3FG	FGA	Pct	FT	FTA	Pct	Off	Def	TR	Avg	PF	FO	Α	TO	Blk	Stl	Pts	Avg
2011-12	13	0	63	4.8	0	4	.000	0	1	.000	10	14	.714	6	4	10	0.8	7	0	3	2	З	2	10	0.8
2012-13	12	11	253	21.1	25	40	.625	2	3	.667	12	17	.706	31	24	55	4.6	25	0	13	7	0	7	64	5.3
TOTAL	25	11	316	12.6	25	44	.568	2	4	.500	22	31	.710	37	28	65	2.6	32	0	16	9	3	9	74	3.0



BYU BASKETBALL BROCK ZYLSTRA

13 - BROCK ZYLSTRA

6-6 • 210 • SENIOR • GUARD • LA VERNE, CALIF. (BONITA HS)

BYUcougars.con

2012-13 SEASON - PPG: 7.0 RPG: 4.0 APG: 2.2 SPG: 1.0 BPG: 0.2 FG%: .411 3FG%: .337 FT%: .750

Last Time Out

• Contributed a season-high 18 points, 3 rebounds, 1 assist and 1 steal against San Francisco

In 2012-13

- Has hit a three in 17 of 26 games including 2+ threes in 10 games and has scored in double figures 8 times
- Posted season highs of 14 points, 7 rebounds, 5 assists and 1 block vs. CSUN
- Scored season-high points in both meetings with San Francisco 16 points on the road and 18 at home.
- Had 10 points, 4 rebounds and 3 assists vs. Notre Dame
- · Against Florida State had 10 points, 3 rebounds, 4 assists and 4 steals
- Against Tennessee State posted 11 points, 4 rebounds and 1 assist and hit 2 threes

In 2011-12

- Received the Most Improved Player Award at the team banquet and Bronze Honors on the WCC Commissioner's Honor Roll
- Posted season highs of 26 points, 9 rebounds, 5 assists and 4 steals

- Parents are Dave and Maxine Zylstra
- Wife's name is Sarah and they have a daughter, Sophia

2012-13 GAM				FG	FGA	Pct	250	FGA	Det	ГТ	FTA	Det	044	Def	TD	A	PF	F0	٨	TO	DII	CHI	Die	Aug
Opponent	Date	GS *	Min	-	-			_	Pct	FT		Pct	Off	Def	TR	Avg			A	TO	Blk	Stl	Pts	Avg
TENNESSEE STATE	11/09/12	*	22	4	7	.571	2	4	.500	1	1	1.000	0	4	4	4.0	2	0	1	1	0	0	11	11.0
GEORGIA STATE	11/13/12	*	16	3	7	.429	2	5	.400	0	0	.000	0	2	2	3.0	3	0	1	1	0	1	8	9.5
vs. Florida State	11/16/12	*	31	3	10	.300	2	5	.400	2	2	1.000	1	2	3	3.0	3	0	4	0	0	4	10	9.7
vs. Notre Dame	11/17/12	*	35	4	9	.444	2	4	.500	0	0	.000	0	4	4	3.3	3	0	3	2	0	0	10	9.8
UTSA	11/21/12	*	32	2	5	.400	1	3	.333	0	0	.000	0	5	5	3.6	0	0	3	0	0	1	5	8.8
CS NORTHRIDGE	11/24/12		36	4	9	.444	2	5	.400	4	5	.800	0	7	7	4.2	4	0	5	2	1	2	14	9.7
vs. Montana	11/28/12	*	28	3	6	.500	2	5	.400	0	0	.000	1	4	5	4.3	4	0	2	1	0	1	8	9.4
at Iowa State	12/01/12	*	28	3	8	.375	1	5	.200	1	2	.500	1	2	3	4.1	2	0	2	1	0	2	8	9.3
UTAH	12/08/12	*	21	0	6	.000	0	4	.000	0	0	.000	0	5	5	4.2	1	0	1	3	0	0	0	8.2
at Weber State	12/15/12		11	0	2	.000	0	1	.000	0	0	.000	1	1	2	4.0	0	0	0	1	0	0	0	7.4
EASTERN NM	12/18/12		11	2	3	.667	1	1	1.000	1	2	.500	0	2	2	3.8	0	0	0	0	0	0	6	7.3
at Baylor	12/21/12		11	1	1	1.000	0	0	.000	0	0	.000	0	0	0	3.5	3	0	0	0	0	0	2	6.8
NORTHERN ARIZONA	12/27/12	*	19	2	4	.500	0	1	.000	2	3	.667	2	2	4	3.5	1	0	2	0	1	3	6	6.8
vs. Virginia Tech	12/29/12	*	17	1	5	.200	0	2	.000	0	0	.000	2	2	4	3.6	1	0	4	1	0	0	2	6.4
LMU	01/03/13	*	13	1	5	.200	0	3	.000	2	2	1.000	0	3	3	3.5	2	0	0	2	0	0	4	6.3
at San Francisco	01/05/13	*	34	6	8	.750	3	4	.750	1	2	.500	1	6	7	3.8	2	0	1	1	1	2	16	6.9
PEPPERDINE	01/10/13	*	27	2	7	.286	0	4	.000	1	2	.500	0	4	4	3.8	2	0	6	1	0	3	5	6.8
at Santa Clara	01/12/13	*	23	6	8	.750	3	4	.750	0	0	.000	0	2	2	3.7	4	0	3	0	0	0	15	7.2
SAINT MARY'S	01/16/13	*	33	2	2	1.000	2	2	1.000	0	0	.000	0	4	4	3.7	0	0	3	2	1	0	6	7.2
SAN DIEGO	01/19/13	*	29	4	8	.500	1	4	.250	1	2	.500	2	5	7	3.9	0	0	4	2	0	2	10	7.3
at Gonzaga	01/24/13	*	20	1	6	.167	1	2	.500	3	3	1.000	1	3	4	3.9	2	0	1	1	0	1	6	7.2
at Portland	01/26/13	*	24	2	6	.333	1	4	.250	0	0	.000	0	3	3	3.8	5	1	3	2	0	2	5	7.1
at Pepperdine	01/31/13	*	25	0	3	.000	0	3	.000	0	0	.000	0	2	2	3.7	2	0	1	2	0	0	0	6.8
SANTA CLARA	02/02/13	*	32	3	4	.750	1	1	1.000	1	2	.500	0	8	8	3.9	1	0	3	0	0	2	8	6.9
at San Diego	02/07/13	*	28	0	7	.000	0	4	.000	0	0	.000	2	4	6	4.0	4	0	2	2	0	0	0	6.6
SAN FRANCISCO	02/09/13	*	31	6	12	.500	2	6	.333	4	4	1.000	0	3	3	4.0	2	0	1	0	0	1	18	7.0
PORTLAND	02/16/13																							
UTAH STATE	02/19/13																							
at Saint Mary's	02/21/13																							
GONZAGA	02/28/13																							
at LMU	03/02/13																							
Totals		23	637	65	158	.411	29	86	.337	24	32	.750	14	89	103	4.0	53	1	56	28	4	27	183	7.0

2012-13 SEASON HIGHS

PTS	18, San Francisco – 2/9/13
1st H	13, at SCU – 1/12/13
2nd H	9, CSUN - 11/24/12
REB	8, Santa Clara – 2/2/13
AST	6, Pepperdine – 1/10/13
STL	4, vs. Florida State – 11/16/12
BLK	1, 4 times, last vs. SMC - 1/16/13
FGM	6, 3 times, last vs. USF - 2/9/13
FGA	12, USF - 2/9/13
3PM	3, at USF - 1/5/13, at SCU - 1/12/13
3PA	5, 5 times, last at lowa State - 12/1/12
FTM	4, CSUN - 11/24/12, USF - 2/9/13
FTA	5, CSUN - 11/24/12

CAREER HIGHS

PTS	26, Buffalo – 12/20/11
REB	9, Portland – 2/25/12
AST	6, Pepperdine – 1/10/13
STL	4, three times, last vs. FSU - 11/16/12
BLK	1, 11 times, last at USF - 1/5/13
FGM	9, Buffalo – 12/20/11
FGA	16, Buffalo – 12/20/11
3PM	6, vs. San Francisco – 1/7/12
3PA	10, Buffalo – 12/20/11
FTM	6, at Portland – 2/4/12
FTA	9, at Portland – 2/4/12

MISCELLANE	OUS	
	12-13	Career
Double-Figure PTS	8 (5-3)	17 (14-3)
20-plus Pts	0 (0-0)	4 (4-0)
Double-Figure REB	0 (0-0)	0 (0-0)
Double-Doubles	0 (0-0)	0 (0-0)
3-plus STL	3 (2-1)	6 (4-2)
3-plus BLK	0 (0-0)	0 (0-0)
3-plus 3-point FG	2 (2-0)	9 (9-0)
Scoring Leader	1 (0-1)	5 (4-1)
Rebound Leader	0 (0-0)	2 (2-0)
Assist Leader	2 (2-0)	3 (2-1)

CAREE	R STA	TIST	ICS (A	LL G	AMES	S)																			
Year	GP	GS	Min	Avg	FG	FGA	Pct	3FG	FGA	Pct	FT	FTA	Pct	Off	Def	TR	Avg	PF	FO	Α	ТО	Blk	Stl	Pts	Avg
2009-10	20	0	63	3.2	7	18	.389	0	3	.000	5	8	.625	2	11	13	0.7	4	0	2	4	1	1	19	1.0
2010-11	29	0	150	5.2	10	32	.313	6	22	.273	7	12	.583	5	19	24	0.8	13	0	9	4	0	8	33	1.1
2011-12	34	28	959	28.2	97	213	.455	50	133	.376	38	59	.644	32	115	147	4.3	60	0	64	48	7	40	282	8.3
2012-13	26	23	637	24.5	65	158	.411	29	86	.337	24	32	.750	14	89	103	4.0	53	1	56	28	4	27	183	7.0
TOTAL	109	51	1809	16.6	179	421	.425	85	244	.348	74	111	.667	53	234	287	2.6	130	1	131	84	12	76	517	4.7

CAREE	R STA	TIST	CS (C	ONF	EREN	ICE G	AME	S)																	
Year	GP	GS	Min	Avg	FG	FGA	Pct	3FG	FGA	Pct	FT	FTA	Pct	Off	Def	TR	Avg	PF	FO	Α	TO	Blk	Stl	Pts	Avg
2009-10	8	0	24	3.0	3	7	.429	0	1	.000	2	4	.500	1	1	2	0.3	2	0	1	2	0	0	8	1.0
2010-11	11	0	40	3.6	2	7	.286	0	3	.000	3	7	.429	2	5	7	0.6	4	0	2	0	0	2	7	0.6
2011-12	15	9	426	28.4	41	88	.466	20	57	.351	20	33	.606	17	57	74	4.9	27	0	23	19	2	17	122	8.1
2012-13	12	12	319	26.6	33	76	.434	14	41	.341	13	17	.765	6	47	53	4.4	26	1	28	15	2	13	93	7.8
TOTAL	46	21	809	17.6	79	178	.444	34	102	.333	38	61	.623	26	110	136	3.0	59	1	54	36	4	32	230	5.0

BYU BASKETBALL ANSON WINDER

20 - ANSON WINDER

6-3 • 195 • SOPHOMORE • GUARD • LAS VEGAS, NEV. (BISHOP GORMAN HS)

2012-13 SEASON - PPG: 2.5 RPG: 1.1 APG: 0.5 SPG: 0.6 BPG: 0.1 FG%: .395 3FG%: .294 FT%: .640

Last Time Out

• Played 6 minutes against San Francisco, had 2 points

In 2012-13

- Scored a season-high 10 points and grabbed a season-high 4 rebounds at Santa Clara
- · Had four-straight games with 6 points against San Diego, Gonzaga, Portland and Pepperdine
- Had 6 points, 1 rebound, 2 assists and 2 steals at Gonzaga
- · Had 10 points and 4 rebounds at Santa Clara
- · Had 6 points in 10 minutes vs. San Diego

In 2011-12

- Started 15 times and played in 34 games
- Posted season highs of 20 points, 4 rebounds, 9 assists, 4 steals and 2 blocks
- · Was BYU's assist leader in 7 games, scored in double figures 5 times and had 3-plus steals 7 times

Other

SANTA CLARA

at San Diego

PORTLAND

UTAH STATE

GONZAGA at LMU

Totals

at Saint Mary's

SAN FRANCISCO

02/02/13

02/07/13

02/09/13

02/16/13

02/19/13

02/21/13 02/28/13

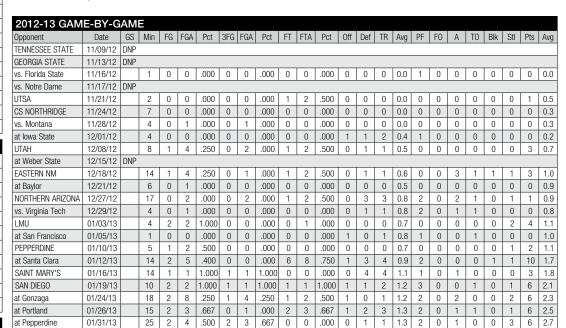
03/02/13

12 0 0 .000 0 0 .000 0 0 .000 0 0 0 1.2 1 0 0 0 0 0 0 2.6

13 1 3 .333 0 1 .000 0 0 .000 0 1 1 1.2 3 0 0 0 0 0 2 2.5

6 0 0 .000 0 0 .000 2 2 1.000 0 0 0 1.1 1 0 0 0 0 0 2 2.5

- · Parents are Chuck Winder and Teresa Williams
- · Also recruited by Nevada, SMU, Portland, UC Riverside and Idaho



1 204 17 43 .395 5 17 .294 16 25 .640 6 19 25 1.1 24 0



PIS	10, at SCU – 1/12/13
1st H	4, at SCU - 1/12/13
2nd H	6,3 times, last at Pepp - 1/31/13
REB	4, at SCU - 1/12/13, SMC - 1/16/13
AST	3, ENMU - 12/18/12
STL	3, at Pepperdine - 1/31/13
BLK	1, ENMU – 12/18/12
FGM	2, 5 times, last at Pepp - 1/31/13
FGA	8, at Gonzaga – 1/24/13
3PM	2, at Pepperdine - 1/31/13
3PA	4, at Gonzaga – 1/24/13
FTM	6, at SCU - 1/12/13
FTA	8. at SCU - 1/12/13

PTS	20, Buffalo – 12/20/11
REB	6, at San Francisco – 2/16/12
AST	9, vs. Northern Arizona – 11/30/11
STL	4, vs. Nevada - 11/25/11
BLK	2, vs. Northern Arizona – 11/30/11
FGM	7, Buffalo – 12/20/11
FGA	9, vs. Nevada - 11/25/11

7, twice, last, Pepperdine - 2/11/12

6, Buffalo - 12/20/11

6, at SCU - 1/12/13

8, at SCU - 1/12/13

3PA

FTM

FTA

Assist Leader

CAREER HIGHS

MISCELLANE	OUS	
	12-13	Career
Double-Figure PTS	1 (1-0)	6 (6-0)
20-plus Pts	0 (0-0)	1 (1-0)
Double-Figure REB	0 (0-0)	0 (0-0)
Double-Doubles	0 (0-0)	0 (0-0)
3-plus STL	1 (1-0)	8 (6-2)
3-plus BLK	0 (0-0)	0 (0-0)
3-plus 3-point FG	0 (0-0)	2 (2-0)
Scoring Leader	0 (0-0)	0 (0-0)
Rebound Leader	0 (0-0)	1 (1-0)

0 (0-0)

7 (7-0)

CAREE	R STA	TIST	ICS (A	LL G	AME	S)																			
Year	GP	GS	Min	Avg	FG	FGA	Pct	3FG	FGA	Pct	FT	FTA	Pct	Off	Def	TR	Avg	PF	FO	Α	TO	Blk	Stl	Pts	Avg
2011-12	34	15	551	16.2	48	131	.366	25	84	.298	26	41	.634	3	50	53	1.6	40	0	57	32	3	35	147	4.3
2012-13	22	1	204	9.3	17	43	.395	5	17	.294	16	25	.640	6	19	25	1.1	24	0	11	6	2	13	55	2.5
TOTAL	56	16	755	13.5	65	174	.374	30	101	.297	42	66	.636	9	69	78	1.4	64	0	68	38	5	48	202	3.6

CAREE	R STA	TIST	CS (C	ONF	EREN	ICE G	AME	S)																	
Year	GP	GS	Min	Avg	FG	FGA	Pct	3FG	FGA	Pct	FT	FTA	Pct	Off	Def	TR	Avg	PF	FO	Α	TO	Blk	Stl	Pts	Avg
2011-12	16	7	238	14.9	23	62	.371	10	36	.278	11	14	.786	1	26	27	1.7	26	0	19	11	0	20	67	4.2
2012-13	12	1	137	11.4	15	30	.500	5	11	.455	12	17	.706	5	12	17	1.4	18	0	5	3	1	11	47	3.9
TOTAL	28	8	375	13.4	38	92	.413	15	47	.319	23	31	.742	6	38	44	1.6	44	0	24	14	1	31	114	4.1



11 6

13 | 55

BYU BASKETBALL CORY CALVERT



10, ENMU - 12/18/12

10, ENMU - 12/18/12

3, vs. VT - 12/29/12

4, Weber State - 12/15/12

2, 3 times, last vs. VT - 12/29/12

1st H

2nd H

REB

AST

23 - CORY CALVERT

6-3 • 185 • FRESHMAN • GUARD • PARKER, COLO, (CHAPARRAL HS)

2012-13 SEASON - PPG: 2.2 RPG: 0.8 APG: 0.6 SPG: 0.1 BPG: 0.0 FG%: .395 3FG%: .250 FT%: .750

Last Time Out

• Played 8 minutes against San Francisco, had 3 points and 1 assist

In 2012-13

- Against Virginia Tech had 4 points, 3 rebounds, 2 assists and 1 steal
- Has played in 16 of 23 games this season
- · Had his first double-figure point performance of the season against ENMU, tallying a carer-high 10 points and going 2 for 2 from the 3-point line
- · Had 9 points on 3 of 4 shooting at Weber State

- Named the 2012 5A MVP in Colorado by the Denver Post and MaxPreps.com
- Named first-team all-state, Continental League Player of the Year and the Joint Effort Co-Player of the Year
- · Led Chaparral to the 2012 5A state title and a 25-3 record while averaging 22.3 points, 6.0 rebounds and 5.1 assists

GS Min FG FGA Pct 3FG FGA Pct FT FTA Pct Off Def TR Avg PF FO A TO BIK Stl Pts Avg

· Parents are Cory and Michelle and has three sisters

2012-13 GAME-BY-GAME

Date



BYUcougars.com

I BLK	I —			Орропоп	Date	uo	IVIIII	ı u	I UA	1 01	oi u	I UA	1 61	1.1	TIA	1 61	OII	DOI	1111	Avy	1.1	10		10	DIK	Oti	1 10	Avg
FGM	4. ENMU – 1	2/18/12		TENNESSEE STATE	11/09/12		10	1	3	.333	1	2	.500	0	0	.000	0	1	1	1.0	0	0	0	0	0	0	3	3.0
			04040	GEORGIA STATE	11/13/12		8	0	1	.000	0	0	.000	0	0	.000	0	0	0	0.5	0	0	0	0	0	0	0	1.5
FGA		vs. ENMU – 1	12/18/12	vs. Florida State	11/16/12		12	2	5	.400	0	1	.000	0	0	.000	0	0	0	0.3	3	0	2	1	0	0	4	2.3
3PM	2, ENMU – 1	2/18/12		vs. Notre Dame	11/17/12		2	0	0	.000	0	0	.000	0	0	.000	0	0	0	0.3	1	0	0	0	0	0	0	1.8
3PA	2, 6 times, la	ıst vs. USF – 2	2/9/13	UTSA	11/21/12		6	1	3	.333	0	2	.000	0	0	.000	0	1	1	0.4	0	0	0	0	0	1	2	1.8
FTM	2, twice, last	vs. VT - 12/2	9/12	CS NORTHRIDGE	11/24/12	DNP																						
FTA	3, NAU - 12	/27/12		vs. Montana	11/28/12		2	0	0	.000	0	0	.000	0	0	.000	0	0	0	0.3	1	0	1	0	0	0	0	1.5
				at Iowa State	12/01/12		6	0	2	.000	0	1	.000	0	0	.000	0	1	1	0.4	1	0	0	1	0	0	0	1.3
MIS	CELLANE	ous		UTAH	12/08/12	DNP																						
		12-13	Career	at Weber State	12/15/12		10	3	4	.750	1	1	1.000	2	2	1.000	0	1	1	0.5	1	0	0	1	0	0		2.3
Double	e-Figure PTS	1 (1-0)	1 (1-0)	EASTERN NM	12/18/12		16	4	5	.800	2	2	1.000	0	0	.000	0	2	2	0.7	1	0	2	0	0	0	10	3.1
20-plu	s Pts	0 (0-0)	0 (0-0)	at Baylor	12/21/12		10	0	2	.000	0	1	.000	0	0	.000	0	2	2	0.8	1	0	1	1	0	0	0	2.8
Double	-Figure REB	0 (0-0)	0 (0-0)	NORTHERN ARIZONA	12/27/12		12	1	4	.250	0	2	.000	1	3	.333	1	0	1	0.8	0	0	0	1	0	0	3	2.8
	e-Doubles	0 (0-0)	0 (0-0)	vs. Virginia Tech	12/29/12		16	1	2	.500	0	0	.000	2	2	1.000	1	2	3	1.0	2	0	2	2	0	1	4	2.9
		. ,	- ' /	LMU	01/03/13		3	1	1	1.000	0	0	.000	0	0	.000	0	0	0	0.9	0	0	1	0	0	0	2	2.8
3-plus		0 (0-0)	0 (0-0)	at San Francisco	01/05/13	DNP																						
3-plus	BLK	0 (0-0)	0 (0-0)	PEPPERDINE	01/10/13		6	0	2	.000	0	2	.000	0	0	.000	0	1	1	0.9	0	0	1	0	0	0	0	2.6
3-plus	3-point FG	0 (0-0)	0 (0-0)	at Santa Clara																								
Scoring	g Leader	0 (0-0)	0 (0-0)	SAINT MARY'S	01/16/13	DNP																						
Reboui	nd Leader	0 (0-0)	0 (0-0)	SAN DIEGO	01/19/13		3	0	0	.000	0	0	.000	0	0	.000	0	0	0	0.9	0	0	0	1	0	0	0	2.5
Assist	l eader	0 (0-0)	0 (0-0)	at Gonzaga	01/24/13	_																						_
Modiat	Loudoi	0 (0 0)	0 (0 0)	at Portland	01/26/13	DNP																						
				at Pepperdine	01/31/13		5	0	1	.000	0	0	.000	0	0	.000	0	1	1	0.9	0	0	0	0	0	0		2.3
				SANTA CLARA	02/02/13		1	0	0	.000	0	0	.000	0	0	.000	0	0	0	0.8	1	0	0	1	0	0	0	2.2
				at San Diego	02/07/13	DNP										1												
				SAN FRANCISCO	02/09/13		8	1	3	.333	0	2	.000	1	1	1.000	0	0	0	0.8	1	0	1	0	0	0	3	2.2
				PORTLAND	02/16/13																					_	\longrightarrow	
				UTAH STATE	02/19/13																							
				at Saint Mary's	02/21/13																					_	\vdash	
				GONZAGA	02/28/13																							
				at LMU	03/02/13																							
				Totals		0	136	15	38	.395	4	16	.250	6	8	.750	2	12	14	0.8	13	0	11	9	0	2	40	2.2

CAREE	R STA	TIST	ICS (A	LL G	AMES	S)																			
Year	GP	GS	Min	Avg	FG	FGA	Pct	3FG	FGA	Pct	FT	FTA	Pct	Off	Def	TR	Avg	PF	FO	Α	TO	Blk	Stl	Pts	Avg
2012-13	18	0	136	7.6	15	38	.395	4	16	.250	6	8	.750	2	12	14	0.8	13	0	11	9	0	2	40	2.2
2012-13	18	0	136	7.6	15	38	.395	4	16	.250	6	8	.750	2	12	14	0.8	13	0	11	9	0	2	40	2.2

CAREE	R STA	ATIST	ics (c	CONF	EREN	ICE G	AME	S)																	
Year	GP	GS	Min	Avg	FG	FGA	Pct	3FG	FGA	Pct	FT	FTA	Pct	Off	Def	TR	Avg	PF	FO	Α	TO	Blk	Stl	Pts	Avg
2012-13	6	0	26	4.3	2	7	.286	0	4	.000	1	1	1.000	0	2	2	0.3	2	0	3	2	0	0	5	0.8
2012-13	6	0	26	4.3	2	7	.286	0	4	.000	1	1	1.000	0	2	2	0.3	2	0	3	2	0	0	5	0.8



MISCELLANE	OUS	
	12-13	Career
Double-Figure PTS	1 (1-0)	1 (1-0)
20-plus Pts	0 (0-0)	0 (0-0)
Double-Figure REB	0 (0-0)	0 (0-0)
Double-Doubles	0 (0-0)	0 (0-0)
3-plus STL	0 (0-0)	0 (0-0)
3-plus BLK	0 (0-0)	0 (0-0)
3-plus 3-point FG	0 (0-0)	0 (0-0)
Scoring Leader	0 (0-0)	0 (0-0)
Rebound Leader	0 (0-0)	0 (0-0)
Assist Leader	0 (0-0)	0 (0-0)

BYU BASKETBALL NATE AUSTIN

33 - NATE AUSTIN

6-11 • 230 • SOPHOMORE • FORWARD • ALPINE, UTAH (LONE PEAK HS)

2012-13 SEASON - PPG: 3.6 RPG: 4.5 APG: 0.5 SPG: 0.5 BPG: 0.5 FG%: .430 3FG%: .231 FT%: .552

Last Time Out

• Finished with 2 points and 1 rebound against San Francisco

In 2012-13

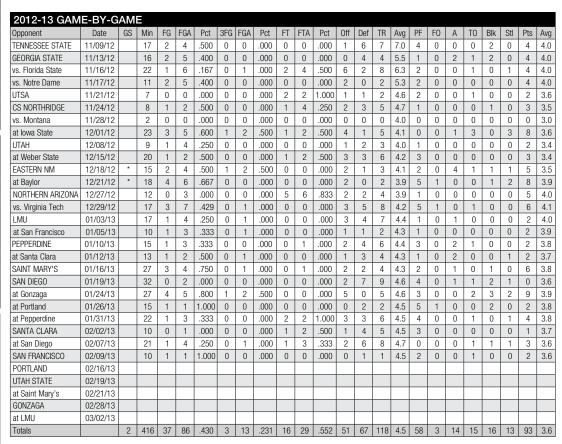
- · Posted 6 points and 8 rebounds vs. Virginia Tech
- · Had 8 points, 2 rebounds, 1 block and 2 steals at Baylor
- Made his first start of the season at ENMU; contributed 5 points, 3 rebounds and a career-high 4 assists
- · Tallied a season-high 8 points and hit his first 3-pointer of the season against lowa State
- Had 4 points, 8 rebounds and 1 steal vs. Florida State

In 2011-12

- Played in every game this season and started 1 game
- Posted season highs of 15 points, 10 rebounds, 3 assists and 2 blocks
- · Career-high 15 points came on 7 of 8 shooting vs. Weber State

Other

- · Served a mission for The Church of Jesus Christ of Latter-day Saints in McAllen, Texas
- · Also recruited by Boise State and Utah State





PTS	9, at Gonzaga – 1/24/13
1st H	6, at Baylor - 12/21/12
2nd H	7, at Gonzaga – 1/24/13
REB	9, vs. USD - 1/19/13
AST	4, ENMU – 12/18/12
STL	3, Iowa State - 12/01/12
BLK	3, at Gonzaga – 1/24/13
FGM	4, twice, last at Gonzaga - 1/24/13
FGA	7, vs. VT – 12/29/12
3PM	1, 3 times, last at Gonzaga – 1/24/13
3PA	2, 3 times, last at Gonzaga – 1/24/13
FTM	5, NAU - 12/27/12
FTA	6. NAU - 12/27/12

CAR	EER HIGHS
PTS	15, Weber State - 12/07/11
REB	10, at Gonzaga – 2/23/12
AST	4, ENMU – 12/18/12
STL	3, Iowa State - 12/01/12
BLK	3, at Gonzaga – 1/24/13
FGM	7, Weber State - 12/07/11
FGA	8, Weber State - 12/07/11
3PM	1, 10 times, last at Gonzaga - 1/24/13
3PA	2, 11 times, last at Gonzaga – 1/24/13
FTM	5, NAU – 12/27/12
FTA	6, NAU – 12/27/12

MISCELLANE	OUS	
	12-13	Career
Double-Figure PTS	0 (0-0)	2 (2-0)
20-plus Pts	0 (0-0)	0 (0-0)
Double-Figure REB	0 (0-0)	0 (0-0)
Double-Doubles	0 (0-0)	0 (0-0)
3-plus STL	1 (0-1)	0 (0-0)
3-plus BLK	1 (0-1)	1 (0-1)
3-plus 3-point FG	0 (0-0)	0 (0-0)
Scoring Leader	0 (0-0)	0 (0-0)
Rebound Leader	3 (3-0)	7 (6-1)
Assist Leader	0 (0-0)	0 (0-0)

CAREE	R STA	TIST	CS (A	LL G	AME	S)																			
Year	GP	GS	Min	Avg	FG	FGA	Pct	3FG	FGA	Pct	FT	FTA	Pct	Off	Def	TR	Avg	PF	FO	Α	ТО	Blk	Stl	Pts	Avg
2011-12	35	1	450	12.9	58	107	.542	7	23	.304	20	39	.513	53	79	132	3.8	95	6	19	20	15	9	143	4.1
2012-13	26	2	416	16.0	37	86	.430	3	13	.231	16	29	.552	51	67	118	4.5	58	3	14	15	16	13	93	3.6
TOTAL	61	3	866	14.2	95	193	.492	10	36	.278	36	68	.529	104	146	250	4.1	153	9	33	35	31	22	236	3.9

CAREE	R STA	TIST	CS (C	ONF	EREN	ICE G	AME	S)																	
Year	GP	GS	Min	Avg	FG	FGA	Pct	3FG	FGA	Pct	FT	FTA	Pct	Off	Def	TR	Avg	PF	FO	Α	ТО	Blk	StI	Pts	Avg
2011-12	16	1	230	14.4	28	52	.538	2	10	.200	12	22	.545	33	36	69	4.3	48	4	9	8	5	5	70	4.4
2012-13	12	0	219	18.3	15	33	.455	1	7	.143	4	9	.444	22	37	59	4.9	29	1	7	7	9	6	35	2.9
TOTAL	28	1	449	16.0	43	85	.506	3	17	.176	16	31	.516	55	73	128	4.6	77	5	16	15	14	11	105	3.8



BYU BASKETBALL IAN HARWARD

2012-13 SEASON HIGHS

7, vs. Notre Dame - 11/17/12

7, vs. Notre Dame - 11/17/12

2, vs. VT - 12/29/12

5, vs. VT - 12/29/12

1, vs. Montana - 11/28/12

1, twice, last vs. Weber St. - 12/15/12

1, twice, last vs. Baylor - 12/21/12

2. twice, last UTSA - 11/21/12

4, twice, last vs. VT - 12/29/12

3, vs. Notre Dame - 11/17/12

4, vs. Notre Dame - 11/17/12

12-13

0 (0-0)

0(0-0)

0(0-0)

0(0-0)

0(0-0)

0(0-0)

0 (0-0)

0(0-0)

0(0-0)

0(0-0)

Career

0 (0-0)

0(0-0)

0(0-0)

0(0-0)

0(0-0)

0(0-0)

0 (0-0)

0 (0-0)

0(0-0)

0(0-0)

MISCELLANEOUS

Double-Figure PTS

Double-Figure REB

Double-Doubles

3-plus 3-point FG

Scoring Leader

Rebound Leader

Assist Leader

20-plus Pts

3-plus STL

3-plus BLK

1st H

2nd H

REB

AST

STL

BI K

FGM

FGA

3PM

3PA

FTM

FTA

42 - IAN HARWARD

6-11 • 215 • FRESHMAN • CENTER • OREM, UTAH (OREM HS)

2012-13 SEASON - PPG: 1.1 RPG: 1.0 APG: 0.1 SPG: 0.2 BPG: 0.1 FG%: .333 3FG%: .000 FT%: .667

Last Time Out

· Did not play against San Francisco

In 2012-13

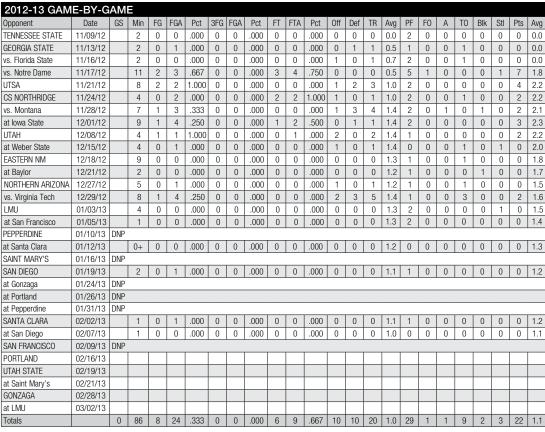
- · Had 2 points and 5 rebounds vs. Virginia Tech
- Had 2 points, a career-best 4 rebounds and his first career block and first career assist vs. Montana
- · Scored 4 points and added a career-best 3 boards vs. UTSA
- Scored 7 points vs. Notre Dame on 2 of 3 shooting from the field and 3 of 4 shooting from the free throw line and added 1 steal
- Had 1 rebound vs. Florida State and 1 vs. Georgia State

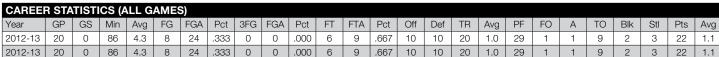
Before BYU

- Helped Orem to a 15-7 record and averaged 14.0 points per game
- · Played for the Pump 'N Run AAU team run by John Palica and coached by O'Connor and Todd Phillips

Other

- Parents are Brad and Alice Harward
- · Wife's name is Sarah





CAREE	R STA	ATIST	ics (c	CONF	EREN	ICE G	AME	S)																	
Year	GP	GS	Min	Avg	FG	FGA	Pct	3FG	FGA	Pct	FT	FTA	Pct	Off	Def	TR	Avg	PF	FO	A	TO	Blk	Stl	Pts	Avg
2012-13	6	0	9	1.5	0	2	.000	0	0	.000	0	0	.000	0	0	0	0.0	6	0	0	0	0	1	0	0.0
2012-13	6	0	9	1.5	0	2	.000	0	0	.000	0	0	.000	0	0	0	0.0	6	0	0	0	0	1	0	0.0



BYU BASKETBALL **BRONSON KAUFUSI**



PTS 5, USF - 2/9/13

44 - BRONSON KAUFUSI

6-7 • 260 • FRESHMAN • FORWARD • PROVO, UTAH (TIMPVIEW HS)

2012-13 SEASON - PPG: 1.0 RPG: 1.3 APG: 0.0 SPG: 0.3 BPG: 0.1 FG%: .667 3FG%: .000 FT%: .667

Last Time Out

• Scored a career-high 5 points and had 1 rebound and 1 steal against San Francisco

In 2012-13

• Had 2 points and 1 steal in his collegiate basketball debut vs. LMU

Before BYU

- Played basketball and football at Timpview High School
 Averaged 16.5 points per game as a sophomore and 15.0 points per game as a junior

Other

- Parents are Steve (an assistant coach on the BYU football team) and Michelle and has four siblings
- Also plays for the BYU football team
- Registered 23 tackles, 5.5 tackles for loss, 4.5 sacks, 1 pass breakup and 1 fumble recovery as a freshman in 2012
- Served a mission for The Church of Jesus Christ of Latter-day Saints in New Zealand



BYUcougars.com

1st H	5, USF - 2/9	/13										
2nd H	2, LMU - 1/3	3/13										
REB	5, vs. USD -	1/19/13										
AST	1, at Pepper	dine – 1/31/13	3									
STL	1, 3 times, la	ast vs. USF - 2	/9/13									
BLK	1, at Gonzag	ja – 1/24/13										
FGM	2, USF - 2/9	/13										
FGA	2, USF - 2/9/13											
3PM												
3PA												
FTM	1, at USD - 2	2/7/13, USF - :	2/9/13									
FTA	2, at USD - 2	2/7/13										
MISC	CELLANE	ous										
	12-13 Career											
Double	-Figure PTS	0 (0-0)	0 (0-0)									
20-plus	s Pts	0 (0-0)	0 (0-0)									
Double	-Figure REB	0 (0-0)	0 (0-0)									
	Double Figure FIED 0 (0 0) 0 (0 0)											

MISCELLANE	OUS	
	12-13	Career
Double-Figure PTS	0 (0-0)	0 (0-0)
20-plus Pts	0 (0-0)	0 (0-0)
Double-Figure REB	0 (0-0)	0 (0-0)
Double-Doubles	0 (0-0)	0 (0-0)
3-plus STL	0 (0-0)	0 (0-0)
3-plus BLK	0 (0-0)	0 (0-0)
3-plus 3-point FG	0 (0-0)	0 (0-0)
Scoring Leader	0 (0-0)	0 (0-0)
Rebound Leader	0 (0-0)	0 (0-0)
Assist Leader	0 (0-0)	0 (0-0)

2012-13 GAM	E-BY-G	ΑM	E																					
Opponent	Date	GS	Min	FG	FGA	Pct	3FG	FGA	Pct	FT	FTA	Pct	Off	Def	TR	Avg	PF	F0	Α	T0	Blk	Stl	Pts	Avg
TENNESSEE STATE	11/09/12	DNP																						
GEORGIA STATE	11/13/12	DNP																						
vs. Florida State	11/16/12	DNP																						
vs. Notre Dame	11/17/12	DNP																						
UTSA	11/21/12	DNP																						
CS NORTHRIDGE	11/24/12	DNP																						
vs. Montana	11/28/12	DNP																						
at Iowa State	12/01/12	DNP																						
UTAH	12/08/12	DNP																						
at Weber State	12/15/12	DNP																						
EASTERN NM	12/18/12	DNP																						
at Baylor	12/21/12	DNP																						
NORTHERN ARIZONA	12/27/12	DNP																						
vs. Virginia Tech	12/29/12	DNP																						
LMU	01/03/13		2	1	1	1.000	0	0	.000	0	0	.000	0	0	0	0.0	0	0	0	0	0	1	2	2.0
at San Francisco	01/05/13		4	1	1	1.000	0	0	.000	0	0	.000	1	0	1	0.5	0	0	0	0	0	0	2	2.0
PEPPERDINE	01/10/13		5	0	0	.000	0	0	.000	0	0	.000	0	0	0	0.3	1	0	0	0	0	1	0	1.3
at Santa Clara	01/12/13		1	0	0	.000	0	0	.000	0	0	.000	0	0	0	0.3	0	0	0	0	0	0	0	1.0
SAINT MARY'S	01/16/13	DNP																						
SAN DIEGO	01/19/13		7	0	1	.000	0	0	.000	0	0	.000	1	4	5	1.2	0	0	0	1	0	0	0	0.8
at Gonzaga	01/24/13		5	0	0	.000	0	0	.000	0	0	.000	0	1	1	1.2	0	0	0	0	1	0	0	0.7
at Portland	01/26/13	DNP																						
at Pepperdine	01/31/13		5	0	1	.000	0	0	.000	0	0	.000	2	1	3	1.4	1	0	1	1	0	0	0	0.6
SANTA CLARA	02/02/13		4	0	0	.000	0	0	.000	0	0	.000	0	1	1	1.4	1	0	0	0	0	0	0	0.5
at San Diego	02/07/13		3	0	0	.000	0	0	.000	1	2	.500	1	0	1	1.3	0	0	0	0	0	0	1	0.6
SAN FRANCISCO	02/09/13		5	2	2	1.000	0	0	.000	1	1	1.000	1	0	1	1.3	2	0	0	0	0	1	5	1.0
PORTLAND	02/16/13																							
UTAH STATE	02/19/13																							
at Saint Mary's	02/21/13																							
GONZAGA	02/28/13																							
at LMU	03/02/13																							
Totals		0	41	4	6	.667	0	0	.000	2	3	.667	6	7	13	1.3	5	0	1	2	1	3	10	1.0

CAREE	R STA	TIST	ICS (A	LL G	AME	S)																			
Year	GP	GS	Min	Avg	FG	FGA	Pct	3FG	FGA	Pct	FT	FTA	Pct	Off	Def	TR	Avg	PF	FO	Α	TO	Blk	Stl	Pts	Avg
2012-13	10	0	41	4.1	4	6	.667	0	0	.000	2	3	.667	6	7	13	1.3	5	0	1	2	1	3	10	1.0
2012-13	10	0	41	4.1	4	6	.667	0	0	.000	2	3	.667	6	7	13	1.3	5	0	1	2	1	3	10	1.0

CAREE	R STA	TIST	ics (c	CONF	EREN	ICE G	AME	S)																	
Year	GP	GS	Min	Avg	FG	FGA	Pct	3FG	FGA	Pct	FT	FTA	Pct	Off	Def	TR	Avg	PF	FO	Α	ТО	Blk	Stl	Pts	Avg
2012-13	10	0	41	4.1	4	6	.667	0	0	.000	2	3	.667	6	7	13	1.3	5	0	1	2	1	3	10	1.0
2012-13	10	0	41	4.1	4	6	.667	0	0	.000	2	3	.667	6	7	13	1.3	5	0	1	2	1	3	10	1.0

BYU BASKETBALL THE LAST TIM

5 players scored in double figures 2/9/13 vs. San Francisco, 99-76 L, Zylstra - 18, Haws - 16, Davies - 13, Cusick - 12, Carlino - 10

6 players scored in double figures
12/7/11 vs. Weber State, 94-66 W, Hartsock - 19, Austin - 15, Abouo - 15, Rogers - 15, Zylstra - 15, Davies - 11

No players scored in double figures at Air Force, 39-70 I

One player recorded a double-double

at San Diego Brandon Davies, 20 points, 10 rebounds

Two players record a double-double

at Gonzaga Brandon Davies, 23 points, 10 rebounds Charles Abouo, 10 points, 10 rebounds

Two double-digit rebounders

at Gonzaga
Davies, Abouo and Austin - 10 rebounds

Six players had 5 or more rebounds 1/1/11 vs. Fresno Pacific, C. Collinsworth-8, Rogers-5, Emery-5, Hartsock-5, Abouo-5, Davies-5

Five players had 6 or more rebounds

vs. Chicago State, Abouo-8, K. Collinsworth-7, Rogers-7, Anderson-6, C. Collinsworth-6, Davies-6

Four players had 9 or more rebounds

vs. Seton Hall, Cummard-12, Plaisted-9 Young-9, Ainge-9

Two players fouled out

at Portland Brock Zylstra, Nate Austin

Three or more players fouled out
1/3/09 vs. Wake Forest
Chris Miles, Gavin MacGregor, Charles Abouo

A BYU player received a technical foul 2/9/13 vs. San Francisco, Tyler Haws

An opponent player received a technical foul 1/26/13 at Portland, Tanner Riley

BYU Coach received a technical foul 3/8/12 vs. Gonzaga - Dave Rose

An opponent Coach received a technical foul 1/19/13 vs. San Diego, Bill Grier

A BYU player ejected from a game 11/23/02 vs. Kansas State

Travis Hansen (2 technical fouls)

An opponent player ejected from a game 1/30/10 vs. Utah - Marshall Henderson (flagrant foul)

A coach ejected from the game 11/30/05 vs. Lamar (at Delta Center)

Lamar coach Billy Tubbs (2 technical fouls)

AT LEAST two players scored 20+ points 2/7/13 at San Diego, Haws 27, Davies 20

Three players scored 20+ points 1/14/12 vs. Santa Clara, Davies 23, Carlino 21, Hartsock 21

Four players scored 20+ points
1/13/79 vs. UNM, D. Ainge-27, Scott Runia-25,
Devin Durrant-20, Alan Taylor-20

Two players scored 25+ points
3/18/10 vs. Florida-NCAA 1st Round
Jimmer Fredette 37, Michael Loyd, Jr. 26

A player scored 30+ points 12/29/12 vs. Virginia Tech, Tyler Haws, 42

A player attempted 20 or more field goals 1/5/13 at San Francisco, Tyler Haws, 20

A player with 5 or more steals 1/5/13 at San Francisco, Matt Carlino, 5

A player had double-digit assists 11/13/12 vs. Tennessee State, Matt Carlino, 10

A player made double-digit free throws 12/15/12 vs. Weber State, Tyler Haws (10-10)

A player shot 100% at the free throw line (min. 8 atts) 1/19/13 vs. USD, Tyler Haws (9-9)

A player shot 100% from the floor (min. 5 atts) 1/7/12 vs. San Francisco, Brock Zylstra (8-8)

A player shot 100% on threes (min. 3 atts) 1/7/12 vs. San Francisco, Brock Zylstra (6-6)

Did not make a three 11/22/96 vs. CS Fullerton (0-9)

Last time opponent did not make a three 2/2/08 at Wyoming (0-15)

BYU had six or fewer turnovers

BYU committed 25-plus turnovers 12/15/07 vs. Pepperdine, 86-67 W (29)

BYU committed 11 or less team fouls in a game

at Pepperdine, 11

BYU scored 90 points 2/2/13 vs. Santa Clara, 96-79 W

BYU scored 100 points

BYU scored 110 points 12/22/09 vs. Nevada 110-104 W

BYU scored less than 50 points in a game 1/15/08 at UNLV 41-70 L

Held opponent to less than 50 points in a game 12/10/11 at Utah 61-42 W

vs. Wyoming, 102-78 W

BYU scored less than 40 points in a game 2/21/05 at Air Force 39-70 L

Held opponent to less than 40 points in a game 11/23/10 vs. Mississippi Valley State 83-36 W

Shot 60% from the field 3/6/10 at TCU, (.623), 38-61

Opponent shot 60% from the field 12/22/05 at Utah State, (.600), 36-60

Shot 70% from the field in a half

Did not miss a 2-point FG attempt in a half 2/23/04 vs. Air Force, 13-13 inside the arc, (14-17, .824

overall)

Shot less than 30% from the field

at Air Force, (.280), 14-50

Shot 100% from the free throw line

Shot 90% from the free throw line (at least 10 attempts) 12/15/12 vs. Weber State, (.900), 18-20

Shot less than 50% from the free throw line 11/20/08 vs. North Florida, (.400), 4-10

Shot 60% on 3-pointers 1/7/12 vs. San Francisco, (.632), 12-19

Shot 70% on 3-pointers 1/26/08 vs. New Mexico, (.813), 13-16

Opponent scored less than 20 points in the 1st half 12/10/11 at Utah, 17 (25-17, 61-42 W)

Opponent scored less than 20 points in the 2nd half 1/10/13 vs. Pepperdine, 16 (46-16, 76-51 W)

BYU scored less than 20 points in the 1st half 2/21/05 at Air Force, 13 (BYU trailed 13-37)

BYU scored less than 20 points in the 2nd half 1/15/00 vs. Utah, 19

Opponent scored 50 or more points in a half 2/9/13 vs. San Francisco, 60 (second half)

BYU scored 50 or more points in the first half 12/29/12 vs. Virginia Tech, 56

BYU scored 50 or more points in the second half 1/3/13 vs. LMU, 57

BYU scored 60 or more points in the first half 11/20/10 vs. Chicago State, 60

BYU scored 60 or more points in the second half

vs. Nevada, 6

Won by 50 or more points (largest margin ever) 12/22/06 vs. W. Oregon (62) 102-40

Won by 50 or more points 11/23/10 vs. Mississippi Valley State (50) 86-36

Won by 40 or more points 1/3/13 vs. LMU (41) 92-51

Won by 30 or more points 1/3/13 vs. LMU (41) 92-51

Won by 25 or more points vs. Pepperdine (25) 76-51

Lost by 35-plus points 11/22/04 vs. North Carolina (36) 86-50

Lost by 30-plus points 2/21/05 at Air Force (31) 39-70

Lost by 25-plus points at UNLV (29) 70-41 Played an overtime game vs. Florida, 74-83 (OT)

Won in single overtime 2/26/08 at New Mexico, 70-69

Lost in overtime 3/24/11 vs. Fl vs. Florida, 74-83 (OT)

Played a double OT game 11/26/10 vs. South Florida, 77-75 (2OT)

Played a triple OT game 2/28/98 at UTEP 76-75 W (3OT)

Won 15-straight games 2009-10 (15)

Won 10-straight games 2010-11 (10)

Lost 3-straight games 2004-05 (three times) last time - @ New Mexico, @ Air Force, @ Utah

Lost 4-straight games 2004-05 @ New Mexico, @ Air Force, @ Utah, UNLV

Lost 5-straight games 2004-05 @ UNM, @ AFA, @ Utah, UNLV, vs. UNM (at MWC)

Lost 9-straight games

Lost 10-straight games 1996-97 (21) - school record

Played an NCAA tournament game 3/15/12 vs. Marquette-NCAA 2nd Round, 68-88

Won an NCAA Tournament game 3/13/12 vs. lona-NCAA 1st Round, 78-72

 Won two NCAA Tournament games

 1980-81
 Princeton 60-51, UCLA 78-55, Notre Dame 51-50, then lost to Virginia 60-74

 2010-11
 Wofford 74-66, Gonzaga 89-67

Won three NCAA Tournament games 1980-81 Princeton 60-51, UCLA 78-55, Notre Dame 51-50, then lost to Virginia 60-74

Played in the NIT 3/15/06 at Houston 67-77 L

Won an NIT game 3/14/02 vs. UC Irvine 78-55 W

Won two NIT games
1999-00 Bowling Green 81-54, So. Illinois 82-57
Then lost to Notre Dame in quarterfinals

Won three NIT games 1965-66 NIT CHAMPIONS 1950-51 NIT CHAMPIONS

Won a conference tournament

Won a regular season conference title 2010-11

Won a conference regular season outright

Defeated a ranked team vs. Gonzaga (24/RV), 83-73

Defeated a ranked team at home 2/2/12 vs. Gonzaga (24/RV), 83-73

Defeated a ranked team on the road

at SDSU (6/4), 80-67

Was ranked in the top 25 AP Poll 3/14/11 Ranked 10th Was ranked in the top 25 Coaches Poll 3/29/11 Ranked 13th

Finished season ranked in the top 25 polls 2010-11 10th (AP), 13th (Coaches)

Official Basketball Box Score -- Game Totals -- Final Statistics Tennessee State vs BYU

11/09/12 7:05 pm at Provo, Utah, Marriott Center

Tennessee State 66 ● 0-1, 0-0 OVC

			Total	3-Ptr		Rel	boun	ds							
##	Player		FG-FGA	FG-FGA	FT-FTA	Off	Def	Tot	PF	TP	Α	TO	Blk	Stl	Min
01	THORNTON, Kellen	*	9-18	2-5	0-0	4	4	8	2	20	1	3	0	1	31
02	MILLER, Patrick	*	3-10	2-3	4-4	0	4	4	4	12	9	3	0	3	33
04	RHETT, M.J.	*	1-3	0-0	3-5	3	5	8	3	5	0	2	0	1	17
33	COVINGTON, Robert	*	2-12	0-2	5-6	1	4	5	5	9	1	1	2	2	19
45	CYPHERS, Jordan	*	2-8	1-4	2-3	0	1	1	2	7	0	3	2	1	25
03	BUTCHER, Kharon		1-6	1-4	0-0	1	2	3	4	3	2	0	0	0	21
05	HARRIS, Jay		0-0	0-0	0-2	1	0	1	3	0	1	3	0	0	13
22	FREDRICK, Tashan		0-0	0-0	0-0	0	1	1	0	0	0	0	0	0	6
24	McCLUNG, Devante		1-2	0-0	0-1	0	2	2	1	2	0	2	0	0	10
32	WELLIAN, Chaed		0-2	0-1	0-0	0	0	0	0	0	0	0	0	0	5
44	GREEN, Michael		4-7	0-2	0-2	2	2	4	0	8	1	0	0	0	20
	Team					2	1	3							
	Totals		23-68	6-21	14-23	14	26	40	24	66	15	17	4	8	200

FG % 1st Half: 10-26 38.5% 2nd half: 13-42 31.0% Game: 23-68 33.8% 3FG % 1st Half: 4-11 36.4% 2nd half: 2-10 20.0% Game: 62-12 88.6% FT % 1st Half: 4-7 57.1% 2nd half: 10-16 62.5% Game: 14-23 60.9%

Deadball Rebounds 3

BYU 81 • 1-0, 0-0 WCC

			I Utai	J-F U		. IVE	Journ	us .							
##	Player		FG-FGA	FG-FGA	FT-FTA	Off	Def	Tot	PF	TP	Α	TO	Blk	Stl	Min
00	DAVIES, Brandon	*	7-9	0-0	2-4	0	7	7	4	16	3	5	4	2	31
03	HAWS, Tyler	*	7-15	0-2	8-9	0	4	4	1	22	1	1	0	0	30
10	CARLINO, Matt	*	3-6	0-3	3-4	0	5	5	2	9	10	4	0	1	30
12	SHARP, Josh	*	3-5	0-0	1-2	1	2	3	3	7	1	3	2	0	26
13	ZYLSTRA, Brock	*	4-7	2-4	1-1	0	4	4	2	11	1	1	0	0	22
01	DELGADO, Raul		0-0	0-0	0-0	0	0	0	0	0	0	0	0	1	5
02	CUSICK, Craig		2-4	1-1	1-5	0	4	4	0	6	4	3	0	0	22
05	AMBROSINO, Agustin		1-2	1-2	0-0	0	0	0	1	3	0	0	0	0	5
23	CALVERT, Cory		1-3	1-2	0-0	0	1	1	0	3	0	0	0	0	10
33	AUSTIN, Nate		2-4	0-0	0-0	1	6	7	4	4	0	0	2	0	17
42	HARWARD, Ian		0-0	0-0	0-0	0	0	0	2	0	0	0	0	0	2
	Team					1	4	5							
	Totals		30-55	5-14	16-25	3	37	40	19	81	20	17	8	4	200

FG % 1st Half: 14-29 48.3% 2nd half: 16-26 61.5% Game: 30-55 54.5% 3FG % 1st Half: 2-9 22.2% 2nd half: 3-5 60.0% Game: 5-14 35.7% FT % 1st Half: 4-5 80.0% 2nd half: 12-20 60.0% Game: 16-25 64.0%

Officials: James Giron, Marc Beasley, Jeffrey Kent Technical fouls: Tennessee State-None. BYU-None Attendance: 16283

Score by periods	1st	2nd	Total
Tennessee State	28	38	66
BYU	34	47	81

Last FG - TSU 2nd-01:13, BYU 2nd-00:49. Largest lead - TSU by 5 1st-12:52, BYU by 19 2nd-02:07.

7/0 Chance Break Bench 17 11 2 13 17 2 18 16 Score tied - 5 times. Lead changed - 8 times.

Official Basketball Box Score -- Game Totals -- Final Statistics Georgia State vs BYU 11/13/12 7:05 pm at Provo, Utah, Marriott Center

Georgia State 62 • 0-2

			Total	3-Ptr		Rel	ooun	ds							
##	Player		FG-FGA	FG-FGA	FT-FTA	Off	Def	Tot	PF	TP	Α	TO	Blk	Stl	Min
12	White, Devonta	*	5-17	0-6	4-4	1	4	5	0	14	3	5	0	3	36
22	Hunter, R.J.	*	2-9	0-5	8-9	2	5	7	1	12	2	2	1	2	34
23	Atkins, Manny	*	9-18	3-6	0-0	2	6	8	2	21	1	1	0	3	36
33	Crider, Markus	*	0-0	0-0	0-0	0	1	1	1	0	0	2	0	0	13
45	Burguillos, Denny	*	4-6	0-0	1-2	3	3	6	4	9	0	0	1	1	28
02	Green, Ryann		0-1	0-1	0-0	0	0	0	0	0	0	0	0	0	1
20	Travers, David		0-0	0-0	0-0	0	0	0	0	0	1	0	0	1	3
21	Solomon, Cameron		0-3	0-0	0-0	1	0	1	0	0	0	2	0	0	5
25	Richardson, Rashaad		3-9	0-4	0-0	0	2	2	4	6	2	1	0	3	32
31	Shipes, T.J.		0-2	0-0	0-0	1	0	1	2	0	0	1	0	0	8
50	Vincent, James		0-0	0-0	0-0	1	0	1	0	0	0	0	1	0	4
	Team					0	1	1							
	Totals		23-65	3-22	13-15	11	22	33	14	62	9	14	3	13	200

FG % 1st Half: 9-34 26.5% 2nd half: 14-31 45.2% Game: 23-65 35.4% 3F6 % 1st Half: 2-12 16.7% 2nd half: 1-10 10.0% Game: 3-22 13.6% FT% 1st Half: 6-6 10.00 2nd half: 7-9 77.8% Game: 13-15 86.7%

BYU 80 • 2-0

			TOLAI	3-PU		. Rei	Jour	ius							
##	Player		FG-FGA	FG-FGA	FT-FTA	Off	Def	Tot	PF	TP	Α	TO	Blk	Stl	Min
00	DAVIES, Brandon	*	10-14	0-0	8-10	2	7	9	3	28	3	3	3	2	29
03	HAWS, Tyler	*	8-12	4-6	2-2	1	6	7	0	22	5	4	0	2	32
10	CARLINO, Matt	*	5-8	1-2	0-0	0	4	4	1	11	7	4	0	4	32
12	SHARP, Josh	*	2-4	0-0	0-0	3	3	6	2	4	0	1	0	1	25
13	ZYLSTRA, Brock	*	3-7	2-5	0-0	0	2	2	3	8	1	1	0	1	16
01	DELGADO, Raul		0-1	0-1	0-0	1	3	4	2	0	1	0	0	0	10
02	CUSICK, Craig		1-5	1-4	0-0	0	1	1	1	3	2	1	0	2	23
05	AMBROSINO, Agustin		0-2	0-2	0-0	0	0	0	1	0	0	0	1	0	7
23	CALVERT, Cory		0-1	0-0	0-0	0	0	0	0	0	0	0	0	0	8
33	AUSTIN, Nate		2-5	0-0	0-0	0	4	4	1	4	2	1	2	0	16
42	HARWARD, Ian		0-1	0-0	0-0	0	1	1	1	0	0	1	0	0	2
	Team					1	2	3							
	Totals		31-60	8-20	10-12	8	33	41	15	80	21	16	6	12	200

Officials: Michael Reed, Gregory Nixon, Mark Cook Technical fouls: Georgia State-None. BYU-None. Attendance: 13181

Score by periods	1st	2nd	Total
Georgia State	26	36	62
BYU	44	36	80

Points GSU BYU

Last FG - GSU 2nd-00:23, BYU 2nd-02:00. Largest lead - GSU None, BYU by 29 1st-10:31.

Score tied - 0 times. Lead changed - 0 times.

Official Basketball Box Score -- Game Totals -- Final Statistics Florida State vs BYU 11/16/12 7:10 p.m. at Brooklyn, N.Y. (Barclays Center)

Florida State 88 • 2-1

		Total	3-PLF		. Kei	Jour	ius ,							
##	Player	FG-FGA	FG-FGA	FT-FTA	Off	Def	Tot	PF	TP	Α	TO	Blk	Stl	Min
10	White, Okaro f	5-6	1-2	6-7	0	6	6	2	17	2	2	2	0	23
11	Turpin, Kiel c	1-3	0-0	0-0	3	2	5	1	2	1	0	2	1	14
05	Brandon, Montay g	0-3	0-2	1-4	0	3	3	3	1	3	2	0	0	19
21	Snaer, Michael g	4-9	3-5	5-5	0	10	10	2	16	4	5	0	1	32
30	Miller, Ian g	6-8	3-5	0-0	2	1	3	3	15	2	2	0	0	27
01	Bookert, Devon	5-7	3-4	2-3	1	4	5	4	15	5	2	1	1	20
02	Shannon, Terrance	4-6	0-0	0-1	0	3	3	4	8	0	1	0	0	16
14	Gilchrist, Robert	0-1	0-0	0-0	0	0	0	0	0	0	0	1	0	5
15	Bojanovsky, Boris	1-1	0-0	2-2	0	2	2	1	4	2	1	2	1	18
25	Thomas, Aaron	2-4	0-0	2-4	1	1	2	1	6	1	2	0	0	14
31	Whisnant, Terry	1-2	1-2	1-1	0	0	0	1	4	0	1	0	0	10
50	Ojo, Michael	0-0	0-0	0-0	0	0	0	1	0	0	0	0	0	2
	Team				1	1	2				2			
	Totals	29-50	11-20	19-27	8	33	41	23	88	20	20	8	4	200

FG % 1st Half: 15-25 60.0% 2nd half: 14-25 56.0% Game: 29-50 58.0% 3FG % 1st Half: 4-8 50.0% 2nd half: 7-12 58.3% Game: 11-20 55.0% FT % 1st Half: 10-13 76.9% 2nd half: 9-14 64.3% Game: 19-27 70.4% Deadball Rebounds

Official Basketball Box Score -- Game Totals -- Final Statistics BYU vs Notre Dame 11/17/12 7:00 p.m. at Brooklyn, N.Y. (Barclays Center)

Total 3-Ptr

BYU 68 • 2-2

Notre Dame 78 ● 3-1

ATKINS, Eric MARTIN, Scott

SHERMAN, Garrick

Team

Totals

Player

14

22 01 11

			local	J-FU		. IVE	Journ	ius .							
##	Player		FG-FGA	FG-FGA	FT-FTA	Off	Def	Tot	PF	TP	Α	TO	Blk	Stl	Min
00	DAVIES, Brandon	f	4-11	0-0	4-7	2	3	5	4	12	3	2	0	0	18
12	SHARP, Josh	f	2-6	0-1	3-3	7	3	10	3	7	1	1	0	0	38
03	HAWS, Tyler	g	8-20	0-2	5-6	2	6	8	2	21	4	2	0	2	40-
10	CARLINO, Matt	g	1-5	0-4	0-0	0	2	2	0	2	3	0	0	2	30
13	ZYLSTRA, Brock	g	4-9	2-4	0-0	0	4	4	3	10	3	2	0	0	35
02	CUSICK, Craig		1-3	1-2	2-2	0	1	1	2	5	2	1	0	0	13
05	AMBROSINO, Agustin		0-1	0-1	0-0	0	2	2	0	0	0	1	0	0	2
23	CALVERT, Cory		0-0	0-0	0-0	0	0	0	1	0	0	0	0	0	2
33	AUSTIN, Nate		2-5	0-0	0-0	2	0	2	2	4	0	0	0	0	11
42	HARWARD, Ian		2-3	0-0	3-4	0	0	0	5	7	0	0	0	1	11
	Team					3	0	3							
	Totals		24-63	3-14	17-22	16	21	37	22	68	16	9	0	- 5	200

2-4 5-8

3-4 4-4

6-6 2-2

0-0

Rehounds

Rebounds

FG-FGA FG-FGA FT-FTA Off Def Tot PF TP A TO Blk Stl Min

34 16

3-Ptr

0-0

25-48 6-13 22-28 7

5-10 3-4 2-4 1-1

Total

2-3

FG % 1st Half: 1:1-26 42.3% 2nd half: 14-22 63.6% Game: 25-48 52.1% 3FG % 1st Half: 1-7 14.3% 2nd half: 5-6 83.3% Game: 6-13 46.2% FT % 1st Half: 8-10 80.0% 2nd half: 14-18 77.8% Game: 22-28 78.6%

4 200

BYU 70 • 2-1

			Total	3-Ptr		Ret	ooun	ds							
##	Player		FG-FGA	FG-FGA	FT-FTA	Off	Def	Tot	PF	TP	Α	то	Blk	Stl	Min
00	DAVIES, Brandon	f	6-11	1-1	6-8	2	3	5	4	19	1	3	2	0	21
12	SHARP, Josh	f	0-0	0-0	0-0	0	0	0	3	0	0	0	1	0	9
03	HAWS, Tyler	g	10-20	1-4	2-2	6	3	9	3	23	5	3	1	3	35
10	CARLINO, Matt	g	0-9	0-4	0-1	2	1	3	0	0	2	2	0	0	16
13	ZYLSTRA, Brock	g	3-10	2-5	2-2	1	2	3	3	10	4	0	0	4	31
01	DELGADO, Raul		0-2	0-1	0-0	0	0	0	1	0	1	0	0	0	7
02	CUSICK, Craig		3-11	2-7	2-2	1	1	2	3	10	3	0	0	1	30
05	AMBROSINO, Agustin		0-1	0-1	0-0	0	1	1	1	0	0	1	1	1	14
20	WINDER, Anson		0-0	0-0	0-0	0	0	0	1	0	0	0	0	0	1
23	CALVERT, Cory		2-5	0-1	0-0	0	0	0	3	4	2	1	0	0	12
33	AUSTIN, Nate		1-6	0-1	2-4	6	2	8	2	4	0	1	0	1	22
42	HARWARD, Ian		0-0	0-0	0-0	1	0	1	2	0	0	1	0	0	2
	Team					3	5	8							
	Totals		25-75	6-25	1/1_10	22	1 0	40	26	70	1.0	12	- 5	10	200

FG % 1st Half: 13-36 36.1% 2nd half: 12-39 30.8% Game: 25-75 33.3% 3FG % 1st Half: 3-12 25.0% 2nd half: 3-13 23.1% Game: 6-25 24.0% FT % 1st Half: 6-7 85.7% 2nd half: 8-12 66.7% Game: 14-19 73.7%

Officials: Karl Hess, Les Jones, Ray Natili Technical fouls: Florida State-None. BYU-None. Attendance:

	1st	2nd	Total
Florida State	44	44	88
BYU	35	35	70

Last FG - FS 2nd-04:01, BYU 2nd-02:08. Largest lead - FS by 27 2nd-09:47, BYU None.

In Off 2nd Fast Points Paint T/O Chance Break Bench 34 20 6 4 37 25 15 15 15 18

Score tied - 1 time. Lead changed - 0 times.

Deadball Rebounds 1

 Score by periods
 1st
 2nd
 Total

 BYU
 32
 36
 68

 Notre Dame
 31
 47
 78
 Last FG - BYU 2nd-00:36, ND 2nd-03:36. Largest lead - BYU by 7 2nd-14:45, ND by 10 2nd-00:02.

Officials: Brian Dorsey, Tim Kelly, Jerry Heater Technical fouls: BYU-None. Notre Dame-None. Attendance:

24 CONNAUGHTON, Pat f 1-5 1-4
45 COOLEY, Jack f 7-12 0-1

GRANT, Jerian g 6-9 1-2
BIEDSCHEID, Cameron 2-5 0-1

| In Off 2nd Fast | Points | Paint | T/O | Chance Break | Bench | BYU | 28 | 13 | 19 | 4 | 16 | ND | 30 | 8 | 4 | 4 | 10 |

78 14 13

Score tied - 12 times Lead changed - 10 times.

Official Basketball Box Score -- Game Totals -- Final Statistics UTSA vs BYU

11/21/12 7:05 pm at Provo, Utah, Marriott Center

UTSA 62 • 3-2, 0-0 WAC

UT	SA 62 • 3-2, 0-0 WAC														
			Total	3-Ptr		Rel	ooun	ds							
##	Player		FG-FGA	FG-FGA	FT-FTA	Off	Def	Tot	PF	TP	Α	TO	Blk	Stl	Min
03	Wilkins, Larry	*	2-6	0-0	0-0	0	1	1	3	4	3	2	0	0	26
11	Hale III, Michael	*	4-8	2-4	3-4	0	2	2	1	13	4	4	0	2	40-
12	Hill, Jeromie	*	5-17	1-4	1-2	0	6	6	4	12	0	1	0	1	37
22	Burrage, Kannon	*	9-21	0-4	4-4	0	3	3	1	22	2	1	0	1	37
32	Sims, Jordan	*	2-3	1-2	0-0	0	2	2	1	5	1	0	0	4	23
00	Price, A.J.		0-0	0-0	0-0	0	1	1	0	0	0	0	0	0	8
02	Thomas, Hyjii		1-2	0-0	0-1	0	2	2	1	2	0	1	0	0	11
10	Hines, Jeremy		0-0	0-0	0-0	0	0	0	0	0	0	0	0	0	0+
20	McGregor, Edrico		1-3	0-0	2-2	1	0	1	5	4	0	1	0	0	11
42	Wood, Tyler		0-1	0-1	0-0	0	0	0	0	0	0	1	0	1	7
	Team					2	1	3							
	Totals		24-61	4-15	10-13	3	18	21	16	62	10	11	0	9	200

FG % 1st Half: 11-28 39.3% 2nd half: 13-33 39.4% Game: 24-61 39.3% 3FG % 1st Half: 1-5 20.0% 2nd half: 3-10 30.0% Game: 4-15 26.7% FT % 1st Half: 5-8 62.5% 2nd half: 5-5 100.0 Game: 10-13 76.9% Deadball Rebounds

Rebounds

Total 3-Ptr

BYU 81 • 3-2, 0-0 WCC

##	Player		FG-FGA	FG-FGA	FT-FTA	Off	Def	Tot	PF	TP	Α	TO	Blk	Stl	Min
00	DAVIES, Brandon	*	7-13	0-0	8-8	3	7	10	3	22	3	6	1	0	26
03	HAWS, Tyler	*	8-16	2-4	2-2	2	4	6	1	20	3	3	0	0	35
10	CARLINO, Matt	*	1-8	0-2	0-0	2	0	2	1	2	3	1	0	0	10
12	SHARP, Josh	*	4-5	0-0	0-0	2	4	6	2	8	0	1	1	1	30
13	ZYLSTRA, Brock	*	2-5	1-3	0-0	0	5	5	0	5	3	0	0	1	32
01	DELGADO, Raul		1-3	0-0	0-0	0	0	0	1	2	1	0	0	0	6
02	CUSICK, Craig		3-3	1-1	0-0	0	8	8	1	7	4	3	0	1	29
05	AMBROSINO, Agustin		2-2	2-2	0-0	1	2	3	2	6	2	3	0	0	9
20	WINDER, Anson		0-0	0-0	1-2	0	0	0	0	1	0	0	0	0	2
23	CALVERT, Cory		1-3	0-2	0-0	0	1	1	0	2	0	0	0	1	6
33	AUSTIN, Nate		0-0	0-0	2-2	1	1	2	2	2	0	1	0	0	7
42	HARWARD, Ian		2-2	0-0	0-0	1	2	3	2	4	0	0	0	0	8
	Team					0	2	2							
	Totals		31-60	6-14	13-14	12	36	48	15	81	19	18	2	4	200

FG % 1st Half: 19-34 55.9% 2nd half: 12-26 46.2% Game: 31-60 51.7% 3FG % 1st Half: 4-8 50.0% 2nd half: 2-6 33.3% Game: 6-14 42.9% FT % 1st Half: 6-6 100.0 2nd half: 7-8 87.5% Game: 13-14 92.9%

Officials: Donald McAllister, Justin Van Duyne, Tom Nally Technical fouls: UTSA-None. BYU-None. Attendance: 16475

Score by periods	1st	2nd	Total
UTSA	28	34	62
BYU	48	33	81

Last FG - UTSA 2nd-00:39, BYU 2nd-02:30. Largest lead - UTSA by 2 1st-16:52, BYU by 23 1st-01:54.

Off 2nd Fast T/O Chance Break Bench 9 5 2 6 15 11 12 24

Score tied - 4 times. Lead changed - 8 times.

Official Basketball Box Score -- Game Totals -- Final Statistics Cal State Northridge vs BYU 11/24/12 7:05 pm at Provo, Utah, Marriott Center

Cal State Northridge 75 • 6-1, 0-0

		Lotal	3-Ptr		Rei	ooun	ıds							
##	Player	FG-FGA	FG-FGA	FT-FTA	Off	Def	Tot	PF	TP	Α	ТО	Blk	Stl	Min
00	Greene, Josh *	4-12	3-7	2-2	1	1	2	1	13	2	1	0	0	30
03	Hicks, Stephan *	7-13	2-2	9-11	3	5	8	3	25	1	1	0	1	33
21	Maxwell, Stephen *	8-13	0-0	1-2	2	3	5	4	17	3	3	0	1	24
25	Guei, Allan *	2-4	0-0	0-0	0	3	3	0	4	0	0	0	0	26
35	Hale-Edmerson, Tre *	0-2	0-1	0-1	2	1	3	2	0	5	2	0	3	26
02	Drew, Landon	2-6	0-1	0-0	0	1	1	4	4	3	2	0	0	14
12	Johnson, Donovan	0-3	0-0	0-0	1	0	1	1	0	0	1	0	0	12
22	Tilford, Morgan	0-0	0-0	0-2	0	4	4	2	0	0	2	0	0	7
30	Williams, Trevone	2-7	0-2	2-2	1	5	6	2	6	1	1	0	0	17
32	Perry, Brandon	2-4	0-0	2-2	1	0	1	4	6	0	0	0	0	11
	Team				2	1	3							
	Totals	27-64	5-13	16-22	13	24	37	23	75	15	13	0	5	200

FG % 1st Half: 13-28 46.4% 2nd half: 14-36 38.9% Game: 27-64 42.2% 3FG % 1st Half: 0-3 0.0% 2nd half: 5-10 50.0% Game: 5-13 38.5% FT% 1st Half: 14-18 77.8% 2nd half: 2-4 50.0% Game: 16-22 72.7%

Deadball Rebounds

BYU 87 • 4-2, 0-0

	· · · · -, · ·														
			Total	3-Ptr		Rel	ooun	ds							
##	Player		FG-FGA	FG-FGA	FT-FTA	Off	Def	Tot	PF	TP	Α	TO	Blk	Stl	Min
00	DAVIES, Brandon	*	5-10	0-0	2-2	1	7	8	3	12	3	1	1	1	29
02	CUSICK, Craig	*	2-6	1-4	0-0	1	2	3	0	5	2	2	0	1	33
03	HAWS, Tyler	*	9-17	2-4	12-12	3	3	6	2	32	1	2	0	0	33
05	AMBROSINO, Agustin	*	1-2	0-1	0-0	0	1	1	3	2	0	1	0	0	7
13	ZYLSTRA, Brock	*	4-9	2-5	4-5	0	7	7	4	14	5	2	1	2	36
10	CARLINO, Matt		4-9	0-2	0-0	2	0	2	1	8	6	1	0	1	20
12	SHARP, Josh		4-7	0-0	1-2	1	2	3	3	9	1	2	2	0	23
20	WINDER, Anson		0-0	0-0	0-0	0	0	0	0	0	0	0	0	0	7
33	AUSTIN, Nate		1-2	0-0	1-4	2	3	5	1	3	0	0	1	0	8
42	HARWARD, Ian		0-2	0-0	2-2	1	0	1	2	2	0	1	0	0	4
	Team					1	2	3							
	Totals		30-64	5-16	22-27	12	27	39	19	87	18	12	5	5	200

Deadball Rebounds

Officials: Michael Greenstein, Kurt Walker, Milton Stowe Technical fouls: Cal State Northridge-Greene, Josh. BYU-ZYLSTRA, Brock; DAVIES, Brandon. Attendance: 20900 Marriott Center sellout

Score by periods	1st	2nd	Total
Cal State Northridge	40	35	75
RVII	46	41	87

Last FG - CSUN 2nd-04:01, BYU 2nd-00:35. Largest lead - CSUN by 4 1st-12:24, BYU by 12 2nd-00:20.

Off 2nd Fast T/O Chance Break Bench 13 17 0 16 14 13 16 22 Points 32 42

Score tied - 9 times. Lead changed - 4 times.

Official Basketball Box Score -- Game Totals -- Final Statistics

Montana vs BYU
11/28/12 7:05 pm at Salt Lake City UT Energy Solutions Arena

Montana 60 • 3-2, 0-0 Big Sky

Montana 60 • 3-2, 0-0 big Sky															
			Total	3-Ptr		Rel	ooun	ds							
##	Player		FG-FGA	FG-FGA	FT-FTA	Off	Def	Tot	PF	TP	Α	TO	Blk	Stl	Min
02	HENDERSON, Kevin	*	0-2	0-1	0-0	0	0	0	0	0	0	0	0	0	14
20	DESHIELDS, Keron	*	3-8	1-1	5-5	1	2	3	2	12	2	3	0	0	26
32	JAMAR, Kareem	*	6-11	1-2	4-6	1	8	9	1	17	2	2	0	0	35
40	WARD, Mathias	*	3-8	0-3	1-2	0	1	1	5	7	0	3	0	0	19
41	MARTIN, Andy	*	0-2	0-0	6-6	1	2	3	5	6	0	2	1	0	19
10	GREGORY, Jordan		3-7	2-4	0-0	1	2	3	1	8	3	1	0	2	32
12	WILEY, Jake		0-1	0-0	0-0	0	2	2	2	0	0	1	0	0	11
15	EMERSON, Nick		0-0	0-0	0-0	0	0	0	0	0	0	0	0	0	2
24	COLEMAN, Spencer		1-5	1-3	0-2	0	2	2	5	3	1	2	0	1	18
33	WEISNER, Mike		3-5	1-2	0-0	0	2	2	1	7	0	3	1	1	24
	Team					5	0	5							
	Totals		19-49	6-16	16-21	9	21	30	22	60	8	17	2	4	200

FG % 1st Half: 12-25 48.0% 2nd half: 7-24 29.2% Game: 19-49 38.8% 3FG % 1st Half: 4-9 44.4% 2nd half: 2-7 28.6% Game: 6-16 37.5% FT % 1st Half: 3-4 75.0% 2nd half: 13-17 76.5% Game: 16-21 76.2%

BYU 85 • 5-2, 0-0 WCC

			Lotal	3-Ptr		Ret	ooun	ıds							
##	Player		FG-FGA	FG-FGA	FT-FTA	Off	Def	Tot	PF	TP	Α	TO	Blk	Stl	Min
00	DAVIES, Brandon	*	6-13	0-1	9-17	3	7	10	0	21	6	1	2	4	33
02	CUSICK, Craig	*	2-6	2-5	0-0	0	3	3	3	6	2	0	0	3	27
03	HAWS, Tyler	*	6-12	1-4	5-6	0	2	2	0	18	3	3	1	1	31
12	SHARP, Josh	*	6-8	0-0	1-2	5	3	8	3	13	0	1	0	0	25
13	ZYLSTRA, Brock	*	3-6	2-5	0-0	1	4	5	4	8	2	1	0	1	28
01	DELGADO, Raul		2-3	1-2	0-0	0	0	0	2	5	1	0	0	1	10
05	AMBROSINO, Agustin		2-2	2-2	0-0	1	0	1	0	6	0	1	0	0	7
10	CARLINO, Matt		2-4	1-1	1-2	1	1	2	2	6	2	0	0	1	24
20	WINDER, Anson		0-1	0-1	0-0	0	0	0	0	0	0	0	0	0	4
23	CALVERT, Cory		0-0	0-0	0-0	0	0	0	1	0	1	0	0	0	2
33	AUSTIN, Nate		0-0	0-0	0-0	0	0	0	0	0	0	0	0	0	2
42	HARWARD, Ian		1-3	0-0	0-0	1	3	4	2	2	1	0	1	0	7
	Team					0	0	0							
	Totals		30-58	9-21	16-27	12	23	35	17	85	18	7	4	11	200

FG % 1st Half: 15-24 62.5% 2nd half: 15-34 44.1% Game: 30-58 51.7% 3FG % 1st Half: 6-10 60.0% 2nd half: 3-11 27.3% Game: 9-21 42.9% FT % 1st Half: 6-11 54.5% 2nd half: 10-16 62.5% Game: 16-27 59.3%

Deadball Rebounds 6

Officials: Michael Irving, Brett Nansel, Courtney Holmes Technical fouls: Montana-DESHIELDS, Keron. BYU-None. Attendance: 12378

Score by periods	1st	2nd	Total
Montana	31	29	60
BYLL	42	43	85

Last FG - UM 2nd-02:09, BYU 2nd-00:48. Largest lead - UM None, BYU by 25 2nd-00:48.

Score tied - 1 time. Lead changed - 0 times.

Official Basketball Box Score -- Game Totals -- Final Statistics BYU vs Iowa State 12-01-12 1 p.m. at Ames, Iowa - Hilton Coliseum

Total 3-Ptr

BYU 62 • 5-3

							,,,,,,,,,,,,,,,,,,,,,,,,,,,,,,,,,,,,,,,	٠.							
##	Player		FG-FGA	FG-FGA	FT-FTA	Off	Def	Tot	PF	TP	Α	TO	Blk	Stl	Min
00	DAVIES, Brandon	*	7-17	0-2	6-10	3	3	6	4	20	3	3	1	2	30
02	CUSICK, Craig	*	0-1	0-1	0-0	0	3	3	1	0	3	1	0	1	22
03	HAWS, Tyler	*	4-13	1-4	0-0	1	1	2	2	9	3	5	0	2	29
12	SHARP, Josh	*	0-0	0-0	0-0	0	2	2	1	0	0	1	1	0	12
13	ZYLSTRA, Brock	*	3-8	1-5	1-2	1	2	3	2	8	2	1	0	2	28
01	DELGADO, Raul		1-4	0-1	0-0	1	1	2	1	2	0	1	0	0	10
05	AMBROSINO, Agustin		0-0	0-0	0-0	0	0	0	1	0	0	0	0	0	3
10	CARLINO, Matt		5-11	1-4	1-1	0	3	3	1	12	3	1	0	0	24
20	WINDER, Anson		0-0	0-0	0-0	1	1	2	1	0	0	0	0	0	4
23	CALVERT, Cory		0-2	0-1	0-0	0	1	1	1	0	0	1	0	0	6
33	AUSTIN, Nate		3-5	1-2	1-2	4	1	5	0	8	1	3	0	3	23
42	HARWARD, Ian		1-4	0-0	1-2	0	1	1	2	3	0	0	0	0	9
	Team					4	3	7				1			
	Totals		24-65	4-20	10-17	15	22	37	17	62	15	18	2	10	200

Rehounds

Iowa State 83 ● 5-2

		Total	3-Ptr											
##	Player	FG-FGA	FG-FGA	FT-FTA	Off	Def	Tot	PF	TP	Α	TO	Blk	Stl	Min
02	Babb, Chris *	2-6	1-5	0-0	0	0	0	1	5	0	0	0	1	32
03	Ejim, Melvin *	5-8	1-2	2-2	4	4	8	1	13	2	4	1	1	28
13	Lucious, Korie *	4-9	0-3	4-4	1	1	2	0	12	9	4	0	3	30
21	Clyburn, Will	9-16	4-7	10-11	1	4	5	0	32	0	2	2	2	30
22	Booker, Anthony	1-1	0-0	0-0	1	2	3	3	2	0	0	0	1	8
11	Okoro, Nkereuwem	0-0	0-0	0-0	0	0	0	0	0	0	0	0	0	2
12	McBeth, Austin	0-0	0-0	0-0	0	0	0	1	0	0	0	0	0	1
15	Long, Naz	0-0	0-0	0-0	0	0	0	1	0	1	1	0	0	4
24	Gibson, Percy	3-6	0-0	1-4	0	7	7	3	7	0	1	0	0	27
25	McGee, Tyrus	3-9	1-4	2-2	1	6	7	0	9	2	1	0	3	23
31	Niang, Georges	1-3	0-1	1-2	1	3	4	3	3	2	2	0	1	14
33	Ellerman, Tyler	0-0	0-0	0-0	0	0	0	0	0	0	0	0	0	1
	Team				1	3	4							
	Totals	28-58	7-22	20-25	10	30	40	13	83	16	15	3	12	200

FG % 1st Half: 15-29 51.7% 2nd half: 13-29 44.8% Game: 28-58 48.3% 3FG % 1st Half: 7-14 50.0% 2nd half: 0-8 0.0% Game: 7-22 31.8% FT % 1st Half: 11-15 73.3% 2nd half: 9-10 90.0% Game: 20-25 80.0%

Officials: Duke Edsall, Rick Crawford, Jeb Hartness Technical fouls: BYU-None. Iowa State-None. Attendance: 13739

Score by periods	1st	2nd	Total
BYU	37	25	62
Iowa State	48	35	83

Last FG - BYU 2nd-01:51, ISU 2nd-01:24. Largest lead - BYU by 2 1st-10:21, ISU by 22 2nd-02:54.

Off 2nd Fast T/O Chance Break Bench 13 8 4 25 21 12 4 19 Points Paint BYU 30 ISU 32

Score tied - 1 time. Lead changed - 8 times

Official Basketball Box Score -- Game Totals -- Final Statistics UTAH vs BYU

12/08/12 7:05 pm at Provo, Utah, Marriott Center

,, ;,,															
UTAH 58 • 6-3, 0-0 Pac 12															
			Total	3-Ptr		Rel	oour	ıds							
##	Player		FG-FGA	FG-FGA	FT-FTA	Off	Def	Tot	PF	TP	Α	TO	Blk	Stl	Min
01	Dean, Glen	*	3-10	3-6	1-2	0	4	4	1	10	3	3	0	0	32
05	DuBois, Jarred	*	1-8	0-6	2-4	0	2	2	4	4	2	6	0	1	33
21	Loveridge, Jordan	*	5-11	1-2	3-3	0	0	0	1	14	1	0	1	0	36
31	Bachynski, Dallin	*	2-3	0-0	3-4	2	7	9	4	7	2	2	1	0	16
43	Martin, Cedric	*	0-4	0-2	0-0	2	4	6	3	0	2	0	0	2	25
02	Dotson, Aaron		2-3	0-1	0-0	0	0	0	1	4	2	1	0	0	9
03	Seymour, Justin		1-6	1-5	2-2	0	6	6	2	5	0	2	0	0	18
10	Lenz, Renan		1-2	1-1	2-2	0	1	1	3	5	0	0	0	0	8
42	Washburn, Jason		4-5	0-0	1-1	3	4	7	2	9	0	1	2	0	23
	Team					2	3	5							
	Totals		19-52	6-23	14-18	9	31	40	21	58	12	15	4	3	200

Deadball Rebounds 2

BYU 61 • 6-3, 0-0 WCC

			lotai	3-Ptr		Kei	boun	as .							
##	Player		FG-FGA	FG-FGA	FT-FTA	Off	Def	Tot	PF	TP	Α	TO	Blk	Stl	Min
00	DAVIES, Brandon	*	4-10	0-0	3-6	4	2	6	3	11	0	3	3	2	33
02	CUSICK, Craig	*	2-6	2-5	2-2	0	0	0	2	8	2	2	0	2	29
03	HAWS, Tyler	*	2-10	0-3	10-10	2	4	6	2	14	1	1	0	1	34
12	SHARP, Josh	*	1-6	0-1	0-2	3	6	9	4	2	0	0	0	2	31
13	ZYLSTRA, Brock	*	0-6	0-4	0-0	0	5	5	1	0	1	3	0	0	21
01	DELGADO, Raul		0-1	0-1	0-0	1	0	1	0	0	0	0	0	0	1
10	CARLINO, Matt		7-13	5-10	0-0	0	3	3	2	19	5	2	0	3	30
20	WINDER, Anson		1-4	0-2	1-2	0	1	1	0	3	0	0	0	0	8
33	AUSTIN, Nate		1-4	0-0	0-0	1	2	3	1	2	0	0	0	0	9
42	HARWARD, Ian		1-1	0-0	0-1	2	0	2	1	2	0	0	0	0	4
	Team					3	3	6							
	Totals		19-61	7-26	16-23	16	26	42	16	61	9	11	3	10	200

FG % 1st Half: 9-31 29.0% 2nd half: 10-30 33.3% Game: 19-61 31.1% 3FG % 1st Half: 3-14 21.4% 2nd half: 4-12 33.3% Game: 7-26 26.9% FT % 1st Half: 5-6 83.3% 2nd half: 11-17 64.7% Game: 16-23 69.6% Deadball Rebounds 2

Officials: Mike Scyphers, Randy McCall, Ken Ditty Technical fouls: UTAH-None. BYU-DAVIES, Brandon. Attendance: 16109

Score by periods	1st	2nd	Total
UTAH	35	23	58
BYU	26	35	61

Last FG - UTAH 2nd-07:05, BYU 2nd-02:47. Largest lead - UTAH by 12 1st-02:59, BYU by 3 2nd-00:16.

Score tied - 6 times. Lead changed - 5 times.

Official Basketball Box Score -- Game Totals -- Final Statistics **BYU vs Weber State** 12/15/12 7:00 p.m. at Ogden, Utah (Dee Events Center)

BYU 78 • 7-3

			Total	3-Ptr											
##	Player		FG-FGA	FG-FGA	FT-FTA	Off	Def	Tot	PF	TP	Α	TO	Blk	Stl	Min
03	HAWS, Tyler	f	6-15	1-2	10-10	2	4	6	2	23	3	1	1	2	38
12	SHARP, Josh	f	0-0	0-0	0-0	0	2	2	4	0	1	0	0	0	8
00	DAVIES, Brandon	С	14-17	0-0	5-6	2	6	8	2	33	1	3	1	0	36
02	CUSICK, Craig	g	1-3	0-1	0-0	0	4	4	3	2	1	0	0	0	23
10	CARLINO, Matt	g	3-7	0-3	0-0	0	4	4	3	6	2	6	0	1	30
01	DELGADO, Raul		1-2	0-1	0-0	0	2	2	2	2	2	0	0	2	12
05	AMBROSINO, Agustin		0-1	0-1	0-0	0	0	0	0	0	0	0	0	0	8
13	ZYLSTRA, Brock		0-2	0-1	0-0	1	1	2	0	0	0	1	0	0	11
23	CALVERT, Cory		3-4	1-1	2-2	0	1	1	1	9	0	1	0	0	10
33	AUSTIN, Nate		1-2	0-0	1-2	3	3	6	3	3	0	0	0	0	20
42	HARWARD, Ian		0-1	0-0	0-0	1	0	1	0	0	0	1	0	1	4
	Team					0	0	0							
	Totals		29-54	2-10	18-20	9	27	36	20	78	10	13	2	6	200

FG % 1st Half: 12-25 48.0% 2nd half: 17-29 58.6% Game: 29-54 53.7% 3FG % 1st Half: 0-4 0.0% 2nd half: 2-6 33.3% Game: 2-10 20.0% FT % 1st Half: 12-12 100.0 2nd half: 6-8 75.0% Game: 18-20 90.0%

Weber State 68 ● 4-3

			TOLAI	3=PU		. Rei	Journ	us .							
##	Player		FG-FGA	FG-FGA	FT-FTA	Off	Def	Tot	PF	TP	Α	TO	Blk	Stl	Min
13	OTIS, Frank	f	3-4	0-0	0-1	2	5	7	1	6	1	3	0	0	25
15	BERRY, Davion	f	10-14	1-4	4-5	0	2	2	3	25	2	2	0	2	30
44	TRESNAK, Kyle	С	1-4	0-0	2-5	1	1	2	3	4	0	2	0	0	17
04	BAMFORTH, Scott	g	1-8	1-5	0-2	0	1	1	2	3	3	1	0	0	28
05	RICHARDSON, Jordan	g	3-9	2-7	0-0	0	2	2	1	8	2	0	0	0	29
00	WHEELWRIGHT, Gelaun		4-9	0-3	4-4	1	1	2	3	12	3	1	0	1	20
21	BOLOMBOY, Joel		3-5	0-0	1-4	3	4	7	3	7	0	1	1	0	27
32	WILLIAMS, Royce		0-0	0-0	3-4	0	0	0	1	3	0	0	0	0	12
45	HAJEK, James		0-3	0-0	0-0	3	1	4	2	0	0	1	0	1	12
	Team					1	0	1							
	Totals	1	25-56	4-19	14-25	11	17	28	19	68	11	11	1	4	200

Deadball Rebounds

Officials: Horace Shields, Klaus Endrissat, Deldre Carr Technical fouls: BYU-None. Weber State-None. Attendance: 8695

Score by periods	1st	2nd	Total
BYU	36	42	78
Weber State	26	42	68

Last FG - BYU 2nd-00:40, WSU 2nd-00:32. Largest lead - BYU by 15 2nd-06:01, WSU by 2 1st-17:20.

Official Basketball Box Score -- Game Totals -- Final Statistics Eastern New Mexico vs BYU 12/18/12 7:05 pm at Provo, Utah, Marriott Center

Eastern New Mexico 62 • 5-6, 0-0 LSC

		local	. J=PU		. Rei	Doui	ius							
##	Player	FG-FGA	FG-FGA	FT-FTA	Off	Def	Tot	PF	TP	Α	TO	Blk	Stl	Min
01	BLACKMON, Rodney 3	5-12	2-3	2-2	0	1	1	3	14	6	6	0	0	32
04	LOVE, Rafael *	1-6	1-6	0-0	1	3	4	0	3	0	1	0	1	29
10	LANTZ, Kyle *	0-3	0-1	0-0	0	2	2	0	0	0	0	0	2	18
11	HARDWELL, Dennis *	3-8	1-2	2-2	1	3	4	0	9	3	1	0	1	21
20	MCFARLAND, Greg *	4-7	0-2	0-0	2	1	3	3	8	2	2	0	0	24
03	HOULIHAN, Dylan	0-2	0-2	0-0	0	2	2	2	0	1	0	0	0	7
22	ROMERO, Jordan	4-9	4-9	0-0	1	4	5	2	12	1	1	0	0	23
23	DE LA CERDA, Deyton	0-3	0-1	0-0	1	1	2	2	0	0	0	0	0	12
24	AWOYE, Jordan	0-3	0-1	0-0	0	1	1	3	0	1	0	0	0	10
30	DOMINGO, Lawrence	4-8	0-0	2-5	1	4	5	1	10	1	3	0	0	16
32	HENRY, Phil	3-5	0-0	0-1	0	1	1	3	6	0	1	0	0	8
	Team				4	3	7							
	Totals	24-66	8-27	6-10	11	26	37	19	62	15	15	0	4	200

Rehounds

3-Ptr

FG % 1st Half: 12-32 37.5% 2nd half: 12-34 35.3% Game: 24-66 36.4% 3FG % 1st Half: 5-15 33.3% 2nd half: 3-12 25.0% Game: 8-27 29.6% FT% 1st Half: 0-4 0.0% 2nd half: 6-10 10.0.0 Game 6-10 60.0

Total 2 Dtr

Deadball Rebounds 1

BYU 95 • 8-3, 0-0 WCC

		iotai	J=PU		Rei	Journ	ius .							
##	Player	FG-FGA	FG-FGA	FT-FTA	Off	Def	Tot	PF	TP	Α	TO	Blk	Stl	Min
00	DAVIES, Brandon *	6-10	1-1	4-5	1	5	6	1	17	3	0	2	1	21
02	CUSICK, Craig *	3-5	2-4	0-0	0	5	5	1	8	6	1	0	2	21
03	HAWS, Tyler *	9-15	1-4	0-0	1	4	5	0	19	1	2	0	2	26
10	CARLINO, Matt *	1-3	1-2	0-0	1	1	2	1	3	3	2	0	3	16
33	AUSTIN, Nate *	2-4	1-2	0-0	2	1	3	2	5	4	1	1	1	15
01	DELGADO, Raul	2-6	0-2	0-1	1	5	6	3	4	3	3	0	2	16
05	AMBROSINO, Agustin	6-13	1-5	1-2	2	6	8	2	14	2	0	0	0	22
12	SHARP, Josh	2-3	0-0	2-2	2	1	3	2	6	0	0	0	0	13
13	ZYLSTRA, Brock	2-3	1-1	1-2	0	2	2	0	6	0	0	0	0	11
20	WINDER, Anson	1-4	0-1	1-2	0	1	1	0	3	3	1	1	1	14
23	CALVERT, Cory	4-5	2-2	0-0	0	2	2	1	10	2	0	0	0	16
42	HARWARD, Ian	0-0	0-0	0-0	0	0	0	1	0	0	1	0	0	9
	Team				0	1	1							
	Totals	38-71	10-24	9-14	10	34	44	14	95	27	11	4	12	200

FG % 1st Half: 17-35 48.6% 2nd half: 21-36 58.3% Game: 38-71 53.5% 3FG % 1st Half: 4-9 44.4% 2nd half: 6-15 40.0% Game: 10-24 41.7% FT % 1st Half: 6-8 75.0% 2nd half: 3-6 50.0% Game: 9-14 64.3%

Officials: Richard Batsell, Michael Eggers, Tom Spitznagel Technical fouls: Eastern New Mexico-None. BYU-None. Attendance: 15820 Score by periods
Eastern New Mexico
 1st
 2nd
 Total

 29
 33
 62

 44
 51
 95

BYU Last FG - ENMU 2nd-00:10, BYU 2nd-01:41. Largest lead - ENMU by 2 1st-19:27, BYU by 37 2nd-01:41. Off 2nd Fast T/O Chance Break Bench 11 12 2 28 15 11 17 43

Score tied - 2 times. Lead changed - 3 times.

Official Basketball Box Score -- Game Totals -- Final Statistics BYU vs Baylor 12/21/12 8:00 pm at Ferrell Center; Waco, Texas

BYU 64 • 8-4

		Total	3-Ptr											
##	Player	FG-FGA	FG-FGA	FT-FTA	Off	Def	Tot	PF	TP	Α	TO	Blk	Stl	Min
00	DAVIES, Brandon f	7-19	1-2	11-15	5	12	17	3	26	3	4	1	3	36
33	AUSTIN, Nate f	4-6	0-0	0-0	2	0	2	5	8	0	0	1	2	18
02	CUSICK, Craig g	0-3	0-2	0-0	1	2	3	1	0	2	4	0	1	22
03	HAWS, Tyler g	6-14	0-2	1-1	1	3	4	2	13	3	2	0	1	33
10	CARLINO, Matt g	4-9	0-2	0-0	1	2	3	3	8	1	3	0	1	27
01	DELGADO, Raul	2-5	1-2	2-2	0	2	2	2	7	0	0	0	0	17
05	AMBROSINO, Agustin	0-2	0-1	0-0	1	2	3	0	0	1	0	0	0	8
12	SHARP, Josh	0-0	0-0	0-0	0	2	2	1	0	0	0	0	0	10
13	ZYLSTRA, Brock	1-1	0-0	0-0	0	0	0	3	2	0	0	0	0	11
20	WINDER, Anson	0-1	0-0	0-0	0	0	0	0	0	0	0	0	0	6
23	CALVERT, Cory	0-2	0-1	0-0	0	2	2	1	0	1	1	0	0	10
42	HARWARD, Ian	0-0	0-0	0-0	0	0	0	1	0	0	0	1	0	2
	Team				1	1	2							
	Totals	24-62	2-12	14-18	12	28	40	22	64	11	14	3	8	200

FG % 1st Half: 13-31 41.9% 2nd half: 11-31 35.5% Game: 24-62 38.7% 3FG % 1st Half: 1-3 33.3% 2nd half: 1-9 11.1% Game: 2-12 16.7% FT % 1st Half: 4-5 80.0% 2nd half: 10-13 76.9% Game: 14-18 77.8%

Baylor 79 ● 8-3

		Total	3-Ptr		Rel	bour	ıds							
##	Player	FG-FG/	FG-FGA	FT-FTA	Off	Def	Tot	PF	TP	Α	TO	Blk	Stl	Min
34	Jefferson, Cory	5-10	0-0	3-5	4	12	16	2	13	0	1	0	1	33
21	Austin, Isaiah	5-15	1-3	3-5	4	6	10	4	14	2	3	5	0	32
05	Heslip, Brady	4-7	3-5	0-0	1	0	1	0	11	1	0	0	0	33
22	Walton, A.J.	4-6	2-3	0-0	0	3	3	2	10	4	2	0	2	24
55	Jackson, Pierre	4-11	1-3	7-10	0	3	3	2	16	9	3	0	4	34
01	Rose, L.J.	0-1	0-1	0-0	0	0	0	0	0	1	0	0	0	6
02	Gathers, Rico	3-6	0-0	1-3	2	1	3	4	7	0	1	1	0	14
04	Franklin, Gary	2-3	2-3	2-2	0	2	2	1	8	2	1	0	2	17
14	Bello, Deuce	0-1	0-0	0-0	0	1	1	0	0	0	0	0	0	4
20	Lowery, Logan	0-0	0-0	0-0	0	0	0	0	0	0	0	0	0	1
23	Neubert, Jacob	0-0	0-0	0-0	0	0	0	0	0	0	0	0	0	1
35	Prince, Taurean	0-0	0-0	0-0	0	0	0	0	0	0	0	0	0	1
	Team				2	1	3							
	Totals	27-60	9-18	16-25	13	29	42	15	79	19	11	6	9	200

FG % 1st Half: 12-29 41.4% 2nd half: 15-31 48.4% Game: 27-60 45.0% 3FG % 1st Half: 5-10 50.0% 2nd half: 4-8 50.0% Game: 9-18 50.0% FT % 1st Half: 11-17 64.7% 2nd half: 5-8 62.5% Game: 16-25 64.0%

Officials: Jimmy Casas, Daryl Gelinas, Casey McClellan Technical fouls: BYU-CUSICK, Craig. Baylor-Gathers, Rico. Attendance: 7239 Fouled Out: BYU #33 Austin 9:06

 Score by periods
 1st
 2nd
 Total

 BYU
 31
 33
 64

 Baylor
 40
 39
 79
 Last FG - BYU 2nd-01:08, BU 2nd-03:27. Largest lead - BYU by 11 1st-12:46, BU by 23 2nd-10:19.

| In Off 2nd Fast | Points | Paint | T/O | Chance Break | Bench | BYU | 42 | 16 | 12 | 0 | 9 | BU | 34 | 15 | 15 |

Score tied - 3 times. Lead changed - 2 times.

Official Basketball Box Score -- Game Totals -- Final Statistics Northern Arizona vs BYU 12/27/12 7:05 pm at Provo, Utah, Marriott Center

Northern Arizona 54 • 4-8, 1-1

			Total	3-Ptr		Rel	ooun	ds							
##	Player		FG-FGA	FG-FGA	FT-FTA	Off	Def	Tot	PF	TP	Α	TO	Blk	Stl	Min
20	BEWERNICK, Gaellan	f	2-4	0-0	0-0	3	4	7	2	4	1	0	0	0	22
33	JACOBSEN, Max	f	3-6	0-0	0-0	1	1	2	1	6	0	2	0	2	21
11	ROGERS, Gabe	g	2-13	0-6	4-5	1	2	3	0	8	3	10	0	0	32
12	RUSSELL, DeWayne	g	4-14	1-3	0-0	0	0	0	3	9	1	4	0	1	27
21	SALDIVAR, Stallon	g	3-6	2-3	0-0	1	8	9	2	8	4	3	0	3	35
01	HAMILTON, Blake		0-1	0-1	0-0	0	0	0	0	0	0	0	0	0	0
02	DUNN, Michael		7-9	1-3	2-2	0	4	4	2	17	1	2	0	1	19
10	HEINE, Chris		0-0	0-0	0-0	0	0	0	0	0	0	0	0	1	2
23	FLORES, Luis		0-2	0-2	0-0	0	0	0	0	0	0	0	0	0	4
30	GOSAR, Bryce		0-0	0-0	0-0	0	0	0	0	0	0	1	0	0	2
34	MARTIN, Jordyn		0-1	0-0	0-1	0	4	4	5	0	0	2	1	0	22
42	EKANEM, Ephraim		1-4	0-0	0-2	0	8	8	0	2	0	0	1	2	14
	Team					3	1	4							
	Totals		22-60	4-18	6-10	9	32	41	15	54	10	24	2	10	200

FG % 1st Halfr 9-30 30.0% 2nd half: 13-30 43.3% Game: 22-60 36.7% 3FG % 1st Halfr 2-9 22.2% 2nd half: 2-9 22.2% Game: 4-18 22.2% FT % 1st Halfr 3-3 10.00 2nd half: 3-7 42.9% Game: 6-10 60.0% Deadball Rebounds

BYU 84 • 9-4, 0-0

Team Totals

Total 3-Ptr Rebounds FG-FGA FG-FGA FT-FTA Off Def Tot PF ## Player TP A TO Blk Stl Min 00 DAVIES, Brandon 12 SHARP, Josh 13-16 0-1 1-3 5-10 03 HAWS, Tyler g g 3-4 25 CARLINO, Matt ZYLSTRA, Brock 3-9 2-4 4-7 0-1 18 0-1 3-5 13 g DELGADO Raul 17 CUSICK, Craig
AMBROSINO, Agustin 0-3 3-7 13 23 2-6 05 WINDER, Anson CALVERT, Cory 0-2 1-4 0-2 0-2 17 12 23 0-3 0-1 12 5 AUSTIN, Nate 0-0 HARWARD, Ian 0-0

32-69 8-25 12-19 11 32 43 12

FG % 1st Half: 19-36 52.8% 2nd half: 13-33 39.4% Game: 32-69 46.4% 3FG % 1st Half: 4-12 33.3% 2nd half: 4-13 30.8% Game: 8-25 32.0% FT % 1st Half: 6-7 85.7% 2nd half: 6-12 50.0% Game: 12-19 63.2%

Deadball Rebounds

84 20 13 4 15 200

Officials: Michael Scyphers, Tony Padilla, Mark Cook Technical fouls: Northern Arizona-None. BYU-None. Attendance: 17342

Score by periods	1st	2nd	Total
Northern Arizona	23	31	54
BYU	48	36	84

Last FG - NAU 2nd-04:56, BYU 2nd-05:51. Largest lead - NAU by 2 1st-16:46, BYU by 38 2nd-10:16.

In Off 2nd Fast
Paint T/O Chance Break Bench
18 6 8 6 19
40 18 11 15 28

Score tied - 1 time. Lead changed - 4 times.

Official Basketball Box Score -- Game Totals -- Final Statistics Loyola Marymount vs BYU 1/3/13 7:05 pm at Provo, Utah, Marriott Center

Total

Loyola Marymount 51 ● 7-7, 0-1 WCC

		· IOCUI				Journ	us.							
##	Player	FG-FGA	FG-FGA	FT-FTA	Off	Def	Tot	PF	TP	Α	TO	Blk	Stl	Min
03	IRELAND, Anthony *	4-13	1-4	0-0	2	1	3	4	9	2	3	0	1	32
05	HAMILTON, Ashley *	5-15	3-4	3-3	3	1	4	1	16	2	4	0	1	34
15	OSBORNE, Alex *	1-4	0-0	0-0	2	1	3	3	2	0	0	1	2	19
23	FLINT, Chase *	0-8	0-5	0-0	1	6	7	1	0	2	2	0	0	29
24	EGBEYEMI, Ayodeji *	2-7	1-4	0-0	0	6	6	2	5	3	0	3	0	30
00	WALKER, Taylor	1-1	0-0	1-1	0	0	0	1	3	0	0	0	0	3
01	ENGLISH, Bruce	3-9	1-4	1-2	1	0	1	2	8	0	4	0	0	15
11	STOVER, Nick	2-6	0-1	0-1	0	0	0	0	4	0	0	0	0	10
21	DREXLER, Adam	0-0	0-0	0-0	0	0	0	0	0	0	1	0	0	2
22	OKONJI, Godwin	2-2	0-0	0-0	0	1	1	1	4	1	1	0	0	24
42	MORNAR, Marin	0-0	0-0	0-0	0	1	1	0	0	0	1	0	0	2
	Team				1	1	2							
	Totals	20-65	6-22	5-7	10	18	28	15	51	10	16	4	4	200

Rehounds

FG % 1st Half: 8-34 23.5% 2nd half: 12-31 38.7% Game: 20-65 30.8% 3FG % 1st Half: 3-12 25.0% 2nd half: 3-10 30.0% Game: 6-22 27.3% FT % 1st Half: 1-1 100.0 2nd half: 4-6 66.7% Game: 5-7 71.4%

BYU 92 • 11-4, 1-0 WCC

			Total	3-Ptr		Reb	oun	ıds							
##	Player		FG-FGA	FG-FGA	FT-FTA	Off	Def	Tot	PF	TP	Α	TO	Blk	Stl	Min
00	DAVIES, Brandon	*	4-6	0-0	4-6	0	9	9	1	12	3	1	1	0	30
03	HAWS, Tyler	*	6-13	2-4	6-6	3	6	9	0	20	1	1	0	1	31
10	CARLINO, Matt	*	7-15	4-8	3-5	1	4	5	0	21	5	4	0	4	33
12	SHARP, Josh	*	3-5	0-0	1-2	8	4	12	1	7	2	2	0	2	27
13	ZYLSTRA, Brock	*	1-5	0-3	2-2	0	3	3	2	4	0	2	0	0	13
01	DELGADO, Raul		2-6	1-4	2-2	1	0	1	4	7	0	2	0	1	9
02	CUSICK, Craig		2-3	2-2	0-0	1	3	4	1	6	2	1	0	0	18
05	AMBROSINO, Agustin		2-3	1-1	0-0	1	3	4	1	5	1	1	0	1	9
20	WINDER, Anson		2-2	0-0	0-1	0	0	0	0	4	0	0	0	2	4
23	CALVERT, Cory		1-1	0-0	0-0	0	0	0	0	2	1	0	0	0	3
33	AUSTIN, Nate		1-4	0-1	0-0	3	4	7	1	2	1	0	0	0	17
42	HARWARD, Ian		0-0	0-0	0-0	0	0	0	2	0	0	0	0	1	4
44	KAUFUSI, Bronson		1-1	0-0	0-0	0	0	0	0	2	0	0	0	1	2
	Team					0	1	1							
	Totals		32-64	10-23	18-24	18	37	55	13	92	16	14	1	13	200

FG % 1st Half: 13-30 43.3% 2nd half: 19-34 55.9% Game: 32-64 50.0% 3FG % 1st Half: 5-13 38.5% 2nd half: 5-10 50.0% Game: 10-23 43.5% FT % 1st Half: 4-7 57.1% 2nd half: 14-17 82.4% Game: 18-24 75.0%

Officials: Kevin Brill, Ken Ditty, Deldre Carr Technical fouls: Loyola Marymount-None. BYU-None. Attendance: 18160

Score by periods	1st	2nd	Total
Loyola Marymount	20	31	51
BYU	35	57	92

Last FG - LMU 2nd-00:02, BYU 2nd-00:06. Largest lead - LMU by 6 1st-13:54, BYU by 44 2nd-00:06.

| In Off 2nd Fast | Points | Paint | T/O | Chance Break | Bench | LMU | 18 | 8 | 2 | 4 | 19 | BYU | 36 | 19 | 9 | 12 | 28 |

Score tied - 2 times. Lead changed - 3 times.

Official Basketball Box Score -- Game Totals -- Final Statistics Virginia Tech vs BYU 12/29/12 12:05 pm at Salt Lake City, Utah, EnergySolutions

Virginia Tech 71 • 9-3, 0-0

		Total	3-Ptr		Rel	ooun	ds							
##	Player	FG-FGA	FG-FGA	FT-FTA	Off	Def	Tot	PF	TP	Α	TO	Blk	Stl	Min
01	Robert Brown *	5-12	0-4	3-4	0	5	5	3	13	1	2	0	1	28
04	Cadarian Raines *	0-2	0-0	0-6	2	3	5	4	0	0	1	0	1	22
11	Erick Green *	4-17	0-5	4-6	0	1	1	0	12	6	2	0	1	31
31	Jarell Eddie *	5-12	1-4	6-6	2	5	7	2	17	2	2	2	0	30
42	C.J. Barksdale *	1-1	0-0	0-0	0	0	0	1	2	0	1	1	0	8
02	Joey van Zegeren	3-4	0-0	1-4	3	1	4	4	7	0	3	1	2	18
05	Marcus Patrick	0-1	0-0	0-2	0	1	1	1	0	0	0	0	0	2
10	Marquis Rankin	0-2	0-2	2-2	0	0	0	2	2	0	0	0	0	14
14	Greg Donlon	0-0	0-0	1-2	0	0	0	0	1	0	0	0	0	2
22	Christian Beyer	4-6	0-0	1-2	6	5	11	2	9	2	3	0	0	23
24	Joey Racer	1-1	0-0	0-0	0	0	0	0	2	0	0	0	0	6
25	Will Johnston	1-5	1-5	3-4	0	1	1	0	6	0	1	0	1	16
	Team				4	0	4							
	Totals	24-63	2-20	21-38	17	22	39	19	71	11	15	4	6	200

FG % 1st Half: 10-33 30.3% 2nd half: 14-30 46.7% Game: 24-63 38.1% 3FG % 1st Half: 1-8 12.5% 2nd half: 1-12 8.3% Game: 2-20 10.0% FT % 1st Half: 10-19 5.2.6% 2nd half: 11-19 57.9% Game: 21-38 55.3%

BYU 97 • 9-4, 0-0

о.	0 37 4 3-4, 0-0														
			Total	3-Ptr		Rel	ooun	ids .							
##	Player		FG-FGA	FG-FGA	FT-FTA	Off	Def	Tot	PF	TP	Α	TO	Blk	Stl	Min
00	DAVIES, Brandon	*	5-7	0-0	7-9	1	3	4	2	17	4	3	0	1	25
03	HAWS, Tyler	*	14-25	6-8	8-9	0	3	3	2	42	1	1	0	2	35
10	CARLINO, Matt	*	3-7	0-1	3-4	2	2	4	3	9	2	2	0	1	20
12	SHARP, Josh	*	3-5	0-1	4-5	1	2	3	2	10	1	0	0	0	24
13	ZYLSTRA, Brock	*	1-5	0-2	0-0	2	2	4	1	2	4	1	0	0	17
01	DELGADO, Raul		2-4	1-3	0-0	1	2	3	3	5	0	1	0	1	17
02	CUSICK, Craig		0-2	0-2	0-0	0	2	2	1	0	3	1	0	0	12
05	AMBROSINO, Agustin		0-2	0-1	0-0	1	0	1	1	0	0	1	0	0	5
20	WINDER, Anson		0-1	0-0	0-0	0	1	1	2	0	1	1	0	0	4
23	CALVERT, Cory		1-2	0-0	2-2	1	2	3	2	4	2	2	0	1	16
33	AUSTIN, Nate		3-7	0-1	0-0	3	5	8	5	6	0	1	0	0	17
42	HARWARD, Ian		1-4	0-0	0-0	2	3	5	1	2	0	3	0	0	8
	Team					6	1	7							
	Totals		33-71	7-19	24-29	20	28	48	25	97	18	17	0	6	200

FG % 1st Half: 18-30 60.0% 2nd half: 15-41 36.6% Game: 33-71 46.5% 3FG % 1st Half: 7-14 50.8% 2nd half: 0-5 0.0% Game: 7-19 36.8% FT % 1st Half: 13-16 81.3% 2nd half: 11-13 84.6% Game: 24-29 82.8%

Officials: Tommy Nunez, Jimmy Casas, Horace Shields Technical fouls: Virginia Tech-TEAM. BYU-None. Attendance: 15684

Score by periods	1st	2nd	Total
Virginia Tech	31	40	71
DVII	56	41	07

Last FG - VT 2nd-00:06, BYU 2nd-02:00. Largest lead - VT None, BYU by 32 2nd-15:21.

Off 2nd Fast T/O Chance Break Bench 10 10 6 27 14 18 7 17 Points Paint VT 30 BYU 40 Score tied - 0 times. Lead changed - 0 times.

Deadball Rebounds

Official Basketball Box Score -- Game Totals -- Final Statistics BYU vs San Francisco Dons 01/05/13 7:05 pm at San Francisco, CA (Memorial Gymnasium)

BYU 80 • 12-4 (2-0)

			rotai	3-Ptr		Kei	ooun	as .							
##	Player		FG-FGA	FG-FGA	FT-FTA	Off	Def	Tot	PF	TP	Α	TO	Blk	Stl	Min
00	DAVIES, Brandon	*	2-8	0-1	2-3	1	1	2	5	6	3	3	0	0	17
03	HAWS, Tyler	*	9-20	1-2	3-6	0	4	4	1	22	1	1	0	0	37
10	CARLINO, Matt	*	8-15	2-6	4-6	1	6	7	2	22	4	1	0	5	38
12	SHARP, Josh	*	3-4	0-0	0-1	4	6	10	1	6	0	2	0	0	35
13	ZYLSTRA, Brock	*	6-8	3-4	1-2	1	6	7	2	16	1	1	1	2	34
01	DELGADO, Raul		0-1	0-1	0-0	0	0	0	0	0	1	0	0	0	6
02	CUSICK, Craig		1-3	1-3	1-2	0	4	4	1	4	0	0	0	0	17
20	WINDER, Anson		0-0	0-0	0-0	1	0	1	1	0	0	1	0	0	1
33	AUSTIN, Nate		1-3	0-1	0-0	1	1	2	1	2	0	0	0	0	10
42	HARWARD, Ian		0-0	0-0	0-0	0	0	0	2	0	0	0	0	0	1
44	KAUFUSI, Bronson		1-1	0-0	0-0	1	0	1	0	2	0	0	0	0	4
	Team					0	0	0							
	Totals		31-63	7-18	11-20	10	28	38	16	80	10	9	1	7	200

FG % 1st Half: 14-32 43.8% 2nd half: 17-31 54.8% Game: 31-63 49.2% 3FG % 1st Half: 5-11 45.5% 2nd half: 2-7 28.6% Game: 7-18 38.9% FT % 1st Half: 4-6 66.7% 2nd half: 7-14 50.0% Game: 11-20 55.0%

San Francisco Dons 76 • 8-7 (0-2)

			IUtai	J-FU			Journ	us .							
##	Player		FG-FGA	FG-FGA	FT-FTA	Off	Def	Tot	PF	TP	Α	TO	Blk	Stl	Min
10	ADAMS, Chris	*	3-6	3-6	0-0	0	1	1	1	9	0	0	0	0	29
15	XU, Tao	*	1-4	0-0	0-0	0	1	1	4	2	0	2	0	0	13
25	DICKERSON, Cole	*	8-13	3-4	3-6	3	6	9	3	22	2	3	0	1	36
32	DERKSEN, Tim	*	3-7	1-4	2-4	0	7	7	3	9	3	3	0	0	35
45	DOOLIN, Cody	*	8-13	2-4	4-5	0	4	4	2	22	10	4	0	1	38
03	CHRISTIANSEN, Matt		1-3	0-0	0-0	0	1	1	2	2	0	1	0	0	13
11	HOFFMANN, Gavin		0-0	0-0	0-0	0	0	0	1	0	0	0	0	0	1
12	HOLMES, Avry		1-4	1-2	0-0	1	2	3	2	3	0	1	0	1	17
23	TOLLEFSEN, Mark		3-6	1-4	0-0	0	5	5	1	7	0	0	0	0	18
31	ROGERS, Frank		0-0	0-0	0-0	0	0	0	0	0	0	0	0	0	0+
	Team					0	3	3							
	Totals		28-56	11-24	0_15	1	30	3/1	10	76	15	1/	Λ	3	200

FG % 1st Half: 16-26 61.5% 2nd half: 12-30 40.0% Game: 28-56 50.0% 3FG % 1st Half: 9-13 69.2% 2nd half: 2-11 18.2% Game: 11-24 45.8% FT % 1st Half: 5-7 71.4% 2nd half: 4-8 50.0% Game: 9-15 60.0%

Deadball Rebounds 1

Officials: Tony Padilla, Deron White, Horace Shields Technical fouls: BYU-None. San Francisco Dons-None. Attendance: 2123

Score by periods	1st	2nd	Total
BYU	37	43	80
San Francisco Dons	46	30	76

Last FG - BYU 2nd-01:51, USF 2nd-00:25. Largest lead - BYU by 6 2nd-01:51, USF by 14 1st-03:30.

Off 2nd Fast T/O Chance Break Bench 19 12 2 8 13 3 0 12

Official Basketball Box Score -- Game Totals -- Final Statistics Pepperdine vs BYU 01/10/13 7:05 pm at Provo, Utah, Marriott Center

Pepperdine 51 • 9-7, 1-2

Pepperdine 51 • 9-7, 1-2															
			Total	3-Ptr		Rel	boun	ds							
##	Player		FG-FGA	FG-FGA	FT-FTA	Off	Def	Tot	PF	TP	Α	TO	Blk	Stl	Min
00	JACKSON, Lorne	*	3-8	1-5	1-2	0	0	0	2	8	0	3	0	0	21
01	BAKER, Jordan	*	7-12	2-3	4-4	1	4	5	2	20	3	6	0	0	33
05	DAVIS, Stacy	*	2-6	0-0	0-0	0	8	8	0	4	0	0	0	1	30
45	RAINES, Jett	*	1-3	0-0	0-0	0	4	4	2	2	0	3	0	0	24
55	MAEHLEN, Jan	*	1-1	0-0	0-0	2	2	4	3	2	0	0	0	0	13
11	RUSSELL, Atif		0-1	0-0	1-4	0	0	0	3	1	1	0	0	0	6
13	MILLS, Austin		1-7	1-5	1-2	0	1	1	1	4	2	1	0	0	25
31	SKOUEN, Nikolas		2-4	2-4	0-0	2	1	3	1	6	1	3	0	2	21
34	OCHENJE, Manny		1-2	0-0	0-0	0	0	0	2	2	0	0	0	0	5
50	DE FREITAS, Moriba		1-4	0-0	0-0	1	3	4	2	2	0	0	1	0	22
	Team					1	3	4							
	Totals		19-48	6-17	7-12	7	26	33	18	51	7	16	1	3	200

FG % 1st Half: 13-26 50.0% 2nd half: 6-22 27.3% Game: 19-48 39.6% 3FG % 1st Half: 5-9 55.6% 2nd half: 1-8 12.5% Game: 6-17 35.3% FT % 1st Half: 4-4 100.0 2nd half: 3-8 37.5% Game: 7-12 58.3% Deadball Rebounds

Rebounds

BYU 76 • 13-4, 3-0

							,,,,,,,,,,,,,,,,,,,,,,,,,,,,,,,,,,,,,,,								
##	Player		FG-FGA	FG-FGA	FT-FTA	Off	Def	Tot	PF	TP	Α	TO	Blk	Stl	Min
00	DAVIES, Brandon	*	6-13	0-0	7-9	4	5	9	2	19	2	1	1	2	33
03	HAWS, Tyler	*	8-14	1-3	7-7	1	1	2	0	24	1	1	0	2	30
10	CARLINO, Matt	*	4-8	3-4	2-3	0	4	4	2	13	4	0	0	2	25
12	SHARP, Josh	*	0-3	0-0	0-0	4	1	5	0	0	0	0	0	0	19
13	ZYLSTRA, Brock	*	2-7	0-4	1-2	0	4	4	2	5	6	1	0	3	27
01	DELGADO, Raul		0-2	0-2	0-0	0	0	0	1	0	0	1	0	0	5
02	CUSICK, Craig		4-6	0-1	0-0	0	2	2	3	8	2	0	0	2	20
05	AMBROSINO, Agustin		1-3	1-1	0-0	2	3	5	0	3	0	1	0	0	10
20	WINDER, Anson		1-2	0-0	0-0	0	0	0	0	2	0	0	0	1	5
23	CALVERT, Cory		0-2	0-2	0-0	0	1	1	0	0	1	0	0	0	6
33	AUSTIN, Nate		1-3	0-0	0-1	2	4	6	3	2	2	1	0	0	15
44	KAUFUSI, Bronson		0-0	0-0	0-0	0	0	0	1	0	0	0	0	1	5
	Team					1	0	1							
	Totals		27-63	5-17	17-22	14	25	39	14	76	18	6	1	13	200

FG % 1st Half: 9-32 28.1% 2nd half: 18-31 58.1% Game: 27-63 42.9% 3FG % 1st Half: 2-11 18.2% 2nd half: 3-6 50.0% Game: 5-17 29.4% FT % 1st Half: 10-12 83.3% 2nd half: 7-10 70.0% Game: 17-22 77.3%

Total 3-Ptr

Officials: Michael Eggers, Brett Nansel, Jimmy Casas Technical fouls: Pepperdine-None. BYU-None. Attendance: 14888

Score by periods	1st	2nd	Total
Pepperdine	35	16	51
BYU	30	46	76

Last FG - PEP 2nd-02:41, BYU 2nd-01:37. Largest lead - PEP by 9 1st-04:44, BYU by 25 2nd-01:37.

	In	Off	2nd	Fast	
Points	Paint	T/O	Chance	Break	Bench
PEP	22	2	10	0	15
BYU	26	23	14	16	15

Score tied - 1 time. Lead changed - 5 times.

Official Basketball Box Score -- Game Totals -- Final Statistics BYU vs Santa Clara 01/12/13 1:30 pm at Santa Clara, Calif.

BYU 82 • 14-4, 4-0 WCC

			Total	3-Ptr		Ret	ooun	ids į							
##	Player		FG-FGA	FG-FGA	FT-FTA	Off	Def	Tot	PF	TP	Α	TO	Blk	Stl	Min
00	DAVIES, Brandon	f	4-8	0-0	5-8	0	8	8	2	13	2	7	1	2	33
12	SHARP, Josh	f	2-5	1-1	0-0	3	2	5	1	5	2	1	0	2	33
03	HAWS, Tyler	g	10-14	1-2	3-4	2	3	5	2	24	1	2	0	3	35
10	CARLINO, Matt	g	5-14	1-4	2-2	2	3	5	2	13	8	0	0	3	35
13	ZYLSTRA, Brock	g	6-8	3-4	0-0	0	2	2	4	15	3	0	0	0	23
01	DELGADO, Raul		0-0	0-0	0-0	0	0	0	0	0	0	0	0	0	0+
02	CUSICK, Craig		0-0	0-0	0-0	0	1	1	0	0	0	0	0	0	8
05	AMBROSINO, Agustin		0-0	0-0	0-0	0	0	0	1	0	0	1	0	0	5
20	WINDER, Anson		2-5	0-0	6-8	1	3	4	2	10	0	0	1	1	14
33	AUSTIN, Nate		1-2	0-1	0-0	1	3	4	1	2	2	0	0	1	13
42	HARWARD, Ian		0-0	0-0	0-0	0	0	0	0	0	0	0	0	0	0+
44	KAUFUSI, Bronson		0-0	0-0	0-0	0	0	0	0	0	0	0	0	0	1
	Team					3	0	3							
	Totals		30-56	6-12	16-22	12	25	37	15	82	18	11	2	12	200

FG % 1st Half: 17-32 53.1% 2nd half: 13-24 54.2% Game: 30-56 53.6% 3FG % 1st Half: 4-8 50.0% 2nd half: 2-4 50.0% Game: 6-12 50.0% FT % 1st Half: 3-4 75.0% 2nd half: 13-18 72.2% Game: 16-22 72.7%

Santa Clara 64 • 12-6, 1-3 WCC

			Total	3-Ptr		Rel	ooun	ds							
##	Player		FG-FGA	FG-FGA	FT-FTA	Off	Def	Tot	PF	TP	Α	TO	Blk	Stl	Min
15	TRASOLINI, Marc	f	8-12	0-1	1-1	6	8	14	3	17	0	3	1	1	32
42	COWELS, Raymond III	f	5-13	4-7	0-0	4	4	8	4	14	1	1	0	4	26
35	GARRETT, Robert	С	0-2	0-0	0-0	1	1	2	3	0	0	0	1	1	13
00	ROQUEMORE, Evan	g	1-10	0-4	1-4	0	0	0	2	3	8	4	1	0	33
21	FOSTER, Kevin	g	9-19	3-8	1-2	0	1	1	1	22	3	4	1	1	38
03	CLARK, Brandon		0-2	0-1	0-0	0	2	2	0	0	3	2	1	1	18
20	JOHNSON, Denzel		0-0	0-0	0-0	0	0	0	0	0	0	0	0	0	2
24	CLARKE, Julian		0-1	0-1	0-0	0	0	0	0	0	0	0	0	0	4
25	McARTHUR, John		0-0	0-0	0-0	3	0	3	4	0	0	0	1	0	8
31	HARRISON, Niyi		0-1	0-0	3-4	0	2	2	1	3	0	1	1	1	15
44	ATANGA, Yannick		2-5	0-0	1-4	3	1	4	2	5	0	0	0	0	11
	Team					2	0	2							
	Totals		25-65	7-22	7-15	19	19	38	20	64	15	15	7	9	200

FG % 1st Half: 12-29 41.4% 2nd half: 13-36 36.1% Game: 25-65 38.5% 3FG % 1st Half: 4-10 40.0% 2nd half: 3-12 25.0% Game: 7-22 31.8% FW % 1st Half: 4-6 6.7% 2nd half: 3-9 33.3% Game: 7-15 46.7% Deadball Rebounds 4,1

Officials: Frank Harvey, Glen Mayberry, Jeff Ketchu Technical fouls: BYU-None. Santa Clara-None. Attendance: 2853 Kevin Foster broke the WCC record for career threes made at 10:44, 1st H

Score by periods	1st	2nd	Total
BYU	41	41	82
Santa Clara	32	32	64

| In Off 2nd Fast | Points | Points | Points | Points | T/O | Chance Break | Bench | BYU | 36 | 18 | 14 | 4 | 12 | SCU | 26 | 10 | 9 | 0 | 8 |

Last FG - BYU 2nd-03:02, SCU 2nd-00:18. Largest lead - BYU by 21 2nd-00:47, SCU by 2 1st-18:37. Score tied - 4 times. Lead changed - 5 times.

Official Basketball Box Score -- Game Totals -- Final Statistics Saint Mary's vs BYU 01/16/13 9:05 pm at Provo, Utah, Marriott Center

Saint Mary's 70 • 14-4, 3-1

			Total	3-Ptr		Rel	ooun	ds							
##	Player		FG-FGA	FG-FGA	FT-FTA	Off	Def	Tot	PF	TP	Α	TO	Blk	Stl	Min
00	WALDOW, Brad	*	1-3	0-0	2-2	5	2	7	3	4	1	4	1	0	20
01	PAGE, Jorden	*	0-2	0-2	0-0	0	0	0	1	0	0	0	0	0	3
03	YOUNG, Mitchell	*	5-8	0-0	0-0	1	6	7	1	10	2	1	1	0	25
04	DELLAVEDOVA, Matthe	*	6-16	3-8	3-4	0	2	2	4	18	8	1	0	2	36
14	HOLT, Stephen	*	8-16	5-9	1-3	1	4	5	2	22	1	0	0	0	38
05	ROWLEY, Kyle		0-0	0-0	0-0	0	0	0	0	0	0	0	0	0	5
12	GIUSTI, Jordan		0-3	0-1	0-0	1	2	3	2	0	1	0	1	2	14
15	LEVESQUE, Beau		0-2	0-0	1-2	1	0	1	2	1	2	2	0	0	21
33	HODGSON, Matt		0-1	0-0	2-2	0	1	1	2	2	0	0	0	0	11
35	WALKER III, James		5-9	2-5	1-2	3	4	7	0	13	0	2	0	2	27
	Team					2	1	3							
	Totals		25-60	10-25	10-15	14	22	36	17	70	15	10	3	6	200

FG % 1st Half: 11-31 35.5% 2nd half: 14-29 48.3% Game: 25-60 41.7% 3FG % 1st Half: 3-14 21.4% 2nd half: 7-11 63.6% Game: 10-25 40.0% FT % 1st Half: 2-2 10.00. 2nd half: 8-13 61.5% Game: 10-15 66.7%

BYU 69 • 14-5, 4-1

ы	0 09 • 14-3, 4-1														
			Total	3-Ptr		Rel	ooun	ds							
##	Player		FG-FGA	FG-FGA	FT-FTA	Off	Def	Tot	PF	TP	Α	TO	Blk	Stl	Min
00	DAVIES, Brandon	*	6-14	0-1	0-0	0	0	0	5	12	2	2	1	0	24
03	HAWS, Tyler	*	8-16	0-2	7-8	1	6	7	2	23	1	1	0	1	38
10	CARLINO, Matt	*	6-12	2-4	2-3	0	4	4	2	16	5	6	0	0	34
12	SHARP, Josh	*	1-1	1-1	0-0	1	1	2	2	3	2	0	0	1	18
13	ZYLSTRA, Brock	*	2-2	2-2	0-0	0	4	4	0	6	3	2	1	0	33
02	CUSICK, Craig		0-0	0-0	0-0	0	1	1	0	0	3	0	0	0	11
05	AMBROSINO, Agustin		0-1	0-1	0-0	0	0	0	0	0	0	0	0	0	1
20	WINDER, Anson		1-1	1-1	0-0	0	4	4	1	3	1	0	0	0	14
33	AUSTIN, Nate		3-4	0-1	0-1	2	2	4	2	6	1	0	1	0	27
	Team					1	2	3							
	Totals		27-51	6-13	9-12	- 5	24	29	14	69	18	11	3	2	200

FG % 1st Half: 15-28 53.6% 2nd half: 12-23 52.2% Game: 27-51 52.9% 3FG % 1st Half: 3-7 42.9% 2nd half: 3-6 50.0% Game: 6-13 46.2% FT % 1st Half: 1-3 33.3% 2nd half: 8-9 88.9% Game: 9-12 75.0% Deadball Rebounds

Officials: Michael Irving, Richard Cartmell, Michael Scyphers Technical fouls: Saint Mary's-None. BYU-None. Attendance: 14857

Score by periods	1s	t 2nd	Total
Saint Mary's	27	7 43	70
BYU	34	1 35	69

Last FG - SMC 2nd-00:00, BYU 2nd-00:02. Largest lead - SMC by 6 2nd-12:19, BYU by 16 1st-12:36.

Points	In Paint	Off T/O	2nd Chance	Fast Break	Bench
SMC	22	13	4	4	16
BYU	20	7	10	8	9

Official Basketball Box Score -- Game Totals -- Final Statistics San Diego vs BYU 01/19/13 7:05 pm at Provo, Utah, Marriott Center

Total 3-Ptr

San Diego 57 • 11-9, 4-1

##	Player	FG-FGA	FG-FGA	FT-FTA	Off	Def	Tot	PF	TP	Α	ТО	Blk	Stl	Min
00	ANDERSON, Chris *	3-4	0-0	7-12	0	4	4	2	13	7	2	0	2	32
01	DEE, Johnny *	5-13	5-10	0-0	0	5	5	3	15	1	0	0	0	33
05	MANRESA, Chris *	3-7	0-0	1-2	0	6	6	0	7	1	1	2	0	19
25	FAJEMISIN, Simi *	1-2	0-0	3-4	2	2	4	3	5	1	3	0	0	18
32	RANCIFER, Ken *	3-8	2-5	0-0	1	1	2	5	8	1	3	0	0	23
02	DAVIS, Mike	2-5	0-2	0-0	0	0	0	0	4	0	0	0	0	17
13	STACKHOUSE, Keith	0-0	0-0	0-0	0	0	0	0	0	0	1	0	0	4
20	MILES, Cameron	0-4	0-0	0-0	0	1	1	0	0	1	1	0	0	15
23	GUIDRY, Trey	0-1	0-0	0-0	0	0	0	0	0	0	0	0	0	3
31	SINIS, John	0-3	0-2	0-0	0	1	1	0	0	0	0	0	1	10
33	KOK, Jito	0-0	0-0	3-5	0	3	3	2	3	0	1	4	0	18
40	KRAMER, Dennis	1-2	0-1	0-0	0	1	1	3	2	0	1	0	0	8
	Team				0	2	2							
	Totals	18-49	7-20	14-23	3	26	29	18	57	12	13	6	3	200

Rebounds

FG % 1st Half: 9-25 36.0% 2nd half: 9-24 37.5% Game: 18-49 36.7% 3FG % 1st Half: 5-7 71.4% 2nd half: 2-13 15.4% Game: 7-20 35.0% FT% 1st Half: 8-11 72.7% 2nd half: 6-12 50.0% Game: 14-23 60.9%

Deadball Rebounds 4

BYU 74 • 15-5, 5-1

		Total	3-PLF		Rei	Jouri	ius							
##	Player	FG-FGA	FG-FGA	FT-FTA	Off	Def	Tot	PF	TP	Α	TO	Blk	Stl	Min
00	DAVIES, Brandon *	7-12	0-0	3-4	1	6	7	4	17	0	2	0	2	21
03	HAWS, Tyler *	8-20	0-3	9-9	1	1	2	0	25	1	2	0	0	34
10	CARLINO, Matt *	5-14	1-6	0-1	0	3	3	1	11	6	0	0	3	29
12	SHARP, Josh *	1-1	0-0	1-2	0	1	1	4	3	1	0	0	0	10
13	ZYLSTRA, Brock *	4-8	1-4	1-2	2	5	7	0	10	4	2	0	2	29
01	DELGADO, Raul	0-0	0-0	0-0	0	0	0	0	0	0	0	0	0	2
02	CUSICK, Craig	1-1	0-0	0-0	0	1	1	0	2	3	0	0	0	15
05	AMBROSINO, Agustin	0-0	0-0	0-0	0	2	2	1	0	0	0	0	0	6
20	WINDER, Anson	2-2	1-1	1-1	1	1	2	3	6	0	1	0	1	10
23	CALVERT, Cory	0-0	0-0	0-0	0	0	0	0	0	0	1	0	0	3
33	AUSTIN, Nate	0-2	0-0	0-0	2	7	9	4	0	1	1	2	1	32
42	HARWARD, Ian	0-1	0-0	0-0	0	0	0	1	0	0	0	0	0	2
44	KAUFUSI, Bronson	0-1	0-0	0-0	1	4	5	0	0	0	1	0	0	7
	Team				3	2	5							
	Totals	28-62	3-14	15-19	11	33	44	18	74	16	10	2	9	200

FG % 1st Half: 16-33 48.5% 2nd half: 12-29 41.4% Game: 28-62 45.2% 3FG % 1st Half: 1-7 14.3% 2nd half: 2-7 28.6% Game: 3-14 21.4% FT % 1st Half: 10-12 83.3% 2nd half: 5-7 71.4% Game: 15-19 78.9% Deadball Rebounds 1

Officials: Dennis Flannery Jr., Sam Haddad, Klaus Endrissat Technical fouls: San Diego-RANCIFER, Ken; TEAM. BYU-None. Attendance: 17281

Score by periods	1st	2nd	Total
San Diego	31	26	57
BYU	43	31	74

Off 2nd Fast T/O Chance Break Bench 0 3 2 9 17 11 16 8 Last FG - USD 2nd-02:21, BYU 2nd-02:54. Largest lead - USD by 5 1st-18:37, BYU by 19 1st-04:37. Score tied - 0 times. Lead changed - 1 time.

Official Basketball Box Score -- Game Totals -- Final Statistics BYU COUGARS vs GONZAGA BULLDOGS 01/24/13 8:00 pm at McCARTHEY ATHLEIC CENTER - SPOKANE, WA

BYU COUGARS 63 • 15-6; 5-2

			Total	3-Ptr		Rel	ooun	ıds į							
##	Player		FG-FGA	FG-FGA	FT-FTA	Off	Def	Tot	PF	TP	Α	TO	Blk	Stl	Min
00	DAVIES, Brandon	f	5-13	0-0	4-5	3	3	6	4	14	0	4	0	3	29
12	SHARP, Josh	f	5-6	0-1	4-6	0	1	1	4	14	0	0	0	0	18
03	HAWS, Tyler	g	0-9	0-1	1-2	1	3	4	2	1	0	2	0	1	33
10	CARLINO, Matt	g	4-11	1-7	2-2	0	1	1	2	11	4	4	0	4	32
13	ZYLSTRA, Brock	g	1-6	1-2	3-3	1	3	4	2	6	1	1	0	1	20
01	DELGADO, Raul		0-0	0-0	0-0	0	0	0	0	0	0	0	0	0	1
02	CUSICK, Craig		0-1	0-0	2-2	0	0	0	1	2	2	0	0	1	16
05	AMBROSINO, Agustin		0-0	0-0	0-0	0	0	0	0	0	0	0	0	0	1
20	WINDER, Anson		2-8	1-4	1-2	1	0	1	2	6	2	0	0	2	18
33	AUSTIN, Nate		4-5	1-2	0-0	5	0	5	3	9	0	2	3	2	27
44	KAUFUSI, Bronson		0-0	0-0	0-0	0	1	1	0	0	0	0	1	0	5
	Team					3	3	6				1			
	Totals		21-59	4-17	17-22	14	15	29	20	63	9	14	4	14	200

FG % 1st Half: 8-31 25.8% 2nd half: 13-28 46.4% Game: 21-59 35.6% 3FG % 1st Half: 1-10 10.0% 2nd half: 3-7 42.9% Game: 4-17 23.5% FT % 1st Half: 4-5 80.0% 2nd half: 13-17 75.5% Game: 17-22 73.5%

GONZAGA BULLDOGS 83 • 18-2; 5-0

			Total	3-Ptr		Ret	ooun	ıds							
##	Player		FG-FGA	FG-FGA	FT-FTA	Off	Def	Tot	PF	TP	Α	TO	Blk	Stl	Min
13	OLYNYK, Kelly	f	9-9	0-0	8-8	1	8	9	0	26	5	3	1	1	31
20	HARRIS, Elias	f	8-11	0-1	9-13	4	6	10	2	25	1	1	2	1	33
04	PANGOS, Kevin	g	4-9	4-8	0-0	1	2	3	4	12	2	4	0	3	38
05	BELL JR., Gary	g	2-10	1-6	0-0	0	2	2	3	5	4	5	0	1	27
30	HART, Mike	g	2-2	1-1	0-0	0	3	3	2	5	2	1	0	0	18
03	DRANGINIS, Kyle		0-0	0-0	0-0	0	0	0	0	0	0	1	0	1	5
10	EDI, Guy Landry		1-1	0-0	0-0	1	0	1	1	2	0	1	0	0	3
11	STOCKTON, David		1-1	0-0	2-2	0	0	0	3	4	3	1	0	2	18
24	KARNOWSKI, Przemek		1-3	0-0	0-0	0	1	1	1	2	0	1	0	0	6
35	DOWER, Sam		0-2	0-0	0-0	2	1	3	2	0	0	1	2	0	10
43	BARHAM, Drew		1-3	0-2	0-0	0	1	1	0	2	0	0	0	0	11
	Team					1	3	4							
	Totals		29-51	6-18	19-23	10	27	37	18	83	17	19	5	9	200

FG % 1st Half: 15-29 51.7% 2nd half: 14-22 63.6% Game: 29-51 56.9% 3FG % 1st Half: 2-9 22.2% 2nd half: 4-9 44.4% Game: 6-18 33.3% FT % 1st Half: 8-10 80.0% 2nd half: 11-13 84.6% Game: 19-23 82.6%

Officials: Michael Reed, Michael Scyphers, Jimmy Casas Technical fouls: BYU COUGARS-SHARP, Josh. GONZAGA BULLDOGS-None. Attendance: 6000

Score by periods	1st	2nd	Total
BYU COUGARS	21	42	63
GONZAGA BULLDOGS	40	43	83

Last FG - BYU 2nd-02:59, GON 2nd-00:26. Largest lead - BYU None, GON by 23 2nd-19:36.

	In	Off	2nd	Fast	
Points	Paint	T/O	Chance	Break	Bench
BYU	28	19	13	6	17
GON	42	17	12	5	10

Score tied - 0 times. Lead changed - 0 times.

Official Basketball Box Score -- Game Totals -- Final Statistics BYU vs Portland 01/26/13 7:30 PM at Portland, Ore. (Chiles Center)

BYU 85 • 16-6, 6-2 WCC

			Total	3-Ptr		Rel	ooun	ds							
##	Player		FG-FGA	FG-FGA	FT-FTA	Off	Def	Tot	PF	TP	Α	TO	Blk	Stl	Min
00	DAVIES, Brandon	f	7-14	0-0	6-11	3	8	11	3	20	1	3	1	2	34
12	SHARP, Josh	f	3-4	0-0	0-0	4	1	5	3	6	2	1	0	0	27
03	HAWS, Tyler	g	5-14	2-4	7-10	1	2	3	3	19	2	2	0	3	35
10	CARLINO, Matt	g	10-17	2-2	2-3	1	1	2	1	24	6	2	0	4	37
13	ZYLSTRA, Brock	g	2-6	1-4	0-0	0	3	3	5	5	3	2	0	2	24
02	CUSICK, Craig		1-1	1-1	0-0	0	1	1	2	3	1	0	0	0	12
05	AMBROSINO, Agustin		0-0	0-0	0-0	0	0	0	0	0	0	0	0	0	1
20	WINDER, Anson		2-3	0-1	2-3	1	2	3	2	6	1	1	0	1	15
33	AUSTIN, Nate		1-1	0-0	0-0	0	2	2	5	2	0	0	2	0	15
	Team					0	0	0							
	Totals		31-60	6-12	17-27	10	20	30	24	85	16	11	3	12	200

FG % 1st Half: 15-29 51.7% 2nd half: 16-31 51.6% Game: 31-60 51.7% 3FG % 1st Half: 1-5 20.0% 2nd half: 5-7 71.4% Game: 6-12 50.0% FT% 1st Half: 8-12 66.7% 2nd half: 9-15 60.0% Game: 17-27 63.0%

Portland 67 • 8-14, 1-6 WCC

			Total	3-Ptr		Rel	boun	ds							
##	Player		FG-FGA	FG-FGA	FT-FTA	Off	Def	Tot	PF	TP	Α	TO	Blk	Stl	Min
00	BAILEY, Kevin	f	5-9	0-1	2-3	1	0	1	5	12	0	3	0	1	21
12	VAN DER MARS, Thoma	f	3-6	0-0	1-2	1	3	4	2	7	1	1	1	0	20
32	NICHOLAS, Ryan	С	6-11	2-3	2-4	1	10	11	3	16	1	3	0	2	32
15	RODGERS, Derrick	g	2-2	0-0	2-2	0	0	0	0	6	4	5	0	0	28
45	REINFELDS, Oskars	g	1-5	1-3	3-7	1	5	6	2	6	4	2	0	0	28
01	PRESSLEY, Bryce		3-5	0-1	0-0	1	2	3	1	6	4	0	0	3	27
03	RILEY, Tanner		1-1	1-1	0-0	0	1	1	1	3	0	0	0	0	1
11	EHLERS, Jake		0-1	0-0	1-2	1	0	1	2	1	1	1	0	0	11
14	BARKER, Riley		1-5	0-1	2-4	1	3	4	2	4	0	2	2	1	17
21	THIELEKE, Korey		1-4	0-2	4-6	2	0	2	1	6	0	0	2	1	15
	Team					1	2	3							
	Totals		23-49	4-12	17-30	10	26	36	19	67	15	17	5	8	200

FG % 1st Half: 12-25 48.0% 2nd half: 11-24 45.8% Game: 23-49 46.9% 3F6 % 1st Half: 2-4 50.0% 2nd half: 2-8 25.0% Game: 4-12 33.3% FT% 1st Half: 3-8 37.5% 2nd half: 14-22 63.0% Game: 17-30 56.7%

Officials: Michael Greenstein, Milton Stowe, Scott Harris Technical fouls: BYU-None. Portland-RILEY, Tanner. Attendance: 3078 POR No. 3 Tanner Riley Ejected

Score by periods	1st	2nd	Total
BYU	39	46	85
Portland	29	38	67

Last FG - BYU 2nd-00:41, POR 2nd-03:14. Largest lead - BYU by 21 2nd-14:53, POR None.

Off 2nd Fast T/O Chance Break Bench 24 11 8 11 4 10 4 20

Score tied - 1 time. Lead changed - 0 times.

Deadball Rebounds 3

Deadball Rebounds

Official Basketball Box Score -- Game Totals -- Final Statistics Brigham Young vs Pepperdine 01/31/13 7:03 p.m. at Malibu, Calif. (Firestone Fieldhouse)

Brigham Young 63 • 17-6, 7-2 WCC

			Total	3-Ptr		. Kei	boun	ias ,							
##	Player		FG-FGA	FG-FGA	FT-FTA	Off	Def	Tot	PF	TP	Α	TO	Blk	Stl	Min
00	DAVIES, Brandon	f	10-17	0-1	0-2	4	8	12	3	20	3	1	1	0	33
12	SHARP, Josh	f	0-1	0-0	0-0	0	2	2	1	0	0	0	0	0	10
03	HAWS, Tyler	g	9-18	3-6	0-2	0	2	2	1	21	3	3	0	0	36
10	CARLINO, Matt	g	3-11	1-3	5-5	2	3	5	1	12	4	3	0	3	31
13	ZYLSTRA, Brock	g	0-3	0-3	0-0	0	2	2	2	0	1	2	0	0	25
02	CUSICK, Craig		0-1	0-0	0-0	0	0	0	1	0	1	0	0	0	6
05	AMBROSINO, Agustin		0-0	0-0	0-0	0	0	0	0	0	0	0	0	0	2
20	WINDER, Anson		2-4	2-3	0-0	0	1	1	2	6	1	0	0	3	25
23	CALVERT, Cory		0-1	0-0	0-0	0	1	1	0	0	0	0	0	0	5
33	AUSTIN, Nate		1-3	0-0	2-2	3	3	6	4	4	0	1	0	1	22
44	KAUFUSI, Bronson		0-1	0-0	0-0	2	1	3	1	0	1	1	0	0	5
	Team					0	2	2							
	Totals		25-60	6-16	7-11	11	25	36	16	63	14	11	1	7	200

FG % 1st Half: 10-32 31.3% 2nd half: 15-28 53.6% Game: 25-60 41.7% 3FG % 1st Half: 0-9 0.0% 2nd half: 6-7 85.7% Game: 6-16 37.5% FT % 1st Half: 0-2 0.0% 2nd half: 7-9 77.8% Game: 7-11 63.6% Deadball Rebounds

Pepperdine 61 • 10-11, 2-6 WCC

			Total	3-Ptr		Rel	oour	ds							
##	Player		FG-FGA	FG-FGA	FT-FTA	Off	Def	Tot	PF	TP	Α	TO	Blk	Stl	Min
45	RAINES, Jett	f	4-6	0-0	0-0	1	7	8	1	8	1	1	1	1	29
50	DE FREITAS, Moriba	f	0-3	0-0	0-0	5	2	7	1	0	2	2	2	1	21
00	JACKSON, Lorne	3	3-12	0-7	2-2	0	2	2	3	8	7	4	0	5	32
01	BAKER, Jordan	9	4-10	2-4	2-5	0	2	2	2	12	2	2	0	1	24
31	SKOUEN, Nikolas	9	6-9	4-7	0-0	0	3	3	3	16	0	2	0	0	38
05	DAVIS, Stacy		5-9	0-0	7-8	1	6	7	1	17	2	1	0	0	32
11	RUSSELL, Atif		0-2	0-1	0-0	0	0	0	2	0	1	1	0	0	14
13	MILLS, Austin		0-1	0-1	0-0	0	0	0	0	0	0	0	0	0	4
55	MAEHLEN, Jan		0-0	0-0	0-0	0	0	0	2	0	0	1	0	0	6
	Team					0	4	4							
	Totals	7	22-52	6-20	11-15	7	26	33	15	61	15	14	3	8	200

FG % 1st Half: 11-28 39.3% 2nd half: 11-24 45.8% Game: 22-52 42.3% 3FG % 1st Half: 3-11 27.3% 2nd half: 3-9 33.3% Game: 6-20 30.0% FT % 1st Half: 6-6 10.00 2nd half: 5-9 55.6% Game: 11-15 73.3%

Officials: Richard Batsell, Daryl Gelinas, Deldre Carr Technical fouls: Brigham Young-None. Pepperdine-None. Attendance: 1824

Score by periods	1st	2nd	Total
Brigham Young	20	43	63
Pepperdine	31	30	61

Last FG - BYU 2nd-00:14, PEP 2nd-01:12. Largest lead - BYU by 4 2nd-04:36, PEP by 12 2nd-19:07.

	In	Off	2nd	Fast	
Points	Paint	T/O	Chance	Break	Bench
BYU	26	21	11	4	10
PEP	20	9	4	10	17

Score tied - 5 times. Lead changed - 5 times.

Official Basketball Box Score -- Game Totals -- Final Statistics Santa Clara vs BYU 02/02/13 7:05 p.m. at Marriott Center, Provo, Utah

Total 3-Ptr

Santa Clara 79 • 17-7, 6-3

		, rotal , 5 rti , rtebound												
##	Player	FG-FGA	FG-FGA	FT-FTA	Off	Def	Tot	PF	TP	Α	TO	Blk	Stl	Min
00	ROQUEMORE, Evan *	4-10	1-4	5-5	0	1	1	3	14	2	1	0	3	23
15	TRASOLINI, Marc *	5-10	0-0	5-6	4	4	8	1	15	0	0	0	0	32
21	FOSTER, Kevin *	6-18	3-9	3-4	0	4	4	4	18	9	4	0	1	36
42	COWELS, Raymond III *	3-9	3-8	4-4	0	3	3	2	13	0	1	0	2	31
44	ATANGA, Yannick *	1-3	0-0	0-3	4	5	9	3	2	0	2	0	0	18
03	CLARK, Brandon	4-9	1-2	2-3	0	2	2	1	11	2	1	0	0	23
04	PERRICONE, Kyle	0-0	0-0	0-0	0	0	0	0	0	0	0	0	0	1
20	JOHNSON, Denzel	0-0	0-0	2-2	0	1	1	0	2	0	0	0	0	1
24	CLARKE, Julian	1-2	1-1	0-0	1	0	1	1	3	1	0	0	0	7
25	McARTHUR, John	0-0	0-0	0-0	0	0	0	2	0	0	0	0	0	10
31	HARRISON, Niyi	0-1	0-0	1-2	2	0	2	3	1	0	2	0	0	13
35	GARRETT, Robert	0-1	0-0	0-0	0	0	0	3	0	0	0	1	0	5
	Team				1	1	2							
	Totals	24-63	9-24	22-29	12	21	33	23	79	14	11	1	6	200

Rehounds

FG % 1st Half: 15-34 44.1% 2nd half: 9-29 31.0% Game: 24-63 38.1% 3FG % 1st Half: 7-12 58.3% 2nd half: 2-12 16.7% Game: 9-24 37.5% FT% 1st Half: 9-9 100.0 2nd half: 13-20 65.0% Game: 22-29 75.5%

BYU 96 • 18-6, 8-2

		lotai	3-Ptr		Rebounds									
##	Player	FG-FGA	FG-FGA	FT-FTA	Off	Def	Tot	PF	TP	Α	TO	Blk	Stl	Min
00	DAVIES, Brandon *	5-10	0-0	6-13	2	9	11	3	16	2	3	1	2	34
03	HAWS, Tyler *	11-17	0-2	2-4	1	1	2	1	24	5	2	0	1	35
10	CARLINO, Matt *	10-17	3-6	5-5	0	3	3	1	28	6	4	1	2	33
13	ZYLSTRA, Brock *	3-4	1-1	1-2	0	8	8	1	8	3	0	0	2	32
20	WINDER, Anson *	0-0	0-0	0-0	0	0	0	1	0	0	0	0	0	12
01	DELGADO, Raul	0-1	0-1	0-0	0	0	0	0	0	0	0	1	0	2
02	CUSICK, Craig	1-1	1-1	0-0	0	0	0	2	3	2	0	0	0	9
05	AMBROSINO, Agustin	0-1	0-0	2-2	0	0	0	1	2	0	0	0	0	3
12	SHARP, Josh	5-7	0-0	4-4	4	2	6	4	14	1	0	0	1	24
23	CALVERT, Cory	0-0	0-0	0-0	0	0	0	1	0	0	1	0	0	1
33	AUSTIN, Nate	0-1	0-0	1-2	1	4	5	3	1	0	0	0	0	10
42	HARWARD, Ian	0-1	0-0	0-0	0	0	0	1	0	0	0	0	0	1
44	KAUFUSI, Bronson	0-0	0-0	0-0	0	1	1	1	0	0	0	0	0	4
	Team				2	3	5							
	Totals	35-60	5-11	21-32	10	31	41	20	96	19	10	3	8	200

FG % 1st Half: 15-27 55.6% 2nd half: 20-33 60.6% Game: 35-60 58.3% 3FG % 1st Half: 25-4 40.0% 2nd half: 3-6 50.0% Game: 5-11 45.5% FT% 1st Half: 15-21 71.4% 2nd half: 6-11 54.5% Game: 21-32 65.0%

Officials: Tommy Nunez, Brett Nansel, Marc Beasley Technical fouls: Santa Clara-None. BYU-None. Attendance: 17228

Score by periods	1st	2nd	Total
Santa Clara	46	33	79
BYU	47	49	96

Last FG - SCU 2nd-00:32, BYU 2nd-02:00. Largest lead - SCU by 3 1st-17:21, BYU by 23 2nd-05:20.

Score tied - 10 times. Lead changed - 8 times.

Official Basketball Box Score -- Game Totals -- Final Statistics BYU vs San Diego 2/7/13 7:05 pm at San Diego, CA (Jenny Craig Pavilion)

BYU 68 • 18-7 (8-3 WCC)

			Total	il 3-Ptr Rebounds											
##	Player		FG-FGA	FG-FGA	FT-FTA	Off	Def	Tot	PF	TP	Α	TO	Blk	Stl	Min
00	DAVIES, Brandon	f	8-14	0-0	4-10	4	6	10	3	20	2	1	0	3	34
12	SHARP, Josh	f	0-0	0-0	0-0	0	0	0	2	0	2	0	0	0	9
03	HAWS, Tyler	g	10-17	2-2	5-7	2	1	3	2	27	0	3	0	3	40-
10	CARLINO, Matt	g	4-14	1-7	0-0	0	3	3	4	9	4	5	0	4	37
13	ZYLSTRA, Brock	g	0-7	0-4	0-0	2	4	6	4	0	2	2	0	0	28
02	CUSICK, Craig		1-1	1-1	0-0	0	1	1	1	3	0	2	0	1	13
05	AMBROSINO, Agustin		1-2	1-2	0-0	0	0	0	0	3	0	1	0	0	1
20	WINDER, Anson		1-3	0-1	0-0	0	1	1	3	2	0	0	0	0	13
33	AUSTIN, Nate		1-4	0-1	1-3	2	6	8	0	3	0	1	1	1	21
42	HARWARD, Ian		0-0	0-0	0-0	0	0	0	0	0	0	0	0	0	1
44	KAUFUSI, Bronson		0-0	0-0	1-2	1	0	1	0	1	0	0	0	0	3
	Team					1	0	1							
	Totals		26-62	5-18	11-22	12	22	34	19	68	10	15	1	12	200

FG % 1st Half: 15-29 51.7% 2nd half: 11-33 33.3% Game: 26-62 41.9% 3FG % 1st Half: 3-10 30.0% 2nd half: 2-8 25.0% Game: 5-18 27.8% FT % 1st Half: 3-7 42.9% 2nd half: 8-15 53.3% Game: 11-22 50.0%

Deadball Rebounds 4

San Diego 74 • 13-12 (6-4 WCC)

			Total	3-Ptr	1 1 1 1 1 1 1 1 1										
##	Player		FG-FGA	FG-FGA	FT-FTA	Off	Def	Tot	PF	TP	Α	TO	Blk	Stl	Min
05	MANRESA, Chris	f	5-11	0-0	0-0	3	7	10	1	10	1	2	0	0	28
32	RANCIFER, Ken	f	6-13	3-6	1-2	1	1	2	5	16	6	1	2	0	31
40	KRAMER, Dennis	f	4-7	0-1	0-2	2	8	10	4	8	2	3	1	0	19
00	ANDERSON, Chris	g	2-6	0-1	2-2	0	4	4	1	6	5	6	0	4	36
01	DEE, Johnny	g	6-10	3-6	4-5	1	1	2	2	19	0	3	0	0	36
13	STACKHOUSE, Keith		0-0	0-0	0-0	0	0	0	0	0	0	0	0	0	2
20	MILES, Cameron		1-2	0-1	2-2	0	4	4	0	4	0	3	0	0	15
25	FAJEMISIN, Simi		2-2	0-0	3-3	1	1	2	1	7	0	1	0	0	10
31	SINIS, John		0-2	0-2	0-0	1	1	2	1	0	2	1	0	0	11
33	KOK, Jito		2-3	0-0	0-0	0	2	2	2	4	0	0	2	0	12
	Team					0	3	3							
	Totals		28-56	6-17	12-16	9	32	41	17	74	16	20	5	4	200

FG % 1st Half: 16-33 48.5% 2nd half: 12-23 52.2% Game: 28-56 50.0% 3FG % 1st Half: 1-6 16.7% 2nd half: 5-14 15.5% Game: 6-17 35.3% FT % 1st Half: 7-7 10.00 2nd half: 5-9 55.6% Game: 12-16 75.0%

Deadball Rebounds 1

Officials: Jimmy Casas, Kurt Walker, Ronald Brokenbrough Technical fouls: BYU-None. San Diego-None. Attendance: 3296

Score by periods	1st	2nd	Total
BYU	36	32	68
San Diego	40	34	74

Last FG - BYU 2nd-00:13, USD 2nd-03:02. Largest lead - BYU by 8 1st-13:50, USD by 11 2nd-13:56.

	In	Off	2nd	Fast	
Points	Paint	T/O	Chance	Break	Bench
BYU	38	23	2	8	12
USD	32	15	7	4	15

Score tied - 5 times. Lead changed - 8 times.

Official Basketball Box Score -- Game Totals -- Final Statistics San Francisco vs BYU 02/09/13 7:05 pm at Provo, Utah, Marriott Center

San Francisco 99 • 11-13, 4-7

			Total 3-Ptr Rebounds													
	##	Player		FG-FGA	FG-FGA	FT-FTA	Off	Def	Tot	PF	TP	Α	TO	Blk	Stl	Min
-	10	ADAMS, Chris	*	6-8	5-6	0-2	0	3	3	3	17	3	1	0	2	28
	25	DICKERSON, Cole	*	6-9	1-4	1-2	1	10	11	4	14	3	2	1	0	31
	3	CHRISTIANSEN, Matt	*	1-2	0-0	1-2	0	3	3	5	3	0	2	0	0	12
:	32	DERKSEN, Tim	*	0-5	0-2	0-0	1	4	5	0	0	1	1	1	0	13
-	45	DOOLIN, Cody	*	6-8	2-3	2-4	0	3	3	1	16	8	1	0	1	28
	12	HOLMES, Avry		3-7	3-5	8-10	0	1	1	2	17	1	1	0	1	28
	15	XU, Tao		1-3	0-0	1-2	3	1	4	0	3	0	2	0	0	7
	21	PARKER, De'End		8-11	3-3	4-6	1	2	3	2	23	4	1	0	0	30
	23	TOLLEFSEN, Mark		0-0	0-0	2-2	0	1	1	0	2	1	0	0	0	7
	31	ROGERS, Frank		1-3	0-0	2-4	1	1	2	5	4	0	1	0	0	16
_		Team					1	1	2							
		Totals		32-56	14-23	21-34	8	30	38	22	99	21	12	2	4	200

FG % 1st Half: 14-31 45.2% 2nd half: 18-25 72.0% Game: 32-56 57.1% 3FG % 1st Half: 5-13 38.5% 2nd half: 9-10 90.0% Game: 14-23 60.9% FT % 1st Half: 6-13 46.2% 2nd half: 15-21 71.4% Game: 21-34 61.8%

Deadball Rebounds

BYU 87 • 18-8, 8-4

			Total	3-Ptr		Rel	ooun	ds								
##	Player		FG-FGA	FG-FGA	FT-FTA	Off	Def	Tot	PF	TP	Α	TO	Blk	Stl	Min	
00	DAVIES, Brandon	*	4-12	0-0	5-7	2	7	9	4	13	3	3	0	1	31	
03	HAWS, Tyler	*	4-16	0-4	8-8	1	3	4	4	16	4	1	0	0	38	
10	CARLINO, Matt	*	4-12	1-4	1-2	0	0	0	2	10	3	1	0	0	23	
12	SHARP, Josh	*	2-3	0-0	2-2	3	3	6	2	6	1	1	0	1	23	
13	ZYLSTRA, Brock	*	6-12	2-6	4-4	0	3	3	2	18	1	0	0	1	31	
02	CUSICK, Craig		4-5	3-3	1-2	0	3	3	3	12	3	0	0	4	25	
05	AMBROSINO, Agustin		0-0	0-0	0-0	0	0	0	0	0	0	0	0	0	0+	
20	WINDER, Anson		0-0	0-0	2-2	0	0	0	1	2	0	0	0	0	6	
23	CALVERT, Cory		1-3	0-2	1-1	0	0	0	1	3	1	0	0	0	8	
33	AUSTIN, Nate		1-1	0-0	0-0	0	1	1	2	2	0	1	0	0	10	
44	KAUFUSI, Bronson		2-2	0-0	1-1	1	0	1	2	5	0	0	0	1	5	
	Team					3	0	3								
	Totals		28-66	6-19	25-29	10	20	30	23	87	16	7	0	8	200	

FG % 1st Half: 17-35 48.6% 2nd half: 11-31 35.5% Game: 28-66 42.4% 3FG % 1st Half: 2-9 22.2% 2nd half: 4-10 40.0% Game: 6-19 31.6% FT% 1st Half: 12-12 10.00 2nd half: 13-17 76.5% Game: 25-28 86.25

Deadball Rebounds 2

Officials: Michael Irving, Ken Ditty, Justin Van Duyne Technical fouls: San Francisco-None. BYU-HAWS, Tyler. Attendance: 15477

Score by periods	1st	2nd	Total
San Francisco	39	60	99
BYU	48	39	87

Last FG - USF 2nd-00:23, BYU 2nd-00:08. Largest lead - USF by 16 2nd-00:45, BYU by 15 2nd-18:13.

| In Off | 2nd | Fast | Points | Paint | T/O | Chance | Break | Bench | USF | 32 | 13 | 5 | 2 | 49 | BYU | 28 | 12 | 6 | 0 | 24 |

Score tied - 4 times. Lead changed - 3 times.

2012-13 SEASON STATISTICS BYU Combined Team Statistics (as of Feb 09, 2013) All games

RECORD:	OVERALL	HOME	AWAY	NEUTRAL
ALL GAMES	18-8	11-2	5-4	2-2
CONFERENCE	8-4	4-2	4-2	0-0
NON-CONFERENCE	10-4	7-0	1-2	2-2

					Total		3-Poir	nt	F-Thro	w		Rebou	ınds									
##	Player	gp-gs	min	avg	fg-fga	fg%	3fg-fga	3fg%	ft-fta	ft%	off	def	tot	avg	pf	dq	а	to	blk	stl	pts	avg
03	HAWS, Tyler	26-26	878	33.8	190-402	.473	34-88	.386	125-144	.868	38	81	119	4.6	38	0	58	54	3	35	539	20.7
00	DAVIES, Brandon	26-26	747	28.7	169-318	.531	3-11	.273	122-186	.656	54	151	205	7.9	77	2	60	70	29	38	463	17.8
10	CARLINO, Matt	26-22	714	27.5	112-268	.418	31-102	.304	36-49	.735	18	65	83	3.2	41	0	114	61	1	54	291	11.2
13	ZYLSTRA, Brock	26-23	637	24.5	65-158	.411	29-86	.337	24-32	.750	14	89	103	4.0	53	1	56	28	4	27	183	7.0
12	SHARP, Josh	26-22	540	20.8	53-92	.576	2-6	.333	24-35	.686	56	60	116	4.5	58	0	19	18	7	11	132	5.1
02	CUSICK, Craig	26-7	489	18.8	35-84	.417	22-54	.407	11-17	.647	4	55	59	2.3	36	0	55	23	0	24	103	4.0
33	AUSTIN, Nate	26-2	416	16.0	37-86	.430	3-13	.231	16-29	.552	51	67	118	4.5	58	3	14	15	16	13	93	3.6
20	WINDER, Anson	22-1	204	9.3	17-43	.395	5-17	.294	16-25	.640	6	19	25	1.1	24	0	11	6	2	13	55	2.5
01	DELGADO, Raul	19-0	153	8.1	17-48	.354	7-27	.259	4-5	.800	6	15	21	1.1	22	0	12	8	3	9	45	2.4
23	CALVERT, Cory	18-0	136	7.6	15-38	.395	4-16	.250	6-8	.750	2	12	14	8.0	13	0	11	9	0	2	40	2.2
05	AMBROSINO, Agustin	24-1	159	6.6	19-47	.404	11-30	.367	3-6	.500	9	26	35	1.5	17	0	8	12	2	3	52	2.2
42	HARWARD, lan	20-0	86	4.3	8-24	.333	0-0	.000	6-9	.667	10	10	20	1.0	29	1	1	9	2	3	22	1.1
44	KAUFUSI, Bronson	10-0	41	4.1	4-6	.667	0-0	.000	2-3	.667	6	7	13	1.3	5	0	1	2	1	3	10	1.0
	Team										41	40	81					2				
	Total	26	5200		741-1614	.459	151-450	.336	395-548	.721	315	697	1012	38.9	471	7	420	317	70	235	2028	78.0
	Opponents	26	5200		632-1490	.424	173-511	.339	361-534	.676	258	661	919	35.3	480	11	357	388	86	162	1798	69.2

TEAM STATISTICS	BYU	OPP	_	Date	Opponent		Score	Att.
SCORING	2028	1798	_	11/09/12	TENNESSEE STATE	W	81-66	16283
Points per game	78.0	69.2		11/13/12	GEORGIA STATE	W	80-62	13181
Scoring margin	+8.8	-		11/16/12	vs Florida State	L	70-88	6433
FIELD GOALS-ATT	741-1614	632-1490		11/17/12	vs Notre Dame	L	68-78	5502
Field goal pct	.459	.424		11/21/12	UTSA	W	81-62	16475
3 POINT FG-ATT	151-450	173-511		11/24/12	CAL STATE NORTHRIDGE	W	87-75	20900
3-point FG pct	.336	.339		11/28/12	vs Montana	W	85-60	12378
3-pt FG made per game	5.8	6.7		12/01/12	at Iowa State	L	62-83	13739
FREE THROWS-ATT	395-548	361-534		12/08/12	UTAH	W	61-58	16109
Free throw pct	.721	.676		12/15/12	at Weber State	W	78-68	8695
F-Throws made per game	15.2	13.9		12/18/12	EASTERN NEW MEXICO	W	95-62	15820
REBOUNDS	1012	919		12/21/12	at Baylor	L	64-79	7239
Rebounds per game	38.9	35.3		12/27/12	NORTHERN ARIZONA	W	84-54	17342
Rebounding margin	+3.6	-		12/29/12	vs Virginia Tech	W	97-71	15684
ASSISTS	420	357	*	01/03/13	LOYOLA MARYMOUNT	W	92-51	18160
Assists per game	16.2	13.7	*	01/10/13	PEPPERDINE	W	76-51	14888
TURNOVERS	317	388	*	01/12/13	at Santa Clara	W	82-64	2853
Turnovers per game	12.2	14.9	*	01/16/13	SAINT MARY'S	L	69-70	14857
Turnover margin	+2.7	-	*	01/19/13	SAN DIEGO	W	74-57	17281
Assist/turnover ratio	1.3	0.9	*	01/24/13	at GONZAGA BULLDOGS	L	63-83	6000
STEALS	235	162	*	01/26/13	at Portland	W	85-67	3078
Steals per game	9.0	6.2	*	01/31/13	at Pepperdine	W	63-61	1824
BLOCKS	70	86	*	02/02/13	SANTA CLARA	W	96-79	17228
Blocks per game	2.7	3.3	*	2/7/13	at San Diego	L	68-74	3296
ATTENDANCE	214001	88844	*	01/05/13	at San Francisco Dons	W	80-76	2123
Home games-Avg/Game	13-16462	9-5427	*	02/09/13	SAN FRANCISCO	L	87-99	15477
Neutral site-Avg/Game	-	4-9999						
			*	Conforance	2020			

Score by Periods	1st	2nd	Totals
BYU	990	1038	2028
Opponents	876	922	1798

32 #BYUhoops **31**

^{* -} Conference game

2012-13 SEASON STATISTICS BYU Combined Team Statistics (as of Feb 09, 2013) Conference games

RECORD:	OVERALL	HOME	AWAY	NEUTRAL
ALL GAMES	8-4	4-2	4-2	0-0
CONFERENCE	8-4	4-2	4-2	0-0
NON-CONFERENCE	0-0	0-0	0-0	0-0

					Total		3-Poi	nt	F-Thro	w		Rebou	nds									
##	Player	gp-gs	min	avg	fg-fga	fg%	3fg-fga	3fg%	ft-fta	ft%	off	def	tot	avg	pf	dq	а	to	blk	stl	pts	avg
03	HAWS, Tyler	12-12	422	35.2	88-188	.468	12-35	.343	58-73	.795	14	33	47	3.9	18	0	20	21	0	15	246	20.5
10	CARLINO, Matt	12-12	387	32.2	70-160	.438	22-61	.361	28-37	.757	7	35	42	3.5	20	0	59	30	1	34	190	15.8
00	DAVIES, Brandon	12-12	353	29.4	68-141	.482	0-3	.000	46-78	.590	24	70	94	7.8	39	2	23	31	7	17	182	15.2
13	ZYLSTRA, Brock	12-12	319	26.6	33-76	.434	14-41	.341	13-17	.765	6	47	53	4.4	26	1	28	15	2	13	93	7.8
12	SHARP, Josh	12-11	253	21.1	25-40	.625	2-3	.667	12-17	.706	31	24	55	4.6	25	0	13	7	0	7	64	5.3
20	WINDER, Anson	12-1	137	11.4	15-30	.500	5-11	.455	12-17	.706	5	12	17	1.4	18	0	5	3	1	11	47	3.9
02	CUSICK, Craig	12-0	170	14.2	15-23	.652	9-12	.750	4-6	.667	1	17	18	1.5	15	0	19	3	0	8	43	3.6
33	AUSTIN, Nate	12-0	219	18.3	15-33	.455	1-7	.143	4-9	.444	22	37	59	4.9	29	1	7	7	9	6	35	2.9
05	AMBROSINO, Agustin	11-0	39	3.5	4-10	.400	3-5	.600	2-2	1.000	3	8	11	1.0	4	0	1	4	0	1	13	1.2
01	DELGADO, Raul	7-0	25	3.6	2-10	.200	1-8	.125	2-2	1.000	1	0	1	0.1	5	0	1	3	1	1	7	1.0
44	KAUFUSI, Bronson	10-0	41	4.1	4-6	.667	0-0	.000	2-3	.667	6	7	13	1.3	5	0	1	2	1	3	10	1.0
23	CALVERT, Cory	6-0	26	4.3	2-7	.286	0-4	.000	1-1	1.000	0	2	2	0.3	2	0	3	2	0	0	5	0.8
42	HARWARD, lan	6-0	9	1.5	0-2	.000	0-0	.000	0-0	.000	0	0	0	0.0	6	0	0	0	0	1	0	0.0
	Team										17	13	30					1				
	Total	12	2400		341-726	.470	69-190	.363	184-262	.702	137	305	442	36.8	212	4	180	129	22	117	935	77.9
	Opponents	12	2400		293-670	.437	92-244	.377	154-234	.658	113	303	416	34.7	221	5	172	177	42	67	832	69.3

TEAM STATISTICS	BYU	OPP
SCORING	935	832
Points per game	77.9	69.3
Scoring margin	+8.6	-
FIELD GOALS-ATT	341-726	293-670
Field goal pct	.470	.437
3 POINT FG-ATT	69-190	92-244
3-point FG pct	.363	.377
3-pt FG made per game	5.8	7.7
FREE THROWS-ATT	184-262	154-234
Free throw pct	.702	.658
F-Throws made per game	15.3	12.8
REBOUNDS	442	416
Rebounds per game	36.8	34.7
Rebounding margin	+2.2	-
ASSISTS	180	172
Assists per game	15.0	14.3
TURNOVERS	129	177
Turnovers per game	10.8	14.8
Turnover margin	+4.0	-
Assist/turnover ratio	1.4	1.0
STEALS	117	67
Steals per game	9.8	5.6
BLOCKS	22	42
Blocks per game	1.8	3.5
ATTENDANCE	97891	19174
Home games-Avg/Game	6-16315	6-3196
Neutral site-Avg/Game	-	0-0
Score by Periods 1st	2nd Totals	

Score by Periods	1st	2nd	Totals
BYU	431	504	935
Opponents	416	416	832

	Date	Opponent		Score	Att.
*	01/03/13	LOYOLA MARYMOUNT	W	92-51	18160
*	01/10/13	PEPPERDINE	W	76-51	14888
*	01/12/13	at Santa Clara	W	82-64	2853
*	01/16/13	SAINT MARY'S	L	69-70	14857
*	01/19/13	SAN DIEGO	W	74-57	17281
*	01/24/13	at GONZAGA BULLDOGS	L	63-83	6000
*	01/26/13	at Portland	W	85-67	3078
*	01/31/13	at Pepperdine	W	63-61	1824
*	02/02/13	SANTA CLARA	W	96-79	17228
*	2/7/13	at San Diego	L	68-74	3296
*	01/05/13	at San Francisco Dons	W	80-76	2123
*	02/09/13	SAN FRANCISCO	L	87-99	15477

^{* -} Conference game

Individual Career History vs Portland

	AMBROSINO, Agustin																		
			Total		3-Point		F-Throw	s		Rebou	unds								Scoring
Season	gp-gs	min/avg	fg-fga	pct	fg-fga	pct	ft-fta	pct	off	def	tot	avg	pf	fo	ast	to	blk	stl	pts avg
2012-13 TOTAL	1-0 1-0	1/1.0 1/1.0	0-0 0-0	.000	0-0 0-0	.000	0-0 0-0	.000	0	0	0	0.0	0	0	0	0	0	0	0 0.0 0 0.0
							AUSTIN,	Nate											
			Total		3-Point		F-Throw	s		Rebou	unds								Scoring
Season	gp-gs	min/avg	fg-fga	pct	fg-fga	pct	ft-fta	pct	off	def	tot	avg	pf	fo	ast	to	blk	stl	pts avg
2011-12 2012-13	2-1 1-0	27/13.5 15/15.0	2-4 1-1	.500 1.000	0-0 0-0	.000	2-2 0-0	1.000	2	1 2	3 2	1.5 2.0	6 5	0 1	0	2	1 2	0	6 3.0 2 2.0
TOTAL	3-1	42/14.0	3-5	.600	0-0	.000		1.000	2	3	5	1.7	11	1	0	2	3	0	8 2.7
							CARLINO	, Matt											
			Total		3-Point		F-Throw	s		Rebou	unds								Scoring
Season	gp-gs	min/avg	fg-fga	pct	fg-fga	pct	ft-fta	pct	off	def	tot	avg	pf	fo	ast	to	blk	stl	pts avg
2011-12 2012-13	2-2 1-1	59/29.5 37/37.0	6-19 10-17	.316 .588	0-6 2-2	.000	9-12 2-3	.750 .667	1	6 1	7 2	3.5 2.0	3 1	0 0	12 6	4 2	1 0	1 4	21 10.5 24 24.0
TOTAL	3-3	96/32.0	16-36	.444	2-8	.250	11-15	.733	2	7	9	3.0	4	0	18	6	1	5	45 15.0
							CUSICK,	Craig											
		1	Total	1	3-Point	1	F-Throw	s		Rebou	ınds	1						- 1	Scoring
Season	gp-gs	min/avg	fg-fga	pct	fg-fga	pct	ft-fta	pct	off	def	tot	avg	pf	fo	ast	to	blk	stl	pts avg
2011-12	2-0	46/23.0	4-13	.308	2-6	.333	5-8	.625	2	5	7	3.5	2	0	1	3	0	5	15 7.5
2012-13 TOTAL	1-0 3-0	12/12.0 58/19.3	1-1 5-14	1.000	1-1 3-7	1.000	0-0 5-8	.000 .625	0 2	1 6	1 8	1.0 2.7	2 4	0 0	1 2	0 3	0 0	0 5	3 3.0 18 6.0
							DAVIES, B	rando	n										
			Total	1	3-Point	<u></u>	DAVIES, B	1	n	Rebou	unds	1						1	Scoring
Season	gp-gs	min/avg	fg-fga	pct	fg-fga	pct	F-Throw ft-fta	s pct	off	def	tot	avg	pf_	fo	ast	to	blk	stl	pts avg
2011-12	2-2	75/37.5	fg-fga 17-26	.654	fg-fga 0-0	pct	F-Throw ft-fta 9-17	s pct	off 6	def 9	tot 15	7.5	4	0	6	8	1	9	pts avg 43 21.5
			fg-fga		fg-fga	pct	F-Throw ft-fta	s pct	off	def	tot								pts avg
2011-12 2012-13	2-2 1-1	75/37.5 34/34.0	fg-fga 17-26 7-14	.654 .500	fg-fga 0-0 0-0	pct .000	F-Throw ft-fta 9-17 6-11	s pct .529 .545 .536	off 6 3	def 9 8	15 11	7.5 11.0	4 3	0	6 1	8	1 1	9	pts avg 43 21.5 20 20.0
2011-12 2012-13	2-2 1-1	75/37.5 34/34.0	fg-fga 17-26 7-14	.654 .500	fg-fga 0-0 0-0	pct .000	F-Throw ft-fta 9-17 6-11 15-28	s pct .529 .545 .536	off 6 3	def 9 8	15 11 26	7.5 11.0	4 3	0	6 1	8	1 1	9	pts avg 43 21.5 20 20.0
2011-12 2012-13 TOTAL	2-2 1-1 3-3	75/37.5 34/34.0 109/36.3	fg-fga 17-26 7-14 24-40 Total fg-fga	.654 .500 .600	fg-fga 0-0 0-0 0-0 0-0 3-Point fg-fga	pct .000 .000 .000	F-Throw- ft-fta 9-17 6-11 15-28 HAWS, T	s pct .529 .545 .536	off 6 3 9	9 8 17 Rebou	tot 15 11 26 unds	7.5 11.0 8.7	4 3 7	0 0 0	6 1 7	8 3 11	1 1 2 blk	9 2 11 stl	pts avg 43 21.5 20 20.0 63 21.0 Scoring pts avg
2011-12 2012-13 TOTAL	2-2 1-1 3-3	75/37.5 34/34.0 109/36.3	fg-fga 17-26 7-14 24-40	.654 .500 .600	fg-fga 0-0 0-0 0-0 0-0	pct .000 .000 .000	F-Throw ft-fta 9-17 6-11 15-28 HAWS, T	s pct .529 .545 .536	off 6 3 9	9 8 17	15 11 26	7.5 11.0 8.7	4 3 7	0 0 0	6 1 7	8 3 11	1 1 2	9 2 11	pts avg 43 21.5 20 20.0 63 21.0 Scoring
2011-12 2012-13 TOTAL Season 2012-13	2-2 1-1 3-3 gp-gs 1-1	75/37.5 34/34.0 109/36.3 min/avg 35/35.0	fg-fga 17-26 7-14 24-40 Total fg-fga 5-14	.654 .500 .600	fg-fga 0-0 0-0 0-0 3-Point fg-fga 2-4	pct .000 .000 .000 .000 .000 .000 .000 .0	F-Throw: ft-fta 9-17 6-11 15-28 HAWS, F-Throw: ft-fta 7-10	s pct .529 .545 .536 Fyler s pct .700 .700	off 6 3 9 off 1	9 8 17 Rebot def 2	tot 15 11 26 unds tot 3	7.5 11.0 8.7 avg	4 3 7 pf 3	0 0 0 fo	6 1 7 ast	8 3 11 to 2	1 1 2 blk 0	9 2 11 stl	pts avg 43 21.5 20 20.0 63 21.0 Scoring pts avg 19 19.0
2011-12 2012-13 TOTAL Season 2012-13	2-2 1-1 3-3 gp-gs 1-1	75/37.5 34/34.0 109/36.3 min/avg 35/35.0	fg-fga 17-26 7-14 24-40 Total fg-fga 5-14 5-14	.654 .500 .600	fg-fga 0-0 0-0 0-0 3-Point fg-fga 2-4 2-4	pct .000 .000 .000 .000 .000 .000 .000 .0	F-Throw: ft-fta 9-17 6-11 15-28 HAWS, F-Throw: ft-fta 7-10 7-10 SHARP,	s pct .529 .545 .536 Fyler s pct .700 .700 Josh	off 6 3 9 off 1	9 8 17	15 11 26 unds tot 3 3	7.5 11.0 8.7 avg	4 3 7 pf 3	0 0 0 fo	6 1 7 ast	8 3 11 to 2	1 1 2 blk 0	9 2 11 stl	pts avg 43 21.5 20 20.0 63 21.0 Scoring pts avg 19 19.0 19 19.0
2011-12 2012-13 TOTAL Season 2012-13	2-2 1-1 3-3 gp-gs 1-1	75/37.5 34/34.0 109/36.3 min/avg 35/35.0	fg-fga 17-26 7-14 24-40 Total fg-fga 5-14	.654 .500 .600	fg-fga 0-0 0-0 0-0 3-Point fg-fga 2-4 2-4	pct .000 .000 .000 .000 .000 .000 .000 .0	F-Throw: ft-fta 9-17 6-11 15-28 HAWS, F-Throw: ft-fta 7-10 7-10	s pct .529 .545 .536 Fyler s pct .700 .700 Josh	off 6 3 9 off 1	9 8 17 Rebot def 2	15 11 26 unds tot 3 3	7.5 11.0 8.7 avg	4 3 7 pf 3	0 0 0 fo	6 1 7 ast	8 3 11 to 2	1 1 2 blk 0	9 2 11 stl	pts avg 43 21.5 20 20.0 63 21.0 Scoring pts avg 19 19.0
2011-12 2012-13 TOTAL Season 2012-13 TOTAL Season 2011-12	2-2 1-1 3-3 gp-gs 1-1 1-1 gp-gs 2-0	75/37.5 34/34.0 109/36.3 min/avg 35/35.0 35/35.0 min/avg 6/3.0	fg-fga 17-26 7-14 24-40 Total fg-fga 5-14 5-14 Total fg-fga 0-0	.654 .500 .600 .600	fg-fga 0-0 0-0 0-0 3-Point fg-fga 2-4 2-4 3-Point fg-fga 0-0	pct .500 .500 pct .000	F-Throw ft-fta 9-17 6-11 15-28 HAWS, Te-Throw ft-fta 7-10 7-10 SHARP, F-Throw ft-fta 1-2	s pct .529 .545 .536 Fyler s pct .700 .700 Josh s pct .500	off 6 3 9 off 1 1	Rebou	tot 15 11 26 unds tot 3 3 unds tot 0	7.5 11.0 8.7 avg 3.0 3.0 3.0	4 3 7 pf 3 3 3	0 0 0 fo 0	6 1 7 ast 2 2 2	8 3 11 to 2 2	1 1 2 blk 0 0	9 2 11 stil 3 3 3	pts avg 43 21.5 20 20.0 63 21.0 Scoring pts avg 19 19.0 Scoring pts pts avg 1 0.5
2011-12 2012-13 TOTAL Season 2012-13 TOTAL Season 2011-12 2012-13	2-2 1-1 3-3 gp-gs 1-1 1-1 gp-gs 2-0 1-1	75/37.5 34/34.0 109/36.3 min/avg 35/35.0 35/35.0 min/avg 6/3.0 27/27.0	fg-fga 17-26 7-14 24-40 Total fg-fga 5-14 5-14 Total fg-fga 0-0 3-4	.654 .500 .600 .600 .750	10-0	pct .500 .500 pct .000 .000	F-Throw: ft-fta 9-17 6-11 15-28 HAWS, F-Throw: ft-fta 7-10 7-10 SHARP, F-Throw: ft-fta 1-2 0-0	s pct .529 .545 .536 Fyler s pct .700 .700 Josh s pct .500 .000	off 6 3 9 off 1 1 0 4	Rebot def 2 2	tot 15 11 26 unds tot 3 3 unds tot 5 tot 5	7.5 11.0 8.7 avg 3.0 3.0 3.0 0.0 5.0	4 3 7 pf 3 3 3	0 0 0 fo 0 0	ast 2 2 2 ast 0 2	8 3 11 to 2 2 2 to 0 1	1 1 2 blk 0 0	9 2 11 sttl 3 3 3 9	pts avg 43 21.5 20 20.0 63 21.0 Scoring pts avg 19 19.0 Scoring pts pts avg 1 0.5 6 6.0
2011-12 2012-13 TOTAL Season 2012-13 TOTAL Season 2011-12	2-2 1-1 3-3 gp-gs 1-1 1-1 gp-gs 2-0	75/37.5 34/34.0 109/36.3 min/avg 35/35.0 35/35.0 min/avg 6/3.0	fg-fga 17-26 7-14 24-40 Total fg-fga 5-14 5-14 Total fg-fga 0-0	.654 .500 .600 .600	fg-fga 0-0 0-0 0-0 3-Point fg-fga 2-4 2-4 3-Point fg-fga 0-0	pct .500 .500 .000 .000 .000 .000 .000	F-Throw: ft-fta 9-17 6-11 15-28 HAWS, F-Throw: ft-fta 7-10 7-10 SHARP, F-Throw: ft-fta 1-2 0-0 1-2	s pct .529 .545 .536 Fyler s pct .700 .700 Josh s pct .500 .000 .500	off 6 3 9 off 1 1 1 off 4 4	Rebounder Rebounder Rebounder O	tot 15 11 26 unds tot 3 3 unds tot 0	7.5 11.0 8.7 avg 3.0 3.0 3.0	4 3 7 pf 3 3 3	0 0 0 fo 0 0	6 1 7 ast 2 2 2	8 3 11 to 2 2 2	1 1 2 blk 0 0	9 2 11 stil 3 3 3	pts avg 43 21.5 20 20.0 63 21.0 Scoring pts avg 19 19.0 Scoring pts pts avg 1 0.5
2011-12 2012-13 TOTAL Season 2012-13 TOTAL Season 2011-12 2012-13	2-2 1-1 3-3 gp-gs 1-1 1-1 gp-gs 2-0 1-1	75/37.5 34/34.0 109/36.3 min/avg 35/35.0 35/35.0 min/avg 6/3.0 27/27.0	fg-fga 17-26 7-14 24-40 Total fg-fga 5-14 5-14 Total fg-fga 0-0 3-4 3-4	.654 .500 .600 .600 .750	1	pct .500 .500 .000 .000 .000 .000 .000	F-Throw: ft-fta 9-17 6-11 15-28 HAWS, F-Throw: ft-fta 7-10 7-10 SHARP, F-Throw: ft-fta 1-2 0-0 1-2 WINDER,	s pct .529 .545 .536 Fyler s pct .700 .700 Josh s pct .500 .000 .500 Ansor	off 6 3 9 off 1 1 1 off 4 4	Rebot def 2 2	tot 15 11 26 unds tot 3 3 unds tot 5 5	7.5 11.0 8.7 avg 3.0 3.0 3.0 0.0 5.0	4 3 7 pf 3 3 3	0 0 0 fo 0 0	ast 2 2 2 ast 0 2	8 3 11 to 2 2 2 to 0 1	1 1 2 blk 0 0	9 2 11 sttl 3 3 3 9	pts avg 43 21.5 20 20.0 63 21.0
2011-12 2012-13 TOTAL Season	2-2 1-1 3-3 gp-gs 1-1 1-1 gp-gs 2-0 1-1 3-1	75/37.5 34/34.0 109/36.3 min/avg 35/35.0 35/35.0 min/avg 6/3.0 27/27.0 33/11.0	fg-fga 17-26 7-14 24-40 Total fg-fga 5-14 5-14 Total fg-fga 0-0 3-4 3-4 Total	.654 .500 .600 .600 .750 .750	1	pct .000 .000 .500 .500 .000 .000 .000	F-Throw ft-fta 9-17 6-11 15-28 HAWS, 1 F-Throw ft-fta 1-2 0-0 1-2 WINDER, 1	s pct .529 .545 .536 Fyler s pct .700 .700 Josh s pct .500 .000 .500 Ansor	off 6 3 9 off 1 1 1 off 4 4	Rebounder Rebounder Rebounder Rebounder Rebounder Rebounder	tot 15 11 26 unds tot 3 3 unds tot 5 5	7.5 11.0 8.7 3.0 3.0 3.0 0.0 5.0 1.7	pf 3 3 3 3 pf 0 3 3 3	60 00 00 00 00 00	ast 2 2 2 ast 0 2 2 2	8 3 11	blk 0 0 0 0	9 2 11 stil 3 3 3 stil 0 0 0 0	Scoring 1
2011-12 2012-13 TOTAL Season 2012-13 TOTAL Season 2011-12 2012-13 TOTAL Season 2011-12 2012-13 TOTAL	2-2 1-1 3-3 gp-gs 1-1 1-1 gp-gs 2-0 1-1 3-1	75/37.5 34/34.0 109/36.3 min/avg 35/35.0 35/35.0 min/avg 6/3.0 27/27.0 33/11.0	fg-fga 17-26 7-14 24-40 Total fg-fga 5-14 5-14 Total fg-fga 0-0 3-4 3-4 Total fg-fga	.654 .500 .600 .600 .750 .750	fg-fga 0-0 0-0 3-Point fg-fga 2-4 2-4 3-Point fg-fga 0-0 0-0 3-Point fg-fga	pct .500 .500 .000 .000 .000 .000 .000 .00	F-Throw ft-fta 9-17 6-11 15-28 HAWS, 1 F-Throw ft-fta 7-10 SHARP, F-Throw ft-fta 1-2 0-0 1-2 WINDER, 1 F-Throw ft-fta	s pct .529 .545 .536	off 6 3 9 off 1 1 1 off off	Reboudef Reboudef Reboudef Reboudef	tot 15 11 26 unds tot 3 3 unds tot 0 5 5 unds tot	7.5 11.0 8.7 avg 3.0 3.0 3.0 5.0 1.7	4 3 7 pf 3 3 3	fo 0 0 0 0 0 0 0 0 0 0 0 0 0 0 0 0 0 0 0	ast 2 2 2 ast 0 2 2 2 ast	8 3 11 to 2 2 2 to 1 1 1 to to	1 1 2 blk 0 0 0 0 blk blk	9 2 11 stil 0 0 0 stil	Scoring pts avg
2011-12 2012-13 TOTAL Season	2-2 1-1 3-3 gp-gs 1-1 1-1 gp-gs 2-0 1-1 3-1	75/37.5 34/34.0 109/36.3 min/avg 35/35.0 35/35.0 min/avg 6/3.0 27/27.0 33/11.0	fg-fga 17-26 7-14 24-40 Total fg-fga 5-14 5-14 Total fg-fga 0-0 3-4 3-4 Total	.654 .500 .600 .600 .750 .750	1	pct .000 .000 .500 .500 .000 .000 .000	F-Throw ft-fta 9-17 6-11 15-28 HAWS, 1 F-Throw ft-fta 7-10 SHARP, F-Throw ft-fta 1-2 0-0 1-2 WINDER, 1 F-Throw ft-fta	s pct .529 .545 .536 Fyler s pct .700 .700 Josh s pct .500 .000 .500 Ansor	off 6 3 9 off 1 1 1 off 4 4	Rebounder Rebounder Rebounder Rebounder Rebounder Rebounder	tot 15 11 26 unds tot 3 3 unds tot 5 5	7.5 11.0 8.7 3.0 3.0 3.0 0.0 5.0 1.7	pf 3 3 3 3 pf 0 3 3 3	60 00 00 00 00 00	ast 2 2 2 ast 0 2 2 2	8 3 11	blk 0 0 0 0	9 2 11 stil 3 3 3 stil 0 0 0 0	Scoring 1

Individual Career History vs Portland

	ZYLSTRA, Brock	
--	----------------	--

			Total		3-Point	:	F-Throw	ıs	Rebounds		Rebounds									Scori	ng
Season	gp-gs	min/avg	fg-fga	pct	fg-fga	pct	ft-fta	pct	off	def	tot	avg	pf	fo	ast	to	blk	stl	pts	avg	
2011-12	2-0	65/32.5	9-17	.529	4-10	.400	10-15	.667	5	9	14	7.0	3	0	1	2	0	2	32	16.0	
2012-13	1-1	24/24.0	2-6	.333	1-4	.250	0-0	.000	0	3	3	3.0	5	1	3	2	0	2	5	5.0	
TOTAL	3-1	89/29.7	11-23	.478	5-14	.357	10-15	.667	5	12	17	5.7	8	1	4	4	0	4	37	12.3	

BYU BASKETBALL THIS SEASON AT PORTLAND

Official Basketball Box Score -- Game Totals -- Final Statistics BYU vs Portland 01/26/13 7:30 PM at Portland, Ore. (Chiles Center)

BYU 85 • 16-6, 6-2 WCC

			Total	3-Ptr		Rel	oun	ds į							
##	Player		FG-FGA	FG-FGA	FT-FTA	Off	Def	Tot	PF	TP	Α	TO	Blk	Stl	Min
00	DAVIES, Brandon	f	7-14	0-0	6-11	3	8	11	3	20	1	3	1	2	34
12	SHARP, Josh	f	3-4	0-0	0-0	4	1	5	3	6	2	1	0	0	27
03	HAWS, Tyler	g	5-14	2-4	7-10	1	2	3	3	19	2	2	0	3	35
10	CARLINO, Matt	g	10-17	2-2	2-3	1	1	2	1	24	6	2	0	4	37
13	ZYLSTRA, Brock	g	2-6	1-4	0-0	0	3	3	5	5	3	2	0	2	24
02	CUSICK, Craig		1-1	1-1	0-0	0	1	1	2	3	1	0	0	0	12
05	AMBROSINO, Agustin		0-0	0-0	0-0	0	0	0	0	0	0	0	0	0	1
20	WINDER, Anson		2-3	0-1	2-3	1	2	3	2	6	1	1	0	1	15
33	AUSTIN, Nate		1-1	0-0	0-0	0	2	2	5	2	0	0	2	0	15
	Team					0	0	0							
	Totals		31-60	6-12	17-27	10	20	30	24	85	16	11	3	12	200

FG % 1st Half: 15-29 51.7% 2nd half: 16-31 51.6% Game: 31-60 51.7% 3FG % 1st Half: 1-5 20.0% 2nd half: 5-7 71.4% Game: 6-12 50.0% FT % 1st Half: 8-12 66.7% 2nd half: 9-15 60.0% Game: 17-27 63.0%

Deadball Rebounds 3

Portland 67 ● 8-14, 1-6 WCC

			Total	3-Ptr		Rel	ooun	ds							
##	Player		FG-FGA	FG-FGA	FT-FTA	Off	Def	Tot	PF	TP	Α	TO	Blk	Stl	Min
00	BAILEY, Kevin	f	5-9	0-1	2-3	1	0	1	5	12	0	3	0	1	21
12	VAN DER MARS, Thoma	f	3-6	0-0	1-2	1	3	4	2	7	1	1	1	0	20
32	NICHOLAS, Ryan	С	6-11	2-3	2-4	1	10	11	3	16	1	3	0	2	32
15	RODGERS, Derrick	g	2-2	0-0	2-2	0	0	0	0	6	4	5	0	0	28
45	REINFELDS, Oskars	g	1-5	1-3	3-7	1	5	6	2	6	4	2	0	0	28
01	PRESSLEY, Bryce		3-5	0-1	0-0	1	2	3	1	6	4	0	0	3	27
03	RILEY, Tanner		1-1	1-1	0-0	0	1	1	1	3	0	0	0	0	1
11	EHLERS, Jake		0-1	0-0	1-2	1	0	1	2	1	1	1	0	0	11
14	BARKER, Riley		1-5	0-1	2-4	1	3	4	2	4	0	2	2	1	17
21	THIELEKE, Korey		1-4	0-2	4-6	2	0	2	1	6	0	0	2	1	15
	Team					1	2	3							
	Totals		23-49	4-12	17-30	10	26	36	19	67	15	17	5	8	200

FG % 1st Half: 12-25 48.0% 2nd half: 11-24 45.8% Game: 23-49 46.9%

3FG % 1st Half: 2-4 50.0% 2nd half: 2-8 25.0% Game: 4-12 33.3% Rebounds

FT % 1st Half: 3-8 37.5% 2nd half: 14-22 63.6% Game: 17-30 56.7%

Officials: Michael Greenstein, Milton Stowe, Scott Harris Technical fouls: BYU-None. Portland-RILEY, Tanner.

Attendance: 3078

POR No. 3 Tanner Riley Ejected

Score by periods	1st	2nd	Total
BYU	39	46	85
Portland	29	38	67

Last FG - BYU 2nd-00:41, POR 2nd-03:14. Largest lead - BYU by 21 2nd-14:53, POR None.

Off 2nd Fast In **Points** Paint T/O Chance Break Bench BYU 36 24 11 8 11 POR 24 4 10 20

> Score tied - 1 time. Lead changed - 0 times.