# **OFOOTBALL**

Brett Pyne, BYU Athletic Communications | O: (801) 422-4912 | C: (801) 367-1631 | brett\_pyne@byu.edu | twitter: @byucougars, facebook.com/byufootball

BYU 2014 SCHEDULE								
Date	Day	Opponent	Time/Result	TV				
8/29	Fri	@ UConn	W, 35-10	ESPN				
9/6	Sat	@ No. 24 Texas	W, 41-7	Fox S 1				
9/11	Thu	Houston	W, 33-25	ESPN				
9/20	Sat	Virginia	W, 41-33	ESPN				
10/3	Fri	Utah State	L, 35-20	ESPN				
10/9	Thu	@ Central Florida	L, 31-24	ESPN				
10/18	Sat	Nevada	8:15 p.m.	ESPN2				
10/24	Fri	@ Boise State	7 p.m.	ESPN				
11/1	Sat	@ Mlddle Tennessee	2:30	CBSS				
11/15	Sat	UNLV	TBA	TBA				
11/22	Sat	Savannah State	1 p.m.	BYUtv				
11/29		@ California	TBA	TBA				
All times local to site								

#### **HOMECOMING ACTIVITIES**

#### Tuesday

BYUSA Barbecue, 11 a.m. Hike and Light the Y, 6 p.m.

#### Wednesday

BYUSA Noonday Activities, noon True Blue Foam, 4 p.m.

#### **Thursday**

BYUSA Noonday Activities, noon BYU Homecoming Spectacular, 7:30 p.m.

#### Friday

BYUSA Noonday Activities, noon Reunions for Classes of 1984, 1974, 1964 BYU Homecoming Spectacular, 7:30 p.m. Homecoming dances, 8-11 p.m.

#### Saturday

Blue pancake breakfast, 8:30 a.m. Kids races, 8:45 a.m. Cougar Run, 9:45 a.m. Homecoming parade, 10 a.m. Reunion for Class of 1994 Football game, 8:15 p.m.

#### **TEAM COMPARISON**

(as of 10/13)

BYU	CATEGORY	NEV
32.3	Scoring Offense	28.5
23.5	Scoring Defense	26.5
24.5	First Downs	22.8
210.7	Rushing Off.	179.0
92.2	Rushing Def.	156.0
216.7	Passing Off.	233.5
291.5	Passing Def.	306.5
427.3	Total Offense	412.5
383.7	Total Defense	462.5
25.6	Kickoff Return	22.0
7.9	Punt Return	8.6
92.2	Penalties (YPG)	51.0
40.8	Net Punting	36.6
27:35	Time of Poss.	31:30
41%	3rd Down %	45%
43%	4th Down %	38%
11-59	Sacks-Yards	10-46
17-94	Sacks Allowed	9-71
83%	Blue Zone %	92%
78%	Opp. Blue Zone %	78%

# NEVADA

#### NEVADA (3-3, 1-2 MW) WOLF PACK

Head Coach	Brian Polian
Alma Mater	.John Carroll, 1997
Career Record	7-11 (.389)
Record at NEV	Same
Record vs. BYU	0-1

#### **GAME INFORMATION**

KICKOπ 8:15 p.m. MDT
TV ESPN2
Dave Lamont (play-by-play), Ray Bentley
(analyst), Dawn Davenport (sideline)
Radio Cougar IMG Sports Network
(KSL 1160 AM, 102.7 FM, KSL.com, BYUcou-
gars.com, BYU Radio Sirius XM 143)
Greg Wrubell (play-by-play), Marc Lyons
(analyst), Nate Meikle (sideline)
Opp. Radio
Live Stats BYUcougars.com
TV pregame show BYUtv, 7 p.m. MDT

#### SERIES INFORMATION

BYU leads 5-2-2
Last Meeting BYU won 28-23, 11/30/13
H/A/N 1-1-2, 4-1, 0-0



#### BYU (4-2) COUGARS

Head Coach E	Bronco Mendenhall
Alma Mater	.Oregon St., 1988
Career Record	86-36 (.705)
Record at BYU	Same
Record vs. NEV	1-1

#### **BYU STORYLINES**

- Last meeting. BYU's last meeting with Nevada was in 2013, when the Cougars pulled off the 28-23 win in the last game of the regular season at the Wolf Pack's stadium.
- BYU vs. MW. BYU has 275 wins against Mountain West opponents. Its last victory against a team from its former conference was 2013 win against Nevada. Its last matchup with a MW opponent was the Oct. 3 loss to Utah State.
- 10 seasons. Bronco Mendenhall is now in his 10th season as head coach of the Cougars. Mendenhall has an 86-36 record, and BYU ranks 12th in total wins nationally during his tenure.
- Beating the best. Since 2003, BYU has 17 wins against Power 5 schools, which ranks second among non-Power 5 schools behind fellow independent Navy. BYU has the longest season streak, with nine straight seasons with a Power 5 win.
- Player of the Week. Tight end Devin Mahina had two touchdowns against UCF, earning him CFPA National Tight End of the Week.
- New faces. Senior quarterback Christian Stewart made his first start as a Cougar Oct. 9 vs. UCF, taking
  over for quarterback Taysom Hill, who suffered a season-ending leg fracture against Utah State. Stewart
  threw for 153 yards and three touchdowns against UCF.
- Nevada connections. BYU has two players from Nevada–Kai Nacua and Chasen Brown
   5 weeks in the spotlight. BYU's game Saturday is its fifth-straight appearance on one of the ESPN net-
- 5 weeks in the spotlight. BYU's game Saturday is its fifth-straight appearance on one of the ESPN networks. BYU has been on an ESPN network for five of its six games this season.

#### BYU PROJECTED DEPTH CHART

OFFENSE				DEFENSE							
QB	7 17	Christian Stewart McCoy Hill	6-2 6-6	208 230	Sr. Fr.	LE	92 62	Graham Rowley Logan Taele	6-4 6-2	280 280	Jr. Jr.
RB	21 28	Jamaal Williams Adam Hine	6-0 6-1	206 208	Jr. Jr.	NT	91 99	Travis Tuiloma Marques Johnson	6-2 6-2	285 308	So. Sr.
FB	33 24	Paul Lasike Algernon Brown	5-11 6-1	232 229	Sr. So.	RE	44 48	Remington Peck Tomasi Laulile	6-4 6-3	271 285	Jr. So.
HB	87 86	Mitchell Juergens Trey Dye	5-10 5-9	182 175	So. Fr.	SLB or	5 34	Alani Fua Fred Warner	6-5 6-3	234 220	Sr. Fr.
WR	10 13	Mitch Mathews Kurt Henderson	6-6 6-1	215 185	Jr. Jr.	MLB	47 25 21	Zac Stout Teu Kautai Harvey Langi	6-1 6-1 6-2	235 231 240	Sr. Jr. So.
WR	9 19	Jordan Leslie Devon Blackmon	6-3 6-1	215 185	Sr. Jr.	BLB	22 43	Manoa Pikula Jherremya Leuta-Douyer	6-1	235 236	Jr. Jr.
IR or	11 3	Terenn Houk Colby Pearson	6-5 6-0	223 191	Jr. So.	WLB	90 42	Bronson Kaufusi Michael Alisa	6-7 6-1	265 228	Jr. Sr.
TE	84 85	Devin Mahina Bryan Sampson	6-6 6-4	251 221	Sr. So.		31	Sae Tautu	6-3	235	So.
LT	71 72	Ului Lapuaho Ryker Mathews	6-7 6-6	333 320	Fr. Jr.	FC	15 4	Michael Davis Roberston Daniel	6-2 6-1	181 205	So. Sr.
LG	67 73	Kyle Johnson Solomone Kafu	6-4 6-2	303 338	So. Sr.	BC	4 11	Roberston Daniel Jordan Preator	6-1 6-0	205 183	Sr. Fr.
С	56 50	Tejan Koroma Edward Fusi	6-0 6-0	280 322	Fr. Sr.	KAT	2 12 1	Dallin Leavitt Kai Nacua Harvey Jackson	5-11 6-1 6-3	200 207 215	So. So. Sr.
RG	78 70	Tuni Kanuch Terrance Alletto	6-3 6-3	325 305	Fr. Jr.	FS	20 7	Craig Bills Skye PoVey	6-1 6-0	205 200	Sr. Sr.
RT	57 77	De'Ondre Wesley Michael Yeck	6-7 6-8	330 305	Sr. Sr.						
K KO P	27 29 23	SPECIAL TEAM Trevor Samson Andrew Mikkelsen Scott Arellano	<b>S</b> 5-11 6-0 6-1	183 200 190	Sr. Fr. Sr.	DS H PR or KR and	96 23 87 19 28 33	SPECIAL TEAM Kevin O'Mary Scott Arellano Mitchell Juergens Devon Blackmon Adam Hine Paul Lasike	S 6-4 6-1 5-10 6-1 6-1 5-11	240 190 182 185 208 232	Sr. Sr. So. Jr. Jr. Sr.

**MEDIA INFORMATION-2** 2014 BYU FOOTBALL

#### **FOOTBALL CONTACTS**

Football SID Brett Pyne
Office
Cell801-367-1631
Email brett_pyne@byu.edu
Assistant SID Rachel Hawks
Cell801-380-9668
Email footballpr@byu.edu
Assistant SID Aaron Sorenson
Cell801-903-3500
Email cougarpr@byu.edu
Assistant SID Office801-422-8999
Associate AD/Communications Duff Tittle
Office
Email duff_tittle@byu.edu
Media Relations Main Office 801-422-8948
Media Relations Fax
LaVell Edwards Stadium Press Box 801-422-2609
Website www.byucougars.com
Twitter @BYUcougars, @BYUgamenotes
Facebook facebook.com/byufootball
Address 30 Smith Fieldhouse, Provo, UT 84602

2014 QUICK FACTS
Location Provo, Utah 84602
Elevation
Enrollment
FoundedOctober 15, 1875
Owned LDS Churcl
Nickname
MascotCosmo the Couga
Colors Dark Blue and White
Stadium LaVell Edwards Stadiun
Surface Natural Grass
BYU President Kevin J Worthen (BYU, 1982
Athletics Director Tom Holmoe (BYU, 1983
Head Coach Bronco Mendenhall (Oreg. St., '88
Seasons10th yr
Career Record
Record at BYUSame
Defensive Set
Offensive Set Multiple Formation
2014 Record
2014 National RankingN/A
2013 Record
Offensive Starters Returning/Lost
Other Offensive Returners with Starting Exp 12
Defensive Starters Returning/Lost 6/5
Other Defensive Returners with Starting Exp
Letterwinners Returning/Lost
Offensive Letterwinners Returning/Lost 25/10
Defensive Letterwinners Returning/Lost 19/1
Specialists Letterwinners Returning/Lost
National Championships 1 (1984
Bowl Appearances
Bowl Record
Bowl Record under Mendenhall
Last Bowl Appearance2013 Fight Hunger Bow
L, 31-16 vs. Washington
Last Bowl Victory
Bowl Appearance Streak
Bowl Win Streak
First Year of Football
All-time Record
All-time Home Record
All-time Road Record
All-time Neutral Record
All-time Independent Record
Stautum necord

#### MEDIA AVAILABILITY AND POLICY

#### WEEKLY GAME NOTES

Thank you for your coverage of BYU football for the 2014 season. These game notes have been designed to provide local, regional and national media with useful information about the BYU football program, specific to this week's game. Additional information on BYU's history and tradition, along with much more in-depth team information can be found in your copy of the 2014 BYU Football Almanac. You can also find more information at BYUcougars.com. Should you need additional information such as photographs, video or additional almanacs, please contact the BYU Athletic Communications office at (801) 422-8948.

#### BYUty PREGAME AND POSTGAME SHOWS

Watch the football pregame and postgame shows before every kickoff and after the game on BYUtv and BYUtvsports.com. Also tune into BYUtv and BYUtvsports.com for complete replays of every home game.

#### **BYUCOUGARS.COM**

Please visit byucougars.com for press releases, updated player and coach bios, statistics, game notes, press conference transcripts and schedules. With one of the best video players of any collegiate athletics website in the country, numerous videos of highlights, interviews and features are posted daily. The 2014 BYU Football Almanac is also available online in PDF at ww.byucougars.com/almanac/m-football/2014.

#### PRACTICES AND MEDIA AVAILABILITY

Members of the media will be invited to conduct interviews at the conclusion of select practices. Please give at least 24 hours notice with special requests. (PLEASE NOTE THE CALENDAR BELOW FOR MEDIA AVAIL-ABILITY FOR THE WEEK.)

#### ATHLETIC STAFF INTERVIEWS

Interview requests for director of athletics Tom Holmoe or any other member of the athletic administration should be directed to associate director of athletics Duff Tittle. Duff can be contacted at duff\_tittle@byu.edu or at (801) 422-4910.

#### IN-GAME NOTES

To follow the most up-to-date notes and milestones during games, follow @BYUgamenotes on Twitter.

#### SOCIAL MEDIA

Bronco Mendenhall: @Bronco BYU BYU Athletics: @BYUcougars Instagram: BYUcougars Facebook: BYU Football

#### POSTGAME MEDIA AVAILABILITY

After home games, postgame press conference will be conducted in the LaVell Edwards Stadium press room, located on the southeast end of the stadium next to the BYU locker room. At the descretion of the visiting team, opponent interviews will be conducted in the Blue Zone, near the opponent's locker room located on northwest end of the stadium. Coach Mendenhall and select players will be available following the NCAA mandatory cooling off period. Members of the media are invited to move from the press box down to the field and to the press room four minutes prior to the ending of the game. A direct video feed will also be sent to the press box from the BYU postgame press conference. A basic transcript of Mendenhall's comments from the postgame press conference will be provided. For road games, BYU will conduct interviews outside the locker room or in a location designated by the host school.

#### POLICY REMINDERS

Other than during the recognized interview time after practice sessions, press conferences and other organized media availability, interviews and information inquiries must be initiated and arranged through the Athletic Communications office prior to being conducted. Media members should not contact directly BYU players, coaches, support staff or other athletic department personnel for any reason. Some players may not be available at every practice depending on circumstances such as classes, exams or other obligations.

We support and maintain the philosophy that reports submitted via blog, Twitter or any other form of social media or mass communication should maintain the same standards of professional conduct, judgment and ethics as would any reports broadcast or published by your organization under the scrutiny of standard professional editorial guidelines and principles. We request your cooperation in our efforts to maintain a professional environment.

BYU MEDIA AV	<b>/AILABILITY</b> (sul	bject to change)							
MON 10/13 10:10 a.m. Post-practice media availability - Bronco Mendenhall and select players available. Meet in football lobby (2nd floor Student Athlete Building).	TUE 10/14 10:10 a.m. Post-practice media availability - Defensive coaches and players available. Meet in football lobby (2nd floor Student Athlete Building).	WED 10/15 10:10 a.m. Post-practice media availability - Offensive coaches and players available. Meet in football lobby (2nd floor Student Athlete Building). Cougar IMG Sports Network coach's show 7 p.m.	THU 10/16 No media availability.	FRI 10/17 No media availability.	SAT 10/18 7:32 p.m. EDT Kickoff BYU at UCF Postgame media availability with Bronco Mendenhall and select players				



2014 BYU FOOTBALL

Injuries to key players plagued BYU football, as the Cougars (4-2) fell 31-24 in overtime to UCF (3-2, 1-0) Thursday night at Bright House Networks Stadium.

In overtime, the Knights broke the 24-24 tie with a four-yard touchdown pass from quarterback Justin Holman to running back William Stanback, putting UCF up 31-24. BYU was unable to respond, with a fourth down pass sailing incomplete past senior receiver Jordan Leslie.

Replacing injured quarterback Taysom Hill, senior Christian Stewart threw for 153 yards and three touchdowns for BYU. Algernon Brown and Paul Lasike, sharing the rushing load after Jamaal Williams sustained an early injury, combined for 132 yards on the ground on 29 carries. Safety Kai Nacua, who saw increased action due to injuries suffered by defensive backs Jordan Johnson and Craig Bills, intercepted a pass late in the game for the Cougars.

BYU began the game without Hill, defensive back Dallin Leavitt, linebacker Alani Fua, receiver Terenn Houk and offensive lineman Brayden Kearsley-all of whom sustained injuries last week against Utah State.

#### **BYU PLAYER HIGHLIGHTS**

- Senior quarterback Christian Stewart got the start for the first time in his career. He threw 22 of 37 for 153 yards, three touchdowns and one pick. Stewart also rushed for a career-high 52 yards on 13 carries, including a long of 20.
- Senior tight end Devin Mahina caught his first touchdown of the year and third of his career on a 15-yard reception in the third quarter with 9:30 left in the game to put the Cougars up 17-10. He hauled in his second of the night on a quick strike from Stewart with 9:05 to play in the third quarter. He led receivers with 46 vards on four receptions.
- Freshman linebacker Sione Takitaki
  recorded his first sack, forced his first fumble and
  recovered his first fumble all on the same play in
  the first half.
- Senior defensive back Skye PoVey recorded his first interception of the season and second of his career
- Senior defensive back Robertson Daniel tied career highs in total and solo tackles with 10 and seven, respectively.
- Sophomore wide receiver Colby Pearson had three catches for 22 yards while hauling in the first touchdown catch of his career during the drive that tied the game at 10-10.
- Sophomore unning back Algernon Brown carried the ball 16 times for a career-high 80 yards.



#### **NEVADA VS. COLORADO STATE**

Garrett Grayson passed for 326 yards and three touchdowns and Colorado State held off a late rally to preserve a 31-24 win over Nevada Saturday night.

The Rams fashioned a 28-point lead in the third quarter, then held on as the Wolf Pack scored 21 second-half point. Colorado State (5-1, 1-1 Mountain West) used an efficient passing attack that manhandled one of the worst passing defenses in the nation through three quarters.

After Nevada (3-3, 1-2 Mountain West) and the Rams failed to score in the opening quarter, Grayson took control, completing 9-for-10 for 132 yards and two touchdowns in the second quarter.

Nevada trailed 31-3 in the third quarter until Fajardo ran 13-yards for a touchdown with 2:13 left. Fajardo threw for two fourth-quarter touchdowns. With 4:56 left in the fourth quarter Fajardo started a Nevada drive that got to the Rams' 10-yard line. He connected on a deep pass that would have tied the game, but was called back for offensive pass interference. He was then intercepted with 46 seconds left on the clock.

#### **NEVADA PLAYER HIGHLIGHTS**

- Senior QB Cody Fajardo set the program record for career pass completions while improved to second on Nevada's all-time total yards list. With 27 completions in the game, Fajardo surpassed David Neill's (1998-01) program record of 763 completions. Fajardo now has 770 on his career. Fajardo accounted for 385 yards of total offense. He completed 27-of-50 passes for 297 yards and two scores, while rushing for 88 yards on 12 carries with one score.
- Scott Boone's defense has forced a turnover in every game this season, registering seven interceptions and five fumble recoveries. At the 12:32 mark in the fourth quarter, senior FS Nigel Haikins forced a fumble and senior DE Lenny Jones recovered it. Haikins has two interceptions, a fumble recovery and a forced fumble on the season. The Wolf Pack has forced 12 turnovers on the season with a +6 turnover margin.
- Sophomore WR Jerico Richardson tallied his second career 100+ receiving yard performance.
   The Los Angeles native caught 10 passes for 122 yards to lead the Nevada receiving corps.
- Sophomore punter Alex Boy had arguably his best performance of the season, punting five times with a 43.2 average. Boy downed two punts inside the 20 and also had two punts of 50+ yards.

BYU VS. MW
Air Force24-7-0
Boise State1-3-0
Colorado State
Fresno State4-5-0
Hawai'i
Nevada
New Mexico
San Diego State
San Jose State6-10-0
UNLV
Utah State
Wyoming
Total

	NEV	ADA 2014 SCI	HEDULE
Date	Day	Opponent	Time/Result
8/30	Sat	Southern Utah	W, 28-19
9/5	Fri	Washington Sta	te W, 24-13
9/13	Sat	@ Arizona	L, 35-28
9/27	Sat	@ San Jose St.	W, 21-10
10/4	Sat	Boise State	L, 51-46
10/11	Sat	Colorado State	L, 31-24
10/18	Sat	@ BYU	8:15 p.m.
10/25	Sat	@ Hawai'i	6 p.m.
11/1	Sat	San Diego State	e7:30 p.m.
11/15	Sat	@ Air Force	12 p.m.
11/22	Sat	Fresno State	TBA
11/29	Sat	@ UNLV	TBA

#### **NEVADA IN THE NCAA** (as of 10/13) Passing Efficiency.....125.65 (78) Third Down Conversions...........454% (32) Pass Efficiency Defense . . . . . . . 143.90 (103) Turnover Margin . . . . . . . . . . . . . . . . 0.83 (20)

RVII IN THE NCA A (20 of 10/13)

DIU IN INE NUAA (as of 10/13)
Total Offense
Passing Offense
Passing Efficiency
Rushing Offense
Scoring Offense
First Downs
Third Down Conversions 41% (67)
Total Defense
Pass Defense
Pass Efficiency Defense
Rushing Defense
Scoring Defense
Net Punting
Kickoff Returns
Turnover Margin 0.00 (63)
Sacks2.00 (65)
Tackles for loss

## NEVADA PLAYERS TO WATCH

#17 | CODY FAJARDO | QB | 6-2 | 215 | SR. | BREA, CA | SERVITE HS

	GP	EFFIC	COMP	ATT	YDS	Y/A	PCT	LNG	INT	TD	R ATT	YDS	Y/A	LNG	TD
Ì	6	125.7	131	212	1,401	6.6	61.8	34	6	9	77	405	5.3	56	6

#6 | DON JACKSON | RB | 5-10 | 210 | JR. | SACRAMENTO, CA | IOWA WESTERN CC

GP	RUSH	YDS	Y/A	LNG	TD	REC	YDS	Y/R	LNG	TD
6	98	394	4.0	22	3	5	11	2.2	9	0

#84 | JERICO RICHARDSON | WR | 5-11 | 190 | SO. | LOS ANGELES, CA | BISHOP ALEMANY HS

GP	REC	YDS	Y/R	LNG	TD
6	35	441	12.6	30	1

#9 | MATTHEW LYONS | LB | 6-2 | 230 | JR. | LOS ANGELES, CA | L. A. PIERCE COLLEGE

GP	S0L0	AST	TOT	TFL/Y	SACK	YDS	INT	YDS	FF	FR	FRYD	QBH	PBU	BLKD
6	25	27	52	1.0/1	0	0	0	0	0	0	0	0	1	0

2014 BYU FOOTBALL TEAM NOTES-4

#### INDEPENDENCE: YEAR FOUR

The 12-game independent slate features teams from 10 states and seven conferences, including the American Athletic, Atlantic Coast, Big 12, Pac-12, Conference USA, Mountain West and Mid-Eastern Athletic.

The Cougars will play six home games and six road contests in 2014. BYU will face teams that hail from Connecticut, Virginia, Florida, Georgia, Tennessee, Texas, Utah, Idaho, Nevada and California, including seven programs—Texas, Houston, Utah State, Central Florida, Boise State, Middle Tennessee and UNLV—that qualified for a bowl game last season.

#### **FLAG BEARERS**

BYU has a tradition of selecting a player before each game to run the team flag and alumni flag. The team selects a former Cougar to carry out the alumni flag, along with the chosen current player who runs out with the current team flag. The team flag has been signed by each member of the team, while the alumni flag has been signed by former BYU payers. In 2011, the team added a special teams flag, donned by a vintage BYU logo adopted by the special teams, following the same protocol as the team flag with an exemplary special teams player being chosen to carry it each week.

Game		Special Teams		Game	Team	Special Teams A	Alumni
UConn .	Adam Hine	Michael Alisa	Brian Hughes				
Texas	Harvey Langi	Mitchell Juergens	Chris Germann				
Houston	C. Stewart	Michael Alisa	Michael Reed				
Virginia	Logan Taele	Sione Takitaki	Leon White				
Utah St.	B. Stringham	Scott Arellano	Skyler Ridley				
UCF '	Travis Tuiloma	Scott Arellano	Brad Smith				

#### **TEAM CAPTAINS**

Selected by their peers, quarterback Taysom Hill, running back Paul Lasike, safety Craig Bills and defensive lineman Remington Peck have been named team captains for the 2014 season.

#### LAVELL EDWARDS STADIUM

LaVell Edwards Stadium with its 63,470-seat capacity is home to BYU football. Originally Cougar Stadium, it was built in 1964 and seated 30,000. It was expanded in 1982 to seat 65,000 permanent seats before official capacity became 64,045 after refurbishing the middle of the east section. The capacity now sits at 63,470 due to accomodations for wheelchair access. For the 2012 season the stadium featured new video walls and LED ribbons on the north and south end zone stands. BYU's 2012 average attendance of 61,161 ranked No. 3 in the West behind only USC (87,945) and UCLA (68,481).

Stadium record: 223-68 (.766) 2014 stadium record: 2-1 (.667) Under Mendenhall: 47-10 (.825)

#### **MISSIONS**

Brigham Young University is owned and operated by The Church of Jesus Christ of Latter-day Saints. The missionary emphasis of the Church is perhaps one of its most recognized characteristics.

Since the organization of the Church in 1830, over one million missionaries have served. The Church operates missions around the world in 145 nations speaking 164 languages. More than 88,000 missionaries representing the Church are serving proselytizing missions in 406 missions around the world. Seventy-five percent of the Church's proselytizing missionaries are young men between the ages of 18 and 26. A substantial number of young women and older couples also serve proselytizing missions. Missionaries work long hours—seven days a week for two years (or 18 months for women and couples)—teaching the Gospel of Jesus Christ and participating in community service.

Eighty-eight members of the 2014 team have served church missions. Members of the team have served in 28 countries and six of the seven continents around the globe.

#### **FIRESIDES**

The BYU football team will participate in hour-long devotionals prior or team service activities the night before each game this season. The team will conduct devotionals before eight games. These devotionals are referred to as "firesides" and are intended to help players, coaches and those who attend strengthen or gain a knowledge of our purpose here on earth. Firesides typically include a musical number from members of the team and talks from selected players, along with coach Bronco Mendenhall.

## FBS INDEPENDENT PLAYERS OF THE WEEK

LDOIM	DELEMBENI LPVIEUS (	DE TUP AAPPE	
Week of	Offense	Defense	Special Teams
9/1	BYU QB Taysom Hill	BYU LB Bronson Kaufusi	ND K/P Kyle Brindza
9/8	BYU QB Taysom Hill	ND DB Elijah Shumate	ND K/P Kyle Brindza
9/15	BYU QB Taysom Hill	ND DE Romeo Okwara	ND K/P Kyle Brindza
9/22	BYU QB Taysom Hill	Army LB Jeremy Timpf	BYU P Scott Arellano
9/29	ND QB Everett Golson	Army LB Jeremy Timpf	ND K/P Kyle Brindza
10/5	ND QB Everett Golson	ND CB Cole Luke	Army K Daniel Grochowsk
10/9	ND RB Tarean Folston	ND LB Joe Schmidt	Navy K Austin Grebe

#### PRESEASON RANKINGS

	Associate	d Press	Top 25
#	Team (1st place)	Record	Votes
1	Mississippi St. (45)	6-0	1480
2	Florida State (12)	6-0	1415
3	Ole Miss (3)	6-0	1413
4	Baylor	6-0	1317
5	Notre Dame	6-0	1228
6	Auburn	5-1	1144
7	Alabama	5-1	1068
8	Michigan State	5-1	1015
9	Oregon	5-1	1014
10	Georgia	5-1	981
11	Oklahoma	5-1	935
12		4-1	917
13		4-1	648
14	Kansas State	4-1	626
15		5-1	620
16		5-1	590
17		4-1	459
18		5-1	449
19		5-1	402
20		4-1	305
21	Texas A&M	5-2	264
22	USC	4-2	258
23	Stanford	4-2	223
24	Clemson	4-2	188
25	Marshall	6-0	148

Dropped from rankings: UCLA 18, Georgia Tech 22

Others receiving votes: UCLA 110, LSU 67, Duke 45, Minnesota 36, Kentucky 36, West Virginia 27, Washington 22, Georgia Tech 11, Arkansas 10, Louisville 7, Rutgers 7, Iowa 6, North Dakota State 3, Colorado State 3, South Carolina 1, Virginia 1, Wisconsin 1

	Coaches	

	OOA TOUG	y Coaciie	
#	Team (1st place)	Record	Votes
1	Mississippi St. (26)	6-0	1490
2	Florida State (31)	6-0	1489
2	Ole Miss (5)	6-0	1436
4	Baylor	6-0	1392
5	Notre Dame	6-0	1292
6	Michigan State	5-1	1129
7	Alabama	5-1	1121
8	Auburn	5-1	1111
9	Oregon	5-1	1017
10	Georgia	5-1	1013
11	Oklahoma	5-1	1005
12	TCU	4-1	824
13	Ohio State	4-1	737
14	Kansas State	4-1	710
15	Oklahoma State	5-1	610
16	East Carolina	5-1	518
17	Arizona	5-1	502
18		4-1	471
19	Nebraska	5-1	433
20	Stanford	4-2	344
21	Texas A&M	5-2	269
22	Clemson	4-2	244
23	Utah	4-1	161
24	Marshall	6-0	153
25	USC	4-2	125

Dropped from rankings: UCLA 17, Georgia Tech 23, Missouri 24

Others receiving votes: UCLA 116, LSU 80, Minnesota 78, Duke 70, Washington 70, Kentucky 37, Wisconsin 34, West Virginia 17, Iowa 15, Georgia Tech 14, Oregon State 10, Colorado State 5, Missouri 5, **BYU 2**, Rutgers 1

#### INDEPENDENTS SNAPSHOT

BYU is one of four FBS Division I Independents in 2014 after Idaho and New Mexico State joined the Sun Belt. Here is a look at how the Cougars and the five other independents did last year.


Team	Record	Last Game	Result
Army	2-4	Rice	L, 41-21
BYU	4-2	UCF	L, 31-24
Navy	3-4	VMI	W, 51-14
Notre Dame	6-0	UNC	W, 50-43

2014 BYU FOOTBALL ROSTER-5

	4 BYU FOOTBALL	
	MERICAL ROSTER	_
No.	Name Apo, Ross	Pos. WR
1	Jackson, Harvey	DB
1 2	Lee, Sam Leavitt, Dallin	DB DB
2	Moore, Hunter	QB WR
4	Pearson, Colby Daniel, Robertson	DB
4 5	Hill, Taysom	QB LB
5	Fua, Alani Kurtz, Nick	WR
6	Johnson, Jordan PoVey, Skye	DB DB
7	Stewart, Christian	QB
9	Leslie, Jordan Mathews, Mitch	WR WR
11	Houk, Terenn	WR
11 12	Preator, Jordan Nacua, Kai	DB DB
13	Henderson, Kurt	WR
13 15	Trammell, Trent Davis, Michael	DB DB
15	Griffitts Hayden	QB
16 17	Shelton, Michael Badger, Chris McCoy Hill	DB DB
17 17	McCoy Hill	QB TE
18	Jorgensen, Colby Nelson, Keanu	WR
18 19	Bond, Cody Blackmon, Devon	WR WR
20	Bills, Craig	DB
21	Williams, Jamaal Langi, Harvey	RB LB
22	Pikula, Manoa	LB
23 23	Arellano, Scott Juergens, Garrett	P DB
24	Brown, Algernon	RB
25 26	Brown, Algernon Kautai, Teu Carter, Nate	LB RB
27	Samson, Trevor	K
28 29	Hine, Adam Mikkelsen, Andrew	RB K/P
30	Wadsworth, Mike	DB
31	Tautu, Sae Welsh, Peter	LB RB
33	Lasike, Paul	RB
34 34	Warner, Fred Moore, AJ	LB
35 36	Fonua, Kavika	DB LB
36	Hinds, Troy Whippy, Joshua	RB
37	Edwards, Corey Jones, Grant	K DB
38	Bingham, Vance "Moose"	K
39 39	Amone, Phillip Brown, Chasen	LB P
41	Heaer, Austin	LB
42 43	Alisa, Michael Leuta-Douyere, Jherremya	LB I B
44	Peck, Remington	DL
45 45	Ho Ching, Toloa'i Pulsipher, Adam	RB LB
47	Stout, Zac	LB
48 49	Laulile, Tomasi Egbert, Jordan	DL LB
50 50	Egbert, Jordan Doman, DJ Fusi, Edward	LB OL
51	Niumatalolo, Va'a	LB
53 54	Takitaki, Sione Dawe, Parker	LB OL
55	Kearsley, Brayden Koroma, Tejan	OL
56 57	Koroma, lejan Wesley De'Ondre	OL OL
58	Larson, Chase	OL
61 62	Wesley, De'Ondre Larson, Chase Lawlor, Quinn Taele, Logan	OL DL
66	Mulitaio, Manu	OL
67 68	Johnson, Kyle Rawlinson, Brian	OL OL
70 71	Alletto, Terrance Lapuaho, Ului	OL OL
72	Mathews, Ryker	OL
73 74	Kafu, Solomone Stringham, Brock	OL OL
75	Wilcox, Brad	OL DL
76 77	Kaluhiokalani, Kamalani Yeck, Michael	DL OL
78	Kanuch, Tuni	OL
80 82	Sumsion, Matt Frey, Travis	TE WR
82	Ziolkowski, Jake	WR
83 84	Kessler, David Mahina, Devin	WR TE
85	Sampson, Bryan	TE
86 86	Dye, Trey Frei, Chase	WR WR
87 88	Juergens, Mitchell	WR
88	Cook, Tyler Leonard, Alex	LB WR
89 90	Richards, Steven Kaufusi, Bronson	DL LB
91	Tuiloma Travis	DL
92 93	Rowley, Graham Carter, Josh	DL DL
94	Tausinga, Kesni	DL
95 95	Gulley, Jaterrius El-Bakri, Bracken	DL DL
96	Ingersoll, Adam	DL
96 97	O'Mary, Kevin King, Theodore	DS DL
98	Balderree, Tanner	DL
99	Johnson, Marques	DL

No. Name	ALI	PHABETICAL ROST	ER				
Solution							Hometown/Last School
Solution							Provo, UT / Timpview HS Parker. CO / Ponderosa HS
23 Ariellano, Scott	39	Amone, Phillip	LB	5-11	230	Fr.	Orlando, FL / Dr. Phillips HS
17   Badger, Christ   Description   Descri							
20	17	Badger, Chris		6-1	197	So.	Provo, UT / Notre Dame
38							Provo. UT / Timpview HS
18 Bond, Cody	38	Bingham, Vance "Moose"	K	5-10	180	So.	Draper, UT / Alta HS
Section							Fontana, CA / Riverside City College Keizer OR / McNary HS
Section   Content   Cont	24	Brown, Algernon	RB	6-1	229	So.	Magna, UT / Skyline HS
28							Las Vegas, NV/Westlake HS Tuscon, AZ / Fastern Arizona College
Daniel, Robertson DB	26	Carter, Nate	RB	5-9	185	Jr.	St. George, UT / Dixie HS
15   Daws, Michael							
50   Doman, DJ	15	Davis, Michael	DB	6-2	181	So.	Glendale, CA / Glendale HS
86						So.	Pleasant Grove, UT / Pleasant Grove HS
Separation	86				175		Abilene, TX / Cooper HS
Section		Edwards, Corey					Hurricane, UT / Hurricane HS
Section   Price   Pr	95	El-Bakri, Bracken					
September   Perent		Fonua, Kavika					
50   Fusi, Edward		Frey, Travis					Bountiful, UT / Utah State
15 Griffitts, Hayden							San Fernando Valley, CA / Oaks Christian
14   Hedder, Austin						Fr.	Windermere, Florida / West Orange HS
13   Henderson, Kurt   WR 6-1   185   Jr.	99		DL	6-3	346	Fr.	Hoover, AL / Hoover HS
17		Henderson. Kurt					St. George, UT / Snow Canvon HS
Section   Sect	17	Hill, McCoy	QB	6-6	230	Fr.	Sandy, UT / Jordan HS
28							
11   Houk, Terenn	28	Hine, Adam	RB	6-1	208	Jr.	Santa Clara, UT / Snow Canyon HS
96 Ingersoll, Adam  DL 6-5 250 So.  Boise, ID/ Centennial HS  Jackson, Jordan  DB 6-10 189 Sr.  Springfield, MA / Brooks School  7 Johnson, Jordan  DB 6-10 189 Sr.  Springfield, MA / Brooks School  99 Johnson, Marques  DL 6-2 308 Sr.  Los Angeles, CA / El Camino CC  37 Johnson, Marques  DL 6-2 308 Sr.  Los Angeles, CA / El Camino CC  39 Johnson, Marques  DL 6-2 308 Sr.  Los Angeles, CA / El Camino CC  37 Johnson, Garret  DB 6-5 10 Fr.  Concord, CA / Ygnacio Valley HS  70 Jorgensen, Colby  TE 6-7 230 Fr.  Fr. Provo, UT / Timpview HS  71 Jorgensen, Mitchell  WH 5-10 182 So.  Houston, Tx / Langham Greek HS  73 Juergens, Mitchell  WH 5-10 182 So.  Houston, Tx / Langham Greek HS  74 Karu, Solmone  DL 6-1 251 Fr.  Karu, Fr.  75 Kaulhiokalani, Kamalani  DL 6-1 251 Fr.  Karu, Fr							Sandy, UT / Alta HS
Jackson, Harvey	96	Ingersoll, Adam	DL	6-5	250	So.	Boise, ID / Centennial HS
67 Johnson, Kyle		Jackson, Harvey				Sr.	
99 Johnson, Marques DL 6-2 308 Sr. Los Angeles, CA / El Camino CC 37 Jones, Grant DB 6-5 210 Fr. Concord, QA / Ygnacio Valley HS 17 Jorgensen, Colby TE 6-7 230 Fr. Provo, UT / Timpview HS 17 Jorgensen, Garrett DB 5-10 185 So. Houston, TX / Langham Creek HS 187 Juergens, Mitchell WR 5-10 185 So. Houston, TX / Langham Creek HS 187 Juergens, Mitchell WR 5-10 182 So. Houston, TX / Langham Creek HS 187 Juergens, Mitchell WR 5-10 182 So. Houston, TX / Langham Creek HS 187 Kanuch, Turi OL 6-3 338 Sr. Rio Linda, CA / Rio Linda HS Kaluhiokalani, Kamalani DL 6-1 251 Fr. Kane'ohe, Hl/Kamehameha HS So. So. Aloha, OR / Aloha HS So. So. Martina, Turi Del Gardina HS Kanuch, Turi OL 6-3 325 Fr. South Jordan, UT / Bingham HS So. Aloha, OR / Aloha HS So. Aloha, OR / Aloha HS So. So. So. Aloha, OR / Aloha HS So. So. Aloha, OR / Aloha HS So. So. So. Aloha HS So. So. So. Alo							
17 Jorgensen, Coloby   TE   6-7   230   Fr.   Provo, UT / Timpview HS   3 Juergens, Garrett DB   5-10   185   So.   Houston, TX / Langham Creek HS   7 Juergens, Mitchell WR   5-10   185   So.   Houston, TX / Langham Creek HS   7 Kafu Solomone   Cl.   6-2   338   Sr.   Ro Linda, CA / Rio Linda HS   Kafulhiokalani, Kamalani DL   6-1   251   Fr.   Kane ohe, HUKamehameha HS   Ranuch, Turi   Cl.   6-3   385   Sr.   Ro Linda, CA / Rio Linda HS   Kafulhiokalani, Kamalani DL   6-1   251   Fr.   Kane ohe, HUKamehameha HS   So.   Aloha, Dr.   Timpview HS   So.   Aloha, Dr.   Timpview HS   So.   Aloha, Dr.   Timpview HS   So.   Aloha, Dr. / Timpview HS   So.   Aloha, Dr. / Aloha HS   Alo		Johnson, Marques					Los Angeles, CA / El Camino CC
23							
73 Kafu, Solomone OL 6-2 338 Sr. Rio Linda, CA / Rio Linda HS 76 Kaduriokalani, Kamalani DL 6-1 251 Fr. South Jordan, UT / Bingham HS 78 Kanuch, Tuni OL 6-3 325 Fr. South Jordan, UT / Bingham HS 79 Kaufusi, Bronson LB 6-7 265 Jr. Provo, UT / Timpview HS 75 Kautali, Teu LB 6-1 231 Jr. Arlington, TX / The Oakridge School 75 Kearsley, Brayden OL 6-4 295 So. Aloha, OR / Aloha HS 76 Kessler, David WR 6-2 202 So. Rancho Cucamonga, CA / Claremont HS 76 King, Theodore OL 6-2 265 So. San Jose, Calif. / Valley Christian School 76 Koroma, Tejan OL 6-0 280 Fr. Allen, TX / Allen HS 76 Kurtz, Nick WR 6-6 205 Jr. B Cangle, Taley Christian School 77 Lapusho, Ului OL 6-7 333 Fr. West Valley, UT / Hunter HS 78 Larson, Chase OL 6-7 383 Fr. West Valley, UT / Hunter HS 79 Lapusho, Ului OL 6-3 280 Jr. Springville, UT / Snow College 70 Lawlor, Oulinn OL 6-4 30 Sr. Orem, UT / Orem HS 71 Lapusho, Ului OL 6-3 285 So. Westlake, CA / Westlake HS 72 Laevitt, Dallin DB 5-11 200 So. Portland, OR / Central Catholic HS 74 Laulia, Jordon UR 6-3 215 Sr. Auckland, New 28al. / CC of NZ 75 Leavitt, Dallin DB 5-11 200 So. Portland, OR / Central Catholic HS 76 Lee, Sam DB 6-1 186 Jr. Springville, UT / Snow College HS 77 Mathews, Mirch WR 6-8 215 Sr. Houston, TX / UTEP 78 Leslie, Jordan WR 6-3 215 Sr. Houston, TX / UTEP 79 Mathews, Mirch WR 6-8 215 Sr. Houston, TX / UTEP 70 Mathews, Mirch WR 6-8 215 Sr. Upland, CA / Upland HS 71 Lee, Sam WR 6-9 195 So. Westlake, CA / Westlake HS 72 Mathews, Mirch WR 6-8 215 Sr. Paradywine, MD / College of the Canyons 79 Leslie, Jordan WR 6-8 215 Sr. Houston, TX / UTEP 70 Mathews, Mirch WR 6-8 215 Jr. Sprandywine, MD / College of the Canyons 70 Mathews, Mirch WR 6-8 215 Jr. Sprandywine, MD / College of the Canyons 70 Mathews, Mirch WR 6-8 215 Jr. Sprandywine, MD / College of the Canyons 71 Mathews, Mirch WR 6-8 215 Jr. Sprandywine, MD / College of the Canyons 72 Mirch State MR 72 MR	23	Juergens, Garrett	DB	5-10	185	So.	Houston, TX / Langham Creek HS
76         Kaluhlokalani, Kamalani         DL         6-1         251         Fr.         Kanuch, Tuni         OL         6-3         325         Fr.         South Jordan, UT / Bingham HS           90         Kaufusi, Bronson         LB         6-7         265         Jr.         Provo, UT / Timpview HS           25         Kautai, Ifeu         LB         6-1         231         Jr.         Arlington, TX / The Oakindge School           55         Kearsley, Brayden         OL         6-4         295         So.         Aloha, OR / Aloha HS           37         King, Theodore         DL         6-2         202         So.         Anha, OR / Aloha HS           56         Koroma, Tejan         OL         6-2         280         Fr.         Alen, TX / Allen HS           56         Kurtz, Nick         WR         6-6         205         Jr.         El Cajon, CA / Grossmont College           71         Lapuaho, Dlui         OL         6-7         333         Fr.         West Yalley, UT / Hunter HS           58         Larson, Chase         OL         6-3         280         Jr.         Springyille, UT / Snow College           71         Lapuaho, Uli         OL         6-3         280         Jr.						So.	Rio Linda CA / Rio Linda HS
Suffusi, Bronson	76	Kaluhiokalani, Kamalani	DL	6-1	251	Fr.	Kane'ohe, HI/Kamehameha HS
25         Kearsley, Brayden         U.         6.4         295         So.         Alnington, TX / The Oakridge School           83         Kessler, David         WR         6-2         295         So.         Alona, OR / Aloha HS           76         King, Theodore         DL         6-2         205         So.         Alona, OR / Aloha HS           56         Koroma, Tejan         OL         6-0         280         Fr.         Allen, TX / Allen HS           56         Kurtz, Nick         WR         6-6         205         Jr.         El Cajon, CA / Grossmont College           21         Largi, Harvey         LB         6-2         240         So.         South Jordan, UT / Utah           57         Lagualho, Ului         OL         6-3         280         Jr.         Springville, UT / Hunter HS           58         Larson, Chase         OL         6-3         280         Jr.         Springville, UT / Hunter HS           58         Larson, Chase         OL         6-3         280         Jr.         Springville, UT / Hunter HS           58         Larson, Chail         Jalle Salley         So.         Auckland, New Zeal. / Cc of Nz           48         Laulin, Johan         D.         So.		Kanuch, Tuni Kaufusi Bronson					South Jordan, UT / Bingham HS
83         Kessler, David         WR 6-2         202         So.         San Jose, Calif. / Valley Christian School           56         Koroma, Tejan         OL         6-0         280         Fr.         Allen, TX/ Allen HS           56         Kutz, Nick         WR         6-6         205         Jr.         Ir.         Legon, CA / Grossmont College           21         Langi, Harvey         LB         6-2         240         So.         South Jordan, UT / Utah           71         Lapuaho, Ului         OL         6-3         285         Jr.         Springyille, UT / Snow College           31         Lasike, Paul         RB         5-11         232         Sr.         Auckland, New Zeal. / CC of NZ           48         Laudille, Tomasi         DL         6-3         285         So.         Westlake, CA / Westlake HS           51         Leavalt, Dalin         DB         5-11         200         So.         Orentand, New Zeal. / CC of NZ           81         Leuker, Dalin         DB         5-11         200         So.         Orentand, OR / Central Catholic HS           51         Lee Sam         DB         6-1         186         Jr.         Fort Collins, Co / Fossil Ridge HS           52	25	Kautai, Teu	LB	6-1	231	Jr.	
97 King, Theodore DL 6-2 265 So. San Jose, Calif. / Valley Christian School 56 Koroma, Tejan OL 6-0 280 Fr. Allen, TX / Allen HS 56 Kurtz, Nick WR 6-6 205 Jr. El Cajon, CA / Grossmont College 21 Langi, Harvey LB 6-2 240 So. South Jordan, UT / Utah 71 Lapuaho, Ului OL 6-7 333 Fr. West Valley, UT / Hunter HS 75 Lapuaho, Ului OL 6-7 333 Fr. West Valley, UT / Hunter HS 75 Lapuaho, Ului OL 6-7 333 Fr. West Valley, UT / Hunter HS 75 Lapuaho, Ului OL 6-7 333 Fr. West Valley, UT / Hunter HS 75 Lapuaho, Ului OL 6-7 333 Fr. West Valley, UT / Hunter HS 75 Lapuaho, Ului OL 6-8 280 Jr. Springville, UT / Snow College 75 Lavor, Orbase OL 6-3 280 Jr. Springville, UT / Snow College 75 Lavor, Orbase OL 6-3 285 So. Westlake, CA / Westlake HS 75 Lavor, Orbase OL 6-3 285 So. Westlake, CA / Westlake HS 75 Lavor, Orbase OL 6-8 285 So. Westlake, CA / Westlake HS 75 Lavor, Orbase OL 6-8 290 So. Portland, OR / Central Catholic HS 75 Lavor, Orbase OL 6-1 186 Jr. Brandywine, MD / College of the Canyons 75 Lesile, Jordan WR 6-3 215 Sr. Houston, TX / UTEP 75 Leuta-Douyere, Iheremya LB 6-1 236 Jr. Beaverton, OR / Southridge HS 75 Mathiews, Riker OL 6-6 215 Jr. Beaverton, OR / Southridge HS 75 Mathiews, Riker OL 6-6 215 Jr. Beaverton, OR / Southridge HS 75 Mathiews, Riker OL 6-6 215 Jr. Beaverton, OR / Southridge HS 75 Mickelsen, Andrew KP 6-0 200 Fr. Canby, OR / Oregon State 8 Moore, AJ RB 5-9 195 So. Murrieta, CA / Murrieta Valley HS 75 No. Murrieta, CA / Murrieta Valley HS 76 Multialo, Manu OL 6-2 373 So. West Valley, UT / Granger HS 18 Nelson, Keanu WR 5-11 184 Sr. Tucson, AZ / Stanford 18 Nelson, Keanu WR 5-11 184 Sr. Tucson, AZ / Stanford 19 Peator, Order No. Murrieta, CA / Murrieta Valley HS 76 Nilly Ryker OL 6-6 285 Fr. Onlogan, DK / Tranger HS 19 Peator, Order Nilly Ryker OL 6-6 285 Fr. Onlogan, DK / Order, DK							
56 Kurz, Nick WR 6-6 205 Jr. El Cajon, CA / Grossmont College 11 Langi, Harvey LB 6-2 240 So. South Jordan, UT / Utah 11 Lapuaho, Ului OL 6-7 333 Fr. West Valley, UT / Frow College 12 Langi, Harvey LB 6-2 240 So. South Jordan, UT / Utah 13 Laguaho, Ului OL 6-7 333 Fr. West Valley, UT / Frow College 14 Laulile, Tomasi OL 6-3 280 Jr. Springville, UT / Srow College 15 Larson, Chase OL 6-3 280 Jr. Springville, UT / Srow College 16 Lawlor, Quinn OL 6-4 306 Sr. Orem, UT / Orem HS Orem, UT / Orem,							
21 Langi, Harvey         LB         6-2         240         So.         South Jordan, UT / Utah           71 Lapuaho, Ului         OL         6-7         33         Fr.         West Valley, UT / Honter HS           81 Larson, Chase         OL         6-3         280         Jr.         Springyille, UT / Snow College           31 Lasike, Paul         RB         5-11         232         Sr.         Auckland, New Zeal. / CC of NZ           48 Laulile, Tomasi         DL         6-3         285         So.         Westlake, CA / Westlake HS           61 Lawlor, Quinn         OL         6-4         306         Sr.         Orem, UT / Orem HS           81 Leenard, Alex         WR         6-2         195         Fr.         Fort Collins, CO / Fossil Ridge HS           82 Lee, Sam         DB         6-1         186         Jr.         Brandywine, MD / College of the Canyons           9 Leslie, Jordan         WR         6-3         215         Sr.         Houston, TX / UTEP           43 Leutar-Douyere, Jherremya LB         6-1         236         Jr.         Beaverton, OR / Southridge HS           44 Mahina, Devin         TE         6-6         251         Jr.         Lee and Cand Cand Cand Cand Cand Cand Cand		Koroma, Tejan					Allen, TX / Allen HS
71         Lapuaho, Ului         OL         6-7         333         Fr.         West Valley, UT / Hunter HS           38         Larsino, Chase         OL         6-3         280         Jr.         Springville, UT / Snow College           31         Lasike, Paul         RB         5-11         232         Sr.         Auckland, New Zeal. / CC of NZ           48         Laulile, Tomasi         DL         6-3         285         So.         Westlake, CA / Westlake HS           61         Lawlor, Quinn         OL         6-4         306         Sr.         Orem, UT / Orem HS           81         Leonard, Alex         WR         6-2         195         Fr.         Fort Collins, CO / Fossil Ridge HS           1         Lee, Sam         DB         6-1         186         Jr.         Brandywine, MD / College of the Canyons           1         Lee, Sam         DB         6-1         180         Jr.         Brandywine, MD / College of the Canyons           1         Lee, Sam         DB         6-1         236         Jr.         Brandywine, MD / College of the Canyons           1         Lee, Jordan         WR         6-6         251         Jr.         Beaventon, NJ (Wall Manyon)         CA         251							South Jordan, UT / Utah
Sasike, Paul   HB 6-11   232   Sr.   Auckland, New Zeal. / CC of NZ		Lapuaho, Ului		6-7		Fr.	West Valley, UT / Hunter HS
48   Laulile, Tomasi   DL   6-3   285   So.   Westlake, CA / Westlake HS		Larson, Chase Lasike, Paul					Auckland, New Zeal. / CC of NZ
Leavitt, Dallin		Laulile, Tomasi					Westlake, CA / Westlake HS
88         Leonard, Alex         WR         6-2         195         Fr.         Fort Collins, CO / Fossil Ridge HS           1         Lee, Sam         DB         6-1         186         Jr.         Brandywine, MD / College of the Canyons           9         Leslle, Jordan         WR         6-3         215         Sr.         Houston, TX / UTEP           43         Leuta-Douyere, Jherremya LB         6-1         236         Jr.         Garden Grove, CA / Servite HS           44         Mahna, Devin         TE         6-6         251         Sr.         Deland, CA / Upland HS           10         Mathews, Mitch         WR         6-6         220         Jr.         American Fork, UT / American Fork HS           29         Mikkelsen, Andrew         K/P         6-0         200         Fr.         Canby, OR / Oregon State           29         Moore, AJ         RB         5-9         195         So.         Murrieta, CA / Murrieta Valley HS           20         Moore, AJ         RB         5-9         195         So.         Murrieta, CA / Murrieta Valley HS           21         Nacua, Kai         DB         6-1         207         So.         Las Vegas, NV / Liberty HS           21         Nacua, Kai							
Leslie, Jordan	88	Leonard, Alex	WR		195	Fr.	Fort Collins, CO / Fossil Ridge HS
43 Leuta-Douyere, Jherremya LB         6-1         236         Jr.         Garden Grove, CA / Servite HS           4 Mahina, Devin         TE         6-6         251         Sr.         Upland, CA / Upland HS           10 Mathews, Mitch         WR         6-6         215         Jr.         Beaverton, OR / Southridge HS           72 Mikkelsen, Andrew         K/P         6-0         200         Fr.         Canby, OR / Oregon State           24 Moore, AJ         RB         6-9         190         Fr.         Canby, OR / Oregon State           24 Moore, Hunter         QB         6-2         190         Fr.         San Marcos, CA / Murrieta Valley HS           25 Moore, Hunter         QB         6-2         190         Fr.         San Marcos, CA / Murrieta Valley HS           26 Mulitalo, Manu         OL         6-2         373         So.         Mest Valley, UT / Granger HS           12 Nacua, Kai         DB         6-1         207         So.         Las Vegas, NV / Liberty HS           18 Nelson, Keanu         WB         6-11         227         Fr.         Annapolis, MD / Broadneck HS           96 O'Mary, Kevin         DS         6-4         240         Sr.         San Diego, CA / Mira Mesa HS           44 Peack, Remington							
10         Mathews, Ryker         OL         6-6         215         Jr.         Beaverton, OR / Southridge HS           29         Mikkelsen, Andrew         K/P         6-0         200         Fr.         Canby, OR / Oregon State           34         Moore, AJ         RB         5-9         195         So.         Murrieta, CA / Murrieta Valley HS           24         Moore, AJ         RB         5-9         195         So.         Murrieta, CA / Murrieta Valley HS           26         Moore, AJ         RB         5-9         195         So.         Murrieta, CA / Murrieta Valley HS           26         Moore, AJ         BB         5-9         195         So.         Murrieta, CA / Murrieta Valley HS           26         Moore, Hunter         OB         6-2         190         Fr.         San Marcos, CA / Misron Hills HS           27         Rackial         DB         6-2         297         Fr.         Annapolis, MD / Broadneck HS           38         Reson, Keanu         WB         6-1         297         Fr.         Annapolis, MD / Broadneck HS           39         Pearson, Colby         WR         6-0         191         So.         Blackfoot, ID / Blackfoot HS           40         Peck, Re		Leuta-Douyere, Jherremya	LB	6-1	236	Jr.	Garden Grove, CA / Servite HS
72         Mathews, Ryker         OL         6-6         320         Jr.         American Fork, UT / American Fork HS           29         Mikkelsen, Andrew         K/P         6-0         200         Fr.         Canby, OR / Oregon State           34         Moore, AJ         RB         5-9         195         So.         Murrieta, CA / Murrieta Valley HS           2         Moore, Hunter         QB         6-2         190         Fr.         San Marcos, CA / Mission Hills HS           10         Multido, Manu         OL         6-2         373         So.         West Valley, UT / Granger HS           12         Nacua, Kai         DB         6-1         207         So.         Las Vegas, NV / Liberty HS           18         Nelson, Keanu         WR         5-11         184         Sr.         Tucson, AZ / Stanford           51         Niumatalolo, Va'a         LB         6-1         227         Fr.         Annapolis, MD / Broadneck HS           96         O'Mary, Kevin         DS         6-4         240         Sr.         San Diego, CA / Mira Mesa HS           44         Peck, Remington         DL         6-4         240         Sr.         South Jordan, UT / Bingham HS           22         Pi							Upland, CA / Upland HS  Beaverton, OR / Southridge HS
34 Moore, AJ         RB         5-9         195         So.         Murrieta, CA / Murrieta Valley HS           2 Moore, Hunter         QB         6-2         190         Fr.         San Marcos, CA / Mission Hills HS           66 Mulitalo, Manu         OL         6-2         190         Fr.         San Marcos, CA / Mission Hills HS           12 Nacua, Kai         DB         6-1         207         So.         Las Vegas, NV / Liberty HS           18 Nelson, Keanu         WR         6-11         184         Sr.         Lucson, AZ / Stanford           51 Niumatalolo, Va'a         LB         6-1         227         Fr.         Annapolis, MD / Broadneck HS           96 O'Mary, Kevin         DS         6-4         240         Sr.         San Diego, CA / Mira Mesa HS           3 Pearson, Colby         WR         6-0         191         So.         Blackfoot, ID / Blackfoot HS           44 Peck, Remington         DL         6-4         271         Jr.         South Jordan, UT / Bingham HS           7 PoVey, Skye         DB         6-0         200         Sr.         Ogden, UT / Snow College           11 Preator, Jordan         DB         6-0         183         Fr.         Plain City, UT / Fremont HS           5 Pulsipher, Adam <td>72</td> <td>Mathews, Ryker</td> <td>OL</td> <td>6-6</td> <td>320</td> <td>Jr.</td> <td>American Fork, UT / American Fork HS</td>	72	Mathews, Ryker	OL	6-6	320	Jr.	American Fork, UT / American Fork HS
2         Moore, Hunter         OB         6-2         190         Fr.         San Marcos, CA / Mission Hills HS           66         Mulitalo, Manu         OL         6-2         373         So.         West Valley, UT / Granger HS           12         Nacua, Kai         DB         6-1         207         So.         Las Vegas, NV / Liberty HS           18         Nelson, Keanu         WR         5-11         184         Sr.         Tucson, AZ / Stanford           51         Niumatalolo, Val         LB         6-1         227         Fr.         Annapolis, MD / Broadneck HS           96         O'Mary, Kevin         DS         6-4         240         Sr.         San Diego, CA / Mira Mesa HS           36         Pearson, Colby         WR         6-0         191         So.         Blackfoot, ID / Blackfoot HS           4         Peck, Remington         DL         6-4         2271         Jr.         South Jordan, UT / Bingham HS           2         Pikula, Manoa         LB         6-0         200         Sr.         Ogden, UT / Snow College           11         Preator, Jordan         DB         6-0         183         Fr.         Plain City, UT / Fremont HS           45         Pulsipher, Adam<	34						
12 Nacua, Kai         DB         6-1         207         So.         Las Vegas, NV / Liberty HS           18 Nelson, Keanu         WR         5-11         184         Sr.         Tucson, AZ / Stanford           51 Niumatalolo, Va'a         LB         6-1         227         Fr.         Annapolis, MD / Broadneck HS           96 O'Mary, Kevin         DS         6-4         240         Sr.         San Diego, CA / Mira Mesa HS           30 Pearson, Colby         WR         6-0         191         So.         Blackfoot, Ib / Blackfoot HS           44 Peck, Remington         DL         6-4         271         Jr.         South Jordan, UT / Bingham HS           27 PoVey, Skye         DB         6-0         200         Sr.         Ogden, UT / Snow College           11 Preator, Jordan         DB         6-0         183         Fr.         Plain City, UT / Fremont HS           45 Pulsipher, Adam         LB         6-2         225         Fr.         Cologah, OK / Oologah-Talala HS           89 Richards, Steven         DL         6-3         230         Fr.         Sandy, UT / Alta HS           92 Rowley, Graham         DL         6-4         281         Jr.         Vaiaiua, HI / Waiaiua HS           85 Sampson, Bryan <t< td=""><td>2</td><td>Moore, Hunter</td><td>QB</td><td>6-2</td><td>190</td><td>Fr.</td><td>San Marcos, CA / Mission Hills HS</td></t<>	2	Moore, Hunter	QB	6-2	190	Fr.	San Marcos, CA / Mission Hills HS
18 Nelson, Keanu         WR         5-11         184         Sr.         Tucson, AZ / Stanford           51 Niumatalolo, Va'a         LB         6-1         227         Fr.         Annapolis, MD / Broadneck HS           96 O'Mary, Kevin         DS         6-4         240         Sr.         San Diego, CA / Mira Mesa HS           3 Pearson, Colby         WR         6-0         191         So.         Blackfoot, ID / Blackfoot HS           44 Peck, Remington         DL         6-4         271         Jr.         South Jordan, UT / Bingham HS           22 Pikula, Manoa         LB         6-1         235         Jr.         South Jordan, UT / Bingham HS           7 PoVey, Skye         DB         6-0         200         Sr.         Ogden, UT / Snow College           11 Preator, Jordan         DB         6-0         200         Sr.         Ogden, UT / Snow College           12 Povers, Skye         DB         6-0         200         Sr.         Ogden, UT / Snow College           13 Preator, Jordan         DB         6-0         200         Sr.         Ogden, UT / Snow College           14 Preator, Jordan         DB         6-0         205         Fr.         Telaic Li, UT / Fremont HS           45 Pulsipher, Adam <td< td=""><td></td><td></td><td></td><td></td><td></td><td></td><td>vvest Valley, UT / Granger HS Las Vegas, NV / Liberty HS</td></td<>							vvest Valley, UT / Granger HS Las Vegas, NV / Liberty HS
96         O'Many, Kevin         DS         6-4         240         Sr.         San Diego, CA / Mira Mesa HS           3         Pearson, Colby         WR         6-0         191         So.         Blackfoot, ID / Blackfoot HS           44         Peck, Remington         DL         6-4         271         Jr.         South Jordan, UT / Bingham HS           42         Pikula, Manoa         LB         6-1         235         Jr.         South Jordan, UT / Bingham HS           7         PoVey, Skye         DB         6-0         183         Fr.         South Jordan, UT / Fremont HS           45         Pulsipher, Adam         LB         6-2         225         Fr.         Temecula, CA / Temecula Valley HS           88         Rawlinson, Brian         DL         6-3         230         Fr.         Sandy, UT / Alta HS           92         Rowley, Graham         DL         6-3         230         Fr.         Sandy, UT / Alta HS           92         Rowley, Graham         DL         6-4         280         Jr.         Vailalua, HI / Walalua HS           85         Sampson, Bryan         TE         6-4         221         So.         Pleasant Grove, UT / Pleasant Grove HS           27         Samson, T	18	Nelson, Keanu	WR	5-11	184	Sr.	Tucson, AZ / Stanford
3 Pearson, Colby         WR         6-0         191         So.         Blackfoot, ID / Blackfoot HS           44 Peck, Remington         DL         6-4         271         Jr.         South Jordan, UT / Bingham HS           22 Pikula, Manoa         LB         6-1         235         Jr.         South Jordan, UT / Bingham HS           7 PoVey, Skye         DB         6-0         200         Sr.         Ogden, UT / Snow College           11 Preator, Jordan         DB         6-0         183         Fr.         Palian City, UT / Fremont HS           45 Pulsipher, Adam         LB         6-2         225         Fr.         Temecula, CA / Temecula Valley HS           88 Rawlinson, Brian         OL         6-6         285         Fr.         Cologah, OK / Oologah- Talala HS           92 Rowley, Graham         DL         6-3         230         Fr.         Sandy, UT / Alta HS           85 Sampson, Bryan         TE         6-4         221         So.         Pleasant Grove, UT / Pleasant Grove HS           85 Sampson, Trevor         K         5-11         183         Sr.         Fresno, CA / Fresno City JC           16 Shelton, Michael         DB         5-9         180         Fr.         Raleigh, NC / Wakefield HS           74						Fr. Sr	Annapolis, MD / Broadneck HS San Diego, CA / Mira Mesa HS
22   Hkula, Manoa	3	Pearson, Colby	WR	6-0	191	So.	Blackfoot, ID / Blackfoot HS
7 PoVey, Skye         DB         6-0         200         str.         Ogden, UT / Snow College           11 Preator, Jordan         DB         6-0         183         Fr.         Plain City, UT / Fremont HS           45 Pulsipher, Adam         LB         6-2         225         Fr.         Temecula, CA / Temecula Valley HS           68 Rawlinson, Brian         OL         6-6         285         Fr.         Ologah, OK / Oologah-Talala HS           89 Richards, Steven         DL         6-3         230         Fr.         Sandy, UT / Alta HS           92 Rowley, Graham         DL         6-4         280         Jr.         Waialua, HI / Waialua HS           85 Sampson, Bryan         TE         6-4         221         So.         Pleasant Grove, UT / Pleasant Grove HS           75 Samson, Trevor         K         5-11         183         Sr.         Fresno, CA / Terson City JC           16 Shelton, Michael         DB         5-9         180         Fr.         Raleigh, NC / Wakefield HS           7 Stout, Zac         LB         6-2         208         Sr.         Orem, UT / Snow College           47 Stout, Zac         LB         6-12         235         Sr.         Orem, UT / Snow College           48 Stringham, Brock							South Jordan, UT / Bingham HS
11 Preator, Jordan         DB         6-0         183         Fr.         Plain City, UT / Fremont HS           45 Pulsipher, Adam         LB         6-2         225         Fr.         Temecula, CA / Temecula Valley HS           68 Rawfinson, Brian         OL         6-6         285         Fr.         Cologah, OK / Oologah-Talala HS           89 Richards, Steven         DL         6-3         230         Fr.         Sandy, UT / Alta HS           92 Rowley, Graham         DL         6-4         280         Jr.         Waialua, HI / Waialua HS           85 Sampson, Bryan         TE         6-4         221         So.         Pleasart Grove, UT / Pleasant Grove HS           75 Samson, Trevor         K         5-11         183         Sr.         Fresno, CA / Fresno City JC           76 Stewart, Christian         DB         5-9         180         Fr.         Raleigh, NC / Wakeffield HS           77 Stewart, Christian         DB         6-9         280         Sr.         Orem, UT / Snow College           74 Stort, Zac         LB         6-1         235         Sr.         Moorpark, Ca / Oaks Christian HS           74 Stort, Jac         TE         6-8         250         Fr.         Springville, UT / Springville HS <td< td=""><td>7</td><td>PoVey, Skye</td><td>DB</td><td>6-0</td><td>200</td><td>Sr.</td><td>Ogden, UT / Snow College</td></td<>	7	PoVey, Skye	DB	6-0	200	Sr.	Ogden, UT / Snow College
68 Rawlinson, Brian         OL         6-6         285         Fr.         Oologah, OK / Oologah-Talala HS           99 Richards, Steven         DL         6-3         230         Fr.         Sandy, UT / Alta HS           92 Rowley, Graham         DL         6-4         280         Jr.         Walalua, HI / Walalua HS           85 Sampson, Bryan         TE         6-4         221         So.         Pleasant Grove, UT / Pleasant Grove HS           7 Samson, Trevor         K         6-11         183         Sr.         Fresno, CA / Fresno, CY / Presno City JC           16 Shelton, Michael         DB         5-9         180         Fr.         Raleigh, NC / Wakefield HS           7 Stewart, Christian         QB         6-2         208         Sr.         Orerm, UT / Snow College           44 Stort, Zac         LB         6-1         235         Sr.         Moorpark, CA / Oaks Christian HS           50 Sumsion, Matt         TE         6-8         250         Fr.         Springville, UT / Springville HS           51 Takitaki, Sione         LB         6-2         240         Fr.         Fontana, CA / Heritage HS           31 Tautu, Sae         LB         6-3         235         So.         Alpine, UT / Lone Peak HS           31		Preator, Jordan					
89 Richards, Steven         DL         6-3         230         Fr.         Sandy, UT / Alta HS           92 Rowley, Graham         DL         6-4         280         Jr.         Walalua, HJ / Waialua HS           85 Sampson, Bryan         TE         6-4         221         So.         Pleasant Grove, UT / Pleasant Grove HS           27 Samson, Trevor         K         5-11         183         Sr.         Fresno, CA / Fresno City JC           16 Shelton, Michael         DB         5-9         180         Fr.         Raleigh, NC / Wakefield HS           7 Stewart, Christian         QB         6-2         208         Sr.         Orem, UT / Snow College           47 Stout, Zac         LB         6-1         235         Sr.         Moorpark, CA / Oaks Christian HS           80 Sumsion, Matt         TE         6-8         310         Sr.         Highlands Ranch, CO / Mountain Vista HS           80 Sumsion, Matt         TE         6-8         250         Fr.         Springville, UT / Springville HS           51 Takitaki, Sione         LB         6-2         240         Fr.         Fontana, CA / Heritage HS           31 Tautu, Sae         LB         6-3         235         So.         Alpine, UT / Lone Peak HS           31 Tautu,	68	Rawlinson, Brian		6-6	285	Fr.	Oologah, OK / Oologah-Talala HS
85         Sampson, Bryan         TE         6-4         221         So.         Pleasant Grove, UT / Pleasant Grove HS           27         Samson, Trevor         K         6-11         183         Sr.         Frenon, CA / Fresno, CIV / Fresno, CIV / Co.           16         Shelton, Michael         DB         5-9         180         Fr.         Raleigh, NC / Wakeffeld HS           7         Stewart, Christian         QB         6-2         208         Sr.         Orem, UT / Snow College           47         Stout, Zac         LB         6-1         235         Sr.         Moorpark, Ca / O / Oaks Christian HS           44         Stringham, Brock         OL         6-6         310         Str.         Highlands Ranch, CO / Mountain Vista HS           80         Sumsion, Matt         TE         6-8         250         Fr.         Springville, UT / Springville HS           51         Takitaki, Sione         LB         6-2         240         Fr.         Fontana, CA / Heritage HS           51         Tautu, Sae         LB         6-3         235         So.         Alpine, UT / Lone Peak HS           31         Tautu, Sae         LB         6-3         235         So.         Alpine, UT / Lone Peak HS		Richards, Steven					Sandy, UT / Alta HS
27         Samson, Trevor         K         5-11         183         Sr.         Fresno, CA / Fresno City JC           16         Shelton, Michael         DB         5-9         180         Fr.         Raleigh, NC / Wakefield HS           7         Stewart, Christian         QB         6-2         208         Sr.         Orem, UT / Snow College           47         Stout, Zac         LB         6-1         235         Sr.         Moorpark, CA / Oask Christian HS           74         Stringham, Brock         OL         6-6         310         Sr.         Highlands Ranch, CO / Mountain Vista HS           80         Sumsion, Matt         TE         6-8         250         Fr.         Springyille, UT / Springyille HS           52         Taele, Logan         DL         6-2         280         Jr.         Columbus, OH / Dixe HS           53         Takitaki, Sione         LB         6-2         240         Fr.         Fontana, CA / Heritage HS           31         Tautu, Sae         LB         6-3         235         So.         Journey, Torden, UT / Bingham HS           31         Tautu, Sae         LB         6-3         235         So.         Jophek, LS/ Washburn Burs           31         Tautu,	85	Sampson Bryan				So.	Pleasant Grove, UT / Pleasant Grove HS
17   Stewart, College	27	Samson, Trevor	K	5-11	183	Sr.	Fresno, CA / Fresno City JC
47         Stout, Zac         LB         6-1         235         Str.         Moorpark, CA / Oaks Christian HS           74         Stringham, Brock         OL         6-6         310         Sr.         Highlands Ranch, CO / Mountain Vista HS           80         Sumsion, Matt         TE         6-8         250         Fr.         Springville, UT / Springville HS           62         Taele, Logan         DL         6-2         280         Jr.         Columbus, OH / Dixie HS           53         Takitaki, Sione         LB         6-2         240         Fr.         South Jordan, UT / Bingham HS           31         Tautu, Sae         LB         6-3         235         So.         Alpine, UT / Lone Peak HS           31         Taramell, Trent         DB         6-11         315         Jr.         Oakland, CA / Cot of San Francisco           91         Tuiloma, Travis         DL         6-2         285         So.         Topeka, KS / Washburn Bural HS           30         Wadsworth, Mike         DB         6-1         210         Jr.         Orem, UT / Hawai'           32         Welsh, Peter         LB         6-3         220         Fr.         Bakersfield, CA / Bakersfield HS           57	7	Stewart, Christian					Orem, UT / Snow College
80         Sumšion, Matt         TE         6-8         250         Fr.         Springville, UT / Springville HS           62         Taele, Logan         DL         6-2         280         Jr.         Columbus, OH / Dixie HS           53         Takitaki, Sione         LB         6-2         240         Fr.         Fontana, CA / Heritage HS           94         Tausinga, Kesni         DL         6-1         308         Fr.         South Jordan, UT / Bingham HS           31         Tautut, Sae         LB         6-3         235         So.         Alpine, UT / Lone Peak HS           31         Trammell, Trent         DB         5-11         185         Jr.         Oakland, CA / CC of San Francisco           91         Tulloma, Travis         DL         6-2         285         So.         Topeka, KS / Washburn Rural HS           30         Wadsworth, Mike         DB         6-1         210         Jr.         Oren, UT / Hawai'i           34         Warner, Fred         LB         6-3         3220         Fr.         San Marcos, CA / Mission Hills HS           32         Welsh, Peter         RB         5-11         215         Fr.         Sakersfield, CA / Diablo Valley CC           36         Wih	47	Stout, Zac	LB	6-1	235	Sr.	Moorpark, CA / Oaks Christian HS
62         Taele, Logan         DL         6-2         280         Jr.         Columbus, OH / Dixie HS           53         Takitaki, Sione         LB         6-2         240         Fr.         Fontana, CA / Heritage HS           94         Tausinga, Kesni         DL         6-1         308         Fr.         South Jordan, UT / Bingham HS           31         Tautu, Sae         LB         6-3         235         So.         Alpine, UT / Lone Peak HS           31         Trammell, Trent         DB         6-11         185         Jr.         Oakland, CA / Co of San Francisco           91         Tulioma, Travis         DL         6-2         285         So.         Topeka, KS / Washburn Rural HS           30         Wadsworth, Mike         DB         6-1         210         Jr.         Orem, UT / Hawai'           34         Warner, Fred         LB         6-3         220         Fr.         San Marcos, CA / Mission Hills HS           32         Welsh, Peter         RB         5-11         215         Fr.         Bakersfield, CA / Bakersfield HS           57         Wesley, De Ondre         OL         6-7         330         Sr.         Pleasant Hill, CA / Diablo Valley CC           75         W							
94         Tausinga, Kesni         DL         6-1         308         Fr.         South Jordan, UT / Bingham HS           31         Tautu, Sae         LB         6-3         235         So.         Alpine, UT / Lone Peak HS           13         Trammell, Trent         DB         5-11         185         Jr.         Oakland, CA / CC of San Francisco           91         Tulloma, Travis         DL         6-2         285         So.         Topeka, KS / Washburn Rural HS           30         Wadsworth, Mike         DB         6-1         210         Jr.         Oren, UT / Hawai'i           34         Warner, Fred         LB         6-3         220         Fr.         San Marcos, CA / Mission Hills HS           32         Welsh, Peter         RB         5-11         215         Fr.         Sakersfield, CA / Bakersfield HS           57         Wesley, De'Ondre         OL         6-7         303         Sr.         Pleasant Hill, CA / Diablo Valley CC           36         Wilcox, Brad         OL         6-7         305         So.         Edmond, OK / North HS           21         Williams, Jamaal         RB         6-0         206         Jr.         Fontana, CA / Summit HS           77         Yec	62	Taele, Logan	DL	6-2	280	Jr.	Columbus, OH / Dixie HS
31 Tautu, Sae         LB         6-3         235         So.         Alpine, UT / Lone Peak HS           31 Trammell, Trent         DB         6-11         185         Jr.         Oeldand, CA / Co of San Francisco           91 Tulioma, Travis         DL         6-2         285         So.         Topeka, KS / Washburn Rural HS           30 Wadsworth, Mike         DB         6-1         210         Jr.         Orem, UT / Hawai'i           34 Warner, Fred         LB         6-3         220         Fr.         San Marcos, CA / Mission Hills HS           32 Welsh, Peter         RB         5-11         215         Fr.         Bakersfield, CA / Bakersfield HS           57 Wesley, De Ondre         OL         6-7         330         Sr.         Pleasant Hill, CA / Diablo Valley CC           36 Wilcox, Brad         OL         6-7         305         So.         Edmond, OK / North HS           21 Williams, Jamaal         RB         6-0         206         Jr.         Fontana, CA / Summit HS           77 Yeck, Michael         OL         6-8         305         Sr.         Keller, TX / Keller HS		Takitaki, Sione					South Jordan LIT / Ringham HS
1   1   1   1   1   1   1   1   1   1		Tautu, Sae		6-3		So.	Alpine, UT / Lone Peak HS
1   1   1   1   1   1   1   1   1   1	13	Trammell, Trent	DB	5-11	185	Jr.	Oakland, CA / CC of San Francisco
34         Warner, Fred         LB         6-3         220         Fr.         San Marcos, CA / Mission Hills HS           32         Welsh, Peter         RB         5-11         215         Fr.         Bakersfield, CA / Bakersfield HS           57         Wesley, De'Ondre         OL         6-7         330         Sr.         Pleasant Hill, CA / Diablo Valley CC           36         Whippy, Joshua         RB         6-1         220         So.         Suva, Fiji / Church College of NZ           75         Wilcox, Brad         OL         6-7         305         So.         Edmond, OK / North HS           21         Williams, Jamaal         RB         6-0         206         Jr.         Fontana, CA / Summit HS           77         Yeck, Michael         OL         6-8         305         Sr.         Keller, TX / Keller HS		Tuiloma, Travis		6-1			ropeka, KS / Washburn Rurai HS
57         Wesley, De'Ondre         OL         6-7         330         Sr.         Pleasant Hill, CA / Diablo Valley CC           36         Whippy, Joshua         RB         6-1         220         So.         Suva, Fiji / Church College of NZ           75         Wilcox, Brad         OL         6-7         305         So.         Edmond, OK / North HS           21         Williams, Jamaal         RB         6-0         206         Jr.         Fontana, CA / Summit HS           77         Yeck, Michael         OL         6-8         305         Sr.         Keller, TX / Keller HS	34	Warner, Fred	LB	6-3	220	Fr.	San Marcos, CA / Mission Hills HS
36         Whippy, Joshua         RB         6-1         220         So.         Suva, Fiji / Church College of NZ           75         Wilcox, Brad         OL         6-7         305         So.         Edmond, OK / North HS           21         Williams, Jamaal         RB         6-0         206         Jr.         Fontana, CA / Summit HS           77         Yeck, Michael         OL         6-8         305         Sr.         Keller, TX / Keller HS							
21         Williams, Jamaal         RB         6-0         206         Jr.         Fontana, CA / Summit HS           77         Yeck, Michael         OL         6-8         305         Sr.         Keller, TX / Keller HS	36	Whippy, Joshua	RB	6-1	220	So.	Suva, Fiji / Church College of NZ
77 Yeck, Michael OL 6-8 305 Sr. Keller, TX / Keller HS		Wilcox, Brad Williams Jamaal					Fontana CA / Summit HS
82 Ziolkowski, Jake WR 6-0 195 So. Island Lake, IL / Wauconda HS	77	Yeck, Michael	OL	6-8	305	Sr.	Keller, TX / Keller HS
	82	Ziolkowski, Jake	WR	6-0	195	So.	Island Lake, IL / Wauconda HS

PRUNUNCIA	ATION GOIDE
Michael Alisa	ah-LEES-ah
Phillip Amone	Ah-MOH-nay
	AH-poȟ
Scott Arellano	Ar-LAHN-oh
	Deh-VAHN
	Ehl-BACK-ree
	Ah-LAH-nee FOO-ah
	FOO-see
	TAY-suhm
	HEE-nay
Toloa'i Ho Ching.	
Terenn Houk	TAIR-ehn Howk
Margues Johnson	MAR-cuhs
	Soh-loh-MOH-nay KAW-foo
	alaniKah-mah-LAH-nee
ramaan raanon	Kah-LOO-hee-oh-kah-LAH-nee
Tuni Kanuch	TOO-nee Kah-NOOCH
Bronson Kaufusi	BRAWN-suhn Kaw-FOO-see
Teu Kautai	TAY-oo KOW-tigh
Teian Koroma	TAY-oo KOW-tigh Tee-JAHN Koh-ROH-mah
Harvey Langi	I ONG-ee
Ului Lanuaho	LONG-ee Oo-LOO-ee Lah-poo-AH-hoh
Paul Lasike	Law-SEE-kay
Tomasi Laulile	Toh-MAH-see Lauw-LEE-lay
Jherremva Leuta-[	Douyere Jeremiah Lay-oo-tah
	Mah-HEE-nah
Kai Nacua	Kigh Nah-KOO-ah
Keanu Nelson	Kee-AH-noo
Va'a Niumatalolo.	. Vah-ah Nee-oo-MAH-TAH-loh-loh
Manoa Pikula	Mah-NOH-ah Pee-KOO-lah
Skye PoVey	
Jordan Preator	PRAY-ter
Graham Rowley .	ROH-lee
Logan Taele	
Sione Takitaki	See-OH-nay TAH-kee-TAH-kee
Kesni Tausinga	KEHZ-nee Tauw-SING-ah
	Sigh Tauw-TOO
	Too-ee-LOH-mah
Jake Ziolkowski .	Zihl-KAUW-skee
Coaches	
Robert Anae	Ah-NIGH
	Ah-too-igh-ah
Garett Tujague	



2014 BYU FOOTBALL	2014 GAME-BY-GAME STARTERS/SUPERLATIVES/SCORING DRIVES-6

2014	UFFE	NPIVE	STARTE	K5							
GAME	QB	RB	WR/RB	WR	WR	WR/TE	LT	LG	С	RG	RT
UConn	Hill	Lasike	M. Juergens	M. Mathews	Leslie	Mahina	Lapuaho	K. Johnson	Koroma	Stringham	Wesley
Texas	Hill	Lasike	Williams	M. Mathews	Leslie	Mahina	Lapuaho	K. Johnson	Koroma	Stringham	Wesley
Houston	Hill	Williams	M. Juergens	M. Mathews	Leslie	Mahina	Lapuaho	K. Johnson	Koroma	Stringham	Wesley
Virginia	Hill	Lasike	M. Juergens	M. Mathews	Leslie	Houk	Lapuaho	K. Johnson	Koroma	Stringham	Wesley
Utah St	Hill	Williams	M. Juergens	M. Mathews	Leslie	Houk	Lapuaho	K. Johnson	Koroma	Kearsley	Wesley
UCF	Stewart	Williams	Lasike	M. Mathews	Leslie	Pearson	Lapuaho	K. Johnson	Koroma	Kanuch	Wesley
necei	MCTV/E	: СТХС	TEDE								

	Ш,	Ŀŀ	FI	151	V.	E	51	Α	к	Τ,	E	4:	j
--	----	----	----	-----	----	---	----	---	---	----	---	----	---

GAME	LE	NI	KE	SLB	MLB	BLB	MLR	FC	BC	FS	KAI
UConn	Rowley	Tuiloma	Peck	Fua	Stout	Leuta-Douyere	Kaufusi	Davis	Preator	Bills	PoVey
Texas	Rowley	M. Johnson	Peck	Fua	Stout	Leuta-Douyere	Kaufusi	Davis	Daniel	Bills	Leavitt
Houston	Rowley	Tuiloma	Peck	Fua	Stout	Pikula	Alisa	Davis	Daniel	Bills	Leavitt
Virginia	Rowley	Tuiloma	Peck	Fua	Stout	Leuta-Douyere	Alisa	J. Johnson	Daniel	Bills	Leavitt
Utah St	Rowley	Tuiloma	Peck	Fua	Leuta-Douyere	Pikula	Kaufusi	J. Johnson	Daniel	Bills	Leavitt
UCF	Rowley	Tuiloma	Peck	Warne	rStout	Pikula	Kaufusi	J. Johnson	Davis	Bills	PoVey

## 2014 BYU SCORING DRIVES

•	OPP.	SCORING PLAY	PLAYS-YDS-TOP
1st	UConn	Taysom Hill 7 yd run (Trevor Samson kick)	15-75-5:04
1st	UConn	Mitch Mathews 26 yd pass from Taysom Hill (Trevor Samson kick)	1-26-0:06
2nd	UConn	Adam Hine 7 yd pass from Taysom Hill (Trevor Samson kick)	5-46-1:21
2nd	UConn	Terenn Houk 35 yd pass from Taysom Hill (Trevor Samson kick)	5-69-1:30
4th	UConn	Taysom Hill 26 yd run (Trevor Samson kick)	6-90-1:35
1st	Texas	Trevor Samson 21 yd field goal	8-71-2:54
2nd	Texas	Trevor Samson 23 yd field goal	6-12-2:16
3rd	Texas	Taysom Hill 30 yd run (Trevor Samson kick)	9-75-2:54
3rd	Texas	Adam Hine 16 yd run (Trevor Samson kick)	5-55-1:09
3rd	Texas	Taysom Hill 2 yd run (Trevor Samson kick)	7-29-2:31
3rd	Texas	Taysom Hill 1 yd run (Trevor Samson kick)	4-24-1:08
4th	Texas	Adam Hine 8 yd run (Trevor Samson kick)	9-45-3:35
1st	Houston	Zac Stout safety	
1st	Houston	Jamaal Williams 11 yd run (Trevor Samson kick)	5-64-1:17
1st	Houston	Taysom Hill 5 yd run (Trevor Samson kick)	8-70-2:43
2nd	Houston	Mitch Mathews 6 yd pass from Taysom Hill (Trevor Samson kick)	16-87-5:14
3rd	Houston	Trevor Samson 26 yd field goal	17-82-5:37
4th	Houston	Jamaal Williams 2 yd run (Trevor Samson kick)	8-56-2:50
1st	Virginia	Trevor Samson 28 yd field goal	10-66-3:00
2nd	Virginia	Jordan Leslie 8 yd pass from Taysom Hill (Trevor Samson kick)	5-75-1:07
2nd	Virginia	Trevor Samson 37 yd field goal	4-4-1:00
3rd	Virginia	Taysom Hill 15 yd run (Trevor Samson kick)	6-49-1:43
3rd	Virginia	Jamaal Williams 2 yd run (Trevor Samson kick)	10-73-2:05
4th	Virginia	Mitch Juergens 50 yd pass from Taysom Hill (Trevor Samson kick)	6-66-1:49
4th	Virginia	Adam Hine 99 yd kickoff return (Trevor Samson kick)	
1st	Utah St	Taysom Hill 11 yd run (Trevor Samson kick)	5-75-1:16
2nd	Utah St	Mitch Mathews 25 yd pass from Taysom Hill (Trevor Samson kick)	9-75-2:44
3rd	Utah St	Trevor Samson 41 yd field goal	6-15-1:39
4th	Utah St	Trevor Samson 24 yd field goal	8-52-1:33
2nd	UCF	Trevor Samson 32 yd field goal	10-41-3:23
3rd	UCF	Colby Pearson 4 yd pass from Christian Stewart (Trevor Samson kick)	10-64-3:04
3rd	UCF	Devin Mahina 15 yd pass from Christian Stewart (Trevor Samson kick)	2-25-0:25
3rd	UCF	Devin Mahina 14 yd pass from Christian Stewart (Trevor Samson kick)	1-14-0:07

FIRST S	TART A	S BYU QB	IN ME	NDENH.	ALL EF	RΑ												
	PASSING														RUSHING			
	OPP	DATE	RESULT	EFFIC	COMP	ATT	YDS	Y/A	PCT	LNG	INT	TD	ATT	YDS	Y/A	LNG	TD	
C. Stewart	@UCF	10/9/2014	L	115.55	22	37	153	4.1	59.5	19	1	3	13	52	4	20	0	
T. Hill	HAW	9/28/2012	W	123.85	12	21	112	5.3	57.1	24	1	2	15	143	9.5	68	1	
J. Lark	@NMSU	11/24/2012	W	172.11	34	50	384	7.7	68	64	0	6	5	1	0.2	8	0	
R. Nelson	Wash	9/4/2010	W	168.26	11	17	131	7.7	64.7	48	0	2	8	45	5.6	12	0	
J. Heaps	Nev	9/25/2010	L	96.08	24	45	229	5.1	53.3	25	0	0	3	-2	-0.7	6	0	
M. Hall	AZ	9/1/2007	W	145.62	26	39	288	7.4	66.7	48	0	2	4	4	1	6	0	
Ja. Beck	USU	9/23/2006	W	167.57	20	28	305	10.9	71.4	35	1	1	4	4	1	11	0	

2014 BYU SUPERLATIV	/ES
Overall record	5-1
Home record	2-1
Current streak	L1
Road record	2-1
Current streak	L1
Neutral record	0-0
Current streak	N/A
Day games	1-0
Current streak	1-0 3-2
Night games Current streak	5-2 L2
Thursday games	1-1
Current streak	L1
Friday games	1-1
Current streak	L1
BYU wins toss	3-1
BYU loses toss	1-1
BYU scores first	3-1
Opp. scores first	1-1
BYU leads after 1Q	3-0
BYU trails after 1Q	1-1
Tied after 1Q	0-1
BYU leads at half	3-0
BYU trails at half	1-2
Tied at the half	0-0
BYU leads after 3Q	4-1
BYU trails after 3Q	0-1
Tied after 3Q	0-0
BYU has more yards	3-0
Opp. has more yards BYU has more turnovers	1-2 1-1
Opp. has more turnovers	2-1
Turnovers are equal	1-0
BYU scores 24 or more	4-1
Opp. Scores 24 or more	2-2
BYU scores less than 24	0-1
Record in August	1-0
Streak	W1
Record in September	3-0
Streak	W3
Record in October	0-2
Streak	L2
Vs. top-25 teams	1-0
Streak	W1
Vs. non-ranked teams	3-2
Streak	L2
On ESPN On ESPN2	3-2 0-0
On ESPNU	0-0
On ESPN3	0-0
On ESPNWS	0-0
On ABC	0-0
On NBC	0-0
On Fox Sports	1-0
On CBS Sports	0-0
On BYUtv	0-0

**OFFENSIVE NOTES-7** 2014 BYU FOOTBALL

#### **BYU OFFENSE BY THE NUMBERS**

The Cougars ground game included three players with at least 50 yards rushing-a first for the 2014 season (Algernon Brown-80 yards, Christian Stewart-52 yards, Paul Lasike-51 vards).

For the first game since the season-opener against UConn, BYU had five receivers with at least three receptions.

BYU was able to convert UCF turnovers into scores with 14 points off turnovers. Both touchdowns were passes from Stewart to Mahina and both occurred 25 seconds apart in the third quarter.

Senior receiver Jordan Leslie has caught a pass in 34 consecutive games-tied for the fifth best active streak in the country.

RECEIVING STATS

YDS

REC

BYU is scoring on 82.8 percent (24 of 29) of its blue-zone trips this year with 17 bluezone touchdowns. Comparatively, the offense scored on 78.9 percent last year with eight touchdowns.

#### **#21 | JAMAAL WILLIAMS** | RB | 6-0 | 206 | JR. | FONTANA, CA | SUMMIT HS

2014 RUSHING STATS

ATT

YDS

399

GP

· Had 102 rush yds on 16 carries in last game

Y/A

5.2

- Phil Steele Preseason All-Independent First Team
- Named to watch lists for the Maxwell, Doak Walker and CFPA Running Back Awards
- 2013 Phil Steele, FBS and College Sports Madness All-Independent First Team

CAREER HIGHS	
Dunhing Attompto	-

33. @LIVa (2013) Rushing Yards Long Rush 219 , @Nevada (2013) 70, Idaho State (2013) Rushing TD Receptions 3, twice 7, @Notre Dame (2012) 76. Oregon St. (2012) Receiving Yards Receiving TD Long Reception 1, @Georgia Tech (2012) 39, @Georgia Tech (2012)

All-purpose Yards 226, @Nevada (2013) Y/R LNG TD

12

0

#### #7 | CHRISTIAN STEWART | QB | 6-2 | 208 | SR. | OREM, UT | SNOW COLLEGE



 Played more than half the game vs Utah State after starter Taysom Hill went down with an injury

LNG

31

- · Majoring in accounting with a minor in Japanese
- Was No. 2 in the NJCAA in TDs (37) and No. 6 in pass yards (2,881) at Snow College in 2012
- Rushed for three first downs in first BYU start, including 20-yard run on 3rd-and-18 2014 PASSING STATS

#### **CAREER HIGHS**

7.3

172, USU (2014) 37, UCF (2014) 22, UCF (2014) 3, UCF (2014) Passing Yards Att Comp Passing TD Rush Att 13 LICE (2014) Rush YDS 52, UCF (2014) Rushing TD

RUSHING STATS

GP	EFFIC	COMP	ATT	YDS	Y/A	PCT	LNG	INT	TD	ATT	YDS	Y/A	LNG	TD
4	92.73	32	66	325	4.9	48.5	41	4	3	20	63	3.2	20	0

TD

#### #10 | MITCH MATHEWS | WR | 6-6 | 215 | JR. | BEAVERTON, OR | SOUTHRIDGE HS



- · Has caught TDs vs UConn, Houston and Utah State
- Led the team with 8 catches for 117 yards vs Utah State • Totaled 23 catches, 397 yards and four touchdowns in nine
- · Suffered a shoulder injury at Wisconsin last season that required
- season-ending shoulder surgery

#### **CAREER HIGHS**

Receptions 8, USU (2014) Receiving Yards 117, USU (2014) 3, @USU (2013) Receiving TD 43. @USU (2013) Long Reception All-Purpose Yards 117, USU (2014)

## 2014 RECEIVING STATS

GP	REC	YDS	Y/R	LNG	TD
6	27	275	10.2	28	3

#### **#9 | JORDAN LESLIE** | WR | 6-3 | 215 | SR. | HOUSTON, TX | UTEP

games and three starts in 2013



- Transferred to BYU with one year of eligibility left
- Notched a team-high 135 receiving yards vs Utah State
- Graduated from UTEP with an electrical engineering degree
- Led UTEP with 44 receptions for 612 yards and 7 TDs last season

#### CAREER (@BYU) HIGHS

Receptions Receiving Yards 7. @Texas 135, USU (2014) Receiving TD Long Reception 1 IIVa 53, USU (2014) 135, USU (2014) All-Purpose Yards

46, UCF (2014)

38. SDSU (2012)

CAREER HIGHS

Receptions Receiving Yards

Receiving TD

Long Reception

#### 2014 RECEIVING STATS

GP	ATT	YDS	Y/R	LNG	TD		
6	27	383	14.2	53	1		

#### #84 | DEVIN MAHINA | TE | 6-6 | 251 | SR. | ONTARIO, CA | UPLAND HS



- Phil Steele Preseason All-Independent Second Team
- Named to the John Mackey Award Preseason Watch List • First two TDs this season came just 25 seconds apart
- TD receptions against UCF were most by a BYU receiver since
- Cody Hoffman's at Wisconsin in 2013
- Received CFPA Tight End of the Week (10/13)

#### 2014 RECEIVING STATS

14 NEOEWING OTATO											
GP	ATT	YDS	Y/R	LNG	TD						
6	8	80	10.0	16	2						

## BYU OFFENSE IN THE NCAA (as of 10/5)

TEAM
Total Offense
Passing Offense
Rushing Offense
Scoring Offense
First Downs
3rd Down Conversions 41.1% (67)
4th Down Conversions
Blue Zone Conversions 82.6% (T-63)
Time of Possession
Sacks Allowed/game 2.83 (T-107)
Tackles for Loss Allowed/game 5.33 (T-49)

#### INDIVIDUAL

Receiving Touchdowns. . Mitch Mathews, 3 (T-93) Receiving Yards . . . . . . . Jordan Leslie, 383 (T-83) Receiving Yards/Game. Jordan Leslie, 63.8 (T-86) Rush Yards/Carry . . . . Jamaal Williams, 5.18 (67) Rushing Yards . . . . . Jamaal Williams, 399 (83) Rushing Yards/Game . Jamaal Williams, 79.8 (54)

#### **MAGIC NUMBERS** RECORD UNDER MENDENHALL

Scores 24 points or more
Scores less than 24 points 9-27
Scores more than 30
Scores more than 40
Scores more than 50

#### OTHER OFFENSIVE PLAYERS TO WATCH

#### #33 Paul Lasike, RB, Sr.

A former walk-on, Lasike was voted a team captain by his teammates and coaches this season. He is also an All-American rugby player at BYU. #28 Adam Hine, RB/KR, Jr.

At 6-foot-1 and 208 pounds, the junior back and kick returner uses his explosive speed to blow past opposing players. He returned a kickoff 99 yards for a touchdown against Virginia.

#### #19 Devon Blackmon, WR. Jr.

The transfer from Riverside Community College, Devon Blackmon, owns the longest play from scrimmage with a 56-yard reception against Virginia. He returns punts as well as lines up as a receiver on offense.

#### #57 De'Ondre Wesley, OL, Sr.

Wesley came to BYU in 2013 as a transfer from Diablo Valley College. He has started every game this season.

#### #24 Algernon Brown, RB, So.

"Algie" Brown, a sophomore, rushed for 234 yards and two touchdowns last season. In his second game back from injury, he led the team in rushing with 80 yards an recovered a fumble on punt coverage against UCF.

#### #56 Tejan Koroma, OL, Fr.

A true freshman and 5-A all-state player from Allen, Texas, Koroma earned a starting spot at center during fall camp.

#### #87 Mitchell Juergens, WR, So.

With the graduation of JD Falslev, sophomore Mitchell Juergens has stepped in to fill the vacancy. He has eight receptions for 124 yards and one touchdown.

2014 BYU FOOTBALL **OFFENSIVE NOTES-8** 

CHART TOPPERS	
Rushing Yards (Career)         1. Harvey Unga.       3,45         6. Luke Staley.       2,45         7. Jamaal Williams       2,40         8. Peter Van Valkenberg       2,35         9. John Ogden       2,37         10. Taysom Hill       2,12	93 97 92 76
Rushing Touchdowns (Career)         1. Luke Staley.       4         6. Waymon Hamilton       2         8. Ronney Jenkins       2         8. Pete Van Valkenburg       2         9. Brian McKenzie       2         10. Jamaal Williams       2         10. Taysom Hill       2	29 24 24 23 22
QB Passing Yards (Career)         1. Ty Detmer.       15,03         14. Sean Covey       4,44         15. Brandon Doman       4,35         16. Taysom Hill       4,35         QB Rushing Yards (Career)         1. Taysom Hill       2,14	17 54 38
2. Eldon Fortie	24 25

#### THE BYU OFFENSE

- BYU is successful when it strikes first. Against USU, the Cougars snapped a nine-game winning streak when they are the first team to score. In 2013, they finished 6-1 when scoring before their opponent. In the Bronco Mendenhall era, BYU is 64-9.
- · Go fast, go hard has been the mantra of offensive coordinator Robert Anae. In 2014 the team is averaging one play every 21 seconds. Last year with a new offense, the Cougars averaged 89.9 plays per game, the second most of any team in the country only behind Texas Tech. Comparatively, BYU ran 79.2 plays per game in 2012.
- BYU has not been shut out for 130 consecutive games. The last time the Cougars failed to score was in 2003 in a 3-0 loss to Utah. That loss was the only time BYU has not produced points since 1975. BYU has scored in the last 487 of 488 games since 1975.
- Running back Jamaal Williams is moving up the rushing leader boards at BYU. The junior rushed for 99 yards on 17 attempts in the loss to Utah State. In that game he passed John Ogden for No. 8 at BYU in career rushing yards (2,403). He also earned the No. 7 spot in school history for career carries (460), passing Peter Van Valkenberg. He is also 10th in BYU career rushing touchdowns.

64, Idaho State '13

3, @UCCF/same

53, UVa/same

50, UVa/same

24, @UConn/

3, @Texas/same

26, @Texas/same

1, UVa/same


0/same

same

• Three Cougars each rushed for 50 yards or more. This is a first for the 2014 season (Algernon Brown-80 yards, Christian Stewart-52 yards, Paul Lasike-51 yards).

#### OFFENSIVE PLAYERS SEASON/CAREER HIGHS IN A GAME

#3 COLBY PEARSON WR



" 6	COLDI I LANGON WIT				O+, Idano Otato 10
Rec.	3, twice/same			Rec.	3, @UConn/same
Rec. Yds	47, @UConn/same	#19 DEV	ON BLACKMON WR/PR		25, @UConn/same
Rec. TD	1, @UCF/same	Rec.	2, UVa/same		1, @UConn/same
Long Rec.	30, @UConn/same	Rec. Yds	55, UVa/same		9, @UConn/same
		Rec. TD	0/same		2, UVas/3, @UVa '13
#7 CH	IRISTIAN STEWART QB	Long Rec.	56, UVa/same		132, UVa/same
Comp.	22, @UCF/same	P Ret.	3, USU/same	K Ret. TD	1, UVa/same
Attempts	37, @UCF/same	P Ret. Yds		Long K Ret.	99, UVa/same
Pass Yds	172, USU/same	P Ret. TD	0/same		
Pass TD	3, @UCF/same	Long P Re	t. 25, UVa/same		#33 PAUL LASIKE RB
Long Pass	71, USU/same			Rushes	12, @UCF/15, TEX '13
Rushes	13, @UCF/same		IAMAAL WILLIAMS RB	Rush Yds	51, @UCF/101, @ND '13
Rush Yds	52, @UCF/same	Rushes	28, HOU/33, @UVa '13	Rush TD	0/2, Hawai'i '12
Rush TD	0	Rush Yds	139, HOU/	Long Rush	14, HOU/46, @ND '13
Long Rush	1 20, @UCF/same		219, @Nevada '13	Rec.	4, @UConn/same
		Rush TD	, ,	Rec. Yards	23, @UConn/25, Hawai'i
#9 JORE	AN LESLIE WR(@UTEP	Long Rush	,		'12
	11-13)		State '13	Rec. TD	0/same
Rec.		Rec.	1, twice/7, @Notre	Long Rec.	19, @UCF/25, Hawai'i
	'12		Dame '12		'12
Rec. Yds		Rec. Yards	12, @Texas/76, Oregon		
	'12		St. '12		84 DEVIN MAHINA TE
Rec. TD	1, UVa/two times	Rec. TD	0/1, @GT '12	11001	4, @UCF/4, twice
Long Rec.	53, USU/75, @CSU '13	Long Rec.		Rec. Yds	46, @UCF/same
			'12	Rec. TD	2, @UCF/same
#10	MITCH MATHEWS WR			Long Rec.	16, HOU/38, San Diego
Rec.	8, USU/same		LGERNON BROWN RB		St.'12
Rec. Yds	117, USU/same	Rushes	16, @UCF/twice		
Rec. TD	1, three times/3, @USU	Rush Yds	80, @UCF/same	#87 MITC	HELL JUERGENS WR/PR

0/1, twice Rec.

State '13 Rec. TD

0/same P Ret. Yds

Long P Ret.

4, twice/same Long Rec.

15, @Texas/23, Idaho Rec. Yds

44, @UConn/same P Ret.

#28 ADAM HINE RB/KR

6, @UConn/12, @HOU

29, @Texas/141, Idaho

25, @UConn/same P Ret. TD

State '13

2, @Texas/same 16, @Texas/

'13 Rush TD

Rush TD

Long Rush

#11 TERENN HOUK WR Rec.

35, @UConn/same

#13 KURT HENDERSON WR Rushes

Long Rec. 11, HOU/60, @USU '13

Rec.

Rec. Yds

1, HOU/1, six times

11, HOU/60, @USU '13 Rush Yds

0/same

4, @UConn/same Rec. Yards

1, @UConn/same Long Rec.

58, @UConn/same Rec. TD

2014 BYU FOOTBALL DEFENSIVE NOTES-9

#### BYU DEFENSE BY THE NUMBERS

2,74 The defense is tied for No. 6 in the country in opponent yards per rush attempt with 2.74 after allowing only 63 yards against UCF.

**4\_91** BYU is allowing 4.91 yards per play, tied for 32nd nationally.

The defense is No. 1 in the nation for rushing plays of 10 or more yards allowed in 2014 with 11.

**13** BYU has gained 13 turnovers this season. Against UCF, the defense had two picks and two fumble recoveries.

7 The Cougar defense ranks 7th in the nation in rushing yards allowed per game with 92.2.

#### **#5 | ALANI FUA** | LB | 6-5 | 234 | SR. | SAN FERNANDO VALLEY, CA | OAKS CHRISTIAN HS



 Named to Nagurski, Lombardi, Butkus and CFPA Linebacker Award/Trophy watch lists

Tallied a pair of sacks in the 33-25 win against Houston

 Notched nine total tackles, including eight solo in home win over Virginia

#### CAREER HIGHS

 Tackles
 12, vs. Boise St. (2013)

 Solo
 8, vs. UVa (2014)

 Assisted
 6, vs. Boise St. (2013)

 TFL
 2, vs. Texas (2013)

 Sacks
 2, twice

#### 2014 DEFENSIVE STATS

GP	S0L0	AST	TOT	TFL/Y	SACK	YDS	INT	YDS	FF	FR	FRYD	QBH	PBU	BLKD
5	20	10	30	4.5/14	3.0	11	0	0	0	0	0	3	1	0

INT

YDS

FR

#### #20 | CRAIG BILLS | DB | 6-1 | 205 | SR. | PROVO, UT | TIMPVIEW HS



2014 DEFENSIVE STATS

S0L0

AST

• Named to the Nagurski Trophy watch list

TOT | TFL/YDS | SACK |

- Finished second on the team with 79 tackles
- Played in 40 games in his career (only missed one in 2013)
- Voted a 2014 team captain by teammates and coaches

#### CAREER HIGHS

 Tackles
 15, @Notre Dame (2013)

 Solo
 9, vs Washington (2013)

 Assisted
 11, @Notre Dame (2013)

 TFL
 1.5, @Notre Dame(2013)

PBU BLKD

0

2

## 6 28 11 39 0.5/1 0.0 0 1 0 0 0



- #90 | BRONSON KAUFUSI | LB | 6-7 | 265 | JR. | PROVO, UT | TIMPVIEW HS

   Phil Steele Preseason All-Independent First Team
  - Played as a defensive end his first two season at BYU--also played on basketball team as a freshman

YDS

 Father is BYU's current defensive line coach--married to BYU soccer player Hilary

#### CAREER HIGHS

OBH

0

FRYD

0

 Tackles
 7, vs. GT (2013)

 Solo
 5, @Nevada (2013)

 Assisted
 3, two times

 TFL
 3, @Nevada (2013)

 Sacks
 2.0, two times

#### 2014 DEFENSIVE STATS

GP	SOLO	AST	TOT	TFL/Y	SACK	YDS	INT	YDS	FF	FR	FRYD	QBH	PBU	BLKD
4	6	4	10	3.5/13	2.0	11	0	0	0	0	1	4	2	0

#### #4 | ROBERTSON DANIEL | DB | 6-1 | 198 | SR. | BROOKLYN, NY | DE ANZA JC



- Phil Steele Preseason All-Independent First Team
- He had six tackles, two fumble recoveries, one forced fumble and a pass breakup vs Texas
- CFPA Honorable Mention Defensive Back of the Week (9/8)

• Tallied 10 total tackles in road loss at UCF

#### CAREER HIGHS

 Tackles
 10, @Utah St (2013)

 Solo
 7, @Utah St (2013)

 Assisted
 4, @Notre Dame (2013)

 TFL
 1, @Houston (2013)

 INT
 1, two times

#### 014 DEFENSIVE STATS

	GP	SOLO	AST	TOT	TFL/Y	SACK	YDS	INT	YDS	FF	FR	FRYD	QBH	PBU	BLKD
ſ	5	19	5	24	0	0.0	0	1	32	1	2	0	0	6	0

#### #91 | TRAVIS TUILOMA| DL | 6-1 | 235 | SO. | TOPEKA, KS | WASHBURN RURAL HS



• Returned from LDS mission in Samoa

• Played in all 13 games in 2011

 Notched a career-high three tackles for loss in the overtime loss against UCF

#### CAREER HIGHS

#### 2014 DEFENSIVE STAT

GP	SOLO	AST	T0T	TFL/Y	SACK	YDS	INT	YDS	FF	FR	FRYD	QBH	PBU	BLKD
6	8	5	13	3/4	0.0	0	0	0	0	0	0	0	0	0

## BYU DEFENSE IN THE NCAA (as of 10/5)

Total Defense
Passing Defense
Rushing Defense
Scoring Defense
First Downs Allowed/Game 22.5 (T-89)
3rd Down Conversions
4th Down Conversions 50.0% (T-46)
Blue Zone Conversions
Sacks/Game 2.00 (T-65)
Tackles for Loss/Game 6.0 (T-61)
Turnovers Gained
Yards allowed per play 4.91 (T-32)

#### INDIVIDUAL

Fumbles Forced Jherremya Leuta-Douyere, 2 (T-12) Fumbles Recovered . . . . . Rob Daniel, 2 (T-4) Sacks/Game . . . . . Alani Fua, 0.6 (T-70) Passes Defended/Game . . . Rob Daniel, 1.4 (T-17)

## MAGIC NUMBERS RECORD UNDER MENDENHALL

Allows 24 points or less	1
Allows more than 24 points11-2	5

#### OTHER DEFENSIVE PLAYERS TO WATCH

#### #44 Remington Peck, DL, Jr.

A junior defensive end, Peck is the only starter from last season's D-line to return to the starting lineup (Manumaleuna went to the NFL, Kaufusi switched to linebacker). He was named a team captain by his peers for the 2014 season.

#### #42 Michael Alisa, LB, Sr.

Originally recruited as a linebacker, Alisa played that position as a freshman before switching to running back as a sophomore and junior. He had a forced fumble and one interception in the win over Texas.

#### #2 Dallin Leavitt, DB, So.

As a true freshman, Leavitt saw time in all 13 games last season and started one. He earned the starting nod to replace three-year starter Daniel Sorensen (now with the Kansas City Chiefs) at the KAT position. He has 25 tackles through five games.

#### #15 Michael Davis, DB, So.

Originally recruited to BYU as a wide receiver, Davis made the switch to defense last year. He played WR in spring but was switched back to DB in fall camp. Davis is the fastest player on the team, running a 4.4 40-yard dash. He started at boundary corner and made four solo tackles against UCF.

#### #43 Jherremya Leuta-Douyere, LB, Jr.

Forced a fumble in the game at UCONN and Texas. Achieved a career-high seven tackles, five solo, against UVa.

#### #47 Zac Stout, LB, Sr.

Reunited with high school teammate Alani Fua for his senior season, Stout played on the BYU roster from 2010-2012. He led the team with 10 total tackles against UConn and recorded a safety for first points of the game against Houston.

#### #92 Graham Rowley, DL, Jr.

Rowley played in all 13 games and started three in 2011 as a sophomore before leaving BYU to serve an LDS mission in Chicago. A native of Hawaii, Rowley earned a starting spot on the defensive line after not being on a roster since 2011.

#### #12 Kai Nacua, DB, So.

After Craig Bills left the game due to injury, Las Vegas native Kai Nacua came in and made a career-high seven total tackles and an interception.

2014 BYU FOOTBALL **DEFENSIVE NOTES-10** 

**DEFENSIVE PLAYERS SEASON/CAREER HIGHS IN A GAME** 

10, @UCF/ 10, two Tackles

2, HOU/2, two times Sacks

2, @Texas/same

0/1, Idaho State

0/same

# 4 ROBERTSON DANIEL DB


Tackles

Sacks

Assisted


TFL

Sacks



#### THE BYU DEFENSE

- BYU's run defense has been dominant. The defense has allowed only 21 rushing touchdowns dating back to 2012. It allowed just five in 2012, nine in 2013 and seven so far in 2014. At 92.2 rushing yards allowed per game, BYU ranks No. 7 in the country.
- In the past nine seasons, BYU has finished ranked in the top 25 in various national statistical categories 61 times on defense. Currently, BYU ranks in the top 25 in defensive rushing yards per game and in opponent rushing yards per attempt.
- Lengthening the field. The Cougars have allowed just 11 rushing plays of 10 or more yards this season, ranking No. 1 in the nation. For the 2013 season, BYU allowed opponents 154 plays of 10 yards or more to rank No. 19 in the country.
- Shutting down the offense. The defense is tied for No. 30 in the country in turnovers gained. Against UCF, the Cougars recovered two fumbles and intercepted two passes. It was the first time the Cougars had multiple interceptions since they had three against Houston in 2013.
- Stopping the drive. The defense halted nine consecutive UCF drives, including five 3-and-outs, two fumbles and an interception.



	#2 DALLIN LEAVITT DB		#20 CRAIG BILLS DB		#53 SIONE TAKITAKI LB
Tackles	7, @Texas/same	Tackles	10, UVa/15, @ND '13	Tackles	3, @UConn/same
Solo	6, @Texas/same	Solo	8, USU/9, Wash. '13	Solo	2, twice/same
Assisted	3, @UConn/3 two times	Assisted	5, UVa/11, @ND '13	Assisted	2, @UConn/same
TFL	2, @Texas/same	TFL	0.5, UVa/1.5, @ND '13	TFL	2, @UCF/same
Sacks	1, @Texas/same	Sacks	0/same	Sacks	2, @UCF/same

#22 MANOA PIKULA LB

5,three times/5, four Tackles

0/0 Sacks

#90 BRONSON KAUFUSI LB 4, @UConn/7, GT '13

		times		times	Solo	3, @UConn/5, @Nevada
	Solo	7, @UCF/7, two times	Solo	3, four times/4, @Nevada		'13
9	Assisted	3, @UCF/3, four times		'13	Assisted	2, @UCF/3, GT '13
	TFL	0/1, @HOU	Assisted	3, @UCF/4, @ ND '13	TFL	2, @UConn/3, @Nevada
	Sacks	0/1, @HOU	TFL	1, twice/2, @Nevada '13		'13
			Sacks	0/1, three times	Sacks	2, @UConn/2, two times
ı		#5 ALANI FUA LB				
	Tackles	9, UVa/12, Boise St. '13		#42 MICHAEL ALISA LB	:	#91 TRAVIS TUILOMA DL
	Solo	8, UVa/same	Tackles	4, twice/same	Tackles	5, @UCF/same
	Assisted	3, @UConn/6, two times	Solo	3, @Texas/2, two times	Solo	4, @UCF/4, two times
и	TFL	1, three times/2, Texas	Assisted	3, @UConn/same	Assisted	2, twice/same
				. 0110 // //		0.01105/
		'13	TFL	1, @UConn/1 two times	IFL	3, @UCF/same



	#7 SKYE POVEY DB	#43 JHERRI	EMYA LEUTA-DOUYERE LB	#9	2 GRAHAM ROWLEY DL
Tackles	10, @UConn/same	Tackles	6, UVa/same	Tackles	3, twice/3, two times
Solo	7, UVa/same	Solo	5, UVa/2, three times	Solo	2, twice/1, 10 times
Assisted	5, @UConn/same	Assisted	4, @UConn/same	Assisted	1, five times/3, UCF '11
TFL	1, @UConn/1, two times	TFL	0/1.5, @UVa '13	TFL	0/1.5, New Mexico St
Sacks	1, @UConn/same	Sacks	0/same		'11
				Sacks	0/1, two times

10	acrics	10, @000111/3a116	Idunios	U, UVa/Same	Idunios	3, twice/3, two times
S	iolo	7, UVa/same	Solo	5, UVa/2, three times	Solo	2, twice/1, 10 times
Α	ssisted	5, @UConn/same	Assisted	4, @UConn/same	Assisted	1, five times/3, UCF '11
Т	FL	1, @UConn/1, two times	TFL	0/1.5, @UVa '13	TFL	0/1.5, New Mexico St
S	acks	1, @UConn/same	Sacks	0/same		'11
					Sacks	0/1, two times
	#1	I JORDAN PREATOR DB	#44	REMINGTON PECK DL		
Ta	ackles	5, @Texas/same	Tackles	4, USU/7, Utah '13	#99 N	MARQUES JOHNSON DL
S	iolo	5, @Texas/same	Solo	2, USU/4, GT '13	Tackles	4, twice/7, @Nevada '13
Α	ssisted	1, twice/same	Assisted	2, twice/3, Utah '13	Solo	4, USU/7, @Nevada '13
Т	FL	1, twice/same	TFL	1.5, USU/same	Assisted	3, @UCF/same
S	acks	1, @Texas/same	Sacks	1, USU/1, four times	TFL	.5, @UCF/2, @Nevada
						'13
		#12 KAI NACUA DB		#47 ZAC STOUT LB	Sacks	0/same
Ta	ackles	7, @UCF/same	Tackles	10, @UConn/same		
S	iolo	6, @UCF/two times	Solo	6, @UConn/same		
Α	ssisted	1, three times/four times	Assisted	4, @UConn/same		
Т	FL	0/2, ISU '13	TFL	2, USU/same		
S	acks	0	Sacks	1, @UConn/same		
		#15 MICHAEL DAVIS DB				
Ta	ackles	8, @UConn/same				
0	olo	7, @UConn/same				
O	010	7, @000111/3ai116				

2014 BYU FOOTBALL SPECIAL TEAMS NOTES-11

#### BYU SPECIAL TEAMS BY THE NUMBERS

BYU's field goal block by Mitch Mathews at the end of regulation forced overtime. It was the first field goal block since Logan Taele's against Nevada in 2013.

1 2 In 2014 BYU is tied for 12th in the nation in field goal percentage with 88.9 percent on the season. Kicker Trevor Samson is 8 for 9 while going a perfect 24 for 24 from PAT.

BYU is No.16 in the country in net punting with 40.76 yards per punt.

25.6 On kickoffs in 2014 the team is No. 14 in the country, averaging 25.6 yards per return.

44.45 Scott Arellano is averaging 44.45 yards per punt which is ranked 22nd in the nation. He had a career-high three 60+ yard punts against Virginia, registering punts of 60, 63 and 65 yards.

#### #23 | SCOTT ARELLANO | P/H | 6-1 | 190 | SR. | SANTA YNEZ, CA | FOOTHILL COLLEGE



- Phil Steele Preseason All-Independent Second Team
  CFPA Honorable Mention Punter of the Week (9/8)
- CFPA National Punt Performer of the Week (9/22)
- FBS Independent Special Teams Player of the Week (9/22)
- Already has 11 punts of 50 or more yards--2013 total was 13

#### CAREER HIGHS

Punts 10, @UCF (2014)
Yards 435, @UCF (2014)
Punt Average 55.0, UVa (2014)
Long Punt 73, @Wisc (2013)
Punts inside 20 4, three times
Punts 50+ 3, three times (2014)

#### 2014 PUNTING STATS

PUNT	YDS	AVG	LNG	IN20	50+	FC	TB	BLK
29	1289	44.4	65	12	11	9	1	0

#### **#28 | ADAM HINE** | KR/RB | 6-1 | 208 | JR. | SANTA CLARA, UT | SNOW CANYON HS



- Phil Steele Preseason All-Independent First Team as a kick returner
- Scored touchdowns receiving, rushing and returning a kickoff
- CFPA National Kickoff Return Performer of the Week (9/22)

#### CAREER HIGHS

 Kick Returns
 5, @Wisc (2013)

 Kick Return Yards
 132, UVa (2014)

 Kick Return Avg
 66.0, UVa (2014)

 Long Kick Return
 99, UVa (2014)

2014 PUN	NT RETUR	N STATS				RUSHING	STATS				KICK RE	TURN STA	TS		
GP	ATT	YDS	Y/A	LNG	TD	ATT	YDS	Y/A	LNG	TD	KR	YDS	AVG	LONG	TD
2	0	0	N/A	N/A	0	19	55	2.9	16	2	7	242	34.6	99	1

#### #27 | TREVOR SAMPSON | K | 5-11 | 183 | SR. | FRESNO, CA | FRESNO CITY COLLEGE




- Went 5-5 on PATs in season opener at UConn
- Scored 11 points in wins at Texas and against Virginia, going 5-5 on PATs and 2-2 on FGs

#### CAREER HIGHS

Longest FG 37 yards, UVa (2014)
Most PATs 5, twice (2014)
Most Points 11 , UVa (2014)

20	14 KIC	KOFF STA	TS		FIELD GO	DAL STAT	s						PAT STAT	s		
	GP	NO	YDS	AVG	0-19	20-29	30-39	40-49	50+	FGM	FGA	PCT	XPM	XPA	PCT	PTS
	7	359	51.3	51.3	0-0	5-5	2-3	1-1	0-0	8	9	88.9	24	24	100.0	48



#### 

 Yards/Kick Return.
 25.60 (14)

 Punting Average.
 44.45 (20)

 Net Punting
 40.76 (16)

 Kickoffs
 59.34 (98)

 Opponent Kick Returns
 19.52 (45)

 Opponent Punt Returns
 8.7 (76)

 Field Goal Percentage
 88.9% (T-12)

 Field Goals Made
 8 (T-37)

 PAT Kicking
 100% (T-1)

#### **INDIVIDUAL**

Punt Yards/Game . . . . Scott Arellano, 214.8 (48) Yards/Punt . . . . . Scott Arellano, 44.45 (22) Yards/Punt Return . . . Devon Blackmon, 6.63 (60) PR Yards/Game . . . Mitchell Juergens, 8.7 (T-92)) . . . . . . . . . . . . . Devon Blackmon, 10.6 (77) Kickoff Return Yards/Game . . . . . Adam Hine, 40.3 (T-74)

Yards/Kickoff Return..... Adam Hine, 34.57 (4)

#### **OTHER SPECIAL TEAMERS**

#### #96 Kevin O'Mary, DS, Sr.

The senior returns for his second season as the deep snapper. O'Mary, who is 6-foot-4, 241 pounds will use his size and speed to lead the punt coverage team this season.

#### #19 Devon Blackmon, WR/PR, Jr.

Riverside City College transfer Devon Blackmon has chipped in on punt return duties, averaging 6.6 yards per return with a long of 25.

#### #87 Mitchell Juergens, WR/PR, So.

With three-year punt returner JD Falslev now graduated, sophomore Mitchell Juergens has stepped in to help out with punt return duties.

#### SPECIAL TEAMS LOOK

With an emphasis on special teams, the 2011 squad adopted an "old school" Cougar logo to represent the special teams. The Cougar head with the cap became the face of the team, donning special teamers practice gear along with the special teams flag carried out each game by a selected special teams player.



#### HEAD COACH **BRONCO MENDENHALL**

YEARS AT BYU

10th year as head coach, 12th at BYU YEARS OVERALL

26th year

Entering his tenth season as head coach at Brigham Young University, Bronco Mendenhall has restored the Cougars' reputation as one of the nation's top college football programs. Taking over a BYU team that in 2005 was coming off three consecutive losing seasons, Mendenhall has guided his teams to nine straight bowl appearances, two outright conference champion-ships before football independence in 2011, and regular national

Under Mendenhall's leadership, BYU has earned an 86-36 record to rank 12th in total wins among all FBS teams since 2005. Mendenhall also ranks 12th in winning percentage at .705 among active coaches with at least five years of FBS experience.

The Cougars finished the 2013 season with an 8-5 record after playing one of the toughest schedules in school history. BYU earned six of its eight wins over bowl teams, including then-No. 15 Texas, and faced nine bowl teams overall. Under Mendenhall BYU is one of only 12 programs to earn a bowl invitation each of the past nine years. Only Florida State (7) has achieved more than BYU's six bowl victories over that timeframe.

The Cougars set a program record with four consecutive bowl wins from 2009-12, helping Mendenhall become the first BYU head coach to win six bowls in a seven-year span. The Cougars received nine straight bowl invitations for the first time since a string of 17 consecutive bowl bids under Hall of Fame coach LaVell Edwards from 1978 through 1994. Mendenhall is the only coach in BYU football history to take his first nine teams to a bowl game, and is winning at the same pace as the legendary Edwards. Through his 116 games as BYU head coach, Mendenhall has a record of 82-34-almost identical to Edwards' 116-game mark of 83-32-1.

In 2006, Mendenhall was named the American Football Coaches Association Region IV Coach of the Year following an 11-2 season. In addition, the Football Writers Association of America named Mendenhall one of nine finalists for the prestigious Eddie Robinson Coach of the Year Award.



MISI		LL COACHING HECCHE
YEAR	RECORD	BOWL/RESULT
2005	6-6	Las Vegas (L, 35-28, Cal)
2006	11-2	Las Vegas (W, 38-8, Oregon)
2007	11-2	Las Vegas (W, 17-16, UCLA)
2008	10-3	Las Vegas (L, 31-21, Arizona)
2009	11-2	Las Vegas (W, 44-20, No. 18, Oregon State)
2010	7-6	New Mexico (W, 52-24, UTEP)
2011	10-3	Armed Forces (W, 24-21, Tulsa)
2012	8-5	Poinsettia Bowl (W, 23-6, San Diego)
2013	8-5	Fight Hunger Bowl (L, 31-16, Washington)
2014	4-2	Miami Bowl (if bowl eligible)
TOTAL	86-36	6-3 bowl record, longest streak is 4W

He has also served as the defensive coordinator for much of his tenure as the head coach. BYU has consistently fielded one of the nation's strongest defenses under Mendenhall's direction. Mendenhall's defense excels at keeping opponents out of the end zone, averaging a No. 20 national ranking in scoring defense over the past eight seasons, including three top-10 ratings. In 2012, the Cougars featured one of the greatest defenses in school history, allowing just 266.1 yards, including 86.9 rushing yards, and 14.0 points per game. Ranked No. 3 in total defense, No. 3 in scoring defense and No. 2 in rushing defense, the Mendenhall-coached unit held its first six opponents under 300 total yards (part of a streak of 12 consecutive such games dating back to 2011) and kept opposing offenses without a touchdown six times during the year. Adjusting to the team's up-tempo offense in 2013, BYU's defense ranked No. 12 in yards per play allowed despite defending more plays than all but four teams nationally. Only two teams that defended as many plays ranked better than the Cougars at defending their turf.

Another hallmark of Mendenhall's program has been the emphasis on balance and priorities in the many other facets of life outside of football. Reflecting that emphasis, BYU consistently received the most academic all-conference honorees each season as a conference member, while six Cougar student-athletes have earned seven Academic All-America citations under Mendenhall. Only four programs have had more Academic All-America citations during Mendenhall's tenure. In addition, BYU tops all FBS programs for the most selections to the NFF Hampshire Honor Society (3.2 GPA over college career) since the program began in 2007.

Mendenhall was elected in 2013 to the American Football Coaches Association Board of Trustees as the District 8 Representative and also serves on the Ethics Committee. He began his coaching career as a graduate assistant at his alma mater, Oregon State. He later coached at Snow College, Northern Arizona, became the youngest defensive coordinator in the Pac-10 at Oregon State, then went to Louisiana Tech and New Mexico before coming to BYU as a defensive coordinator in 2003.

#### COACHING EXPERIENCE

Brigham Young (2003-present) Head coach (2005-present) Defensive Coordinator (2003-04)

New Mexico (1998-2002) Assistant Head Coach (2002) Defensive Coordinator; Secondary (1998-2002)

Louisiana Tech (1997) Secondary

Oregon State (1995-96) Defensive Coordinator; Secondary (1996) Defensive Line (1995)

Northern Arizona (1993-94) Co-Defensive Coordinator; Secondary (1994) Secondary (1993)

Snow College (1991-92) Defensive Coordinator; Secondary

Oregon State (1989-90) Graduate Assistant; Defensive Line

#### PLAYING CAREER

Two-year starter at Oregon State (1986-87); Played safety and linebacker; Team Captain ('87); Leo Gribkoff Memorial Award ('87) given to the most inspirational player; played at Snow College JC (1984-85) and was a Gridwire All-American; Team Captain; NJCAA National Champions (11-0); played at American Fork H.S. (1980-83)

#### **EDUCATION**

American Fork High School (1984) Oregon State (1988; B.S., Phys. Éd.) Oregon State (1990; Masters of Education, Exercise Physiology)

## HOMETOWN

Alpine, Utah

#### PERSONAL/FAMILY

Married to Holly Johnston of Missoula, Mont. They have three sons, Cutter, Breaker and Raeder. His older brother, Mat, played football at BYU from 1975-79, before spending four years in the NFL with the Washington Redskins. Another brother, Marty, was a former Mr. Utah bodybuilder. Mendenhall's father, Paul, was a defensive end at BYU from 1953-54.

#### **BYU OFFENSIVE STAFF**

Off. coord./Asst. HC Robert Anae (Field)

2013-present BYU offensive coordinator, assistant head coach; 2011-12 Arizona offensive line coach and run game coordinator; 2005-10 BYU offensive coordinator, inside receivers coach; 2000-04 Texas Tech offensive line coach; 1997-98 UNLV offensive line and run game coordinator; 1996 Boise State offensive line coach; 1992-05 Ricks College offensive line coach; 1990-91 BYU offensive grad assistant; 1986-87 Hawai'i offensive grad assistant.

#### Quarterbacks

Jason Beck (Booth)

2013-present BYU quarterbacks coach; 2012 - Simon Fraser offensive coordinator: 2009-11 Weber State quarterbacks coach: 2008 LSU offensive intern: 2007 BYU offensive intern.

Running Backs

Mark Atuaia (Field)

2013-present BYU running backs coach.

**Garett Tujague (Field)** Offensive Line

2013-present BYU offensive line coach; 2007-12 College of the Canyons head coach; 1998-06 College of the Canyons assistant head coach, offensive line coach.

Receivers **Guy Holliday (Booth)** 

2013-present BYU receivers coach; 2008-12 UTEP wide receivers coach and recruiting coordinator; 2007 Cornell wide receivers coach; 2003-06 Mississippi State wide receivers coach; 2000-02 Wide receivers and tight ends coach; 1995, 1998-99 Alabama State offensive coordinator and receivers state; 1995: Alabama State quarterbacks coach; 1992-94 Tuskegee offensive coordinator and running backs coach; 1991 Clark-Atlanta running backs coach

Grad. Asst. (Offense) Grad. Asst. (Offense)

Matt Edwards (Field) Preston Hadley (Field)

#### **BYU DEFENSIVE STAFF**

Def. Coord./Secondary Nick Howell (Field)

2013-present BYU defensive coordinator and secondary coach; 2011-2012 BYU secondary coach and special teams coach; 2010 BYU outside linebackers coach; 2008-09 BYU defensive graduate assistant; 2007 BYU defensive intern; 2004-06 Ben Lomond High (Ogden, UT) head coach; 2003 Weber High (North Ogden, UT) defensive coordinator; 2002 Sky View High (Smithfield, UT) defensive line coach.

#### Steve Kaufusi (Field)

2002-present BYLL defensive line coach: 1997-01 Utah defensive ends coach; 1995-96 Utah defensive line coach; 1994 Utah araduate assistant.

#### Inside Linebackers Paul Tidwell (Field)

2011-present BYU inside linebackers coach; 2005-10 BYU inside linebackers/recruiting coordinator; 2004 BYU special teams coordinator; 2002-03 BYU running backs/special teams coordinator; 2000-01 BYU running backs/recruiting coordinator; 1999-00 Louisiana Tech tight ends and special teams coach; 1998 Louisiana Tech defensive backs coach; 1995-97 Eastern Arizona Junior College head coach; 1988-94 Snow College head coach: 1984-87 Snow College defensive coordinator; 1979-83 North Sanpete (Mt. Pleasant, UT) head coach; 1978 Richfield High (Richfield, UT) head coach.

Out. LB /Sp. Teams Kelly Poppinga (Booth)

2013-present BYU outside linebackers and special teams coach; 2011-2012 BYU outside linebackers coach; 2010 BYU defensive graduate assistant and interim outside linebacker coach: 2009 BYU defensive intern.

Grad. Asst. (Defense)

Grad. Asst. (Defense) Brandon Bradley (Booth) Shane Hunter (Booth)

#### **TEAM OFFENSE**

SCORED 70 POINTS OR MORE:

BYU: 2001, Tulane (W, 70-35) Opp: 2001, Hawaii (L, 72-45)

SCORED 60-69 POINTS:

BYU: 2005, vs. Air Force (W, 62-41) Opp: 2001, Hawaii (L, 72-45)

SCORED 50-59 POINTS:

BYU: 2013, Idaho State (W, 59-13) Opp: 2011, vs. Utah (L, 54-10)

SCORED DOUBLE-DIGITS EVERY QUARTER:

BYU: 2009, 10, 14, 21, 14 at UNLV (W, 59-21) Opp: 2007, 14, 17, 14, 10 at Tulsa (L, 47-55)

DID NOT SCORE A TOUCHDOWN:

BYU: 2010, at TCU (L, 3-31) Opp: 2012, vs. San Diego State (W, 20-6)

**TOTAL OFFENSE 600 YARDS OR MORE:** BYU: 2013, 681 at HOU (W, 47-46) Opp: 2001, 646 vs. Hawaîi (L, 72-45)

TOTAL OFFENSE 500-599 YARDS:

BYU: 2014, 523 vs. Houston (W, 33-25) Opp: 2014, 519 vs. UVa (W, 41-33)

TOTAL OFFENSE 200 YARDS OR LESS:

BYU: 2012, 200 at Boise State (L, 7-6) Opp: 2012, 187 at New Mexico State (W, 50-14)

**PASSING 500 YARDS OR MORE:** BYU: 2007, 537 at Tulsa (L, 47-55) Opp: 2001, 543 at Hawaii (L, 45-72)

PASSING 400-499 YARDS:

BYU: 2013, 417 at HOU (W, 47-46) Opp: 2007, 435 at HOU (W, 47-46)

PASSING 300-399 YARDS:

BYU: 2014, 308 at UConn (W, 35-10) Opp: 2014, 389 at UCF (L, 31-24)

**PASSING 51-100 YARDS:**BYU: 2013, 98 at Nevada (W, 28-23)
Opp: 2012, 40 at Georgia Tech (W, 41-17)

PASSING 50 YARDS OR LESS:

BYU: 2003, 41 vs. Utah (L, 3-0) Opp: 2012, 40 at Georgia Tech (W, 41-17)

PASSING 10 COMPLETIONS OR LESS:

BYU: 2012, 8 at Boise State (L, 7-6) Opp: 2013, 10 Georgia Tech (W, 38-20)

PASSING 5 TOUCHDOWNS OR MORE:

BYU: 2012, 6 at New Mexico State (W, 50-14) Opp: 2008, 5 at Utah (L, 48-24)

RUSHING 300 YARDS OR MORE:

BYU: 2014, 323 vs Houston (W, 33-25) Opp: 2010, 409 at Air Force (L, 14-35)

**RUSHING 200-299 Yards:** BYU: 2014, 248 at Texas (W, 41-7) Opp: 2013, 235 at Notre Dame (L, 23-13)

RUSHING 51-100 YARDS:

BYU: 2012, 52 vs San Diego State (N) (W, 23-6) Opp: 2014, 63 at UCF (L, 31-24)

**RUSHING 50 YARDS OR LESS:** 

BYU: 2011, 11 vs. Utah (L, 54-10) Opp: 2014, 10 vs. Houston (W, 33-25)

RUSHING ZERO YARDS OR LESS:

Opp: 2012, minus-5 vs. WSU (W, 30-6)

**RUSHING 60 ATTEMPTS OR MORE:** 

BYU: 2014, 62 vs Houston (W, 33-25) Opp: 2010, 65 at Air Force (L, 14-35)

**RUSHING 50-59 ATTEMPTS:**BYU: 2014, 59 at Texas (W, 41-7)
Opp: 2013, 53 Georgia Tech (W, 38-20)

RUSHING 4 TOUCHDOWNS OR MORE:

BYU: 2014, 5 at Texas (W, 41-7) Opp: 2010, 4 vs. Air Force (L, 14-35) FIRST DOWNS 30 OR MORE: BYU: 2014, 32 vs Houston (W, 33-25) Opp: 2014, 35 vs. UVa (W, 41-33)

FIRST DOWNS 10 OR LESS:

BYU: 2010, 10 at TCU (L, 3-31) Opp: 2012, 10 at New Mexico State (W, 50-14)

THIRD-DOWN CONVERSION 70% OR MORE:

BYU: 2011, 71% (10/14) vs. New Mexico St (W, 42-7) Opp: 2005, 78% (7/9) at Wyoming (W, 35-21)

**THIRD-DOWN CONVERSION 75% OR MORE:** BYU: 2011, 79% (11/14) at Oregon State (W, 38-28) Opp: 2005, 78% (7/9) at Wyoming (W, 35-21)

THIRD-DOWN CONVERSION 80% OR MORE:

BYU: 2010, 92% (12/13) vs. Colorado State (W, 49-10)

THIRD-DOWN CONVERSION 90% OR MORE: BYU: 2010, 92% (12/13) vs. Colorado State (W, 49-10)

INDIVIDUAL OFFENSE

ALL-PURPOSE 200-299 YARDS:

BYU: 2013, J. Williams 226 at Nevada (W, 28-23) Opp: 2011, J. Poyer 222 at Oregon State (W, 38-28)

ALL-PURPOSE 300 YARDS OR MORE:

BYU: 2007, A. Collie 366 at Tulsa (L, 47-55)

ALL-PURPOSE 2 PLAYERS 100 YARDS OR MORE:

BYU: 2014, J. Williams 139, T. Hill 160 vs. Houston (W, 33-25)

Opp: 2014, D. Spencer 133, D. Ayers 107 vs. Houston (W. 33-25)

ALL-PURPOSE 3 PLAYERS 100 YARDS OR MORE:

BYU: 2014, J. Leslie 135, M. Mathews 117, J. Williams 100 vs. USU (L, 35-20) Opp: 2013, C. McDaniel 163, TJ Jones 108, D. Daniels

107 at Notre Dame (L, 23-13)

TOUCHDOWNS SCORED 4 OR MORE IN A QUARTER:

BYU: 1952, D. Felt (4 rushing) at San Jose State (L. 44-27) NCAA Record

TOUCHDOWNS SCORED 4 OR MORE IN A HALF: BYU: 2010, L. Ashworth (4 receiving) at CSU (W, 49-10)\*

INDIVIDUAL PASSING

PASSING 600 YARDS OR MORE:

BYU: 1993, J. Walsh 619 at Utah State (L, 56-58) Opp: Never

PASSING 500-599 YARDS:

BYU: 2007, M. Hall 537 yds at Tulsa (L, 55-47) Opp: 2001, N. Rolovich 543 Hawaîi (L, 72-45)

PASSING 400-499 YARDS:

BYU: 2013, T. Hill 417 at HOU (W, 47-46) Opp: 2007, P. Smith 454 at Tulsa (L, 55-47)

PASSING NO TOUCHDOWNS:

BYU: 2014, T. Hill at Texas (W, 41-7) Opp: 2014, G. Lambert vs. UVa (W, 41-33)

PASSING 25-29 COMPLETIONS:

BYU: 2014, T. Hill 28 at UConn (W, 35-10) Opp: 2013, J. Stave 23 at Wisconsin (L, 27-17)

PASSING 30-39 COMPLETIONS:

BYU: 2012, J. Lark 34 at New Mexico State (W, 50-14) Opp: 2014, J. Holman 30 at UCF (L, 31-24)

PASSING 40-49 COMPLETIONS:

BYU: 2005, J. Beck 41 vs. Boston College (L, 3-20)

PASSING 50 ATTEMPTS OR MORE:

BYU: 2012, J. Lark 50 at New Mexico State (W, 50-14) Opp: 2014, J. Holman 51 at UCF (L, 31-24)

**PASSING 3 TOUCHDOWNS:**BYU: 2014, C. Stewart 3 at UCF (L, 31-24)
Opp: 2014, D. Garretson 3 vs. USU (L, 35-20)

PASSING 4 TOUCHDOWNS:

BYU: 2013, T. Hill 4 at HOU (W, 47-46) Opp: 2010, A. Dalton 4 at TCU (L, 3-31)

PASSING 5 TOUCHDOWNS:

BYU: 2012, J. Lark 6 at New Mexico State (W, 50-14)

PASSING 6 TOUCHDOWNS:

BYU: 2012, J. Lark 6 at New Mexico State (W, 50-14)

PASSING 7 TOUCHDOWNS OR MORE:

BYU: 2008, M. Hall 7 vs. UCLA (W, 59-0)

INDIVIDUAL RECEIVING

**RECEIVING 150-199 YARDS:**BYU: 2013, C. Hoffman 167 vs. Washington (L, 31-16) Opp: 2013, D. Spencer 186 at HOU (W, 47-46)

RECEIVING 200 YARDS OR MORE:

BYU: 2008, D. Pitta 213 vs. Northern Iowa (W, 41-17)

RECEIVING 10-14 RECEPTIONS:

BYU: 2013, C. Hoffman 12 vs. Washington (L, 31-16) Opp: 2014, D. Spencer 10 vs. Houston (W, 33-25)

RECEIVING 15 RECEPTIONS OR MORE:

BYU: 1973, J. Miller 22 vs. New Mexico (W, 56-21)

10 RECEIVERS WITH AT LEAST 1 CATCH:

BYU: 2014, 11 vs. Houston (W, 33-25) Opp: 2014, 11 vs. UVa (W, 41-33)

**RECEIVING 3 TOUCHDOWNS:** 

BYU: 2013, Mitch Mathews 3 at Utah State (W, 31-14) Opp: 2007, C. Heinz 3 at Tulsa (L, 55-47)

RECEIVING 4 TOUCHDOWNS OR MORE:

BYU: 2012, C. Hoffman 5 at New Mexico State (W, 50-14)

RECEIVING 50-69 YARD TOUCHDOWN:

BYU: 2014, M. Juergens 50 yards from T. Hill vs. UVa (W, 41-33)

Opp: 2013, D. Daniels 61 yards from T. Rees at Notre Dame (L, 23-13)

RECEIVING 70-YARD TOUCHDOWN OR MORE:

BYU: 2009, M. Jacobson 79 at Wyoming (W, 52-0) Opp: 2014, H. Sharp 72 vs USU (L, 35-20)

RECEIVING TWO 100-YARD RECEIVERS:

BYU: 2014, J. Leslie 135, M. Mathews 117 vs. USU (L,

INDIVIDUAL RUSHING

RUSHING 20-29 CARRIES: BYU: 2014, T. Hill 26, J. Williams 24 vs Houston (W, 33-25)

Opp: 2014, W. Stanback 22 at UCF (L, 31-24)

RUSHING 30-34 CARRIES:

BYU: 2013, T. Hill 31 vs. Washington (L, 31-16) Opp: 2012, D.J. Harper 31 at Boise State (L, 7-6)

**RUSHING 35 CARRIES OR MORE:** 

BYU: 1976, J. Blanc 36 vs. Wyoming (L, 29-34) Opp: 2003, J. Jones 35 at Notre Dame (L, 33-14)

RUSHING 100-149 YARDS:

BYU: 2014, J. Williams 139 vs. Houston (W, 33-25) Opp: 2013, C. McDaniel 117 at Notre Dame (L, 23-17)

RUSHING 150-199 YARDS:

BYU: 2014, T. Hill 160 vs. Houston (W, 33-25) Opp: 2013, J. White 150 at Wisconsin (L, 27-17)

RUSHING 200 YARDS OR MORE: BYU: 2013, J. Williams 219 at Nevada (W, 28-23) Opp: 2001, H. Childs 237 vs. Colorado State (W, 56-34)

RUSHING TWO 100-YARD RUSHERS:

BYU: 2014, T. Hill 160, J. Williams 139 vs. Houston (W, 33-25)

Opp: 2012, Riddick 143, C. Wood 114 at Notre Dame (L, 17-14)

RUSHING THREE 100-YARD RUSHERS:

BYU: 2001, L. Staley 142, B. Doman 116, B. McDonald 110; vs. Tulane (W, 70-35)

RUSHING 5 TOUCHDOWNS OR MORE:

BYU: 2001, L. Staley 5 vs. Colorado State (W, 56-34)

RUSHING 4 TOUCHDOWNS:

BYU: 2005, C. Brown 4 vs. Air Force (W, 62-41) Opp: 2002, C. Harridge 4 Air Force (L, 52-9)

**RUSHING 3 TOUCHDOWNS:** 

BYU: 2014, T. Hill 3 at Texas (W, 41-7) Opp: 2011, J. White 3 vs. Utah (L, 54-10)

RUSHING 50-69-YARD TOUCHDOWN:

BYU: 2013, J. Williams 66 yards at Nevada (W, 28-23) Opp: 2011, P. McCarty 82 yards vs. Idaho (W, 42-7)

RUSHING 70-YARD TOUCHDOWN OR MORE:

BYU: 2013, J. Williams 70 yards vs. Idaho State (W, 59-13) Opp: 2011, P. McCarty 82 yards vs. Idaho (W, 42-7)

#### TEAM DEFENSE

TACKLES 90-99:

BYU: 2013, 96 vs. Boise State (W, 37-20) Opp: 2014, 95 vs. Houston (W, 33-25)

TACKLES 100 OR MORE:

BYU: 2009, 110 vs. Air Force (W, 38-21) Opp: 2013, 117 at Houston (W, 47-46)

TACKLES 3 WITH DOUBLE-DIGITS:

BYU: 2013, U. Unga 17, S. Hadley 12, A. Fua 12 vs. Boise State (W, 37-20) Opp: 2014, D. Mathews 14, E. Oliphant 12, S. Taylor

10 vs. Houston (W, 33-25)

TACKLES 4 WITH DOUBLE-DIGITS:

BYU: 2009, Denney 13, Johnson 11, Doman 11, Jorgensen 10 vs. Air Force (W, 38-21) Opp: 2013, Oliphant 16, Taylor 15, McDonald 13, Mathews 12, Stewart 10, McMillian 10 at HOU (W, 47-46)

**SACKS 5 OR MORE:**BYU: 2012, 5 at New Mexico State (50-14)
Opp: 2014, 6 at Texas (W, 41-7)

**TURNOVERS CAUSED 4-5:** 

BYU: 2014, 4 at Texas (W, 41-7) Opp: 2014, 4 vs. USU (L, 35-20)

TURNOVERS CAUSED 6 OR MORE:

BYU: 2008, 6 vs. Wyoming (W, 44-0) Opp: 2011, 7 vs. Utah (L, 54-10)

INTERCEPTIONS 4 OR MORE: BYU: 2006, 4 vs. UNLV (W, 52-7) Opp: 2008, 5 at Utah (L, 24-48)

**FUMBLES RECOVERED 3-4:** 

BYU: 2014, 3 at Texas (W, 41-7) Opp: 2013, 4 vs. Mid. Tenn. (W, 37-10)

**FUMBLES RECOVERED 5 OR MORE:** 

Opp: 2011, 6 vs. Utah (L, 54-10)

FUMBLES FORCED 5 OR MORE:

BYU: 2008, 5 vs. Northern Iowa (W, 41-17) Opp: 2011, 7 vs. Utah (L, 54-10)

SAFETY WAS SCORED:

BYU: 2014, vs. Houston (W, 33-25) Opp: 2013, at HOU (W, 47-46)

#### INDIVIDUAL DEFENSE

TACKLES 15 OR MORE:

BYU: 2013, U. Unga 19, C. Bills 15 at Notre Dame (L,

Opp: 2014, T. Plummer 17 at UCF (L, 31-24)

**TACKLES FOR LOSS 4 OR MORE:**BYU: 2012, K. Van Noy 4.5 at Utah (L, 24-21)
Opp: 2014, T. Plummer 4.5 at UCF (L, 31-24)

BYU: 2014, S. Takitaki 2 at UCF (L, 31-24) Opp: 2013, C. Borland 2 at Wisconsin (L, 27-17)

BYU: 2007, J. Jorgensen 3 vs. Colo. St. (W, 35-16) Opp: 2014, M. Brown 3 at Texas (W, 41-7)

SACKS 4 OR MORE:

BYU: 1999, S. Gali 4 vs. New Mexico (W, 31-7) Opp: 2008, J. Hughes 4 vs. TCU (L, 32-7)

INTERCEPTION RETURNED FOR A TD:

BYU: 2013, B. Kaufusi vs. Idaho State (12 yds) (W, 59-13)

Opp: 2013, D. Mathews at HOU (29 yds) (W, 47-46)

**INTERCEPTIONS 2:** 

BYU: 2010, A. Rich vs. UTEP (W, 52-24) Opp: 2013, T. Bates at HOU (W, 47-46)

INTERCEPTIONS 3 OR MORE:

BYU: 2000, T. Smith vs. Wyoming (W, 19-7)

FUMBLE WAS RETURNED FOR A TD:

BYU: 2012, K. Van Noy vs. San Diego State (N) (W,

Opp: 2012, M. Lee at Utah (L, 24-21)

BYU: 2011, B. Ogletree 2 vs. Oregon St (W, 38-28) Opp: 2012, K. Smith 2 at San Jose State (L, 20-14)

FUMBLE RECOVERIES 3 OR MORE:

BYU: 2005, J. Luettgerodt at Wyoming (W, 35-21)

**SPECIAL TEAMS** 

SCORED 15 OR MORE POINTS KICKING: BYU: 2013, J. Sorensen 16 vs. Texas (W, 40-21) Opp: 2014, I. Frye 15 vs. UVa (W, 41-33)

FIELD GOAL 40-49 YARDS:

BYU: 2014, T. Samson 41 vs. USU (L, 35-20) Opp: 2014, I. Frye 46 vs. UVa (W, 41-33)

FIELD GOAL 50 YARDS OR MORE:

BYU: 2006, J. McLaughlin 53 yards at Air Force (W, 33-14) Opp: 2013, K. Brindza 51 yards at Notre Dame (L,

FIELD GOAL WAS BLOCKED:

BYU: 2014, M. Mathews at UCF (L, 31-24) Opp: 2013, J. Jones at Notre Dame (L, 23-13)

FIELD GOAL BLOCKED FOR A TOUCHDOWN:

BYU: 2001, R. Denney at SDSU (W, 59-21)

FIELD GOALS 4 OR MORE CONVERTED:

BYU: 2013, J. Sorensen 4 vs. Texas (W, 40-21) Opp: 2014, I. Frye 4 vs. UVa (W, 41-33)

FIELD GOAL GAME-WINNING:

BYU: 2001, at Mississippi State (W, 41-38) Opp: 2006, at Arizona (L, 16-13)

PAT 10 OR MORE CONVERTED:

BYU: 2001, M. Payne 10 vs. Tulane (W, 70-35)

BLOCKED A PAT:

BYU: 2012, R. Tiavalea at San Jose State (L, 20-14) Opp: 2012, B. Yap vs. Hawaii (W, 47-0)

TWO-POINT PAT WAS CONVERTED:

BYU: 2011, R. Nelson vs. TCU (L, 38-28) Opp: 2009, D. Reed vs. Utah (W, 26-23)

KICKOFF RETURN TEAM 150 YARDS OR MORE:

BYU: 2011, 167 vs. TCU (L, 38-28) Opp: 2013, 168 vs. Washington (L, 31-16)

KICKOFF RETURN 100 TOTAL YARDS OR MORE: BYU: 2014, A. Hine 132 vs. UVa (W, 41-33) Opp: 2014, M. Johnson 142 at Texas (W, 41-7)

**KICKOFF RETURN 50-99 YARDS:**BYU: 2014, A. Hine 99 vs. UVa (W, 41-33)
Opp: 2014, R. Hall 58 at UCF (L, 31-24)

KICKOFF RETURN 100 YARDS:

BYU: 1996, J. Dye vs. UTEP (W, 40-18)

KICKOFF RETURN FOR A TOUCHDOWN:

BYU: 2014, A. Hine vs. UVa (W, 41-33) Opp: 2013, J. Ross vs. Washington (L, 31-16)

PUNT RETURN TEAM 100 YARDS OR MORE: BYU: 2013, 107 vs. Mid. Tenn. (W, 37-10)

PUNT RETURN FOR A TD:

BYU: 2013, J. Falslev vs. MTSU (W, 37-10) Opp: 2001, C. Owens at Hawaîi (L, 72-45)

PLINT WAS BLOCKED:

BYU: 2012, by K. Van Noy at San Diego State (N) (W, 23-6)

Opp: 2013, by C. Milton Georiga Tech (W, 38-20)

PUNT BLOCKED FOR A TOUCHDOWN:

BYU: 2004, by G. Lovely at Air Force (W, 41-24) Opp: 2005, by C. Wells, TD by G. Rybak vs. Air Force (W, 62-41)

PUNT 60-69 YARDS:

BYU: 2014, S. Arellano 65 vs. UVa (W, 41-33) Opp: 2014, A. Vozenilek 62 vs. UVa (W, 41-33)

PUNT 70 YARDS OR MORE:

BYU: 2013, S. Arellano 73 at Wisconsin (L, 27-17) Opp: 2011, T. Campbell 73 at Ole Miss (W, 14-13)

PUNT AVERAGE 50 OR MORE (min. 3):

BYU: 2014, S. Arellano 55.0 vs. UVa (W, 41-33) Opp: 2014, A. Vozenilek 50.7 vs. UVa (W, 41-33)

DID NOT PUNT DURING ENTIRE GAME:

BYU: 2011, vs. San Jose State (W, 29-16)

GENERAL

DEFEATED A RANKED OPPONENT:

BYU: 2014, at No. 25 Texas (W, 41-7) Opp: 2014 vs USU (L, 35-20)

THE LAST TIME OVERTIME WAS PLAYED: BYU: 2014, at UCF (L, 31-24)

TEAM WAS AHEAD AT HALF AND LOST:

BYU: 2013, at Virginia (ahead 7-3, lost 19-16) Opp: 2014, vs. UVa (ahead 16-13, lost 41-33)

SHUTOUT BY OPPONENT IN FIRST HALF:

BYU: 2013, at Nevada (W, 28-23) Opp: 2014, at Texas (W, 41-7)

SHUTOUT BY OPPONENT IN SECOND HALF:

BYU: 2013, vs. Washington (L, 31-16) Opp: 2012, vs. San Diego State (W, 23-6)

SHUTOUT BY OPPONENT:

BYU: 2003, vs. Utah (L, 3-0) Opp: 2012, vs. Hawaii (W, 47-0)

**PENALTIES 10 OR MORE:**BYU: 2014, 12 vs. UVa (W, 41-33)
Opp: 2014, 12 vs USU (L, 35-20)

PENALTY YARDS 100 OR MORE:

BYU: 2014, 133 vs. UVa (W, 41-33) Opp: 2014, 105 vs USU (L, 35-20)

PENALTIES 1 OR LESS:


BYU: 2010, vs. Nevada (L, 13-27) Opp: 2011, vs. Tulsa (W, 24-21)

NO TURNOVERS:

BYU: 2014 vs. UVa (W, 41-33) Opp: 2014 vs. Houston (W, 33-25)

TIME OF POSSESSION 40 MINUTES OR MORE:

BYU: 2010, 45:01 vs. San Diego State (W, 24-21) Opp: 2014, 40:55 vs. UVa (W, 41-33)



2014 BYU FOOTBALL **BOX SCORES-15** 

# Box Score (Final) 2014 BYU Cougars BYU Cougars vs UConn (Aug 29, 2014 at East Hartford, Conn.)

Score by Quarters	1	2	3	4	Total
BYU Cougars	14	14	0	7	35
LIConn	0	7	0	3	10

Qtr Time

 
 Time
 Scoring play

 09:56
 BYU - HILL, Taysom 7 yd run (SAMSON, Trevor kick), 15-75 5:04

 09:35
 BYU - MATHEWS, Mitch 26 yd pass from HILL, Taysom (SAMSON, Trevor kick), 1-26 0:06

 09:13
 BYU - HINE, Adam 7 yd pass from HILL, Taysom (SAMSON, Trevor kick), 5-46 1:21

 02:33
 UCONN - MARRINER, Josh 1 yd run (PUYOL, Bobby kick), 6-52 2:16

 01:03
 BYU - HOUK, Terenn 35 yd pass from HILL, Taysom (SAMSON, Trevor kick), 5-69 1:30

 11:48
 UCONN - PUYOL, Bobby 35 yd field goal, 10-37 3:58

 04:06
 BYU - HILL, Taysom 26 yd run (SAMSON, Trevor kick), 6-90 1:35
 2nd

4th

	BYU	UCONN
FIRST DOWNS	27	23
RUSHES-YARDS (NET)	37-205	31-71
PASSING YDS (NET)	308	284
Passes Att-Comp-Int	36-28-0	48-25-1
TOTAL OFFENSE PLAYS-YARDS	73-513	79-355
Fumble Returns-Yards	0-0	0-0
Punt Returns-Yards	2-24	11
Kickoff Returns-Yards	2-45	6-114
Interception Returns-Yards	1-0	0-0
Punts (Number-Avg)	3-43.0	4-35.8
Fumbles-Lost	2-2	1-1
Penalties-Yards	15-150	8-90
Possession Time	26:28	33:32
Third-Down Conversions	5 of 12	8 of 17
Fourth-Down Conversions	1 of 1	1 of 4
Red-Zone Scores-Chances	2-3	2-5
Sacks By: Number-Yards	4-18	1-1

RUSHING: BYU Cougars-HILL, Taysom 12-97; LASIKE, Paul 9-49; BROWN, Algernon 6-35; HINE, Adam 6-15; JUERGENS, Mitch 1-5; CARTER, Nate 3-4, UConn-DELORENZO, Max 9-38; MARRINER, Josh 9-27; NEWSOME, Arkeel 3-10; JOHNSON, Ron 3-9; FEAGLES, Blake 1-6; COCHRAN, Casey 1-minus 6; WHITMER, Chan 5-minus 13.

PASSING: BYU Cougars-HILL, Taysom 28-36-0-308. UConn-COCHRAN, Casey 17-31-1-171; WHITMER, Chan

RECEIVING: BYU Cougars-MATHEWS,Mitch 5-62; HOUK,Terenn 4-58; BROWN,Algernon 4-44; LASIKE,Paul 4-23; PEARSON,Colby 3-47; HINE,Adam 3-25; LESLIE,Jordan 2-22; JUERGENS,Mitch 2-19; MAHINA,Devin 1-8. UCONN-DAVIS, Geremy 7-96; ABRAMS, Kamal 3-38; MCQUILLAN, Sean 3-33; BLOOM, Alec 2-24; THOMAS, Noel 2-18; FOXX, Deshon 2-8; NEWSOME, Arkeel 1-18; MARRINER, Josh 1-17; BRADLEY, Dhamee 1-15; JOHNSON, Ron 1-11; MYERS, Tommy 1-3; CLAX, Jazzmar 1-3.

INTERCEPTIONS: BYU Cougars-BILLS, Craig 1-0, UConn-None,

FUMBLES: BYU Cougars-BROWN.Algernon 1-1: MATHEWS.Mitch 1-1, UConn-DELORENZO, Max 1-1.

BYU Cougars (1-0) vs. UConn (0-1) Date: Aug 29, 2014 • Site: East Hartford, Conn. • Stadium: Rentschler Field Attendance: 35150

Kickoff time: 7:02 pm • End of Game: 10:31 pm • Total elapsed time: 3:29 Officials: Referee: Tracy Jones; Umpire: Greg Brenner; Linesman: Chad Lorance; Line judge: Lance Thompson; Back judge: Keith Parham; Field judge: Dan Gallagher; Side judge: George Liotus; Alternate: Andy Prince; Temperature: 75 • Wind: S at 7 • Weather: Clear and mild

SACKS (UA-A): BYU Cougars-KAUFUSI, Bronso 2-0; STOUT, Zac 1-0; POVEY, Skye 1-0. UConn-ASHIRU, Jeffers 0-1; STAPLETON, Cam 0-1.

TACKLES (UA-A): BYU Cougars-STOUT, Zac 6-4; POVEY, Skye 5-5; DAVIS, Michael 7-1; BILLS, Craig 4-1; LEUTA-DOUYERE 1-4; KAUFUSI, Bronso 3-1; LEAVITT, Dallin 1-3; ALISA, Mike 1-3; PREATOR, Jordan 2-1; TAKITAKI, Sione 1-2; HEDER, Austin 1-2; FUA, Alani 0-3; PEARSON, Colby 1-1; KAUTALI, Teu 1-1; PECK, Remington 0-2; TUILOMA, Travis 0-2; PIKULA, Manoa 1-0; TAELE, Logan 1-0; HINE, Adam 1-0; MAHINA, Devin 1-0; WARNER, FRED 0-1; ROWLEY, Graham 0-1. UConn-STEWART, Graham 5-6; VANN, Marquise 5-6; ASHIRU, Jeffers 4-7; ADAMS, Andrew 5-3; JONES, Byron 2-3; FRANK, Reuben 0-5; JOSEPH, Junior 1-3; SUMMERS, Jamar 2-1; ADEYEMI, Kenton 2-1; MELIFONWU, Obi 2-1; MCBRYDE, B.J. 0-3; FATUKASI, Foley 2-0; MYERS, Mikal 1-1; WILLIMAS, Jhavo 1-1; CAMPENNI, Julia 0-2; ORMSBY, Cole 1-0; THOMAS, Noel 1-0; MARDER, Ellis 1-0; WALSH, Matthew 1-0; STAPLETON, Cam 0-1; HICKS, Jon 0-1; GREEN, John 0-1.

BYU Cougars	UCc

Pos	##	OFFENSE	Pos	##	OFFENSE
WR	10	MATHEWS,Mitch	WR	4	FOXX, Deshon
WR	9	LESLIE, Jordan	WR	85	DAVIS, Geremy
LT	71	LAPUAHO,Ului	LT	71	LEVY, Richard
LG	67	JOHNSON,Kyle	LG	65	CRUZ, Gus
С	56	KOROMA, Tejan	C	73	MATEAS, Alex
RG	74	STRINGHAM, Broc	RG	60	SAMRA, Tyler
RT	57	WESLEY, De'Ondr	RT	78	GIFFORD, Dalton
QB	4	HILL, Taysom	TE	49	MCQUILLAN, Sean
WR	87	JUERGENS, Mitch	QB	12	COCHRAN, Casey
FB	33	LASIKE,Paul	TB	44	DELORENZO, Max
TE	84	MAHINA, Devin	FB	34	CLAX, Jazzmar
Pos	##	DEFENSE	Pos	##	DEFENSE
DE	92	ROWLEY,Graham	DE	56	PRUITT, Angelo
					PRUITT, Angelo MCBRYDE, B.J.
DE	92	ROWLEY,Graham	DE	56	PRUITT, Angelo
DE NT	92 91	ROWLEY,Graham TUILOMA,Travis	DE DT	56 97	PRUITT, Angelo MCBRYDE, B.J.
DE NT DE	92 91 44	ROWLEY,Graham TUILOMA,Travis PECK,Remington	DE DT NG	56 97 90	PRUITT, Angelo MCBRYDE, B.J. CAMPENNI, Julia FRANK, Reuben STEWART, Graham
DE NT DE LB	92 91 44 5	ROWLEY,Graham TUILOMA,Travis PECK,Remington FUA,Alani STOUT,Zac LEUTA-DOUYERE	DE DT NG DE	56 97 90 47	PRUITT, Angelo MCBRYDE, B.J. CAMPENNI, Julia FRANK, Reuben
DE NT DE LB LB	92 91 44 5 47	ROWLEY,Graham TUILOMA,Travis PECK,Remington FUA,Alani STOUT,Zac	DE DT NG DE LB	56 97 90 47 2	PRUITT, Angelo MCBRYDE, B.J. CAMPENNI, Julia FRANK, Reuben STEWART, Graham
DE NT DE LB LB LB	92 91 44 5 47 43	ROWLEY,Graham TUILOMA,Travis PECK,Remington FUA,Alani STOUT,Zac LEUTA-DOUYERE	DE DT NG DE LB LB	56 97 90 47 2 32	PRUITT, Angelo MCBRYDE, B.J. CAMPENNI, Julia FRANK, Reuben STEWART, Graham ASHIRU, Jeffers
DE NT DE LB LB LB	92 91 44 5 47 43 90	ROWLEY,Graham TUILOMA,Travis PECK,Remington FUA,Alani STOUT,Zac LEUTA-DOUYERE KAUFUST,Bronso	DE DT NG DE LB LB	56 97 90 47 2 32 46	PRUITT, Angelo MCBRYDE, B.J. CAMPENNI, Julia FRANK, Reuben STEWART, Graham ASHIRU, Jeffers VANN, Marquise
DE NT DE LB LB LB LB	92 91 44 5 47 43 90 15	ROWLEY, Graham TUILOMA, Travis PECK, Remington FUA, Alani STOUT, Zac LEUTA-DOUYERE KAUFUSI, Bronso DAVIS, Michael PREATOR, Jordan	DE DT NG DE LB LB LB CB	56 97 90 47 2 32 46 16	PRUITT, Angelo MCBRYDE, B.J. CAMPENNI, Julia FRANK, Reuben STEWART, Graham ASHIRU, Jeffers VANN, Marquise JONES, Byron
DE NT DE LB LB LB DB	92 91 44 5 47 43 90 15 2J	ROWLEY, Graham TUILOMA, Travis PECK, Reminigton FUA, Alani STOUT, Zac LEUTA-DOUYERE KAUFUSI, Bronso DAVIS, Michael	DE DT NG DE LB LB CB S	56 97 90 47 2 32 46 16 20	PRUITT, Angelo MCBRYDE, B.J. CAMPENNI, Julia FRANK, Reuben STEWART, Graham ASHIRU, Jeffers VANN, Marquise JONES, Byron MELIFONWU, Obi

BYU Cougars: OH-STEWART,Christ, 0B-JACKSON,Harvey, 1C-NACUA,Kai, 1-APO,Ross, 2-LEAVITT,Dallin, 3-PEARSON,Colby, 11-HOUK,Terenn, 13-HENDERSON,Kurt, 17-BADGER, Chris, 22-PIKULA,Manoa, 23-ARELLANO,Scott, 24-BROWN,Algernon, 25-KAUTAI,Teu, 26-CARTER,Nate, 27-SAMBON,Trevor, 28-HINE,Adam, 30-WADSWORTH,Mike, 34-HOR,FRED, 35-FONUA,Kavika, 41-HEDER,Austin, 42-ALISA,Mike, 45-HO CHING,Toloa, 48-LAULILE,Tomasi, 49-EGBERT,Jordan, 50-FUSI,Edward, 53-TAKITAKI,Sione, 55-KERSLEY,Brayd, 62-TAELE,Logan, 70-ALLETTO,Terran, 75-WILCOX,Brad, 78-KANUCH,Tuni, 82-ZIOLKOWSKI,Jak, 86-DYE,Trey, 96-O'MARY,Kevin.

UConn: 1B-DEBERRY, Chris, 1G-STAPLETON, Cam, 1-BRADLEY, Dhamee, 2A-NEWSOME, Arkeel, 3-JOHNSON, Ron, 5-THOMAS, Noel, 7-GREEN, John, 9-ABRAMS, Kamal, 10-WHITMER, Chan, 15-CARREZOLA, Luke, 17-PUYOL, Bobby, 16-LEMLLE, Brian, 19-MABORE, Ellis, 21-SUMMERS, Jamer, 23-LEE, Junior, 26-MARNINER, Josh, 28-E-LOYD, Jordan, 36-WALSH, Matthew, 39-JOSEPH, Junior, 42-WAIN, Justin, 54-STEPHENS, Omain, 55-HICKS, Jon, 57-OMKSY, Cole, 59-DIGGS, Vontae, 62-HORNINS, Tommy, 63-CROZIER, Ryan, 66-MANCO, Dominick, 70-BOCKELOH, Kyle, 77-RUTHERPORD, Tre, 80-WYERS, Tommy, 82-FEAGLES, Blake, 86-BLOOM, Alec, 92-MYERS, Mikal, 93-FATUKASI, Foley, 95-ADEYEMI, Kenton.

# Box Score (Final) 2014 BYU Cougars BYU Cougars vs No. 25 Texas (Sep 06, 2014 at Austin, Texas)

Score by Quarters	1	2	3	4	Total
BYU Cougars	3	3	28	7	41
No. 25 Texas	0	0	7	0	7

	DIU	UI
FIRST DOWNS	28	15
RUSHES-YARDS (NET)	60-248	35-82
PASSING YDS (NET)	181	176
Passes Att-Comp-Int	28-18-1	31-20-1
TOTAL OFFENSE PLAYS-YARDS	88-429	66-258
Fumble Returns-Yards	0-0	1-4
Punt Returns-Yards	4-24	1-6
Kickoff Returns-Yards	1-19	7-142
Interception Returns-Yards	1-30	1-0
Punts (Number-Avg)	4-47.2	8-42.6
Fumbles-Lost	2-1	3-3
Penalties-Yards	6-40	6-64
Possession Time	34:13	25:47
Third-Down Conversions	6 of 15	3 of 15
Fourth-Down Conversions	1 of 2	1 of 2
Red-Zone Scores-Chances	6-6	1-2
Sacks By: Number-Yards	3-18	6-35

RUSHING: BYU Cougars-HILL, Taysom 24-99; WILLIAMS, Jamaa 19-89; HINE, Adam 4-29; BROWN, Algernon 6-29; CARTER, Nate 3-4; LASIKE, Paul 1-2; Team 3-minus 4. No. 25 Texas-Gray, Johnathan 14-47; Brown, Malcolm 14-28; Swoopes, Tyrone 7-7.

PASSING: BYU Cougars-HILL.Taysom 18-28-1-181, No. 25 Texas-Swoopes, Tyrone 20-31-1-176.

RECEIVING: BYU Cougars-LESLIE, Jordan 7-85; BROWN, Algernon 4-40; MATHEWS, Mitch 4-24; HOUK, Terenn 1-14; WILLIAMS, Jamaa 1-12; MAHINA, Devin 1-6. No. 25 Texas-Harris, John 8-77; Shipley, Jaxon 5-36; Johnson, Marcus 2-20; Swaim, Geoff 2-14; Joe, Lorenzo 1-22; Gray, Johnathan 1-5; Brown, Malcolm 1-2.

INTERCEPTIONS: BYU Cougars-ALISA, Mike 1-30. No. 25 Texas-Diggs, Quandre 1-0

FUMBLES: BYU Cougars-WILLIAMS, Jamaa 1-0; HILL, Taysom 1-1. No. 25 Texas-Harris, John 1-1; Gray, Johnathan 1-1; Johnson, Marcus 1-1.

BYU Cougars (2-0) vs. No. 25 Texas (1-1)
Date: Sep 06, 2014 • Site: Austin, Texas • Stadium: DKR Texas Memorial
Attendance: 93463

Kickoff time: 6:36 PM • End of Game: 9:54 PM • Total elansed time: 3:18 Nickori (Inte: 0:30 m = End of Jame: 9:30 m = 1 (do led paped Unite: 3:30 m)

Officials: Referee: Mike Defee; Umpire: Robert Richeson; Linesman: Al Green;
Line judge: Walt Coleman; Back judge: Terry White; Field judge: Nick Lave;
Side judge: Shane Standley; Alternate: Carlos Owens;
Temperature: 95 • Wind: SE 9 mph • Weather: Sunny; 39% humidity SACKS (UA-A): BYU Cougars-FUA.Alani 1-0: PREATOR, Jordan 1-0: LEAVITT, Dallin 1-0, No. 25 Texas-Brown, Malcom 2-1; Davis, Shiro 1-1; Reed, Cedric 0-1; Edmond, Steve 0-1; Bluiett, Caleb 0-1; Hicks, Jordan

TACKLES (UA-A): BYU Cougars-LEAVITT, Dallin 6-1; STOUT, Zac 5-1; DANIEL, Roberts 5-1; PREATOR, Jordan 5-0; FUA, Alani 3-2; TAELE, Logan 4-0; BILLS, Craig 4-0; PIKULA, Manoa 3-1; ALISA, Mike 3-1; DAVIS, Michael 2-2; HEDER, Austin 2-0; JACKSON, Harvey 2-0; LEUTA-DOUYERE 1-1; TAUTU, Sae 1-1; ROWLEY, Graham 1-1; JOHNSON, Marque 1-1; TAKITAKI, Sione 1-1; PECK, Remington 1-1; KAUFUSI, Bronso 1-0; LAPUAHO, Julii 1-0; WARNER, FRED 0-1; NACUA, Kai 0-1; POVEY, Skye 0-1. No. 25 Texas-Hicks, Jordan 5-6; Brown, Malcom 5-5; Edmond, Steve 3-7; Thompson, Mykke 6-2; Bluiett, Caleb 3-3; Diggs, Quandre 4-1; Echols, Bryson 4-1; Jackson, Desmon 4-1; Davis, Shiro 2-3; Haines, Dylan 1-4; Colbert, Adrian 4-0; Boyette Jr., Pa 1-2; Reed, Cedric 1-2; Thomas, Duke 2-0; Cottrell, Bryce 1-1; Beck, Andrew 1-1; Jinkens, Peter 0-2; Ridgeway, Hassa 0-2; Santos, Dalton 1-0; Swoopes, Tyrone 1-0; Cobbs, Demarco 0-1.

#### **Game Starters:**

#### **BYU Cougars**

Pos ## OFFENSE

#### No. 25 Texas

Dos ## OFFENSE

POS	##	UFFENSE	POS	##	UFFENSE
TE	84	MAHINA,Devin	WRH	8	Shipley, Jaxon
LT	71	LAPUAHO,Ului	WRZ	7	Johnson, Marcus
LG	67	JOHNSON,Kyle	TE	82	Swaim, Geoff
C	56	KOROMA, Tejan	RT	76	Perkins, Kent
RG	74	STRINGHAM,Broc	RG	74	Doyle, Taylor
RT	57	WESLEY,De'Ondr	C	50	Raulerson, Jake
QB	4	HILL,Taysom	LG	66	Flowers, Sedric
RB	21	WILLIAMS,Jamaa	LT	65	Hutchins, Marcu
FB	33	LASIKE,Paul	WRX	9	Harris, John
WR	10	MATHEWS, Mitch	QB	18	Swoopes, Tyrone
WR	9	LESLIE,Jordan	TB	28	Brown, Malcolm
Pos	##	DEFENSE	Pos	##	DEFENSE
Pos LE	## 92	ROWLEY, Graham	Pos SE	## 88	Reed, Cedric
		ROWLEY,Graham JOHNSON,Marque			Reed, Cedric Brown, Malcom
LE	92	ROWLEY, Graham	SE	88	Reed, Cedric
LE NT	92 99	ROWLEY,Graham JOHNSON,Marque	SE DT	88 90	Reed, Cedric Brown, Malcom
LE NT RE	92 99 44	ROWLEY,Graham JOHNSON,Marque PECK,Remington	SE DT DTN	88 90 99	Reed, Cedric Brown, Malcom Jackson, Desmon
LE NT RE SLB	92 99 44 5	ROWLEY,Graham JOHNSON,Marque PECK,Remington FUA,Alani STOUT,Zac LEUTA-DOUYERE	SE DT DTN FE	88 90 99 1	Reed, Cedric Brown, Malcom Jackson, Desmon Davis, Shiro
LE NT RE SLB MLB	92 99 44 5 47	ROWLEY,Graham JOHNSON,Marque PECK,Remington FUA,Alani STOUT,Zac	SE DT DTN FE MLB	88 90 99 1 33	Reed, Cedric Brown, Malcom Jackson, Desmon Davis, Shiro Edmond, Steve
LE NT RE SLB MLB BLB	92 99 44 5 47 43	ROWLEY,Graham JOHNSON,Marque PECK,Remington FUA,Alani STOUT,Zac LEUTA-DOUYERE	SE DT DTN FE MLB WLB	88 90 99 1 33 3 26 6	Reed, Cedric Brown, Malcom Jackson, Desmon Davis, Shiro Edmond, Steve Hicks, Jordan
LE NT RE SLB MLB BLB WLB	92 99 44 5 47 43 90	ROWLEY,Graham JOHNSON,Marque PECK,Remington FUA,Alani STOUT,Zac LEUTA-DOUYERE KAUFUSI,Bronso	SE DT DTN FE MLB WLB S CB FS	88 90 99 1 33 3 26	Reed, Cedric Brown, Malcom Jackson, Desmon Davis, Shiro Edmond, Steve Hicks, Jordan Colbert, Adrian
LE NT RE SLB MLB BLB WLB FC	92 99 44 5 47 43 90 15 0E 20	ROWLEY, Graham JOHNSON, Marque PECK, Remington FUA, Alani STOUT, Zac LEUTA-DOUVERE KAUFUSI, Bronso DAVIS, Michael DANIEL, Roberts BILLS, Craig	SE DT DTN FE MLB WLB S CB FS S	88 90 99 1 33 3 26 6	Reed, Cedric Brown, Malcom Jackson, Desmon Davis, Shiro Edmond, Steve Hicks, Jordan Colbert, Adrian Diggs, Quandre
LE NT RE SLB MLB BLB WLB FC BC	92 99 44 5 47 43 90 15 0E	ROWLEY, Graham JOHNSON, Marque PECK, Remington FUA, Alani STOUT, Zac LEUTA-DOUYERE KAUFUSI, Bronso DAVIS, Michael DANIEL, Roberts	SE DT DTN FE MLB WLB S CB FS	88 90 99 1 33 3 26 6 2	Reed, Cedric Brown, Malcom Jackson, Desmon Davis, Shiro Edmond, Steve Hicks, Jordan Colbert, Adrian Diggs, Quandre Thompson, Mykke

BYU Cougars: 0B-JACKSON, Harvey, 0H-STEWART, Christ, 1-APO, Ross, 2J-PREATOR, Jordan, 3G-HINDS, Troy, 6-JOHNSON, JORDAN, 7-POVEY, Skye, 11-HOUK, Terenn, 12-MACIJA, Kai, 17-BADGER, Chris, 18-NELSON, Keanu, 19-BLACKMON, Devon, 22-PIKULA, Manoa, 23-ARELLANO, Scott, 24-BROWN, Algernon, 25-KAUTAI, Teu, 26-CARTER, Nate 27-SAMSON, Trevor, 28-HINE, Adam, 29-MIKKELSEN, Andre, 30-WADSWORTH, Mike, 31-TAUTU, Sae, 34-WARNER, FRED, 41-HEDER, Austin, 42-ALISA, Mike, 48-LAULILE, Tomasi, 50-FUSI, Edward, 53-TAKITAKI, Sione, 55-KEARSLEY, Brayd, 59-LANGI, Harvey, 62-TAELE, Logan, 70-ALIETTO, Terran, 75-WILCOX, Brad, 77-YECK, Michael, 78-KENCH, Tuni, 82-ZIOLKOWSKI, Jak, 86-DYE, Trey, 87-JUERGENS, Mitch, 91-TUILOMA, Travis, 94-TAUSINGA, Kesni, 96-O'MARY, Kevin.

No. 25 Texas: 1V-Vaccaro, Kevin, 2R-Rose, Nick, 4-Russ, William, 7C-Cobbs, Demarco, 8T-Templin, Ty, 11-Warrick, Jacore, 15-Erhols, Bryson, 19-Jinkens, Peter, 23-Johnson, Daje, 25-Davis, Antwuan, 30-Cole, Timothy, 31-Hall, Jason, 32-Gray, Johnathan, 36-De La Torre, Al, 37-Boyer, Nate, 40-Hughes, Naashon, 42-Bluiett, Caleb, 47-Beck, Andrew, 48-Cruciani, Domin, 55-Santos, Daton, 62-Riser, Curtis, 42-Bluiett, Caleb, 47-Beck, Andrew, 48-Cruciani, Domin, 55-Santos, Daton, 62-Riser, Curtis, 94-Norman, 48-Joe, Lorenzo, 85-McFarland, M.J., 91-Cottrell, Bryce, 93-Boyette Jr., Pa, 94-Norman, 48-y, 98-Ridgeway, Hassa.

2014 BYU FOOTBALL **BOX SCORES-16** 

## Box Score (Final) 2014 BYU Cougars Houston vs BYU Cougars (Sep 11, 2014 at Provo, Utah)

Score by Quarters	1	2	3	4	Total
Houston	0	15	0	10	25
BYU Cougars	16	7	3	7	33

	HOU	BYU
FIRST DOWNS	18	32
RUSHES-YARDS (NET)	13-9	62-323
PASSING YDS (NET)	315	200
Passes Att-Comp-Int	53-31-0	34-21-2
TOTAL OFFENSE PLAYS-YARDS	66-324	96-523
Fumble Returns-Yards	1-28	0-0
Punt Returns-Yards	0-0	3-16
Kickoff Returns-Yards	6-93	3-78
Interception Returns-Yards	2-0	0-0
Punts (Number-Avg)	6-41.5	3-38.3
Fumbles-Lost	0-0	2-1
Penalties-Yards	8-83	11-99
Possession Time	24:30	35:30
Third-Down Conversions	6 of 16	10 of 18
Fourth-Down Conversions	0 of 0	1 of 2
Red-Zone Scores-Chances	4-4	5-5
Sacks By: Number-Yards	4-18	2-4

RUSHING: Houston-FARROW, Kenneth 3-7; O'KORN, John 6-3; WARD Jr., Greg 1-0; JACKSON, Ryan 3-minus 1. BYU Cougars-HILL, Taysom 26-160; WILLIAMS, Jamaa 28-139; LASIKE, Paul 3-21; HINE, Adam 3-6; ARELLANO, Scott 1-minus 1; Team 1-minus 2.

PASSING: Houston-O'KORN, John 30-52-0-307; WARD Jr., Greg 1-1-0-8. BYU Cougars-HILL, Taysom 21-34-2-200.

RECEIVING: Houston-SPENCER, Daniel 10-133; GREENBERRY, D. 6-74; FARROW, Kenneth 5-25; AMBLES, M. 3-32; WARD Jr., Greg 3-24; JACKSON, Ryan 2-4; AYERS, Demarcus 1-14; BEADLE, Wayne 1-9. BYU Cougars-LESLIE, Jordan 6-79; MATHEWS, Mitch 4-22; LASIKE, Paul 2-8; DYE, Trey 2-4; JUERGENS, Mitch 1-38; MAHINA, Devin 1-16; HENDERSON, Kurt 1-11; WILLIAMS, Jamaa 1-9; HOUK, Terenn 1-7; HINE, Adam 1-5; BLACKMON, Devon 1-1.

INTERCEPTIONS: Houston-MBU, Joey 1-0; STEWART, Trevon 1-0. BYU Cougars-None

FUMBLES: Houston-None. BYU Cougars-JUERGENS, Mitch 1-1; HILL, Taysom 1-0.

Houston (1-2) vs. BYU Cougars (3-0)

Date: Sep 11, 2014 • Site: Provo, Utah • Stadium: LaVell Edwards Attendance: 57630

Kickoff time: 7:02 • End of Game: 10:23 • Total elapsed time: 3:21 Officials: Referee: Todd LaPenta; Umpire: Richard Feeney; Linesman: Jon Stabile; Line judge: Kevin Codey; Back judge: Victor Firth; Field judge: Glenn Crowther; Side judge: Jeremy Lomax;

SACKS (UA-A): Houston-MBU, Joey 1-0; MATHEWS, D. 1-0; ADAMS, Matthew 1-0; BOWSER, Tyus 1-0. BYU

TACKLES (UA-A): Houston-MATHEWS, D. 14-0; OLIPHANT, Efrem 7-5; TAYLOR, Steven 6-4; McDONALD, A. 7-2; STEWART, Trevon 5-3; SINGLETON, B.J. 3-2; HARRIS, Trevor 2-2; EILAND, Eric 2-2; STANSBURY, G. 2-2; JACKSON, W. 3-0; WILSON, Brandon 3-0; HIGHTOWER, Lee 2-1; CUMMINGS, Ty 2-0; FARLEY, J. 2-0; MBU, Joey 1-1; ADAMS, Matthew 1-0; WILSON, Howard 1-0; BOWSER, Tyus 1-0; JACKSON, C. 1-0; WALKER, Turon 0-1; ROS, Shane 0-1; STICE, Luke 0-1; HOLLIMON, R. 0-1; MARK, Tomme 0-1; FRESE, Nolan 0-1. BYU Cougars-BILLS,Craig 6-1; FUA,Alani 5-2; POVEY,Skye 4-1; KAUTAI,Teu 4-1; STOUT,Zac 3-1; PIKULA,Manoa 3-1; LEAVITI, Jallia 2-2; JOHNSON,JORDAN 2-0; ALISA,Mike 2-0; JACKSON, Marvey 2-0; TAKTAKI,Sione 1-1; ROWLEY,Graham 1-1; HINDS,Troy 1-0; WARNER,FRED 1-0; LAPUAHO,Ului 1-0; DANIEL,Roberts 1-0; LITLA-DOILYEE 0-1 LEUTA-DOUYERE 0-1.

#### Game Starters:

#### **BYU Cougars**

Pos	##	OFFENSE	Pos	##	OFFENSE
LT	68	CROSS, Travis	WR	10	MATHEWS,Mitch
LG	63	DEW, Ben	WR	9	LESLIE, Jordan
C	58	REDMAN, Bryce	TE	84	MAHINA, Devin
RG	74	HARPER, Rowdy	LT	71	LAPUAHO,Ului
RT	60	COOPER, Alex	LG	67	JOHNSON, Kyle
Υ	3	GREENBERRY, D.	C	56	KOROMA, Tejan
X	10	AYERS, Demarcus	RG	74	STRINGHAM, Broc
Н	4	SPENCER, Daniel	RT	57	WESLEY, De'Ondr
Z	1	WARD Jr., Greg	QB	4	HILL, Taysom
QB	5	O'KORN, John	ŘВ	21	WILLIAMS, Jamaa
ŘВ	35	FARROW, Kenneth	WR	87	JUERGENS, Mitch
Pos	##	DEFENSE	Pos	##	DEFENSE
Pos DE	<b>##</b>	STANSBURY, G.	Pos LE	## 92	DEFENSE ROWLEY,Graham
DE	72	STANSBURY, G.	LE	92	ROWLEY, Graham
DE DT	72 92	STANSBURY, G. MBU, Joey	LE NT	92 91	ROWLEY,Graham TUILOMA,Travis
DE DT DT	72 92 93	STANSBURY, G. MBU, Joey SINGLETON, B.J. EILAND, Eric	LE NT RE	92 91 44	ROWLEY,Graham TUILOMA,Travis PECK,Remington
DE DT DT DE	72 92 93 2C	STANSBURY, G. MBU, Joey SINGLETON, B.J.	LE NT RE SLB	92 91 44 5	ROWLEY, Graham TUILOMA, Travis PECK, Remington FUA, Alani
DE DT DT DE CB	72 92 93 2C 26	STANSBURY, G. MBU, Joey SINGLETON, B.J. EILAND, Eric WILSON, Brandon	LE NT RE SLB MLB	92 91 44 5 47	ROWLEY,Graham TUILOMA,Travis PECK,Remington FUA,Alani STOUT,Zac
DE DT DT DE CB MLB	72 92 93 2C 26 49	STANSBURY, G. MBU, Joey SINGLETON, B.J. EILAND, Eric WILSON, Brandon MATHEWS, D.	LE NT RE SLB MLB BLB	92 91 44 5 47 22	ROWLEY,Graham TUILOMA,Travis PECK,Remington FUA,Alani STOUT,Zac PIKULA,Manoa
DE DT DT DE CB MLB SLB	72 92 93 2C 26 49 50	STANSBURY, G. MBU, Joey SINGLETON, B.J. EILAND, Eric WILSON, Brandon MATHEWS, D. OLIPHANT, Efrem	LE NT RE SLB MLB BLB WLB	92 91 44 5 47 22 42	ROWLEY,Graham TUILOMA,Travis PECK,Remington FUA,Alani STOUT,Zac PIKULA,Manoa ALISA,Mike
DE DT DT DE CB MLB SLB CB	72 92 93 2C 26 49 50	STANSBURY, G. MBU, Joey SINGLETON, B.J. EILAND, Eric WILSON, Brandon MATHEWS, D. OLIPHANT, Efrem HIGHTOWER, Lee	LE NT RE SLB MLB BLB WLB FC	92 91 44 5 47 22 42 15	ROWLEY, Graham TUILOMA, Travis PECK, Remington FUA, Alani STOUT, Zac PIKULA, Manoa ALISA, Mike DAVIS, Michael

Houston: 1A-HINES, D'Juan, 3C-DANIELS, Hayden, 3D-BULLARD, Kyle, 5A-WALKER, Turon, 6-WILSON, Howard, 7A-OKAFOR, Emeka, 8-TUCKER, Caleb, 9-ADAMS, Matthew, 17-JACKSON, C., 19-ROS, Shane, 21-AMBLES, M., 22-JACKSON, Ryan, 28-WHITE, Tyler, 30-FOSTER, Earl, 31-PIPER, Logan, 34-HOLLIMON, R., 36-FRUGE, Momiluis, 37-STICE, Luke, 38-SEIBERT, Dylan, 39-AIKENS, Steven, 41-TAYLOR, Steven, 44-ROBERTS, E., 45-MCLLOSKEY, T., 46-HARRIS, Trevor, 47-CUMMINGS, Ty, 53-RFESE, Nolan, 75-CLIVER, Marcus, 59-THOMAS, Josh, 81-BOWSER, Tyus, 84-BEADLE, Wayne, 88-DUNBAR, Steven, 94-MALVEAUX, C., 95-MARK, Tomme, 96-FARLEY, J.

BYU Cougars: 0B-JACKSON,Harvey, 1-APO,Ross, 2J-PREATOR,Jordan, 3-PEARSON,Colby, 3G-HINDS,Troy,
6-JOHNSON,JORDAN, 7-POVEY,Skye, 11-HOUK, Terenn, 12-NACUA, Kai, 13-HENDERSON,Kurt, 17-BADGER,Chris,
19-BIACKMON, Devon, 23-ARELLANO,Scott, 25-KAUTAI,Teu 27-SAMSON, Trevor, 28-HINE, Adam, 29-MIKKELSEN,Andre,
30-WADSWORTH,Mike, 31-TALITU,Sae, 33-LASIKE, Paul, 34-WARNER, PRED, 37-JONES, Grant, 41-HEDER, Austin,
43-HEUTA-DUYERE, 48-LAULLE,Tomasi, 53-TAKITAKI,Sione, 59-LANGI,Harvey, 62-TAELE,Logan, 72-MATHEWS,Ryker,
75-WILCOX,Brad, 78-KANUCH,Tuni, 85-SAMPSON,Bryan, 86-DYE,Trey, 96-O'MARY,Kevin, 99-JOHNSON,Marque.

## Box Score (Final) 2014 BYU Cougars Virginia vs BYU Cougars (Sep 20, 2014 at Provo, Utah)

Score by Quarters	1	2	3	4	Total
Virginia	7	9	0	17	33
BYU Cougars	3	10	14	14	41

Qtr	Time	Scoring	play
1 04	12.F4	1/A Law	the early

 Time
 Scoring play

 13:54
 VA - Lambert, G 1 yd run (Frye, 1 kick), 3-53 1:06

 05:10
 BYU - SAMSON,Trevor 28 yd field goal, 10-66 3:00

 14:55
 VA - Frye, 1 23 yd field goal, 12-69 5:15

 13:48
 BYU - LESLEI, Jordan 8 yd pass from HILL, Taysom (SAMSON,Trevor kick), 5-75 1:07

 09:43
 VA - Frye, 1 41 yd field goal, 10-39 4:05

 04:39
 BYU - SAMSON, Trevor 37 yd field goal, 4-4 1:00

 00:00
 VA - Frye, 1 22 yd field goal, 16-70 4:39

 09:02
 BYU - HILL, Taysom 15 yd run (SAMSON, Trevor kick), 6-49 1:43

 02:23
 BYU - WILLIAMS, Jamaa 2 yd run (SAMSON, Trevor kick), 10-73 2:05

 12:14
 VA - Frye, 1 46 yd field goal, 12-46 5:09

 10:17
 BYU - JURRGENS, Mitch 50 yd pass from HILL, Taysom (SAMSON, Trevor kick), 6-66 1:49

 08:06
 VA - Shepherd, K 9 yd run (Frye, 1 kick), 9-75 2:11

 08:10
 WA - Shepherd, K 9 yd run (Frye, 1 kick), 9-75 2:11

 08:10
 WA - Dockins, K 11 yd pass from Johns, M (Frye, 1 kick), 13-98 3:33

3rd

BYU FIRST DOWNS
RUSHES-YARDS (NET)
PASSING YDS (NET)
Passes Att-Comp-Int 16 37-145 187 23-13-0 60-332 0-0 1-25 44-192 327 58-35-1 102-519 0-0 2-8 TOTAL OFFENSE PLAYS-YARDS Fumble Returns-Yards Punt Returns-Yards Kickoff Returns-Yards 4-83 3-132 Interception Returns-Yards 0-0 3-50.7 1-32 5-55.0 Punts (Number-Avg) 2-1 8-86 40:55 10 of 22 2 of 4 5-5 Fumbles-Lost Fumbles-Lost Penalties-Yards Possession Time Third-Down Conversions Fourth-Down Conversions Red-Zone Scores-Chances Sacks By: Number-Yards 1-0 12-133 19:05 6 of 14 0 of 0 5-5 0-0

RUSHING: Virginia-Shepherd, K 14-73; Lambert, G 5-49; Parks, K 11-24; Johns, M 3-22; Mizzell, T 8-16; Jennings, D 3-8 BYU Cougars-HILL, Taysom 17-72; WILLIAMS, Jamaa 13-68; LASIKE, Paul 2-5; JUERGENS, Mitch 1-3; HINE, Addam 1-0; Team 3-minus 3.

5-5 2-11

PASSING: Virginia-Lambert, G 21-35-1-188; Johns, M 14-23-0-139. BYU Cougars-HILL, Taysom 13-23-0-187.

RECEIVING: Virginia-Gooch, M 6-65; Parks, K 6-33; Severin, C 4-58; Dowling, D 4-36; Levrone, A 3-46; Jennings, D 3-35; Johnson, K 3-21; Mizzell, T 2-10; Shepherd, K 2-4; Dockins, K 1-11; Burns, R 1-8. BYU Cougars-LESLEJ.

INTERCEPTIONS: Virginia-None. BYU Cougars-DANIEL,Roberts 1-32.

FUMBLES: Virginia-Shepherd, K 1-0; Lambert, G 1-1. BYU Cougars-HILL, Taysom 1-0.

Virginia (2-2) vs. BYU Cougars (4-0) Date: Sep 20, 2014 • Site: Provo, Utah • Stadium: LaVell Edwards Attendance: 59023

Kickoff time: 1:35 pm • End of Game: 05:15 pm • Total elapsed time: 3:40
Officials: Referee: Jerry Magallane; Umpire: Terrence Ramsey; Linesman: Kavin McGrath;
Line judge: Tommy Ciles; Back judge: Robert Luklan; Filed judge: Bill Dolbow;
Side judge: Michael McCarth;
Temperature: 73 • Wind: N 6mph • Weather: Sunny and clear

SACKS (UA-A): Virginia-Coley, H 0-1; Harold, E 0-1; Valles, M 1-0. BYU Cougars-None

TACKLES (UA-A): Virginia-Blanding, Q 7-1; Romero, D 6-2; Harris, A 2-4; Valles, M 3-2; Phelps, B 4-0; Harold, E 1-3; Dean, D 3-0; Canady, M 2-1; Coley, H 1-2; Hoskey, D 1-0; Moore, M 1-0; Kiser, M 1-0; Dowling, D 1-0; Sims, D 1-0; Wilkins, D 0-1; Corney, T 0-1; Moore, K 0-1. BYU Cougars-BILLS, Craig 5-5; FUA, Alani 8-1; POVEY, Skye 7-2; STOUTI, Zac 5-2; LEUTA-DOUYERE 5-1; TAUTU, Sae 4-1; LEAVITT, Dallin 3-2; PIKULA, Manoa 3-2; DANIEL, Roberts 4-0; JOHNSON, JORDAN 2-2; WARNER, FRED 3-0; TUILOMA, Travis 2-0; TAKLTAKI, Sione 2-0; LAULILE, Tomasi 1-1; JOHNSON, Marque 1-1; ROWLEY, Graham 1-1; DAVIS, Michael 1-0; MIKKELSEN, Andre 1-0; HINDS, Troy 1-0; Team 1-0; JACKSON, Harvey 1-0; KAUTAI, Teu 1-0; ALISA, Mike 1-0; PREATOR, Jordan 1-0; PECK, Remington 0-1.

#### Game Starters:

Pos ## OFFENSE

#### Virginia

#### BYU Cougars

Pos ## OFFENSE

WR	6	Jennings, D	WR	10	MATHEWS, Mitch
LT	76	Mooney, M	WR	9	LESLIE, Jordan
LG	63	Doull, R	IR	87	JUERGENS, Mitch
C	65	Burbank, R	LT	71	LAPUAHO, Ului
RG	74	Davis, C	LG	67	JOHNSON, Kyle
RT	72	Smith, E	C	56	KOROMA, Tejan
TE	49	Swanson, Z	RG	74	STRINGHAM, Broc
QB	11	Lambert, G	RT	57	WESLEY, De'Ondr
TB	25	Parks, K	QB	4	HILL,Taysom
WR	17	Gooch, M	WR	11	HOUK,Terenn
WR	9S	Severin, C	FB	33	LASIKE,Paul
Pos	##	DEFENSE	Pos	##	DEFENSE
Pos DE	32	Moore, M	Pos LE	## 92	ROWLEY, Graham
	32 55				
DE	32 55 5	Moore, M	LE	92 91 44	ROWLEY,Graham TUILOMA,Travis PECK,Remington
DE DT CB DE	32 55 5 7	Moore, M Dean, D Harris, T Harold, E	LE NT RE SLB	92 91 44 5	ROWLEY, Graham TUILOMA, Travis PECK, Remington FUA, Alani
DE DT CB DE SLB	32 55 5 7 88	Moore, M Dean, D Harris, T Harold, E Valles, M	LE NT RE SLB MLB	92 91 44 5 47	ROWLEY,Graham TUILOMA,Travis PECK,Remington FUA,Alani STOUT,Zac
DE DT CB DE SLB MLB	32 55 5 7 88 44	Moore, M Dean, D Harris, T Harold, E Valles, M Coley, H	LE NT RE SLB MLB BLB	92 91 44 5 47 42	ROWLEY,Graham TUILOMA,Travis PECK,Remington FUA,Alani STOUT,Zac ALISA,Mike
DE DT CB DE SLB MLB WLB	32 55 5 7 88 44 13	Moore, M Dean, D Harris, T Harold, E Valles, M Coley, H Romero, D	LE NT RE SLB MLB BLB WLB	92 91 44 5 47 42 43	ROWLEY,Graham TUILOMA,Travis PECK,Remington FUA,Alani STOUT,Zac ALISA,Mike LEUTA-DOUYERE
DE DT CB DE SLB MLB WLB CB	32 55 5 7 88 44 13 21	Moore, M Dean, D Harris, T Harold, E Valles, M Coley, H Romero, D Phelps, B	LE NT RE SLB MLB BLB WLB FC	92 91 44 5 47 42 43 6	ROWLEY,Graham TUILOMA,Travis PECK,Remington FUA,Alani STOUT,Zac ALISA,Mike LEUTA-DOUYERE JOHNSON,JORDAN
DE DT CB DE SLB MLB WLB CB	32 55 7 88 44 13 21 3	Moore, M Dean, D Harris, T Harold, E Valles, M Coley, H Romero, D Phelps, B Blanding, Q	LE NT RE SLB MLB BLB WLB FC BC	92 91 44 5 47 42 43 6 0E	ROWLEY, Graham TUILOMA, Travis PECK, Remington FUA, Alani STOUT, Zac ALISA, Mike LEUTA-DOUYERE JOHNSON, JORDAN DANIEL, Roberts
DE DT CB DE SLB MLB WLB CB FS SS	32 55 5 7 88 44 13 21 3 8	Moore, M Dean, D Harris, T Harold, E Valles, M Coley, H Romero, D Phelps, B Blandling, Q Harris, A	LE NT RE SLB MLB BLB WLB FC BC KAT	92 91 44 5 47 42 43 6 0E 2	ROWLEY,Graham TUILOMA,Travis PECK,Remington FUA,Alani STOUT,Zac ALISA,Mike LEUTA-DOUYERE JOHNSON,JORDAN DANIEL,Roberts LEAVITT,Dalliin
DE DT CB DE SLB MLB WLB CB	32 55 7 88 44 13 21 3	Moore, M Dean, D Harris, T Harold, E Valles, M Coley, H Romero, D Phelps, B Blanding, Q	LE NT RE SLB MLB BLB WLB FC BC	92 91 44 5 47 42 43 6 0E	ROWLEY, Graham TUILOMA, Travis PECK, Remington FUA, Alani STOUT, Zac ALISA, Mike LEUTA-DOUYERE JOHNSON, JORDAN DANIEL, Roberts

Virginia: 1F-Frye, I, 1W-Walker, D, 1K-Kamara, J, 2H-Hamm, D, 2-Garner, K, 2M-Marrs, D, 3V-Vozenilek, A, 4-Mizzell, T, 14-Levrone, A, 15-Johns, M, 19-Dowling, D, 22-Hoskey, D, 23-Shepherd, K, 28-Wahee, W, 29-Hill, D, 34-Moore, K, 38-Rainey, K, 40-Lee, D, 41-Wingo-Reeves, C, 42-Shirley, T, 43-Corney, T, 47-Croce, V, 50-Matteo, J, 51-Bardshaw, Z, 53-Kiser, M, 59-Hall, M, 61-Wallace, C, 62-Karl, S, 67-English, J, 71-McDonald, J, 75-Olanrewglu, S, 68-Donson, K, 87-Docknas, K, 69-Burns, R, 91-Sims, D, 93-Wilkins, D.

BYU Cougars: 0B-JACKSON,Harvey, 1-APO,Ross, 21-PREATOR,Jordan, 3-PEARSON,Colby, 3G-HINDS,Troy, 7-POVEY,Skye, 12-MACUA,Kai, 13-HENDERSON,Kurt, 15-DAVIS,Michael, 17-BADGER,Chris, 18-NELSON,Keanu, 19-BLACKMON,Devon, 21-WILLIAMS,Jamaa, 22-PIKULA,Manoa, 23-ARELLANO,Scott, 25-KAUTAI,Teu, 27-SAMSON,Trevor, 28-HINE,Admustry, 29-MIKKELSEN,Andre, 30-WADSWORTH,MIKe, 31-TAUTU,Sae, 34-WARNER,FRED, 35-FONUA,Kavika, 41-HEDER,Admustin, 48-LAULILE,Tomasi, 50-FUSI,Edward, 53-TAKITAKI,Sione, 59-LANGI,Harvey, 62-TAELE,Logan, 75-WILCOX,Brad, 78-KANUCH,Tuni, 82-ZIOLKOWSKI,Jak, 83-KESSLER,David, 84-MAHINA,Devin, 85-SAMPSON,Bryan, 96-O'MARY,Kevin, 99-JOHNSON,Marque.

2014 BYU FOOTBALL **BOX SCORES-17** 

#### Box Score (Final) 2014 BYU Cougars Utah State vs BYU Cougars (Oct 03, 2014 at Provo, Utah)

Score by Quarters	1	2	3	4	Total
Utah State	7	21	7	0	35
BYLL Cougars	7	7	3	3	20

ς	2tr	Time	Scori	ng	pla	y
1	st	13:44	BYU -	HIL	L,T	a

2nd 3rd

	USU	BYU
FIRST DOWNS	22	23
RUSHES-YARDS (NET)	46-136	34-154
PASSING YDS (NET)	321	271
Passes Att-Comp-Int	25-19-0	40-18-3
TOTAL OFFENSE PLAYS-YARDS	71-457	74-425
Fumble Returns-Yards	0-0	0-0
Punt Returns-Yards	0-0	3-9
Kickoff Returns-Yards	3-43	2-41
Interception Returns-Yards	3-55	0-0
Punts (Number-Avg)	7-38.6	4-36.5
Fumbles-Lost	1-1	1-1
Penalties-Yards	12-105	9-60
Possession Time	37:51	22:09
Third-Down Conversions	5 of 15	4 of 13
Fourth-Down Conversions	0 of 0	0 of 1
Red-Zone Scores-Chances	3-3	2-3
Sacks By: Number-Yards	2-16	1-2

RUSHING: Utah State-VIGIL, Nick 16-57; HILL, Joe 18-54; HALL, Rashad 3-10; WILLIAMS, Kenne 2-10; HUNT, LaJuan 3-8; NATSON, JoJo 1-6; GARRETSON, Dare 3-minus 9. BYU Cougars-WILLIAMS, Jamaa 16-102; HILL, Taysom 8-32; STEWART, Christ 7-11; LASIKE, Paul 2-6; BROWN, Algernon 1-3.

PASSING: Utah State-GARRETSON, Dare 19-25-0-321. BYU Cougars-STEWART, Christ 10-29-3-172; HILL, Taysom

RECEIVING: Utah State-ROBINSON, Devon 6-98; SHARP, Hunter 5-173; NATSON, JoJo 5-34; HILL, Joe 2-11; BUTLER, Ronald 1-5. BYU Cougars-MATHEWS,Mitch 8-117; LESLIE,Jordan 4-135; HOUK,Terenn 3-7; LASIKE,Paul 1-7; HINE,Adam 1-4; WILLIAMS,Jamaa 1-1.

INTERCEPTIONS: Utah State-CENTERS, Devin 1-34; SUTERA, Frankie 1-21; GREEN, Torrey 1-0. BYU

FUMBLES: Utah State-GARRETSON, Dare 1-1. BYU Cougars-HILL, Taysom 1-1.

Utah State (3-2) vs. BYU Cougars (4-1)
Date: Oct 03, 2014 • Site: Provo, Utah • Stadium: LaVell Edwards
Attendance: 64090

Kickoff time: 8:26 pm • End of Game: 11:57 pm • Total elapsed time: 3:31 Officials: Referee: Rick Loumiet; Umpire: Jim Adams; Linesman: Cal McNeill; Line judge: Kelly Deterding; Back judge: Terry Jones; Field judge: Joe Blubaugh; Side judge: Freeman Jones;

SACKS (UA-A): Utah State-KAMANA-MATAGI, 1-0; GREEN, Torrey 1-0. BYU Cougars-PECK, Remington 1-0.

TACKLES (UA-A): Utah State-VIGIL, Nick 7-2; DAVIS, Jalen 6-0; SUTERA, Frankie 5-0; LARSEN, B.J. 3-2; VIGIL, Zach 3-2; FILIAGA, LT 3-0; STEWART, Rashar 3-0; GALEA'I, Salano 2-0; GRAY, Daniel 2-0; NIELSEN, Jordan 2-0; GREN, Torrey 1-1; CENTERS, Devin 1-1; SEEFELDT, Travi 1-0; HINES, Deshane 1-0; FLOYD, Tyler 1-0; HAYES, Bryant 1-0; TAUFA, Siua 1-0; OKONKWO, Michae 1-0; KAMANA-MATAGI, 1-0; SUITE, Brian 1-0. BYU Cougars-BILLS, Craig 8-1; FUA, Alani 4-2; WARNER, FRED 5-0; LEAVITT, Dallin 4-1; PIKULA, Manoa 3-2; JOHNSON, Marque 4-0; LEUTA-DOUVERE 3-1; TUILLOMA, Travis 2-2; POVEY, Skye 2-2; PECK, Remington 2-2; KAUFUSI, Bronso 2-1; DANIEL, Roberts 2-1; ROWLEY, Graham 2-1; STOUT, Zac 2-0; JOHNSON, JORDAN 2-0; KAUTAI, Teu 1-1; HINE, Adam 1-0; PEARSON, Colby 1-0; JOHNSON, Kyle 1-0; NACUA, Kai 0-1; TAELE, Logan 0-1.

#### Game Starters:

#### **Utah State**

BYU	Cougars

Pos	##	OFFENSE	Pos	##	OFFENSE
WR	4	SHARP, Hunter	WR	10	MATHEWS, Mitch
WR	OJ	NATSON, JoJo	WR	9	LESLIE, Jordan
LT	74	WHIMPEY, Kevin	WR	87	JUERGENS, Mitch
LG	72	MOSLEY, Tyshon	LT	71	LAPUAHO, Ului
С	59	STEPHENS, Austi	LG	67	JOHNSON, Kyle
RG	75	FISILAU, Taani	C	56	KOROMA, Tejan
RT	76	SIMONICH, Jake	RG	55	KEARSLEY, Brayd
TE	33	COURT, Jefferso	RT	57	WESLEY, De'Ondr
WR	84	PATTERSON, Damo	QB	4	HILL, Taysom
RB	32	HILL, Joe	RB	21	WILLIAMS, Jamaa
QB	10	GARRETSON, Dare	WR	11	HOUK,Terenn
Pos	##	DEFENSE	Pos	##	DEFENSE
Pos DE	## 99	LARSEN, B.J.	Pos LE	<b>##</b>	ROWLEY, Graham
DE NG		LARSEN, B.J. KAMANA-MATAGI,	LE NT		ROWLEY, Graham TUILOMA, Travis
DE	99	LARSEN, B.J.	LE	92	ROWLEY, Graham
DE NG	99 96	LARSEN, B.J. KAMANA-MATAGI,	LE NT	92 91	ROWLEY, Graham TUILOMA, Travis
DE NG DE	99 96 97	LARSEN, B.J. KAMANA-MATAGI, NIELSEN, Jordan	LE NT RE	92 91 44	ROWLEY, Graham TUILOMA, Travis PECK, Remington
DE NG DE OLB	99 96 97 39	LARSEN, B.J. KAMANA-MATAGI, NIELSEN, Jordan GREEN, Torrey	LE NT RE SLB	92 91 44 5	ROWLEY,Graham TUILOMA,Travis PECK,Remington FUA,Alani
DE NG DE OLB ILB	99 96 97 39 53	LARSEN, B.J. KAMANA-MATAGI, NIELSEN, Jordan GREEN, Torrey VIGIL, Zach	LE NT RE SLB MLB	92 91 44 5 43	ROWLEY, Graham TUILOMA, Travis PECK, Remington FUA, Alani LEUTA-DOUYERE
DE NG DE OLB ILB ILB	99 96 97 39 53 5	LARSEN, B.J. KAMANA-MATAGI, NIELSEN, Jordan GREEN, Torrey VIGIL, Zach FILIAGA, LT	LE NT RE SLB MLB BLB	92 91 44 5 43 22	ROWLEY, Graham TUILOMA, Travis PECK, Remington FUA, Alani LEUTA-DOUYERE PIKULA, Manoa
DE NG DE OLB ILB ILB OLB	99 96 97 39 53 5 41	LARSEN, B.J. KAMANA-MATAGI, NIELSEN, Jordan GREEN, Torrey VIGIL, Zach FILIAGA, LT VIGIL, Nick GRAY, Daniel	LE NT RE SLB MLB BLB WLB	92 91 44 5 43 22 90	ROWLEY, Graham TUILOMA, Travis PECK, Remington FUA, Alani LEUTA-DOUYERE PIKULA, Manoa KAUFUSI, Bronso JOHNSON, JORDAN
DE NG DE OLB ILB OLB CB FS	99 96 97 39 53 5 41 1 21	LARSEN, B.J. KAMANA-MATAGI, NIELSEN, Jordan GREEN, Torrey VIGIL, Zach FILLIAGA, LT VIGIL, Nick GRAY, Daniel SUITE, Brian	LE NT RE SLB MLB BLB WLB FC	92 91 44 5 43 22 90 6	ROWLEY, Graham TUILOMA, Travis PECK, Remington FUA, Alani LEUTA-DOUYERE PIKULA, Manoa KAUFUSI, Bronso JOHNSON, JORDAN DANIEL, Roberts
DE NG DE OLB ILB ILB OLB CB	99 96 97 39 53 5 41	LARSEN, B.J. KAMANA-MATAGI, NIELSEN, Jordan GREEN, Torrey VIGIL, Zach FILIAGA, LT VIGIL, Nick GRAY, Daniel	LE NT RE SLB MLB BLB WLB FC BC	92 91 44 5 43 22 90 6 0E	ROWLEY, Graham TUILOMA, Travis PECK, Remington FUA, Alani LEUTA-DOUYERE PIKULA, Manoa KAUFUSI, Bronso JOHNSON, JORDAN

Utah State: 1G-WILLIAMS, Antho, 2B-HUNT, LaJuan, 2-ELLISON, Marqua, 3-ROBINSON, Devon, 6-STEWART, Rashar, 15-FLOYD, Tyler, 17-HINES, Deshane, 18-BUTLER, Ronald, 19-TOGIAI, Ian, 20-HALL, Rashad, 22-HAYES, Bryant, 23-OKONKWO, Michae, 24-EVANS, Marwin, 25-WEICHERS, Hayde, 26-WILLIAMS, Kenne, 31-PAINTER, Jenyant, 36-THOMPSON, Jake, 37-CENTERS, Devin, 38-BENTRUDE, Jaron, 40-CHENIEY, Austin, 45-BALDOMERO, Jaro, 51-MOALA, David, 52-TAVLOR, John, 58-GALEATI, Salano, 62-WALKER, Byrce, 65-ALBRECHT, Austi, 70-SEEFELDT, Travi, 83-HOUSTON, Wyatt, 85-WEESE, Tyler, 91-TAUFA, Siua, 93-DIAZ, Nick, 95-ALI'IFUA, Ricky.

BYU Cougars: 0F-KURTZ,Nick, 0H-STEWART,Christ, 0B-JACKSON,Harvey, 1-APO,Ross, 2J-PREATOR,Jordan,
3-PEARSON,Colby, 3G-HINDS,Troy, 7-POVEY,Skye, 12-NACUA,Kai, 15-DAVIS,Michael, 19-BLACKMON,Devon,
23-ARELLANO,Scott, 24-BROWN,Algermon, 25-KAUTAI,Fue, 27-SAMSON,Trevor, 28-HINE,Adam, 29-HINKELSEN,Andre,
30-WADSWORTH,Mike, 31-TAUTU,Sae, 33-LASIKE,Paul, 34-WARNER,FRED, 35-FONUA,Kavika, 42-ALISA,Mike, 47-STOUT,Zac,
48-LAULIE,Fomasi, S3-TAKITAKI,Sione, 95-LANGI,Harvey, 62-TAELE,Dogan, 70-ALIETTO,Terran, 72-MATHEWS,Ryker,
75-WILCOX,Brad, 78-KANUCH,Tuni, 82-ZIOLKOWSKI,Jak, 84-MAHINA,Devin, 96-O'MARY,Kevin, 99-JOHNSON,Marque.

## Box Score (Final) BYU vs UCF (Oct 09, 2014 at Orlando, Fla.)

Score by Quarters	1	2	3	4	ОТ	01	Total
BYU	0	3	21	0	0	0	24
UCF	10	0	7	7	7	7	31

Otr	Time	Scoring play	•	•					
1 ot	00.54	LICE HOLMAN	Justin	E vd e	in /MOEE	TTT C	haun kir	ole) 1	2 70 6:06

u8:54 UCF - HOLMAN, Justin 5 yd run (MOFFITT, Shawn kick), 12-79 6:06 04:37 UCF - MOFFITT, Shawn 42 yd field goal, 6-19 3:17 05:12 BYU - SAMSON Troups 23 yd feld care UCF - MOHFITI, Shawn 42 yd field goal, 10-41 3:23
BYU - SAMSON,Trevor 32 yd field goal, 10-41 3:23
BYU - PEARSON,Colby 4 yd pass from STEWART,Christ (SAMSON,Trevor kick), 10-64 3:04
BYU - MAHINA,Devin 15 yd pass from STEWART,Christ (SAMSON,Trevor kick), 2-25 0:25
BYU - MAHINA,Devin 14 yd pass from STEWART,Christ (SAMSON,Trevor kick), 1-14 0:07
UCF - STANBACK, W. 2 yd run (MOFFITT, Shawn kick), 8-37 3:28
UCF - REESE, Josh 37 yd pass from HOLMAN, Justin (MOFFITT, Shawn kick), 2-37 0:15 05:12 11:56 09:30 09:05 UCF - STANBACK, W. 4 yd pass from HOLMAN, Justin (MOFFITT, Shawn kick), 5-25 0:00

FIRST DOWNS	21	22
RUSHES-YARDS (NET)	49-189	33-63
PASSING YDS (NET)	153	326
Passes Att-Comp-Int	37-22-1	52-30-2
TOTAL OFFENSE PLAYS-YARDS	86-342	85-389
Fumble Returns-Yards	0-0	0-0
Punt Returns-Yards	3-29	6-74
Kickoff Returns-Yards	4-69	5-130
Interception Returns-Yards	2-30	1-0
Punts (Number-Avg)	10-43.5	7-40.3
Fumbles-Lost	2-1	2-2
Penalties-Yards	9-71	4-44
Possession Time	28:07	31:53
Third-Down Conversions	6 of 18	5 of 16
Fourth-Down Conversions	0 of 1	2 of 2
Red-Zone Scores-Chances	4-7	3-4
Sacks By: Number-Yards	2-18	2-13

RUSHING: BYU-BROWN,Algernon 16-80; STEWART,Christ 13-52; LASIKE,Paul 12-51; HINE,Adam 5-5; JUERGENS,Mitch 1-2; WILLIAMS,Jamaa 1-1; Team 1-minus 2. UCF-STANBACK, W. 22-44; HOLMAN, Justin 10-26; TEAM 1-minus 7.

PASSING: BYU-STEWART, Christ 22-37-1-153. UCF-HOLMAN, Justin 30-51-2-326; TEAM 0-1-0-0.

RECEIVING: BYU-MAHINA.Devin 4-46: LESLIE.Jordan 4-21: MATHEWS.Mitch 3-24: PEARSON.Colby 3-22: DUERGENS,Mitch 3-14; BROWN,Algemon 2-6; LASIKE,Paul 1-19; NELSON,Keanu 1-3; HINE,Adam 1-minus 2. UCF-HALL, Rannell 8-71; PRISK,IMAN, B. 6-83; REESE, Josh 5-87; WORTON, J.J. 3-22; TUKES, Justin 3-15; STANBACK, W. 2-18; AKINS, Jordan 1-14; WILLIAMS, J. 1-10; MILLER, Kevin 1-4.

INTERCEPTIONS: BYU-NACUA, Kai 1-15; POVEY, Skye 1-15. UCF-GLENN, Jacoby 1-0.

FUMBLES: BYU-LASIKE, Paul 1-0; BROWN, Algernon 1-1. UCF-TEAM 1-1; HOLMAN, Justin 1-1.

BYU (4-2) vs. UCF (3-2) Date: Oct 09, 2014 • Site: Orlando, Fla. • Stadium: BHNS Attendance: 41547

Kickoff time: 7:32 pm • End of Game: 11:17 pm • Total elapsed time: 3:45 Officials: Referee: Kevin Mar; Umpire: Joel Bellinger; Linesman: John Braun; Line judge: Scott Reilly, Back judge: Corey Luxner; Field judge: Kirk Wisnewski; Side judge: Tuta Salaam; Temperature: 81 • Wind: E 11 mph • Weather: Partly Cloudy

SACKS (UA-A): BYU-TAKITAKI, Sione 2-0. UCF-NILES, Thomas 1-0; PLUMMER, T. 1-0.

TACKLES (UA-A): BYU-DANTEL Roberts 7-3: NACUA Kai 6-1: WARNER FRED 4-2: POVEY Skye 3-3: LANGI Harvey TACKLES (UA-A): BYU-DANIEL, Roberts 7-3; NACUA, Kai 6-1; WARNER, FRED 4-2; POVEY, Skye 3-3; LANGI, P4-1; TUILOMA, Travis 4-1; PIKULA, Manoa 2-3; DAVIS, Michael 4-0; JOHNSON, Marque 1-3; BILLS, Craig 1-3; TAKITAKI, Sione 2-0; FONUA, Kavika 2-0; PECK, Remington 1-1; BROWN, Algernon 1-1; ALTSA, Mike 1-1; ZIOLKOWSKI, Jak 1-1; STOUT, Zac 1-1; KAUFUSI, Bronso 0-2; LEUTA-DOUYERE 1-0; ROWLEY, Graham 1-0; ARELLANO, Scott 1-0; PHINDS, Troy 0-1; TAUTU, Sac 0-1; JOHNSON, JORDAN 0-1, UCF-PLURRE, T. 11-6; ALEXANDER, B. 6-5; BURKETT, C. 6-3; GRAY, Troy 6-2; GEATHERS, C. 5-2; OZERITIES, J. 5-1; MAMEA, Jaryl 4-1; NILES, Thomas 2-2; GRIFFIN, Shqil 2-1; GLENN, Jacoby 1-1; ANDERSON, D. 1-1; PITTMAN, J. 1-1; ADAMS, Luke 1-1; BECKTON, Sean 1-0; JOHNSON, Drico 1-0; PACE, Miles 1-0; PERRIMAN, B. 1-0; TUKES, Justin 1-0; KILLINGS, D.J. 0-1; EASTON, Michael 0-1; TEAL, Scott 0-1.

UCF

#### Game Starters:

POVEY Skye

BYU

			•••		
Pos	##	OFFENSE	Pos	##	OFFENSE
QB	0H	STEWART,Christ	WR	11	PERRIMAN, B.
RB	21	WILLIAMS,Jamaa	WR	6	HALL, Rannell
RB	33	LASIKE,Paul	LT	72	WILSON, Torrian
WR	10	MATHEWS, Mitch	LG	74	CAMPBELL, M.
WR	9	LESLIE,Jordan	C	55	GRANT, Joey
TE	3	PEARSON,Colby	RG	61	COOK, Tarik
LT	71	LAPUAHO,Ului	RT	79	DICKEY, Chavis
LG	67	JOHNSON,Kyle	TE	84	TUKES, Justin
C	56	KOROMA, Tejan	HB	85	MILLER, Kevin
RG	78	KANUCH,Tuni	QB	13	HOLMAN, Justin
RT	57	WESLEY,De'Ondr	RB	28	STANBACK, W.
Pos	##	DEFENSE	Pos	##	DEFENSE
LE	92	ROWLEY, Graham	DE	92	ADAMS, Luke
NT	91	TUILOMA,Travis	DT	95	PITTMAN, J.
RE	44	PECK,Remington	DT	99	MAMEA, Jaryl
SLB	34	WARNER,FRED	DE	69	NILES, Thomas
MLB	47	STOUT,Zac	OLB	57	GRAY, Troy
BLB	22	PIKULA,Manoa	MLB	41	PLUMMER, T.
WLB	90	KAUFUSI,Bronso	OLB	40	BURKETT, C.
FC	6	JOHNSON, JORDAN	CB	12	GLENN, Jacoby
BC	15	DAVIS.Michael	SS	26	GEATHERS, C.

BYU: 0B-JACKSON,Harvey, 0E-DANIEL,Roberts, 2J-PREATOR,Jordan, 3G-HINDS,Troy, 4-HILL,Taysom, 12-NACUA,Kai, 13-HENDERSON,Kurt, 17-BADGER, Chris, 18-NELSON,Keanu, 19-BLACKMON,Devon, 23-ABEILANO,Scott, 24-BROWN,Algernon, 25-KAUTAI, Teu, 27-SAMSON,Trevor, 28-HINE,Adam, 29-MUKKELSEN,Andre, 30-WADSWORTH,Mike, 31-TAUTI,Sae, 35-FONUA,Kavika, 41-HEDER,Austin, 42-ALISA,Mike, 43-LEUTA-DOUYERE, 48-LAULILE,Tomasi, 50-FUSI,Edward, 53-TAKITAKI,Sione, 58-LARSON,Chase, 59-LANGI,Harvey, 62-TAELE,Logan, 72-MATHEWS, Ryker, 75-WILCOX,Brad, 82-ZIOLKOWSKI,Jak, 84-MAHINA,Devin, 87-JUERGENS,Mitch, 96-0\*MARY,Kevin, 99-JOHNSON,Marque,

37 ALEXANDER, B

UCF: 1A-GRIFFIN, Shqll, 2G-BECKTON, Sean, 2E-KILLINGS, D.J., 3-WILLIAMS, J., 4C-PACE, Miles, 4E-FRANKS, Jordan, 4G-GREEN, Delion, 5A-CLARKE, Errol, 9-WORTON, J.J., 15-EASTON, Michael, 16-RUCKER, Mark, 17-THOMPSON, D.C. 19-REESE, Josh, 20-OLDHAM, Taylor, 21-JOHNSON, Drica, 34-MCDONALD, J., 35-GAUNY, Sean, 36-HOUSTON, Caleb, 39-PUDPOLO, Joseph, 42-SYLVERAIN, S., 50-SPENCER, D., 52-RUSSELL, M., 56-TEAL, Scott, 62-ANDERSON, Michael, 63-MILNER, Tarik, 66-EVANS, Agron, 71-BROWN, Chester, 73-RAE, Jason, 83-MOFFITT, Shawn, 87-BLOOM, Cal, 88-AKINS, Jordan, 94-ANDERSON, D..

FS

## BYU Combined Team Statistics (as of Sep 20, 2014) All games

Date         Opponent           Aug 29, 2014         at UCONN         W           Sep 06, 2014         at Texas         W           Sep 11, 2014         HOUSTON         W           Oct 03, 2014         UTAH STATE         L           Sep 20, 2014         VIRGINIA         W           Oct 09, 2014         at UCF         L	Score Att. 35-10 35150 41-7 93463 33-25 57630 20-35 64090 41-33 59023 24-31 41547	Record: All games Conference Non-Conference Team Statistics FIRST DOWNS Rushing	Overall 4-2 0-0 4-2		Away 2-1 0-0 2-1 3YU 147	Neutral 0-0 0-0 0-0 0-0 OPP 135 32
HILL, Taysom 6 86 542 79 463 WILLIAMS, Jamaa 5 78 406 10 396 BROWN, Algernon 4 29 149 2 147 LASIKE, Paul 6 29 138 4 134 STEWART, Christ 4 20 86 23 63 HINE, Adam 6 19 58 3 55 JUERGENS, Mitch 6 3 10 0 10 CARTER, Nate 2 6 8 0 8 ARELLANO, Scott 6 1 0 1 -1 -1 Team 4 8 0 11 -11 - Total 6 279 1397 133 1264	avg td lg avg/g 5.4 8 30 77.2 5.1 3 31 79.2 5.1 0 15 36.8 4.6 0 14 22.3 3.2 0 20 15.8 2.9 2 16 9.2 3.3 0 5 1.7 1.3 0 4 4.0 1.0 0 0 -0.2 1.4 0 0 -2.8 4.5 13 31 210.7 2.7 7 37 92.2	Passing Penalty RUSHING YARDAGE Rushing Attempts Average Per Game TDs Rushing PASSING YARDAGE Comp-Att-Int Average Per Pass Average Per Catch Average Per Game TDs Passing TOTAL OFFENSE		2° 1 120-19	56 13 264 279 4.5 10.7 13 300 98-7 6.6 10.8 10.8	83 20 553 202 2.7 92.2 7 1749 160-267-5 6.6 10.9 291.5 10
Passing gp effic comp-att-int pct HILL,Taysom 6 141.67 88-132-3 66.7 STEWART,Christ 4 92.73 32-66-4 48.5 Total 6 125.35 120-198-7 60.6 Opponents 6 123.56 160-267-5 59.9	975 7 56 162.5 325 3 41 81.2 1300 10 56 216.7 1749 10 72 291.5	Average Per Play Average Per Game KICK RETURNS: #-Y PUNT RETURNS: #- INT RETURNS: #-Ya FUMBLES-LOST	Yards	42 15- 16-	5.4 27.3 384 127 5-92	4.9 383.7 33-605 10-87 7-55 9-8
	lg avg/g 53 63.8 28 45.8 35 18.8 25 22.5 50 20.7 16 13.3	PENALTIES-Yards PUNTS-AVG TIME OF POSSESSI 3RD-DOWN Conversi 4TH-DOWN Conversi	ions ons	29-4 21 31	7:35 7/90 3/7	46-472 35-41.1 32:25 37/101 6/12
MAHINA,Devin     6     8     80     10.0     2       LASIKE,Paul     6     8     57     7.1     0       PEARSON,Colby     5     6     69     11.5     1       HINE,Adam     6     6     32     5.3     1       BLACKMON,Devon     5     3     56     18.7     0       WILLIAMS,Jamaa     5     3     22     7.3     0       DYE,Trey     3     2     4     2.0     0	10 13.3 19 9.5 30 13.8 9 5.3 56 11.2 12 4.4 2 1.3	Interceptions NACUA,Kai ALISA,Mike BILLS,Craig DANIEL,Roberts POVEY,Skye	no. 1 1 1 1	30 30.0 ( 0 0.0 ( 32 32.0 (	d lg D 15 D 30 D 0 D 32 D 15	
HENDEŘSON,Kurt 4 1 11 11.0 0 NELSON,Keanu 3 1 3 3.0 0 Total 6 120 1300 10.8 10	11 2.8 3 1.0 56 216.7	Punting ARELLANO,Scott	no. yd: 29 128	9 44.4 65	1 9	i20 50+ blk 12 11 0
Opponents 6 160 1749 10.9 10  Field Goals fg pct. 01-19 20-29 30-3  SAMSON,Trevor 8-9 88.9 0-0 5-5 2-3		Punt Returns BLACKMON,Devon JUERGENS,Mitch NELSON,Keanu Total Opponents	no. 8 6 2 16 10	52 8.7 ( 22 11.0 ( 127 7.9 (	d lg 0 25 0 24 0 17 0 25 0 32	
Scoring         td         fg         kick         rush         rc           HILL, Taysom         8         -<	cv pass dxp saf pts 48 48 24 18 18 12 6 6 6	Kick Returns HINE,Adam DAVIS,Michael LASIKE,Paul FUA,Alani MAHINA,Devin JUERGENS,Mitch Total Opponents	3 2 1 1 1 15	62 20.7 (38 19.0 (0.0 (0.0 (0.0 (0.0 (0.0 (0.0 (0.0 (	d lg 1 99 0 28 0 20 0 0 0 16 0 26 1 99 0 58	
STOUT,Zac	- 1 2   - 1 194   - 141 от Тота 0 194 7 141	All Purpose g HILL, Taysom 6 WILLIAMS, Jama LESLIE, Jordan HINE, Adam 6 MATHEWS, Mitc Total 6 Opponents 6	463 396 0 3 55 0 2 1264 13	22 0 0 83 0 0 32 0 24: 75 0 0 00 127 38-	0 0 0 0 0 0 2 0 0 0 4 92	total avg/g 463 77.2 418 83.6 383 63.8 329 54.8 275 45.8 3167 527.8 3049 508.2
		Total Offense HILL, Taysom WILLIAMS, Jamaa STEWART, Christ BROWN, Algernon LASIKE, Paul Total Opponents	5 4 4 6 6	18 463 78 396 86 63 29 147 29 134 77 1264 1	975 14; 0 39 325 38 0 14 0 13	tal avg/g 38 239.7 96 79.2 88 97.0 47 36.8 34 22.3 64 427.3 02 383.7

Tackles

anl ua a

## Defensive Leaders

Sacks

no-vds

tfl/vds

Pass defense

int-vds brup abh

Fumbles

rcv-vds

blkd

## BYU Game Results (as of Sep 20, 2014) All games

Date	Opponent		Score	Overall	Conference	Time	Attend
Aug 29, 2014	at UCONN	W	35-10	1-0	0-0	3:29	35150
Sep 06, 2014	at Texas	W	41-7	2-0	0-0	3:18	93463
Sep 11, 2014	HOUSTON	W	33-25	3-0	0-0	3:21	57630
Oct 03, 2014	UTAH STATE	L	20-35	3-1	0-0	3:31	64090
Sep 20, 2014	VIRGINIA	W	41-33	4-1	0-0	3:40	59023
Oct 09, 2014	at UCF	Lo	24-31	4-2	0-0	3:45	41547

## BYU Overall Team Statistics (as of Sep 20, 2014) All games

Team Statistics	BYU	OPP
SCORING	194	141
Points Per Game	32.3	23.5
FIRST DOWNS	147	135
Rushing	78	32
Passing	56	83
Penalty	13	20
RUSHING YARDAGE	1264	553
Yards gained rushing	1397	671
Yards lost rushing	133	118
Rushing Attempts	279	202
Average Per Rush	4.5	2.7
Average Per Game	210.7	92.2
TDs Rushing	13	72.2
PASSING YARDAGE	1300	1749
Comp-Att-Int	120-198-7	160-267-5
Average Per Pass	6.6	6.6
Average Per Catch	10.8	10.9
Average Per Game	216.7	291.5
TDs Passing	10	10
TOTAL OFFENSE	2564	2302
Total Plays	477	469
Average Per Play	5.4	4.9
Average Per Game	427.3	383.7
KICK RETURNS: #-Yards	15-384	33-605
PUNT RETURNS: #-Yards	16-127	10-87
INT RETURNS: #-Yards	5-92	7-55
KICK RETURN AVERAGE	25.6	18.3
PUNT RETURN AVERAGE	7.9	8.7
INT RETURN AVERAGE	18.4	7.9
FUMBLES-LOST	10-6	9-8
PENALTIES-Yards	62-553	46-472
Average Per Game	92.2	78.7
PUNTS-Yards	29-1289	35-1437
Average Per Punt	44.4	41.1
Net punt average	40.8	36.9
KICKOFFS-Yards	38-2255	29-1786
Average Per Kick	59.3	61.6
Net kick average	38.8	37.1
TIME OF POSSESSION/Game	27:35	32:25
3RD-DOWN Conversions	37/90	37/101
3rd-Down Pct	41%	37%
4TH-DOWN Conversions	3/7	6/12
4th-Down Pct	43%	50%
SACKS BY-Yards	11-59	17-94
MISC YARDS	1	0
TOUCHDOWNS SCORED	24	17
FIELD GOALS-ATTEMPTS	8-9	8-13
ON-SIDE KICKS	0-0	0-0
RED-ZONE SCORES	(24-29) 83%	(18-23) 78%
RED-ZONE TOUCHDOWNS	(17-29) 59%	(13-23) 57%
PAT-ATTEMPTS	(24-24) 100%	(15-17) 88%
ATTENDANCE	180743	170160
Games/Avg Per Game	3/60248	3/56720
Neutral Site Games		0/0

Score by Quarters	1st	2nd	3rd	4th	OT	Total
BYU	43	44	69	38	0	194
Opponents	24	52	21	37	7	141

## BYU Overall Individual Statistics (as of Sep 20, 2014) All games

Rushing	gp	att	gain	loss	net	avg	td	lg	avg/g
HILL, Taysom	6	86	542	79	463	5.4	8	30	77.2
WILLIAMS, Jamaa	5	78	406	10	396	5.1	3	31	79.2
BROWN,Algernon	4	29	149	2	147	5.1	0	15	36.8
LASIKE,Paul	6	29	138	4	134	4.6	0	14	22.3
STEWART, Christ	4	20	86	23	63	3.2	0	20	15.8
HINE,Adam	6	19	58	3	55	2.9	2	16	9.2
JUERGENS, Mitch	6	3	10	0	10	3.3	0	5	1.7
CARTER, Nate	2	6	8	0	8	1.3	0	4	4.0
ARELLANO, Scott	6	1	0	1	-1	-1.0	0	0	-0.2
Team	4	8	0	11	-11	-1.4	0	0	-2.8
Total	6	279	1397	133	1264	4.5	13	31	210.7
Opponents	6	202	671	118	553	2.7	7	37	92.2
Passing	gp	eff	ic com	np-att-ir	nt p	ct	yds	td	lg avg/g
HILL, Taysom	6	141.6	57 88	-132-3	66	.7	975	7	56 162.5
STEWART, Christ	4	92.7	73 32	2-66-4	48	.5	325	3	41 81.2
Total	6	125.3	35 120	0-198-7	7 60	.6 1	300	10	56 216.7
Opponents	6	123.5	56 160	0-267-5	5 59	.9 1	749	10	72 291.5
Receiving	gp	no.	yds	avg	td	lg	avg	/g	
LESLIE,Jordan	6	27	383	14.2	1	53	63	.8	
MATHEWS, Mitch	6	27	275	10.2	3	28	45	.8	
HOUK,Terenn	5	10	94	9.4	1	35	18	.8	
BROWN,Algernon	4	10	90	9.0	0	25	22	.5	
JUERGENS, Mitch	6	8	124	15.5	1	50	20	.7	
MAHINA,Devin	6	8	80	10.0	2	16	13	.3	
LASIKE,Paul	6	8	57	7.1	0	19	9	.5	
PEARSON, Colby	5	6	69	11.5	1	30	13	.8	
HINE,Adam	6	6	32	5.3	1	9	5	.3	
BLACKMON, Devon	5	3	56	18.7	0	56	11	.2	
WILLIAMS, Jamaa	5	3	22	7.3	0	12	4	.4	
DYE,Trey	3	2	4	2.0	0	2	1	.3	
HENDERSON, Kurt	4	1	11	11.0	0	11	2	.8	
NELSON, Keanu	3	1	3	3.0	0	3		.0	
Total	6	120	1300	10.8	10	56	216	.7	
Opponents	6	160	1749	10.9	10	72	291	.5	

Punt Returns	no.	yds	avg	td	lg
BLACKMON, Devon	8	53	6.6	0	25
JUERGENS, Mitch	6	52	8.7	0	24
NELSON, Keanu	2	22	11.0	0	17
Total	16	127	7.9	0	25
Opponents	10	87	8.7	0	32
Interceptions	no.	yds	avg	td	lg
DANIEL, Roberts	1	32	32.0	0	32
POVEY,Skye	1	15	15.0	0	15
NACUA,Kai	1	15	15.0	0	15
ALISA,Mike	1	30	30.0	0	30
BILLS,Craig	1	0	0.0	0	0
Total	5	92	18.4	0	32
Opponents	7	55	7.9	0	34
Kick Returns	no.	yds	avg	td	lg
HINE,Adam	7	242	34.6	1	99
DAVIS,Michael	3	62	20.7	0	28
LASIKE,Paul	2	38	19.0	0	20
MAHINA, Devin	1	16	16.0	0	16
JUERGENS, Mitch	1	26	26.0	0	26
FUA, Alani	1	0	0.0	0	0
Total	15	384	25.6	1	99
Opponents	33	605	18.3	0	58
Fumble Returns	no.	yds	avg	td	lg
Total	0	0	0.0	0	0
Opponents	2	32	16.0	0	28

## BYU Overall Individual Statistics (as of Sep 20, 2014) All games

Scoring	td	fg	kick	rush	rcv	pass	dxp	saf	pts	Total Offense
HILL, Taysom	8	-	-	-	-	-	-	-	48	HILL, Taysom
SAMSON, Trevor	-	8-9	24-24	-	-	-	-	-	48	WILLIAMS, Jamaa
HINE,Adam	4	-	-	-	-	-	-	-	24	STEWART, Christ
MATHEWS, Mitch	3	-	-	-	-	-	-	-	18	BROWN,Algernon
WILLIAMS, Jamaa	3	-	-	-	-	-	-	-	18	LASIKE,Paul
MAHINA, Devin	2	-	-	-	-	-	-	-	12	HINE,Adam
LESLIE, Jordan	1	-	-	-	-	-	-	-	6	JUERGENS, Mitch
PEARSON, Colby	1	-	-	-	-	-	-	-	6	CARTER,Nate
JUERGENS, Mitch	1	-	-	-	-	-	-	-	6	ARELLANO,Scott
HOUK,Terenn	1	-	-	-	-	-	-	-	6	Team
STOUT,Zac	-	-	-	-	-	-	-	1	2	Total
Total	24	8-9	24-24	-	-	-	-	1	194	Opponents
Opponents	17	8-13	15-17	-	-	-	-	-	141	
Field Goals	fg	pct.	01-19	20-29	30-39	40-49	50-	-99	lg blk	Punting
SAMSON, Trevor	8-9	88.9	0-0	5-5	2-3	1-1	0-	-0	41 0	ARELLANO,Scott
										Total
FG Sequence	BYU				Oppo	nents				Opponents
LICONINI	22				(3E)					

PAT

Total Offense	g	plays	rush	pass	total	avg/g
HILL, Taysom	6	218	463	975	1438	239.7
WILLIAMS, Jamaa	5	78	396	0	396	79.2
STEWART, Christ	4	86	63	325	388	97.0
BROWN,Algernon	4	29	147	0	147	36.8
LASIKE,Paul	6	29	134	0	134	22.3
HINE,Adam	6	19	55	0	55	9.2
JUERGENS, Mitch	6	3	10	0	10	1.7
CARTER, Nate	2	6	8	0	8	4.0
ARELLANO,Scott	6	1	-1	0	-1	-0.2
Team	4	8	-11	0	-11	-2.8
Total	6	477	1264	1300	2564	427.3
Opponents	6	469	553	1749	2302	383.7

SAMSON,Trevor	8-9 88.	9 0-0	5-5	2-3	1-1	0-0	41	(
FG Sequence	BYU			Oppo	nents			
UCONN	33			(35)				
Texas	(21),(29)			43				
Houston	(26)			39,(29	9),(36)			
Utah State	(41),(24)			44				
Virginia	(28),(37)			(23),(	41),(22	),(46)		
UCF	(32)			(42),4	16,50			

Punting	no.	yds	avg	lg	tb	fc	i20	50+	blk
ARELLANO, Scott	29	1289	44.4	65	1	9	12	11	0
Total	29	1289	44.4	65	1	9	12	11	0
Opponents	35	1437	41.1	62	1	12	10	3	0
Kickoffs	no.	yds	avg	tb	ob	retr	n r	net y	ydln
Kickoffs MIKKELSEN,Andre		yds 1896		tb 7	ob 0	retr	ı r	net y	<u>ydln</u>
		1896		tb 7 0		retr	ı r	net y	<u>ydln</u>
MIKKELSEN, Andre	31 7	1896	61.2 51.3	7	0	retr			ydln 26

Numbers in (parentheses) indicate field goal was made.

## BYU Overall Individual Statistics (as of Sep 20, 2014) All games

All Purpose	g	rush	rcv	pr	kr	ir	total	avg/g
HILL, Taysom	6	463	0	0	0	0	463	77.2
WILLIAMS,Jam	5	396	22	0	0	0	418	83.6
LESLIE, Jordan	6	0	383	0	0	0	383	63.8
HINE,Adam	6	55	32	0	242	0	329	54.8
MATHEWS, Mitc	6	0	275	0	0	0	275	45.8
BROWN, Algern	4	147	90	0	0	0	237	59.2
LASIKE,Paul	6	134	57	0	38	0	229	38.2
JUERGENS,Mit	6	10	124	52	26	0	212	35.3
BLACKMON,De	5	0	56	53	0	0	109	21.8
MAHINA,Devin	6	0	80	0	16	0	96	16.0
HOUK,Terenn	5	0	94	0	0	0	94	18.8
PEARSON,Colb	5	0	69	0	0	0	69	13.8
STEWART,Chri	4	63	0	0	0	0	63	15.8
DAVIS,Michael	6	0	0	0	62	0	62	10.3
DANIEL, Roberts	5	0	0	0	0	32	32	6.4
ALISA,Mike	6	0	0	0	0	30	30	5.0
NELSON,Keanu	3	0	3	22	0	0	25	8.3
POVEY,Skye	6	0	0	0	0	15	15	2.5
NACUA,Kai	6	0	0	0	0	15	15	2.5
HENDERSON,K	4	0	11	0	0	0	11	2.8
CARTER, Nate	2	8	0	0	0	0	8	4.0
DYE,Trey	3	0	4	0	0	0	4	1.3
ARELLANO,Sco	6	-1	0	0	0	0	-1	-0.2
Team	4	-11	0	0	0	0	-11	-2.8
Total	6	1264	1300	127	384	92	3167	527.8
Opponents	6	553	1749	87	605	55	3049	508.2

## BYU Overall Defensive Statistics (as of Sep 20, 2014) All games

				Ta	ackles		Sacks	Pass de	efense		Fumbles		blkd	
##	Defensive Leaders	gp	ua	а	tot	tfl/yds	no-yds	int-yds	brup	qbh	rcv-yds	ff	kick	saf
20	BILLS,Craig	6	28	11	39	0.5-1		1-0	2					
7	POVEY,Skye	6	21	14	35	1.0-5	1.0-5	1-15	1					
47	STOUT,Zac	6	22	9	31	6.0-12	1.0-2							1
5	FUA,Alani	5	20	10	30	4.5-14	3.0-11		1	3				
2	LEAVITT, Dallin	5	16	9	25	3.0-9	1.0-5		1	1				
0E	DANIEL,Roberts	5	19	5	24			1-32	6		2-0	1		
22	PIKULA,Manoa	6	15	9	24	2.0-4								
43	LEUTA-DOUYERE	6	11	8	19	1.0-3			3	1		2		
15	DAVIS, Michael	6	14	3	17				1	.	•			
34	WARNER,FRED	6	13	4	17	1.0-7								
42	ALISA,Mike	6	8	5	13	1.0-2		1-30				1		
91	TUILOMA, Travis	6	8	5	13	3.0-4								
99	JOHNSON, Marque	5	7	5	12	0.5-0								
44	PECK,Remington	6	4	7	11	1.5-3	1.0-2			2				
92	ROWLEY,Graham	6	6	5	11				1					
53	TAKITAKI, Sione	6	7	4	11	2.0-18	2.0-18			3	1-0	1		
90	KAUFUSI, Bronso	4	6	4	10	3.5-13	2.0-11		2	4	1-0			
25	KAUTAI,Teu	6	7	3	10				2					
1C	NACUA,Kai	6	6	3	9			1-15	1					
6	JOHNSON, JORDAN	5	6	3	9	1.0-1					1-0			
2J	PREATOR, Jordan	6	8	1	9	2.0-7	1.0-6		2					
31	TAUTU,Sae	5	5	3	8	1.5-3								
62	TAELE,Logan	6	5	1	6	1.0-1			1	1				
41	HEDER, Austin	5	3	2	5				1					
46	LANGI, Harvey	5	4	1	5									
0B	JACKSON, Harvey	6	5		5				2	1	1-0			
3G	HINDS, Troy	5	2	1	3									
3	PEARSON, Colby	5	2	1	3									
35	FONUA,Kavika	4	2	1	3									
28	HINE,Adam	6	2		2									
71	LAPUAHO,Ului	6	2		2									
48	LAULILE,Tomasi	6	1	1	2					1	1-0			
24	BROWN, Algernon	4	1	1	2						1-0			
82	ZIOLKOWSKI, Jak	5	1	1	2									
29	MIKKELSEN, Andre	5	1		1									
TM	Team	4	1		1							1	1	
23	ARELLANO, Scott	6	1		1									
84	MAHINA, Devin	6	1		1									
67	JOHNSON,Kyle	6	1		1									
10	MATHEWS,Mitch	6											1	
	Total	6	292	140	432	36-107	11-59	5-92	27	17	8-0	6	2	1
	Opponents	6	286	176	462	32-121	17-94	7-55	17	5	6-32	6		
		-				1								

# BYU Team Game-by-Game (as of Sep 20, 2014) All games

## TEAM STATISTICS

			Rushin	g			Receivir	ng		Pas	sing			Kid	k Reti	urns		Pu	nt Ret	urns		tot
Date	Opponent	no.	yds	td	Ig	no.	yds	td	lg	cmp-att-int	yds	td	Ig	no.	yds	td	Ig	no.	yds	td	Ig	off
Aug 29	at UCONN	37	205	2	26	28	308	3	35	28-36-0	308	3	35	2	45	0	27	2	24	0	24	513
Sep 06	at Texas	60	248	5	31	18	181	0	27	18-28-1	181	0	27	1	19	0	19	4	24	0	18	429
Sep 11	HOUSTON	62	323	3	24	21	200	1	38	21-34-2	200	1	38	3	78	0	28	3	16	0	16	523
Oct 03	UTAH STATE	34	154	1	20	18	271	1	53	18-40-3	271	1	53	2	41	0	21	3	9	0	4	425
Sep 20	VIRGINIA	37	145	2	15	13	187	2	56	13-23-0	187	2	56	3	132	1	99	1	25	0	25	332
Oct 09	at UCF	49	189	0	20	22	153	3	19	22-37-1	153	3	19	4	69	0	20	3	29	0	17	342
BYU		279	1264	13	31	120	1300	10	56	120-198-7	1300	10	56	15	384	1	99	16	127	0	25	2564
		202	553	7	37	160	1749	10	72	160-267-5	1749	10	72	33	605	0	58	10	87	0	32	2302

Games played: 6 Avg per rush: 4.5 Avg per catch: 10.8 Pass efficiency: 125.35 Kick ret avg: 25.6 Punt ret avg: 7.9 All purpose avg/game: 527.8 Total offense avg/gm: 427.3

		Ta	ıckles		Sacks	Fum	ıble	Pass	Defense	;	Blkd	PAT A	Attempt	S		
Date Opponent	ua	a	total	tfl-yds	no-yds	ff	fr-yds	int-yds	qbh	brup	kick	kick	rush	rcv	saf	pts
Aug 29 at UCONN	38	38	76	7.0-23	4.0-18	1	1-0	1-0	2	6	0	5-5	0	0	0	35
Sep 06 at Texas	52	18	70	7.0-24	3.0-18	3	3-0	1-30	1	3	0	5-5	0	0	0	41
Sep 11 HOUSTON	39	12	51	4.0-10	1.0-4	0	0-0	0-0	2	1	1	4-4	0	0	1	33
Oct 03 UTAH STATE	51	20	71	7.0-18	1.0-2	0	1-0	0-0	1	3	0	2-2	0	0	0	20
Sep 20 VIRGINIA	64	22	86	5.0-9	0.0-0	1	1-0	1-32	7	8	0	5-5	0	0	0	41
Oct 09 at UCF	48	30	78	6.0-23	2.0-18	1	2-0	2-30	4	6	1	3-3	0	0	0	24
BYU	292	140	432	36.0-107	12.0-60	6	8-0	5-92	17	27	2	24-24	0	0	1	194
	286	176	462	32.0-121	17.0-94	6	6-32	7-55	5	17	0	15-17	0	0	0	141

					Pun	ting					Field	Goals			Ki	ckoffs		
Date	Opponent	no.	yds	avg	long	blkd	tb	fc	50+	i20	md-att	long b	blkd	no.	yds	avg	tb	ob
Aug 29	at UCONN	3	129	43.0	51	0	0	0	1	0	0-1	0	0	6	326	54.3	0	0
Sep 06	at Texas	4	189	47.2	64	0	0	1	3	2	2-2	29	0	8	499	62.4	1	0
Sep 11	HOUSTON	3	115	38.3	54	0	0	2	1	3	1-1	26	0	6	365	60.8	0	0
Oct 03	UTAH STATE	4	146	36.5	43	0	0	4	0	2	2-2	41	0	5	292	58.4	2	0
Sep 20	VIRGINIA	5	275	55.0	65	0	0	1	3	4	2-2	37	0	8	475	59.4	4	0
Oct 09	at UCF	10	435	43.5	59	0	1	1	3	1	1-1	32	0	5	298	59.6	0	0
BYU		29	1289	44.4	65	0	1	9	11	12	8-9	41	0	38	2255	59.3	7	0
		35	1437	41.1	62	0	1	12	3	10	8-13	46	2	29	1786	61.6	13	1

## INDIVIDUAL GAME HIGHS

Rushes	28	WILLIAMS, Jamaa vs Houston (Sep 11, 2014)
Yards Rushing	160	HILL, Taysom vs Houston (Sep 11, 2014)
TD Rushes	3	HILL, Taysom at Texas (Sep 06, 2014)
Long Rush	31	WILLIAMS, Jamaa at Texas (Sep 06, 2014)
Pass attempts	37	STEWART, Christ at UCF (Oct 09, 2014)
Pass completions	28	HILL, Taysom at UCONN (Aug 29, 2014)
Yards Passing	308	HILL, Taysom at UCONN (Aug 29, 2014)
TD Passes	3	HILL, Taysom at UCONN (Aug 29, 2014)
	3	STEWART, Christ at UCF (Oct 09, 2014)
Long Pass	56	HILL, Taysom vs Virginia (Sep 20, 2014)
Receptions	8	MATHEWS, Mitch vs Utah State (Oct 03, 2014)
Yards Receiving	135	LESLIE, Jordan vs Utah State (Oct 03, 2014)
TD Receptions	2	MAHINA, Devin at UCF (Oct 09, 2014)
Long Reception	56	BLACKMON, Devon vs Virginia (Sep 20, 2014)
Field Goals	2	SAMSON, Trevor at Texas (Sep 06, 2014)
	2	SAMSON, Trevor vs Utah State (Oct 03, 2014)
	2	SAMSON, Trevor vs Virginia (Sep 20, 2014)
Long Field Goal	41	SAMSON, Trevor vs Utah State (Oct 03, 2014)
Punts	10	ARELLANO, Scott at UCF (Oct 09, 2014)
Punting Avg	55.0	ARELLANO, Scott vs Virginia (Sep 20, 2014)
Long Punt	65	ARELLANO, Scott vs Virginia (Sep 20, 2014)
Punts inside 20	4	ARELLANO, Scott vs Virginia (Sep 20, 2014)
Long Punt Return	25	BLACKMON, Devon vs Virginia (Sep 20, 2014)
Long Kickoff Return	99	HINE, Adam vs Virginia (Sep 20, 2014)
Tackles	10	POVEY, Skye at UCONN (Aug 29, 2014)
	10	STOUT, Zac at UCONN (Aug 29, 2014)
	10	BILLS, Craig vs Virginia (Sep 20, 2014)
	10	DANIEL, Roberts at UCF (Oct 09, 2014)
Sacks	2.0	KAUFUSI, Bronso at UCONN (Aug 29, 2014)
	2.0	FUA, Alani vs Houston (Sep 11, 2014)
	2.0	TAKITAKI, Sione at UCF (Oct 09, 2014)
Tackles For Loss	3.0	TUILOMA, Travis at UCF (Oct 09, 2014)
Interceptions	1	BILLS, Craig at UCONN (Aug 29, 2014)
	1	ALISA, Mike at Texas (Sep 06, 2014)
	1	DANIEL, Roberts vs Virginia (Sep 20, 2014)
	1	POVEY, Skye at UCF (Oct 09, 2014)
	1	NACUA, Kai at UCF (Oct 09, 2014)

## TEAM GAME HIGHS

Rushes	62	vs Houston (Sep 11, 2014)
Yards Rushing	323	vs Houston (Sep 11, 2014)
Yards Per Rush	5.5	at UCONN (Aug 29, 2014)
TD Rushes	5	at Texas (Sep 06, 2014)
Pass attempts	40	vs Utah State (Oct 03, 2014)
Pass completions	28	at UCONN (Aug 29, 2014)
Yards Passing	308	at UCONN (Aug 29, 2014)
Yards Per Pass	8.6	at UCONN (Aug 29, 2014)
TD Passes	3	at UCONN (Aug 29, 2014)
	3	at UCF (Oct 09, 2014)
Total Plays	96	vs Houston (Sep 11, 2014)
Total Offense	523	vs Houston (Sep 11, 2014)
Yards Per Play	7.0	at UCONN (Aug 29, 2014)
Points	41	at Texas (Sep 06, 2014)
	41	vs Virginia (Sep 20, 2014)
Sacks By	4	at UCONN (Aug 29, 2014)
First Downs	32	vs Houston (Sep 11, 2014)
Penalties	15	at UCONN (Aug 29, 2014)
Penalty Yards	150	at UCONN (Aug 29, 2014)
Turnovers	4	vs Utah State (Oct 03, 2014)
Interceptions By	2	at UCF (Oct 09, 2014)
Punts	10	at UCF (Oct 09, 2014)
Punting Avg	55.0	vs Virginia (Sep 20, 2014)
Long Punt	65	vs Virginia (Sep 20, 2014)
Punts inside 20	4	vs Virginia (Sep 20, 2014)
Long Punt Return	25	vs Virginia (Sep 20, 2014)

## OPPONENT INDIVIDUAL GAME HIGHS

Rushes 22	STANBACK, W., at UCF (Oct 09, 2014)
Yards Rushing 73	
TD Rushes 1	MARRINER, Josh, at UCONN (Aug 29, 2014)
1	GARRETSON, Dare, vs Utah State (Oct 03, 2014)
1	VIGIL, Nick, vs Utah State (Oct 03, 2014)
1	Lambert, G, vs Virginia (Sep 20, 2014)
1	Shepherd, K, vs Virginia (Sep 20, 2014)
1	HOLMAN, Justin, at UCF (Oct 09, 2014)
1	STANBACK, W., at UCF (Oct 09, 2014)
Long Rush 37	Lambert, G, vs Virginia (Sep 20, 2014)
Pass attempts 52	O'KORN, John, vs Houston (Sep 11, 2014)
Pass completions 30	O'KORN, John, vs Houston (Sep 11, 2014)
30	HOLMAN, Justin, at UCF (Oct 09, 2014)
Yards Passing 326	HOLMAN, Justin, at UCF (Oct 09, 2014)
TD Passes 3	O'KORN, John, vs Houston (Sep 11, 2014)
3	GARRETSON, Dare, vs Utah State (Oct 03, 2014)
Long Pass 72	GARRETSON, Dare, vs Utah State (Oct 03, 2014)
Receptions 10	SPENCER, Daniel, vs Houston (Sep 11, 2014)
Yards Receiving 173	SHARP, Hunter, vs Utah State (Oct 03, 2014)
TD Receptions 2	GREENBERRY, D., vs Houston (Sep 11, 2014)
2	
Long Reception 72	SHARP, Hunter, vs Utah State (Oct 03, 2014)
Field Goals 4	Frye, I, vs Virginia (Sep 20, 2014)
Long Field Goal 46	Frye, I, vs Virginia (Sep 20, 2014)
Punts 8	
Punting Avg 50.7	Vozenilek, A, vs Virginia (Sep 20, 2014)
Long Punt 62	Vozenilek, A, vs Virginia (Sep 20, 2014)
Punts inside 20	HOUSTON, Caleb, at UCF (Oct 09, 2014)
Long Punt Return 32	WORTON, J.J., at UCF (Oct 09, 2014)
Long Kickoff Return 58	HALL, Rannell, at UCF (Oct 09, 2014)
Tackles 17	PLUMMER, T., at UCF (Oct 09, 2014)
Sacks 2.5	Brown, Malcom, at Texas (Sep 06, 2014)
Tackles For Loss 4.5	PLUMMER, T., at UCF (Oct 09, 2014)
Interceptions 1	Diggs, Quandre, at Texas (Sep 06, 2014)
1	STEWART, Trevon, vs Houston (Sep 11, 2014)
1	MBU, Joey, vs Houston (Sep 11, 2014)
1	CENTERS, Devin, vs Utah State (Oct 03, 2014)
1	GREEN, Torrey, vs Utah State (Oct 03, 2014)
1	SUTERA, Frankie, vs Utah State (Oct 03, 2014)
1	

## OPPONENT TEAM GAME HIGHS

Rushes	46	vs Utah State (Oct 03, 2014)
Yards Rushing	192	vs Virginia (Sep 20, 2014)
Yards Per Rush	4.4	vs Virginia (Sep 20, 2014)
TD Rushes	2	vs Utah State (Oct 03, 2014)
	2	vs Virginia (Sep 20, 2014)
	2	at UCF (Oct 09, 2014)
Pass attempts	58	vs Virginia (Sep 20, 2014)
Pass completions	35	vs Virginia (Sep 20, 2014)
Yards Passing	327	vs Virginia (Sep 20, 2014)
Yards Per Pass	12.8	vs Utah State (Oct 03, 2014)
TD Passes	3	vs Houston (Sep 11, 2014)
	3	vs Utah State (Oct 03, 2014)
Total Plays	102	vs Virginia (Sep 20, 2014)
Total Offense	519	vs Virginia (Sep 20, 2014)
Yards Per Play	6.4	vs Utah State (Oct 03, 2014)
Points	35	vs Utah State (Oct 03, 2014)
Sacks By	6	at Texas (Sep 06, 2014)
First Downs	35	vs Virginia (Sep 20, 2014)
Penalties	12	vs Utah State (Oct 03, 2014)
Penalty Yards	105	vs Utah State (Oct 03, 2014)
Turnovers	4	at Texas (Sep 06, 2014)
	4	at UCF (Oct 09, 2014)
Interceptions By	3	vs Utah State (Oct 03, 2014)
Punts	8	at Texas (Sep 06, 2014)
Punting Avg	50.7	vs Virginia (Sep 20, 2014)
Long Punt	62	vs Virginia (Sep 20, 2014)
Punts inside 20	3	at UCF (Oct 09, 2014)
Long Punt Return	32	at UCF (Oct 09, 2014)

## BYU By-Quarter Statistics (as of Sep 20, 2014) All games

## 3rd-Down Conversions

Date	Opponent		Score	Over	all	1st Q	Σtr	2nd C	2tr	3rd (	Qtr	4th C	)tr	Overt	ime
Aug 29, 2014	at UCONN	W	35-10	5-12	41.7	2-4	50.0	2-3	66.7	1-3	33.3	0-2	0.0		
Sep 06, 2014	at Texas	W	41-7	6-15	40.0	1-3	33.3	1-5	20.0	2-2	100.0	2-5	40.0		
Sep 11, 2014	HOUSTON	W	33-25	10-18	55.6	2-3	66.7	3-5	60.0	4-7	57.1	1-3	33.3		
Oct 03, 2014	UTAH STATE	L	20-35	4-13	30.8	0-2	0.0	2-3	66.7	1-3	33.3	1-5	20.0		
Sep 20, 2014	VIRGINIA	W	41-33	6-14	42.9	1-3	33.3	1-3	33.3	2-4	50.0	2-4	50.0		
Oct 09, 2014	at UCF	L	24-31	6-18	33.3	0-3	0.0	1-4	25.0	3-4	75.0	2-6	33.3	0-1	0.0
	BYU			37-90	41.1	6-18	33.3	10-23	43.5	13-23	56.5	8-25	32.0	0-1	0.0
	Opponents			37-101	36.6	7-20	35.0	15-31	48.4	5-20	25.0	9-29	31.0	1-1	100.0

## 4th-Down Conversions

Date	Opponent		Score	Over	all	1st (	Qtr	2nd	Qtr	3rd C	Σtr	4th C	!tr	Overtir	ne
Aug 29, 2014	at UCONN	W	35-10	1-1	100.0	1-1	100.0	0-0	0.0	0-0	0.0	0-0	0.0		
Sep 06, 2014	at Texas	W	41-7	1-2	50.0	0-1	0.0	1-1	100.0	0-0	0.0	0-0	0.0		
Sep 11, 2014	HOUSTON	W	33-25	1-2	50.0	0-0	0.0	1-1	100.0	0-1	0.0	0-0	0.0		
Oct 03, 2014	UTAH STATE	L	20-35	0-1	0.0	0-0	0.0	0-0	0.0	0-0	0.0	0-1	0.0		
Sep 20, 2014	VIRGINIA	W	41-33	0-0	0.0	0-0	0.0	0-0	0.0	0-0	0.0	0-0	0.0		
Oct 09, 2014	at UCF	L	24-31	0-1	0.0	0-0	0.0	0-0	0.0	0-0	0.0	0-0	0.0	0-1	0.0
	BYU			3-7	42.9	1-2	50.0	2-2	100.0	0-1	0.0	0-1	0.0	0-1	0.0
	Opponents			6-12	50.0	1-1	100.0	0-0	0.0	2-4	50.0	3-7	42.9	0-0	0.0

## Time of Possession

Date	Opponent		Score	Overall	1st Qtr	2nd Qtr	3rd Qtr	4th Qtr	Overtime
Aug 29, 2014	at UCONN	W	35-10	26:28	9:36	6:50	5:03	4:59	
Sep 06, 2014	at Texas	W	41-7	34:13	6:04	11:09	8:11	8:49	
Sep 11, 2014	HOUSTON	W	33-25	35:30	7:00	6:42	11:10	10:38	
Oct 03, 2014	UTAH STATE	L	20-35	22:09	5:21	5:42	4:39	6:27	
Sep 20, 2014	VIRGINIA	W	41-33	19:05	4:33	4:00	5:59	4:33	
Oct 09, 2014	at UCF	L	24-31	28:07	3:14	8:02	10:15	6:36	0:00
	BYU		Total	165:32	35:48	42:25	45:17	42:02	0:00
			Avg.	27:35	5:58	7:04	7:32	7:00	0:00
	Opponents		Total	194:28	54:12	47:35	44:43	47:58	0:00
			Avg.	32:24	9:02	7:55	7:27	7:59	0:00

## BYU Games Played (as of Sep 20, 2014) All games

##	PLAYER	GP-GS	UCONN	UT	HOU	USU	VA	UCF
42	ALISA,Mike	6/2	XXX	XXX	START	XXX	START	XXX
70	ALLETTO,Terran	3/-	XXX	XXX		XXX		
1	APO,Ross	5/-	XXX	XXX	XXX	XXX	XXX	
23	ARELLANO, Scott	6/-	XXX	XXX	XXX	XXX	XXX	XXX
17	BADGER, Chris	5/-	XXX	XXX	XXX		XXX	XXX
20	BILLS, Craig	6/6	START	START	START	START	START	START
19	BLACKMON, Devon	5/-		XXX	XXX	XXX	XXX	XXX
24	BROWN,Algernon	4/-	XXX	XXX		XXX		XXX
26	CARTER, Nate	2/-	XXX	XXX				
0E	DANIEL, Roberts	5/4		START	START	START	START	XXX
15	DAVIS, Michael	6/4	START	START	START	XXX	XXX	START
86	DYE,Trey	3/-	XXX	XXX	XXX			
49	EGBERT, Jordan	1/-	XXX					
35	FONUA,Kavika	4/-	XXX			XXX	XXX	XXX
5	FUA,Alani	5/5	START	START	START	START	START	
50	FUSI,Edward	4/-	XXX	XXX			XXX	XXX
41	HEDER, Austin	5/-	XXX	XXX	XXX		XXX	XXX
13	HENDERSON, Kurt	4/-	XXX		XXX		XXX	XXX
4	HILL, Taysom	6/5	START	START	START	START	START	XXX
3G	HINDS, Troy	5/-		XXX	XXX	XXX	XXX	XXX
28	HINE,Adam	6/-	XXX	XXX	XXX	XXX	XXX	XXX
45	HO CHING, Toloa	1/-	XXX			7,7,7,	7,7,7,	
11	HOUK,Terenn	5/2	XXX	XXX	XXX	START	START	
0B	JACKSON, Harvey	6/-	XXX	XXX	XXX	XXX	XXX	XXX
6	JOHNSON, JORDAN	5/3	,,,,	XXX	XXX	START	START	START
67	JOHNSON, Kyle	6/6	START	START	START	START	START	START
99	JOHNSON, Marque	5/1		START	XXX	XXX	XXX	XXX
37	JONES, Grant	1/-			XXX			
87	JUERGENS,Mitch	6/4	START	XXX	START	START	START	XXX
78	KANUCH, Tuni	6/1	XXX	XXX	XXX	XXX	XXX	START
90	KAUFUSI, Bronso	4/4	START	START		START		START
25	KAUTAI,Teu	6/-	XXX	XXX	XXX	XXX	XXX	XXX
55	KEARSLEY,Brayd	3/1	XXX	XXX	,,,,	START		,,,,
83	KESSLER, David	1/-	,,,,				XXX	
56	KOROMA, Tejan	6/6	START	START	START	START	START	START
59	LANGI, Harvey	5/-		XXX	XXX	XXX	XXX	XXX
71	LAPUAHO,Ului	6/6	START	START	START	START	START	START
58	LARSON, Chase	1/-			0171111			XXX
33	LASIKE, Paul	6/4	START	START	XXX	XXX	START	START
48	LAULILE, Tomasi	6/-	XXX	XXX	XXX	XXX	XXX	XXX
2	LEAVITT, Dallin	5/4	XXX	START	START	START	START	
9	LESLIE, Jordan	6/6	START	START	START	START	START	START
43	LEUTA-DOUYERE	6/4	START	START	XXX	START	START	XXX
84	MAHINA, Devin	6/3	START	START	START	XXX	XXX	XXX
10	MATHEWS, Mitch	6/6	START	START	START	START	START	START
72	MATHEWS, Ryker	3/-			XXX	XXX		XXX
29	MIKKELSEN, Andre	5/-		XXX	XXX	XXX	XXX	XXX
۷,	WITH THE PARTY AND THE	JI-	•••	////	$\Lambda\Lambda\Lambda$	$\Lambda\Lambda\Lambda$	$\Lambda\Lambda\Lambda$	$\wedge \wedge \wedge$

## BYU Games Played (as of Sep 20, 2014) All games

##	PLAYER	GP-GS	UCONN	UT	HOU	USU	VA	UCF
1C	NACUA,Kai	6/-	XXX	XXX	XXX	XXX	XXX	XXX
18	NELSON,Keanu	3/-		XXX			XXX	XXX
96	O'MARY,Kevin	6/-	XXX	XXX	XXX	XXX	XXX	XXX
3	PEARSON,Colby	5/1	XXX		XXX	XXX	XXX	START
44	PECK,Remington	6/6	START	START	START	START	START	START
22	PIKULA,Manoa	6/3	XXX	XXX	START	START	XXX	START
7	POVEY,Skye	6/2	START	XXX	XXX	XXX	XXX	START
2J	PREATOR, Jordan	6/1	START	XXX	XXX	XXX	XXX	XXX
92	ROWLEY, Graham	6/6	START	START	START	START	START	START
85	SAMPSON,Bryan	2/-			XXX		XXX	
27	SAMSON, Trevor	6/-	XXX	XXX	XXX	XXX	XXX	XXX
0H	STEWART,Christ	4/1	XXX	XXX		XXX		START
47	STOUT,Zac	6/5	START	START	START	XXX	START	START
74	STRINGHAM,Broc	4/4	START	START	START		START	
62	TAELE,Logan	6/-	XXX	XXX	XXX	XXX	XXX	XXX
53	TAKITAKI,Sione	6/-	XXX	XXX	XXX	XXX	XXX	XXX
94	TAUSINGA,Kesni	1/-		XXX				
31	TAUTU,Sae	5/-		XXX	XXX	XXX	XXX	XXX
91	TUILOMA, Travis	6/5	START	XXX	START	START	START	START
30	WADSWORTH,Mike	6/-	XXX	XXX	XXX	XXX	XXX	XXX
34	WARNER,FRED	6/1	XXX	XXX	XXX	XXX	XXX	START
57	WESLEY,De'Ondr	6/6	START	START	START	START	START	START
75	WILCOX,Brad	6/-	XXX	XXX	XXX	XXX	XXX	XXX
21	WILLIAMS,Jamaa	5/4		START	START	START	XXX	START
77	YECK,Michael	1/-		XXX				
82	ZIOLKOWSKI,Jak	5/-	XXX	XXX		XXX	XXX	XXX

## BYU Total Tackles Game-by-Game (as of Sep 20, 2014) All games

Total Tackles	UA-A	Total	UCONN	UT	HOU	USU	VA	UCF
BILLS, Craig	28-11	39	4-1	4-0	6-1	8-1	5-5	1-3
POVEY, Skye	21-14	35	5-5	0-1	4-1	2-2	7-2	3-3
STOUT, Zac	22-9	31	6-4	5-1	3-1	2-0	5-2	1-1
FUA, Alani	20-10	30	0-3	3-2	5-2	4-2	8-1	DNP
LEAVITT, Dallin	16-9	25	1-3	6-1	2-2	4-1	3-2	DNP
DANIEL, Roberts	19-5	24	DNP	5-1	1-0	2-1	4-0	7-3
PIKULA, Manoa	15-9	24	1-0	3-1	3-1	3-2	3-2	2-3
LEUTA-DOUYERE	11-8	19	1-4	1-1	0-1	3-1	5-1	1-0
WARNER,FRED	13-4	17	0-1	0-1	1-0	5-0	3-0	4-2
DAVIS, Michael	14-3	17	7-1	2-2	-	-	1-0	4-0
TUILOMA, Travis	8-5	13	0-2	-	-	2-2	2-0	4-1
ALISA,Mike	8-5	13	1-3	3-1	2-0	-	1-0	1-1
JOHNSON, Margue	7-5	12	DNP	1-1	-	4-0	1-1	1-3
PECK, Remington	4-7	11	0-2	1-1	-	2-2	0-1	1-1
TAKITAKI, Sione	7-4	11	1-2	1-1	1-1	-	2-0	2-0
ROWLEY, Graham	6-5	11	0-1	1-1	1-1	2-1	1-1	1-0
KAUFUSI, Bronso	6-4	10	3-1	1-0	DNP	2-1	DNP	0-2
KAUTAI, Teu	7-3	10	1-1	-	4-1	1-1	1-0	-
NACUA,Kai	6-3	9	-	0-1	-	0-1	-	6-1
PREATOR, Jordan	8-1	9	2-1	5-0	-	-	1-0	-
JOHNSON, JORDAN	6-3	9	DNP	-	2-0	2-0	2-2	0-1
TAUTU,Sae	5-3	8	DNP	1-1	-	-	4-1	0-1
TAELE,Logan	5-1	6	1-0	4-0	-	0-1	-	-
LANGI, Harvey	4-1	5	DNP	-	-	-	-	4-1
HEDER, Austin	3-2	5	1-2	2-0	-	DNP	-	-
JACKSON, Harvey	5-0	5	-	2-0	2-0	-	1-0	-
FONUA.Kavika	2-1	3	-	DNP	DNP	0-1	-	2-0
HINDS, Troy	2-1	3	DNP	-	1-0	-	1-0	0-1
PEARSON, Colby	2-1	3	1-1	DNP	-	1-0	-	-
LAPUAHO, Ului	2-0	2	-	1-0	1-0	-	-	-
HINE, Adam	2-0	2	1-0	-	-	1-0	-	-
BROWN, Algernon	1-1	2	-	-	DNP	-	DNP	1-1
LAULILE, Tomasi	1-1	2	-	-	-	-	1-1	-
ZIOLKOWSKI, Jak	1-1	2	-	-	DNP	-	-	1-1
Team	1-0	1	-	-	-	-	1-0	-
JOHNSON, Kyle	1-0	1	-	-	-	1-0	-	-
ARELLANO, Scott	1-0	1	-	-	-	-	-	1-0
MIKKELSEN, Andre	1-0	1	DNP	-	-	-	1-0	-
MAHINA, Devin	1-0	1	1-0	-	-	-	-	-
•								

## BYU Passing Game-by-Game (as of Sep 20, 2014) All games

#4 HILL,Taysom	Comp	Att	Int	Pct	Yards	TD	Long	Sacked	Effic
UCONN	28	36	0	77.8	308	3	35	1-1	177.14
Texas	18	28	1	64.3	181	0	27	6-35	111.44
Houston	21	34	2	61.8	200	1	38	4-18	109.12
Utah State	8	11	0	72.7	99	1	53	1-7	178.33
Virginia	13	23	0	56.5	187	2	56	2-11	153.51
TOTALS	88	132	3	66.7	975	7	56	14-72	141.67
#0H STEWART,Christ	Comp	Att	Int	Pct	Yards	TD	Long	Sacked	Effic
Utah State	10	29	3	34.5	172	0	41	1-9	63.61
UCF	22	37	1	59.5	153	3	19	2-13	115.55
TOTALS	32	66	4	48.5	325	3	41	3-22	92.73

## BYU Rushing/Receiving Game-by-Game (as of Sep 20, 2014) All games

RUSHING	No-Yds/TD	UCONN	UT	HOU	USU	VA	UCF
HILL,Taysom	86-463/8	12-97/2	24-99/3	26-160/1	7-35/1	17-72/1	-
WILLIAMS, Jamaa	78-396/3	DNP	19-89/0	28-139/2	17-99/0	13-68/1	1-1/0
BROWN,Algernon	29-147/0	6-35/0	6-29/0	DNP	1-3/0	DNP	16-80/0
LASIKE,Paul	29-134/0	9-49/0	1-2/0	3-21/0	2-6/0	2-5/0	12-51/0
STEWART, Christ	20-63/0	-	-	DNP	7-11/0	DNP	13-52/0
HINE,Adam	19-55/2	6-15/0	4-29/2	3-6/0	-	1-0/0	5-5/0
JUERGENS,Mitch	3-10/0	1-5/0	-	-	-	1-3/0	1-2/0
CARTER, Nate	6-8/0	3-4/0	3-4/0	DNP	DNP	DNP	DNP
ARELLANO,Scott	11/0	-	-	11/0	-	-	-
Team	811/0	DNP	34/0	12/0	DNP	33/0	12/0
RECEIVING	No-Yds/TD	UCONN	UT	HOU	USU	VA	UCF
LESLIE, Jordan	27-383/1	2-22/0	7-85/0	6-79/0	4-135/0	4-41/1	4-21/0
MATHEWS, Mitch	27-275/3	5-62/1	4-24/0	4-22/1	8-117/1	3-26/0	3-24/0
JUERGENS,Mitch	8-124/1	2-19/0	-	1-38/0	-	2-53/1	3-14/0
HOUK,Terenn	10-94/1	4-58/1	1-14/0	1-7/0	3-7/0	1-8/0	DNP
BROWN,Algernon	10-90/0	4-44/0	4-40/0	DNP	-	DNP	2-6/0
MAHINA, Devin	8-80/2	1-8/0	1-6/0	1-16/0	-	1-4/0	4-46/2
PEARSON, Colby	6-69/1	3-47/0	DNP	-	-	-	3-22/1
LASIKE,Paul	8-57/0	4-23/0	-	2-8/0	1-7/0	-	1-19/0
BLACKMON, Devon	3-56/0	DNP	-	1-1/0	-	2-55/0	-
HINE,Adam	6-32/1	3-25/1	-	1-5/0	1-4/0	-	12/0
WILLIAMS, Jamaa	3-22/0	DNP	1-12/0	1-9/0	1-1/0	-	-
HENDERSON,Kurt	1-11/0	-	DNP	1-11/0	DNP	-	-
DYE,Trey	2-4/0	-	-	2-4/0	DNP	DNP	DNP
NELSON, Keanu	1-3/0	DNP	-	DNP	DNP	-	1-3/0