YU FOOTB K

For in-game notes follow @ BYUGameNotes on Twitter throughout gameday. Track milestones, news and notes



Game 2 | No. 21 BYU vs. No. 9 Baylor | Saturday, Sept. 10 | 8:15 p.m. MT | Provo, UT | LaVell Edwards Stadium | ESPN | BYU Radio | www.BYUCougars.com

9BAYLOR BEARS (1-0)

	Head Coach	Dave Aranda (3rd year)
	Alma Mater	Cal Lutheran, 1999
	Career Record	
	Record at Baylor	same
	Aranda vs. BYU	
®		

BAYLOR	CATEGORY	BYU
69.0	Scoring Offense	50.0
10.0	Scoring Defense	21.0
29.0	First Downs	27.0
259.0	Rushing Offense	314.0
87.0	Rushing Defense	121.0
314.0	Passing Offense	261.0
150.0	Passing Defense	172.0
573.0	Total Offense	575.0
237.0	Total Defense	293.0
19.5	Kickoff Return	19.0
21.7	Punt Return	7.0
75.0	Penalties (YPG)	35.0
35.5	Net Punting	36.0
29:32	Time of Possession	34:43
63.6	3rd Down %	53.8
50.0	4th Down %	100.0
2-10	Sacks-Yards	1-0
2-6	Sacks Allowed	1-1
100.0	Red Zone %	80.0
BAYLOR	HISTORICAL	BYU
1899	First Year of Football	1922
622	Wins	604
7	10-Win Seasons	18
26	Bowl Games	39
9	Conference Titles	23
0	National Titles	1
222	Weeks in AP Poll	270
0	Weeks at No. 1	4
18	Consensus All-Americans	14
1	Heisman Winners	1
248	NFL Draft Picks	149
21	First Round Picks	12

INDEPENDENCE FAREWELL TOUR

- . The 2022 season marks the final campaign as an independent program before joining the Big 12 in 2023.
- BYU has played 143 games over 11 seasons as an independent, with a record of 92-51 (.641). BYU's 92 wins in the independence era (2011-2021) are more than Baylor, Houston, Iowa, USC, Florida, Utah, Washington, Auburn and Texas among many others.
- BYU has faced more than 70 different teams from 36 different states, representing every FBS conference as well as Notre Dame and other fellow independent programs.
- BYU has played 50 games against Power 5 conference opponents in that span, with 23 wins, including at least one against every Power 5 conference.
- With a national schedule, BYU has averaged traveling just shy of 12,000 round-trip miles every regular season for the last 11 years, totaling almost 130,000 miles as an independent program. The Cougars' covered more than 17,000 miles during the 2017 season with trips to New Orleans, Starkville, Greenville, Fresno and Las Vegas. In 2022, BYU will compile more than 11,000 miles of round-trip travel.

GO DIGITAL



View BYU Football Game Notes in a digital format on the go, along with additional gameday info by scanning the QR code to the left. Notes, milestones, stats, records and more also available at BYUCougars.com

. .ESPN Quint Kessenich (sideline)

BYU VS. BAYLOR

• THE SERIES. BYU and Baylor are facing off for the fourth time, with the Bears holding a 2-1 edge in the series. It will be the last time the two teams match up as non-conference opponents before BYU joins the Big 12 Conference next year and any games between the two would be league contests. Last year, Baylor beat the Cougars 38-24 in Waco. The Bears came to Provo in 1983 and won 40-36 while BYU got a 47-13 win in Waco in 1984. BYU also welcomes back Baylor OC Jeff Grimes and OL coach Eric Mateos. Grimes was at BYU for six years over two stints (OL 2004-06, OC 2018-20) and Mateos for two seasons (OL 19-20).

- TOP 25. BYU is No. 21 in AP Top 25 and No. 25 in the Coaches Poll. BYU is 19-5 under Kalani Sitake when playing as a ranked team. Baylor was ranked No. 9 in the AP and No. 8 in the coaches poll.
- VS. RANKED FOES. BYU is 31-64-1 vs. ranked opponents in its history. The Cougars are 5-22-1 against teams in the top 10, with their last victory over a top 10 team coming in 2018 against Wisconsin on the road. BYU is 6-8 against ranked teams under Sitake, including a 4-3 mark at LaVell Edwards Stadium.
- · LAVELL'S 50th ANNIVERSARY. The 2022 season marks the 50th anniversary of Hall of Fame coach LaVell Edwards being named the head coach at BYU. In the 47 seasons prior to Edwards, BYU had won 173 games, ranking 113th nationally. Since Edwards' takeover in 1972, BYU has won 431 games, tied for No. 8 nationally. BYU more than doubled its average win total per season from under 4 to 8.6. Edwards won multiple national coach of the year awards and led BYU to the 1984 national championship and was inducted into the College Football Hall of Fame. The program will honor him in various ways this season to highlight his legacy.
- MILESTONE W. Edwards won his 50th game (50-26-1) in his 77th try as the head coach of the program. Sitake will try for his 50th (49-29) in game No. 79 against the Bears this week.
- HOME OPENER. BYU is 3-3 under Sitake in home openers, but have also faced four Power 5 teams in those contests and also two ranked teams, going 1-1.

INSIDE THE NOTES	
Media Information	2
Opponent Info	3
Program Notes/Polls	4
Roster/Pronunciation	5
Depth Chart	6
Scoring & Superlatives	7
Stat Rankings & By the Numbers	8
Offensive Players, Notes	9-12
Defensive, Specialists Players, Notes	13-16
Coaching Staff	17-18
The Last Time	19-20
Season Stats	21-46

21BYU COUGARS (1-0)

ar)
000
-29
ime
0-1
(

2022 BYU SCHEDULE (All times local)			
DATE	OPPONENT	TIME/RESULT	тν
9/3	vs. USF	4:00 p.m.	ESPNU
After a 2 hour and 35 minute weather delay, BYU came out ready to roll to the tune of 28 first-quarter points and never looked back, winning 50-21 over the Bulls. Chris Brooks ran for 135 yards in the win.			
9/10	Baylor	8:15 p.m.	ESPN

A future Big 12 rivalry with the Bears adds intrigue to Baylor's return trip to Provo. The Bears beat the Cougars 38-24 in Waco last season. Baylor did play in Provo in 1984 where the Cougars defeated the Bears 47-13 amidst a perfect season.

12:30 p.m. FOX 9/17 at Oregon

The Cougars make their first trip to Autzen Stadium since 1990 with a visit to Oregon. The series is tied 3-3 with BYU winning the last matchup, a 38-8 win in the 2006 Las Vegas Bowl.

9/24	Wyoming	TBA	ESPN Networks
An familiar foe from the past resurfaces with the Wyoming Cow- boys coming to Provo. Other than Utah and Utah State, BYU has played the more games against Wyoming, with 78 completed in the series dating back to 1922, holding a 45-30-3 edge.			
9/29	Utah State	6:00 p.m.	ESPN
The Battle for the Old Wagon Wheel continues at LaVell Edwards Stadium after BYU took it back to Provo in 2019 and held onto it last season with a 34-20 win at Maverik Stadium. The teams have met 90 times and BYU leads the series 50-37-3.			
10/8	vs. Notre Dame	4:30 p.m.	NBC
After appearing on BYU's early schedules in independence, Notre Dame returns to the schedule for 2022. This game will be the annual Shamrock Series game for the Fighting Irish and will be played at Allegiant Stadium in Las Vegas.			
10/15	Arkansas	TBA	ESPN Networks
Arkansas will become just the second team playing in the SEC to visit LaVell Edwards Stadium (Mississippi State). BYU and Arkansas have never played in football. The Cougars are scheduled to play at Arkansas in 2023.			
10/22	at Liberty	TBA	TBA
BYU returns a game to Lynchburg, Virginia after beating the Flames 31-24 in 2019 in Provo. Liberty is coming off an 8-5 season in 2021 and looking to replace NFL Draft pick Malik Willis at quarterback.			
10/28	East Carolina	6:00 p.m.	ESPN2
BYU and East Carolina are matching up for the third time in the series. The two split the previous contests with the home team coming up with a win. The Cougars edged the Pirates 45-38 in 2015 but came up short in 2017 in Greenville, losing 33-17.			
11/5	at Boise State	TBA	FoxSports Networks
BYU travels to the blue turf for the seventh time, looking to rep- licate 2020's trip to Boise State. The Cougars got their one and only win on the road with a 51-17 runaway victory behind Zach Wilson. The Broncos did beat the Cougars in 2021 in Provo.			
11/19	Utah Tech	1:30 p.m.	BYUtv
BYU and Utah Tech meet for the first time on the gridiron. A new FCS program that made the jump from Division II in 2020, the Trailblazers from St. George, Utah, will give the Cougars a new in-state matchup late in the season.			
11/26	at Stanford	TBA	TBA
Stanford and BYU have met just two times previously, with the Cardinal winning both contests. The two played a home-and-home during the 2003 and 2004 seasons. BYU dropped the most recent, 37-10 at Stanford in 2004.			

ATHLETIC COMMUNICATIONS CONTACTS
Football Communications Director Brett Pyne
Cell
Email brett_pyne@byu.edu
Athletic Communications Manager (Credentials, Press Box) Kenny Cox
Cell
Senior Manager - Athletic Communications (sideline) Duff Tittle
Cell
Email duff_tittle@byu.edu
Associate AD - Commuications and Media Strategy
(Athletic Director, Administration Requests) Jon McBride
Emailjonathanmcbride@byu.edu
Media Relations Main Office
LaVell Edwards Stadium Press Box
Twitter @BYUcougars, @BYUgamenotes, @BYUCougarsPR
Facebookfacebook.com/byufootball
Address
2022 DUICK FACTS
Location
Elevation
Enrollment
Founded October 16, 1875
Owned
Nickname
Mascot Cosmo the Cougar ColorsBlue and White
Stadium
Surface Natural Grass
BYU President
Athletics Director
Head Coach Kalani Sitake (BYU, 2000)
Seasons
Career Record
Record at BYUSame Defensive SetMultiple
Offensive Set
2022 Record
2022 National Ranking/high
2021 Record
2021 National Ranking/high
Total Lettermen Returning/Lost
Offensive Lettermen Returning/Lost
Defensive Lettermen Returning/Lost
Total Starters Returning/Lost
Offensive Starters Returning/Lost
Defensive Starters Returning/Lost
Placekicker/Punter Starters Returning/Lost 2/0
National Championships1 (1984)
Conference Championships
Bowl Appearances
Bowl Record
Last Bowl Appearance
First Year of Football
Total games played
All-time Record
Total home games
All-time Home Record
Total road games
All-time Road Record 244-259-19 (.486) Total neutral games 58
10/4/06/01/4/08/05/00/06/06/06/06/06/06/06/06/06/06/06/06/
-
All-time Neutral Record 30-27-1 (.535)
-
All-time Neutral Record 30-27-1 (.535) Total games as an independent .143



WEEKLY GAME NOTES

Thank you for your coverage of BYU football for the 2022 season. These game notes have been designed to provide local, regional and national media with useful information about the BYU football program, specific to this week's game. Additional information on BYU's history and tradition, along with much more in-depth team information can be found at BYUCougars.com. Should you need additional information such as photographs, video or other inquiries, please contact a member of the BYU Athletic Communications staff.

SOCIAL MEDIA

Facebook: BYU Football

BYU AthleticsTwitter : @BYUcougars BYU Football Twitter: @BYUFootball BYU Game Notes Twitter: @BYU gam

BYU Game Notes Twitter: @BYUgamenotes (Follow this account for the most up-to-date notes and milestones during games) BYU Athletic Communications: @BYUCougarsPR (Follow this account for news and press releases) Instagram: BYUcougars, BYUfootball



View the 2022 BYU FOOTBALL ALMANAC

BYUCOUGARS.COM

Please visit byucougars.com for press releases, updated player and coach bios, statistics, game notes, press conference transcripts and schedules. In addition, the site features numerous video highlights, interviews and features posted daily.

LIVE RADIO AND STREAMING

Head coach Kalani Sitake: @kalanifsitake Use the hashtags: #BYUFootball #GoCougs

Listen to Greg Wrubell, Riley Nelson and Mitchell Juergens as they present radio play-by-play on BYU Radio. Broadcasts can be heard via BYU Radio SiriusXM 143/KSL Newsradio 1160 AM/102.7 FM and network affiliates in Utah and Idaho. Live audio is also streamed at BYURadio.org and on the BYU Radio App.

BYUtv PREGAME AND POSTGAME SHOWS

Watch the football pregame show Countdown to Kickoff two hours before every kickoff and after the game tune into BYU Football Postgame on BYUtv and byutv.org. Also tune into BYUtv and byutv.org for complete replays of every home game.

MEDIA AVAILABILITY

If you have a specific interview request for the week's availability sessions for defense and offense send to Brett Pyne (brett_pyne@byu.edu) no later than 24 hours before each media availability session. The requests help determine the interviews for the week in the general zoom or smaller group or individual Zoom depending on the requests and the player/coach availability.

ATHLETIC STAFF INTERVIEWS

Interview requests for director of athletics Tom Holmoe or any other member of the athletic administration should be directed to associate director of athletics for communications Jon McBride at jonathanmcbride@byu.edu.

POSTGAME MEDIA AVAILABILITY

After home games, postgame press conference will be conducted in person at LaVell Edwards Stadium. At the descretion of the visiting team, opponent interviews will be conducted in person in the visiting media room. Coach Sitake and select players will be available following the NCAA mandatory cooling off period. A direct video feed will also be sent to the press box from the BYU postgame press conference. A basic transcript of Sitake's comments from the postgame press conference will be provided with additional player quotes upon availability. For road games, BYU will conduct interviews either in-person as directed by site host.

POLICY REMINDERS

Other than during the recognized interview times indicated, interviews and information inquiries must be initiated and arranged through the Athletic Communications office prior to being conducted. Media members should not contact directly BYU players, coaches, support staff or other athletic department personnel for any reason. Some players may not be available depending on circumstances such as classes, exams or other obligations. We support and maintain the philosophy that reports submitted via blog, Twitter or any other form of social media or mass communication should maintain the same standards of professional conduct, judgment and ethics as would any reports broadcast or published by your organization under the scrutiny of standard professional environment.

2022 WATCH LISTS/HONORS Kalani Sitake

Bobby Dodd Coach of the Year

Chaz Ah You

Polynesian College Football Player of the Year

Clark Barrington

Outland Trophy Rotary Lombardi Award PFN Top 100 Players 2023 Senior Bowl Phil Steele Preseason All-America Athlon Sports Preseason All-America And Team Lindy's Sports Preseason All-America 2nd Team Lindy's Sports Preseason All-America 1stTeam

Tyler Batty Wuerffel Trophy

Ben Bywater Lott IMPACT Trophy Butkus Award Blake Freeland Rotary Lombardi Award Outland Trophy PFN Top 100 Players 2023 Senior Bowl The Athletic Preseason All-America

Jaren Hall

Maxwell Award Davey O'Brien Award Walter Camp Award Manning Award CFPA National Performer of the Year Johnny Unitas Golden Arm Award

Keanu Hill

Earl Campbell Tyler Rose Award

Atunaisa Mahe Polynesian College Football PLayer of the Year

Puka Nacua

Biletnikoff Award Polynesian College Football Player of the Year

Jake Oldroyd Lou Groza Award

Connor Pay

Rimington Trophy

Keenan Pili Bednarik Award Polynesian College Football Player of the Year

Ryan Rehkow Ray Guy Award

Isaac Rex John Mackey Award Polynesian College Football Player of the Year

Gunner Romney 2023 Senior Bowl

Joe Tukuafu Polynesian College Football Player of the Year Award

Earl Tuioti-Mariner Polynesian College Football Player of the Year

Payton Wilgar Butkus Award Bronko Nagurski Trophy



GENERAL INFO

University Established: 1845 Enrollment: 20,626 (15,191 undergrad) Location: Waco, Texas Football Conference: Big 12 2021 Season: 12-2 (7-2) - Baylor finished the season ranked No. 5 after beating Oklahoma State in the Big 12 Championship and overpowering Ole Miss 21-7 to win the Allstate Sugar Bowl. **Conference Championships: 9** National Championships: none Bowl Game Appearances: 26 All-Time Record: 621-587-44 Consensus All-Americans: 18 Heisman Trophy Winners: 1

COACHING STAFF

Head Coach: Dave Aranda • Third season at Baylor (15-9 record) Offensive Coord/Tight Ends: Jeff Grimes Defensive Coordinator/ILB: Ron Roberts Quarterbacks: Shawn Bell Offensive Line: Eric Mateos Running Backs: Justin Johnson Wide Receivers: Dallas Baker Defensive Line: Dennis Johnson Outside Linebackers: Caleb Collins Cornerbacks: Kevin Curtis Safeties and Special Teams: Ronnie Wheat

BYU-BAYLOR SERIES

At BYU: 1-0

10, 1983)

At Baylor: 0-2

(Oct. 16, 2021)

ALL-TIME RESULTS

1984)

2021)

All-Time Series: 1-2 (Baylor leads)

First Meeting: Baylor 40, BYU 36 (Sept.

Last Meeting: Baylor 38, No. 19 BYU 24

• Baylor 40, BYU 36 (Sept. 10, 1983)

• No. 13 BYU 47, Baylor 13 (Sept. 8,

• Baylor 38, No. 19 BYU 24 (Oct. 16,



GAME 2 - BAYLOR BEARS

Saturday, Sept. 10, 2022 | 8:15 p.m. MT | ESPN LaVell Edwards Stadium (63,470) | Provo, Utah

DID YOU KNOW?

Baylor is one of five of current Big 12 teams to have played the Cougars in Provo. (Baylor, Iowa State, Kansas State, TCU and Texas)

Statistic	National Co		Value
Statistic	Rank	Rank	value
3rd Down Conversion Pct (128 ranked)	11	3	0.636
3rd Down Conversion Pct Defense (128 ranked)	43	4	0.294
4th Down Conversion Pct (73 ranked)	41	5	0.500
4th Down Conversion Pct Defense (101 ranked)	1	1	0.000
Blocked Kicks (3 ranked)			
Blocked Kicks Allowed (128 ranked)	113	9	1
Blocked Punts (3 ranked)			
Blocked Punts Allowed (128 ranked)	1	1	(
Completion Percentage (128 ranked)	8	2	0.81
Defensive TDs (4 ranked)			
Fewest Penalties (128 ranked)	84	8	1
Fewest Penalties Per Game (127 ranked)	93	8	8.00
Fewest Penalty Yards (128 ranked)	89	10	75
Fewest Penalty Yards Per Game (126 ranked)	96	10	75.00
First Downs Defense (128 ranked)	11	1	10
First Downs Offense (128 ranked)	27	1	29
Fumbles Lost (128 ranked)	1	1	(
Fumbles Recovered (19 ranked)	19	1	1
Kickoff Return Defense (128 ranked)	29	2	10.33
Kickoff Returns (111 ranked)	55	6	19.50
Net Punting (123 ranked)	93	8	35.5
Passes Had Intercepted (127 ranked)	1	1	35.5
Passes had intercepted (127 ranked) Passes Intercepted (33 ranked)	1	1	
Passing Offense (128 ranked)	26	3	314.0
Passing Vards Allowed (128 ranked)	34	3	150.0
	28	4	14.27
Passing Yards per Completion (128 ranked)		-	
Punt Return Defense (128 ranked)	12	4	0.00
Punt Returns (128 ranked)	6	2	21.6
Red Zone Defense (78 ranked)	78	6	1.00
Red Zone Offense (124 ranked)	1	1	1.00
Rushing Defense (128 ranked)	34	4	87.0
Rushing Offense (128 ranked)	26	4	259.
Sacks Allowed (126 ranked)	72	6	2.0
Scoring Defense (128 ranked)	23	2	10.0
Scoring Offense (127 ranked)	2	1	69.0
Tackles for Loss Allowed (126 ranked)	79	8	6.0
Team Passing Efficiency (128 ranked)	10	2	203.6
Team Passing Efficiency Defense (128 ranked)	36	3	96.3
Team Sacks (103 ranked)	42	7	2.00
Team Tackles for Loss (126 ranked)	94	9	3.0
Time of Possession (128 ranked)	71	3	29:32
Total Defense (128 ranked)	24	2	237.0
Total Offense (128 ranked)	11	2	573.0
Turnover Margin (127 ranked)	27	1	1.0
Turnovers Gained (65 ranked)	65	1	
Turnovers Lost (128 ranked)	1	1	0
Winning Percentage (87 ranked)	1	1	1.000

BAYLOR 2022 SCHEDULE			
Date	Opponent		
9/3	vs. Albany		
9/10	at BYU		
9/17	vs. Texas State		
9/24	at Iowa State		
10/1	vs. Oklahoma State		
10/13	at West Virginia		
10/22	vs. Kansas		
10/29	at Texas Tech		
11/5	at Oklahoma		
11/12	vs. Kansas State		
11/19	vs. TCU		
11/26	at Texas		

Location

Waco, Texas Provo, Utah Waco, Texas Ames, Iowa Stillwater, Okla. Morgantown, W.Va. Waco, Texas Lubbock, Texas Norman, Okla. Waco, Texas Waco, Texas Austin, Texas



INDEPENDENCE: THE FAREWELL TOUR

After finishing the 2021 season 10-3 and ranked in the final polls for the second-consecutive season, BYU enters its 12th and final season as an independent before moving into the Big 12 Conference in 2023. This season, the Cougars play four teams from Power 5 conferences in addition to Notre Dame. Following the season opener, BYU will face back-to-back preseason ranked teams in No. 10 Baylor and No. 11 Oregon. The Cougars will also match up with No. 5 Notre Dame and No. 19 Arkansas of the SEC. In addition to those ranked matchups, BYU also plays in-state foe Utah State along with Mountain West power Boise State. The Cougars also host Wyoming, East Carolina and Utah Tech and have road trips to Liberty and Stanford.

LAVELL EDWARDS STADIUM

LaVell Edwards Stadium with its 63,470-seat capacity is home to BYU football. Originally Cougar Stadium, it was built in 1964 and seated 30,000. It was expanded in 1982 to seat 65,000 permanent seats before official capacity became 63,470 after various refurbishments. For the 2012 season the stadium featured new video walls and LED ribbons on the north and south end zone stands. Stadium record: 252-81 (.757) 2021: 5-1

MISSIONS

Brigham Young University is owned and operated by The Church of Jesus Christ of Latter-day Saints. The missionary emphasis of the Church is perhaps one of its most recognized characteristics.

Since the organization of the Church in 1830, over one million missionaries have served. The Church operates more than 400 missions around the world in over 150 nations speaking more than 160 languages. More than 53,000 missionaries representing the Church are serving proselytizing missions around the world. Most of the Church's proselytizing missionaries are young men between the ages of 18 and 26. A substantial number of young women and older couples also serve proselytizing missions. Missionaries work long hours — seven days a week for two years (or 18 months for women and couples) — teaching the Gospel of Jesus Christ and participating in community service.

About 65 percent of the current team has served a mission. Members of the team have served in 28 different countries and six of the seven continents around the globe. More than 30 members of the team (previous signees or on roster) are currently serving in the mission field.

HONOR CODE

BYU's Honor Code helps maintain this learning environment. Initiated by students in 1949, the Honor Code emphasizes being honest, living a chaste and virtuous life, abstaining from alcohol and tobacco, using clean language, and following other values in line with the doctrines of The Church of Jesus Christ of Latter-day Saints.

POLYNESIAN PIPELINE

The Polynesian Islands have become a hotbed for recruiting in recent years, but BYU has been one of the pioneers in bringing these players from Tonga, Samoa, the Hawaiian Islands and all of Polynesia to the forefront of college football since the early 1950s. About 40 members of the current roster are of Polynesian descent.

Some of BYU's most celebrated and decorated players have come from the Pacific islands, including All-Americans, national record holders, players who have gone on to compete in the NFL and now, several members of BYU's current coaching and support staff.

Kalani Sitake was named BYU's 14th head coach on Dec. 19, 2015, becoming the first Tongan head football coach in the NCAA. His staff includes Polynesians Ilaisa Tuiaki, Fesi Sitake Harvey Unga, Nu'u Tafisi, Jack Damuni, Al Pupunu and Vince Feula.

FORMER PLAYERS ON STAFF

There are 15 former BYU football players on the football and athletic administration staff. Members of the staff were part of Cougar teams that won the 1980 "Miracle Bowl," the 1984 National Championship, 1996 Cotton Bowl along with many other accolades.

Tom Holmoe	DB	1978-82	Athletic Director
Kalani Sitake	RB/FB	1994, 97-00	Head Football Coach
Chad Lewis	TE	1993-96	Associate AD/Development
Lee Johnson	Р	1980-84	Assistant Development Director
Robbie Bosco	QB	1981-85	Varsity Club/Development
Fui Vakapuna	RB	2002-03, 06-08	Assistant to the AD
Ed Lamb	LB/DE	1994-96	Asst. Head Coach/Linebackers/Sp. Tms
Aaron Roderick	WR	1996-98	Pass Game Coordinator/Quarterbacks
Jernaro Gilford	DB	1999-03	Cornerbacks
Preston Hadley	DB	2011-12	Safeties
Harvey Unga	RB	2006-09	Running backs
Jack Damuni	DB	1993-94	Community Relations Coordinator
Vince Feula	DL	2004-05	Football Analyst
Jan Jorgensen	DL	2005-2009	Football Analyst
Gavin Fowler	DB	2011, 14-18	Graduate Assistant/Defense/ST
Coleby Clawson	LB	2008-09	Director of Sports Performance

FATHERS AND SONS

BYU has a family legacy unique to many other institutions. This year's squad features 13 players with fathers who also played football at RYU

DIU.
Cade Fennegen, QB
Blake Freeland, OL
Jaren, Kyson Hall,
Brayden Keim, OL
Hobbs Nyberg, WR
Connor Pay, ÖL
Isaac, Preston Rex,
Quenton Rice, DB
Gabe Summers, DL
Carter Wheat, TE
Payton Wilgar, LB
rayton wiiyai, LD

Garth Fennegan DB (1990-93) Jim Freeland, LB (1994, 95) Kalin Hall, RB (1992-93) Mike Keim, OL (1987-90) Brent Nyberg, WR (1989-90) Garry Pay, OL (1986, 89-92) Byron Rex, TE (1986, 89-92) Rodney Rice, DB (1986-88) Hyrum Summers (1996-88) Warren Wheat, OL (1985-87) Dana Wilgar, DB (1973-76)

BROTHERS IN ARMS

BYU also has seve	n sets of brothers on the current roster
Barrington	Clark (Jr., OL) and Campbell (So. OL)
Hall	Jaren (Jr., QB) and Kyson (Fr., WR)
Pili	Keenan (Jr., LB) and Logan (Fr., LB)
Rex	Isaac (So., TE) and Preston (Fr., DB)
Riggs	Austin (So., LS) and Dalton (Fr., LS)
Romney	Gunner (Sr., WR) and Tate (Fr., LB)
Wilson	Josh (Jr., LB) and Micah (Fr. LB)

RK	TEAN	4	REC	PTS	TREND
1	A	Alabama (44)	1-0	1552	-
2	G	Georgia (17)	1-0	1511	11
3	13	Ohio State (2)	1-0	1471	41
4	M	Michigan	1-0	1299	14
5	-	Clemson	1-0	1280	ψ1
6	39	Texas A&M	1-0	1241	
7	Ð	Oklahoma	1-0	1130	12
8	*	Notre Dame	0-1	1085	43
9	喝	Baylor	1-0	1057	Ύ1
10		USC	1-0	898	14
11	-	Oklahoma State	1-0	818	个1
12	•	Florida	1-0	763	NR
13	۵	Utah	0-1	717	46
14	6	Michigan State	1-0	690	11
15	U	Miami	1-0	679	11
16		Arkansas	1-0	678	13
17	Patt	Pittsburgh	1-0	535	
18	1	NC State	1-0	513	45
19	-	Wisconsin	1-0	476	41
20	*	Kentucky	1-0	373	
21	•	BYU	1-0	266	14
22	2	Ole Miss	1-0	254	41
23	Wp	Wake Forest	1-0	246	41
24	т	Tennessee	1-0	194	NR
25	44	Houston	1-0	143	41

Others receiving votes: Oregon 131, Penn State 122, Texas 118, Cincinnati 63, Florida State 42, UCF 22, Fresno State 22, Minnesota 22, Kansas State 18, Aubum 15, Mississippi State 10, Air Force 8, Oregon State 5, North Carolina 3, South Carolina 2, Purdue 1, UCLA 1, Arizona 1 Dropped from rankings: Oregon 11, Cincinnati 23

AFCA Coaches Poll

RK	TEAM	4	REC	PTS	TRENE
1	A	Alabama (57)	1-0	1615	-
2	G	Georgia (6)	1-0	1542	11
3	13:	Ohio State (2)	1-0	1520	41
4	-	Clemson	1-0	1380	-
5	м	Michigan	1-0	1333	11
6	-32	Texas A&M	1-0	1268	11
7	Ð	Oklahoma	1-0	1160	12
8	电	Baylor	1-0	1103	12
9	фф	Notre Dame	0-1	1077	44
10	-	Oklahoma State	1-0	938	11
11	1	Michigan State	1-0	860	13
12		USC	1-0	849	13
13		NC State	1-0	642	4
14	Bat	Pittsburgh	1-0	624	12
15	۲	Utah	0-1	605	47
16	U	Miami	1-0	591	† 1
17		Arkansas	1-0	554	16
18	-	Wisconsin	1-0	495	12
19	•	Florida	1-0	469	NR
20	*	Kentucky	1-0	421	11
21	WF	Wake Forest	1-0	353	42
22	Y	Texas	1-0	351	44
23	2	Ole Miss	1-0	292	11
24	0	Oregon	0-1	206	12
25	0	BYU	1-0	170	NR

Complete Rankings

Others receiving votes: Tennessee 143, Penn State 138, Houston 137, Cincinnati 61, Iowa 44, Mississippi State 34, Florida State 33, UCF 23, Fresno State 21, Air Force 18, Auburn 15, TCU 7, South Carolina 6, UCLA 6, Utah State 6, Minnesota 6, Syracuse 4, Oregon State 3, Texas Tech 1, Louisiana 1, North Carolina 1, Northwestern 1

Dropped from rankings: Cincinnati 22, Houston 25

INDEPENDENTS SNAPSHOT

BYU is one of seven FBS Independent teams. Here is a look at how the Cougars and the other independents did last week.

Team	W-L	Last game	Next Game
BYU	1-0	W 50-21 at USF	vs. Baylor
Liberty	1-0	W 29-27 at Souther Miss	UAB
UConn	1-1	W 28-3 vs. Cent. Conn	vs. Syracuse
Army	0-1	L 38-28 at Coastal Carolina	vs. UTSA
UMass	0-1	L 42-10 at Tulane	at Toledo
Notre Dame	0-1	L 21-10 at Ohio State	Marshall
New Mexico St.	0-2	L 38-0 at Minnesota	at UTEP



ROSTER/PRONUNCIATION - 5

GOC	OUGS
6	

JMERICAL ROSTER D. Name Robinson, Jakob	Pos. CB	3 25	NAME Ah You, Chaz Alfrey, Talan	LB S	HT. 6-2 6-3	WT. 222 205	YR. Sr. R-Fr.	HOMETOWN/LAST SCHOOL Saratoga Springs, UT/Westlake HS Auburn, WA / Auburn Mountainview HS		LISTEN TO EACH
Epps, Kody Harper, Micah	UB WR CB	25 35 19	Allen, Zion Bamba, Mory	CB CB	6-1 6-3	160 180	Fr. So.	Stockton, CA / Manteca HS Menomonee Falls, Wisconsin / Tyler JC		PLAYER SAY HIS
Hill, Keanu	WR	74 56	Barrington, Campbell Barrington, Clark	OL OL	6-6 6-6	295 305	So. R-Jr.	Spokopo M/A / Upivoroity HS	10.13	
Bywater, Ben Brooks, Christopher	LB RB	92 15	Batty, Tyler Billoups, Nick	DL QB	6-5 6-2	275 195	So. R-Fr.	Spokare, WA / University HS Spokare, WA / University HS Payson, UT / Payson HS San Clemente, CA / San Clemente HS Salt Lake Cly, UT / Highland HS Oceanside, CA/EI Camino HS/Cal	L DIG AN	NAME HERE!
Ah You, Chaz Hall, Jaren	LB QB	20	Boren, Jacob	CB	5-9	180	Jr.	Salt Lake City, UT / Highland HS	■.2423	9
Christensen, Caleb Katoa, Lopini	DB RB	2 2 4	Brooks, Christopher Bywater, Ben Christophen	RB LB	6-1 6-3	230 230	Sr. R-So.	Oceanside, CAVEI Camino HS/Cal Sait Lake City, UT / Olympus HS Smithfield, UT / Sky View HS Chandler, AZ / Chandler HS South Jordan, UT / Bingham HS Highland, UT / Snow College Alpine, UT / Lone Peak HS Las Vegas / Las Vegas HS Spanish Fork, UT / Spanish Fork HS Tucson, AZ / Marana HS Los Angles CA / Marana HS	PRONUNCIAT	
Mandell, D'Angelo Holker, Dallin	RB CB TE RB S	17	Christensen, Caleb Conover, Jacob	DB QB	5-10 6-1	195 205	So. R-Fr.	Chandler, AZ / Chandler HS	Chaz Ah You	Awe-You
Ropati, Hinckley Udo, George	RB S	20 17	Cosper, Brayden Criddle, Matthew	WR S LB	6-3 6-1	205 195	R-Jr. R-Sr.	South Jordan, UT / Bingham HS Highland, UT / Snow College	Mory Bamba	More-ee BOM-bah
Pyper, Morgan Maiava-Peters, Sol-Jay	LB QB	44 19	Daley, Michael Davis, Miles	RB	6-3 6-2	230 210	Fr. R-Fr.	Alpine, UT / Lone Peak HS Las Vegas / Las Vegas HS	Nick Billoups	Bill-ups
Jeudy-Lally, Gabe Fennegan, Cade	ČB QB	75 23	Dawe, Sam Ebunoha, Chika	OL S	6-3 6-0	303 180	Fr. Fr.	Spanish Fork, UT /Spanish Fork HS Tucson, AZ / Marana HS	Michael Daley	Day-lee
Moore, Malik	S WR	0 97	Epps, Kody Erickson, Ethan	WR TE	5-11 6-5	185 230	R-Fr. R-Fr.		Chika Ebunoha	Chee-kah Eb-oo-no-hah
Nacua, Puka Kaufusi, Jackson	LB	22 68	Fakahua, Mason Falaniko, Peter	RB	6-2 6-3	230 307	So. Fr.	Cedar City, UT / Cedar City HS	Mason Fakahua	FAH-ka-HOO-ah
Wake, Masen Billoups, Nick	TE QB	88	Fall, Terence	WR	6-3	185	R-Fr.	Late, ni / KatilukU HS Cedar City, UT / Cedar City HS St. George, UT / Pine View HS Paris, France / Aquinas HS Spanish Fork, UT / Timpview HS West Valley City, UT / Hunter HS Datlas, TX / Woodrow Wilson HS Hortenson, UT / Hardimos, HS	Peter Falaniko	Fah-la-nee-koh
Krupp, Carter Glasker, Isaiah	S S QB	56 55	Fano, Logan Fauatea, Lorenzo	DL DL	6-4 6-4	240 310	Fr. R-Sr.	West Valley City, UT / Hunter HS	Logan Fano Lorenzo Fauatea	FAH-no Lo-Ren-zo Fow-uh-tay-uh
Conover, Jacob Criddle, Matthew	QB S	11 71	Fennegan, Cade Freeland, Blake	QB OL	6-2 6-8	190 305	R-Fr. Jr.	Herriman, UT / Herriman HS	Cade Fennegan	Fenn-uh-gan
Hayes, Kaleb Bomney, Gunner	S CB WR	27 33 16	Gagnier, Tavita Gillis, Nathan	LB CB	6-2 6-1	225 174	R-Jr. Fr.	Herriman, UT / Herriman HS Tooele, UT/Stansbury HS San Diego, CA / Steele Canyon HS South Jordan, UT/Bingham HS	Tavita Gagnier	Ka-vee-kah Gone-yay
Romney, Gunner Bamba, Mory Davis, Miles	CB RB	29	Glasker, Isaiah Green, Korbyn	S CB	6-5 6-0	205 175	Fr. Fr.	IIIIsa (JK / (JWasso HS	Nathan Gillis	Gill-is
Boren, Jacob Cosper, Brayden	CB WR	97 36	Greer, Hunter Gunther, Talmage	DL WR	6-5 6-0	275 195	R-Fr. R-So.	Orem, UT / Timpanogos HS Highland, UT / Lone Peak HS	Ammon Hanneman	n Amm-un Hann-uh-man
McChesney, Jackson	RB	3	Hall Jaren	QB WR	6-1 5-11	205 180	R-Jr. Fr.	Spanish Fork, UT / Maple Mountain HS Spanish Fork, UT / Maple Mountain HS	Houston Heimuli	Hay-MOO-lee
Jones, Dean Fakahua, Mason	S RB	77	Hall, Kyson Hanna, Donovan Hannemann, Ammon	OL S	6-4 6-1	307 205	R-Fr. R-So.	Queen Creek, AZ / American Leadership Academy		Judy-Lalley (like alley with an L)
Hannemann, Ammon Ebunoha, Chika	S S	1	Harper, Micah	CB	5-10	185	R-Fr.	Highland, UT / Lone Yeak HS Chandler, ZZ / Basha HS Little Rock, AR / Pulaski Academy San Bernardino, CA/San Gorgonio HS/Oregon Stat Bountiful, UT/Bountiful HS/Stanford St. Augustine, FL / Nease HS Gilbert, AZ / New Mexico Euless, TX / Trinity HS Salt Lake City, UT / Olympus HS Lehi, UT / Lehi HS Pomona C / Mt San Antonio Collene	Brayden Keim	Kime (Like Dime with a K)
Nyberg, Hobbs Rehkow, Ryan	WR P/K	95 18	Haws, Caden Hayes, Kaleb	DL CB	6-2 5-11	320 190	R-So. R-Sr.	San Bernardino, CA/San Gorgonio HS/Oregon Stat	Lopini Katoa	Loh-Pee-nee Kah-TOH-uh
Alfrey, Talan Robinson, Beau	S RB	35 86 47	Heimuli, Houston Henry, Dom	FB WR	5-11 5-11	265 170	Sr. Fr.	St. Augustine, FL / Nease HS	Jackson Kaufusi Logan Lutui	Kah-FOO-see Loo-TOO-ee
Slade, Ethan Gagnier, Tavita	S	1	Hester, Kyle Hill, Keanu	TE WR	6-4 6-4	240 215	R-Fr. R-So.	Gilbert, AZ / New Mexico Euless, TX / Trinity HS	Atunaisa Mahe	AH-too-Nye-suh
Roberts, Chase Livingston, Hayden	WR S	87 5	Hogan, Britton Holker, Dallin	LS TE	6-3 6-5	200 240	R-Jr. Jr.	Salt Lake City, UT / Olympus HS Lehi, UT / Lehi HS	Aturiaisa Marie	Ma-hay
Wall, Tanner	WR CB	5 29 53	Jackson, Chris Jackson, Fisher	WR	5-10 6-5	184 245	Sr. So.	Pomona, CA / Mt. San Antonio College South Jordan, UT / Herriman HS	Sol-Jay Maiava-Pet	
Green, Korbyn Jackson, Chris	WR	11 36	Jeudy-Lally, Gabe Johnson, Evan	CB CB	6-2 6-1	185 175	R-So. Fr.	Austin, TX / Vanderbilt	1	Soul-Jay My-ah-vuh Peters
Rice, Quenton Hall, Kyson	CB WR	21	Jones, Dean	S	6-2	195	R-Fr.	Monterey, CA / Stevenson HS Queen Creek, AZ / American Leadership Academy	Sonny Makasini	Mah-kah-see-nee
Tooley, Max Romney, Tate	LB LB	13	Katoa, Lopini Kaufusi, Jackson	RB LB	6-1 6-2	210 226	R-Sr. R-Jr.	American Fork, UT / American Fork HS Cottonwood Heights, UT / Brighton HS	D'Angelo Mandell	Dee-Angelo
Nawahine, Enoch Gillis, Nathan	RB CB LB	64 82 15	Keim, Brayden Kingston, Parker	OL WR	6-8 6-0	305 175	R-So. Fr.	Sandy, UT / Alta HS Layton, UT / Roy HS		Man-DELL
Wilson, Josh Allen, Zion	LB CB	76	Krupp, Carter LaChance, Harris	S OL	6-1 6-8	210 310	Fr. R-Jr.	Roseville, CA / Woodcreek HS Herriman, UT / Herriman HS	Aisea Moa	EYE-say-uh Mo-uh
Heimuli, Houston Johnson, Evan	CB FB CB	57 60	Larsen, Josh Little, Tyler	DL OL	6-4 6-7	305 295	R-Fr. R-Fr.	North Salt Lake, UT / Woods Cross HS Gridley, CA / Gridley HS / Butte College Rigby, ID / Rigby HS Pima, AZ / Eastern Arizona College West Valley City, UT / Weber State/Hunter HS	Malik Moore	Mah-leek
Gunther, Talmage Smith, Justen	WR	28 80	Livingston, Hayden Lunt, Lane	S TE	6-1 6-4	205 235	R-Jr. Sr.	Rigby, ID / Rigby HŚ Pima, AZ / Fastern Arizona College	Puka Nacua	Poo-kuh Nah-koo-uh
Rex, Preston	K S	59 62	Lutui, Logan Mahe, Atunaisa	DL	6-1 6-1	255 310	So. R-Jr.	West Valley City, UT / Weber State/Hunter HS West Jordan, UT / West Jordan HS	Enoch Nawahine Hobbs Nyberg	Ee-nock Nah-wah-hee-nay Ny (like eye)-berg
Oldroyd, Jacob Pili, Keenan	K/P LB	10 66	Maiava-Peters, Sol-Jay	QB OL	6-1	200 325	R-Fr.	Hau'ula HL/St. John's College HS	Samisoni Peaua	Sam-ee-sony Pay-oo-uh
Wilson, Micah Daley, Michael	LB LB		Makasini, Sonny Mandell, D'Angelo	CB	6-3 6-1	192	Fr. Sr.	Provo, UT /Timpview HS San Diego, CA / Del Norte HS Nephi, UT / Juab HS	Keenan Pili	Kee-nan Pee-lee
Peaua, Samisoni Tanuvasa, Pepe	TE DL	5 93 21 96 58 89 12 12	Mangelson, Blake McChesney, Jackson	DL RB	6-5 6-0	260 225	So. R-So.	Highland, UT / Lone Peak HS	Alema Pilimai	Uh-leh-muh Pee-lee-my
Pili, Logan Hester, Kyle	LB TF	96 58	Mitchell, Bruce Moa, Aisea	DL DL WR	6-4 6-3	300 245	Fr. Fr.	Kamas, UT/South Summit HS North Ogden, UT/Weber HS Lehi, UT / Lehi HS	Morgan Pyper	Piper
Schoonover, Bodie Wilgar, Payton	LB LB	89 12	Moore, Kade Moore, Malik	S	5-11 6-1	185 195	R-Fr. Sr.	San Diego, CA / Point Loma HS	Ryan Rehkow	Ree-co
Perez, Isaiah Tofa, Alden	DI	32	Nacua, Puka Nawahine, Enoch	WR RB	6-2 6-1	205 210	Jr. So.	Provo, UT / Orem HS / Washington Kahuku, HI / Utah State	Hinckley Ropati	ROH-pah-tee
Tukuafu, Joe Jackson, Fisher	DL OL DL LS	94 23	Nelson, John Nyberg, Hobbs	RB DL WR	6-4 5-11	275 195	So. So.	Spanish Fork, UT / Salem Hills HS Dixie, UT / Dixie HS	Bodie Schoonover	
Riggs, Dalton	LS	23 39 85	Nyberg, Hobbs Oldroyd, Jacob Olsen, Anthony	K/P TE	5-11 6-1 6-4	195 230	R-Jr. Fr.	Southlake, TX / Carroll HS	· · ·	Soo-uh-mah-tah-ee-uh
Fauatea, Lorenzo Fano, Logan	DL DL OL	61 70	Ostler, Trevin Pay, Connor	OL OL	6-5	300 312	Fr. So.	Salt Lake City, UT / Olympus HS Bountiful, UT / Bountiful HS Highland, UT / Lone Peak HS	Lisala Tai Pepe Tanuvasa	Lih-sahl-uh Tye Peh-pay Tahnoo-Vahsah
Barrington, Clark Larsen, Josh	DL	44	Peaua, Samisoni	TE	6-5 6-3	225	Fr.	Reno, NV / Alta HS	Alden Tofa	All-den TOH-fah
Moa, Aisea Lutui, Logan	DL DL	50 99	Perez, Isaiah Peterman, Cash	DL K	6-3 6-0	280 200	Fr. R-Fr.	Othello, WA / Othello HS Chandler, AZ / Chandler HS	Talin Togiai	TOHNG-ee-eve
Tai, Lisala Little, Tyler	ÖĹ OL	41 46	Pili, Keenan Pili, Logan	LB	6-3 6-1	237 223	R-Jr. Fr.	Provo, UT / Timpview HS Provo, UT / Timpview HS	Earl Tuioti-Mariner	Too-ee-oh-tee Mare-in-er
Ostler, Trevin Mahe, Atunaisa	OL	99 10	Pilimai, Alema	DL LB	6-4 6-2 6-6	265 220 232	R-Jr. R-Jr.	Tustin, CA / Tustin HS Idaho Falls, ID / Hillcrest HS	Joe Tukuafu	Tookoo-Ahfoo
Keim, Brayden Togiai, Talin	DL OL OL	24 83	Pyper, Morgan Rehkow, Ryan Rex, Isaac	P/K TE	6-6 6-6	232 250	So. R-So.	Spokane, WA / Central Valley HS San Clemente, CA / San Clemente HS	George Udo	Oo-Doh
Makasini, Sonny Falaniko, Peter	OL OL OL	38 30	Rex, Preston Rice, Quenton	S CB	6-0 6-1	197 195	Fr. R-Fr.	San Clemente, CA / San Clemente HS	Sione Veikoso	Vay-ko-so
Pay, Connor	OL	84 54	Riggs, Austin Riggs, Dalton	LS	6-5 6-4	225 230	So. Fr.	Las Vegas, NV / Faith Lutheran HS Eagle, ID / Eagle HS Eagle, ID / Eagle HS	Payton Wilgar	Will-Gar (like Car)
Freeland, Blake Veikoso, Sione	OL OL OL	27	Roberts, Chase	WR	6-4	200	R-Fr.	Highland, UT / American Fork HS	CAPTAINS	
Soifua, Vae Barrington, Campbell	OL	26 0	Robinson, Beau Robinson, Jakob	RB CB	6-1 5-11	219 165	R-Fr. So.	Hyrum, UT / Mountain Crest Orem, UT / Orem HS / Utah State		ht captains for the 2022 season
Dawe, Sam LaChance, Harris	OL	18 32	Romney, Gunner Romney, Tate Ropati, Hinckley	WR LB	6-2 6-3	195 220	Sr. Fr.	Chandler, AZ / Chandler HS Chandler, AZ / Chandler HS		" on the jersey. Quarterback Jaren
Hanna, Donovan Suamataia, Kingsley	ÕĒ OL	48	Ropati, Hinckley Schoonover, Bodie	RB LB	5-10 6-4	215 240	Jr. Fr.	Downey, CA / Cerritos College American Fork, UT / American Fork HS		Clark Barrington and Blake Freeland
Ward, Ben Lunt, Lane	OL OL OL TE	90 26	Singh, Joshua Slade, Ethan	DL S	6-0 6-0	275 190	R-Fr. R-Fr.	Orem, UT / Orem HS Orem, UT / Orem HS Sandy, UT / Brighton HS		Nacua, linebackers Keenan Pili and
Kingston, Parker	WR TE	90 26 37 73 78	Smith, Justen Soifua, Vae	K OL	6-2 6-4	195 290	R-Fr. Fr.	Sandy, UT / Brighton HS Orem, UT / Orem HS		erback Kaleb Hayes and defensive
Rex, Isaac Riggs, Austin	LS TE	78 98	Suamataia, Kingsley Summers, Gabe	OL DL	6-6 6-2	325 295	R-Fr. R-Jr.	Orem, UT/Orem HS Saratoga Springs, UT/Westlake HS	lineman Lorenzo Fa	
Olsen, Anthony Henry, Dom	TE WR LS	59	Tai, Lisala	0L	6-7	336	Jr.	Inglewood, CA / Snow College		
Hogan, Britton Fall, Terence	LS WR WR	45 51	Tanuvasa, Pepe Tofa, Alden	DL DL	6-1 6-4	245 277	R-Sr. R-Sr.	Tigard, OR / Navy West Jordan, UT / West Jordan HS	In addition to the eig	ht captains, there will be eight co-cap
Moore, Kade Singh, Joshua	DI	65 31	Togiai, Talin Tooley, Max	OL LB	6-5 6-2	320 215	Fr. R-Jr.	Rigby, ID / Rigby HS Bountiful, UT / Bountiful HS	-	an "A" on the jersey. Wideout Gunne
Tuioti-Mariner, Earl Batty, Tyler	DL	91 52	Tuioti-Mariner, Earl Tukuafu, Joe	DL OL	6-4 6-4	288 300	R-Sr. R-Sr.	Topeka, KS / Washburn HS Glendale, UT / East HS		allin Holker, running backs Lopini Kat
Mangelson, Blake Nelson, John	DL DL DL DL	7 72	Udo, George Veikoso, Sione	S OL	6-1 6-7	200 305	Jr. R-Fr.	Walnut Creek CA / Berean Christian HS		fensive lineman Connor Pay, defensiv
Haws, Caden Mitchell, Bruce	DL DL DL	13 28	Wake, Masen Wall, Tanner	TE	6-1 6-1	260 190	Jr. R-Fr.			defensive backs Malik Moore and
Wheat, Carter	TE	79 96	Ward, Ben Wheat, Carter	OL TE	6-5 6-4	285 236	R-So. R-So.	Washington D.C./ Dallastown HS Mesa, AZ / Red Mountain HS		nebacker Ben Bywater and punter Ry
Greer, Hunter	DL TE	49	Wilgar, Payton	LB	6-3 6-0	230 235 215	R-Jr. So.	St. George, UT / Dixie HS Draper, UT / Corner Canyon HS	Rehkow.	
Erickson, Ethan Summers, Gabe	DL	34	Wilson, Josh	LB						

CO	CO	991
UU	LU	UGS
	-	-

DEFIL		AN I - U										
		OFFE	NSE						DEFENSE			
QB	3 17	Jaren Hall Jacob Conover	6-1 6-1	205 205	R-Jr. R-Fr.	SE -I		91 93 94	Earl Tuioti-Mariner Blake Mangelson John Nelson	6-4 6-5 6-4	288 260 275	R-Sr. So. So.
RB	2 4 19	Chris Brooks Lopini Katoa Miles Davis	6-1 6-1 6-2	230 210 210	Sr. R-Sr. R-Fr.	DE		51 92	Alden Tofa Tyler Batty	6-4 6-5	277 275	R-Sr. So.
WR	18 0	Gunner Romney Kody Epps	6-2 5-11	195 185	Sr. R-Fr.			53 59 51	Fisher Jackson Logan Lutui Alden Tofa	6-5 6-1 6-4	245 255 277	So. So. R-Sr.
WR	12 27	Puka Nacua Chase Roberts	6-2 6-4	210 200	Jr. Fr.	T -	-or-	98 55 96	Gabe Summers Lorenzo Fauatea Bruce Mitchell	6-2 6-4 6-4	295 310 300	R-Jr. R-Sr. Fr.
WR	1 20	Keanu Hill Brayden Cosper	6-4 6-3	215 205	R-So. R-Jr.	 N	-or-		Hunter Greer Caden Haws	6-5 6-2	275 320	R-Fr. R-So.
TE -or- -or-	83 5 13	Isaac Rex Dallin Holker Masen Wake	6-6 6-5 6-1	250 240 260	R-So. Jr. Jr.		-or-	57	Josh Larsen Atunaisa Mahe Joshua Singh	6-4 6-1 6-0	305 310 275	R-Fr. R-Jr. R-Fr.
LT	71 64	Blake Freeland Brayden Keim	6-8 6-8	305 305	Jr. R-So.	0E 	-or-	92 51 53 58	Tyler Batty Alden Tofa Fisher Jackson Aisea Moa	6-5 6-4 6-5 6-3	275 277 245 245	So. R-Sr. So. Fr.
LG	56 74	Clark Barrington Campbell Barrington	6-5 6-6	305 295	R-Jr. So.	WILL		2 13	Ben Bywater Jackson Kaufusi	6-3 6-2	243 230 226	гı. R-So. R-Jr.
С	70 52	Connor Pay Joe Tukuafu	6-5 6-4	312 300	So. R-Sr.	FLASH		34 31	Josh Wilson Max Tooley	6-0 6-2	215 215	R-Jr. R-Jr.
RG	76 52	Harris LaChance Joe Tukuafu	6-8 6-4	310 300	R-Jr. R-Sr.	LAON		27 10	Tavita Gagnier Morgan Pyper	6-2 6-2	225 220	R-Jr. R-Jr.
RT -or-	78 74	Kingsley Suamataia Campbell Barrington	6-6 6-6	325 295	R-Fr. So.	MIKE		41 45 48	Keenan Pili Pepe Tanuvasa Bodie Schoonover	6-3 6-1 6-4	237 245 240	R-Jr. R-Sr. Fr.
						ROVER		49 13 32	Payton Wilgar Jackson Kaufusi Tate Romney	6-3 6-2 6-3	235 226 220	R-Jr. R-So. Fr.
						CINCO		7 17	George Udo Matt Criddle	6-1 6-1	200 195	Jr. R-Sr.
KOK	39	SPECIALIS Jake Oldroyd	STS 6-1	195	R-Jr.	NICKEL		0 20	Jakob Robinson Jacob Boren	5-11 5-9	165 180	So. Jr.
-0r-	37 99	Justen Smith Cash Peterman	6-2 6-0	195 200	R-Fr. R-Fr.	SS		22 1 26	Ammon Hannemann Micah Harper Ethan Slade	6-1 5-10 6-0	200 185 190	R-So. R-Fr. R-Fr.
PK -or-	39 37 99	Jake Oldroyd Justen Smith Cash Peterman	6-1 6-2 6-0	195 195 200	R-Jr. R-Fr. R-Fr.	FS		12 28	Malik Moore Hayden Livingston	6-1 6-1	195 205	Sr. R-Jr.
Η	24 36 28	Ryan Rehkow Talmage Gunther Hayden Livingston	6-6 6-0 6-1	232 195 205	So. R-So R-Jr.	СВ		5 0 20	D'Angelo Mandell Jakob Robinson Jacob Boren	6-1 5-11 5-9	192 165 180	Sr. So. Jr.
LS	84 87	Austin Riggs Britton Hogan	6-5 6-3	225 200	So. R-Jr.	CB		18 11 23	Kaleb Hayes Gabe Jeudy-Lally Chika Ebunoha	5-11 6-2 6-0	190 185 180	R-Sr R-So. Fr.
Ρ	24 99	Ryan Rehkow Cash Peterman	6-6 6-0	232 200	So. R-Fr.	-C	or-	29	Korbyn Green	6-0	175	Fr.
KRET	23 36	Hobbs Nyberg Talmage Gunther	5-11 6-0	190 195	So. R-So							
PRET	23 36	Hobbs Nyberg Talmage Gunther	5-11 6-0	190 195	So. R-So							

SCORING DRIVES & SUPERLATIVES - 7

GO	COUGS
	~~~~~
	-

202	2 BYU SCORING DRIVES		2022 BYU SUPERI	LATIVES
<b>QTR</b> 1 1 1 2 2 3 3 4	OPP.         SCORING PLAY           USF         Puka Nacua 75-yard rush (Jake Oldroyd kick)           USF         Puka Nacua 5-yard rush (Jake Oldroyd kick)           USF         Max Tooley 33-yard interception return (Jake Oldroyd kick)           USF         Max Tooley 33-yard interception return (Jake Oldroyd kick)           USF         Keanu Hill 21-yard pass from Jaren Hall (Jake Oldroyd kick)           USF         Dallin Holker 13-yard pass from Jaren Hall (Jake Oldroyd kick)           USF         Jake Oldroyd 39-yard field goal           USF         Team SAFETY           USF         Chris Brooks 52-yard rush (Jake Oldroyd kick)           USF         Jake Oldroyd 37-yard field goal	PLAYS-YDS-TDP 1.75-0:11 10-65-4:01  6-82-2:43 8-65-3:30 6-19-2:38  4-76-2:00 11-55-6:54	Overall record Current streak Home record Current home streak Road record Current road streak Neutral record Current neutral streak	0- Won 0- Won 1- Won 0- Lost

CUCC DTU SUFERLAT	IVED
Overall record	0-0
Current streak	Won 1
Home record	0-0
Current home streak	Won 2
Road record	1-0
Current road streak	Won 4
Neutral record	0-0
Current neutral streak	
	Lost 1
Day games	0-0
Current day streak	Lost 1
Night games	1-0
Current night streak	Won 11
, and the second s	-
Thursday games	0-0
Current Thursday streak	Lost 3
Friday games	0-0
Current Friday streak	Won 5
BYU wins toss	0-0
BYU loses toss	1-0
BYU scores first	1-0
	0-0
Opp. scores first	
BYU leads after 1Q	1-0
BYU trails after 1Q	0-0
Tied after 1Q	0-0
BYU leads at half	1-0
BYU trails at half	0-0
Tied at the half	0-0
BYU leads after 3Q	1-0
BYU trails after 3Q	
	0-0
Tied after 3Q	0-0
OT Games	0-0
BYU has more yards	1-0
Opp. has more yards	0-0
Yards even	0-0
BYU has more turnovers	0-0
Opp. has more turnovers	0-0
Turnovers are equal	1-0
Record in August	0-0
Streak	-
Record in September	1-0
Streak	Won 7
Record in October	0-0
Streak	Won 2
Record in November	0-0
Streak	Won 5
Vs. top-25 teams	0-0
Streak	Won 3
Vs. non-ranked teams	1-0
Streak	Won 1
On ESPN	0-0
On ESPN2	0-0
On ESPNU	1-0
On ESPN3	0-0
On ESPNWS	
	0-0
On ESPN+	0-0
On ABC	0-0
On NBC	0-0
On FOX	
	0-0
On Fox Sports	0-0
On CBS Sports	0-0
On SEC Network	0-0
On BYUty	0-0
Royal/White	0-0
Royal/Royal	0-0
Navy/White	0-0
Navy/Navy	0-0
White/White (Royal)	0-0
White/White (Navy)	1-0
White/Royal	0-0
White/Navy	0-0
TTTTC/TVLVy	0.0

#### MOST PLAYS IN A SCORING DRIVE: 11 (USF) MOST YARDS IN SCORING DRIVE: 82 (USF) MOST TIME ELAPSED IN A SCORING DRIVE: 6:54 (USF) FEWEST PLAYS IN A SCORING DRIVE: 1 (USF) FEWEST YARDS IN SCORING DRIVE: 19 (USF) LEAST TIME ELAPSED IN SCORING DRIVE: 0:11 (USF)

Scorin	g by quarter	1st	2nd	3rd	4th	OT	Total
BYU		28	10	9	3	-	50
Oppone	ents	0	7	14	0	-	21

# STATISTICAL RANKINGS/BY THE NUMBERS - 8

Statistic	National Cont		Value
Statistic	Rank	Rank	value
3rd Down Conversion Pct (128 ranked)	29	2	0.538
3rd Down Conversion Pct Defense (128 ranked)	28	1	0.250
4th Down Conversion Pct (73 ranked)	1	1	1.000
4th Down Conversion Pct Defense (101 ranked)	72	6	0.500
Blocked Kicks (3 ranked)			0.000
Blocked Kicks Allowed (128 ranked)	1	1	0
Blocked Punts (3 ranked)			
Blocked Punts Allowed (128 ranked)	1	1	0
Completion Percentage (128 ranked)	16	1	0.781
Defensive TDs (4 ranked)	4	1	1
Fewest Penalties (128 ranked)	19	1	4
Fewest Penalties Per Game (127 ranked)	18	1	4.00
Fewest Penalty Yards (128 ranked)	21	1	35
Fewest Penalty Yards Per Game (126 ranked)	21	1	35.00
First Downs Defense (128 ranked)	19	1	12
First Downs Offense (128 ranked)	35	2	27
Fumbles Lost (128 ranked)	1	1	0
Fumbles Recovered (19 ranked)			
Kickoff Return Defense (128 ranked)	119	7	29.88
Kickoff Returns (111 ranked)	59	4	19.00
Net Punting (123 ranked)	90	6	36.00
Passes Had Intercepted (127 ranked)	59	2	1
Passes Intercepted (33 ranked)	33	2	1
Passing Offense (128 ranked)	54	1	261.0
Passing Yards Allowed (128 ranked)	42	3	172.0
Passing Yards per Completion (128 ranked)	88	6	10.44
Punt Return Defense (128 ranked)	12	1	0.00
Punt Returns (128 ranked)	42	2	7.00
Red Zone Defense (78 ranked)	36	2	0.667
Red Zone Offense (124 ranked)	78	4	0.800
Rushing Defense (128 ranked)	57	1	121.0
Rushing Offense (128 ranked)	6	1	312.0
Sacks Allowed (126 ranked)	32	1	1.00
Scoring Defense (128 ranked)	63	2	21.0
Scoring Offense (127 ranked)	20	1	50.0
Tackles for Loss Allowed (126 ranked)	92	5	7.00
Team Passing Efficiency (128 ranked)	45	2	161.01
Team Passing Efficiency Defense (128 ranked)	38	2	98.16
Team Sacks (103 ranked)	71	2	1.00
Team Tackles for Loss (126 ranked)	113	4	2.0
Time of Possession (128 ranked) Total Defense (128 ranked)	23	1	34:43 293.0
Total Offense (128 ranked)	11	1	573.0
Turnover Margin (127 ranked)	50	2	0.00
Turnovers Gained (65 ranked)	65	3	1
Turnovers Lost (128 ranked)	27	2	1
Winning Percentage (87 ranked)	1	1	1.000

Statistic	Player	National	Conference	Value
Statistic	Flayer	Rank	Rank	value
All Purpose (198 ranked)	Christopher Brooks Puka Nacua	35 136	3	137.00 98.00
Blocked Kicks (1 ranked)				
Combined Kick Returns (199 ranked)	Talmage Gunther	98	6	26
Completion Percentage (120 ranked)	Jaren Hall	17	1	0.781
Completions Per Game (96 ranked)	Jaren Hall	18	1	25.00
Field Goal Percentage (84 ranked)	Jacob Oldroyd	1	1	1.000
Field Goal Percentage (84 ranked)	Jacob Oldroyd	1	1	1.000
Field Goals Per Game (84 ranked)	Jacob Oldroyd	10	1	2.00
Forced Fumbles (0 ranked)				
Fumbles Recovered (3 ranked)				
Interceptions Per Game (113 ranked)	Max Tooley	5	1	1.0
Kickoff Return TDs (1 ranked)				
Kickoff Returns (60 ranked)				
Passes Defended (0 ranked)				
Passing Efficiency (120 ranked)	Jaren Hall	49	1	161.0
Passing TDs (9 ranked)		-10		
Passing Yards (130 ranked)	Jaren Hall	51	2	26
			1	261.0
Passing Yards Per Game (130 ranked)	Jaren Hall	44		
Passing Yards per Completion (120 ranked)	Jaren Hall	82	3	10.4
Points Responsible For (89 ranked)	Jaren Hall	89	3	12
	Puka Nacua Jacob Oldroyd	89 89	3	12
Relate Researching Fee Res Corres (404 contrad)		69	2	
Points Responsible For Per Game (191 ranked)		69	2	12.0
	Puka Nacua Jacob Oldroyd	69	2	12.0
Punt Return TDs (1 ranked)				
Punt Returns (52 ranked)				
Punting (75 ranked)				
Receiving TDs (6 ranked)				
Receiving Yards (197 ranked)				
Receiving Yards Per Game (200 ranked)				
Receptions Per Game (148 ranked)	Kody Epps	148	3	4.0
Rush Yards Per Carry (175 ranked)	Christopher Brooks	6 60	1	10.3
Rushing TDs (3 ranked)	Lopini Katoa	60		5.50
Rushing Yards (200 ranked)	Christopher Brooks		2	13
	Puka Nacua Lopini Katoa	95 158	10	5
Rushing Yards Per Game (197 ranked)	Christopher Brooks	7	2	135.0
rushing failus rei Game (137 failkeu)	Puka Nacua	79	4	76.0
	Lopini Katoa	143	9	55.0
Sacks (26 ranked)	Jacob Boren	26	1	1.0
Scoring (172 ranked)	Puka Nacua	21	1	12.0
	Jacob Oldroyd	21	1	12.0
	Christopher Brooks Keanu Hill		5	6.0
	Dallin Holker	172	5	6. 6.
	Max Tooley	172	5	6.0
Solo Tackles (0 ranked)				
Tackles For Loss (0 ranked)				
Total Interceptions (9 ranked)	Max Tooley	9	1	
	Jaren Hall	9		276.0
Total Offense (198 ranked)	Jaren Hall Christopher Brooks	45	1	135.
Total Points Scored (147 ranked)	Puka Nacua	36	1	12
	Jacob Oldroyd	36	1	1:
Total Tackles (0 ranked)				
Total Touchdowns (110 ranked)	Puka Nacua	20	1	
	Christopher Brooks		3	
	Keanu Hill	110	3	
	Dallin Holker			
Vania par Dece Allemat (455	Max Tooley	110	3	
Yards per Pass Attempt (120 ranked) Yards per Reception (200 ranked)			3	8.16 13.67

### **BYU BY THE NUMBERS**

- **25.0** BYU's defense allowed a 3rd down conversion rate of just 25 percent (3-12) against USF, good for No. 28 among FBS teams.
  - **12** The Cougar defense allowed just 12 first downs to USF on Saturday, ranking No. 11 nationally after one weekend of play.
  - **15** BYU intercepted USF once, returning it for a score. As a team, BYU made 15 interceptions last season to rank 12th nationally. After Malik Moore's and Jakob Robinson's three picks apiece, Payton Wllgar added two interceptions before shoulder surgery cut his season short prior to the Georgia Southern game. Overall, nine Cougars intercepted an opponent pass last year.
  - **19** BYU ranked No. 19 in turnover margin (+8 last season).
  - **35** The Cougars had four penalties for 35 yards against USF. BYU averaged 41.5 penalty yards per game last season, which ranked No. 15 nationally for fewest penalty yards per game.

575 0	BYU's yardage against USF gave BYU a No. 11 in ranking after one full
010.0	weekend of college football. It was the second-most yards in an opener
	under Kalani Sitake (580 at Navy, 2020)

- **135** Chris Brooks 135 rushing yards against South Florida put him at No. 7 nationally per game and No. 14 overall in total rushing yards with a few teams having played two games.
- **161.0** Jaren Hall's pass efficiency of 161.0 against the Bulls gave him his seventh start at quarterback with an efficiency rating of more than 150. Last season his 156.1 rating was No.23 nationally.
  - **78.1** Hall's completion percentage of 78.1 percent is No. 17 in the FBS. It was his second-best mark of his career (20-25 vs. Idaho State, 80.0) but tops among FBS opponents.
- **500+** BYU started the year with 575 yards of total offense in game one. In 2021, BYU put up 734 yards on Virginia, 560 against Idaho State and 507 against Georgia Southern. The last time the Cougars had 3 straight games of 500+ yards on offense was the first three games of the 2020 season.



01	FFENSIVE PLAYER NOTE	5			Career	Career	2022	2022	Notables
Ql	JARTERBACK				GP	GS	GP	GS	Notables
3	HALL, Jaren	6-1	205	R-Jr.	20	13	1	1	Threw for 2,583 yards and 20 TDs in 10 starts in 2021
17	CONOVER, Jacob	6-1	205	R-Fr.	2	0	0	0	Four-star recruit, throwing for more than 10,000 yards at Chandler HS
11	FENNEGAN, Cade	6-2	190	R-Fr.	3*	0	0	0	Transfer from Boise State, scout team QB in 2021, played against BYU in 2020
Rl	JNNING BACK								
2	BROOKS, Christopher	6-1	230	Sr.	41*	17*	1	1	Transfer from Cal, leading rusher 2 of 3 seasons, 1,734 yards, 14 TDs
4	KATOA, Lopini	6-1	210	R-Sr.	48	10	1	0	2,481 career all-purpose yards, 25 career touchdowns
19	DAVIS, Miles	6-2	210	R-Fr.	7	0	1	0	16 carries for 89 yards and 2 TDs, receiver and track star in HS (200, 400m)
21	McCHESNEY, Jackson	6-0	225	R-So.	9	1	1	0	Set BYU freshman rushing record with 228 yards vs. UMass in 2019
7	ROPATI, Hinckley	5-10	215	Jr.	6	0	1	0	Transfer from Cerritos College, 647 yards, 10 TDs, 5.9 YPC in 2019
W	IDE RECEIVERS								
18	ROMNEY, Gunner	6-2	195	Sr.	42	25	0	0	117 receptions, 1900 yards, 9 TDs in career, 16.2 yards per reception
12	NACUA, Puka	6-2	205	Jr.	13	8	1	1	18.7 YPC, leading receiver in 2021 with 805 yards and 6 TDs
1	Keanu Hill	6-4	215	R-So.	25	2	1	1	Emerged in 2021 with 18 receptions, 343 yards and 2 TDs
27	Chase Roberts	6-4	200	R-Fr.	1	0	1	0	3,709 receiving yards and 40 TDs at American Fork HS, 2019 UA All-American
20	Brayden Cosper	6-3	205	R-Jr.	14	1	1	0	Top-rated WR recruit in Utah 2018, missed nearly 2 seasons with injury
0	Kody Epps	5-11	185	R-Fr.	7	0	1	0	USA Today First-Team All-American in 2019 out of Mater Dei HS
TI	GHT END/FULLBACK								
83	REX, Isaac	6-6	250	R-So.	28	19	1	0	15 career receiving TDs (12 in 2020 tied for national lead), Freshman AA
5	HOLKER, Dallin	6-5	240	Jr.	27	7	1	1	Played as true freshman before mission, 33 catches, 435 yards, 2 TDs
13	WAKE, Masen	6-1	260	Jr.	36	13	1	1	14 receptions for 148 yards and 1 TD with 1 rushing TD in 2021
OF	FENSIVE LINE								
71	FREELAND, Blake	6-8	305	Jr.	32	29	1	1	Preseason All-American, former HS basketball star, QB and TE at Herriman
56	BARRINGTON, Clark	6-6	305	R-Jr.	34	28	1	1	Preseason All-American, 2nd/3rd Team AA in 2021
70	PAY, Connor	6-5	312	So.	22	11	1	1	Starts at guard and center, father Garry played OL at BYU 89-92 and in NFL
76	LaCHANCE, Harris	6-8	310	R-Jr.	33	5	1	1	Plays guard and tackle, starting 4 games at RT in 2021
78	SUAMATAIA, Kingsley	6-6	325	R-Fr.	2*	1	1	1	5-star recruit transfer from Oregon, consensus Top-40 overall recruit in 2021
52	TUKUAFU, Joe	6-4	300	R-Sr.	26	14	1	0	Originally committed as TE, has stareted games at TE, guard and center
74	BARRINGTON, Campbell	6-6	295	So.	9	6	1	0	Younger brother of Clark, Freshman AA by Maxwell Football Club
64	KEIM, Brayden	6-8	305	R-So.	7	2	1	0	Started games at Georgia Sothern and USC, basketball star and TE commit
65	LITTLE, Tyler	6-7	295	So.	1	0	0	0	Played in one game, did not play HS football but switched to FB at Butte
66	MAKASINI, Sonny	6-3	325	Fr.	0	0	0	0	Returned from missionary service in Tonga and Oakland, California
59	TAI, Lisala	6-7	336	Jr.	0	0	0	0	Transfer from Snow College, No. 4 JUCO offensive tackle
72	VEIKOSO, Sione	6-7	305	R-Fr.	1*	0	0	0	Transfer from Arizona State, played in one game for Sun Devils in 2021

*includes games/starts at previous FBS school

# **2022 OFFENSIVE STARTERS**

GAME	QB	RB/WR	RB/WR/TE	WR/TE	WR/TE	WR/TE	LT	LG	С	RG	RT
at USF	Hall	Brooks	Nacua	Hill	Holker	Wake	Freeland	Cl. Barrington	Pay	LaChance	Suamataia
Baylor											
at Oregon											
Wyoming											
Utah State											
vs. Notre Dame											
Arkansas											
at Liberty											
East Carolina											
at Boise State											
Utah Tech											
at Stanford											



# #3 | JAREN HALL | QB | 6-1 | 205 | R-JR. | SPANISH FORK, UT | MAPLE MOUNTAIN HS

- Parents are Kalin and Hollie, father played RB at BYU and mother was a gymnast at BYU
- Mission to Roseville, California
- Named to watch lists for Maxwell Award, Davey O'Brien Award, Walter Camp Award, Manning Award, CFPA National Performer of the Year and Johnny Unitas Golden Arm Award
- Had had three 300-yard games in his last four games
- Also played baseball for BYU in 2019, playing in 27 games in the outfield

"He's a dynamic quarterback. You can also tell he's got great leadership. He's got command of the offense when he's out there. He's directing traffic [and] I think he has a complete game as a thrower. Also, he's a big time threat as a runner." - USF head coach Jeff Scott on Jaren Hall

GP	COMP	ATT	YDS	Y/A	PCT	LNG	INT	TD	EFFIC	ATT	YDS	Y/A	LONG	TD
1	25	32	261	8.2	78.1	22	1	2	161.0	5	17	3.4	8	0

# #71 | BLAKE FREELAND | OL | 6-8 | 305| JR. | HERRIMAN, UT | HERRIMAN HS

- •Three-year starter from 2019-21
- Named to watch list for 2022 Rotary Lombardi Award, Outland Trophy, 2023 Senior Bowl,
- $\bullet$  2022 Preseason All-America selection by the Athletic
- Named 2022 Pro Football News Top 100 Player
- One of six players to start all 13 games in 2021
- Named to both the Phil Steele and Pro Football Network 2021 All-Independent First Team Offense
- Part of Pro Football Network 2021 Offensive Line of the Year
- "Right now, Blake Freeland... I think he's an NFL starter and a dominant tackle... so Blake Freeland for me before the national eyes start getting on him this season" - Pro Football Network's Cam Mellor

# #56 | CLARK BARRINGTON | OL | 6-6 | 305| R-JR. | SPOKANE, WA | UNIVERSITY HS



# Parents are Shawn and Jacque Mission to Kampala Liganda

- Mission to Kampala, Uganda
- Named to watch lists for 2022 Outland Trophy, Rotary Lombardi Award, 2023 Senior Bowl, Phil Steele Preseason All-America, Athlon Sports Preseason All-America, Sporting News Preseason All-America 2nd Team, Lindy's Sports Preseason All-America 2nd Team, Action Network Preseason All-America 1st Team
- Brother of Campbell Barrington
- Father played baseball and mother played basketball at the University of Arizona
- Named to several 2nd and 3rd team All-America teams in 2021



*"He gets to the second level fast, disposing of first-level defenders faster. There isn't much Barrington doesn't do that isn't done at an elite level." - Pro Football Network's Cam Mellor* 

# #2 | CHRIS BROOKS | RB | 6-1 | 230 | SR.| OCEANSIDE, CA | CAL/EL CAMINO HS



- Transferred to BYU after graduating from Cal where he was the leading rusher for the Golden Bears in two of the past three seasons
- Played in 40 games for Cal from 2018-2021 and totaled 1,734 yards rushing with 14 touchdowns on the ground while adding 50 catches for 345 receiving yards and seven touchdowns as a receiver
- Averaged a 5.2 yards per carry in 2021 to total a team-leading 607 rushing yards with four touchdowns, while adding 19 receptions for 131 yards and three touchdowns as a receiver. Finished the season with 240 rushing yards over the final three games.



"Cal Transfer RB Chris Brooks changes the way BYU practices. He puts every defender on alert. His energy creates excitement. His aggression forces defenders to put their big boy pants on. He makes you practice hard." - Former BYU DL/1280 The Zone Host Hans Olsen

GP	ATT	YDS	Y/A	LNG	TD	REC	YDS	Y/R	LNG	TD
1	13	135	10.4	52	1	1	2	2.0	2	0





10

#18   GUNNER ROM	NEY   WR   6-2   195   S	R.   CHANDLER, AZ	CHANDLER HS		
8	<ul> <li>Wife's name is Sadie</li> <li>Finished the 2021 se at 17.5 yards per</li> <li>Named to 2023 Seni</li> <li>Has caught a pass in</li> <li>Second on the team</li> </ul>	eluding former BYU quarterba ason as the team's third-lea catch and 59.4 yard per gam or Bowl Watch List 37 games in receiving yards with 767 c	ding receiver with 34 grabs f ie. In 39 catches with two touch		owns
			L talent with many years al and help his Cougars have a	ready under his belt, Romney I record-breaking season."	
GP (2021)	REC	YDS	Y/R	LNG	TD

# #12 | PUKA NACUA | WR | 6-2 | 205| JR. | PROVO, UT | WASHINGTON/OREM HS

34

- Parents are Penina and the late Lionel Nacua
- Younger brother of former BYU football players Isaiah, Kai, and Samson Nacua

594

- Named to 2022 Biletnikoff Award Watch List
- Led the Cougars in receiving yards on the season with 43 grabs for 805 yards and six touchdowns with an average of 18.7 yards per reception

17.5

59

- Led the team in receiving yards per game with 67.1
- Four 100-yard receiving games in 2021
  - "Puka Nacua may be one the best receivers we've seen at BYU in some time. He's more athletic than Austin Collie." -Dick Harmon, Deseret News.



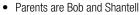
3

GP	ATT	YDS	Y/A	LNG	TD	REC	YDS	Y/R	LNG	TD
1	3	76	25.3	2	2	1	22	22.0	22	0

	<ul> <li>Parents are Byron and Amy</li> <li>Father, Byron, was an All-American tight end and two-time All-WAC selection at BYU</li> <li>Married to Lexi since 2022</li> <li>Two-time Mackey Award Watch List Honoree (2021, 2022)</li> <li>Named a 2020 Freshman All-American by the Athletic</li> </ul>	(3)
REAL BOARD	<ul> <li>Named a 2020 Presimilar All-American by the Athene</li> <li>Tied for No. 1 in the nation with 12 receiving touchdowns and 72 points scored by a tight end (2020)</li> <li>Ranked No 3 nationally in receiving touchdowns among all positions (2020)</li> </ul>	
	"Rex is one of the best TEs in #CFB. In his career he's caught 56 passes for 643 yards 15 Touchdowns averaging 11.5 yards per catch." - NCAAF Nation 247	

	LNG	TD
1 2 23 11.5	16	0

# #5 | DALLIN HOLKER | TE | 6-5 | 240 | JR. | LEHI, UT | LEHI HS



- Married his wife Taye Raymond (BYU Track and Field sprinter) in 2022
- Mission to Vina del Mar, Chile
- In first season back from mission, finished with 14 receptions for 200 yards and a TD at 14.3 yards per reception
- Started in four games, playing in all 13 in 2021
- Played in 13 games as a true freshman in 2018 with two starts, posting 19 receptions and 235 yards



"This year, physically and mentally, he is ready for it. He has been home long enough now. He is one of our best players. You are going to see a lot of him this year." - BYU offensive coordinator Aaron Roderick

GP	REC	YDS	Y/R	LNG	TD
1	3	39	13.3	19	1

# **OFFENSIVE PLAYER NOTES - 12**

Rec. TD

Long Rec.

-/2, at GA. Southern '21 22, at USF/55, USF '21

# CHART TOPPERS (CAREER)

## **Passing Yards**

Passing Yards           18. Brandon Doman.         4,354           19. Riley Nelson.         4,032           20. Jake Heaps         3,768           21. Marc Lyons         3,356           22. Jaren Hall         3,264
Passing Completions           20. Brandon Doman.         313           21. Matt Berry.         273           22. Marc Lyons         251           23. Jaren Hall         245
Passing Touchdowns           16. Tanner Mangum         39           18. Riley Nelson/Brandon Doman         35           20. Jake Heaps         24           21. Jaren Hall         23
Rushing Yards           14. JJ DiLuigi         1,797           15. Eldon Fortie         1,624           16. Fred Whittingham         1,580           17. Peter Tuipulotu         1,528           18. Lopini Katoa         1,522
Rushing Attempts           16. Fred Whittingham.         351           17. Hema Heimuli         329           18. Fahu Tahi.         326           19. Virgil Carter.         323           20. Lopini Katoa         316
Rushing Touchdowns           10. Pete Van Valkenburg.         24           10. Ronney Jenkins         24           12. Brian McKenzie         23           13. Jeff Blanc         21           13. Eric Lane         21           15. Lopini Katoa         19
Receptions           18. Scott Phillips         131           19. Itula Mili/Matt Bushman         125           21. Dan Plater         124           22. Neil Pau'u         123           T26. Gunner Romney         117
Receiving Yards           15. Dan Plater         1,979           16. Andy Boyce         1,953           17. John Vanderwouden         1,951           18. Gunner Romney         1,900
Receiving Touchdowns           11. John VanDerWouden         18           12. 2 tied         17           14. Dan Plater         16           T15. Isaac Rex.         15           T46. Gunner Romney         9

	#0 KODY EPPS, WR Career Games: 7	4	13 MASEN WAKE, TE/FB Career Games: 36	#2	9 CHRIS JACKSON, WR Career Games: 19
	Career Games: 7 Career Starts: 0		Career Starts: 13		Career Starts: 0
Rec.	4 at USF/same	Rec.	3, at USF/5, USF '21	Rec.	-/2, AZ '21
Rec. Yds	26. at USF/same	Rec. Yds	9, at USF/55 vs. UAB '21	Rec. Yds	-/20, AZ '21
Rec. TD	-	Rec. TD	-/twice	Rec. TD	-
Long Rec.	-/14, Troy '20	Long Rec.	10, at USF/29 vs. UAB '21	Long Rec.	-/15, Idaho St '21
	,,	Rushes	-/2, twice		
	#1 KEANU HILL, WR	Rush Yds	-/11, Troy'20		#83 ISAAC REX, TE
	Career Games: 25	Rush TD	-/2, Troy'20		Career Games: 28
	Career Starts: 2	Long Rush	-/10, Troy'20		Career Starts: 19
Rec.	-/4, Idaho State '21			Rec.	2, at USF/5, three times
Rec. Yds	-/92, Idaho State '21	#17	JACOB CONOVER, QB	Rec. Yds	23, at USF/96, UCF'20
Rec. TD	1, at USF/1, three times		Career Games: 2	Rec. TD	-/2, six times
Long Rec.	-/36, Idaho State '21	<u>^</u>	Career Starts: 0	Long Rec.	16, at USF/36, UCF'20
		Comp.	5, at USU/same		
	#2 CHRIS BROOKS, RB Career Games: 1	Attempts	9, at USU/same		
	Career Starts: 1	Pass Yds Pass TD	45, at USU/same		
Rec.	1, at USF/same	Long Pass	- 16, at USU/same		
Rec. Yds	2, at USF/same	Rushes	TO, at USU/Same		
Rec. TD	2, at oor /barrie	Rush Yds			
Long Rec.	2, at USF/same	Rush TD	-		
Rush Att.	13, at USF/same	Long Rush			
Rush Yards	135, at USF/same				
Rush TD	1, at USF/same	#18	GUNNER ROMNEY, WR		YU OFFENSE
Long Rush	52, at USF/same		Career Games: 42	· COAC	HING
			Career Starts: 25	EXPEF	RIENCE. The BYU of-
	#3 JAREN HALL, QB	Rec.	-/7, LA Tech'20		taff has nearly 100 years
	Career Games: 20	Rec. Yds	-/138, Troy'20		ing experience. Offensive
	Career Starts: 13	Rec. TD	-/1, eight times		
Comp.	25, at USF/same	Long Rec.	-/59, BSU '21		h Darrell Funk has the
Attempts	32, at USF/37, BSU, UVA '21				h more than 30 years.
Pass Yds	261, at USF/349, UVA '21		#19 MILES DAVIS, RB	Tight end	ds coach Steve Clark
Pass TD	2, at USF/4, Idaho State '21		Career Games: 7	has beer	1 coaching since 1994
Long Pass	22, at USF/67, AZ '21	Dee	Career Starts: 0		nsive coordinator Aaron
Rushes	5, at USF/16, at USF '19	Rec.	1, at USF/2, Troy '20		has 23 years in the pro-
Rush Yds	17, at USF/92, Utah '21	Rec. Yds	11, at USF/30, Troy '20		
Rush TD	-/2, at USU '19	Rec. TD	- 11 at USE/22 Troy /20		Funk, Roderick, Clark and
Long Rush	8, at USF/56, Baylor '21	Long Rec. Rush Att.	11, at USF/23, Troy '20 2, at USF/5, Troy '20	passing g	game coordinator Fesi
	#4, LOPINI KATOA, RB			Sitake ha	ave all been coordinators
	Career Games: 48	Rush TD	-/2, N. Alabama '20	at the co	llege level.
	Career Starts: 10	Long Rush	3, at USF/26, N. Alabama '20		
Rec.	2, at USF/7, at Washington '18	20119 110011	o, at 001/20, 11/ abaina 20		
Rec. Yds	21, at USF/129, at USU '19				
Rec. TD	-/1, six times	#21 J	ACKSON MCCHESNEY		
Long Rec.	12, at USF/77, at USU '19		Career Games: 10	RETUR	
Rush Att.	10, at USF/19, NMSU '18		Career Starts: 1	EXPEF	RIENCE. BYU has
Rush Yards	55, at USF/155, NMSU '18		-/2, at UMass '19	a lot of re	eturning talent on the
Rush TD	-/4, NMSU '18		-/-7 at UMass, '19		side of the ball. Led by
Long Rush	12, at USF/50, NMSU '18		-/2, at UMass '19		starting quarterback
		Long Rec.	-/0, at UMass '19		
1	#5 DALLIN HOLKER, TE		3, at USF/15, at UMass '19		III, the Cougars also
	Career Games: 27	Rush Yards	33, at USF/228, at UMass '19		offensive lineman with
Rec	Career Starts: 7	Rush TD	-/2, at UMass '19	starting e	experience and a running
Rec. Rec. Yds	3, at USF/4, NMSU '18 39, at USF/76, NMSU '19	Long Rush	28, at USF/62, at UMass '19	back in L	opini Katoa with 48
Rec. TD					, f experience in Lopini
Long Rec.	1, at USF/1, twice 19, at USF/25, Hawaii'19		#20 BRAYDEN COSPER	U	ne tight end duo Dallin
Long Heb.	13, at 001723, Hawali 19		Career Games: 14		
#7	HINCKLEY ROPATI, RB		Career Starts: 1		nd Isaac Rex have seen
,	Career Games: 6	Rec.	3, at USF/same		27 and 28 games, re-
	Career Starts: 0	Rec. Yds	27, at USF/same	spectivel	y while the receiving core
Rec.	-	Rec. TD			er Rommey, Keanu Hill
Rec. Yds	-	Long Rec.	14, at USF/15, Troy '21		a Nacua have combined
Rec. TD	-				ames of experience.
Long Rec.	-			101 OU 92	antes of experience.
Rush Att.	-/4, Idaho State '21	#27	CHASE ROBERTS, WR		
Rush Yards	-/15, Idaho State '21		Career Games: 1		
Rush TD	-		Career Starts: 0		
Long Rush	-/11, Idaho State '21		3, at USF/same		
		Rec. Yds	41, at USF/same		
	#12 PUKA NACUA, WR	Rec. TD	-		
	Career Games: 13	Long Rec.	19, at USF		
Poo	Career Starts: 8				
Rec. Rec. Yds	1, at USF/8, UVA'21 2, at USF/168, Baylor '21				
Rec. TD	-/2 at GA Southern '21				

GOCOUGS

# **DEFENSIVE PLAYER NOTES - 13**

DE	FENSE/SPECIAL TEAM	S PLA	VERS	NOTES	Career	Career	2022	2022	
	DS/HYBRIDS				GP	GS	GP	GS	Notables
	BATTY, Tyler	6-5	275	So.	17	8	1	1	Tied for the team lead in sacks in back-to-back seasons; had 1 tackle at USF
53	JACKSON, Fisher	6-5	245	So.	12	0	1	0	Saw action in nine games last season; had 2 tackles at USF last week
59	LUTUI, Logan	6-1	255	So.	1	0	1	0	Played in 14 games at Weber St., totaling 29 tackles over two seasons
51	TOFA, Alden	6-4	277	R-Sr.	36	0	1	0	Had a career-best three sacks in 2021; had 1 tackle at USF last week
DE	FENSIVE LINE								
91	TUOITI-MARINER, Earl	6-4	288	R-Sr.	43	15	1	0	Started 12 of 13 games in 2021, playing at both end and tackle
93	MANGELSON, Blake	6-5	260	So.	8	0	1	0	Prepped at Juab HS and posted 159 tackles over 30 games for the Wasps
94	NELSON, John	6-4	275	So.	14	0	1	1	Played all 13 games as freshman in 2021 from Salem Hills HS; started at USF
98	SUMMERS, Gabe	6-2	295	R-Jr.	32	22	1	0	Has started games at tackle and at end after walking on to the program
55	FAUATEA, Lorenzo	6-4	310	R-Sr.	36	3	1	1	Graduated w/sociology degree in 2022; back from injury (5 games in 2021)
95	HAWS, Caden	6-2	320	R-So.	26	8	1	1	Originally committed as offensive lineman, switched to DL in 2020
57	LARSEN, Josh	6-4	305	R-Fr.	4	0	1	0	Added weight to play defensive tackle in offseason (50 pounds+)
62	MAHE, Atunaisa	6-1	310	R-Jr.	26	6	-	-	26 tackles in 2021 after missing all of 2020
LIN	IEBACKERS								
41	PILI, Keenan	6-3	237	R-Jr.	25	13	1	1	Back from injury, was leading tackler (31) through first three games in 2021
49	WILGAR, Payton	6-3	235	R-Jr.	39	34	1	1	Freshman All-America in 2019, posted 56 tackles, 2 INT, 1.5 sacks in 2021
2	BYWATER, Ben	6-3	230	R-So.	20	13	1	0	Started all 13 games in 2021, led team with 102 tackles; had 5 tackles at USF
31	TOOLEY, Max	6-2	215	R-Jr.	42	7	1	1	Versatile defender who can cover (68 tackles in 2021); scored pick-6 at USF
45	TANUVASA, Pepe	6-1	245	R-Sr.	39*	10	1	0	Transfer from Navy after 2018 season, started nine games in 2021
13	KAUFUSI, Jackson	6-2	226	R-Jr.	34	0	1	0	Has 48 career tackles and one interception (2019); one tackle at USF
NI	CKELS								
0	ROBINSON, Jakob	5-11	165	So.	17*	5	1	0	Tied for team-leading three interceptions in 2021, transfer from Utah State
20	BOREN, Jacob	5-9	180	Jr.	15	1	1	0	Good speed, had one start at Washington St. in 2021 after walking on in 2019
7	UDO, George	6-1	200	Jr.	25	3	1	0	Started three games in 2020 and posted a career-best 25 total tackles
SA	FETIES								
12	MOORE, Malik	6-1	195	Sr.	44	18	1	1	Posted 3 INTs last season to tie for the team lead, starting all 13 games
22	HANNEMANN, Ammon	6-1	200	R-So.	12	5	1	1	Started at USF; started 4 games in 2021, had 3 games with 5 tackles or more
1	HARPER, Micah	5-10	185	R-Fr.	12	5	1	0	Started five games in 2020, can play safety, nickel and corner
28	LIVINGSTON, Hayden	6-1	205	R-Jr.	33	1	1	0	Originally recruited as a QB, posted 13 tackles and two interceptions in 2021
CO	RNERS								
5	MANDELL, D'Angelo	6-1	192	Sr.	48	24	1	1	Most experienced corner, started all 13 games in 2021
18	HAYES, Kaleb	5-11	190	R-Sr.	31*	11	1	1	Oregon St transfer started last 10 games in 2021, leading BYU with 12 PBU
11	JEUDY-LALLY, Gabe	6-2	185	R-So.	24*	13*	1	0	Grad transfer who posted 63 tackles, 2 INTs for Vanderbilt over 2 seasons
23	EBUNOHA, Chika	6-0	180	Fr.	1	0	1	0	Freshman prepped at Marana HS (Ariz.), ran 100, 200, 110 hurdles & relays
29	GREEN, Korbyn	6-0	175	Fr.	1	0	1	0	Freshman who ran 10.7 100m at Owasso HS in 2021
SP	ECIALISTS								
24	REHKOW, Ryan	6-6	232	So.	26	-	1	-	48.6 yards per punt in 2021 (Ray Guy Award Watch List in 2022)
39	OLDROYD, Jake	6-1	195	R-Jr.	37	-	1	_	Career-long 54-yarder (twice) and has three 50+ in career; made 2 FG at USF

*includes games/starts at previous FBS school

# **2022 DEFENSIVE STARTERS**

GAME		N	T/E	OE	FLB	MLB	RLB	LC		SS	RC
at USF	Nelson	Haws	Fauatea	Batty	Tooley	Pili	Wilgar	Mandell	M. Moore	Hannemann	Hayes
Baylor											
at Oregon											
Wyoming											
Utah State											
vs. Notre Dame											
Arkansas											
at Liberty											
East Carolina											
at Boise State											
Utah Tech											
at Stanford											



			<ul> <li>2021 tea third-le</li> <li>2021 Pro</li> <li>Made fift</li> <li>2020 All-</li> <li>In 2019,</li> <li>Led BYU</li> <li><i>"Payton I space but"</i></li> </ul>	am captain p eading tackl o Football Ne h career inte -Independer named to P	layed 10 ga er with 56 ( etwork Indeperception ar the Second Te ro Football I No. 2 natio dide skill set to body that a	ames, starti 29 solo, 6 1 pendent Lin nd had care eam with 57 Focus All-Fr nally amony . <i>He has tha</i> can handle	ng each, be IFL), 1.5 sa hebacker of er-high 11 7 tackles, No reshman Tea g linebacker at safety bac the line of s	fore season cks, 2 QB h the Year & F tackles (6 so c. 3 on tean am rs with three ckground fro ccrimmage.	I-ending inju urries, 2 int PFN All-Inde olo, 5 assist n, with team e interceptic om high sch He's what y	ury. Despite erceptions a pendent Fir ) in 66-49 v n-best 5 QB ons as a red nool so he k	injury, finisi and 1 forced st Team De win over Viry hurries, 4 p shirt freshm nows how t	fense ginia in 2021 bass breakup nan in 2019 <i>o cover in</i>	5	
GP	SOLO	AST	TOT	TFL/YDS	SACK	YDS	INT	YDS	TD	FF	FR	FRYDS	QBH	PBU
	3	2	5	0/0	0	0	0	0	0	0	0	0	0	0


- Named to 2022 Bednarik Award and Polynesian College Football Player of the Year Award watch lists
- 2021 team captain, played in and started first three games before suffering a season-ending injury vs. ASU
  - Totaled 31 tackles, 3.5 tackles for loss, 1.5 sacks and a quarterback hurry in wins over Arizona, No. 18 Utah and No. 19 ASU
  - Had career-high 17 tackles (10 solo, 7 assist) in 24-16 season-opening win over Arizona at Allegiant Stadium
  - Named 2020 All-Independent Second Team & was Boca Raton Bowl Defensive MVP after 49-23 win over UCF
  - In 2020, played 10 games, starting eight, finishing second on team with 72 tackles, team-high 37 assisted tackles
  - In 2019, played in 11 games with one start against USC, totaled 25 tackles, including 17 solo stops
  - *Keenan is just a ball player. He played safety in high school, but he has linebacker instincts and just understands how to get out there and make plays. He's a tremendous player and I love coaching him." - BYU linebacker coach Kevin Clune on Keenan Pili

GP	SOLO	AST	TOT	TFL/YDS	SACK	YDS	INT	YDS	TD	FF	FR	FRYDS	QBH	PBU
1	0	3	3	0.5/2	0	0	0	0	0	0	0	0	0	0

	06	-	wonderfi	ul and fantas								ry ability to be Ben Bywater	<i>≩a</i>	i de la compañía de l
GP	SOL0	AST	TOT	TFL/YDS	SACK	YDS	INT	YDS	TD	FF	FR	FRYDS	QBH	PBU
1	2	3	5	0/0	0	0	0	0	0	0	0	0	0	1
#92   1	TYLER BA		<ul> <li>Named t</li> </ul>	<b>275   \$</b> o 2022 Wue to Pro Foott	erffel Trophy	y watch list								

- Played in four games as a returned missionary freshman in 2020 before an injury
- Had a team-high 3 sacks & tackle for loss against Louisiana Tech in 2020
- Finished 2020 with 13 total tackles, with 5.5 TFL on 22 yards

"Tyler will be a big-time pass rusher for us, but he also dominates the line of scrimmage in the run game. He is much bigger than he's been the past two years. I'm looking forward to his dominating presence at the line of scrimmage and definitely looking forward to him making plays for us on third and long." - BYU head coach Kalani Sitake on Tyler Batty









#12   MALIK MOORE	S   6-1   195   SR.   SAN DIEGO, CALIFORNIA   POINT LOMA HS	
	<ul> <li>Provides leadership in the secondary as the returning starter at free safety with five career interceptions</li> <li>Named to 2021 Pro Football Network All-Independent First Team Defense and Phil Steele All-Independent Second Team Defense</li> <li>Part of 2021 Pro Football Network All-Independent Defensive Secondary of the Year</li> <li>Tied with Jakob Robinson for team lead in interceptions last year with three picks</li> </ul>	
	<ul> <li>Interceptions last year came in wins over No. 19 Arizona State, at Utah State and at Washington State</li> <li>Raised in Mississippi and prepped at Point Loma High School in San Diego</li> </ul>	
✓	1) "He plays the ball as well as anybody that I have worked with when the ball is in the air" - BYU assistant head coach and safeties coach Ed Lamb on Malik Moore	

GP	SOLO	AST	тот	TFL/YDS	SACK	YDS	INT	YDS	TD	FF	FR	FRYDS	QBH	PBU
1	1	1	2	0/0	0	0	0	0	0	0	0	0	0	0

#### CB | 5-11 | 190 | SR. | SAN BERNARDINO, CALIFORNIA | OREGON STATE KALEB HAYES

- Played in all 13 games in first year at BYU in 2021 after transferring from Oregon State, starting the last 10 straight games (beginning South Florida game in LaVell Edwards Stadium).
- Led BYU in pass breakups with 12 and was named the 2021 Pro Football Network Independent Defensive Back of the Year
- Named to Phil Steele's and Pro Football Network's All-Independent First Team Defense and was part of the Pro Football Network All-Independent Defensive Secondary of the Year
- Recorded four pass breakups in win at USC and had a career-high five tackles at Baylor
- "I knew about the winning culture here and wanted to be surrounded by teammates that care. I realized that the 」 program is growing into something even bigger than what it is now. I just wanted to be a part of that success and up the output. I mainly came here for football, but I'm here for my friends and it's a better fit for my family. " - Kaleb Haves on why he decided to transfer to BYU

			,	,										
GP	SOLO	AST	TOT	TFL/YDS	SACK	YDS	INT	YDS	TD	FF	FR	FRYDS	QBH	PBU
1	0	1	1	0/0	0	0	0	0	0	0	0	0	0	0

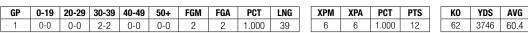
#24   RYAN REHKOV	N   P   6-6   232   SO.   VERADALE, WASHINGTON   CENTRAL VALLEY HS	
	<ul> <li>Named to 2022 Ray Guy Award watch list (also in 2021) that honors the natoin's top punter</li> <li>BYU's punter and holder, named 2021 Pro Football Network Independent Punter of the Year and to the Pro Football Network All-Independent First Team Special Teams and Phil Steele All-Independent First Team Special Teams</li> <li>Recorded 40 punts in 2021 for a total of 1,943 yards at an average of 48.6 yards (net avg. 42.8)</li> <li>Set BYU record with 83-yard punt (breaking the old record of 81) in BYU's 27-17 win over No. 19 ranked ASU</li> <li>Earned starting role as true freshman in 2020 and was named Phil Steele All-Independent First Team punter</li> <li>Tallied 28 punts for 1,264 yards, averaging 45.14 yards per punt in his first season</li> </ul>	
	"I think our the strength of the special teams unit last year was our punt unit, but I think we can still be better. I think Ryan has the ability to be the top punter in the country." - BYU assistant head coach and special teams coordinator Ed Lamb on punter Ryan Rehkow	

GP	Punt	YDS	AVG	LNG	IN20	50+	FC	TB	BLK
1	2	72	36.00	37	2	0	0	0	0

# JAKE OLDROYD | K | 6-1 | 195 | R-JR. | SOUTHLAKE, TEXAS | SOUTHLAKE CARROLL HS

- Lou Groza Award candidate who was a Lou Groza Award Finalist in 2020 for the nation's top placekicker
- Made season-long of 49 at Utah State in 2021 and set a school record for consecutive field goals made with 16 • between the start of the 2020 season before a miss at Utah State in 2021.
- Named a 2020 All-American (Second Team, Walter Camp, The Athletic; Third Team, AP and Phil Steele) ٠
- Perfect 13-for-13 field goals in 2020 the second-most by an FBS kicker without a miss in 2020
- Made more 50-vard field goals in a perfect season with three than any FBS kicker since at least 2004
- In 2019, made BYU's first 50+ yard field goal since 2006 with a 54-yarder vs. Washington; also made a 51-yard FG in 2019 against South Florida in Tampa at Raymond James Stadium
- Hit 33-yard game-winner with eight seconds remaining on first career field goal attempt vs. Arizona in 2016

"Jake Oldroyd is a Lou Groza Award watch list candidate. When he's healthy, he's automatic." - Mitch Harper, KSL Sports on Jake Oldroyd







TB

35

OB

1









ndividual C	areer Sacks	DEFENSE					
. 30 Ja	n Jorgensen (2006-09) *Now D-analyst	#0	JAKOB ROBINSON DB		#33 BEN BYWATER LB	#9	5 CADEN HAWS
	onson Kaufusi (2012-15)		BYU Career Games: 13		Career Games: 20		Career Games:
	le Van Noy (2010-13) ady Poppinga (2001-04)		BYU Career Starts: 5		Career Starts: 12		Career Starts
	rbin Kaufusi (2016-2018)	Tackles	4, at USF/same (3 times)		5, at USF/14,Boise St. ('21)		3, at USF/8, vs. UAB ('
		Solo	4, at USF/same		2, at USF/8, Arizona ('21)		1, at USF/3, USF ('
	areer Forced Fumbles	Assisted	- /2, at GSU ('21)		3, at USF/9, at USC ('21)		2, at USF/6, vs. UAB (
	le Van Noy (2010-13)	PBU INT	- /1, UVA, Wash. St. ('21)		, ( )	,	1, at GSU, at Utah St. (
	drew Rich (2008-10) ron Francisco (2001-04)	IINT	- /2, at GSU ('21)	Sack QBH	- /1, Utah State ('21) - /1, Boise St. ('21)		- /1, Boise St. ('
	onson Kaufusi (2012-2015)		#3 CHAZ AH YOU DB		1, at USF/same	FDU	- /1, at BU/ ('
	ur players tied with 4		Career Games: 27	FDU	I, at USF/Same	#08.0	ABE SUMMERS
			Career Starts: 9	#3	8 JACKSON KAUFUSI LB	#30 0	Career Games:
	areer Fumble Recoveries	Tackles	- /9, Arizona ('21)		Career Games: 34		Career Starts
	<b>iyan Ghanwoloku (2016-19)</b> n Jorensen (2006-09)	Solo	- /4, BU, USU, USF ('21)		Career Starts: 0	Tackles 1. at US	-/4, 3 times, last BSU ('
	awn Doman (2006-09)	Assisted	- /7, Arizona ('21)	Tackles	1, at USF/6 vs. Idaho St ('21)		- /2, (7 tim
5 Sp	encer Hadley (2008, 11-13)	TFL	- /2, USC ('19)		- /5 vs. Idaho State ('21)	Assisted	1, at USF/4, Arizona ('
5 Fre	ed Warner (2014-2017)	QBH	- /1, Boise St. ('21)	Assisted	1, at USF/3 vs. UVA ('21)	Sack	- /1, twice ('
		INT	- /1, twice, last vs. Utah ('21)	TFL	- /1 at Navy ('20)	TFL - /1, fo	ur times, last vs. USF ('
	areer Interceptions	FF	- /1 @ Toledo ('19)	INT	- /1, Boise State ('19)	QBH - /*	I, 5 times, last v. USU ('
	ii Nacua (2013-16) *older brother of Puka drew Rich (2008-10)	FR	- /1, @ Toledo ('19)				
	rnaro Gilford (1999, 2001-03)	PBU	- /1, six times		#41 KEENAN PILI LB		
					Career Games: 24	SPECIALISTS	
	areer Pass Breakups				Career Starts: 14		
	bertson Daniel (2013-14)	#5 D'	ANGELO MANDELL DB	Tackles	3, at USF/17, Arizona ('21)	#23 HOB	<b>BS NYBERG PR/I</b>
	<b>niel Sorensen (2008, 11-13)</b> an Logan (2009-10)		Career Games: 47	Solo	- / 10, Arizona ('21)		Career Games:
	eston Hadley (2011-12)	Tackles	<b>Career Starts: 24</b> 2, at USF /5, three times	Assisted	3, at USF/7, twice, last vs.	Punt Returns	- /4, Boise State ('
	chael Davis (2013-16)	Solo	1, at USF/4, BSU, USF ('21)		Arizona ('21)	Punt Return Yards	- /51, USF (
	· · · ·	Assisted	1, at USF/4, USU ('19)	TFL	0.5, at USF/1, 3 times, last v.	Long Punt Return	- /42, USF (
	areer Total Tackles	TFL	- /1, three times		Arizona ('21)		
	ron Francisco (2001-04)	PBU	- /1, five times	Sack	- /1,twice, last v. Arizona		
	meron Jensen (2004-06) vid Nixon (2003, 06-08)	QBH	- /1, Utah State ('19)		('21)	#2	4 RYAN REHKOW
	ul Walkenhorst (2000-05)	d D H	, , , eta.: eta.e ( 10)	QBH	- /1, twice, last vs. Utah ('21)		Career Games:
	ed Warner (2014-2017)			PBU	- / 1, three time		2, at USF/6, ASU (
	, , , , , , , , , , , , , , , , , , ,		#12 MALIK MOORE DB			Most Punt Yards	72, at USF/3
			Career Games: 44			Langest Dunt	ASU (
			Career Starts: 18		#45 PEPE TANUVASA DL		37, at USF/83, ASU (
		Tackles	2, at USF/7, at Baylor/same		Career Games: 26 Career Starts: 10		- /5, UTSA ('
	IAL TEAMS BY THE NUMBERS	Solo	1, at USF/5, at Baylor/same	Tackles	- /8, at Navy ('20)	MUSE NO TATUS	- /324, UTSA ('
		Assisted	1, at USF/2 (5 times)	Solo	- /4, at GSU ('21) at Navy		
		Interception	- /1 (5 times)	0010	(20)	#36 TAL MAG	E GUNTHER PR/I
	ranked No. 4 in the nation in pupting overage	PBU	- /2, at WSU/same	Assisted	- /4, USF ('21) at Navy ('20)	#00 IALMAG	Career Games:
	ranked No. 4 in the nation in punting average			TFL	- /2, ASU ('21)	Punt Returns	1, at USF/2, tv
	021. Punter Ryan Rehkow had the No. 4 aver-		#18 KALEB HAYES DB	Sack	- /1, 3 times, last vs. ISU ('21)	Punt Return Yrds	7, at USF/10
	at 48.58 but was below the minimum of 3.6		BYU Career Games: 14	QBH	- / 2, at Baylor ('21)		Carolina (
	s per game to be listed in the official NCAA		BYU Career Starts: 11	PBU		Long Punt Return	7, at USF/10
	ings. per game required. With the success of	Tackles	1, at USF/5, at Baylor ('21)	INT	- /1, Idaho State ('21)	5	Carolina (
	BYU offense, BYU ranked No. 8 for the fewest	Solo	- /3, 5 times ('21)			Kick Returns	1, at USF/ sa
total	punts (40),	Assisted	1, at USF/2, at Baylor ('21)			Kick Return Yards	
	ranked No. 12 last year for the most returns	PBU	- /4, USC ('21)		#49 PAYTON WILGAR LB		
	n entire team of 20 or more yards (4) and No.		,,,,,,,,,,,,,,,,,,,,,,,,,,,,,,,,,,,,,,,		Career Games: 39	#39.	JAKE OLDROYD
	n punt return vards per game (18.3). In win			<b>-</b>	Career Starts: 33		Career Games:
	SF, Talmage Gunther made the team's only	#22 AM	MON HANNEMANN DB	Tackles	5, at USF/10, Washington ('19)	Most PATs	6, at USF/ 9,UVA (21) L
	returns (1 punt return for 7 yards and 1 kick		Career Games: 11		USF/6, 4 times, last vs. UVA ('21))	mootrinio	(
	n for 19 yards).		Career Starts: 5	Assisted	2, at USF/7, BSU ('21)	Most PAT Att	6, at USF/ 9,UVA (21) L
Total	into no yardoj.	Tackles	3, at USF/6, Utah St, USF ('21)	TFL	- / 2, USF & Arizona ('21)		(
		Solo	1, at USF/6, Utah St. ('21)	Sack	/1, Arizona ('21) , 5 times, last vs. UVA, at BU ('21)	Most FGM Made	2, at USF
	Oldroyd made both his field goal attempts	Assisted	2, at USF/3, USF ('21)	INT - /1 QBH	- /2, twice ('20)		three tir
in BY	/U's win over USF last week. Last yaer he set	QBH	- /1, Boise St.('21)	PBU	- /2, twice, last vs. Utah ('21)	Long FGM	39, at USF/54, tv
	w BYU record at Utah State by extending his	PBU	- /1, Boise St. ('21)	1 00	72, twice, last vs. otari (21)	Most Points	12, at USF/13, at N
strea	ak of consecutive successful field goals to 16					Most Kickoffs	19, at USF/1, UVA (21) U
befor	re suffering his first miss after a perfect 2020		#31 MAX TOOLEY LB		#92 TYLER BATTY DL		(
seas	on. Oldroyd moved past Owen Pochman who		Career Games: 42		Career Games: 17	Most KO Yards	502, at USF/ 712,
set h	his mark in 1999.		Career Starts: 16		Career Starts: 9	Most Punts	- /5, Boise State (
Anch	net Arizona Stata laat voor Duon Dablow	Tackles	5, at USF/13, at USC ('21)	Tackles	1, at USF/ 8, vs. UAB ('21)	Most Punt Yrds	- /201, at Tennessee (
	nst Arizona State last year, Ryan Rehkow	Solo	4, at USF/9, at USC ('21)	Solo	1, at USF/5, twice, last vs.	Longest Punt	- / 56, tv
1001.0	ail with an 83-yard punt for a new school	Assisted	1, at USF/6, ASU ('21)		UAB ('21)		
	rd. The previous record came in 2014 when	TFL	- /1.5, 4 times, last at USC	Assisted	- /4, ASU ('21)		
	t Arello booted a kick 81 yards against		('21)	Sack	- / 3, LA Tech ('20)		
Midd	dle Tennessee.	Sack	- /1, US F ('21)	TFL	- /3, twice, last vs. UAB. ('21)		
		INT	1, at USF/same (4 times)	QBH	- /1, 3 times, last at GSU,		
		QBU	- /2, UCF ('20)		('21)		
I		PBU	- /1, 4 times, last vs. UAB	Forced Fu			
			('21)				

# COACH SITAKE/COACHES NOTES - 17

# **GO COUGS**

# **KALANI SITAKE**

HEAD COACH YEARS AT BYU: 7th year at BYU (49-29) YEARS OVERALL: 7th year as head coach, 22 years in coaching

Kalani Sitake (pronounced kah-lah-nee see-tah-kay) is in his seventh season overseeing the BYU football program in 2022. After the 2021 regular season, BYU inked Sitake to a new contract running through the 2027 season.

Sitake was named to an Eddie Robinson Coach of the Year Award Finalist and George Munger Collegiate Coach of the Year Award Semifinalist for the second consecutive year in 2021. Facing one of its toughest schedules ever, BYU went 6-1 against Power 5 conference opponents in 2021 to finish 10-3 overall and record back-to-back top-20 rankings for the first time since 2006 and 2007. BYU Athletics also formally received and accepted an invitation during the season to join the Power 5 ranks as a member of the Big 12 Conference, starting in 2023.

On the field in 2021, BYU demonstrated the improving strength and maturity of the program under Sitake. Coming off an 11-1 season in 2020 that saw 13 players leave for the NFL, including five draft selections led by No. 2 overall pick Zach Wilson, the team didn't miss a beat and responded with BYU's first consecutive double-digit victory seasons since 2008 and 2009 against one of the program's most challenging schedules. Sitake's team finished just out of the New Year's Six bowl consideration and earned a No. 19 final ranking.

Starting his 22nd overall season as a coach in 2022, Sitake leads the program he once played for under Hall of Fame coach LaVell Edwards. A former Cougar running back (1994, 1997-2000), Sitake is the 14th head coach in BYU history and just the fourth since 1972,

when Edwards took over the program. Sitake is Edwards' first former player to be named BYU head coach.

Sitake returned to his alma mater from Oregon State, where he served as assistant head coach and defensive coordinator in 2015 under Gary Andersen. Sitake took the helm at BYU after 15 years in the college coaching profession, which included seven seasons serving as a defensive coordinator and four years as an assistant head coach. Sitake spent 10 seasons at the University of Utah under head coach Kyle Whittingham. He started at Utah in 2005 as the linebackers coach and was promoted to defensive coordinator in 2009 before also being named assistant head coach in 2012. He coached 12 all-conference honorees at Utah, including Morris Trophy winners Star Lotulelei (2011) and Nate Orchard (2014).

During his career, Sitake has helped mentor 29 NFL Draft picks, including No. 2 overall pick Zach Wilson in the 2021 NFL Draft by the New York Jets. Sitake also coached BYU running backs Tyler Allgeier and Jamaal Williams and linebackers Sione Takitaki and Fred Warner. Allgeier was the fifth-round pick by Atlanta in 2022 while Takitaki was a third-round pick of the Cleveland Browns in 2019 and Warner has become arguably the NFL's top linebacker after being taken in the third round in 2018 by the San Francisco 49ers.

Sitake has coached in 13 bowl games during his career and has been on the winning side in 10 of those 13 contests. He began his coaching career in 2001 as the defensive backs and special teams coach at Eastern Arizona before becoming a defensive graduate assistant at BYU in 2002 under Gary Crowton. Sitake joined the staff at Southern Utah where he coached running backs, tight ends and offensive line during the 2003 and 2004 seasons.

He began his BYU playing career in 1994 prior to serving a two-year mission for The Church of Jesus Christ of Latter-day Saints to Oakland, California. After returning and redshirting in 1997, Sitake was a three-year starter at fullback for the Cougars from 1998-2000 under Edwards. A team captain as a senior. Sitake's last game as a player was also the last game coached by the legendary Edwards, who was a great mentor for Sitake. Born in Nuku'alofa, Tonga, and raised in Laie, Hawai'i and Provo, Utah, Sitake is the nation's first FBS head football coach of Tongan descent. He graduated from BYU in 2000 with a bachelor's degree in English. Sitake and his wife Timberly have four children, Skye, Sadie, Kelaokalani (KK) and Sylvia.

#### NOTABLES

- 28 NFL Draft picks
- 12 bowl games 7 Freshman All-Americans

#### NFL DRAFT PICKS

- Zach Wilson (1st Rd (2nd overall, New York)
- Star Lotulelei (1st Rd, Carolina)
- Koa Misi (2nd Rd, Miami)
  Eric Rowe (2nd Rd, Philadelphia)
  Nate Orchard (2nd Rd, Cleveland)
  Paul Kruger (2nd Rd, Baltimore)
  Sean Smith (2nd Rd, Miami)
  Frise Media (2nd Rd, Cas Disco)

- Eric Weddle (2nd Rd, San Diego)
- Brady Christensen (3rd Rd, Carolina)
  Fred Warner (3rd Rd, San Francisco)
  Jeremiah Poutasi (3rd Rd, Tennessee)
- Sione Takitaki (3rd Rd, Cleveland)
- Jamaal Williams (4th Rd, Green Bay)
- Keith McGill (4th Rd, Oakland)
- Paul Soliai (4th Rd, Miami)
- Tyler Allgeier (5th Rd, Atlanta) Treston Decoud (5th Rd, Houston)

Robert Johnson (5th Rd, Tennessee)

- Stevenson Sylvester (5th Rd, Pittsburgh)
- Brandon Burton (5th Rd, Minnesota) Spencer Toone (5th Rd, Tennessee)
- Brice McCain (6th Rd, Houston)
- Kaelin Clay (6th Rd, Tampa Bay)
- Khyiris Tonga (7th Rd, Chicago)
- Chris Wilcox (7th Rd, Tampa Bay)
- Dax Milne (7th Rd, Washington)
- R.J. Stanford (7th Rd, Carolina) Joe Kruger (7th Rd, Philadelphia)
- Trevor Reilly (7th Rd, New York Jets) •

#### PLAYING CAREER

- 1994, 1997-2000 BYU fullback Team captain 2000
- Signed with Cincinnati Bengals in 2001

### EDUCATION/FAMILY

- Bachelor of Arts English (2000)
- · Married to Timberly Friddle
- 3 children: Skye, Sadie, Kelaokalani Birthplace: Nuku'alofa, Tonga

# **BYU COACHING STAFF** Asst. HC/Sp. Tms./Safeties Ed Lamb (Field)

DC/DL

USD - Defensive Backs, Special Teams & Recruiting Coordinator (2005-07) University of Idaho - Defensive Coordinator (2002-03) BYU – Defensive Graduate Assistant (Linebackers) (2001) University of Redlands (1997-00) - DC (98-00); Defensive Line (97)

#### Ilaisa Tuiaki (Booth)

BYU – Assistant Head Coach (2016-present Southern Utah - Head Coach (2008-15)

BYU - Defensive Coordinator (2016-present) Oregon State - Linebackers & Special Teams (2015) Utah (2012-14) - Defensive Line (13-14); Fullbacks/Tight Ends (12) Utah State (2009-11) - Running Backs (11); RB/Special Teams (09-10) Utah - Defensive Graduate Assistant (2008) Kearns HS (2006-07) – OC (07); Receivers/Outside Linebackers (06)

#### **OC/Quarterbacks** Aaron Roderick (Booth)

BYU (2018-present) - OC/QB ('21-present); PGC/QB (18-20) Utah (2005-13) - Co-OC,/OC (15-16); PGC/QB (14); PGC/WR (12-13); Co-OC/WR (10); WR (05-13) outhern Utah - OC/Quarterbacks/Recruiting Coord. (2003-04) Snow College – Running Backs (2002) )) – Graduate Assistant (Receivers (00-01); Linebackers (99))

#### e Coord./WR Fesi Sitake (Field)

018-present) – PGC/Wide Receivers (21-present); WR (18-20) Weber State (2014-17) - OC (16-17); PGC/WR (14-15)

#### Steve Clark (Booth)

**Darrell Funk (Field)** 

BYU - Tight Ends (2016-present) Weber State - Offensive Coordinator/Quarterbacks (2014-16) Southern Utah - Offensive Coordinator/Quarterbacks (2008-13) BYU - Graduate Assistant (Offensive Line/Special Teams (2005-07)) Utah - Defensive Assistant (2004) St. Mary's - Passing Game Coordinator (2003) Utah - Director of Operations (2002) Provo High School (1994-00) - OC (97-00); Assistant (94-96)

#### Kevin Clune (Field) Linebackers

BYU (2020-present)- LB (2021-present); Senior Defensive Analyst (2020) Memphis - Linebackers/Senior Defensive Assistant (2018-19) Oregon State - Defensive Coordinator/Linebackers (2016-17) Utah State - Defensive Coordinator/Linebackers (2015) Hawai'i - Defensive Coordinator/Linebackers (2014) Utah State - Linebackers (2009-13) Weber State (2005-08) - Assistant Head Coach (08); DC/Linebackers (05-08) Southern Utah - Defensive Coordinator/Linebackers (2003-04) Utah - Graduate Assistant (2001-02) Occidental College – Defensive Line (2000) Fullerton JC - Special Teams Coordinator/Linebackers (1996-99) Dos Pueblos (Calif.) HS - Linebackers (1993-94) Palma (Calif.) HS - Defensive Line/Receivers (1991)

#### **Offensive Line**

BYU - Offensive Line Coach (2021-present UTSA - Offensive Line Coach (2018-2019) Indiana State – Run Game Coordinator/Offensive Line Coach (2017) Purdue – Offensive Line Coach (2016) Akron - Run Game Coordinator/Offensive Line Coach (2015) Michigan - Offensive Line Coach (2011-14) San Diego State - Offensive Line Coach (2009-10 Ball State – Offensive Line Coach (2008) Colorado Stat - Offensive Line Coach (2004-07) Colorado State - Special teams Coordinator/Tight End Coach 2003 Northern Illinois - Tight End Coach (2002) Rhode Island - Defensive Coordinator (2000-01) Rhode Island – Offensive Line Coach (1998-99) Mesa State College - Offensive Coordinator/Offensive Line Coach (1995-97) Mesa State College – Offensive Line Coach (1993-94) Muskingum College – Defensive Coordinator/Defensive Line Coach (1991-92) Muskingum College – Defensive Line Coach (1990) Illinois – Graduate Assistant Coach (1988-89) Colorado State - Student Assistant Coach (1987)

#### Cornerbacks

BYU - Cornerbacks (2016-present) Southern Utah - Secondary Coach (2014-15) Whittier College - Graduate Assistant (Cornerbacks/Special Teams (2012-13))

#### **DE/Hybrids Preston Hadley (Field)**

BYU (2018-present) - DE/Hybrids (2021-present); Safeties (18-20) Weber State - Secondary, Recruiting Coordinator (2016-17) Santa Ana College - Cornerbacks, Kick/Punt Teams/Recruiting Coord. (2015) BYU - Graduate Assistant (Defensive Backs/Wide Receivers (2013-14))

#### **Running Backs** Harvey Unga (Field)

BYU, Running Backs (2020-present) BYU, Graduate Assistant - RB/WR/OL (2016-19)

Jernaro Gilford (Field)

g 🚺	

2016-	BYU	Head Coach
2015	Oregon State	Assistant HC/DC
2012-14	Utah	Assistant HC/DC/LB
2009-12	Utah	Def. Coordinator/LB
2005-08	Utah	Linebackers
2004	Southern Utah	Offensive Line/TE
2003	Southern Utah	Running Backs/TE
2002	BYU	GA-Defense
2001	Eastern Arizona	DB/Sp. Teams

	STAKE COACHING EXPERIENCE								
	2016-	BYU	Head Coach						
	2015	Oregon State	Assistant HC/E						
1	2012-14	Utah	Assistant HC/[						

HING EXPE	RIENCE	St
	Head Coach	BYU (1999-0
on State	Assistant HC/DC	
	Assistant HC/DC/LB	Pass Gam
	Def. Coordinator/LB	BYU (20
	Linebackers	Tight Ends
ern Utah	Offensive Line/TE	right Enus





KALANI SITAKE Head Coach - Field (kah-Lah-nee See-Tah-kay)



AARON RODERICK Offensive Coordinator/QB - Booth



ED LAMB Assistant Head Coach/Safeties/ Special Teams Coordinator - Field



FESI SITAKE Passing Game Wide receivers -Field



KEVIN CLUNE Linebackers- Field



DARRELL FUNK Offensive Line - Field



ILAISA TUIAKI Defensive Coordinator/DL - Booth (ee-LIE-suh Too-ee-ah-kee)



STEVE CLARK Tight ends - Booth



JERNARO GILFORD Cornerbacks - Field (Jer-nar-oh)



**PRESTON HADLEY** Defensive Ends/Hybrids - **Field** 



HARVEY UNGA Running Backs - Field (oon-gah)

# THE LAST TIME . . . (OFFENSE) - 19

TEAM DFFENSE SCORED 70 POINTS OR MORE: BYU: 2015, vs. Wagner (W, 70-6) Opp: 2001, vs. Hawaïi (L, 72-45)

SCORED 60-69 POINTS: BYU: 2021, vs. Virginia (W, 66-49) Opp: 2001, Hawai'i (L, 72-45)

SCORED 50-59 POINTS: BYU: 2022, at USF (W, 50-21) Opp: 2016, Toledo (W, 55-53)

**SCORED DOUBLE-DIGITS EVERY QUARTER:** BYU: 2020, 14, 28,14, 10 vs. North Alabama (W, 66-14) Opp: 2007, 14, 17, 14, 10 at Tulsa (L, 47-55)

TOUCHDOWNS ON THE FIRST TWO DRIVES: BYU: 2022, at USF (W, 50-21) Opp: 2019, vs. Washington (L, 45-19)

TOUCHDOWNS ON FIRST MULTIPLE DRIVES: BYU: 2020, vs. North Alabama (W, 66-14)--on first 6 drives BYU: 2021, vs. Idaho State (W, 59-14)--on first 5 drives BYU: 2021, vs. Virginia (W, 66-49)--on first 4 drives BYU: 2022, at. USF (W 50-21)--on first 3 drives

TOUCHDOWNS EACH DRIVE OF 1ST HALF: BYU: 2020, vs. North Alabama (W 66-14)

DID NOT SCORE A TOUCHDOWN: BYU: 2019, at SDSU (L, 13-3) Opp: 2020, at Navy (W, 55-3)

**TOTAL OFFENSE 600 YARDS OR MORE:** BYU: 2021, 734, Virginia (W, 66-49) Opp: 2016, 692 vs. Toledo (W, 55-53)

**TOTAL OFFENSE 500-599 YARDS:** BYU: 2022, at USF, 575 (W, 50-21) Opp: 2019, 521 at Utah State (W, 42-14)

TOTAL OFFENSE 200 YARDS OR LESS: BYU: 2018, 194, at Washington (L, 35-7) Opp: 2020. 181 vs. Troy (W, 48-7)

PASSING 500 YARDS OR MORE: BYU: 2007, 537 at Tulsa (L, 47-55) Opp: 2016, 505 vs. Toledo (W, 55-53)

PASSING 400-499 YARDS: BYU: 2020, 400 at Houston (W, 43-26) Opp: 2019, 493 vs Hawai'i (L, 38-34)

PASSING 300-399 YARDS: BYU: 2021, at Georgia Southern, 312 (W, 34-17) Opp: 2021, 372, Virginia (W, 66-49)

**PASSING 51-100 YARDS:** BYU: 2016, 96 vs. Wyoming (W, 24-21) Opp: 2019, 72 at USF (L, 27-23)

PASSING 50 YARDS OR LESS: BYU: 2003, 41 vs. Utah (L, 3-0) Opp: 2020, 30 at Navy (W, 55-3)

**PASSING 10 COMPLETIONS OR LESS:** BYU: 2016, 8 vs. Wyoming (W, 24-21) Opp: 2020, 4 at Navy (W, 55-3)

PASSING 6 TOUCHDOWNS OR MORE: BYU: 2012, 6 at New Mexico State (W, 50-14)

PASSING 5 TOUCHDOWNS OR MORE: BYU: 2020, 5 Idaho State (W, 59-14)

PASSING 4 TOUCHDOWNS OR MORE: BYU: 2020, 5 vs. North Alabama (W, 66-14)

**RUSHING 300 YARDS OR MORE:** BYU: 2022, 314, at USF (W, 50-21) Opp: 2021, 306 at Baylor (L, 38-24)

**RUSHING 250-299 YARDS:** BYU: 2020, 278 vs. North Alabama (W, 66-14) Opp: 2020, 281 at No. 14 Coastal Carolina (L, 22-17)

RUSHING 200-249 YARDS: BYU: 2021, 223, vs. UAB (Bowl) (L, 23-17) Opp: 2021, 210, USC (W, 35-31)

**RUSHING 51-100 YARDS:** BYU: 2020, 67 at Baylor (L, 38-24) Opp: 2021, 71, Idaho State, (W, 59-14) **RUSHING 50 YARDS OR LESS:** BYU: 2018, 39 vs. Utah State (L, 45-25) Opp: 2021, 22 at Utah State (W, 34-20)

RUSHING ZERO YARDS OR LESS: BYU: 2017, minus-5 vs. LSU (L, 27-0) Opp: 2012, minus-5 vs. WSU (W, 30-6)

**RUSHING 60 ATTEMPTS OR MORE:** BYU: 2014, 62 vs Houston (W, 33-25) Opp: 2010, 65 at Air Force (L, 14-35)

**RUSHING 50-59 ATTEMPTS:** BYU: 2019, 56 at USF (L, 27-23) Opp: 2020, 54 at No. 14 Coastal Carolina (L, 22-17)

**RUSHING 4 TOUCHDOWNS OR MORE:** BYU: 2021, 6 vs. Virginia (W, 66-49) BYU: 2020, 4 vs. LA Tech (W, 45-14) Opp: 2018, 4 at Washington (L, 35-7)

FIRST DOWNS 30 OR MORE: BYU: 2021, 36 vs. Virginia (W, 66-49) BYU: 2020, 30 vs. Texas State (W, 52-14) Opp: 2016, 35 at Mississippi State (L, 35-10)

**FIRST DOWNS 10 OR LESS:** BYU: 2018, 7 at Washington (L, 35-7) Opp: 2020, 10, Idaho State (W, 59-14)

THIRD-DOWN CONVERSION 70% OR MORE: BYU: 2011, 71% (10/14) vs. New Mexico St (W, 42-7) Opp: 2005, 78% (7/9) at Wyoming (W, 35-21)

THIRD-DOWN CONVERSION 75% OR MORE: BYU: 2011, 79% (11/14) at Oregon State (W, 38-28) Opp: 2018, 75% (9/12) at Washington (L, 35-7)

THIRD-DOWN CONVERSION 80% OR MORE: BYU: 2015, 89% vs. Wagner (W, 70-6)

**THIRD-DOWN CONVERSION 90% OR MORE:** BYU: 2010, 92% (12/13) vs. Colorado State (W, 49-10)

INDIVIDUAL OFFENSE ALL-PURPOSE 200-299 YARDS: BYU: 2021, T. Allgeier, 204, vs. UAB (Bowl) (L, 23-17) Opp: 2021, A. Smith, 202, at Baylor (L, 38-24)

#### ALL-PURPOSE 300 YARDS OR MORE: BYU: 2007, A. Collie 366 at Tulsa (L, 47-55)

ALL-PURPOSE 3 PLAYERS 100 YARDS OR MORE: BYU: 2021, T. Allgeier 291, P.Nacau 135, S.Nacua 114 vs. Virginia (W, 66-49)

BYU: 2020, D. Milne 155, G. Romney 138, L. Katoa 111 vs. Troy (W, 48-7)

Opp: 2022, B. Battie, 174, X.Weaver, 113, J. Horn Jr., 111 at USF (W, 50-21)

**ALL-PURPOSE 2 PLAYERS 100 YARDS OR MORE:** BYU: 2021, T. Allgeier, 138, P.Nacua, 103 (W, 34-17) Opp: 2021, USC, G. Bryant, 149, V. Malepeai, 108, (W, 35-31)

TOUCHDOWNS SCORED 4 OR MORE IN A

QUARTER: BYU: 1952, D. Felt (4 rushing) at San Jose State (L, 44-27) NCAA Record

TOUCHDOWNS SCORED 4 OR MORE IN A HALF: BYU: 2010, L. Ashworth (4 receiving) at CSU (W, 49-10)*

INDIVIDUAL PASSING PASSING 600 YARDS OR MORE: BYU: 1993, J. Walsh 619 at Utah State (L, 56-58) Opp: Never

PASSING 500-599 YARDS: BYU: 2007, M. Hall 537 at Tulsa (L, 55-47) Opp: 2016, L. Woodside 505 vs. Toledo (W, 55-53)

PASSING 400-499 YARDS: BYU: 2020, Z. Wilson 400 at Houston (W, 43-26) Opp: 2019, C. McDonald 493 vs. Hawai'i (L, 38-34)

PASSING NO TOUCHDOWNS: BYU: 2019, Z. Wilson vs. Hawai'i (L 38-34) Opp: 2021, T. McClain, USF (W, 35-27)

PASSING 25-29 COMPLETIONS: BYU: 2022, J. Hall 25 at USF (W, 50-21) Opp: 2019, C. McDonald 28 vs. Hawai'i (L, 38-34) PASSING 30-39 COMPLETIONS: BYU: 2020, Z. Wilson 35 at Houston (W, 43-26) Opp: 2021, G. Cruz 34 vs. Arizona (W, 24-16)

PASSING 40-49 COMPLETIONS: BYU: 2005, J. Beck 41 vs. Boston College (L, 3-20)

PASSING 50-59 ATTEMPTS: BYU: 2015, T. Mangum 53 vs. UConn (W, 30-13) Opp: 2014, J. Holman 51 at UCF (L, 31-24)

PASSING 60 ATTEMPTS OR MORE: BYU: 2014, C. Stewart 63 vs. NEV (L, 42-35)

PASSING 7 TOUCHDOWNS OR MORE: BYU: 2008, M. Hall 7 vs. UCLA (W, 59-0)

PASSING 6 TOUCHDOWNS: BYU: 2012, J. Lark 6 at New Mexico State (W, 50-14)

PASSING 5 TOUCHDOWNS: BYU: 2012, J. Lark 6 at New Mexico State (W, 50-14) Opp: 2016, L. Woodside 5 vs. Toledo (W, 55-53)

PASSING 4 TOUCHDOWNS: BYU: 2021, J. Hall vs. Idaho State (W, 59-14) Opp: 2021, B. Armstrong, vs. Vriginia (W, 66-49)

PASSING 3 TOUCHDOWNS: BYU: 2021, J. Hall vs. Virginia (W, 66-49)

Opp: 2019, S. Calvert vs. Liberty (W, 31-24)

NON-QB PASSING TOUCHDOWN: BYU: 2019, M. Simon 44-yards to M. Bushman vs. Liberty (W, 31-24)

INDIVIDUAL RECEIVING RECEIVING 150-199 YARDS: BYU: 2020, P. Nacua, 168, at Baylor (L, 38-24) Opp: 2019, J. Ward 159 vs. Hawai'i (L, 38-34)

RECEIVING 200 YARDS OR MORE:

BYU: 2008, D. Pitta 213 vs. Northern Iowa (W, 41-17)

RECEIVING 10-14 RECEPTIONS:

BYU: 2015, M. Juergens 10 vs. UConn (W, 30-13) Opp: 2020, Khalil Shakir 10 at Boise State (W, 51-17)

RECEIVING 15 RECEPTIONS OR MORE: BYU: 2014, M. Mathews 16 vs. NEV (L, 42-35)

**10 or MORE RECEIVERS WITH AT LEAST 1 CATCH:** BYU: 2022, 12 at USF, (W, 50-21) Opp: 2022, 10 at USF, (W, 50-21)

RECEIVING 3 TOUCHDOWNS:

BYU: 2020, D. Milne at Houston (W, 43-26) Opp: 2016, J. Johnson vs. Toledo (W, 55-53)

RECEIVING 4 TOUCHDOWNS OR MORE: BYU: 2012, C. Hoffman 5 at New Mexico State (W, 50-14)

RECEIVING 50-69 YARD TOUCHDOWN: BYU: 2021, N. Pau'u 67 yards from J. Hall vs. Arizona (W, 24-16) Opp: 2020, S. Harris 66 yards from L. Anthony vs. LA Tech (W, 45-14)

RECEIVING 70-79 YARD TOUCHDOWN:

BYU: 2020, D. Milne 78 at Houston (W, 43-26) Opp: 2021, D. Wicks, 70, Virginia (W, 66-49)

RECEIVING 80-YARD or more TOUCHDOWN: BYU: 2015. M. Juergens 84 vs. Boise State (W. 35-24)

**RECEIVING TWO 100-YARD RECEIVERS:** 

BYU: 2021, S.Nacua 107, P. Nacau 107, vs. Virginia (W, 66-49) BYU: 2021, G. Romney 119, P. Nacua 102 vs. USF (W, 24-16) Opp: 2019, J. Ward 159, J. Smart 142 vs. Hawai'i (L, 38-34)

INDIVIDUAL RUSHING RUSHING 20-29 CARRIES: BYU: 2021, T. Allgeier 27, vs. UAB (Bowl) (L, 23-17) Opp: 2021, V.Malepeai, 20 at USC (W, 35-31)

RUSHING 30-34 CARRIES: BYU: 2021, T. Allgeier 32 at Washington St. (W, 21-19) Opp: 2016, J. McNichols 20 @ Boise State (L, 28-27)

**RUSHING 35 CARRIES OR MORE:** BYU: 1976, J. Blanc 36 vs. Wyoming (L, 29-34) Opp: 2003, J. Jones 35 at Notre Dame (L, 33-14)

RUSHING 100-199 YARDS: BYU: 2022, C. Brooks, 135, at USF (W, 50-21) Opp: 2021, M Bernard 146 vs. No. 21 Utah (W, 26-17)

# THE LAST TIME . . . (DEFENSE, SPECIAL TEAMS, GENERAL) - 20

RUSHING 200 YARDS OR MORE: BYU: 2021, T. Allgeier, 266 vs. Virginia (W, 66-49) BYU: 2021, T. Allgeier, 218 at Utah State (W, 34-20) Opp: 2015, P. Perkins 220 at UCLA (L, 24-23)

 RUSHING THREE 100-YARD RUSHERS:
 BYU: 20

 BYU: 2001, L. Staley 142, B. Doman 116, B. McDonald 110; vs. Tulane
 Opp: 20

 (W. 70-35)
 Opp: 20

RUSHING TWO 100-YARD RUSHERS: BYU: 2016, J. Williams 170 & T. Hill 101 vs. West Virginia (L, 35-32) Opp: 2017, A. Williams 114 & N. Fitzgerald 103 at Miss. State (L, 35-10)

RUSHING 5 TOUCHDOWNS OR MORE: BYU: 2016, T. Allgeier, 5 vs. Virginia (W, 66-49) BYU: 2016, J. Williams 5 vs. Toledo (W, 55-53)

RUSHING 4 TOUCHDOWNS: BYU: 2018, Katoa 4 vs. New Mexico State (W 45-10) Opp: 2002, C. Harridge 4 Air Force (L, 52-9)

**RUSHING 3 TOUCHDOWNS:** BYU: 2021, T. Allgeier 3 vs. UAB (Bowl) (L, 23-17) Opp: 2014, P. Lynch 3 vs. Memphis (L, 55-48 20T)

RUSHING 50-69-YARD TOUCHDOWN: BYU: 2022, C. Brooks, 52 at USF (W, 50-21) Opp: 2021, D.McBride 64 UAB (Bowl) (L, 23-17)

**RUSHING 70-YARD TOUCHDOWN OR MORE:** BYU: 2022, P. Nacua, 75, at USF (W, 50-21) Opp: 2011, P. McCarty 82 yards vs. Idaho (W, 42-7)

TEAM DEFENSE TACKLES 90-99: BYU: 2021, 91 vs. Arizona (W, 24-16) Opp: 2016, 93 at Cincinnati (W, 20-3)

**TACKLES 100 OR MORE:** BYU: 2017, 107 at Mississippi State (L, 35-10) Opp: 2013, 117 at Houston (W, 47-46)

TACKLES 3 WITH DOUBLE-DIGITS: BYU: 2013, U. Unga 17, S. Hadley 12, A. Fua 12 vs. Boise State (W, 37-20) Opp: 2017, A. Ramseur 12, D. Sutton 10, J. Williams 10 at ECU (L, 33-17)

TACKLES 4 WITH DOUBLE-DIGITS: BYU: 2009, Denney 13, Johnson 11, Doman 11, Jorgensen 10 vs. Air Force (W, 38-21) Opp: 2013, Oliphant 16, Taylor 15, McDonald 13, Mathews 12, Stewart 10, McMillian 10 at HOU (W, 47-46)

SACKS 5 OR MORE: BYU: 2020, 5 at Navy (W, 55-3) Opp: 2021, 5 at Baylor (L, 38-24)

**TURNOVERS CAUSED 4-5:** BYU: 2019, 4 vs. No. 19 ASU (W, 27-17) Opp: 2019, 4 at SDSU (L, 13-3)

**TURNOVERS CAUSED 6 OR MORE:** BYU: 2016, 6 at Utah (L, 19-20) Opp: 2017, 7 at Utah State (L, 40-24)

INTERCEPTIONS 4 OR MORE: BYU: 2006, 4 vs. UNLV (W, 52-7) Opp: 2017, 4 vs. UMass (L, 16-10)

**FUMBLES RECOVERED 3-4:** BYU: 2017, 4 vs. San Jose State (W, 41-20) Opp: 2014, 3 at Boise State (L, 21-16)

FUMBLES RECOVERED 5 OR MORE: Opp: 2011, 6 vs. Utah (L, 54-10)

**FUMBLES FORCED 5 OR MORE:** BYU: 2008, 5 vs. Northern Iowa (W, 41-17) Opp: 2011, 7 vs. Utah (L, 54-10)

**SCORED A DEFENSIVE TOUCHDOWN:** BYU: 2022, INT at USF, (W, 50-21) Opp: 2019, FR vs. Washington (L, 45-19)

Opp: 2019, FR vs. washington (L, 45-19)

SCORED TWO DEFENSIVE TOUCHDOWNS: BYU: 2016, 2 INT returns at Boise State (L, 27-27) Opp: 2019, 2 INT returns vs. Utah (L, 30-12)

RETURNED AN INT FOR A TOUCHDOWN: BYU: 2022, INT at USF, (W, 50-21) (Max Tooley, 33 yards) Opp: 2019, vs. Utah (L, 30-12)

RETURNED TWO INTS FOR TOUCHDOWNS: BYU: 2016, Fred Warner & Dayan Lake at Boise State (L, 28-27) Opp: 2019, F. Bernard & J. Blackmon vs. Utah (L, 30-12) FUMBLE RECOVERY/RETURN FOR TD: BYU: 2018, vs. Cal (L, 21-18) Opp: 2019, vs. Washington (L, 45-19)

**SAFETY WAS SCORED:** BYU: 2022, at USF, (W, 50-21) Opp: 2021, vs. Arizona (W, 24-16)

INDIVIDUAL DEFENSE TACKLES 15 OR MORE: BYU: 2021, K. Pili 17 vs. Arizona (W, 24-16) Opp: 2021, N. Jackson, 16 Virginia. (W, 66-49)

TACKLES FOR LOSS 4 OR MORE: BYU: 2015, B. Kaufusi 4 vs. Fresno State (W 52-10) Opp: 2014, T. Plummer 4.5 at UCF (L, 31-24)

SACKS 2: BYU: 2020, E. Tuioti-Mariner vs. N. Alabama (w, 66-14) Opp: 2019, A. Grier 2 at USF (L, 27-23)

SACKS 3: BYU: 2020, T. Batty 3 vs. LA Tech (W, 45-14) Opp: 2014, M. Brown 3 at Texas (W, 41-7)

SACKS 4 OR MORE: BYU: 1999, S. Gali 4 vs. New Mexico (W, 31-7) Opp: 2008, J. Hughes 4 vs. TCU (L, 32-7)

INTERCEPTION RETURNED FOR A TD: BYU: 2022, M. Tooley, at USF, (W, 50-21) Opp: 2019, J. Blackmon vs. Utah (L, 30-12)

INTERCEPTIONS 2: BYU: 2021, J. Robinson at Georgia Southern (W, 34-17) Opp: 2019, K. Bethley vs Hawai'i (L, 38-34)

INTERCEPTIONS 3 OR MORE: BYU: 2015, K. Nacua vs. Boise State (W, 35-24) Opp: 2017, J. Davis at Utah State (L, 40-24)

FUMBLE WAS RETURNED FOR A TD: BYU: 2018, D. Ghanwoloku vs. Cal (L, 21-18) Opp: 2019, B. Wellington vs. Washington (L, 45-19)

FUMBLE FORCED 2: BYU: 2015, B. Kaufusi 2 at Missouri (L, 20-16) Opp: 2012, K. Smith 2 at San Jose State (L, 20-14)

FUMBLE RECOVERIES 3 OR MORE: BYU: 2005, J. Luettgerodt at Wyoming (W, 35-21)

**SPECIAL TEAMS SCORED 15 OR MORE POINTS KICKING:** BYU: 2013, J. Sorensen 16 vs. Texas (W, 40-21) Opp: 2014, I. Frye 15 vs. UVa (W, 41-33)

FIELD GOAL 40-49 YARDS: BYU: 2021, J. Oldroyd, 48, at Baylor (L, 38-24) Opp: 2021, C. Coles, 45 at Utah State (W, 34-20)

FIELD GOAL 50 YARDS OR MORE: BYU: 2020, J. Olydroyd 54 yards vs. Troy (W, 48-7) Opp: 2021, C. Coles, 52 at Utah State (W, 34-20)

FIELD GOAL 54 OR YARDS: BYU: 2020, J. Olydroyd 54 yards vs. Troy (W, 48-7)

FIELD GOAL BLOCK: BYU: 2018, C. Kaufusi vs McNeese (W 30-3) Opp: 2016, D. Grant, USF (vs. J. Smith, BYU) (W, 35-27)

FIELD GOAL BLOCKED FOR A TOUCHDOWN: BYU: 2001, R. Denney at SDSU (W, 59-21)

FIELD GOALS 4 OR MORE CONVERTED: BYU: 2018, S. Southam 4 vs. Arizona (W, 28-23) Opp: 2017, M. Gay 4 vs. Utah (L, 19-13)

FIELD GOAL GAME-WINNING: BYU: 2018, vs. Wisconsin (W, 24-21) Opp: 2006, at Arizona (L, 16-13)

PAT 10 OR MORE CONVERTED: BYU: 2001, M. Payne 10 vs. Tulane (W, 70-35) 2015, T. Samson 10 vs. Wagner (W, 70-6)

BLOCKED A PAT: BYU: 2015, L. Taele, vs. Wagner (W 70-6) Opp: 2012, B. Yap vs. Hawaii (W, 47-0)

TWO-POINT PAT WAS CONVERTED: BYU: 2021, J. Hall pass to L. Katoa vs. Arizona (W,24-16) Opp: 2021, G. Cruz pass to B. Casteel vs. Arizona (W, 24-16) KICKOFF RETURN TEAM 150 YARDS OR MORE: BYU: 2011, 167 vs. TCU (L, 38-28) Opp: 2022, 239, at USF (W, 50-21) Opp: 2014, 166 vs. Memphis (L, 55-48, 2)T)

KICKOFF RETURN 100 TOTAL YARDS OR MORE: BYU: 2016, A. Hifo 148 vs. Toledo (W, 55-53) Opp: 2022, B. Battie, 150, at USF (W, 50-21)

KICKOFF RETURN 50-99 YARDS: BYU: 2016, A. Hifo 66 vs. Wyoming (W, 24-21) Opp: 2022, J. Horn Jr., 89, at USF (W, 50-21)

KICKOFF RETURN 100 YARDS: BYU: 1996, J. Dye vs. UTEP (W, 40-18)

KICKOFF RETURN FOR A TOUCHDOWN: BYU: 2014, A. Hine vs. UVa (W, 41-33)

Opp: 2022, J. Horn Jr., 89, at USF (W, 50-21) Opp: 2013, J. Ross vs. Washington (L, 31-16)

PUNT RETURN TEAM 100 YARDS OR MORE: BYU: 2013, 107 vs. Mid. Tenn. (W, 37-10)

**PUNT RETURN FOR A TD:** BYU: 2013, J. Falslev vs. MTSU (W, 37-10) Opp: 2019, A. Fuller vs. Washington (L, 45-19)

**PUNT WAS BLOCKED:** BYU: 2021, by K. Hill, Idaho State (W, 59-14) Opp: 2015, by T. HIcks vs. ECU (W, 45-38)

PUNT BLOCKED FOR A TOUCHDOWN: BYU: 2021, by K. Hill, Idaho State (W, 59-14) Opp: 2015, by T. Hicks (rec. by Y. Bowden for TD) vs. ECU (W, 45-38)

PUNT 60-69 YARDS: BYU: 2021, R. Rehkow 64 vs. Idaho State (W, 59-14) Opp: 2021, K. Ryan, 65, Idaho State (W, 59-14)

PUNT 70-79 YARDS: BYU: 2015, J. Linehan 77 at Nebraska (W, 33-28. Opp: 2011, T. Campbell 73 at Ole Miss (W, 14-13)

PUNT 80 YARDS OR MORE: BYU: 2021, R. Rehkow 83 vs. No. 19 ASU (W, 27-17)

**PUNT AVERAGE 50 OR MORE (min. 3):** BYU: 2021, R. Rehkow 52.0 vs. Idaho State (W, 59-14) Opp: 2021, J. Finn 53.7 vs. UVa (W, 66-39)

**DID NOT PUNT DURING ENTIRE GAME:** BYU: 2015, vs. Wagner (W 70-6)

**GENERAL DEFEATED A RANKED OPPONENT:** BYU: 2021, vs. No. 19 ASU (W, 27-17) Opp: 2021, at Baylor over No. 19 BYU (L, 38-24)

THE LAST TIME OVERTIME WAS PLAYED: BYU: 2019, vs. USC (W, 30-27)

TEAM WAS AHEAD AT HALF AND LOST: BYU: 2019, at USF (ahead 16-7 and lost 27-23) Opp: 2021, Virginia (ahead 42-38 and lost 66-49)

SHUTOUT BY OPPONENT IN FIRST HALF: BYU: 2018, at Washington (L, 35-7) Opp: 2020, at Navy (W, 55-3)

**SHUTOUT BY OPPONENT IN SECOND HALF:** BYU: 2017, vs. Boise State (L, 24-7) Opp: 2020, vs. SDSU (W, 28-14)

**SHUTOUT BY OPPONENT:** BYU: 2017, vs. LSU (L, 27-0) Opp: 2014, Savannah State (W 64-0)

**PENALTIES 10 OR MORE:** BYU: 2019, 12 vs. Idaho State (W, 42-10) Opp: 2021, 16 vs. No. 19 ASU (W, 27-17)

**PENALTY YARDS 100 OR MORE:** BYU: 2016, 112 at Utah (L, 19-20) Opp: 2021, 121 vs. No. 19 ASU (W, 27-17)

**PENALTIES 1 OR LESS:** BYU: 2020, at Navy (W, 55-3) Opp: 2020, UTSA (W, 27-20)

NO TURNOVERS: BYU: 2021, at Utah State (W, 34-20) Opp: 2020, at Houston (W, 43-26) 4 TURNOVERS: BYU: 2021, Boise St. (L, 26-17) TIME OF POSSESSION 40 MINUTES OR MORE: BYU: 2020, 40.07 vs. Troy (W, 48-7)





# **Team Results**

Date	Opponent		Score	Overall	Conf	Time	Attend
09/03/2022	at South Fla.	W	50-21	1-0	0-0	3:16	31521





# **Team Statistics**

	BYU	OPP
Scoring	50	21
Points per game	50.0	21.0
Points Off Turnovers	7	0
First Downs	27	12
Rushing	12	6
Passing	15	6
Penalty	0	0
Rushing Yardage	312	121
Yards gained rushing	328	121
Yards lost rushing	16	0
Rushing attempts	37	26
Average per rush	8.4	4.7
Average per game	312.0	121.0
TDs Rushing	3	2
Passing Yardage	261	172
Comp-Att-Int	25-32-1	17-30-1
Average per pass	8.2	5.7
Average per catch	10.4	10.1
Average per game	261.0	172.0
TDs Passing	2	0
Total offense	573	293
Total plays	69	56
Average per play	8.3	5.2
Average per game	573.0	293.0
Kick returns: #-Yards	1-19	8-239
Punt returns: #-Yards	1-7	0-0
Int returns: #-Yards	1-0	1-12
Kick return average	19.0	29.9
Punt return average	7.0	0.0
Int return average	0.0	12.0
Fumbles-Lost	1-0	1-0
Penalties-Yards	4-35	3-25
Average per game	35.0	25.0
Punts-Yards	2-72	4-164
Average per punt	36.0	41.0
Net punt average	36.0	39.3
Kickoffs-Yards	9-502	5-334
Average per kick	55.8	66.8
Net kick average	29.2	43.2
Time of possession / game	34:43	25:17
3rd-down conversion	7/13	3/12
3rd-down pct	54%	25%
4rd-down conversion	2/2	2/4





# 2022-23 BYU Football Overall Team Statistics All games

	BYU	OPP
4rd-down pct	100%	50%
Sacks by-Yards	1-0	1-1
Misc Yards	0	0
Touchdowns scored	6	3
Field goals - attempts	2-2	0-0
On-Side kicks	0-0	0-0
Red-zone scores	(4-5) 80%	(2-3) 67%
Red-zone touchdowns	(2-5) 40%	(2-3) 67%
PAT-attempts	(6-6) 100%	(3-3) 100%
2-point conversion-attempts	(0-0) 0%	(0-0) 0%
Attendance	0	31521
Games / Avg per game	0/0	1/31521
Neutral site games	-	0/0

# Score by Periods

Team	1st	2nd	3rd	4th	ОТ	тот
BYU	28	10	9	3	0	50
Opponents	0	7	14	0	0	21





------

### **Team Results**

## Game Records

Date	Opponent		Score	Att.
09/03/2022	at South Fla.	W	50-21	31521
	6			

# Rushing

Player	gp	att	gain	loss	net	avg	td	lg	avg/g
Christopher Brooks	1	13	141	6	135	10.4	1	52	135.0
Puka Nacua	1	3	80	4	76	25.3	2	75	76.0
Lopini Katoa	1	10	55	0	55	5.5	0	12	55.0
Jackson McChesney	1	3	33	0	33	11.0	0	28	33.0
Jaren Hall	1	5	16	1	15	3.0	0	8	15.0
Miles Davis	1	2	3	4	-1	-0.5	0	3	-1.0
Team	1	1	0	1	-1	-1.0	0	0	-1.0
Total	1	37	328	16	312	8.4	3	75	312.0
Opponents	1	26	121	0	121	4.7	2	13	121.0

# Passing

Player	gp	effic	comp-att-int	pct	yds	td	lg	avg/g
Jaren Hall	1	161.0	25-32-1	78.1	261	2	22	261.0
Total	1	161.0	25-32-1	78.1	261	2	22	261.0
Opponents	1	98.2	17-30-1	56.7	172	0	50	172.0

# Receiving

Player	gp	no.	yds	avg	td	lg	avg/g
Kody Epps	1	4	26	6.5	0	11	26.0
Brayden Cosper	1	3	27	9.0	0	14	27.0
Masen Wake	1	3	9	3.0	0	10	9.0
Dallin Holker	1	3	39	13.0	1	19	39.0
Chase Roberts	1	3	41	13.7	0	19	41.0
Lopini Katoa	1	2	21	10.5	0	12	21.0
Isaac Rex	1	2	23	11.5	0	16	23.0
Keanu Hill	1	1	21	21.0	1	21	21.0
Miles Davis	1	1	11	11.0	0	11	11.0
Christopher Brooks	1	1	2	2.0	0	2	2.0
Puka Nacua	1	1	22	22.0	0	22	22.0
Terence Fall	1	1	19	19.0	0	19	19.0
Total	1	25	261	10.4	2	22	261.0
Opponents	1	17	172	10.1	0	50	172.0

Overall	Home	Away	Neutral
1-0	0-0	1-0	0-0
0-0	0-0	0-0	0-0
1-0	0-0	1-0	0-0
	1-0 0-0	1-0 0-0 0-0 0-0	1-0         0-0         1-0           0-0         0-0         0-0

## **Team Statistics**

	BYU	OPP
First Downs	27	12
Rushing	12	6
Passing	15	6
Penalty	0	0
Rushing Yardage	312	121
Rushing attempts	37	26
Average per rush	8.4	4.7
Average per game	312.0	121.0
TDs Rushing	3	2
Passing Yardage	261	172
Comp-Att-Int	25-32-1	17-30-1
Average per pass	8.2	5.7
Average per catch	10.4	10.1
Average per game	261.0	172.0
TDs Passing	2	0
Total offense	573	293
Average per play	8.3	5.2
Average per game	573.0	293.0
Kick returns: #-Yards	1-19	8-239
Punt returns: #-Yards	1-7	0-0
Int returns: #-Yards	1-0	1-12
Fumbles-Lost	1-0	1-0
Penalties-Yards	4-35	3-25
Punts-Avg	2-36.0	4-41.0
Time of possession / game	34:43	25:17
3rd-down conversion	7/13	3/12
4rd-down conversion	2/2	2/4
PAT-attempts	(6-6) 100%	(3-3) 100%
2-point conversion-attempts	(0-0) 0%	(0-0) 0%

# Interceptions

-	1				
Player	no.	yds	avg	td	lg
Max Tooley	1	0	0.0	1	0
Total	1	0	0.0	1	0
Opponents	1	12	12.0	0	12





# 2022-23 BYU Football Combined Team Statistics All games

### **Field Goals**

Playe r	fg	pct.	01-19	20-29	30-39	40-49	50-99	lg	blk
Jacob Oldro yd	2-2	100.0	0-0	0-0	2-2	0-0	0-0	39	0
Oppo nent s	0-0	0.0	0-0	0-0	0-0	0-0	0-0	0	0

# Punting

Player	no.	yds	avg	lg	tb	fc	i20	50+	blk
Ryan Rehkow	2	72	36.0	37	0	0	2	0	0
Total	2	72	36.0	37	0	0	2	0	0
Opponents	4	164	41.0	52	0	2	1	1	0

### **Punt Returns**

Player	no.	yds	avg	td	lg
Talmage Gunther	1	7	7.0	0	7
Total	1	7	7.0	0	7
Opponents	0	0	0.0	0	0

# Scoring

			PAT							
Player	td	fg	kick	rush	rcv	pass	dxp	saf	pts	
Puka Nacua	2	-	-	-	-	-	-	-	12	
Jacob Oldroyd	-	2-2	6-6	-	-	-	-	-	12	
Max Tooley	1	-	-	-	-	-	-	-	6	
Keanu Hill	1	-	-	-	-	-	-	-	6	
Christopher Brooks	1	-	-	-	-	-	-	-	6	
Dallin Holker	1	-	-	-	-	-	-	-	6	
Total	6	2-2	6-6	0	0	0	0	1	50	
Opponents	3	0-0	3-3	0	0	0	0	0	21	

### **Score by Periods**

Team	1st	2nd	3rd	4th	ОТ	тот
BYU	28	10	9	3	0	50
Opponents	0	7	14	0	0	21

## **Kick Returns**

Player	no.	yds	avg	td	lg
Talmage Gunther	1	19	19.0	0	19
Total	1	19	19.0	0	19
Opponents	8	239	29.9	1	89

### **All Purpose**

Player	g	rush	rcv	pr	kr	ir	total	avg/g
Christopher Brooks	1	135	2	0	0	0	137	137.0
Puka Nacua	1	76	22	0	0	0	98	98.0
Lopini Katoa	1	55	21	0	0	0	76	76.0
Chase Roberts	1	0	41	0	0	0	41	41.0
Dallin Holker	1	0	39	0	0	0	39	39.0
Jackson McChesney	1	33	0	0	0	0	33	33.0
Brayden Cosper	1	0	27	0	0	0	27	27.0
Talmage Gunther	1	0	0	7	19	0	26	26.0
Kody Epps	1	0	26	0	0	0	26	26.0
Isaac Rex	1	0	23	0	0	0	23	23.0
Keanu Hill	1	0	21	0	0	0	21	21.0
Terence Fall	1	0	19	0	0	0	19	19.0
Jaren Hall	1	15	0	0	0	0	15	15.0
Miles Davis	1	-1	11	0	0	0	10	10.0
Masen Wake	1	0	9	0	0	0	9	9.0
Total	1	312	261	7	19	0	599	599.0
Opponents	1	121	172	0	239	12	544	544.0

## **Total Offense**

Player	g	plays	rush	pass	total	avg/g
Jaren Hall	1	37	15	261	276	276.0
Christopher Brooks	1	13	135	0	135	135.0
Puka Nacua	1	3	76	0	76	76.0
Lopini Katoa	1	10	55	0	55	55.0
Jackson McChesney	1	3	33	0	33	33.0
Miles Davis	1	2	-1	0	-1	-1.0
Total	1	69	312	261	573	573.0
Opponents	1	56	121	172	293	293.0

# **Team Defense**

	Tackles	Sacks	Pass defense	Fumbles	blkd	
## Player gp	ua a tot tfl/yds	no-yds	int-yds brup qbh	fr-yds ff	kick saf	





# 2022-23 BYU Football Combined Team Statistics All games

				Та	ckles	;	Sacks	Pass	defens	se	Fumble	es	blk	d
##	Player	gp	ua	а	tot	tfl/yds	no-yds	int-yds	brup	qbh	fr-yds	ff	kick	saf
20	Jacob Boren	1	4	2	6	1-0	1-0							
2	Ben Bywater	1	2	3	5				1					
49	Payton Wilgar	1	3	2	5									
31	Max Tooley	1	4	1	5			1-0						
11	Gabe Jeudy-Lally	1	4		4									
0	Jakob Robinson	1	4		4									
41	Keenan Pili	1		3	3	0.5-2								
95	Caden Haws	1	1	2	3	0.5-1								
22	Ammon Hannemann	1	1	2	3									
27	Tavita Gagnier	1	1	2	3				1					
34	Josh Wilson	1	1	1	2									
10	Morgan Pyper	1		2	2									
12	Malik Moore	1	1	1	2									
53	Fisher Jackson	1	1	1	2									
5	D'Angelo Mandell	1	1	1	2									
57	Josh Larsen	1		1	1									
93	Blake Mangelson	1	1	•	1									
94	John Nelson	1	1		1							•		
13	Masen Wake	1	1		1									
18	Kaleb Hayes	1		1	1									
92	Tyler Batty	1	1		1									
51	Alden Tofa	1	1		1									
98	Gabe Summers	1		1	1									
91	Earl Tuioti-Mariner	1	1		1									
13	Jackson Kaufusi	1		1	1									
26	Ethan Slade	1		1	1									
	Totals	1	34	28	62	2-3	1-0	1-0	2	0	0-0	0	0	1
	Opponents	1	47	18	65	7-19	1-1	1-12	2	1	0-0	1	0	0





# Rushing

Player	gp	att	gain	loss	net	avg	td	lg	avg/g
Christopher Brooks	1	13	141	6	135	10.4	1	52	135.0
Lopini Katoa	1	10	55	0	55	5.5	0	12	55.0
Jaren Hall	1	5	16	1	15	3.0	0	8	15.0
Jackson McChesney	1	3	33	0	33	11.0	0	28	33.0
Puka Nacua	1	3	80	4	76	25.3	2	75	76.0
Miles Davis	1	2	3	4	-1	-0.5	0	3	-1.0
Team	1	1	0	1	-1	-1.0	0	0	-1.0
Total	1	37	328	16	312	8.4	3	75	312.0
Opponents	1	26	121	0	121	4.7	2	13	121.0

# **Punt Returns**

Player	no.	yds	avg	td	lg
Talmage Gunther	1	7	7.0	0	7
Total	1	7	7.0	0	7
Opponents	0	0	0.0	0	0

# Interceptions

Player	no.	yds	avg	td	lg
Max Tooley	1	0	0.0	1	0
Total	1	0	0.0	1	0
Opponents	1	12	12.0	0	12

# Passing

Player	gp	effic	comp-att-int	pct	yds	td	lg	avg/g
Jaren Hall	1	161.0	25-32-1	78.1	261	2	22	261.0
Total	1	161.0	25-32-1	78.1	261	2	22	261.0
Opponents	1	98.2	17-30-1	56.7	172	0	50	172.0

# **Kick Returns**

Player	no.	yds	avg	td	lg
Talmage Gunther	1	19	19.0	0	19
Total	1	19	19.0	0	19
Opponents	8	239	29.9	1	89

# Receiving

Player	gp	no.	yds	avg	td	lg	avg/g
Kody Epps	1	4	26	6.5	0	11	26.0
Brayden Cosper	1	3	27	9.0	0	14	27.0
Masen Wake	1	3	9	3.0	0	10	9.0
Dallin Holker	1	3	39	13.0	1	19	39.0
Chase Roberts	1	3	41	13.7	0	19	41.0
Lopini Katoa	1	2	21	10.5	0	12	21.0
Isaac Rex	1	2	23	11.5	0	16	23.0
Keanu Hill	1	1	21	21.0	1	21	21.0
Miles Davis	1	1	11	11.0	0	11	11.0
Christopher Brooks	1	1	2	2.0	0	2	2.0
Puka Nacua	1	1	22	22.0	0	22	22.0
Terence Fall	1	1	19	19.0	0	19	19.0
Total	1	25	261	10.4	2	22	261.0
Opponents	1	17	172	10.1	0	50	172.0

# **Fumble Returns**

Player	no.	yds	avg	td	lg
Total	0	0	0.0	0	0
Opponents	0	0	0.0	0	0





# 2022-23 BYU Football Individual Statistics All games

### Scoring

				PA	T				
Player	td	fg	kick	rush	rcv	pass	dxp	saf	pts
Puka Nacua	2	-	-	-	-	-	-	-	12
Jacob Oldroyd	-	2-2	6-6	-	-	-	-	-	12
Max Tooley	1	-	-	-	-	-	-	-	6
Keanu Hill	1	-	-	-	-	-	-	-	6
Christopher Brooks	1	-	-	-	-	-	-	-	6
Dallin Holker	1	-	-	-	-	-	-	-	6
Total	6	2-2	6-6	0	0	0	0	1	50
Opponents	3	0-0	3-3	0	0	0	0	0	21

Total Offense						
Player	g	plays	rush	pass	total	avg/g
Jaren Hall	1	37	15	261	276	276.0
Christopher Brooks	1	13	135	0	135	135.0
Puka Nacua	1	3	76	0	76	76.0
Lopini Katoa	1	10	55	0	55	55.0
Jackson McChesney	1	3	33	0	33	33.0
Miles Davis	1	2	-1	0	-1	-1.0
Team	1	0	-1	0	-1	-1.0
Total	1	69	312	261	573	573.0
Opponents	1	56	121	172	293	293.0

# **Field Goals**

Player	fg	pct.	01-19	20-29	30-39	40-49	50-99	lg b	λk
Jacob Oldroyd	2-2	100.0	0-0	0-0	2-2	0-0	0-0	39	0
Opponents	0-0	0.0	0-0	0-0	0-0	0-0	0-0	0	0

# Punting

-									
Player	no.	yds	avg	lg	tb	fc	i20	50+	blk
Ryan Rehkow	2	72	36.0	37	0	0	2	0	0
Total	2	72	36.0	37	0	0	2	0	0
Opponents	4	164	41.0	52	0	2	1	1	0

### **FG Sequence**

Team Name	BYU	Opponents
South Fla.	(39),(37)	

Numbers in (parentheses) indicate field goal was made

# Kickoffs

	Player	no.	yds	avg	tb	ob	retn	net	ydln
-	Jacob Oldroyd	9	502	55.8	0	0			
	Total	9	502	55.8	0	0	8	29.2	35
	Opponents	5	334	66.8	3	0	1	43.2	21

# **All Purpose**

Player	g	rush	rcv	pr	kr	ir	total	avg/g
Christopher Brooks	1	135	2	0	0	0	137	137.0
Puka Nacua	1	76	22	0	0	0	98	98.0
Lopini Katoa	1	55	21	0	0	0	76	76.0
Chase Roberts	1	0	41	0	0	0	41	41.0
Dallin Holker	1	0	39	0	0	0	39	39.0
Jackson McChesney	1	33	0	0	0	0	33	33.0
Brayden Cosper	1	0	27	0	0	0	27	27.0
Talmage Gunther	1	0	0	7	19	0	26	26.0
Kody Epps	1	0	26	0	0	0	26	26.0
Isaac Rex	1	0	23	0	0	0	23	23.0
Keanu Hill	1	0	21	0	0	0	21	21.0
Terence Fall	1	0	19	0	0	0	19	19.0
Jaren Hall	1	15	0	0	0	0	15	15.0
Miles Davis	1	-1	11	0	0	0	10	10.0
Masen Wake	1	0	9	0	0	0	9	9.0
Team	1	-1	0	0	0	0	-1	-1.0
Total	1	312	261	7	19	0	599	599.0
Opponents	1	121	172	0	239	12	544	544.0





# 2022-23 BYU Football Overall Defense Statistics All games

# **Team Defense**

				Та	ckles	6	Sacks	Pass	defen	se	Fumble	es	blk	d
##	Player	gp	ua	а	tot	tfl/yds	no-yds	int-yds	brup	qbh	fr-yds	ff	kick	saf
20	Jacob Boren	1	4	2	6	1-0	1-0				•		•	
2	Ben Bywater	1	2	3	5				1					
49	Payton Wilgar	1	3	2	5									
31	Max Tooley	1	4	1	5			1-0					•	
11	Gabe Jeudy-Lally	1	4		4									
0	Jakob Robinson	1	4	•	4		•				•			
95	Caden Haws	1	1	2	3	0.5-1					•		•	
27	Tavita Gagnier	1	1	2	3				1					
41	Keenan Pili	1		3	3	0.5-2					•		•	
22	Ammon Hannemann	1	1	2	3								•	
10	Morgan Pyper	1		2	2									
53	Fisher Jackson	1	1	1	2		•				•			
12	Malik Moore	1	1	1	2						•		•	
5	D'Angelo Mandell	1	1	1	2						•			
34	Josh Wilson	1	1	1	2	•	•							
94	John Nelson	1	1	•	1	•	•						•	
13	Masen Wake	1	1		1									
92	Tyler Batty	1	1		1	•	•							
91	Earl Tuioti-Mariner	1	1	•	1	•	•				•		•	
13	Jackson Kaufusi	1		1	1					•				
98	Gabe Summers	1		1	1						•			
57	Josh Larsen	1		1	1								•	
26	Ethan Slade	1		1	1						•			
51	Alden Tofa	1	1	•	1		•				•			
93	Blake Mangelson	1	1		1									
18	Kaleb Hayes	1		1	1									
	Totals	1	34	28	62	2-3	1-0	1-0	2	0	0-0	0	0	1
	Opponents	1	47	18	65	7-19	1-1	1-12	2	1	0-0	1	0	0





# 2022-23 BYU Football Team Game-by-Game All games

			Rush	ing	I	R	eceiv	ving	g	Pass	ing			Kic	k Re	tur	ns		Pun etur		tot
Date	Opponent	no.	yds	td	lg	no.	yds	td	lg	cmp-att-int	yds	td	lg	no.	yds	td	lg	no.	yds	td lg	off
09/03/2022	at South Fla.	37	312	3	75	25	261	2	22	25-32-1	261	2	22	1	19	0	19	1	7	0 7	573
BYU		37	312	3	75	25	261	2	22	25-32-1	261	2	22	1	19	0	19	1	7	0 7	573
Opponents	26	121	2	13	17	172	0	50	17-30-1	172	0	50	8	239	1	89	0	0	0 0	293	

# **BYU Averages**

Games	Avg/ rush	Avg/ catch	Pass effic	KR avg	PR avg	All purpose avg/game	Total offense avg/game
1	8.4	10.4	161.0	19.0	7.0	599.0	573.0

			Т	ackle	s	Sacks	Fu	mble	Pass I	Defe	nse	blkd	at	PAT tempt	ts		off
Date	Opponent	ua	а	total	tfl-yds	no-yds	ff	fr-yds	int-yds	qbh	brup	kick	kick	rush	rcv	saf	t/o pt
09/03/2022	at South Fla.	34	28	62	2.0-3	1-0	0	0-0	1-0	0	2	0	6-6	0	0	1	7 50
BYU		34	28	62	2.0-3	1-0	0	0-0	1-0	0	2	0	6-6	0	0	1	7 50
Opponents	5	47	18	65	7.0-19	1-1	1	0-0	1-12	1	2	0	3-3	0	0	0	0 21

					Punt	ing					Field	d Goa	ls		Kic	koffs	
Date	Opponent	yds	avg	long	blkd t	tb 1	fc	50+	i20	md-att	long	blkd	no.	yds	avg t	b ob	
09/03/2022	at South Fla.	2	72	36.0	37	0	0	0	0	2	2-2	39	0	9	502	55.8	0 0
BYU		2	72	36.0	37	0	0	0	0	2	2-2	39	0	9	502	55.8	0 0
Opponents	9/03/2022 at South Fla. <b>YU</b>		164	41.0	52	0	0	2	1	1	0-0	0	0	5	334	66.8	30





# 2022-23 BYU Football Opponents Game-by-Game All games

	RushingDateOpponentno.ydstd9/03/2022at South Fla.261212				I	R	ecei	ving	g	Pass	sing			Kic	k Re	tur	ns	R	Pun etur		tot
Date	Opponent	no.	yds	td	lg	no.	yds	td	lg	cmp-att-int	yds	td	lg	no.	yds	td	lg	no.	yds	td Ig	off
09/03/2022	at South Fla.	26	121	2	13	17	172	0	50	17-30-1	172	0	50	8	239	1	89	0	0	0 0	293
Opponents	;	26	121	2	13	17	172	0	50	17-30-1	172	0	50	8	239	1	89	0	0	0 0	293
BYU		37	312	3	75	25	261	2	22	25-32-1	261	2	22	1	19	0	19	1	7	0 7	573

# **Opponents Averages**

Games	Avg/ rush	Avg/ catch	Pass effic	KR avg	PR avg	All purpose avg/game	Total offense avg/game
1	4.7	10.1	98.2	29.9	0.0	544.0	293.0

			Т	ackle	s	Sacks	Fu	mble	Pass I	Defe	nse	blkd	at	PAT tempt	s	off	
Date	Opponent	ua	а	total	tfl-yds	no-yds	ff	fr-yds	int-yds	qbh	brup	kick	kick	rush i	rcv	saf t/o p	pts
09/03/2022	at South Fla.	47	18	65	7.0-19	1-1	1	0-0	1-12	1	2	0	3-3	0	0	0 0	21
Opponents	5	47	18	65	7.0-19	1-1	1	0-0	1-12	1	2	0	3-3	0	0	00	21
BYU		34	28	62	2.0-3	1-0	0	0-0	1-0	0	2	0	6-6	0	0	17	50

	Date         Opponent         no.         yds         avg         long         blkd         tb         fc         50+           09/03/2022         at South Fla.         4         164         41.0         52         0         0         2         1												ls		Kic	koffs		
Date	Opponent	no.	yds	avg	long	blkd	tb	fc	50+	i20	md-att	long	blkd	no.	yds	avg	tb	ob
09/03/2022	at South Fla.	4	164	41.0	52	0	0	2	1	1	0-0	0	0	5	334	66.8	3	0
Opponents		4	164	41.0	52	0	0	2	1	1	0-0	0	0	5	334	66.8	3	0
BYU		2	72	36.0	37	0	0	0	0	2	2-2	39	0	9	502	55.8	0	0



## BYU - Game Highs

RUSHES         37         at South Fla. (09/03/2022)           YARDS RUSHING         312         at South Fla. (09/03/2022)           YARDS PER RUSH         8.4         at South Fla. (09/03/2022)           TD RUSHES         3         at South Fla. (09/03/2022)           PASS ATTEMPTS         32         at South Fla. (09/03/2022)           PASS COMPLETIONS         25         at South Fla. (09/03/2022)           YARDS PER PASS         22         at South Fla. (09/03/2022)           YARDS PER PASS         8.2         at South Fla. (09/03/2022)           TOTAL PLAYS         69         at South Fla. (09/03/2022)           TOTAL OFFENSE         573         at South Fla. (09/03/2022)           YARDS PER PLAY         8.3         at South Fla. (09/03/2022)           POINTS         33         at South Fla. (09/03/2022)           POINTS         35         at South Fla. (09/03/2022)           PENALTY YARDS         35         at South Fla. (09/03/2022)           PENALTY YARDS         35         at South Fla. (09/03/2022)			
YARDS PER RUSH       8.4       at South Fla. (09/03/2022)         TD RUSHES       3       at South Fla. (09/03/2022)         PASS ATTEMPTS       32       at South Fla. (09/03/2022)         PASS COMPLETIONS       25       at South Fla. (09/03/2022)         YARDS PER PASS       25       at South Fla. (09/03/2022)         YARDS PER PASS       261       at South Fla. (09/03/2022)         YARDS PER PASS       8.2       at South Fla. (09/03/2022)         TOTAL PLAYS       69       at South Fla. (09/03/2022)         TOTAL OFFENSE       573       at South Fla. (09/03/2022)         YARDS PER PLAY       8.3       at South Fla. (09/03/2022)         POINTS       50       at South Fla. (09/03/2022)         POINTS       50       at South Fla. (09/03/2022)         SACKS BY       1       at South Fla. (09/03/2022)         FIRST DOWNS       27       at South Fla. (09/03/2022)         PENALTIY SARDS       35       at South Fla. (09/03/2022)         PENALTY YARDS       35       at South Fla. (09/03/2022)         PUNTS       1       at South Fla. (09/03/2022)         PUNTS       35       at South Fla. (09/03/2022)         PUNTS       2       at South Fla. (09/03/2022)         PUNT	RUSHES	37	at South Fla. (09/03/2022)
TD RUSHES         at South Fla. (09/03/2022)           PASS ATTEMPTS         32         at South Fla. (09/03/2022)           PASS COMPLETIONS         25         at South Fla. (09/03/2022)           YARDS PASSING         261         at South Fla. (09/03/2022)           YARDS PASSING         261         at South Fla. (09/03/2022)           YARDS PER PASS         8.2         at South Fla. (09/03/2022)           TD PASSES         2         at South Fla. (09/03/2022)           TOTAL PLAYS         69         at South Fla. (09/03/2022)           TOTAL OFFENSE         573         at South Fla. (09/03/2022)           YARDS PER PLAY         8.3         at South Fla. (09/03/2022)           POINTS         50         at South Fla. (09/03/2022)           POINTS         50         at South Fla. (09/03/2022)           PENALTY YARDS         27         at South Fla. (09/03/2022)           PENALTY YARDS         35         at South Fla. (09/03/2022)           PUNTS         2         at South Fla. (09/03/2022)           PUNTING A	YARDS RUSHING	312	at South Fla. (09/03/2022)
PASS ATTEMPTS32at South Fla. (09/03/2022)PASS COMPLETIONS25at South Fla. (09/03/2022)YARDS PASSING261at South Fla. (09/03/2022)YARDS PER PASS8.2at South Fla. (09/03/2022)TD PASSES2at South Fla. (09/03/2022)TOTAL PLAYS69at South Fla. (09/03/2022)TOTAL OFFENSE573at South Fla. (09/03/2022)YARDS PER PLAY8.3at South Fla. (09/03/2022)POINTS50at South Fla. (09/03/2022)SACKS BY1at South Fla. (09/03/2022)FIRST DOWNS27at South Fla. (09/03/2022)PENALTIES4at South Fla. (09/03/2022)PUNTS35at South Fla. (09/03/2022)PUNTS35at South Fla. (09/03/2022)PUNTS35at South Fla. (09/03/2022)PUNTING AVG36at South Fla. (09/03/2022)PUNTING AVG36at South Fla. (09/03/2022)PUNTS INSIDE 2022at South Fla. (09/03/2022)	YARDS PER RUSH	8.4	at South Fla. (09/03/2022)
PASS COMPLETIONS         25         at South Fla. (09/03/2022)           YARDS PASSING         261         at South Fla. (09/03/2022)           YARDS PER PASS         8.2         at South Fla. (09/03/2022)           TD PASSES         2         at South Fla. (09/03/2022)           TOTAL PLAYS         69         at South Fla. (09/03/2022)           TOTAL OFFENSE         573         at South Fla. (09/03/2022)           YARDS PER PLAY         8.3         at South Fla. (09/03/2022)           POINTS         50         at South Fla. (09/03/2022)           SACKS BY         1         at South Fla. (09/03/2022)           FIRST DOWNS         27         at South Fla. (09/03/2022)           PENALTIES         4         at South Fla. (09/03/2022)           PENALTIES         4         at South Fla. (09/03/2022)           PUNTS         35         at South Fla. (09/03/2022)           PUNTS         23         at South Fla. (09/03/2022)           PUNTS         2         at South Fla. (09/03/2022)           PUNTS         35         at South Fla. (09/03/2022)           PUNTING AVG         36.0         at South Fla. (09/03/2022)           PUNTING AVG         36.0         at South Fla. (09/03/2022)           PUNTS INSIDE 20	TD RUSHES	3	at South Fla. (09/03/2022)
YARDS PASSING261at South Fla. (09/03/2022)YARDS PER PASS8.2at South Fla. (09/03/2022)TD PASSES2at South Fla. (09/03/2022)TOTAL PLAYS69at South Fla. (09/03/2022)TOTAL OFFENSE573at South Fla. (09/03/2022)YARDS PER PLAY8.3at South Fla. (09/03/2022)POINTS50at South Fla. (09/03/2022)SACKS BY1at South Fla. (09/03/2022)FIRST DOWNS27at South Fla. (09/03/2022)PENALTIES4at South Fla. (09/03/2022)PENALTY YARDS35at South Fla. (09/03/2022)PUNTS22at South Fla. (09/03/2022)PUNTS35at South Fla. (09/03/2022)PUNTS35at South Fla. (09/03/2022)PUNTS35at South Fla. (09/03/2022)PUNTING AVG36.0at South Fla. (09/03/2022)PUNTS INSIDE 2036at South Fla. (09/03/2022)PUNTS INSIDE 2036at South Fla. (09/03/2022)	PASS ATTEMPTS	32	at South Fla. (09/03/2022)
YARDS PER PASS8.2at South Fla. (09/03/2022)TD PASSES2at South Fla. (09/03/2022)TOTAL PLAYS69at South Fla. (09/03/2022)TOTAL OFFENSE573at South Fla. (09/03/2022)YARDS PER PLAY8.3at South Fla. (09/03/2022)POINTS50at South Fla. (09/03/2022)SACKS BY1at South Fla. (09/03/2022)FIRST DOWNS27at South Fla. (09/03/2022)PENALTIES4at South Fla. (09/03/2022)PENALTY YARDS35at South Fla. (09/03/2022)PUNTS2at South Fla. (09/03/2022)PUNTS2at South Fla. (09/03/2022)PUNTS2at South Fla. (09/03/2022)PUNTING AVG36.0at South Fla. (09/03/2022)PUNTS INSIDE 202at South Fla. (09/03/2022)	PASS COMPLETIONS	25	at South Fla. (09/03/2022)
TD PASSES       2       at South Fla. (09/03/2022)         TOTAL PLAYS       69       at South Fla. (09/03/2022)         TOTAL OFFENSE       573       at South Fla. (09/03/2022)         YARDS PER PLAY       8.3       at South Fla. (09/03/2022)         POINTS       50       at South Fla. (09/03/2022)         SACKS BY       1       at South Fla. (09/03/2022)         FIRST DOWNS       27       at South Fla. (09/03/2022)         PENALTIES       4       at South Fla. (09/03/2022)         PENALTIES       4       at South Fla. (09/03/2022)         PENALTY YARDS       35       at South Fla. (09/03/2022)         PUNTS       2       at South Fla. (09/03/2022)         PUNTING AVG       36.0       at South Fla. (09/03/2022)         PUNTING AVG       36.0       at South Fla. (09/03/2022)         PUNTS INSIDE 20       2       at South Fla. (09/03/2022)	YARDS PASSING	261	at South Fla. (09/03/2022)
TOTAL PLAYS         69         at South Fla. (09/03/2022)           TOTAL OFFENSE         573         at South Fla. (09/03/2022)           YARDS PER PLAY         8.3         at South Fla. (09/03/2022)           POINTS         50         at South Fla. (09/03/2022)           SACKS BY         1         at South Fla. (09/03/2022)           FIRST DOWNS         27         at South Fla. (09/03/2022)           PENALTIES         4         at South Fla. (09/03/2022)           PENALTY YARDS         35         at South Fla. (09/03/2022)           TURNOVERS         1         at South Fla. (09/03/2022)           PUNTS         35         at South Fla. (09/03/2022)           PUNTS         35         at South Fla. (09/03/2022)           PUNTS         35         at South Fla. (09/03/2022)           PUNTS         36         at South Fla. (09/03/2022)           PUNTS         36         at South Fla. (09/03/2022)           PUNTS MSIDE 20         37         at South Fla. (09/03/2022)	YARDS PER PASS	8.2	at South Fla. (09/03/2022)
TOTAL OFFENSE         573         at South Fla. (09/03/2022)           YARDS PER PLAY         8.3         at South Fla. (09/03/2022)           POINTS         50         at South Fla. (09/03/2022)           SACKS BY         1         at South Fla. (09/03/2022)           FIRST DOWNS         27         at South Fla. (09/03/2022)           PENALTIES         4         at South Fla. (09/03/2022)           PENALTY YARDS         35         at South Fla. (09/03/2022)           PUNTS         2         at South Fla. (09/03/2022)           PUNTS         36.0         at South Fla. (09/03/2022)           PUNTING AVG         36.0         at South Fla. (09/03/2022)           LONG PUNT         37         at South Fla. (09/03/2022)           PUNTS INSIDE 20         2         at South Fla. (09/03/2022)	TD PASSES	2	at South Fla. (09/03/2022)
YARDS PER PLAY       8.3       at South Fla. (09/03/2022)         POINTS       50       at South Fla. (09/03/2022)         SACKS BY       1       at South Fla. (09/03/2022)         FIRST DOWNS       27       at South Fla. (09/03/2022)         PENALTIES       4       at South Fla. (09/03/2022)         PENALTY YARDS       35       at South Fla. (09/03/2022)         TURNOVERS       1       at South Fla. (09/03/2022)         PUNTS       2       at South Fla. (09/03/2022)         PUNTS       35       at South Fla. (09/03/2022)         PUNTS       36.0       at South Fla. (09/03/2022)         PUNTS       36.0       at South Fla. (09/03/2022)         PUNTS INSIDE 20       2       at South Fla. (09/03/2022)	TOTAL PLAYS	69	at South Fla. (09/03/2022)
POINTS       50       at South Fla. (09/03/2022)         SACKS BY       1       at South Fla. (09/03/2022)         FIRST DOWNS       27       at South Fla. (09/03/2022)         PENALTIES       4       at South Fla. (09/03/2022)         PENALTY YARDS       35       at South Fla. (09/03/2022)         TURNOVERS       1       at South Fla. (09/03/2022)         PUNTS       2       at South Fla. (09/03/2022)         PUNTS       2       at South Fla. (09/03/2022)         PUNTING AVG       36.0       at South Fla. (09/03/2022)         PUNTS INSIDE 20       2       at South Fla. (09/03/2022)	TOTAL OFFENSE	573	at South Fla. (09/03/2022)
SACKS BY         1         at South Fla. (09/03/2022)           FIRST DOWNS         27         at South Fla. (09/03/2022)           PENALTIES         4         at South Fla. (09/03/2022)           PENALTY YARDS         35         at South Fla. (09/03/2022)           TURNOVERS         1         at South Fla. (09/03/2022)           PUNTS         2         at South Fla. (09/03/2022)           PUNTING AVG         36.0         at South Fla. (09/03/2022)           PUNTS INSIDE 20         2         at South Fla. (09/03/2022)	YARDS PER PLAY	8.3	at South Fla. (09/03/2022)
FIRST DOWNS       27       at South Fla. (09/03/2022)         PENALTIES       4       at South Fla. (09/03/2022)         PENALTY YARDS       35       at South Fla. (09/03/2022)         TURNOVERS       1       at South Fla. (09/03/2022)         PUNTS       2       at South Fla. (09/03/2022)         PUNTING AVG       36.0       at South Fla. (09/03/2022)         LONG PUNT       37       at South Fla. (09/03/2022)         PUNTS INSIDE 20       2       at South Fla. (09/03/2022)	POINTS	50	
PENALTIES         4         at South Fla. (09/03/2022)           PENALTY YARDS         35         at South Fla. (09/03/2022)           TURNOVERS         1         at South Fla. (09/03/2022)           PUNTS         2         at South Fla. (09/03/2022)           PUNTING AVG         36.0         at South Fla. (09/03/2022)           LONG PUNT         37         at South Fla. (09/03/2022)           PUNTS INSIDE 20         2         at South Fla. (09/03/2022)	SACKS BY	1	at South Fla. (09/03/2022)
PENALTY YARDS         35         at South Fla. (09/03/2022)           TURNOVERS         1         at South Fla. (09/03/2022)           PUNTS         2         at South Fla. (09/03/2022)           PUNTING AVG         36.0         at South Fla. (09/03/2022)           LONG PUNT         37         at South Fla. (09/03/2022)           PUNTS INSIDE 20         2         at South Fla. (09/03/2022)	FIRST DOWNS	27	
TURNOVERS         1         at South Fla. (09/03/2022)           PUNTS         2         at South Fla. (09/03/2022)           PUNTING AVG         36.0         at South Fla. (09/03/2022)           LONG PUNT         37         at South Fla. (09/03/2022)           PUNTS INSIDE 20         2         at South Fla. (09/03/2022)	PENALTIES	4	at South Fla. (09/03/2022)
PUNTS         2         at South Fla. (09/03/2022)           PUNTING AVG         36.0         at South Fla. (09/03/2022)           LONG PUNT         37         at South Fla. (09/03/2022)           PUNTS INSIDE 20         2         at South Fla. (09/03/2022)	PENALTY YARDS	35	at South Fla. (09/03/2022)
PUNTING AVG         36.0         at South Fla. (09/03/2022)           LONG PUNT         37         at South Fla. (09/03/2022)           PUNTS INSIDE 20         2         at South Fla. (09/03/2022)	TURNOVERS	1	
LONG PUNT         37         at South Fla. (09/03/2022)           PUNTS INSIDE 20         2         at South Fla. (09/03/2022)	PUNTS	2	at South Fla. (09/03/2022)
PUNTS INSIDE 20         2         at South Fla. (09/03/2022)	PUNTING AVG	36.0	
	LONG PUNT		
	PUNTS INSIDE 20	2	at South Fla. (09/03/2022)
	LONG PUNT RETURN	7	at South Fla. (09/03/2022)





# 2022-23 BYU Football Opponent Match Highs All games

# **Opponent - Game Highs**

RUSHES	26	
YARDS RUSHING	121	at South Fla. (09/03/2022)
YARDS PER RUSH	4.7	at South Fla. (09/03/2022)
TD RUSHES	2	at South Fla. (09/03/2022)
PASS ATTEMPTS	30	at South Fla. (09/03/2022)
PASS COMPLETIONS	17	at South Fla. (09/03/2022)
YARDS PASSING	172	at South Fla. (09/03/2022)
YARDS PER PASS	5.7	at South Fla. (09/03/2022)
TD PASSES	0	at South Fla. (09/03/2022)
TOTAL PLAYS	56	at South Fla. (09/03/2022)
TOTAL OFFENSE	293	at South Fla. (09/03/2022)
YARDS PER PLAY	5.2	at South Fla. (09/03/2022)
POINTS	21	at South Fla. (09/03/2022)
SACKS BY	1	at South Fla. (09/03/2022)
FIRST DOWNS	12	at South Fla. (09/03/2022)
PENALTIES	3	at South Fla. (09/03/2022)
PENALTY YARDS	25	at South Fla. (09/03/2022)
TURNOVERS	1	at South Fla. (09/03/2022)
PUNTS	4	at South Fla. (09/03/2022)
PUNTING AVG	41.0	at South Fla. (09/03/2022)
LONG PUNT	52	at South Fla. (09/03/2022)
PUNTS INSIDE 20	1	at South Fla. (09/03/2022)
LONG PUNT RETURN	0	at South Fla. (09/03/2022)





# 2022-23 BYU Football Team Match Lows All games

### BYU - Game Lows

RUSHES	37	at South Fla. (09/03/2022)
YARDS RUSHING	312	at South Fla. (09/03/2022)
YARDS PER RUSH	8.4	at South Fla. (09/03/2022)
TD RUSHES	3	at South Fla. (09/03/2022)
PASS ATTEMPTS	32	at South Fla. (09/03/2022)
PASS COMPLETIONS	25	at South Fla. (09/03/2022)
YARDS PASSING	261	at South Fla. (09/03/2022)
YARDS PER PASS	8.2	at South Fla. (09/03/2022)
TD PASSES	2	at South Fla. (09/03/2022)
TOTAL PLAYS	69	at South Fla. (09/03/2022)
TOTAL OFFENSE	573	at South Fla. (09/03/2022)
YARDS PER PLAY	8.3	at South Fla. (09/03/2022)
POINTS	50	at South Fla. (09/03/2022)
SACKS BY	1	at South Fla. (09/03/2022)
FIRST DOWNS	27	at South Fla. (09/03/2022)
PENALTIES	4	at South Fla. (09/03/2022)
PENALTY YARDS	35	at South Fla. (09/03/2022)
INTERCEPTIONS BY	1	at South Fla. (09/03/2022)
PUNTS	2	at South Fla. (09/03/2022)
PUNTING AVG	36.0	at South Fla. (09/03/2022)
LONG PUNT	37	at South Fla. (09/03/2022)
PUNTS INSIDE 20	2	at South Fla. (09/03/2022)
LONG PUNT RETURN	7	at South Fla. (09/03/2022)





# **Opponent - Game Lows**

	opponent - dame Lows			
RUSHES	26	at South Fla. (09/03/2022)		
YARDS RUSHING	121	at South Fla. (09/03/2022)		
YARDS PER RUSH	4.7	at South Fla. (09/03/2022)		
TD RUSHES	2	at South Fla. (09/03/2022)		
PASS ATTEMPTS	30	at South Fla. (09/03/2022)		
PASS COMPLETIONS	17	at South Fla. (09/03/2022)		
YARDS PASSING	172	at South Fla. (09/03/2022)		
YARDS PER PASS	5.7	at South Fla. (09/03/2022)		
TD PASSES	0	at South Fla. (09/03/2022)		
TOTAL PLAYS	56	at South Fla. (09/03/2022)		
TOTAL OFFENSE	293	at South Fla. (09/03/2022)		
YARDS PER PLAY	5.2	at South Fla. (09/03/2022)		
POINTS	21	at South Fla. (09/03/2022)		
SACKS BY	1	at South Fla. (09/03/2022)		
FIRST DOWNS	12	at South Fla. (09/03/2022)		
PENALTIES	3	at South Fla. (09/03/2022)		
PENALTY YARDS	25	at South Fla. (09/03/2022)		
INTERCEPTIONS BY	1	at South Fla. (09/03/2022)		
PUNTS	4	at South Fla. (09/03/2022)		
PUNTING AVG	41.0			
LONG PUNT	52	at South Fla. (09/03/2022)		
PUNTS INSIDE 20	1	at South Fla. (09/03/2022)		
LONG PUNT RETURN	0	at South Fla. (09/03/2022)		





# **BYU - Individual Game Highs**

RUSHES	13	13 Christopher Brooks at South Fla. (09/03/2022)		
YARDS RUSHING	135	Christopher Brooks at South Fla. (09/03/2022)		
TD RUSHES	2	Puka Nacua at South Fla. (09/03/2022)		
LONG RUSH	75	Puka Nacua at South Fla. (09/03/2022)		
PASS ATTEMPTS	32	Jaren Hall at South Fla. (09/03/2022)		
PASS COMPLETIONS	25	Jaren Hall at South Fla. (09/03/2022)		
YARDS PASSING	261			
TD PASSES	2	Jaren Hall at South Fla. (09/03/2022)		
LONG PASS	22	Jaren Hall at South Fla. (09/03/2022)		
RECEPTIONS	4	Kody Epps at South Fla. (09/03/2022)		
YARDS RECEIVING	41	Chase Roberts at South Fla. (09/03/2022)		
TD RECEPTIONS	1	Keanu Hill at South Fla. (09/03/2022)		
	1	Dallin Holker at South Fla. (09/03/2022)		
LONG RECEPTION	22	2 Puka Nacua at South Fla. (09/03/2022)		
PUNTS	2	2 Ryan Rehkow at South Fla. (09/03/2022)		
PUNTING AVG	36.0	0 Ryan Rehkow at South Fla. (09/03/2022)		
LONG PUNT	37	Ryan Rehkow at South Fla. (09/03/2022)		
PUNTS INSIDE 20	2	2 Ryan Rehkow at South Fla. (09/03/2022)		
LONG PUNT RETURN	7	7 Talmage Gunther at South Fla. (09/03/2022)		
LONG KICKOFF RETURN	19	9 Talmage Gunther at South Fla. (09/03/2022)		
TACKLES	6	6 Jacob Boren at South Fla. (09/03/2022)		
SACKS	1	1 Jacob Boren at South Fla. (09/03/2022)		
TACKLES FOR LOSS	1	Jacob Boren at South Fla. (09/03/2022)		





# **Opponent - Individual Game Highs**

RUSHES	10	Jaren Mangham at South Fla. (09/03/2022)	
YARDS RUSHING	39	Jaren Mangham at South Fla. (09/03/2022)	
TD RUSHES	1	Brian Battie at South Fla. (09/03/2022)	
	1	Jaren Mangham at South Fla. (09/03/2022)	
LONG RUSH	13	Gerry Bohanon at South Fla. (09/03/2022)	
PASS ATTEMPTS	30	Gerry Bohanon at South Fla. (09/03/2022)	
PASS COMPLETIONS	17	Gerry Bohanon at South Fla. (09/03/2022)	
YARDS PASSING	172	Gerry Bohanon at South Fla. (09/03/2022)	
TD PASSES	none		
LONG PASS	50	Gerry Bohanon at South Fla. (09/03/2022)	
RECEPTIONS	5	Xavier Weaver at South Fla. (09/03/2022)	
YARDS RECEIVING	113	Xavier Weaver at South Fla. (09/03/2022)	
TD RECEPTIONS	none		
LONG RECEPTION	50	Xavier Weaver at South Fla. (09/03/2022)	
FIELD GOALS	none		
LONG FIELD GOALS	none		
PUNTS	4	Andrew Stokes at South Fla. (09/03/2022)	
PUNTING AVG	41.0	Andrew Stokes at South Fla. (09/03/2022)	
LONG PUNT	52	Andrew Stokes at South Fla. (09/03/2022)	
PUNTS INSIDE 20	1	Andrew Stokes at South Fla. (09/03/2022)	
LONG PUNT RETURN	none		
LONG KICKOFF RETURN	89	Jimmy Horn Jr. at South Fla. (09/03/2022)	
TACKLES	10	Mekhi LaPointe at South Fla. (09/03/2022)	
SACKS	1	Jatorian Hansford at South Fla. (09/03/2022)	
TACKLES FOR LOSS	2	Dwayne Boyles at South Fla. (09/03/2022)	
	2	Tramel Logan at South Fla. (09/03/2022)	
INTERCEPTIONS	1	Mekhi LaPointe at South Fla. (09/03/2022)	





0Kody Epps1/020Jakob Robinson1/021Keanu Hill1/1S1Micah Harper1/022Ben Bywater1/022Christopher Brooks1/1S3Jaren Hall1/1S	USF XXX XXX TART
0Jakob Robinson1/021Keanu Hill1/1S1Micah Harper1/0S2Ben Bywater1/0S2Christopher Brooks1/1S3Jaren Hall1/1S	XXX
1Keanu Hill1/1S1Micah Harper1/0S2Ben Bywater1/0S2Christopher Brooks1/1S3Jaren Hall1/1S	-
1Micah Harper1/022Ben Bywater1/022Christopher Brooks1/153Jaren Hall1/15	
2Ben Bywater1/022Christopher Brooks1/1S3Jaren Hall1/1S	XXX
2Christopher Brooks1/1S3Jaren Hall1/1S	XXX
3 Jaren Hall 1/1 S	TART
	TART
	XXX
4 Caleb Christensen 0/0	
	TART
	TART
	XXX
7 Hinckley Ropati 0/0	
5 51	XXX
10 Sol-Jay Maiava 0/0	
11 Gabe Jeudy-Lally 1/0	XXX
11 Cade Fennegan 0/0	
12 Malik Moore 1/1 S	TART
12 Puka Nacua 1/1 S	TART
13 Jackson Kaufusi 1/0	XXX
13 Masen Wake 1/1 S	TART
15 Nick Billoups 0/0	
17 Matthew Criddle 1/0	XXX
17 Jacob Conover 0/0	
18 Gunner Romney 0/0	
18 Kaleb Hayes 1/1 S	TART
19 Miles Davis 1/0	XXX
19 Mory Bamba 1/0	xxx
	xxx
	ххх
	xxx
21 Dean Jones 0/0	
	TART
	xxx
23 Hobbs Nyberg 0/0	
	xxx
27 Beau Robinson 0/0	
	 XXX
29 Chris Jackson 0/0	
	 vvv
	XXX
	TART
	XXX
33 Nathan Gillis 0/0	
	XXX
	XXX
	XXX
36 Evan Johnson 0/0	
37 Justen Smith 0/0	
38 Preston Rex 0/0	
39 Jacob Oldroyd 1/0	XXX
40 Quenton Rice 0/0	
41 Keenan Pili 1/1 S	TART
41         Keenan Pili         1/1         S'           44         Michael Daley         0/0         4           45         Pepe Tanuvasa         1/0         2	
45 Pepe Tanuvasa 1/0 2	XXX





##	Player	GP-GS	USF
49	Payton Wilgar	1/1	START
51	Alden Tofa	1/0	XXX
52	Joe Tukuafu	1/0	ххх
53	Fisher Jackson	1/0	XXX
55	Lorenzo Fauatea	1/1	START
56	Clark Barrington	1/1	START
57	Josh Larsen	1/0	ххх
58	Logan Lutui	0/0	
58	Aisea Moa	0/0	
59	Joshua Singh	1/0	XXX
59	Lisala Tai	0/0	
60	Tyler Little	0/0	
62	Atunaisa Mahe	0/0	
64	Braden Keim	1/0	XXX
66	Sonny Makasini	0/0	
68	Peter Falaniko	0/0	
70	Connor Pay	1/1	START
71	Blake Freeland	1/1	START
74	Campbell Barrington	1/0	ххх
75	Sam Dawe	0/0	
76	Harris LaChance	1/1	START
77	Donovan Hanna	0/0	
78	Kingsley Suamataia	1/1	START
79	Ben Ward	0/0	
80	Lane Lunt	1/0	ххх
82	Parker Kingston	0/0	
83	Isaac Rex	1/0	ХХХ
84	Austin Riggs	1/0	XXX
85	Tanner Wall	0/0	
86	Dom Henry	0/0	
87	Britton Hogan	0/0	
88	Terence Fall	1/0	XXX
89	Kade Moore	0/0	
91	Earl Tuioti-Mariner	1/0	XXX
92	Tyler Batty	1/1	START
93	Blake Mangelson	1/0	XXX
94	John Nelson	1/1	START
95	Caden Haws	1/1	START
96	Carter Wheat	1/0	ххх
96	Bruce Mitchell	1/0	XXX
97	Ethan Erickson	1/0	ххх
97	Hunter Greer	1/0	XXX
98	Gabe Summers	1/0	ххх
99	Alema Pilimai	0/0	
99	Cash Peterman	0/0	

