Kyle Chilton, BYU Athletic Communications | O: (801) 422-4909 | C: (801) 372-2080 | kyle_chilton@byu.edu | 30 Smith Fieldhouse • Provo, UT • 84602

BYU 2014-15 SCHEDULE 029 Wed Cougar Tipoff Colorado School of Mines (Exh)BYUtv W 82-64 N1 Sat N8 Sat Seattle Pacific (Exh) BYUtv W. 75-44 W. 95-90 N14 Fri Long Beach State BYUtv N18 Tue Arkansas-Little Rock* **BYI Itv** W. 91-62 BYI Itv W 101-48 N19 Wed Southern Virginia Mon vs. No. 15/15 San Diego State* ESPN2 L, 87-92 (20T) N24 vs. Chaminade* ESPN2 W, 121-85 N25 Tue Wed vs. Purdue* ESPN2 L. 85-87 (OT) N26 Eastern Kentucky BYI Itv N29 Sat W 90-76 D2 Tue at Utah State CBS SN W, 91-81 vs. Hawai'i# BYI Itv W. 90-70 D6 Sat D10 Wed No. 13/14 Utah **ESPNU** L, 61-65 at Weher State K.177 W, 76-60 D13 Sat D20 Sat Stanford ESPNU W, 79-77 D23 UMass BYLltv W 77-71 (OT) Tue D27 Sat No. 8/8 Gonzaga ESPN2 L, 80-87 Portland W. 97-88 D29 Mon BYUtv at Santa Clara BYUtv W, 81-46 J1 Thu .13 at San Francisco ROOT/CSN BA W. 99-68 Sat J8 Thu Pepperdine ESPNU L, 61-67 J10 Sat Loyola Marymount BYUtv W, 85-72 J15 Thu at Pacific ESPNU W, 93-80 J17 Sat at Saint Mary's ESPN2 L. 77-82 J24 Sat at San Diego TWC/Root L, 74-77 J29 Thu San Francisco ESPNU W, 78-74 J31 Sat Santa Clara BYUtv W, 78-57 F5 at Pepperdine TWC/Root L, 74-80 Thu F7 Sat at Loyola Marymount TWC/Root W, 87-68 F12 Thu Saint Mary's ESPN2 W, 82-60 F14 Sat Pacific BYUtv W. 84-59 F19 Thu San Diego **ESPNU** W, 75-62 F26 Thu at Portland Root W. 82-69 F28 Sat at No. 3/2 Gonzaga ESPN2 W, 73-70 M7 Sat vs. Santa Clara@ FSPN2 W. 78-76 M9 Mon vs. Portland@ FSPN2 W 84-70 M10 Tue vs. No. 7/7 Gonzaga@ **ESPN** L, 75-91 M17 Tue vs. Ole Miss+ truTV 9:10 p.m.

- ^ Exhibition
- * EA SPORTS Maui Invitational
- # at EnergySolutions Arena
- @ WCC Basketball Championships at Orleans Arena
- + NCAA Tournament All times local to site

SOCIAL MEDIA



Website: www.BYUcougars.com Facebook: /BYUbasketball | /BYUcougars Twitter: @BYUbasketball | @BYUcougars Instagram: BYUcougars Vine: BYUcougars Hashtag: #BYUhoops

Follow @BYUgamenotes on Twitter for in-game Cougar achievements, milestones and notes.



Ole Miss (20-12, 11-7 SEC) REBELS - No. 11 Seed

Head Coach Andy Kennedy	y
Alma Mater UAB, 1991	
Division I Career Record 212-126 (10th)
Record at Ole Miss 191-113 (9th)

GAME INFORMATION

TV truTV
TV Talent Brian Anderson (play-by-play)
Lewis Johnson (courtside)
Live Video ncaa.com/march-madness-live
Radio Cougar IMG Sports Network
KSL 102.7 FM / 1160 AM
Radio Talent Greg Wrubell (play-by-play)
Craig Cusick (analyst)
Live Stats BYUcougars.com

SERIES INFORMATION

OLI IILO II II OI IIII/I I I I I I
Series Record First meeting
Last Meeting First meeting
H/A/N 0-0/0-0/0-0



BYU (25-9, 13-5 WCC) COUGARS - No. 11 Seed

Head Coach
Alma Mater Houston, 1983
Division I Career Record 257-87 (10th)
Record at BYU Same

Stl FG% 3PT% FT%

BYU STORYLINES

- BYU is 25-9 in Dave Rose's 10th season. Rose is BYU's all-time leader in winning percentage at 74.7 percent and second in career wins at 257. He has led the Cougars to 10-straight 20-win seasons (including 2014-15) and 10-straight postseason appearances (8 NCAA tournament appearances and 2 NITs).
- Tyler Haws has been named to the Wooden Award Ballot (Top 15), the Naismith Trophy Midseason Top 30, a finalist for the Senior CLASS Award and a Jerry West Award finalist. He is BYU's all-time leading scorer.
- · Kyle Collinsworth has set the NCAA record for triple-doubles in a season and tied the career record with six, has 14 double-doubles on the year and has reached 1,100 career points.
- BYU won 8 of its last 9 games to close out the regular season and conference tournament play.

BYU'S PROJECTED STARTING LINEUP



#5 | Kyle Collinsworth GP/GS MPG Pts Reb Guard 6-6 | 210 | Jr. Provo, Utah Provo HS



#1 | Chase Fischer Guard 6-3 | 195 | Jr. Ripley, West Virginia Wake Forest



#3 | Tyler Haws Guard 6-5 | 195 | Sr. Alpine, Utah Lone Peak HS



#12 | Josh Sharp Forward 6-7 | 190 | Sr. Highland, Utah Utah



#44 | Corbin Kaufusi Center 6-10 | 245 | Fr. Provo, Utah Timpview HS

32/32 31.0 14.0 8.7 5.8 .479 1.8 .286 Last Game: Scored a career-best 28 points and added 8 rebounds, 5 assists and 1 steal vs. Gonzaga

Ast

Notes: First-team All-WCC ... USBWA All-District ... four-time WCC Player of the Week ... has tied NCAA career record, set single season record with six triple-doubles

GP/GS	MPG	Pts	Reb	Ast	Stl	FG%	3PT%	FT%
33/32	26.7	12.9	2.1	2.0	0.8	.415	.411	.787

Last Game: Had 6 points, 2 rebounds and 2 assists vs. Gonzaga

Notes: Has scored in double figures 20 times this season made a BYLI record 10.3s against Chaminade ... leads the team with 97 made threes, second all-time at BYU in a single season

GP/GS	MPG	Pts	Reb	Ast	Stl	FG%	3PT%	FT%
34/34	32.0	21.9	4.4	2.3	1.0	.476	.355	.876

Last Game: Totaled 15 points, 4 rebounds and 4 assists vs. Gonzaga

Notes: First-team All-WCC ... USBWA All-District ... first in the WCC, third in the nation in scoring ... has scored 20-plus points 23 times ... BYU's all-time leading scorer ... Jerry West Award and Senior CLASS Award finalist ... on the final Wooden Award Ballot

GP/GS	MPG	Pts	Reb	Ast	Stl	FG%	3PT%	FT%
22/9	10.0	1.5	2.3	0.6	0.4	.571	.500	.667

Last Game: Totaled 2 points, 4 boards and 1 block vs. Gonzaga

Notes: Has started BYU's last nine games ... owns a career field goal percentage of 55.4 percent ... has 34 career starts

GP/GS	MPG	Pts	Reb	Stl	Blk	FG%	3PT%	FT%
33/12	16.0	3.3	3.8	0.3	1.0	.556	.000	.600

Last Game: Had a career-best 9 rebounds and added 1 block vs. Gonzaga

Notes: Leads BYU in blocked shots ... has totaled 17 blocks in the last 9 games ... averaging 7.0 rebounds over the last 4 games ... originally came to BYU to play football

O	FF THE BYU BE	:NCH							
No.	Name	Pos.	Ht.	Wt.	Yr.	Pts.	Reb.	Hometown (Previous School)	Notes
2	Jordan Ellis	G	6-1	180	Jr.	0.1	0.3	Medford, Ore. (Portland State)	Saw brief action against Gonzaga
10	Ryan Andrus	F	6-11	215	Fr.	1.9	1.4	American Fork, Utah (American Fork HS)	Scored 3 points against Gonzaga
15	Jake Toolson	G	6-5	215	Fr.	2.4	1.4	Gilbert, Ariz. (Highland HS)	Had 2 points and 1 rebound vs. Gonzaga
20	Anson Winder	G	6-3	190	Sr.	13.1	3.6	Las Vegas, Nev. (Bishop Gorman HS)	Did not play vs. Gonzaga due to a sore left knee
23	Skyler Halford	G	6-1	175	Sr.	8.7	1.8	Orem, Utah (SLCC)	Scored 13 points, hit 3 of 5 from three vs. Gonzaga
24	Frank Bartley IV	G	6-3	200	So.	2.4	1.7	Baton Rouge, La. (Future College Prep)	Had 1 rebound and 1 assist vs. Gonzaga
30	Dalton Nixon	F	6-7	215	Fr.	2.1	1.7	Orem, Utah (Orem HS)	Saw brief action vs. Gonzaga
33	Nate Austin	F	6-11	230	Sr.	3.0	5.6	Alpine, Utah (Lone Peak HS)	Suffered a torn right hamstring on Dec. 10 out for the season
35	Isaac Neilson	С	6-11	225	Fr.	3.1	2.4	Mission Viejo, Calif. (Mission Viejo HS)	Had 4 points and 5 rebounds vs. Gonzaga
41	Luke Worthington	F	6-10	235	So.	1.9	1.7	Mequon, Wis. (Homestead HS)	Posted 2 points and 5 boards vs. Gonzaga

BYU BASKETBALL DAVE ROSE

CAREER HIGHLIGHTS

- 257-87 overall record (second all-time at BYU in wins) for a BYU record .747 winning percentage
- · Currently 9th among active coaches in the NCAA in career winning percentage (as of March 15, 2015)
- · Reached 200 career victories in his 259th game as a head coach, 15th fastest in NCAA history
- · With 232 victories through nine seasons is fifth all-time for best career starts by wins in NCAA history
- · With 209 victories through first eight seasons is fourth all-time for best career starts by wins in NCAA history
- With 185 victories through first seven seasons is fourth all-time for best career starts by wins in NCAA history
 With 180 victories through first six accesses is find for third all time for best career starts by wins in NCAA history
- With 159 victories through first six seasons is tied for third all-time for best career starts by wins in NCAA history
- With 127 victories through five seasons is sixth all-time for best career starts by wins in NCAA history
- Streak of nine-consecutive 20-win seasons is tied for 20th all-time in NCAA history and tied for the 10th longest current streak (as of the 2013-14 season)
- · Four Mountain West Conference regular season titles, a BYU and MWC record
- Three-time MWC Coach of the Year (2006, 2007, 2011)
- Two-time USBWA District VIII Coach of the Year (2006, 2011)
- · Naismith Coach of the Year Finalist in 2011
- · Honorable Mention for National Coach of the Year by Scout.com (2006)
- Eight trips to the NCAA tournament (a BYU record), including six-consecutive trips from 2007 to 2012 (a BYU record) and back-to-back appearances in 2014 and 2015
- Six-consecutive 25-win seasons (2006-11), and 10-consecutive 20-win seasons, both BYU records
- · Holds top two spots for wins in a season in BYU history with 32 in 2010-11 and 30 in 2009-10
- Only BYU coach to win at least 20 games in each of his first nine seasons
- · Took BYU to the Sweet 16 in 2011 for the first time since 1981
- · Coached Jimmer Fredette, the 2011 Consensus National Player of the Year
- Inducted into the Dixie State Athletics Hall of Fame on Sept. 14, 2013

COACHING EXPERIENCE

- BYU Head Coach (2005-present)
- BYU Associate Head Coach (2000-2005)
- BYU Assistant Coach (1997-2000)
- Dixie State Head Coach (1990-1997)
- Dixie State Assistant Coach (1987-1990)
- Assistant coach at Pine View High School (1986-87)
- · Head coach at Millard High School (1983-86)

SERVICE

- · A member of the National Coaches vs. Cancer Council
- · Assisting with the Hope Lodge, a facility to be constructed in Salt Lake City to house families of cancer patients
- NABC Game Pillar Award for Service in 2008
- 63rd recipient of the Dale Rex Memorial Award
- Honorary Chair of the Children with Cancer Christmas Foundation
- Was the first coach in the state of Utah to participate in the American Cancer Society's nationwide Coaches vs. Cancer campaign
- Lobbied before Congress for more funding for cancer research in September 2010

EDUCATION

• Houston (1983, B.A.)

PLAYING CAREER

- Played baseball and basketball at Dixie State College
- Played for Houston from 1980-83 (played in 1980-81 and 82-83, redshirted in 1981-82)
- Co-Captain on the famous "Phi-Slamma Jamma" team that featured Hakeem (then Akeem) Olajuwon and Clyde Drexler
- Helped Houston achieve a No. 1 ranking and reach the national championship game in 1983


MISSION

• Manchester England (1977-79)

PERSONAL/FAMILY

- · Wife: Chervl
- · Children: Daughter Chanell and husband Brock Reichner, son Garrett and wife Brooke, daughter Taylor
- · Dave and Cheryl Rose have seven grandchildren

ROSE'	ROSE'S BYU COACHING LEDGER												ı
Season	Overall	Pct.	Home	Pct.	Away	Pct.	Neutral	Pct.	Conf.	Pct.	Tourney	NCAA/NIT	
05-06	20-9	.690	14-1	.933	5-7	.417	1-2	.500	12-4	.750	0-1	0-1 NIT][
06-07	25-9	.735	17-0	1.000	6-7	.462	2-2	.500	13-3	.813	2-1	0-1 NCAA	
07-08	27-8	.771	16-0	1.000	9-3	.615	3-3	.500	14-2	.875	2-1	0-1 NCAA][
08-09	25-8	.758	14-2	.875	8-5	.750	2-3	.400	12-4	.750	1-1	0-1 NCAA	
09-10	30-6	.833	15-1	.938	10-4	.714	5-1	.833	13-3	.813	1-1	1-1 NCAA	
10-11	32-5	.865	13-1	.929	10-1	.909	9-3	.750	14-2	.875	2-1	2-1 NCAA][
11-12	26-9	.743	13-3	.813	8-3	.727	5-3	.625	12-4	.750	1-1	1-1 NCAA][
12-13	24-12	.667	15-3	.833	7-5	.583	2-4	.333	10-6	.625	0-1	3-1 NIT	
13-14	23-12	.657	14-1	.933	5-8	.385	4-3	.571	13-5	.722	2-1	0-1 NCAA	
14-15	25-9	.735	13-3	.813	8-3	.727	4-3	.571	13-5	.722	2-1	0-0	
Totals	257-87	.747	144-15	.906	76-46	.623	37-26	.587	126-38	.768	13-10	7-9	ľ



	AREER START BAS ER OF YEARS (THF				
Cooch C	shool	Vro	14/	1	D

· · · · · · · · · · · · · · · · · · ·				
Coach, School	Yrs.	W	L	Pct.
Brad Underwood, Stephen F. Austin	1	32	3	.914
Kevin Ollie, UConn	2	52	18	.743
Steve Prohm, Murray State	3	75	23	.765
Fred Hoiberg, Iowa State	4	90	47	.657
Andy Toole, Robert Morris	4	90	50	.643
Shaka Smart, VCU	5	137	46	.749
John Groce, Illinois	6	128	84	.604
Buzz Williams, Virginia Tech	7	153	86	.640
Tim Cluess, Iona	8	190	68	.736
Dave Rose, BYU	9	232	78	.748
Sean Miller, Arizona	10	249	95	.724
Jamie Dixon, Pittsburgh	11	288	96	.750
Mike Anderson, Arkansas	12	259	137	.654
Randy Bennett, Saint Mary's	13	286	137	.676
Thad Matta, Ohio State	14	377	114	.768
Mark Few, Gonzaga	15	403	100	.801

BEST CAREER STA	ARTS BY WI	NS, 9	SEAS	ONS
Coach, School	Date	W	L	Pct.
Roy Williams, Kansas	1989-97	247	58	.810
Everett Case, NC State	1947-55	241	56	.811
Jamie Dixon, Pittsburgh	2004-12	238	77	.756
Mark Few, Gonzaga	2000-08	236	60	.797
Dave Rose, BYU	2006-14	232	78	.748
Thad Matta, Butler, Xavier, OSU	2001-09	229	77	.748
Denny Crum, Louisville	1972-80	219	55	.799
Jerry Tarkanian, LBSU, UNLV	1969-76	218	33	.869
Sean Miller, Xavier, Arizona	2005-13	216	90	.706
Bruce Weber, S. III., Illinois	1999-07	215	82	.724

RO	ROSE'S MILESTONE VICTORIES							
Win	Date	Opponent	Score	Record				
25	12/06/06	San Jose State	81-69	25-11 (.694)				
50	11/23/07	vs. No. 6 Louisville	78-76	50-18 (.735)				
75	11/20/08	North Florida	74-41	75-26 (.743)				
100	11/20/09	at Hawaii	83-65	100-34 (.746)				
125	03/06/10	at TCU	107-77	125-38 (.767)				
150	02/09/11	at Air Force	90-52	150-42 (.781)				
175	01/16/12	at San Diego	82-63	175-49 (.781)				
200	01/19/13	San Diego	74-57	200-59 (.772)				
225	02/06/14	Santa Clara	89-76	225-75 (.750)				
250	02/07/14	at Loyola Marymount	87-68	250-86 (.744)				

BYU BASKETBALL BYU IN THE NCAA TOURNAMENT

BYU NCAA TOURNAMENT HIGHLIGHTS

- . This year marks BYU's 29th NCAA tournament appearance in the program's history. The Cougars have a 15-31 record in the NCAA tournament. BYU is 10-18 in its opening round games in NCAA tournament play.
- BYU has gone to the NCAA tournament 11 out of the last 15 seasons and eight of the last nine (2001, 2003, 2004, 2007, 2008, 2009, 2010, 2011, 2012, 2014, 2015). BYU has earned a postseason tournament invite in 15 of the last 16 years (NIT in 2000, 2002, 2006, 2013).
- By earning a No. 3 seed in 2011, the Cougars matched their best seed in program history. BYU was also a No. 3 seed in 1980 and in 1986 the Cougars were a No. 4 seed. Other single-digit seeds include being a No. 5 seed in 1979, a No. 6 seed in 1981 (the year the Cougars advanced to the Elite Eight), a No. 7 seed in 1993 and 2010, and No. 8 seeds in 1984, 1995, 2007, 2008 and 2009. BYU has been a No. 10 seed in 1987, 1991, 1992 and 2014, a No. 12 seed in 2001, 2003 and 2004, a No. 14 seed in 2012 and a No. 11 seed in 2015.
- BYU's 99-92 win over Florida in double overtime in 2010 was the program's first NCAA tournament victory since 1993 when the No. 7 seed Cougars defeated SMU, 80-71, in Chicago.
- In 2010-11, BYU won two games and advanced to a region semifinal in the NCAA tournament for the first time since 1981 when the Cougars (as a No. 6 seed), defeated Princeton, 60-51 before upsetting No. 3-seed UCLA 78-55. BYU went on to defeat No. 2-seed Notre Dame on Danny Ainge's last-second, length-of-the-court dash, 51-50, to advance to the Region Final before losing to Ralph Sampson and No. 1-seed Virginia, 74-60.
- In 2011-12, the Cougars defeated Iona 78-72 in the first round in Dayton, Ohio. BYU trailed by 25 in the first half (49-24) before coming back to win, making it the biggest comeback in NCAA tournament history.
- Current Cougar head coach Dave Rose is 4-7 in seven NCAA tournament appearances, tied with legendary BYU coach Stan Watts for the most NCAA tournament wins. Watts had a 4-10 record in seven appearances. Rose and Watts are followed by Frank Arnold (3-3 in three appearances), Ladell Andersen (2-3 in three appearances), Roger Reid (2-5 in five appearances) and Steve Cleveland (0-3 in three appearances).
- BYU head coach Dave Rose played in the NCAA championship game for Houston's "Phi Slamma Jamma" team that lost to North Carolina State at the final buzzer in 1983. Assistant coach Mark Pope won a national championship in 1996 while playing at Kentucky.

East Region First/Second Round (Providence, R.I.)

(6) BYU 60, (11) Princeton 51 (6) BYU 78, (3) UCLA 55

(6) BYU 51, (2) Notre Dame 50 (1) Virginia 74, (6) BYU 60

East Region Semifinals/Final (Atlanta)

NCAA	NCAA TOURNAMENT RESULTS Tournament Appearances: 28 NCAA Record: 15-31				
1950	West Region Semifinals/Consolation (Kansas City) Baylor 56, BYU 55 BYU 83, UCLA 62	1984	Mideast Region First/Second Round (Birmingham, Ala.) (8) BYU 84, (9) UAB 68 (1) Kentucky 93, (8) BYU 68	2008	West Region First Round (Anaheim, Calif.) (9) Texas A&M 67, (8) BYU 62
1951	West Region First Round/Semifinals/Consolation (Kansas City) BYU 68, San Jose State 61	1987	Southeast Region First Round (Birmingham, Ala.) (7) New Orleans 83, (10) BYU 79	2009	West Region First Round (Philadelphia) (9) Texas A&M 79, (8) BYU 66
	Kansas State 64, BYU 54 Washington 80, BYU 67	1988	Mideast Region First Round (Atlanta) (4) BYU 98, (13) NC-Charlotte 92 (OT)	2010	West Region First/Second Round (Oklahoma City, Okla.) (7) BYU 99, (10) Florida 92, 20T (2) Kansas State 84, (7) BYU 72
1957	West Region Semifinals/Consolation (Corvallis, Ore.) California 86, BYU 59 BYU 65, Idaho State 54	1990	(5) Louisville 97, (4) BYU 76 East Region First Round (Hartford, Conn.)	2011	Southeast Region Second/Third Round (Denver) (3) BYU 74, (14) Wofford 66
1965	West Region Semifinals/Consolation (Provo, Utah) UCLA 100, BYU 76	1991	(5) Clemson 49, (12) BYU 47 West Region First/Second Round (Salt Lake City)		(3) BYU 89, (11) Gonzaga 67 Southeast Region Semifinal (New Orleans) (3) BYU 74, (2) Florida 83, OT
1969	Oklahoma City 112, BYU 102 West Region First Round (Las Cruces, N.M.)		(10) BYU 61, (7) Virginia 48 (2) Arizona 76, (10) BYU 61	2012	West Region First Round (Dayton, Ohio) (14) BYU 78, (14) Iona 72
1971	New Mexico State 74, BYU 62 West Region First Round (Logan, Utah)	1992	West Region First Round (Boise, Idaho) (7) LSU 94, (10) BYU 83		West Region Second Round (Louisville) (3) Marquette 88, (14 BYU) 68
1971	West Region Semifinals/Consolation (Salt Lake City) UCLA 91, BYU 73	1993	Midwest Region First/Second Round (Chicago) (7) BYU 80, (10) SMU 71 (2) Kansas 90, (7) BYU 76	2014	West Region Second Round (Milwaukee, Wis.) (7) Oregon 87, (10) BYU 68
1070	Pacific 84, BYU 81	1995	Midwest Region First Round (Memphis, Tenn.)	2015	West Region First Round (Dayton, Ohio) (11) BYU, (11) Ole Miss
1972	West Region First Round (Pocatello, Idaho) Long Beach State 95, BYU 90	2001	(9) Tulane 76, (8) BYU 70 West Region First Round (San Diego, Calif.)		
1979	West Region Second Round (Tuscon, Ariz.) (4) San Francisco 86 (5) BYU 63	2001	(5) Cincinnati 84, (12) BYU 59		
1980	West Region First Round (Ogden, Utah) (6) Clemson 71 (3) BYU 66	2003	South Region First Round (Spokane, Wash.) (5) Connecticut 58, (12) BYU 53		
		2004	Phoenix Region First Round (Denver, Colo.)		

(5) Syracuse 80, (12) BYU 75

(9) Xavier 79, (8) BYU 77

South Region First Round (Lexington, Ky.)

2007

BYU BASKETBALL NOTES

BYU VS. OLE MISS

Overall Series Record: First meeting

Ole Miss's projected starting lineup

No	o. Name	Ht.	Pos.	Ppg	Rpg
4	M.J. Rhett	6-9	F	6.9	4.8
11	Sebastian Saiz	6-9	F	7.6	5.4
1	Martavious Newby	6-3	G	3.7	5.0
32	Jarvis Summers	6-3	G	12.4	1.8
42	Stefan Moody	5-10	G	16.3	3.5

Ole Miss's last game

L, 58-60 vs. South Carolina, 3/12/15

BYU	CATEGORY	OLE MISS
25-9, 13-5	W-L	20-12, 11-7
8-2	Last 10	5-5
4-1	Last 5	1-4
83.6	PPG	72.6
72.6	Opp PPG	67.5
+11.0	Margin	+5.1
.467	FG%	.426
.435	FG% Def	.400
.388	3FG%	.338
8.4	3FG/Game	6.5
.328	Opp 3FG%	.349
.768	FT%	.778
38.5	RPG	37.6
33.6	Opp RPG	34.8
+4.9	Margin	+2.8
16.8	Assist/Game	12.8
11.8	TO/Game	11.3
13.2	Opp TO/Game	12.7
+1.4	Margin	+1.3
7.6	Steals/Game	6.6
3.0	Blocks/Game	3.7

BY THE NUMBERS

- Kyle Collinsworth is the only player in the country in the top 100 in rebounds (43rd), assists (17th) and steals (57th). Stats at of March 14, 2015.
- The number of conference players of the year for BYU since Dave Rose became head coach in 2005. Keena Young (2007), Lee Cummard (2008) and Jimmer Fredette (2011) all earned Mountain West Conference Player of the Year honors. Tyler Haws became BYU's first West Coast Conference Player of the Year in 2014.
- The number of triple-doubles by Kyle Collinsworth this season, the most by a player in a single season in NCAA history and tied for the most in a career in NCAA history. Collinsworth's triple-doubles have come against Hawai'i, Gonzaga, at San Francisco, at Pacific, at LMU and vs. Portland in the WCC tournament. The previous season record was held by four other players: Michael Anderson (Drexel, 1985-86), Brian Shaw (UC Santa Barbara, 1987-88), Jason Kidd (California, 1993-94) and Stephane Lasme (UMass, 2006-07). Anderson and Shaquille O'Neal (LSU, 1989-92) both had 6 career triple-doubles.
- The number of times a player in the West Coast Conference has scored 35 points or more in a single game since BYU joined the league in 2011. Six of the nine instances have been achieved by Tyler Haws: 42 vs. Virginia Tech on 12/29/12, 37 vs. Washington on 3/19/13, 35 vs. Pepperdine on 1/9/14, 48 at Portland on 1/23/14, 38 vs. Pacific on 1/30/14 and 35 at Utah State on 12/2/14.
- The number of career records held by Tyler Haws. He owns the BYU career marks in total points, free throws made, free throw percentage, games started, field goal attempts, minutes played, games in double figures and 20-point games. He also holds the West Coast Conference record for free throws made in all games and free throws made in conference games only.
- The number of career games for Tyler Haws shooting 100 percent from the free throw line with a minimum of 10 attempts, a BYU record. He hit 10 of 10 at Wyoming on Feb. 20, 2010, 12 of 12 vs. Cal State Northridge on Nov. 24, 2012, 10 of 10 vs. Utah on Dec. 8, 2012, 10 of 10 at Weber State on Dec. 15, 2012, 14 of 14 at Loyola Marymount on March 2, 2013, 11 of 11 vs. Wichita State on Nov. 26, 2013, 14 of 14 vs. San Francisco on March 10, 2014, 11 of 11 vs. Gonzaga on March 11, 2014, 10 of 10 vs. Hawaii on Dec. 6, 2014 and 10 of 10 vs. San Diego on Feb. 19, 2015.
- 10 The number of consecutive seasons BYU has won at least 20 games. BYU has also reached the postseason in 10-straight seasons. Both streaks are program records.
- 17 The number of 3s BYU hit vs. Chaminade at the Maui Invitational on Nov. 25, a program record. The previous record was 15.
- The number of consecutive games Tyler Haws scored in double figures dating back to his sophomore season, a career-best streak and the 3rd-best streak in BYU history. The streak ended on Dec. 23, 2014, against UMass.
- **88.4** Tyler Haws' career free-throw percentage, first all-time in BYU history. He has hit 722 of 817 from the line in his career.
- Dave Rose (2005 to present) is second all-time in BYU basketball history with 257 career victories, behind only the great Stan Watts, who coached the Cougars to 371 wins from 1949 to 1972 and was inducted into the Naismith Memorial Basketball Hall of Fame in 1986. Rose and Watts are the only BYU coaches to coach at least 300 career games.
- **2,687** The number of points Tyler Haws has scored in his career, first all-time in BYU history and 23rd in NCAA history.

BYU WCC	BYU WCC PLAYER OF THE WEEK HONORS					
Name	Date	Notes				
Kyle Collinsworth	Dec. 8, 2014	19.5 points, 11.0 rebounds, 7.0 assists 2.0 steals wins vs. Utah State, Hawai'i triple-double vs. Hawai'i				
Kyle Collinsworth	Dec. 29, 2014	17.3 points, 11.0 boards, 6.0 assists, 2.0 steals wins vs. UMass, Portland triple-double in loss to Gonzaga				
Kyle Collinsworth	Feb. 9, 2015	18.0 points, 11.0 rebounds, 6.0 assists, 1.5 steals NCAA single-season record 5th triple-double at LMU				
Kyle Collinsworth	Mar. 2, 2015	17.5 points, 7.0 rebounds, 7.0 assists, 2.5 steals wins at Portland and No. 3/2 Gonzaga				

BYU'S	CONFERENCE TOURN	IAMENT HIST	ORY		
3/9/84	v. New Mexico (El Paso)	55-64 L	3/10/01	v. New Mexico	69-65 W
3/04/85	Air Force (Provo)	79-82 L	3/7/02	v. San Diego State (Las Vegas)	51-62 L
3/06/86	v. New Mexico	68-79 L	3/13/03	v. New Mexico (Las Vegas)	71-56 W
3/05/87	v. Air Force (Albuquerque)	82-79 (OT) W	3/14/03	v. Colorado State (OT)	80-86 L
3/06/87	at New Mexico	86-93 L	3/11/04	v. Wyoming (Denver)	79-74 W
3/10/88	Hawaii (Provo)	76-74 W	3/12/04	v. Utah	51-54 L
3/11/88	UTEP	63-66 L	3/10/05	v. New Mexico (Denver)	71-85 L
3/10/89	v. Hawaii (Salt Lake City)	69-72 L	3/9/06	v. Utah (Denver)	70-74 L
3/8/90	v. Utah (El Paso)	61-62 (OT) L	3/8/07	v. TCU (in Las Vegas)	77-64 W
3/7/91	v. CSU (Laramie)	69-56 W	3/9/07	v. Wyoming	96-84 W
3/8/91	v. Hawaii	73-71 (OT) W	3/10/07	at UNLV	70-78 L
3/9/91	v. Utah	51-49 (OT) W	3/13/08	v. Colorado State (Las Vegas)	89-62 W
3/12/92	v. Air Force (Fort Collins)	72-51 W	3/14/08	v. San Diego State	63-54 W
3/13/92	v. Utah	75-62 W	3/15/08	at UNLV	61-76 L
3/14/92	v. UTEP	73-71 W	3/12/09	v. Air Force (Las Vegas)	80-69 W
3/11/93	v. Hawaii (Salt Lake City)	85-71 W	3/13/09	v. San Diego State	62-64 L
3/12/93	v. New Mexico	59-68 L	3/11/10	v. TCU (Las Vegas)	95-85 W
3/10/94	v. Utah (Salt Lake City)	96-65 W	3/12/10	at UNLV	66-70 L
3/11/94	v. Fresno State	87-72 W	3/10/11	vs. TCU (Las Vegas)	64-58 W
3/12/94	v. Hawaii	66-73 L	3/11/11	vs. New Mexico	87-76 W
3/9/95	v. CSU (Albuquerque)	73-75 L	3/12/11	vs. San Diego State	54-72 L
3/7/96	v. CSU (Albuquerque)	84-100 L	3/2/12	vs. San Diego (Las Vegas)	73-68 W
3/3/98	v. Tulsa (Las Vegas)	56-59 L	3/3/12	vs. Gonzaga	58-77 L
3/2/99	v. TCU (Las Vegas)	90-74 W	3/8/13	vs. San Diego	69-72 L
3/4/99	v. Utah	62-81 L	3/8/14	vs. Loyola Marymount (Las Vegas)	85-74 W
3/9/00	v. New Mexico (Las Vegas)	55-43 W	3/10/14	vs. San Francisco (OT)	79-77 W
3/10/00	v. Utah	58-54 W	3/11/14	vs. Gonzaga	64-75 L
3/11/00	at UNLV	56-79 L	3/7/15	vs. Santa Clara	78-76 W
3/8/01	v. Air Force (Las Vegas)	69-54 W	3/9/15	vs. Portland	84-70 W
3/9/01	v. Wyoming	77-66 W	3/10/15	vs. Gonzaga	75-91 L

BYU CONFERENCE TOURNAMENT BREAKDOWN
Conference Tournament Record
First Round Record
Second Round Record
Championship Finals Record
WAC Tournament Record (1984-1999)
MWC Tournament Record (2000-2011)
WCC Tournament Record (2012-present)5-4
Tournament Record (NEUTRAL)
Tournament Record (HOME)
Tournament Record (AWAY)

ALL-TOURNAMENT HONOREES (SINCE 2000)

Terrell Lyday, Jr., Guard
Mekeli Wesley, Sr. Forward - MVP
Terrell Lyday, Sr., Guard
Rafael Araujo, Sr., Center
Lee Cummard, So., Guard
Trent Plaisted, So., Forward/Center
Keena Young, Sr., Forward
Lee Cummard, Jr., Guard
Jimmer Fredette, So., Guard
Jimmer Fredette, Jr., Guard
Jimmer Fredette, Sr., Guard - MVP
Tyler Haws, Jr., Guard
Kyle Collinsworth, So., Guard
Tyler Haws, Sr., Guard
Kyle Collinsworth, Jr., Guard

BYU BASKETBALL

QUICK FACTS

University Information Location: Provo, Utah 84602 Elevation: 4,553 feet Enrollment: 33,336 (Daytime) Founded: October 15, 1875

Owned: The Church of Jesus Christ of Latter-day Saints

Nickname: Cougars Mascot: Cosmo Colors: Blue and White

Arena (capacity): Marriott Center (20,900) Conference: West Coast Conference President: Kevin J Worthen (BYU, 1979) Athletic Director: Tom Holmoe (BYU, 1983) Athletic Website: BYUcougars.com Tickets: (801) 422-BYU1 or (800) 322-BYU1

BYU Coaching Staff

Head Coach: Dave Rose

Alma Mater (year): Houston (1983) Record at School (years): 257-87 (10th year) Career Division I Record (years): same Basketball Office Fax: (801) 422-5965 Assistant Coaches (Alma Mater, year)

Terry Nashif (BYU, 2005) Tim LaComb (Utah, 2006) Mark Pope (Kentucky, 1996)

Dir. of Basketball Operations: Cody Fueger (Utah, 2006)

BYU History

First Year of Basketball: 1903 All-Time Record: 1738-1047 (.624) Winning Seasons: 87 (last 2014)

Regular Season Conf. Championships: 29 (last 2011) Postseason Appearances (record): 40 (30-40) Total NCAA Appearances (record): 29 (15-31)

Last NCAA Appearance: 2014

Second Round: Lvs. No. 7 seed Oregon, 68-87 Total NIT Appearances (Record): 11 (15-9)

Last NIT Appearance: 2013 Result: Advanced to the semifinals

TRIPLE-DOUBLE MACHINE

Junior guard Kyle Collinsworth has registered six tripledoubles this season, the most in a single season in NCAA history and tied with Michael Anderson (Drexel, 1985-88) and Shaquille O'Neal (LSU, 1989-92) for the career record (6). See the list below for the most tripledoubles in a single season:

Player, Team	Class	Season	T-D
Kyle Collinsworth, BYU	Jr.	2014-15	6
Michael Anderson, Drexel	So.	1985-86	4
Brian Shaw, UC Santa Barbara	Sr.	1987-88	4
Jason Kidd, California	So.	1993-94	4
Stephane Lasme, UMass	Sr.	2006-07	4
David Robinson, Navy	Jr.	1985-86	3
Shaquille O'Neal, LSU	Jr.	1991-92	3
Gerald Lewis, SMU	Sr.	1992-93	3
Andre Iguodala, Arizona	So.	2003-04	3
Hassan Whiteside, Marshall	Fr.	2009-10	3

Collinsworth's 6 triple-doubles

Opponent	Pts	Reb	Ast
vs. Hawai'i, 12/6/14	19	12	10
Gonzaga, 12/27/14	19	12	10
at San Francisco, 1/3/15	12	12	10
at Pacific, 1/15/15	17	11	11
at Loyola Marymount, 2/7/15	23	12	10
vs. Portland, 3/9/15	13	14	11

	ING LINEUPS				
Opponent	(1)	(2)	(3)	(4)	(5)
Long Beach State	Collinsworth	Fischer	Haws	Austin	Worthington
Arkansas-Little Rock	Collinsworth	Fischer	Haws	Austin	Worthington
Southern Virginia	Halford	Fischer	Haws	Austin	Worthington
vs. San Diego State	Collinsworth	Fischer	Haws	Austin	Worthington
vs. Chaminade	Collinsworth	Fischer	Haws	Austin	Worthington
vs. Purdue	Collinsworth	Fischer	Haws	Austin	Worthington
Eastern Kentucky	Collinsworth	Fischer	Haws	Austin	Neilson
at Utah State	Collinsworth	Fischer	Haws	Austin	Worthington
vs. Hawai'i	Collinsworth	Fischer	Haws	Austin	Worthington
Utah	Collinsworth	Fischer	Haws	Austin	Worthington
at Weber State	Collinsworth	Fischer	Haws	Neilson	Worthington
Stanford	Collinsworth	Fischer	Haws	Neilson	Worthington
UMass	Collinsworth	Fischer	Haws	Neilson	Worthington
Gonzaga	Collinsworth	Fischer	Haws	Neilson	Worthington
Portland	Collinsworth	Fischer	Haws	Winder	Worthington
at Santa Clara	Collinsworth	Fischer	Haws	Winder	Worthington
at San Francisco	Collinsworth	Fischer	Haws	Winder	Worthington
Pepperdine	Collinsworth	Fischer	Haws	Winder	Worthington
Loyola Marymount	Collinsworth	Fischer	Haws	Winder	Worthington
at Pacific	Collinsworth	Fischer	Haws	Halford	Worthington
at Saint Mary's	Collinsworth	Fischer	Haws	Halford	Worthington
at San Diego	Collinsworth	Fischer	Haws	Winder	Worthington
San Francisco	Collinsworth	Fischer	Haws	Winder	Kaufusi
Santa Clara	Halford	Winder	Haws	Nixon	Kaufusi
at Pepperdine	Collinsworth	Winder	Haws	Nixon	Kaufusi
at Loyola Marymount	Collinsworth	Fischer	Haws	Sharp	Kaufusi
Saint Mary's	Collinsworth	Fischer	Haws	Sharp	Kaufusi
Pacific	Collinsworth	Fischer	Haws	Sharp	Kaufusi
San Diego	Collinsworth	Fischer	Haws	Sharp	Kaufusi
at Portland	Collinsworth	Fischer	Haws	Sharp	Kaufusi
at Gonzaga	Collinsworth	Fischer	Haws	Sharp	Kaufusi
vs. Santa Clara	Collinsworth	Fischer	Haws	Sharp	Kaufusi
vs. Portland	Collinsworth	Fischer	Haws	Sharp	Kaufusi
vs. Gonzaga	Collinsworth	Fischer	Haws	Sharp	Kaufusi
vs. Ole Miss					
Won-Loss Records	(1)	(2)	(3)	(4)	(5)
5-3	Collinsworth	Fischer	Haws	Austin	Worthington
1-0	Halford	Fischer	Haws	Austin	Worthington
1-0	Collinsworth	Fischer	Haws	Austin	Neilson
3-1	Collinsworth	Fischer	Haws	Neilson	Worthington
4-2	Collinsworth	Fischer	Haws	Winder	Worthington
1-1	Collinsworth	Fischer	Haws	Halford	Worthington
1-0	Collinsworth	Fischer	Haws	Winder	Kaufusi
1-0	Halford	Winder	Haws	Nixon	Kaufusi
0-1	Collinsworth	Winder	Haws	Nixon	Kaufusi
8-1	Collinsworth	Fischer	Haws	Sharp	Kaufusi

GAMES PLAYED	GAMES PLAYED (RECORD)						
	2014-15	Career					
Tyler Haws	34 (25-9)	138 (100-38)					
Nate Austin	10 (7-3)	116 (80-36)					
Anson Winder	28 (21-7)	128 (91-37)					
Josh Sharp	22 (20-2)	114 (82-32)					
Kyle Collinsworth	32 (23-9)	102 (77-25)					
Skyler Halford	33 (25-8)	68 (48-20)					
Frank Bartley IV	32 (23-9)	66 (46-20)					
Luke Worthington	32 (24-8)	63 (45-18)					
Ryan Andrus	20 (17-3)	same					
Jordan Ellis	16 (14-2)	same					
Chase Fischer	33 (25-8)	same					
Corbin Kaufusi	33 (24-9)	same					
Isaac Neilson	34 (25-9)	same					
Dalton Nixon	27 (20-7)	same					
Jake Toolson	25 (19-6)	same					

Streak		2014-15	Overall
STREAKS	•		
Jake Toolson	25 (19-6)		same
Dalton Nixon	27 (20-7)		same
Isaac Neilson	34 (25-9)		same
Corbin Kaufusi	33 (24-9)		same
Chase Fischer	33 (25-8)		same
Jordan Ellis	16 (14-2)		same
Ryan Andrus	20 (17-3)		same
Luke Worthington	32 (24-8)	6	3 (45-18)
Frank Bartley IV	32 (23-9)	6	6 (46-20)
Skyler Halford	33 (25-8)	6	8 (48-20)
Kyle Collinsworth	32 (23-9) 102 (77-25		
Josh Sharp	22 (20-2)	4 (82-32)	
Anson Winder	28 (21-7)	12	28 (91-37)

SIREARS		
Streak	2014-15	Overall
Current won/loss streak	1 loss	same
At home	6 wins	same
On the road	3 wins	same
On a neutral floor	1 loss	same
At home vs. Nonconference	2 wins	same
At home vs. WCC	6 wins	same
On the road vs. Nonconference	2 wins	same
On the road vs. WCC	3 wins	same
On a neutral floor vs. Nonconference	2 wins	same
On a neutral floor vs. WCC	1 loss	same
At regular season tournament	1 loss	same
At WCC Tournament	1 loss	same
NCAA Tournament	_	2 losses
At NIT	_	1 loss
Games with a 3-point make	34 games	37 games
Vs. In-state teams	1 win	same
At home vs. in-state teams	1 loss	same
On the road vs. in-state teams	2 wins	same

le	r Haws	Snarp	Kaulusi		
	GAMES STARTE	D (RECORD)			
		2014-15	Career		
	Tyler Haws	34 (25-9)	136 (98-38)		
	Kyle Collinsworth	32 (23-9)	93 (69-24)		
	Anson Winder	9 (6-3)	34 (26-8)		
	Nate Austin	10 (7-3)	53 (35-18)		
	Josh Sharp	9 (8-1)	34 (26-8)		
	Skyler Halford	4 (3-1)	17 (13-4)		
	Luke Worthington	22 (15-7)	25 (18-7)		
	Chase Fischer	32 (24-8)	same		
	Isaac Neilson	5 (4-1)	same		
	Corbin Kaufusi	12 (10-2)	same		
	Dalton Nixon	2 (1-1)	same		
-7					

LEADS AND DEFICIT	LEADS AND DEFICITS, BYU'S BIGGEST							
Halftime lead	28 (57-29 at San Francisco)							
Halftime lead lost in defeat	13 (38-25 at Pepperdine)							
Halftime deficit	10 (29-39 vs. Pepperdine)							
Halftime deficit erased in victory	8 (33-41 at Portland)							
Overall lead	56 (97-41 vs. SVU)							
Margin of victory	53 (101-48 vs. SVU)							
Margin of defeat	16 (75-91 vs. Gonzaga)							
Lead lost in defeat	16 (38-22 at Pepperdine)							
Overall deficit	18 (73-91 vs. Gonzaga)							
Deficit overcome in victory	9 (17-26 vs. Hawaii)							

BYU BASKETBALL

ALL-WCC, ALL-DISTRICT

Tyler Haws

All-WCC First Team • USBWA All-District

- · Ranks 3rd in the nation in scoring, 19th in free-throw percentage, 1st in total points, 2nd in field goals made, 5th in field goal attempts, 2nd in free throws made and 8th in free throw attempts
- Ranks 1st in the WCC in scoring, 3rd in free-throw percentage, 13th in field goal percentage and 9th in minutes played
- In the BYU record book is the career leader in scoring, free-throw percentage, free-throws made, starts, 20-point games, double-figure games and minutes played and is top 10 in steals and 3-point field goals
- Has season highs of 35 points, 9 rebounds, 6 assists, 3 steals and 3 blocks
- Has four games with 30-plus points and 23 games with 20-plus points, including a streak of 10-straight games
- A finalist for the Senior CLASS Award
- Named to the Wooden Award Ballot (Top 15)
- Named to the Naismith Trophy Men's Midseason Top 30
- A Jerry West Award candidate

Kyle Collinsworth

All-WCC First Team • USBWA All-District

- Ranks 17th in the nation in assists, 57th in steals and 43rd in rebounds
- Ranks 10th in the WCC in scoring, 2nd in rebounding, 12th in field goal percentage, 2nd in assists, 15th in free throw percentage, 2nd in steals, 5th in assist/ turnover ratio, 5th in offensive rebounds, 1st in defensive rebounds and 1st in double-doubles
- Holds the NCAA record for triple-doubles in a season with six and is tied for the career record (against Hawai'i, Gonzaga, at San Francisco, at Pacific, at LMU, vs. Portland)
- Is top 15 at BYU in career rebounds (13th), assists (8th) and steals (7th) and 3rd in assists in a single season, 9th in steals and 10th in double-doubles
- Has 14 double-doubles and has scored in double figures 25 times
- Has season highs of 28 points, 15 rebounds, 11 assists. 6 steals and 2 blocks
- A Cousy Award candidate

Anson Winder

All-WCC Honorable Mention

- · Ranked 14th in the WCC in scoring, 15th in field goal percentage, 6th in steals, 14th in 3-point FG percentage and 8th in 3-point FG made
- Is 17th at BYU in career steals and 20th in career 3-point field goals
- · Has scored in double figures 20 times and reach 20plus points 3 times
- Has season highs of 25 points, 8 rebounds, 6 assists, 5 steals and 2 blocks

BYU AND THE COMPUTERS

According the various ratings, rankings and advanced metrics, BYU has had a strong season. See where the Cougars are currently ranked below (as of March 15, 2015):

NOAA nalings refeellage index (nri)	30
ESPN Basketball Power Index (BPI)	30
Pomeroy Ratings	31
Jeff Sagarin Ratings	34
KPI Sports	46

NCAA Datings Developting Index (DDI) 00

2014-15 STORYLINES AND NOTES

Dave Rose

BYU head coach Dave Rose has led the Cougars to one of the most successful eras in program history since taking over in 2005. His career record of 257-87 ranks him second in BYU history in total victories and first in winning percentage (.747). Rose has been named conference coach of the year three times, district coach of the year twice, led the Cougars to four conference titles, eight NCAA tournament appearances, two NIT appearances, seven 25-win seasons and 10 20-win seasons, including 2014-15. In 2010, he led BYU to its first NCAA tournament victory in 17 years and the Cougars won at least one postseason game in the next three seasons, including a spot in the Sweet 16 in 2011, a win in the 2012 NCAA tournament and a trip to the NIT semifinals in 2013.

Hot shooting from downtown

BYU is hitting threes at a record-setting pace in 2014-15. Through 34 games, the Cougars have made 285 threes - tied for third most during the Dave Rose era - and just off the pace for the BYU record of threes per game set in 2010-11. See below for more data on BYU's 3-point shooting under Rose.

Season	Games Played	Games w/10-plus 3s	Total 3s	3s/Game	Season	Games Played	Games w/10-plus 3s	Total 3s	3s/Game
2005-06	29	5	202	7.0	2010-11	37	11	312	8.43
2006-07	34	7	256	7.5	2011-12	35	8	233	6.7
2007-08	35	11	285	8.1	2012-13	36	4	213	5.9
2008-09	33	8	238	6.8	2013-14	35	3	177	5.1
2009-10	36	9	292	8.1	2014-15	34	11	285	8.38

Cougars leading the league

Tyler Haws is the first player in WCC history to lead the league in scoring in conference games only in three-consecutive seasons. If he maintains his spot as scoring leader in all games, he will also be the first player in league history to lead the league in scoring in all games in three-straight seasons.

		-
WCC Games	Only	
Name	School	Seasons
Tyler Haws	BYU	12-13, 13-14, 14-15
Dior Lowhorn	San Francisco	07-08, 08-09
Jeff Brown	Gonzaga	92-93, 93-94
Terrell Lowery	Loyola Marymount	90-91, 91-92
Quinton Dailey	San Francisco	80-81, 81-82
Frank Oleynick	Seattle	73-74, 74-75
William Averitt	Pepperdine	71-72, 72-73
Steve Gray	Saint Mary's	61-62, 62-63

	All Games		
Name		School	Seasons
	Tyler Haws	BYU	12-13, 13-14, 14-15*
	Dior Lowhorn	San Francisco	07-08, 08-09
	Jeff Brown	Gonzaga	92-93, 93-94
	Terrell Lowery	Loyola Marymount	90-91, 91-92
	Kevin Smith	Loyola Marymount	84-85, 85-86
	Quinton Dailey	San Francisco	80-81, 81-82
	Frank Oleynick	Seattle	73-74, 74-75
	William Averitt	Pepperdine	71-72, 72-73
	Steve Gray	Saint Mary's	61-62, 62-63

Prior to Haws, Brandon Davies was the leading scorer in conference games only in 2011-12 and Noah Hartsock was the leader in all games in 2011-12, giving BYU the league leader in both categories in four-straight seasons. LMU is the only program in the WCC to have the league's leading scorer in four-straight seasons in conference games (1982-83 to 1985-86 and 1987-88 to 1991-92) and all games (1988-89 to 1991-92).

Rose among the nation's best

Dave	Dave Rose is 9th in career winning percentage among active NCAA Division I head coaches (as of March 15, 2015).											
Rk	Coach	Yrs.	W	L	Pct.	Ш	Rk	Coach	Yrs.	W	L	Pct.
1	Mark Few, Gonzaga	16	435	102	.8101		9	Dave Rose, BYU	10	257	87	.7471
2	Roy Williams, UNC	27	748	201	.7882	П	10	Jim Boeheim, Syracuse	39	966	333	.7436
3	John Calipari, Kentucky	23	589	175	.7709		11	Bruce Pearl, Auburn	20	477	165	.7430
4	Mike Krzyzewski, Duke	40	1012	310	.7655		12	Sean Miller, Arizona	11	280	98	.7407
5	Bo Ryan, Wisconsin	31	735	227	.7640	П	13	Rick Pitino, Louisville	30	719	253	.7397
6	Thad Matta, Ohio State	15	400	124	.7634		14	Jamie Dixon, Pittsburgh	12	307	110	.7362
7	Bill Self, Kansas	22	558	182	.7541		15	Josh Pastner, Memphis	6	148	58	.7184
8	Shaka Smart, VCU	6	163	55	.7477							

Number of games to...

See the table below for the number of games it has taken BYU's best scorers to reach various milestones.

1,500 Points	1,600 Points	1,700 Points	1,800 Points	1,900 Points	2,000 Points
Danny Ainge - 77	Danny Ainge - 82	Danny Ainge - 87	Danny Ainge - 91	Danny Ainge - 96	Danny Ainge - 99
Kresimir Cosic - 79	Tyler Haws - 90	Tyler Haws - 93	Tyler Haws - 97	Devin Durrant - 102	Devin Durrant - 106
Tyler Haws - 86	Devin Durrant - 93	Devin Durrant - 96	Devin Durrant - 99	Tyler Haws - 102	Tyler Haws - 108
Devin Durrant - 89	Michael Smith - 95	Michael Smith - 99	Michael Smith - 103	Michael Smith - 107	Michael Smith - 110
Michael Smith - 91	Fred Roberts - 103	Jimmer Fredette - 110	Jimmer Fredette - 114	Jimmer Fredette - 118	Jimmer Fredette - 120
Fred Roberts - 98	Jimmer Fredette - 105	Fred Roberts - 111	Fred Roberts - 118		
2,100 Points	2,200	2,300	2,400	2,500	2,600
Danny Ainge - 102	Danny Ainge - 107	Danny Ainge - 112	Danny Ainge - 115	Tyler Haws - 129	Tyler Haws - 134
Devin Durrant - 111	Devin Durrant - 114	Tyler Haws - 121	Tyler Haws - 125	Jimmer Fredette - 136	
Tyler Haws - 112	Tyler Haws - 115	Michael Smith - 122	Jimmer Fredette - 134		
Michael Smith - 115	Michael Smith - 119	Jimmer Fredette - 131			
Jimmer Fredette - 123	Jimmer Fredette - 127				

ESPN's Seth Greenberg names Collinsworth a nightmare matchup

Seth Greenberg of ESPN.com named Kyle Collinsworth one of the top 10 matchup nightmares in college basketball in an article for ESPN.com Insider. See what he had to say below:

5. Kyle Collinsworth, BYU Cougars

2014-15 per game stats: 13.2 points, 8.5 rebounds, 5.9 assists

Collinsworth is one of the most complete players in college basketball; he has three triple-doubles already this season. A 6-6, 210-pound guard, he sees the floor, rebounds his position and attacks the basket while shooting 38.5 percent from 3-point range. Collinsworth is a hard cutter and a downhill driver who gets to the line more than five times per game. He's an alert defender on and off the ball, and plays with a reckless abandon. He and Tyler Haws form one of the most dynamic wing tandems in the

^{*}WCC Championships and postseason play remain

	AREER ints	
Ро	ints	
	Name, Years	Pts
<u>1</u> 2	Tyler Haws, 2009-10, 12-present Jimmer Fredette, 2007-11	2,68
<u>∠</u> 3	Danny Ainge, 1977-81	2,599
4	Michael Smith, 1983-84, 86-89	2,319
5	Devin Durrant, 1978-80, 82-84	2,28
6	Russell Larson, 1991-95	1,88
7	Fred Roberts, 1978-82	1,84
8	Jeff Chatman, 1984-88	1,82
9	Mekeli Wesley, 1997-01	1,740
11	Mark Bigelow, 1998-99, 01-04 Brandon Davies, 2009-13	1,71
12	Ken Roberts, 1990-91, 93-96	1,652
	Lee Cummard, 2005-09	1,56
	Jonathan Tavernari, 2006-10	1,51
	Kresimir Cosic, 1970-73	1,51
	Joe Nelson, 1947-50	1,49
	Jay Cheesman, 1973-77	1,40
	Roland Minson, 1948-51	1,40
	Andy Toolson, 1984-85, 87-90	1,38
	Trent Plaisted, 2004-08	1,37
22	Marty Haws, 1986-90 Dick Nemelka, 1963-66	1,29
	Alan Taylor, 1976-80	1,28
	Jackson Emery, 2005-06, 08-11	1,23
25	Doug Richards, 1971-74	1,21
	Gary Trost, 1987-88, 90-93	1,20
27	Matt Carlino, 2011-14	1,20
28	Eldon Brinley, 1927-31	1,19
	Noah Hartsock, 2008-12 Joe Richey, 1950-53	1,19 1,17
<u>30</u> 31	Randy Reid, 1992-96	1,17
	Kari Liimo, 1966-69	1,15
	Elwood Romney, 1929-33	1,15
	Doug Howard, 1967-70	1,14
35	Mel Hutchins, 1947-48, 49-51	1,14
36	Travis Hansen, 2000-03	1,13
	Kyle Collinsworth, 2010-11, 12-present	1,13
	Steve Schreiner, 1988-91 John Fairchild, 1963-65	1,12
	Gary Earnest, 1958-61	1,10
	Terrell Lyday, 1999-01	1,10
	Mark Handy, 1973-77	1,09
43	Bruce Burton, 1960-63	1,08
	Keena Young, 2004-07	1,06
	Scott Runia, 1976-80	1,05
	Bernie Fryer, 1970-72	1,03
Po	ints Per Game	
	Name, Years G Pts	Av
1	John Fairchild, 1963-65 53 1,109	20.9
2		7 20.9 5 19.5
3 4		7 <i>19.5</i>
5	Kresimir Cosic, 1970-73 79 1,513	
Fie	ld Goals Made	
	Name, Years	F
1	Danny Ainge, 1977-81	98
	<i>Tyler Haws, 2009-10, 12-present</i> Michael Smith, 1983-84, 86-89	90 88
Fie	ld Goal Attempts	
	Name, Years	F
	Tyler Haws, 2009-10, 12-present	1,89
	Danny Ainge, 1977-81	
	Jimmer Fredette, 2007-11	1,84
Fre	ee Throws Made	
	Name, Years Tyler Haws, 2009-10, 12-present	<i>F 72</i>
	ryioi riavvo, 2005-10, 12-present	12

1 Tyler Haws, 2009-10, 12-presei	nt		722
2 Jimmer Fredette, 2007-11			627
3 Devin Durrant, 1978-80, 82-84			621

Free Throw Attempts			
Rk Name, Years			FT
1 Devin Durrant, 1978-80, 82-84			820
2 Tyler Haws, 2009-10, 12-presei	nt		817
3 Jimmer Fredette, 2007-11			711
4 Brandon Davies, 2009-13			691
5 Russell Larson, 1991-95			673

Free Throw Percentage*			
Rk Name, Years	FT	FTA	Pct
1 Tyler Haws, 2009-10, 12-present	722	817	.884
2 Jimmer Fredette, 2007-11	627	711	.882
3 Michael Smith, 1983-84, 86-89	431	491	.878
4 Loo Cummard 2005 00	201	240	010

349 407

338

4 Lee Cummard, 2005-09 5 Randy Reid, 1992-96 *Minimum 200 FT Made

Rk Name, Years	3FG
1 Jimmer Fredette, 2007-11	296
2 Jonathan Tavernari, 2006-10	265
3 Jackson Emery, 2005-06, 08-11	230
4 Mark Bigelow, 1998-99, 01-04	213
5 Mike Rose, 2003-07	163
6 Matt Carlino, 2011-14	157
Tyler Haws, 09-10, 12-present	157
8 Lee Cummard, 2005-09	153
9 Andy Toolson, 1984-85, 87-90	141
10 Nick Sanderson, 1991-93	129
11 Terrell Lyday, 1999-01	127
12 Mark Heslop, 1988-92	126
13 Michael Smith, 1983-84, 86-89	116
14 Randy Reid, 1992-96	114
15 Austin Ainge, 2003-07	113
16 Nathan Call, 1986-88, 90-92	110
17 Jimmy Balderson, 2001-02, 04-07	109
18 Todd Christensen, 1995-96, 98-00	104
19 Brock Zylstra, 2009-13	102
20 Anson Winder, 2011-present	99
21 Chase Fischer, 2014-present	97

2 Point Field Cools Mode

Rebounds Rk Name, Years 1 Michael Smith, 1983-84, 86-89 122 2 Kresimir Cosic, 1970-73 79 7.6 919 Alan Taylor, 1976-80 110 919 8.4 4 Greg Kite, 1979-83 5 Brandon Davies, 2009-13 847 840 7.6 6.2 6 Fred Roberts, 1978-82 7 Steve Trumbo, 1978-82 8 Russell Larson, 1991-95 9 John Benson, 1954-57 7.0 7.2 6.4 116 835 129 821 8 Hussell Lalsoli, 1991-95 129 9 John Benson, 1954-57 78 10 Mark Handy, 1973-77 96 11 Bruce Burton, 1960-63 78 12 Ken Roberts, 1990-91, 93-96 126 10.3 801 776 8.3 9.9 753 6.0 13 Kyle Collinsworth, 2010-11, 13-present102 14 Herschel Pedersen, 1953-56 73 15 Jay Cheesman, 1973-77 103 737 7.2 721 712 9.9 6.9 16 Jeff Chatman, 1984-88 696 5.7 5.2 17 Lee Cummard, 2005-09 Trent Plaisted, 2004-08 131 686 103 686 6.7

Steals			
Rk Name, Years	G	Stl	Avg
1 Jackson Emery, 2005-06, 08-11	133	249	1.9
2 Danny Ainge, 1977-81	118	195	1.7
3 Marty Haws, 1986-90	123	182	1.5
4 Jimmer Fredette, 2007-11	139	167	1.2
5 Jonathan Tavernari, 2006-10	132	165	1.3
6 Matt Carlino, 2011-14	96	161	1.7
7 Kyle Collinsworth, 2010-11, 12-present	102	155	1.5
8 Scott Sinek, 1981-85	115	140	1.2
9 Nathan Call, 1986-88, 90-92	129	138	1.1
10 Tyler Haws, 2009-10, 12-present	138	138	1.0
11 Brandon Davies, 2009-13	135	132	1.0
12 Russell Larson, 1991-95	129	131	1.0
13 Lee Cummard, 2005-09	131	129	1.0
14 Matt Montague, 1996-97, 99-02			1.0
15 Randy Reid, 1992-96	125	118	0.9
16 Mark Bigelow, 1998-99, 01-04	120	116	1.0
17 Anson Winder, 2011-present	128	107	0.8
18 Ken Roberts, 1990-91, 93-96	126		0.8
19 Justin Weidauer, 1991-92, 95-98		102	1.2
20 Terrell Lyday, 1999-01	66	99	1.5
21 Mekeli Wesley, 1997-01	115	97	0.8

Ste	eals Per Game			
Rk	Name, Years	G	StI	Avg
1	Jackson Emery, 2005-06, 08-11	133	249	1.87
2	Matt Carlino, 2011-present	96	161	1.677
3	Danny Ainge, 1977-81	118	195	1.652
4	Kyle Collinsworth, 2010-11, 12-present	102	155	1.52
5	Terrell Lyday, 1999-01	66	99	1.50
6	Mike Hall, 2003-05	60	89	1.48
7	Marty Haws, 1986-90	123	182	1.48
8	Robbie Reid, 1993-95	64	94	1.47
9	Rafael Araujo, 2002-04	62	88	1.42
10	Jonathan Tavernari, 2006-10	132	165	1.25
11	Brett Applegate, 1982-84	60	74	1.23
12	Scott Sinek, 1981-85	115	140	1.22
13	Jimmer Fredette, 2007-11	139	167	1.20
14		85	102	1.20
15	Michael Vranes, 1996-97, 98-00	63	71	1.13
16	Nathan Call, 1986-88, 90-92	129	138	1.07
17	Kevin Woodberry, 2002-04	62	65	1.05
18	Kevin Santiago, 1988-90	59	61	1.034
19	Matt Montague, 1996-97, 99-02	122	124	1.0164
20	Russell Larson, 1991-95	129	131	1.0155
21	Tyler Haws, 2009-10, 12-present	138	138	1.0

Minutes Pla	yed			
Rk Name, Yea	rs	G	StI	Avg
1 Tyler Haws	2009-10, 12-pres	ent 138	4,389	31.8
2 Danny Aing	e, 1977-81	118	4,259	36.1
3 Jimmer Fre	dette, 2007-11	139	4,119	29.6
4 Fred Robert	s, 1978-82	119	4,058	34.1
Games Star	ted			
Rk Name, Yea	rs			GS

Rk	Name, Years	GS
1	Tyler Haws, 2009-10, 12-present	136
2	Randy Reid, 1992-96	123
G	ames Played	
Rk	Name, Years	GS
1	Charles Abouo, 2008-12	141
2	Jimmer Fredette, 2007-11	139
3	Tyler Haws, 2009-10, 12-present	138
4	Brandon Davies, 2009-13	135
5	Noah Hartsock, 2008-12	134
J	II F 000F 00 00 11	100
6	Jackson Emery, 2005-06, 08-11	133

Rk	Name, Years	G	StI	Avg
1	Ken Roberts, 1990-91, 93-96	126	268	2.13
2	Brandon Davies, 2009-13	135	246	1.82
3	Russell Larson, 1991-95	129	245	1.90
4	Nate Austin, 2011-present	116	235	2.03
5	Trent Plaisted, 2004-08	103	231	2.24
6	Kyle Collinsworth, 2010-11, 13-presei	nt 102	220	2.16
7	Gary Trost, 1987-88, 90-93	114	210	1.84
8	Lee Cummard, 2005-09	131	202	1.54
9	Keena Young, 2004-07	88	201	2.28
10	Noah Hartsock, 2008-12	134	194	1.45
11	Mekeli Wesley, 1997-01	115	182	1.58
12	Rafael Araujo, 2002-04	62	178	2.87
13	Charles Abouo, 2008-12	141	177	1.26
14	Justin Weidauer, 1991-92, 95-9	8 85	176	2.07
15	Tyler Haws, 2009-10, 12-preser	nt 138	176	1.28
16	Nathan Cooper, 1995-96, 98-01	122	172	1.8

Most 20-Point Games	
Rk Name, Years	#
1 Tyler Haws, 2009-10, 12-present	73
2 Michael Smith, 1983-84, 86-89	67
3 Danny Ainge, 1977-81	65
4 Jimmer Fredette, 2007-11	63
5 Devin Durrant, 1978-80, 82-84	57
Consecutive 20-Point Games	
Rk Name, Years	Pts
1 Jimmer Fredette, 1/5/11 to 3/24/11	22
O D Al 40/40/00 t- 4/04/04	4.0

Rk	Name, Years	Pts
1	Jimmer Fredette, 1/5/11 to 3/24/11	22
2	Danny Ainge, 12/19/80 to 1/24/81	12
	Michael Smith, 12/17/88 to 2/2/89	12
4	Devin Durrant, 12/28/83 to 2/8/84	11
	Tyler Haws, 3/2/13 to 11/25/13	11
6	Michael Smith, 2/9/89 to 3/10/89	10
	Tyler Haws, 1/3/15 to 2/7/15	10
8	Timo Saarelainen, 1/17/85 to 2/9/85	8
	Michael Smith, 3/11/88 to 12/9/88	8
10	Devin Durrant, 11/26/83 to 12/21/83	7
	Devin Durrant, 2/25/84 to 3/17/84	7
	Jimmer Fredette, 3/11/10 to 11/20/10	7
	Tyler Haws, 12/29/12 to 1/19/13	7
	Russell Larson, 12/6/94 to 12/30/94	7
15	Devin Durrant, 1/14/83 to 1/27/83	6
	Jimmer Fredette, 12/8/10 to 12/30/10	6
	Tyler Haws, 11/9/12 to 11/24/12	6
	Kenneth Roberts, 2/15/96 to 3/7/96	6

Michael Smith, 1983-84, 86-89	
Devin Durrant, 1978-80, 82-84	
Tyler Haws, 2009-10, 12-present	
Danny Ainge, 1977-81	
Kresimir Cosic, 1970-73	
Dick Nemelka, 1963-66	
John Fairchild, 1963-65	
	_
Timo Saarelainen, 1980-85 Prosecutive Games in Double Figures	
Danny Ainge, 12/13/77 to 3/21/81	
Michael Smith, 1/10/87 to 3/10/89	
	Tyler Haws, 2009-10, 12-present Danny Ainge, 1977-81 Kreslmir Cosic, 1970-73 Dick Nemelka, 1963-66 John Fairchild, 1963-65 Timo Saarelainen, 1980-85 wnsecutive Games in Double Figures Name, Years

Tyler Haws, 1/26/13 to 12/20/14

Devin Durrant, 11/26/82 to 2/16/84 Jeff Chatman, 1/24/87 to 3/19/88

Russell Larson, 12/10/93 to 1/9/95
7 Jimmer Fredette, 3/6/10 to 3/24/11

60

51 44

42

Double-Figure Scoring Games

Name, Years	Pts
Tyler Haws, 2009-10, 12-14	121
Danny Ainge, 1977-81	117
Jimmer Fredette, 2007-11	106
Michael Smith, 1983-84, 86-89	100
Devin Durrant, 1978-80, 82-84	99
Mark Bigelow, 1998-99, 01-04	99
	Tyler Haws, 2009-10, 12-14 Danny Ainge, 1977-81 Jimmer Fredette, 2007-11 Michael Smith, 1983-84, 86-89 Devin Durrant, 1978-80, 82-84

Assists

Name, Years	G	StI	Avg
Matt Montague, 1996-97, 99-02	122	570	4.7
Danny Ainge, 1977-81	118	539	4.6
Nathan Call, 1986-88, 90-92	129	528	4.1
Jimmer Fredette, 2007-11	139	515	3.7
Marty Haws, 1986-90	123	502	4.1
Randy Reid, 1992-96	125	458	3.7
Matt Carlino, 2011-13	96	437	4.6
Kyle Collinsworth, 2010-11, 12-present	102	418	4.1
Scott Runia, 1976-80	110	405	3.7
Lee Cummard, 2005-09	131	372	2.8
	Matt Montague, 1996-97, 99-02 Danny Ainge, 1977-81 Nathan Call, 1986-88, 90-92 Jimmer Fredette, 2007-11 Marty Haws, 1986-90 Randy Reid, 1992-96 Matt Carlino, 2011-13 Kyle Collinsworth, 2010-11, 12-present Scott Runia, 1976-80	Matt Montague, 1996-97, 99-02 122 Danny Ainge, 1977-81 118 Mathan Call, 1986-88, 90-92 129 Jimmer Fredette, 2007-11 139 Marty Haws, 1986-90 123 Randy Reid, 1992-96 125 Matt Carlino, 2011-13 25 Kyle Collinsworth, 2010-11, 12-present 102 100 Scott Runia, 1976-80 110	Matt Montague, 1996-97, 99-02 122 570 Danny Ainge, 1977-81 118 539 Nathan Call, 1986-88, 90-92 129 528 Jimmer Fredette, 2007-11 139 515 Marty Haws, 1986-90 123 502 Randy Reid, 1992-96 125 458 Matt Carlino, 2011-13 96 437 Kyle Collinsworth, 2010-11, 12-present 102 418 Scott Runia, 1976-80 110 405

Assists Per Game

Rk	Name, Years	G	Stl	Avg
1	Matt Montague, 1996-97, 99-02	122	570	4.67
2	Danny Ainge, 1977-81	118	539	4.57
3	Matt Carlino, 2011-14	96	437	4.55
4	Kyle Collinsworth, 2010-11, 12-presen	t 102	418	4.098
5	Nathan Call, 1986-88, 90-92	129	528	4.093
6	Marty Haws, 1986-90	123	502	4.081
7	Jimmer Fredette, 2007-11	139	515	3.71
8	Scott Runia, 1976-80	110	405	3.68
9	Randy Reid, 1992-96	125	458	3.66
10	Robbie Reid, 1993-95	64	226	3.53

NCAA RECORDS

Career Points

Rk	Name, School Last	Season	Vre	G	Pts
19	Hank Gathers, LMU	1990		117	2,723
20	Reggie Lewis, Northeastern	1987	4	122	2.708
21	Daren Queenan, Lehigh	1988	4	118	2,703
22	Byron Larkin, Xavier	1988	4	121	2,696
23	Tyler Haws, BYU	2015	4	138	2,687
24	Bo McCalebb, New Orleans	2008	5	128	2,679
25	David Robinson, Navy	1987	4	127	2,669
26	Wayman Tisdale, Oklahoma	1985	3	104	2,661
27	Stephen, Curry, Davidson	2009	3	104	2,635
28	Troy Bell, Boston College	2003	4	122	2,632
29	Michael Brooks, La Salle	1980	4	114	2,628
30	Calbert Cheaney, Indiana	1993	4	132	2,613
31	Mark Macon, Temple	1991	4	126	2,609
32	Don MacLean, UCLA	1992	4	127	2,608
33	Joe Dumars, McNeese State	1985	4	116	2,605
34	Henry Domercant, Eastern Illino	is 2003	4	120	2,602
35	Jimmer Fredette, BYU	2011	4	139	2,599
36	Terrance Bailey, Wagner	1987	4	110	2,591
37	Dicke Hemeric, Wake Forest	1955	4	104	2,587
38	Calvin Natt, LaMonroe	1979	4	108	2,581
39	Derrick Chievous, Missouri	1988	4	130	2,580
40	Skip Henderson, Marshall	1988	4	125	2,574
41	Andrew Goudelock, College of Charlest	on 2011	4	140	2,571

Career Free Throw Percentage

Rk	Names, School Last Sc	eason	FT-FTA	Pct
1	Blake Ahearn, Missouri	2007	435-460	.9457
2	Derek Raivio, Gonzaga	2007	343-370	.9270
3	Gary Buchanan, Villanova	2003	324-355	.9127
4	J.J. Redick, Duke	2006	662-726	.9118
5	Greg Starrick, Kentucky/ So. III.	1972	341-375.	90933
6	Johnny Dee, San Diego*	2015	381-419.	90931
7	Jake Moore, Nebraska	1982	446-495	.9010
8	A.J. Graves, Butler	2008	362-402	.9005
9	Steve Henson, Kansas	1990	361-401	.9002
10	Steve Alford, Indiana	1987	535-596	.8977
11	Bob Lloyd, Rutgers	1967	543-605	.8975
12	Brian Barbour, Columbia	2013	401-447	.8971
13	Jake Sullivan, Iowa	2004	354-395	.8962
14	Jim Barton, Dartmouth	1989	394-440	.8955
15	Nik Cochran, Davidson	2013	358-401	.8928
16	Tommy Boyer, Arkansas	1963	315-353	.8924
17	Donald Sims, Appalachian State	2011	545-611	.8920
18	David Kool, Western Michigan	2010	605-680	.8897
19	Gerry McNamara, Syracuse	2006	435-490	.8878
20	Brent Jolly, Tennessee Tech	2003	347-391	.8875
21	Marcus Wilson, Evansville	1999	455-513	.8869
22	Robby Ptaceki, Central Connecticut	2012	392-442	.8869
23	Ron Perry, Holy Cross	1980	680-768	.8854
24	Joe Crispin, Penn State	2001	448-506	.8854
25	Mike Joseph, Bucknell	1990	397-449	.8842
26	Tyler Haws, BYU*	2015	722-817	.8837
27	Joseph Young, Oregon*	2015	448-507	.8836
*CL	ırrent Student-Athlete			

INDIVIDUAL SEASON RECORDS

Rk	Name, Years	G	Pts	Avg
1	Jimmer Fredette, 2010-11	37	1,068	28.9
2	Devin Durrant, 1983-84	31	866	27.9
3	Michael Smith, 1988-89	29	765	26.4
4	Danny Ainge, 1980-81	32	782	24.4
5	Dick Nemelka, 1965-66	25	599	24.0
6	Tyler Haws, 2013-14	33	767	23.2
7	Devin Durrant, 1982-83	29	662	22.8
8	Kresimir Cosic, 1971-72	26	581	22.35
9	Jimmer Fredette, 2009-10	34	751	22.09
10	Timo Saarelainen, 1984-85	29	639	22.0
11	Tyler Haws, 2014-15	34	743	21.9
12	Tyler Haws, 2012-13	36	780	21.7
*1/	linimum 20 Games Played			

Points

Rk	Name, Years	G	Pts	Avg
1	Jimmer Fredette, 2010-11	37	1,068	28.9
2	Devin Durrant, 1983-84	31	866	27.9
3	Danny Ainge, 1980-81	32	782	24.4
4	Tyler Haws, 2012-13	36	780	21.7
5	Tyler Haws, 2013-14	33	767	23.2
6	Michael Smith, 1988-89	29	765	26.4
7	Jimmer Fredette, 2009-10	34	751	22.1
8	Tyler Haws, 2014-15	34	743	21.9

3-Point Field Goals

R	k Name, Years	3FG
1	Jimmer Fredette, 2010-11	124
2	Chase Fischer, 2014-15	97
3	Jackson Emery, 2010-11	92
4	Jonathan Tavernari, 2007-08	88

3-Point Field Goal Percentage*

Rk Name, Years		3FG	3FGA	Pct
1 Nathan Call, 19	991-92	45	85	.529
Andy Toolson,	1989-90	74	151	.490
3 Brock Reichne	r, 2005-06	53	110	.482
4 Skyler Halford	, 2014-15	49	102	.480
5 Austin Ainge, 2	2006-07	56	117	.479
6 Lee Cummard,	2007-08	60	127	.472
7 Mike Rose, 20	06-07	61	131	.466
8 Mark Heslop, 1	1991-92	58	127	.457
9 Jimmer Fredet	te, 2009-10	77	175	.440
10 Lee Cummard,	2006-07	40	92	.435
*Minimum 35 3	FG Made			

3-Point Field Goal Percentage*

Rk Name, Years	3FG	3FGA	Pct
1 Andy Toolson, 1989-90	74	151	.490
2 Jimmer Fredette, 2009-10	77	175	.440
3 Jackson Emery, 2009-10	85	197	.431
4 Chase Fischer, 2014-15	97	236	.411
5 Jimmer Fredette, 2010-11	124	313	.396
*Minimum 70 3FG Made			

3-Point Field Goals Per Game*

Rk Name, Years	G	3FGA	Pct
1 Jimmer Fredette, 2010-11	37	124	3.4
2 Chase Fischer, 2014-15	33	97	2.9
3 Jonathan Tavernari, 2008-09	33	85	2.6
4 Jonathan Tavernari, 2007-08	35	88	2.51
5 Jackson Emery, 2010-11	37	92	2.49
*Minimum 20 Games Played			

Free Throw Percentage*

Rk Name, Years	FT	FTA	Pct
Michael Smith, 1988-89	160	173	.925
2 Tyler Haws, 2009-10	110	120	.917
3 Michael Smith, 1986-87	103	114	.904
4 Bob Quinney, 1964-65	55	61	.902
Chris Nikchevich, 1983-84	55	61	.902
6 Jimmer Fredette, 2010-11	252	282	.894
7 Jimmer Fredette, 2009-10	224	251	.892
8 Tyler Haws, 2013-14	223	253	.881
9 Scott Runia, 1978-79	50	57	.8772
10 Tyler Haws, 2012-13	185	211	.8770
11 Tyler Haws, 2014-15	204	233	.876
12 Gary Batchelor, 1962-63	104	119	.87395
13 Brian Taylor, 1987-88	97	111	.87387
*Minimum 50 FT Made			

Free Throws Made

F	Rk Name, Years	FI
_1	1 Jimmer Fredette, 2010-11	252
2	Devin Durrant, 1983-84	242
3	3 Jimmer Fredette, 2009-10	224
4	Tyler Haws, 2013-14	223
į	5 Tyler Haws, 2014-15	204
6	5 Devin Durrant 1982-83	200

Assists

Rk	Name, Year	G	Ast	Avg
1	Matt Montague, 2001-02	30	217	7.2
2	Nathan Call, 1991-92	32	204	6.4
3	Kyle Collinsworth, 2014-15	32	187	5.8
4	Matt Carlino, 2012-13	36	171	4.8
5	Nathan Call, 1990-91	34	164	4.8

Assists Per Game*

Rk Name, Year	G	Ast	Avg
1 Matt Montague, 2001-02	30	217	7.2
2 Nathan Call, 1991-92	32	204	6.4
3 Kyle Collinsworth, 2014-15	32	187	5.8
4 Danny Ainge, 1977-78	30	158	5.3
5 Marty Haws, 1988-89	29	149	5.14
*Minimum 20 Games Played			

Steals

Rk	Name, Year	G	Stl	Avg
1	Jackson Emery, 2010-11	37	101	2.7
2	Jackson Emery, 2009-10	35	91	2.6
3	Marty Haws, 1989-90	30	66	2.2
4	Matt Carlino, 2012-13	36	64	1.8
5	Terrell Lyday, 1999-00	33	62	1.9
6	Robbie Reid, 1994-95	32	61	1.9
	Matt Carlino, 2013-14	35	61	1.7
8	Danny Ainge, 1977-78	30	60	2.0
9	Kyle Collinsworth, 2014-15	32	59	1.8
10	Kyle Collinsworth, 2013-14	34	57	1.7

Steals Per Game*

Rk Name, Year	G	StI	Avg	
 Jackson Emery, 2010-11 	37	101	2.7	
2 Jackson Emery, 2009-10	35	91	2.6	
3 Marty Haws, 1989-90	30	66	2.2	
4 Danny Ainge, 1977-78	30	60	2.00	
5 Robbie Reid, 1994-95	32	61	1.91	
6 Terrell Lyday, 1999-00	33	62	1.88	
7 Kyle Collinsworth, 2014-15	32	59	1.84	
8 Matt Carlino, 2012-13	36	64	1.8	
*Minimum 20 Games Played				

Double-Doubes

Rk	Name, Years	4
1_	John Fairchild, 1964-65	22
2	Brett Applegate, 1983-84	2
3	Kresimir Cosic, 1971-72	20
4	Steve Trumbo, 1981-82	18
5	John Fairchild, 1963-64	17
6	Russell Larson, 1993-94	16
	Rafael Araujo, 2003-04	16
8	Bruce Burton, 1962-63	15
	Kresimir Cosic, 1970-71	15
10	Kyle Collinsworth, 2014-15	14
11	Kresimir Cosic, 1972-73	13

Triple-Doubles

Rk	Name, Years	T-D
1	Kyle Collinsworth, 2010-11, 12-present	6*
2	Four players	1
*NC	CAA single-season record, tied NCAA career record	

20-Point Games

Rk	Name, Years	#
1	Jimmer Fredette, 2010-11	33
2	Michael Smith, 1988-89	27
	Devin Durrant, 1983-84	27
4	Tyler Haws, 2012-13	25
5	Danny Ainge, 1980-81	24
6	Tyler Haws, 2014-15	23
7	Michael Smith, 1987-88	22
	Jimmer Fredette, 2009-10	22

Most 3-Steals Games

Rk	Name, Years	#
1	Jackson Emery, 2010-11	19
2	Jackson Emery, 2009-10	17
3	Marty Haws, 1989-90	12
4	Matt Carlino, 2012-13	11
	Danny Ainge, 1977-78	11
	Kyle Collinsworth, 2010-11, 12-present	11

Most 10 Assist Games

Rk	Name, Years	#
1	Matt Montague, 2000-01	7
	Kyle Collinsworth, 2010-11, 12-present	7
3	Nathan Call, 1991-92	5

Most 3 3-Pointers Games

Rk	Name, Years	#
1	Jimmer Fredette, 2010-11	22
2	Jackson Emery, 2010-11	17
	Jonathan Tavernari, 2008-09	17
4	Chase Fischer, 2014-15	16
5	Jackson Emery, 2009-10	15

Most 5 3-Pointers Games

Rk	Name, Years	G
1	Jimmer Fredette, 2010-11	10
2	Chase Fischer, 2014-15	7
3	Jackson Emery, 2010-11	6
4	Jackson Emery, 2009-10	5
	Jonathan Tavernari, 2007-08	5

Consecutive Games with a Three

Rk Name, Years	G
1 Jimmer Fredette. 2010-11	28
2 Jonathan Tavernari, 2008-09	20
3 Terrell Lyday, 1999-00	21
4 Chase Fischer, 2014-15	18
5 Andy Toolson, 1989-90	16
Skyler Halford, 2014-15	16
Jonathan Tavernari, 2007-08	16

FRESHMAN SEASON RECORDS Blocks

Rk	Name, Years	G	Blk	Avg
1	Shawn Bradley, 1990-91	34	177	5.2
2	Russell Larson, 1991-92	32	41	1.3
3	Corbin Kaufusi, 2014-15	33	33	1.0
4	Alan Pollard, 1984-85	29	30	1.0
	Chris Miles, 2004-05	28	30	1.1
6	Trent Plaisted, 2005-06	29	27	0.9

Blocks Per Game'

Rk	Name, Years	G	Blk	Avg
1	Shawn Bradley, 1990-91	34	177	5.2
2	Russell Larson, 1991-92	32	41	1.3
3	Chris Miles, 2004-05	28	30	1.1
4	Alan Pollard, 1984-85	29	30	1.03
5	Corbin Kaufusi, 2014-15	33	33	1.00
6	Trent Plaisted, 2005-06	29	27	0.9
7	Fred Roberts, 1978-79	28	23	0.8
8	Eric Nielsen, 1996-97	26	19	0.731
9	Eric Mika, 2013-14	33	24	0.727
10	Mekeli Wesley, 1997-98	30	21	0.7
*M	inimum 20 Games Played			

INDIVIDUAL SINGLE GAME 3-Point Field Goals

Rk Name, Years	3FG
1 Chase Fischer (Jr.) vs. Chaminade, 11/25/2014	* 10
2 Jimmer Fredette (Jr.) at Arizona, 12/28/2009	9
*Also set the BYU records for most threes in a half (9)	and
the meet made throse without a mice (8)	

3-Point Field Goal Percentage (Freshman)*

Rk	Name, Years	FG	FGA	Pct
1	Jonathan Tavernari vs. TCU, 01/10/2007	6	7	.857
	Anson Winder vs. Buffalo, 12/20/2011	6	7	.857
3	Jimmer Fredette vs. Hartford, 11/20/2007	4	5	.800
	Tyler Haws vs. Wyoming, 01/20/2010	4	5	.800
	Mike Rose vs. Western Oregon, 12/10/2003	4	5	.800
	Isaac Neilson at Weber State, 12/13/2014	4	5	.800
*M	inimum 5 3-Point FG Attempts			

TEAM SEASON RECORDS 3-Point Field Goals

Rk Season	3FG
1 2010-11	312
2 2009-10	292
3 2007-08	285
2014-15	285

Steals

Rk	Season	Sti
1	2009-10	307
2	2010-11	298
3	2011-12	296
4	2012-13	291
5	2014-15	257
6	2013-14	251

TEAM SINGLE GAME RECORDS

Rk	Name, Years	Pts
1	vs. Sacramento State, 02/25/1993	128
2	at Americas, 12/10/1965	123
	at San Diego State, 01/24/1980	123
4	vs. Utah State, 12/19/1987	121
	vs. Chaminade, 11/25/2014	121

Most Points, 1st Half

Rk	Name, Years	Pts
1	vs. Hofstra, 11/30/1983	66
	vs. Chaminade, 11/25/2014	66

3-Point Field Goals

Rk Name, Years	3FG
1 vs. Chaminade, 11/25/2014*	17
2 at Air Force, 02/09/2011	15
vs. UNLV, 02/03/2007	15
vs. Longwood, 11/18/2011	15
vs. Eastern Kentucky, 11/29/2014	15
at San Francisco, 01/03/2015**	15
vs. Santa Clara, 01/31/15	15
*Also set the BYU record for most threes in a h	alf (14)

^{*}Also set the BYU record for most threes in a half (14)
**Made the second-most threes in a half in BYU history (11)

Steals

Rk	Name, Years	3FG
1	vs. Southern Virginia, 11/29/2014	19
2	at Portland, 02/04/2012	18
3	vs. James Madison, 12/19/1990	17
	at Colorado State, 01/28/2006	17
	vs. Southern, 11/24/2009	17
	at Portland, 02/26/2015	17

WCC RECORDS – ALL GAMES^ Scoring

Rk Name, School	Pts
1 Hank Gathers, LMU, 1988-90	2,490
2 Kevin Foster, Santa Clara, 2008-13	2,423
3 Tyler Haws, BYU, 2009-10, 12-present	2,290

Free Throws Made

Rk	Name, School	FT
1	Tyler Haws, BYU, 2009-10, 12-present	612
2	Mike Yoest, LMU, 1984-88	561

Free Throw Percentage*

Rk Name, Years	FT	FTA	Pct
1 Derek Raivio, Gonzaga	343	370	92.7
2 Johnny Dee, San Diego	331	367	90.1
3 T.J. Campbell, Portland	152	173	87.9
4 Tyler Haws, BYU	612	697	87.8
5 Rick Ragsdale, LMU	204	233	87.6
*Minimum 150 Free Throws Made			

WCC RECORDS - CONFERENCE GAMES^ Scoring

Rk	Name, School	Pts
1	Hank Gathers, LMU, 1988-90	1,190
2	Tyler Haws, BYU, 2009-10, 12-present	1,142
3	Anthony Ireland, LMU, 2010-14	1,080
4	Bill Cartwright, San Francisco, 1975-79	1,065
5	Jose Slaughter, Portland, 1977-81	1,050

Free Throws Made

Rk	Name, School	FT
1	Tyler Haws, BYU, 2009-10, 12-present	306
2	Rick Adelman, Loyola Marymount, 1965-68	261
	Steve Fbey, Penperdine, 1965-68	261

Free Throw Percentage*

Rk	Name, Years	FT	FTA	Pct
1	Derek Raivio, Gonzaga	158	167	94.6
2	Johnny Dee, San Diego	203	219	92.7
3	Mitch Burley, Santa Clara	95	106	89.6
4	Dan Dickau, Gonzaga	156	175	89.1
5	Jim McPhee, Gonzaga	219	248	88.3
6	Rick Ragsdale, LMU	128	145	88.3
7	Haywood Eaddy, LMU	92	105	87.6
8	Steve Nash, Santa Clara	199	229	86.9
9	Darren Cooper, Portland	158	184	85.9
10	Damin Lopez, Pepperdine	83	97	85.6
11	Tyler Haws, BYU	306	358	85.5
+4	41-1 70 F TI A	A1 -		

^{*}Minimum 70 Free Throws Made

[^]Only include seasons in which student-athlete competed in the West Coast Conference

BYU BASKETBALL

BYU'S RECORD WH					
Venue	14-15	Н	Α	N	Under Ros
Overall	25-9	13-3	8-3	4-3	257-87
Home	13-3	_	_	_	144-15
Away	8-3	_	_	_	76-46
Neutral	4-3	_	_	_	37-26
Lead at the half/end of game	14-15	Н	Α	N	Under Ros
BYU leads at the half	20-3	12-1	5-2	3-0	212-26
Opponent leads at the half	3-5	1-1	2-1	0-3	37-56
Score tied at the half	2-1	0-1	1-0	1-0	8-5
BYU leads w/5 min left	24-1	12-0	8-1	4-0	243-9
Opponent leads w/5 min left	0-7	0-3	0-2	0-2	11-76
Score tied w/5 min left	1-1	1-0	0-0	0-1	3-2
BYU leads w/1 min left	25-1	13-0	8-0	4-1	251-2
Opponent leads w/1 min left	0-7	0-3	0-3	0-1	3-80
Score tied w/1 min left	0-1	0-0	0-0	0-1	3-5
Game goes into overtime	1-2	1-0	0-0	0-2	8-7
BYU scores	14-15	Н	Α	N	Under Ros
100-plus points	2-0	1-0	0-0	1-0	14-1
90-99 points	8-0	4-0	3-0	1-0	47-2
80-89 points	7-3	3-1	3-0	1-2	86-12
70-79 points	8-4	5-0	2-3	1-1	86-27
60-69 points	0-2	0-2	0-0	0-0	20-39
60 or less points	0-0	0-0	0-0	0-0	4-6
Opponent scores	14-15	Н	A	N	Under Ros
100-plus points	0-0	0-0	0-0	0-0	2-3
90-99 points	1-2	1-0	0-0	0-2	3-9
80-89 points	4-4	1-1	2-2	1-1	15-32
70-79 points	9-1	5-0	1-1	3-0	60-35
60-69 points	7-2	4-2	3-0	0-0	105-8
50-59 points	2-0	2-0	0-0	0-0	52-0
50 or less points	2-0	0-0	1-0	0-0	20-0
BYU double figure scorers	14-15	H	A	N	Under Ros
One player in double figures	0-0	0-0	0-0	0-0	1-4
	5-2	3-1	1-0	1-1	31-21
Two players in double figures	_	_	4-1	_	
Three players in double figures	5-4	1-2		0-1	90-38
Four players in double figures	11-2	6-0	2-2	3-0	90-19
Five players in double figures	3-1	2-0	1-0	0-1	33-5
Six players in double figures	0-0	0-0	0-0	0-0	10-0
Seven players in double figures	1-0	1-0	0-0	0-0	1-0
Shooting, rebounding and TOs	14-15	Н	A	N	Under Ros
BYU shoots 50% or better	13-0	8-0	3-0	2-0	114-9
Opponent shoots 50% or better	1-1	1-0	0-0	0-1	15-32
BYU outshoots opponent	17-1	9-0	5-1	3-0	207-16
Opponent outshoots BYU	8-8	4-3	3-2	1-3	49-69
Teams shoot equal FG%	0-0	0-0	0-0	0-0	1-2
BYU outrebounds opponent	21-1	10-0	7-0	4-1	197-24
Opponent outrebounds BYU	4-5	3-2	1-1	0-2	49-57
BYU, opponent tie in rebounds	0-3	0-1	0-2	0-0	11-6
BYU has a positive TO margin	13-4	9-1	4-1	0-2	161-34
BYU has a negative TO margin	8-3	3-2	3-0	2-1	69-44
BYU, opponent tie in TOs	4-2	1-0	1-2	2-0	27-9
Wins, losses and rest	14-15	Н	Α	N	Under Ros
Coming off a win	17-8	8-3	6-2	3-3	188-69
Coming off a loss	8-1	5-0	2-1	1-0	69-18
Two-plus days between games	14-6	7-3	5-2	2-1	208-66
One day between games	9-1	5-0	3-1	1-0	37-7
Playing the next day	2-2	1-0	0-0	1-2	12-14
Days	14-15	Н	A	N	Under Ros
Monday	1-1	0-0	0-0	1-1	7-2
Tuesday	4-1	2-0	1-0	1-1	37-7
Wednesday	1-2	1-1	0-0	0-1	50-14
Thursday	6-2	3-1	3-1	0-0	32-20
Friday	1-0	1-0	0-0	0-0	24-7

BYU'S RECORD			٨	N	II. I. D.
On television	14-15	Н	A	N	Under Rose
All games on TV	25-9	13-3	8-3	4-3	220-81
On BYUtv	11-0	9-0	1-0	1-0	74-6
On ESPN	0-1	0-0	0-0	0-1	1-3
On ESPN2	5-4	1-1	1-1	3-2	12-17
On ESPNU	4-2	3-2	1-0	0-0	16-6
On ESPNEWS	0-0	0-0	0-0	0-0	1-0
On TWC/ROOT Sports	3-2	0-0	3-2	0-0	7-6
On truTV	0-0	0-0	0-0	0-0	1-3
On CBS	0-0	0-0	0-0	0-0	4-5
On CBS Sports Network	1-0	0-0	1-0	0-0	15-7
On Pac-12 Network	0-0	0-0	0-0	0-0	0-2
On KJZZ	1-0	0-0	1-0	0-0	6-0
Top 25	14-15	Н	Α	N	Under Rose
vs. a top 25 opponent	1-3	0-2	1-0	0-1	10-27
as a top 25 team	0-0	0-0	0-0	0-0	57-16
Months	14-15	Н	Α	N	Under Rose
November	5-2	4-0	0-0	1-2	49-12
December	6-2	3-2	2-0	1-0	57-20
January	6-3	3-1	3-2	0-0	61-22
February	6-1	3-0	3-1	0-0	57-13
March	2-1	0-0	0-0	2-1	33-19
April	0-0	0-0	0-0	0-0	0-1
Margin of victory/defeat	14-15	Н	Α	N	Under Rose
1-4 points	4-3	2-1	1-1	1-1	28-20
5-9 points	3-5	3-2	0-2	0-1	44-25
10-15 points	7-0	3-0	3-0	1-0	65-24
16-19 points	2-1	0-0	2-0	0-1	30-13
20-29 points	5-0	4-0	0-0	1-0	53-5
30-39 points	3-0	0-0	2-0	1-0	24-0
40-49 points	0-0	0-0	0-0	0-0	8-0
50+ points	1-0	1-0	0-0	0-0	5-0

FREE THE	ROWS	STREAKS
Haws	31	3/8/14 - 11/14/14
Halford	25	2/13/14 - 12/29/14
Haws	24	12/2/14 - 12/10/14
Haws	16	12/27/14 - 12/29/14
Haws	16	2/14/15 - 2/26/15
Haws	15	1/29/15 - 2/5/15
Haws	14	11/26/14 - 12/2/14
Haws	14	1/15/15 - 1/17/15
Halford	14	2/5/15 - 2/28/15
Nixon	13	11/19/14 - present
Winder	12	2/5/15 - 2/7/14
Collinsworth	12	11/29/14 - 12/6/14
Fischer	12	12/27/14 - 1/15/15
Halford	12	1/15/15 - 1/29/15
Haws	12	1/24/15 - 1/29/15
Collinsworth	12	2/19/15 - 2/28/15
Winder	10	12/23/14 - 12/27/14
Bartley	10	12/6/14 - 1/3/15
Haws	10	1/8/15 - 1/15/15
Haws	10	3/7/15 - 3/7/15

DUNKS		
	2014-15	Career
Nate Austin	0	16
Tyler Haws	4	18
Josh Sharp	2	14
Anson Winder	1	3
Kyle Collinsworth	22	50
Frank Bartley IV	0	2
Luke Worthington	3	3
Dalton Nixon	4	4
Corbin Kaufusi	11	11
Ryan Andrus	1	1
Isaac Neilson	3	3
BYU	51	
Opponents	26	

LATE GAME FREE THROWS, 5:00-2:00								
Player	Season	Career						
Nate Austin	2-2 (1.000)	5-10 (.500)						
Kyle Collinsworth	16-19 (.842)	32-49 (.653)						
Tyler Haws	28-30 (.933)	91-100 (.910)						
Josh Sharp	3-4 (.750)	7-12 (.583)						
Anson Winder	9-10 (.900)	18-23 (.783)						
Skyler Halford	5-6 (.833)	12-14 (.857)						
Frank Bartley IV	4-4 (1.000)	6-8 (.750)						
Luke Worthington	0-0 (.000)	1-2 (.500)						
Isaac Neilson	3-8 (.375)	3-8 (.375)						
Corbin Kaufusi	3-6 (.500)	3-6 (.500)						
Chase Fischer	6-8 (.750)	6-8 (.750)						
Jake Toolson	2-2 (1.000)	2-2 (1.000)						
Ryan Andrus	2-2 (1.000)	2-2 (1.000)						
Totals	83-101 (.822)							
Under Rose	648-881 (.736)							

LATE GAME FREE THROWS, 2:00-0:00								
Player	Season	Career						
Nate Austin	1-2 (.500)	13-20 (.650)						
Kyle Collinsworth	14-16 (.875)	29-48 (.630)						
Tyler Haws	23-26 (.885)	94-103 (.913)						
Josh Sharp	0-0 (.000)	8-12 (.667)						
Anson Winder	21-29 (.704)	40-58 (.690)						
Luke Worthington	0-0 (.000)	2-4 (.500)						
Frank Bartley IV	4-7 (.571)	5-14 (.357)						
Skyler Halford	22-24 (.917)	34-36 (.944)						
Chase Fischer	3-4 (.750)	3-4 (.750)						
Isaac Neilson	1-3 (.333)	1-3 (.333)						
Dalton Nixon	3-3 (1.000)	3-3 (1.000)						
Corbin Kaufusi	2-3 (.667)	2-3 (.667)						
Jordan Ellis	0-2 (.000)	0-2 (.000)						
Ryan Andrus	2-2 (1.000)	2-2 (1.000)						
Totals	96-121 (.793)							
Under Rose	826-1100 (.751)							

2014-15 SCOR	ING BY F	HALF (BYU-OP	PONENT)							
Opponent	1st half	Margin	FG %	2nd half	Margin	FG %	OT	Margin	FG %	Final	Margin	FG %
Long Beach State	46-47	-1	53.8-50.0	49-43	+6	50.0-58.6	_		_	95-90	+5	51.9-54.1
Arkansas-Little Rock	37-28	+9	46.7-25.8	54-34	+20	59.0-43.3	_	_	_	91-62	+29	53.6-34.4
Southern Virginia	49-22	+27	47.2-28.6	52-26	+26	62.5-29.6	_	_	_	101-48	+53	54.4-29.0
vs. San Diego State	33-41	-8	39.9-48.5	34-26	+8	43.3-47.6	20 -25	-5	30.0-50.0	87-92	-5	38.5-48.5
vs. Chaminade	66 -43	+23	62.2-38.9	55-42	+13	48.6-36.1	_	_	_	121 -85	+36	55.4-37.5
vs. Purdue	35-40	-5	37.9-50.0	46-41	+5	53.6-41.7	4-6	-2	20.0-42.9	85-87	-2	43.5-45.8
Eastern Kentucky	32-30	+2	50.0-52.4	58-46	+12	64.5 -46.4	_	_	_	90-76	+14	58.2-49.0
at Utah State	31-32	-1	33.3-46.4	60 -49	+11	45.5-44.8	_	_	_	91-81	+10	39.4-45.6
vs. Hawai'i	37-30	+7	41.2-37.5	53-40	+13	57.7-38.2	_	_	_	90-70	+20	48.3-37.9
Utah	31-30	+1	42.9-40.7	30-35	-5	32.4-52.4	_	_	_	61-65	-4	36.9-45.8
at Weber State	39-25	+14	57.1-36.0	37-35	+2	54.3-37.3	_	_	_	76-60	+16	54.3-37.3
Stanford	36-35	+1	43.8-48.5	43-42	+1	41.4-48.5	_	_	_	79-77	+2	42.6-48.5
UMass	32-30	+2	38.2-37.0	30-32	-2	36.4-63.6	15-9	+6	66.7 -30.0	77-71	+6	39.0-45.8
Gonzaga	43-43	0	46.7-50.0	37-44	-7	32.1-48.4	_	_	_	80-87	-7	39.7-49.2
Portland	43-37	+6	45.2-40.7	54-51	+3	55.9-52.8	_	_	_	97-88	+9	50.8-47.6
at Santa Clara	41-22	+19	53.6-28.6	40-24	+16	40.0-32.1	_	_	_	81-46	+35	47.2-30.4
at San Francisco	57-29	+28	74.1 -38.5	42-39	+3	46.4-43.8	_	_	_	99-68	+31	60.0 -41.4
Pepperdine	29-39	-10	36.4-46.7	32-28	+4	40.0-37.5	_	_	_	61-67	-6	38.1-42.6
Loyola Marymount	47-36	+11	50.0-43.8	38-36	+2	52.0-46.4	_	_	_	85-72	+13	50.9-45.0
at Pacific	43-34	+9	53.3-50.0	50-46	+4	54.5-41.9	_	_	_	93-80	+13	53.8-45.8
at Saint Mary's	37-45	-8	44.0-45.5	40-37	+3	46.7-50.0	_	_	_	77-82	-5	45.5-47.5
at San Diego	38-33	+5	53.3-36.7	36-44	-8	36.4-50.0	_	_	_	74-77	-3	44.4-43.3
San Francisco	34-30	+4	37.5-44.0	44-44	0	42.4-51.6	_	_	_	78-74	+4	40.0-48.2
Santa Clara	35-29	+6	34.6-34.4	43-28	+15	46.4-34.5	_	_	_	78-57	+21	40.7-34.4
at Pepperdine	38-25	+13	56.0-34.6	36-55	-19	39.3-64.0	_	_	_	74-80	-6	47.2-49.0
at Loyola Marymount	40-30	+10	51.9-35.5	47-38	+9	40.6-54.2	_	_	_	87-68	+19	45.8-43.6
Saint Mary's	42-30	+12	53.3-42.3	40-30	+10	46.4-39.1	_	_	_	82-60	+22	50.0-40.8
Pacific	33-30	+3	42.3-36.4	51-29	+22	56.3-37.5	_	_	_	84-59	+25	50.0-36.9
San Diego	33-28	+5	40.9-40.0	42-34	+8	51.9-48.0	_	_	_	75-62	+13	46.9-44.0
at Portland	33-41	-8	34.3-53.6	49-28	+21	54.5-34.8	_		_	82-69	+13	44.1-45.1
at Gonzaga	36-36	0	39.4-50.0	37-34	+3	46.2-37.0	_	_	_	73-70	+3	42.4-43.9
vs. Santa Clara	36-36	0	43.5-51.9	42-40	+2	44.4-40.6	_	_	_	78-76	+2	44.0-45.8
vs. Portland	42-24	+18	57.7-31.0	42-46	-4	53.3-63.6	_	_	_	84-70	+14	55.4-45.1
vs. Gonzaga	42-48	-6	38.2-48.5	33-43	-10	42.4-61.9	_	_	_	75-91	-16	40.3-53.7
vs. Ole Miss												
Season Totals	39.0-33.5	+5.5	46.1-41.8	43.4-37.9	+5.5	47.6-45.4	13.0-13.3	-0.3	32.1-41.4	83.6-72.6	+11.0	46.7-43.5

^{*} Superlatives in bold

2014-15 Offensive Trends (BYU-Opponent												
Opponent	Points	/Paint	Points	Off TO	2nd Char	nce Points	Fastbrea	ak Points	Bench	Points	Big Run	Big Lead
Long Beach State	24	34	19	15	4	13	9	7	43	26	9-0/6-0	10/5
Arkansas-Little Rock	52	20	24	7	10	13	14	0	34	21	14-0/8-0	31/3
Southern Virginia	54	16	35	8	20	12	24	2	66	26	16-0/7-0	56/-
vs. San Diego State	28	40	15	13	15	22	4	8	29	30	8-0/11-0	5/11
vs. Chaminade	34	32	27	8	17	17	11	9	50	29	16-0/8-0	36/-
vs. Purdue	28	38	17	9	16	7	14	2	27	20	7-0/11-0	4/8
Eastern Kentucky	30	26	22	17	12	5	10	2	33	15	9-0/6-0	25/3
at Utah State	26	26	18	4	18	8	11	2	24	4	12-0/6-0	14/5
vs. Hawai'i	34	38	12	22	14	11	16	4	21	7	13-0/13-0	24/9
Utah	26	32	24	13	10	7	8	6	16	27	14-0/10-0	4/13
at Weber State	14	30	21	15	7	7	0	0	25	10	10-0/7-0	20/-
Stanford	30	28	22	13	25	13	9	5	13	12	8-0/11-0	13/2
UMass	28	32	18	15	14	14	6	10	41	17	10-0/12-0	7/7
Gonzaga	24	36	11	13	9	13	6	6	40	15	9-0/12-0	6/16
Portland	44	22	22	6	12	6	16	0	14	14	13-0/9-0	22/5
at Santa Clara	22	16	20	5	6	0	6	2	33	7	17-0/6-0	38/-
at San Francisco	28	26	11	10	18	4	2	2	28	10	11-0/6-0	35/3
Pepperdine	30	22	9	9	16	8	6	4	6	31	7-0/6-0	-/14
Loyola Marymount	20	26	27	11	10	19	9	2	12	17	13-0/8-0	17/-
at Pacific	26	40	17	20	12	7	7	8	17	37	10-0/5-0	16/-
at Saint Mary's	26	42	18	17	6	12	0	6	8	15	11-0/10-0	6/11
at San Diego	14	20	15	11	16	16	0	0	22	46	7-0/8-0	9/7
San Francisco	34	34	27	8	12	7	10	4	20	23	8-0/5-0	8/4
Santa Clara	8	20	9	9	14	15	2	0	31	11	18-0 /5-0	27/6
at Pepperdine	36	30	11	11	19	11	4	8	19	30	14-0/8-0	16/9
at Loyola Marymount	30	22	11	9	19	8	4	2	31	30	9-0/10-0	20/5
Saint Mary's	28	32	21	12	21	11	10	2	28	17	13-0/5-0	31/-
Pacific	30	22	8	10	23	18	9	2	27	12	14-0/6-0	25/3
San Diego	30	26	15	12	8	8	12	3	27	21	13-0/7-0	17/7
at Portland	34	32	23	8	14	13	4	4	32	6	13-0/9-0	15/8
at Gonzaga	24	28	14	11	19	12	4	2	23	30	8-0/7-0	11/–
vs. Santa Clara	28	26	9	11	7	3	2	4	20	6	7-0/5-0	8/5
vs. Portland	32	32	22	13	13	9	4	0	20	28	8-0/6-0	23/2
vs. Gonzaga	20	34	4	16	12	10	2	4	24	27	6-0/10-0	2/18
vs. Ole Miss												
Season Totals	976	980	598	391	468	358	255	122	904	677		
Times Led, Record (W/L/T)	13-2/9			1-2/1-2	17-5/4			3-4/3-2		5-7/1-0		
Under Rose (W/L/T)	163-30/7	7-55/17-2	202-33/4	17-49/8-5	164-37/7	6-46/17-4	186-44/44	1-29/27-14	150-34/1	00-50/7-3		

^{*} Superlatives in bold



2014-15 WCC Standings (as of 3/13/15)

	Overall	Pct	wcc	Pct
Gonzaga	32-2	.941	17-1	.644
BYU	25-9	.735	13-5	.722
Saint Mary's	21-9	.700	13-5	.722
Pepperdine	18-13	.581	10-8	.556
San Diego	15-16	.484	8-10	.444
Portland	17-15	.531	7-11	.389
San Francisco	14-18	.438	7-11	.389
Santa Clara	14-18	.438	7-11	.389
Pacific	12-19	.387	4-14	.222
Loyola Marymount	8-23	.258	4-14	.222

2014-15 WCC Players of the Week

Nov. 17	Brandon Clark, Santa Clara
Nov. 24	Brad Waldow, Saint Mary's
Dec. 1	
Dec. 1	Kevin Pangos, Gonzaga
Dec. 8	Kyle Collinsworth, BYU
Dec. 15	Kyle Wiltjer, Gonzaga
Dec. 22	Dulani Robinson, Pacific
Dec. 29	Kyle Collinsworth, BYU
Jan. 5	Przemek Karnowski, Gonzaga
Jan. 12	Stacy Davis, Pepperdine
Jan. 19	Brad Waldow, Saint Mary's
Jan. 26	Brandon Clark, Santa Clara
Feb. 2	Domantas Sabonis, Gonzaga
Feb. 9	Kyle Collinsworth, BYU
Feb. 16	Kyle Wiltjer, Gonzaga
Feb. 23	Kyle Wiltjer, Gonzaga
Mar. 2	Kyle Collinsworth, BYU

WCC Honors

Player of the Year: Kevin Pangos, Gonzaga Coach of the Year: Mark Few, Gonzaga Defender of the Year: Gary Bell, Jr., Gonzaga Newcomer of the Year: Kyle Wiltjer, Gonzaga

2014-15 All-WCC First Team

Player	School	Yr.	Pos.
Jared Brownridge	Santa Clara	So.	G
Kerry Carter	Saint Mary's	Sr.	G
Kyle Collinsworth	BYU	Jr.	G
Stacy Davis	Pepperdine	Jr.	F
Johnny Dee	San Diego	Sr.	G
Tyler Haws	BYU	Sr.	G
Przemek Karnowski	Gonzaga	Jr.	С
Kevin Pangos	Gonzaga	Sr.	G
Brad Waldow	Saint Mary's	Sr.	С
Kyle Wiltjer	Gonzaga	Jr.	F

2014-15 All-WCC Second Team

Player	School	Yr.	Pos.
Gary Bell Jr.	Gonzaga	Sr.	G
Domantas Sabonis	Gonzaga	Fr.	F
Mark Tollefsen	San Francisco	Jr.	F
Byron Wesley	Gonzaga	Sr.	G
Alec Wintering	Portland	So.	G

2014-15 WCC All-Freshman Team

Player	School	Pos.
Matt Hubbard	Santa Clara	F
Emmett Naar	Saint Mary's	G
Shawn Olden	Pepperdine	G
Domantas Sabonis	Gonzaga	F
Devin Watson	San Francisco	G

2014-15 WCC Honorable Mention Selections

Christopher Anderson, San Diego; Kevin Bailey, Portland; Aaron Bright, Saint Mary's; Brandon Clark, Santa Clara; Jett Raines, Pepperdine; Thomas van der Mars, Portland; T.J. Wallace, Pacific; Anson Winder, BYU

TEAM		
WCC Stats (as of 3/13/15)	All	Conf
Scoring Offense	1	1
Scoring Defense	10	7
Scoring Margin	2	2
FT Percentage	1	1
FG Percentage	2	3
FG Percentage Defense	7	5
3FG Percentage	2	4
3FG Percentage Defense	3	2
3-Point FG Made/Game	1	1
Rebounding Offense	1	1
Rebounding Defense	6	5
Rebounding Margin	3	3
Blocked Shots	6	T5
Assists	1	1
Steals	1	2
Turnover Margin	2	2
Assist/Turnover Ratio	2	2
Offensive Rebounds	2	2
Defensive Rebounds	2	2
Defensive Reb Pct	2	3
Offensive Reb Pct	3	2
NCAA Stats (as of 3/14/15)	Rank	Actual
Won-Lost Percentage	38	73.5
Scoring Offense	2	83.6
Scoring Defense	310	72.6
Scoring Margin	18	11.0
Field-Goal Percentage	45	46.7
Field-Goal Pct Defense	202	43.5
3-Point Field Goals/Game	23	8.4
3-Point Field-Goal Pct	27	38.8
3-Point FG Defense	99	32.8
Free-Throw Percentage	5	76.8
Rebound Margin	36	4.9
Assists Per Game	5	16.8
Assist Turnover Ratio	10	1.42
Blocked Shots Per Game	223	3.0
Steals Per Game	44	7.6
Turnovers Per Game	104	11.8
Turnover Margin	82	1.4
Personal Fouls Per Game	309	20.5
Total Blocks	203	101
Total Assists	3	572
Total Rebounds	9	1310
Free Throw Attempts	3	859
Free Throws Made	1	660
3-Point Field Attempts	29	734
Total 3-Point FGs Made	15	285
Total Steals	24	257
	190	402
Fewest Turnovers		698
Fewest Turnovers Fewest Fouls	336	
Fewest Fouls	336 63	
	336 63 19	12.21

Total Minutes

Total Steals

Total FG Attempts

Free Throws Made

Free Throw Attempts

Total 3-Point FG Attempts

Total 3-Point FGs Made

WCC (as of 3/13/15)	Top BYU player - All	Rank	Top BYL	J player - Conf	Rank		
Scoring	Tyler Haws	1	Tyler Ha	aws	1		
Rebounding	Kyle Collinsworth	2	Kyle Co	llinsworth	1		
G Percentage	Kyle Collinsworth	12	Skyler H	Halford	4		
Assists	Kyle Collinsworth	2	Kyle Co	llinsworth	1		
FT Percentage	Tyler Haws	3	Tyler Ha	aws	4		
Steals	Kyle Collinsworth	2	Anson \	Ninder	3		
3FG Percentage	Skyler Halford	1	Skyler H	Halford	2		
3FG Made/Game	Chase Fischer	1	Chase F	ischer	1		
Blocked Shots	Corbin Kaufusi	7	Corbin	Kaufusi	5		
Assist/TO Ratio	Kyle Collinsworth	5	Kyle Co	llinsworth	2		
Offensive Rebounds	Kyle Collinsworth	5	Kyle Co	Kyle Collinsworth			
Defensive Rebounds	Kyle Collinsworth	1	Kyle Co	1			
Minutes Played	Tyler Haws	9	Tyler Ha	Tyler Haws			
NCAA Stats (as of 3/14/15)	BYU Player	Rank	Actual				
Points Per Game	Tyler Haws	3	21.9				
Field Goal Percentage	Tyler Haws	97	47.6				
3-Point FGs Per Game	Chase Fischer	22	2.94				
3-Point FG Percentage	Chase Fischer	29	41.1				
Free-Throw Percentage	Tyler Haws	19	87.6				
Rebounds Per Game	Kyle Collinsworth	43	8.7				
Assists Per Game	Kyle Collinsworth	17	5.8				
	,						
Steals Per Game	Kyle Collinsworth	57	1.84				
	Kyle Collinsworth Tyler Haws	57 1	1.84 743				
Total Points	,	-	-				
Total Points Total Rebounds	Tyler Haws	1	743				
Total Points Total Rebounds Assist Turnover Ratio	Tyler Haws Kyle Collinsworth	1 39	743 279				
Total Points Total Rebounds Assist Turnover Ratio Double-Doubles	Tyler Haws Kyle Collinsworth Kyle Collinsworth	1 39 96	743 279 2.05				
Total Points Total Rebounds Assist Turnover Ratio Double-Doubles Triple-Doubles	Tyler Haws Kyle Collinsworth Kyle Collinsworth Kyle Collinsworth	1 39 96 21	743 279 2.05 14				
Steals Per Game Total Points Total Rebounds Assist Turnover Ratio Double-Doubles Triple-Doubles Total Assists Total Field Goals Made	Tyler Haws Kyle Collinsworth Kyle Collinsworth Kyle Collinsworth Kyle Collinsworth	1 39 96 21 1	743 279 2.05 14 6				

Tyler Haws

Chase Fischer

Chase Fischer

Tyler Haws

Tyler Haws

Tyler Haws

Defensive Rebounds/Game Kyle Collinsworth

Kyle Collinsworth

143 1087

22 236

16 97

52 59

5 515

2 204

8 233

37 6.22

В	YU BASKETBALL						ROSTE	R AND CAREER HIGHS
No	. Name	Pos.	Ht.	Wt.	Yr.	Hometown (Previous School)	Pronunciations	
1	Chase Fischer	G	6-3	195	Jr.	Ripley, W.Va. (Wake Forest)		
2	Jordan Ellis	G	6-1	185	Jr.	Medford, Ore. (North Medford HS)	JAMAL AYTES	BOB MEDINA
3	Tyler Haws	G	6-5	200	Sr.	Alpine, Utah (Lone Peak HS)	ATE-s or 8's	meh-DEE-nuh
5	Kyle Collinsworth	G	6-6	215	Jr.	Provo, Utah (Provo HS)		
10	Ryan Andrus	G	6-10	220	Fr.	American Fork, Utah (American Fork HS)	SKYLER HALFORD	TERRY NASHIF
12	Josh Sharp	F	6-7	185	Sr.	Highland, Utah (Utah)	HAL-ford	NASH-if
15	Jake Toolson	G	6-5	210	Fr.	Gilbert, Ariz. (Highland HS)		DODEDT DAMOO
20	Anson Winder	G	6-3	195	Sr.	Las Vegas, Nev. (Bishop Gorman HS)	CORBIN KAUFUSI	ROBERT RAMOS
21	Kyle Davis*	F	6-7	225	Jr.	Draper, Utah (Utah State)	- KAW-foo-see	RAY-mus
23	Skyler Halford	G	6-1	180	Sr.	Orem, Utah (SLCC)	- ANSON WINDER	
24	Frank Bartley IV	G	6-3	200	So.	Baton Rouge, La. (Future College Prep)	- AN-sun WINE-der	
25	Jordan Chatman	G	6-4	195	Fr.	Vancouver, Wash. (Union HS)	AN-SUIT WINE-GET	
30	Dalton Nixon	F	6-8	230	Fr.	Orem, Utah (Orem HS)	_	
33	Nate Austin	F	7-0	230	Sr.	Alpine, Utah (Lone Peak HS)	_	
35	Isaac Neilson	С	6-10	230	Fr.	Mission Viejo, Calif. (Mission Viejo HS)	_	
40	Jamal Aytes	F	6-6	230	So.	San Diego, Calif. (JSerra Catholic HS)	_	
41	Luke Worthington	F	6-10	245	So.	Mequon, Wis. (Homestead HS)	_	
44	Corbin Kaufusi	С	6-10	260	Fr.	Provo, Utah (Timpview HS)	_	

Head Coach: Dave Rose, 10th year (Houston, 1983)
Assistant Coaches: Terry Nashif (BYU, 2005); Tim LaComb (Utah, 2006); Mark Pope (Kentucky, 1996)
Director of Basketball Operations: Cody Fueger (Utah, 2006)
Coordinator of Player Development: Garrett Faucette (BYU, 2008)
Team Trainer: Robert Ramos (BYU, 1995)
Strength and Conditioning Coach: Bob Medina (UNLV, 1988)

201	4-15 SEASON AN	ID CAREE	R HIGHS		
#	Player		Points	Rebounds	Assists
1	Chase Fischer	Season Career	30 vs. Chaminade same	5 vs. Hawaii, at Saint Mary's same	5, vs. LBSU, vs. Hawai'i same
2	Jordan Ellis	Season Career	2 vs. SVU same	2 vs. Chaminade same	1, 3 times, last at Santa Clara same
3	Tyler Haws	Season Career	35 at Utah State 48 at Portland (13-14)	9 vs. Santa Clara 13 vs. Weber State (13-14)	6 vs. Portland 6 vs. Idaho State (09-10), vs. Portland (14-15)
5	Kyle Collinsworth	Season Career	28 vs. Gonzaga (WCC) same	15 vs. UMass, at Santa Clara 16 vs. Loyola Marymount (13-14)	11 at Pacific, at Portland, vs. Portland (WCC) same
10	Ryan Andrus	Season Career	8 at Portland same	8 vs. Santa Clara same	1 vs. SVU, at Pepperdine, at Portland same
12	Josh Sharp	Season Career	8 vs. Saint Mary's 14 at Gonzaga (12-13), vs. SCU (12-13)	8 vs. Pacific 12 vs. LMU (12-13)	5 vs. Saint Mary's same
15	Jake Toolson	Season Career	15 vs. Southern Virginia same	7 vs. Southern Virginia same	4 vs. Southern Virginia same
20	Anson Winder	Season Career	25 vs. UMass same	8 vs. Chaminade same	6 vs. Hawai'i 9 vs. Northern Arizona (11-12)
23	Skyler Halford	Season Career	19 at Portland 28 vs. San Diego (13-14)	5, 3 times, last vs. Santa Clara 6, twice, last vs. Santa Clara (13-14)	7 vs. Long Beach State, vs. Santa Clara same
24	Frank Bartley IV	Season Career	9 vs. Saint Mary's 16 vs. Mount St. Mary's (13-14)	6 vs. Southern Virginia 7 vs. Mount St. Mary's, at LMU (13-14)	7 vs. Southern Virginia same
30	Dalton Nixon	Season Career	10 vs. Southern Virginia same	4, 4 times, last at Saint Mary's same	4 at San Francisco same
33	Nate Austin	Season Career	8 vs. Arkansas-Little Rock 15 vs. Weber State (11-12)	11 vs. Arkansas-Little Rock 16 vs. San Francisco (13-14)	3 vs. Long Beach State, vs. Chaminade 4 vs. ENMU (12-13), vs. PVAMU (13-14)
35	Isaac Neilson	Season Career	15 at Weber State same	9 vs. Santa Clara same	2 vs. Southern Virginia same
41	Luke Worthington	Season Career	12 vs. Southern Virginia same	6 at Utah State same	1, 6 times, last vs. Gonzaga (WCC) 1, 9 times, last at Pacific (14-15)
44	Corbin Kaufusi	Season Career	9 vs. Portland (WCC) same	9 vs. Gonzaga (WCC) same	1, 3 times, last vs. Santa Clara (WCC) same

GEOGRAPHIC BREAKDOWN	
Arizona	Jake Toolson
California	Jamal Aytes, Isaac Neilson
Louisiana	Frank Bartley IV
Nevada	Anson Winder
Oregon	Jordan Ellis
Utah	Ryan Andrus, Nate Austin, Kyle Collinsworth, Kyle Davis, Skyler Halford, Tyler Haws, Corbin Kaufusi, Dalton Nixon, Josh Sharp
Washington	Jordan Chatman
West Virginia	Chase Fischer
Wisconsin	Luke Worthington

CLASS BREAKD	CLASS BREAKDOWN												
Seniors	Juniors	Sophomores	Freshmen										
Nate Austin Skyler Halford Tyler Haws Josh Sharp Anson Winder	Kyle Collinsworth Kyle Davis* Jordan Ellis Chase Fischer	Jamal Aytes Frank Bartley IV Luke Worthington	Ryan Andrus Jake Toolson Jordan Chatman Dalton Nixon Isaac Neilson Corbin Kaufusi										
	*Sitting out in 2014-15 d	ue to NCAA transfer rules	3										

BYU BASKETBALL CHASE FISCHER

#1 • CHASE FISCHER 6-3 • 195 • JR • GUARD



RIPLEY, WEST VIRGINIA WAKE FOREST

2014-15 SEASON HIGHS

2014	- 15 SEASON HIGHS
PTS	30 vs. Chaminade – 11/25/14
1st H	27 vs. Chaminade - 11/25/14
2nd H	12 vs. Hawai'i - 12/6/14
REB	5, twice, last at Saint Mary's - 1/17/15
AST	5, twice, last vs. Hawai'i - 12/6/14
STL	3 vs. Hawai'i - 12/6/14
BLK	1, twice, last vs. LMU - 1/10/15
FGM	10 vs. Chaminade – 11/25/14
FGA	15, twice, last vs. Portland - 3/9/15
3PM	10 vs. Chaminade – 11/25/14
3PA	13 vs. Chaminade – 11/25/14
FTM	5 vs. LBSU - 11/14/14
FTA	5, twice, last vs. Hawai'i - 12/6/14

MISCELLANEOUS Career 14-15 Double-Figure Points 20 (18-2) same 20-plus Points 5 (5-0) same Double-Figure Reb 0(0-0)same Double-Doubles 0 (0-0) 3-plus Steals 1 (1-0) same 0 (0-0) 3-plus Blocks same 3-plus 3-point FG 16 (14-2) same Scoring Leader 4 (4-0) Rebound Leader 0 (0-0) same Assist Leader 0 (0-0) same

2014-15 SEASON - PPG: 12.9 RPG: 2.1 APG: 2.0 SPG: 0.8 BPG: 0.1 FG%: .415 3FG%: .411 FT%: .787

Last Time Out

• Had 6 points, 2 assists and 2 rebounds vs. Gonzaga

In 2014-15 • Junior

- · A team captain
- Set a BYU record with 10 threes vs. Chaminade for a career-high 30 points
- Scored 17 points on 4 of 8 3-point shooting and 5 of 5 from the free throw line ... also had 5 assists, 3 rebounds and 1 steal vs. Long Beach State
- Totaled 19 points on 7 of 12 shooting, 4 of 7 from three, vs. UALR
 Had 20 points, hit 4 of 8 threes, added 3 rebounds and 2 assists vs.
- Had 20 points, fill 4 of 8 threes, added 3 rebounds and 2 assists vs EKU
- Totaled 20 points, 5 boards, 5 assists and 3 steals vs. Hawai'i
 Totaled 16 points, 3 rebounds, 2 assists and 2 steals vs. Portland
- Had 20 points and was 6 of 9 from 3-point range ... added 2 assists, 1 steal and 1 rebound at San Francisco
- Had 19 points and was 5 of 8 from 3-point range plus 4 assists, 3 rebounds, 1 block and 1 steal against LMU
- Hit 5 of 9 from three and 18 points and added 2 boards and 1 assist at Pacific
- Totaled 18 points on 5 of 9 from 3 and added 2 rebounds and 1 assist against Santa Clara

Refore RVII

- Played in 62 games and started six times for the Wake Forest Demon Deacons in 2011-12 and 2012-13
- A team captain as a sophomore in 2012-13

- As a sophomore averaged 4.5 points and 1.1 rebounds in 14.2 minutes per game while shooting .395 from the field, .422 from three and .600 from the free-throw line
- Scored a career-high 15 points while hitting a career-best 5 of 8 from three vs. High Point on Dec. 5, 2012
- Scored in double figures five times and hit two-plus threes 10 times
- As a freshman in 2011-12 averaged 6.3 points, 2.2 rebounds and 1.5 assists in 26.1 minutes per game and shot .350 from the field, .320 from three and .821 from the free-throw line.
- Scored in double figures nine times and hit two-plus threes 12 times
- Prepped at Ripley High School
- A 2011 first-team Parade All-American
- 2011 Gatorade Boys Basketball Player of the Year for the state of West Virginia and a McDonald's All-America nominee
- Two-time first team all-state selection in 2009-10 and 2010-11
- Received the 2011 Bill Evans Award, which goes to the state's player of the year (was second in the voting as a junior)

- Parents are John and Robin Fischer
- Older brother Noah played college basketball at Marshall and University of Charleston
- Before committing to Wake Forest was also recruited by Marshall, Ohio, UCF and VCU

2014-15 GAME				_ 10																				
Opponent	Date	GS	Min	FG	FGA	Pct	3FG	FGA	Pct	FT	FTA	Pct	Off	Def	TR	Avg	PF	F0	Α	TO	Blk	Stl	Pts	Avg
Long Beach State	11/14/14	*	31	4	9	.444	4	8	.500	5	5	1.000	0	3	3	3.0	3	0	5	2	0	1	17	17.0
Arkansas-Little Rock	11/18/14	*	28	7	12	.583	4	7	.571	1	1	1.000	0	2	2	2.5	1	0	1	2	0	1	19	18.0
Southern Virginia	11/19/14	*	16	4	9	.444	0	4	.000	2	4	.500	0	3	3	2.7	1	0	3	2	0	0	10	15.3
vs. San Diego State	11/24/14	*	42	4	13	.308	3	9	.333	0	0	.000	0	1	1	2.3	2	0	2	3	1	1	11	14.3
vs. Chaminade	11/25/14	*	23	10	14	.714	10	13	.769	0	0	.000	0	0	0	1.8	2	0	3	0	0	1	30	17.4
vs. Purdue	11/26/14	*	38	2	11	.182	2	11	.182	1	2	.500	0	3	3	2.0	1	0	2	3	0	1	7	15.7
Eastern Kentucky	11/29/14	*	27	7	12	.583	4	8	.500	2	3	.667	0	3	3	2.1	2	0	2	3	0	0	20	16.3
at Utah State	12/02/14	*	17	1	9	.111	1	5	.200	0	0	.000	1	2	3	2.3	1	0	1	0	0	1	3	14.6
vs. Hawai'i	12/06/14	*	32	6	11	.545	4	9	.444	4	5	.800	1	4	5	2.6	2	0	5	3	0	3	20	15.2
Utah	12/10/14	*	22	1	5	.200	1	5	.200	0	0	.000	0	0	0	2.3	4	0	1	1	0	0	3	14.0
at Weber State	12/13/14	*	33	4	8	.500	4	7	.571	1	2	.500	0	0	0	2.1	3	0	4	1	0	0	13	13.9
Stanford	12/20/14	*	31	6	14	.429	2	6	.333	2	2	1.000	1	0	1	2.0	1	0	3	3	0	2	16	14.1
UMass	12/23/14	*	35	3	12	.250	2	8	.250	0	0	.000	0	1	1	1.9	1	0	2	1	0	2	8	13.6
Gonzaga	12/27/14	*	19	2	7	.286	1	6	.167	3	4	.750	1	1	2	1.9	2	0	1	2	0	0	8	13.2
Portland	12/29/14	*	27	5	7	.714	2	3	.667	4	4	1.000	1	2	3	2.0	2	0	2	2	0	2	16	13.4
at Santa Clara	01/01/15	*	27	4	9	.444	2	5	.400	4	4	1.000	0	3	3	2.1	1	0	3	3	0	0	14	13.4
at San Francisco	01/03/15	*	23	7	12	.583	6	9	.667	0	0	.000	0	1	1	2.0	0	0	2	0	0	1	20	13.8
Pepperdine	01/08/15	*	29	3	9	.333	2	6	.333	0	0	.000	0	1	1	1.9	2	0	2	1	0	0	8	13.5
Loyola Marymount	01/10/15	*	30	6	9	.667	5	8	.625	2	2	1.000	1	2	3	2.0	2	0	4	0	1	1	19	13.8
at Pacific	01/15/15	*	23	6	11	.545	5	9	.556	1	2	.500	0	2	2	2.0	3	0	1	2	0	0	18	14.0
at Saint Mary's	01/17/15	*	31	6	15	.400	5	12	.417	2	3	.667	1	4	5	2.1	2	0	2	1	0	0	19	14.2
at San Diego	01/24/15	*	25	3	8	.375	0	3	.000	0	0	.000	0	1	1	2.1	2	0	1	2	0	1	6	13.9
San Francisco	01/29/15	*	26	2	10	.200	1	8	.125	1	1	1.000	0	2	2	2.1	1	0	3	1	0	1	6	13.5
Santa Clara	01/31/15		24	6	12	.500	5	9	.556	1	1	1.000	0	2	2	2.1	1	0	1	2	0	0	18	13.7
at Pepperdine	02/05/15	*		_		000	-	- 1	4.40	0		DN	_		0		_	_		-		_		10.1
at Loyola Marymount	02/07/15		22	3	9	.333	1	7	.143	0	0	.000	0	2	2	2.1	0	0	1	1	0	0	7	13.4
Saint Mary's	02/12/15	+	30	4	9	.444	4	8	.500	2	4	.500	2	2	4	2.2	0	0	1	1	0	2	14	13.5
Pacific	02/14/15	*	26 14	4	11	.364	4	7	.571	4	2	1.000	0	1	1	2.1	1	0	2	0	0	2	16	13.6
San Diego		*	17	0	11	.273	0	5	.400	2	_		0	1	2	_	0	0	0	1	0	_	8	
at Portland	02/26/15	-		3		-	2	7		0	1	.000	-	2		2.1	-	-	-	1	0	1	-	13.0
at Gonzaga vs. Santa Clara	02/28/15	*	23	5	7	.455	3	5	.429	0	0	.000	0	4	4	2.1	0	0	0	1	0	0	13	13.0
vs. Santa Clara vs. Portland		*	30	7	15	.467	_	12	.500	4	5	.800	1	1	2	2.1	1	0	0		0	0	6 24	13.1
	03/09/15	*	29	_	12	.250	6	4	.000	0	0		_	2	2	2.1	_	0	2	0	0	0	6	12.9
vs. Gonzaga	03/10/15		29	3	12	.200	0	4	.000	U	U	.000	0		2	2.1	0	U		U	U	0	О	12.9
vs. Ole Miss Totals	03/17/15	32	880	140	337	.415	97	236	.411	48	61	.787	10	59	69	2.1	48	0	65	48	2	25	425	12.9
TUTAIS		32	000	140	J3/	.415	97	230	.411	48	וטן	./8/	10	59	09	Z. I	4ŏ	U	00	48	2	20	425	12.9

CAREE	KSIA	111211	ICS (A	ALL G	AMES	S)																			
Year	GP	GS	Min	Avg	FG	FGA	Pct	3FG	FGA	Pct	FT	FTA	Pct	Off	Def	TR	Avg	PF	FO	Α	TO	Blk	Stl	Pts	Avg
2014-15	33	32	880	26.7	140	337	.415	97	236	.411	48	61	.787	10	59	69	2.1	48	0	65	48	2	25	425	12.9
TOTAL	33	32	880	26.7	140	337	.415	97	236	.411	48	61	.787	10	59	69	2.1	48	0	65	48	2	25	425	12.9
CAREE	R STA	TIST	ics (c	ONF	EREN	ICE G	AME	S)																	
CAREE Year	R STA	GS GS	CS (C	Avg	EREN FG	FGA	AME:	S) 3FG	FGA	Pct	FT	FTA	Pct	Off	Def	TR	Avg	PF	FO	А	ТО	Blk	Stl	Pts	Avg
		_							_	Pct .417	FT 26	FTA 32	Pct .813	Off 6	Def 33	TR 39	Avg 2.3	PF 19	FO 0	A 28	TO 21	Blk 1	Stl 12	Pts 212	Avg 12.5

BYU BASKETBALL JORDAN ELLIS

#2 • JORDAN ELLIS 6-1 • 180 • JR • GUARD



MEDFORD, OREGON PORTLAND STATE

2014-15 SEASON - PPG: 0.1 RPG: 0.3 APG: 0.2 SPG: 0.1 BPG: 0.0 FG%: .500 3FG%: .000 FT%: .000

Last Time Out

• Saw limited action vs. Gonzaga

In 2014-15 • Junior

• Scored 2 points in 16 minutes during his BYU debut against SVU

Before BYI

- A three-time letterwinner at North Medford High School
- A three-time first-team all-conference honoree
- North Medford's all-time leading scorer
- Lettered in football and track
- Also attended Grayson County College in Texas and Portland State prior to BYU

Personal

- Parents are Jerry and Dee Ellis
- · Has two brothers and one sister

.000 0

 Served a two-year mission for The Church of Jesus Christ of Latterday Saints in Boston, Massachusetts

2014	-15 SEASON HIGHS
PTS	2 vs. SVU - 11/19/14
1st H	_
2nd H	2 vs. SVU - 11/19/14
REB	2 vs. Chaminade – 11/25/14
AST	1, 3 times, last at Santa Clara - 1/1/15
STL	1 at Santa Clara - 1/1/15
BLK	_
FGM	1 vs. SVU - 11/19/14
FGA	1, twice, last at San Francisco – 1/3/15
3PM	_
3PA	_
FTM	_
FTA	_

MISCELLANE	OUS	
	14-15	Career
Double-Figure Points	0 (0-0)	same
20-plus Points	0 (0-0)	same
Double-Figure Reb	0 (0-0)	same
Double-Doubles	0 (0-0)	same
3-plus Steals	0 (0-0)	same
3-plus Blocks	0 (0-0)	same
3-plus 3-point FG	0 (0-0)	same
Scoring Leader	0 (0-0)	same
Rebound Leader	0 (0-0)	same
Assist Leader	0 (0-0)	same

2014-15 GAMI	E-BY-G <i>F</i>	ME																						
Opponent	Date	GS	Min	FG	FGA	Pct	3FG	FGA	Pct	FT	FTA	Pct	Off	Def	TR	Avg	PF	F0	Α	TO	Blk	Stl	Pts	Avg
Long Beach State	11/14/14											DN	IΡ											
Arkansas-Little Rock	11/18/14											DN	IP.											
Southern Virginia	11/19/14		16	1	1	1.000	0	0	.000	0	0	.000	0	0	0	0.0	1	0	0	0	0	0	2	2.0
vs. San Diego State	11/24/14											D١	IP.											
vs. Chaminade	11/25/14		5	0	0	.000	0	0	.000	0	0	.000	0	2	2	1.0	0	0	1	0	0	0	0	1.0
vs. Purdue	11/26/14											D١	IΡ											
Eastern Kentucky	11/29/14		0+	0	0	.000	0	0	.000	0	0	.000	0	0	0	0.7	0	0	0	0	0	0	0	0.7
at Utah State	12/02/14											D١	IΡ											
vs. Hawai'i	12/06/14		1	0	0	.000	0	0	.000	0	0	.000	0	0	0	0.5	0	0	1	1	0	0	0	0.5
Utah	12/10/14											D١	I P											
at Weber State	12/13/14											D١	I P											
Stanford	12/20/14											D١	I P											
UMass	12/23/14		0+	0	0	.000	0	0	.000	0	0	.000	0	0	0	0.4	0	0	0	0	0	0	0	0.4
Gonzaga	12/27/14											D۱	IP.											
Portland	12/29/14											D۱	IP.											
at Santa Clara	01/01/15		4	0	0	.000	0	0	.000	0	0	.000	0	0	0	0.3	0	0	1	0	0	1	0	0.3
at San Francisco	01/03/15		3	0	1	.000	0	0	.000	0	0	.000	0	0	0	0.3	1	0	0	0	0	0	0	0.3
Pepperdine	01/08/15											DN												
Loyola Marymount	01/10/15											DN	IP.											
at Pacific	01/15/15		1	0	0	.000	0	0	.000	0	2	.000	0	1	1	0.4	0	0	0	0	0	0	0	0.3
at Saint Mary's	01/17/15											DN												
at San Diego	01/24/15											DN												
San Francisco	01/29/15											DN	NP.											
Santa Clara	01/31/15		4	0	0	.000	0	0	.000	0	0	.000	0	0	0	0.3	1	0	0	0	0	0	0	0.2
at Pepperdine	02/05/15		0+	0	0	.000	0	0	.000	0	0	.000	0	0	0	0.3	0	0	0	0	0	0	0	0.2
at Loyola Marymount	02/07/15		1	0	0	.000	0	0	.000	0	0	.000	0	1	1	0.4	1	0	0	0	0	0	0	0.2
Saint Mary's	02/12/15		2	0	0	.000	0	0	.000	0	0	.000	0	0	0	0.3	0	0	0	0	0	0	0	0.2
Pacific	02/14/15		1	0	0	.000	0	0	.000	0	0	.000	0	1	1	0.4	0	0	0	0	0	0	0	0.2
San Diego	02/19/15											DN												
at Portland	02/26/15		1	0	0	.000	0	0	.000	0	0	.000	0	0	0	0.4	0	0	0	0	0	0	0	0.1
at Gonzaga	02/28/15											DN												
vs. Santa Clara	03/07/15											DN	IP.											
vs. Portland	03/09/15		2	0	0	.000	0	0	.000	0	0	.000	0	0	0	0.3	0	0	0	1	0	0	0	0.1
vs. Gonzaga	03/10/15		0+	0	0	.000	0	0	.000	0	0	.000	0	0	0	0.3	0	0	0	0	0	0	0	0.1
vs. Ole Miss	03/17/15																							
Totals		0	41	1	2	.500	0	0	.000	0	2	.000	0	5	5	0.3	4	0	3	2	0	1	2	0.1

3 0.3

CAREE	R STA	ITSTI	ICS (#	ALL G	AME:	S)																			
Year	GP	GS	Min	Avg	FG	FGA	Pct	3FG	FGA	Pct	FT	FTA	Pct	Off	Def	TR	Avg	PF	FO	A	TO	Blk	Stl	Pts	Avg
2014-15	16	0	41	2.6	1	2	.500	0	0	.000	0	2	.000	0	5	5	0.3	4	0	3	2	0	1	2	0.1
TOTAL	16	0	41	2.6	1	2	.500	0	0	.000	0	2	.000	0	5	5	0.3	4	0	3	2	0	1	2	0.1
CAREE	R STA	TIST	ics (c	ONF	EREN	ICE G	AME	S)																	
Year	GP	GS	Min	Avg	FG	FGA	Pct	3FG	FGA	Pct	FT	FTA	Pct	Off	Def	TR	Avg	PF	FO	Α	TO	Blk	Stl	Pts	Avg
2014-15	a	Λ	17	10	0	1	$\cap \cap \cap$	Λ	Λ	000	Λ	2	000	0	3	3	0.3	3	0	1	Λ	Λ	1	Λ.	0.0

0 .000 0 2 .000 0 3

BYU BASKETBALL

#3 • TYLER HAWS 6-5 • 195 • SR • GUARD



ALPINE, UTAH LONE PEAK HS

2014 15 SEASON HIGHS

2014	-15 SEASON HIGHS
PTS	35 at Utah State - 12/2/14
1st H	17 vs. LMU – 1/10/14
2nd H	26 at Utah State - 12/2/14
REB	9 vs. Santa Clara – 3/7/15
AST	6 vs. Portland – 12/29/14
STL	3, twice, last vs. USF - 1/29/15
BLK	3 vs. Purdue – 11/26/14
FGM	11 vs. Pepperdine – 1/8/15
FGA	24 vs. SDSU - 11/24/14
3РМ	5 vs. SDSU - 11/24/14
3PA	9 vs. SDSU - 11/24/14
FTM	13 vs. Purdue – 11/26/14
FTA	14 vs. Purdue – 11/26/14

CAR	EER HIGHS
PTS	48 at Portland - 1/23/14
1st H	29, vs. Virginia Tech – 12/29/12
2nd H	32 at Portland – 1/23/14 (includes OT)
REB	13 vs. Weber State - 11/08/13
AST	6, twice, last vs. Portland - 12/29/14
STL	4 vs. Air Force – 2/13/10
BLK	3 vs. Purdue - 11/26/14
FGM	17 at Portland – 1/23/14
FGA	34 at Portland - 1/23/14
3PM	6 vs. Virginia Tech – 12/29/12
3PA	9 vs. San Diego State - 11/24/14
FTM	14, twice, last vs. USF - 3/10/14
FTA	14, 5 times, last vs. Purdue - 11/26/14

MISCELLAINE	003	
	14-15	Career
Double-Figure Points	33 (24-9)	121 (88-33)
20-plus Points	23 (16-7)	73 (51-22)
Double-Figure Reb	0 (0-0)	3 (3-0)
Double-Doubles	0 (0-0)	3 (3-0)
3-plus Steals	2 (2-0)	13 (11-2)
3-plus Blocks	1 (0-1)	1 (0-1)
3-plus 3-point FG	6 (4-2)	18 (14-4)
Scoring Leader	25 (17-8)	74 (50-24)
Rebound Leader	5 (3-2)	18 (13-5)
Assist Leader	3 (2-1)	15 (9-6)

MISCELL ANEOLIS

2014-15 SEASON - PPG: 21.9 RPG: 4.4 APG: 2.3 SPG: 1.0 BPG: 0.3 FG%: .476 3FG%: .355 FT%: .876

Totaled 15 points, 4 rebounds and 4 assists vs. Gonzaga ... named to the WCC All-Tournament Team

In 2014-15 • Senior

- A team captain
- Named to the All-WCC First Team and USBWA All-District
- A finalist for the Senior CLASS Award, the Jerry West Award and the Wooden Award
- Scored 32 points, hit 13 of 14 from the free throw line and added a careerbest 3 blocks against Purdue
- Scored a season-high 35 points on 10 of 19 shooting from the field, 12 of 13 from the free throw line vs. Utah State ... added 6 rebounds, 2 assists and 1 steal
- Scored 26 points and added 4 rebounds, 3 assists and 1 steal against
- $\ensuremath{\mathsf{LMU}}\xspace$... set BYU career record for free throws made with 628 Scored 26 points and added 5 boards, 3 assists and 2 steals at Pacific
- Scored 21 points and added 4 assists, 3 rebounds and 1 steal vs. Santa Clara ... passed Danny Ainge for second BYU's career scoring list
- Scored 21 points at Portland to pass Jimmer Fredette as BYU's all-time scoring leader
- Scored 30 points, hit the game winner with 2.5 seconds remaining, and had a season-best 9 boards vs. Santa Clara

In 2013-14 • Junior

2014-15 GAME-BY-GAME

- Named an Honorable Mention All-American by the Associated Press
- . Named WCC Player of the Year, to the All-WCC Team and the WCC All-Tournament Team
- Named to the USBWA All-District VIII First Team, the NABC All-District 9 First Team and the Basketball Times All-District Team (Rockies)

- Named to the All-High Major First Team, the WCC Player of the Year and to
- the All-WCC First Team by CollegeSportsMadness.com Two-time WCC Player of the Week (Jan. 13, Feb. 1)
- Ranked 6th in the nation in points per game at 23.2 (6th all-time at BYU for a single season), 5th in total points

In 2012-13 • Sophomore

- Named to All-West Coast Conference Team, USBWA All-District VIII First Team and NABC All-District 9 First Team
- · Ranked 7th in the NCAA in scoring (the only BYU sophomore to finish in the top 10 and only the fifth Cougar to do so)

In 2011-12 • Freshman

- Named to All-MWC Third Team, Academic All-MWC and the HoopTV Las Vegas Classic All-Tournament Team
- Averaged 11.3 points and 4.2 rebounds and shot .498 from the field, .368 from three and .917 from the free throw line

Before BYU

- Played for Quincy Lewis at Lone Peak High School
- Named Deseret News Mr. Basketball as a junior and senior
- Led Lone Peak to state titles as a sophomore and junior
- Participated in the NBA Top 100 camp in Charlottesville, Va., and the Reebok All-America camp in Philadelphia in summer of 2008

- · Parents are Marty and Tiffanie Haws
- Served a mission for The Church of Jesus Christ of Latter-day Saints in the
- Was born in Belgium

2014-15 GAIVII																						_		
Opponent	Date	GS	Min	FG	FGA	Pct	3FG	FGA	Pct	FT	FTA	Pct	Off	Def	TR	Avg	PF	F0	Α	TO	Blk	Stl	Pts	Avg
Long Beach State	11/14/14	*	33	7	13	.538	2	5	.400	5	6	.833	0	3	3	3.0	3	0	1	4	1	3	21	21.0
Arkansas-Little Rock	11/18/14	*	30	6	11	.545	1	4	.250	5	6	.833	0	4	4	3.5	0	0	5	1	0	2	18	19.5
Southern Virginia	11/19/14	*	17	3	10	.300	0	2	.000	7	7	1.000	1	2	3	3.3	2	0	1	2	0	0	13	17.3
vs. San Diego State	11/24/14	*	48	9	24	.375	5	9	.556	3	4	.750	2	0	2	3.0	1	0	1	4	0	1	26	19.5
vs. Chaminade	11/25/14	*	16	6	7	.857	1	2	.500	6	6	1.000	1	0	1	2.6	2	0	3	0	0	0	19	19.4
vs. Purdue	11/26/14	*	40	9	19	.474	1	3	.333	13	14	.929	0	5	5	3.0	0	0	2	2	3	0	32	21.5
Eastern Kentucky	11/29/14	*	31	10	15	.667	4	8	.500	2	2	1.000	2	2	4	3.1	1	0	4	2	0	0	26	22.1
at Utah State	12/02/14	*	32	10	19	.526	3	8	.375	12	13	.923	2	4	6	3.5	3	0	2	2	0	1	35	23.8
vs. Hawai'i	12/06/14	*	34	9	17	.529	2	5	.400	10	10	1.000	2	5	7	3.9	2	0	1	1	0	1	30	24.4
Utah	12/10/14	*	39	9	22	.409	3	5	.600	2	3	.667	2	6	8	4.3	3	0	1	2	1	0	23	24.3
at Weber State	12/13/14	*	31	5	10	.500	1	2	.500	8	10	.800	2	5	7	4.5	1	0	5	4	0	1	19	23.8
Stanford	12/20/14	*	33	8	15	.533	3	7	.429	5	7	.714	1	2	3	4.4	1	0	4	0	0	0	24	23.8
UMass	12/23/14	*	27	2	9	.222	0	3	.000	0	1	.000	0	3	3	4.3	0	0	2	0	0	0	4	22.3
Gonzaga	12/27/14	*	33	4	12	.333	0	3	.000	9	9	1.000	0	4	4	4.3	1	0	1	0	0	0	17	21.9
Portland	12/29/14	*	35	8	20	.400	1	5	.200	7	8	.875	1	4	5	4.3	2	0	6	1	0	2	24	22.1
at Santa Clara	01/01/15	*	24	5	9	.556	0	2	.000	4	5	.800	1	2	3	4.3	0	0	3	1	0	1	14	21.6
at San Francisco	01/03/15	*	28	8	12	.667	3	4	.750	3	4	.750	3	4	7	4.4	1	0	0	0	0	1	22	21.6
Pepperdine	01/08/15	*	38	11	22	.500	2	5	.400	2	2	1.000	2	4	6	4.5	0	0	1	1	2	1	26	21.8
Loyola Marymount	01/10/15	*	31	9	16	.563	1	4	.250	7	7	1.000	2	2	4	4.5	0	0	3	3	0	1	26	22.1
at Pacific	01/15/15	*	35	8	16	.500	1	1	1.000	9	10	.900	1	4	5	4.5	2	0	3	2	0	2	26	22.3
at Saint Mary's	01/17/15	*	36	9	19	.474	1	4	.250	9	11	.818	4	2	6	4.6	2	0	3	3	0	2	28	22.5
at San Diego	01/24/15	*	34	5	13	.385	0	2	.000	10	11	.909	0	2	2	4.5	2	0	3	2	0	0	20	22.4
San Francisco	01/29/15	*	36	9	20	.450	1	5	.200	9	10	.900	0	4	4	4.4	0	0	1	2	0	3	28	22.7
Santa Clara	01/31/15	*	29	6	15	.400	2	4	.500	7	7	1.000	1	2	3	4.4	1	0	4	1	0	1	21	22.6
at Pepperdine	02/05/15	*	36	7	16	.438	1	5	.200	7	9	.778	2	2	4	4.4	1	0	0	4	0	1	22	22.6
at Loyola Marymount	02/07/15	*	32	7	16	.438	2	5	.400	6	6	1.000	4	2	6	4.4	1	0	3	2	0	1	22	22.5
Saint Mary's	02/12/15	*	19	6	13	.462	2	4	.500	1	1	1.000	1	3	4	4.4	4	0	2	0	0	0	15	22.3
Pacific	02/14/15	*	32	7	16	.438	1	4	.250	5	6	.833	1	1	2	4.3	1	0	1	1	1	0	20	22.2
San Diego	02/19/15	*	35	8	17	.471	2	3	.667	10	10	1.000	2	3	5	4.3	2	0	1	4	1	2	28	22.4
at Portland	02/26/15	*	34	9	17	.529	0	3	.000	3	5	.600	2	5	7	4.4	1	0	1	3	0	1	21	22.3
at Gonzaga	02/28/15	*	31	3	11	.273	0	0	.000	4	8	.500	1	3	4	4.4	1	0	1	5	0	2	10	21.9
vs. Santa Clara	03/07/15	*	34	9	19	.474	1	5	.200	11	12	.917	1	8	9	4.6	0	0	2	2	0	1	30	22.2
vs. Portland	03/09/15	*	35	8	11	.727	2	4	.500	0	0	.000	1	0	1	4.5	2	0	3	4	0	2	18	22.1
vs. Gonzaga	03/10/15	*	29	6	14	.429	0	3	.000	3	3	1.000	0	4	4	4.4	4	0	4	2	0	0	15	21.9
vs. Ole Miss	03/17/15																							
Totals		34	1087	245	515	.476	49	138	.355	204	233	.876	45	106	151	4.4	47	0	78	67	9	33	743	21.9

CAREE	R STA	TIST	ICS (A	LL G	AMES	S)																			
Year	GP	GS	Min	Avg	FG	FGA	Pct	3FG	FGA	Pct	FT	FTA	Pct	Off	Def	TR	Avg	PF	FO	Α	TO	Blk	Stl	Pts	Avg
2009-10	35	33	924	26.4	131	263	.498	25	68	.368	110	120	.917	49	97	146	4.2	53	0	54	41	5	26	397	11.3
2012-13	36	36	1235	34.3	276	571	.483	43	113	.381	185	211	.877	49	116	165	4.6	54	0	71	71	5	45	780	21.7
2013-14	33	33	1143	34.6	252	544	.463	40	99	.404	223	253	.881	33	93	126	3.8	75	1	49	63	9	34	767	23.2
2014-15	34	34	1087	32.0	245	515	.476	49	138	.355	204	233	.876	45	106	151	4.4	47	0	78	67	9	33	743	21.9
TOTAL	138	136	4389	31.8	904	1893	.478	157	418	.376	722	817	.884	176	412	588	4.3	229	1	252	242	28	138	2687	19.5

CAREE	R STA	TIST	CS (C	ONF	EREN	ICE G	AME	S)																	
Year	GP	GS	Min	Avg	FG	FGA	Pct	3FG	FGA	Pct	FT	FTA	Pct	Off	Def	TR	Avg	PF	FO	Α	TO	Blk	Stl	Pts	Avg
2009-10	16	16	424	26.5	57	129	.442	14	37	.378	51	55	.927	24	40	64	4.0	18	0	28	18	2	13	179	11.2
2012-13	16	16	562	35.1	117	247	.474	15	41	.366	80	98	.816	18	55	73	4.6	24	0	24	26	0	18	329	20.6
2013-14	18	18	617	34.3	143	298	.480	23	50	.460	114	131	.870	13	40	53	2.9	40	1	29	34	7	19	423	23.5
2014-15	18	18	578	32.1	129	280	.461	20	63	.317	112	129	.868	28	53	81	4.5	22	0	37	35	4	21	390	21.7
TOTAL	68	68	2181	32.1	446	954	.468	72	191	.377	357	413	.864	83	188	271	4.0	104	1	118	113	13	71	1321	19.4

BYU BASKETBALL KYLE COLLINSWORTH

#5 • KYLE COLLINSWORTH 6-6 • 210 • JR • GUARD



PROVO, UTAH PROVO HS

2014-15 SEASON HIGHS

PTS	28 vs. Gonzaga – 3/10/15
1st H	17 vs. Gonzaga – 3/10/15
2nd H	16, twice, last vs. Portland – 12/29/14
REB	15, twice, last at Santa Clara - 1/1/15
AST	11, 3 times, last vs. Portland – 3/9/15
STL	6 vs. Purdue – 11/26/14
BLK	2, twice, last vs. Portland - 12/29/14
FGM	9 vs. Gonzaga – 3/10/15
FGA	22 vs. Gonzaga – 3/10/15
3PM	1, 5 times, last vs. Gonzaga – 12/27/14
3PA	3 vs. Pepperdine – 1/8/15
FTM	10 at Utah State - 12/2/14
FTA	13 vs. Portland – 12/29/14

CAREER HIGHS 28 vs. Gonzaga - 3/10/15 17 vs. Gonzaga – 3/10/15 1st H 16 vs. SDSU - 11/24/14 16 vs. LMU - 3/8/14 RFB AST 11, 3 times, last vs. Portland - 3/9/15 6 vs. Purdue - 11/26/14 BI K 3, twice, last vs. LMU - 1/11/14 FGM 10 vs. LMU - 3/8/14 22 vs. Gonzaga - 3/10/15 FGA 3PM 2, twice, last at UMass - 1/1/11 3PA 5 vs. Fresno Pacific - 1/1/11 FTM 10 at Utah State - 12/2/14 FTA 13 vs. Portland - 12/29/14

MISCELLANE	OUS	
	14-15	Career
Double-Figure Points	25 (18-7)	65 (48-17)
20-plus Points	6 (5-1)	9 (8-1)
Double-Figure Reb	14 (12-2)	27 (22-5)
Double-Doubles	14 (12-2)	22 (18-4)
3-plus Steals	11 (9-2)	24 (20-4)
3-plus Blocks	0 (0-0)	1 (1-0)
3-plus 3-point FG	0 (0-0)	0 (0-0)
Scoring Leader	4 (3-1)	10 (8-2)
Rebound Leader	23 (17-6)	48 (37-11)
Assist Leader	25 (19-6)	47 (33-14)

2014-15 SEASON - PPG: 14.0 RPG: 8.7 APG: 5.8 SPG: 1.8 BPG: 0.3 FG%: .479 3FG%: .286 FT%: .740

Last Time Out

 Had career-high 28 points, 8 rebounds, 5 assists and 1 steal vs. Gonzaga ... named to the WCC All-Tournament Team

<u>In 2014-15 • Junior</u>

- Set the NCAA single-season record and tied the career record with 6 triple-doubles
- A team captain
- Named to the All-WCC First Team and USBWA All-District
- Posted a season-high 21 points and added 7 rebounds, 6 assists and 3 steals vs. San Diego State
- Posted a double-double with 20 points and 10 rebounds to go with 4 assists, 1 block and 3 steals vs. Utah State ... hit a career-best 10 of 10 from the free throw line
- Recorded BYU's first triple-double since 1988 with 19 points, 12 rebounds and 10 assists vs. Hawai'i
- Recorded a double-double against UMass with 18 points, 15 rebounds, 4 assists and 3 steals
- Recorded his third triple-double of the season with 12 points, 12 rebounds and 10 assists ... added 1 steal against San Francisco
- Recorded his NCAA single-season record-tying fourth triple-double at Pacific with 17 points, 11 rebounds, 11 assists, 1 block and 3 steals
- Set the NCAA single season record for triple-doubles with his fifth of the year ... recorded 23 points, 12 rebounds, 10 assists at LMU
- Totaled 20 points, 8 boards, 3 assists, 2 steals and a block before fouling out with 7.8 seconds left at Gonzaga
- Had 13 points, 14 rebounds, 11 assists and 2 steals vs. Portland to tie the NCAA career triple-double record

In 2013-14 • Sophomore

- A team captain
- Named to the All-WCC Team and the WCC All-Tournament Team
- Ranked 2nd in the WCC in rebounding, 3rd in steals, 3rd in assists, 3rd in defensive rebounds, 5th in offensive rebounds
- One of four players in the NCAA ranked in the top 100 in rebounds and assists

In 2010-11 • Freshman

 Averaged 5.8 points, 5.1 rebounds, 2.1 assists and 1.1 steals while shooting .481 from the field

Before BYU

- Played for Craig Drury and helped Provo High to state titles as a freshman and sophomore
- Participated in the NBA Players' Association Top 100 camp in Virginia in the summer of 2009
- Named Deseret News Mr. Basketball, Salt Lake Tribune Male Athlete
 of the Year and Utah Gatorade Player of the Year as a senior and
 earned first-team all-state honors from the Deseret News and the Salt
 Lake Tribune and was the Daily Herald's All-Valley Player of the Year

- Parents are Jeff and Alisa
- · Has two sisters and two brothers
- Brother is Chris Collinsworth, a former forward for the Cougars
- Served a mission for The Church of Jesus Christ of Latter-day Saints in Russia

-	2014-15 GAME	E-BY-GA	ME																						
1	Opponent	Date	GS	Min	FG	FGA	Pct	3FG	FGA	Pct	FT	FTA	Pct	Off	Def	TR	Avg	PF	F0	Α	TO	Blk	Stl	Pts	Avg
-	Long Beach State	11/14/14	*	13	3	6	.500	0	1	.000	0	0	.000	1	1	2	2.0	3	0	1	5	0	1	6	6.0
4	Arkansas-Little Rock	11/18/14	*	17	2	5	.400	0	0	.000	1	4	.250	3	5	8	5.0	3	0	6	4	0	1	5	5.5
4	Southern Virginia	11/19/14											DN	IΡ											
4	vs. San Diego State	11/24/14	*	45	7	14	.500	1	2	.500	6	8	.750	1	6	7	5.7	4	0	6	2	0	3	21	10.7
1	vs. Chaminade	11/25/14	*	21	4	10	.400	0	0	.000	6	7	.857	3	5	8	6.3	1	0	6	3	0	3	14	11.5
	vs. Purdue	11/26/14	*	40	3	10	.300	0	1	.000	3	4	.750	1	3	4	5.8	4	0	8	4	1	6	9	11.0
	Eastern Kentucky	11/29/14	*	23	3	5	.600	1	1	1.000	4	5	.800	1	3	4	5.5	2	0	5	4	0	3	11	11.0
	at Utah State	12/02/14	*	33	5	12	.417	0	2	.000	10	10	1.000	4	6	10	6.1	1	0	4	2	1	3	20	12.3
+	vs. Hawai'i	12/06/14	*	35	8	14	.571	1	2	.500	2	4	.500	2	10	12	6.9	1	0	10	6	2	1	19	13.1
+	Utah	12/10/14	*	38	7	15	.467	1	2	.500	2	5	.400	1	8	9	7.1	2	0	5	2	1	1	17	13.6
+	at Weber State	12/13/14	*	19	1	2	.500	0	0	.000	0	0	.000	0	2	2	6.6	4	0	2	4	0	1	2	12.4
-	Stanford	12/20/14	*	34	6	12	.500	0	0	.000	3	4	.750	3	7	10	6.9	3	0	7	5	0	2	15	12.6
4	UMass	12/23/14	*	39	5	12	.417	0	0	.000	8	11	.727	5	10	15	7.6	2	0	4	3	0	3	18	13.1
-	Gonzaga	12/27/14	*	31	5	11	.455	1	2	.500	2	3	.667	2	8	10	7.8	1	0	10	4	0	1	13	13.1
4	Portland	12/29/14	*	32	6	8	.750	0	0	.000	9	13	.692	4	4	8	7.8	2	0	4	2	2	2	21	13.6
4	at Santa Clara	01/01/15	*	29	3	9	.333	0	0	.000	2	2	1.000	4	11	15	8.3	1	0	6	2	0	3	8	13.3
4	at San Francisco	01/03/15	*	27	5	7	.714	0	0	.000	2	2	1.000	0	12	12	8.5	2	0	10	2	0	1	12	13.2
1	Pepperdine	01/08/15	*	25	1	8	.125	0	3	.000	2	2	1.000	1	2	3	8.2	3	0	2	3	0	2	4	12.6
1	Loyola Marymount	01/10/15	*	30	4	5	.800	0	0	.000	5	8	.625	4	6	10	8.3	2	0	8	2	0	4	13	12.7
1	at Pacific	01/15/15	*	38	6	10	.600	0	1	.000	5	6	.833	3	8	11	8.4	1	0	11	2	1	3	17	12.9
	at Saint Mary's	01/17/15	*	28	3	7	.429	0	0	.000	4	4	1.000	0	6	6	8.3	4	0	3	1	0	0	10	12.8
	at San Diego	01/24/15	*	29	6	14	.429	0	1	.000	1	2	.500	1	8	9	8.3	1	0	3	2	0	0	13	12.8
	San Francisco	01/29/15	*	33	4	11	.364	0	0	.000	0	1	.000	2	4	6	8.2	2	0	6	1	0	2	8	12.5
1	Santa Clara	01/31/15	*				007			000			DN	-		10	0.0				_			10	10.0
1	at Pepperdine	02/05/15	*	32	6	9	.667	0	1	.000	1	3	.333	4	6	10	8.3	3	0	2	4	0	0	13	12.6
1	at Loyola Marymount	02/07/15	*	36	7	14	.500	0	0	.000	9	11	.818	6	7	12	8.5	2	0	10	1	0	3	23 17	13.0
1	Saint Mary's	02/12/15	*	32	7		.500	0	_		3		.750	2		9	8.5	0	0	-	2	0	1		
┨	Pacific	02/14/15	*	33	4	8	.500	0	0	.000	4	7	.571	3	9	12	8.6	4	0	9	3	1	0	12	13.1
┨	San Diego at Portland	02/19/15	*	34	6	10	.400	0	0	.000	7	7	1.000	_	6	6	8.6	2	-	11	2	<u> </u>	3	15	13.2
┨			-	35	4	17		0	-			7		0	_	_			0	3		0	-	-	
┨	at Gonzaga	02/28/15	-		8		.471	0	1	.000	4	_	.571	6	2	8	8.6	5	1	-	2	1	2	20	13.5
+	vs. Santa Clara	03/07/15	-	30	5	8	.625	0	0	.000	5	8	.625	2	6	8	8.6	2	0	3	1	0	1	15	13.6
+	vs. Portland	03/09/15	*	32	4	8 22	.500	0	0	1.000	5	6 11	.833	4	10	14	8.7	0	0	11 5	3	0	2	13	13.5
	vs. Gonzaga vs. Ole Miss	03/10/15		30	9	22	.409	1		1.000	9	11	.818	4	4	8	8.7		0	0	3	0		28	14.0
	Totals	03/17/15	32	993	157	328	.479	6	21	.286	128	173	.740	80	199	279	8.7	69	1	187	91	11	59	448	14.0
	Ισιαίδ		32	993	107	320	.479	0	21	.200	120	173	.740	00	199	219	0.7	US		107	91	11	วช	440	14.0

CAREE	R STA	TISTI	CS (A	LLL G.	AME	S)																			
Year	GP	GS	Min	Avg	FG	FGA	Pct	3FG	FGA	Pct	FT	FTA	Pct	Off	Def	TR	Avg	PF	FO	Α	TO	Blk	Stl	Pts	Avg
2010-11	36	27	926	25.7	78	162	.481	7	27	.259	46	81	.568	55	128	183	5.1	73	1	75	56	16	39	209	5.8
2013-14	34	34	1136	33.4	175	352	.497	8	22	.364	117	203	.576	85	190	275	8.1	82	1	156	89	15	57	475	14.0
2014-15	32	32	993	31.0	157	328	.479	6	21	.286	128	173	.740	80	199	279	8.7	69	1	187	91	11	59	448	14.0
TOTAL	102	93	3055	30.0	410	842	.487	21	70	.300	291	457	.637	220	517	737	7.2	224	3	418	236	42	155	1132	11.1

CAREE	r sta	TISTI	CS (C	ONF	EREN	ICE G	AME	S)																	
Year	GP	GS	Min	Avg	FG	FGA	Pct	3FG	FGA	Pct	FT	FTA	Pct	Off	Def	TR	Avg	PF	FO	Α	TO	Blk	Stl	Pts	Avg
2010-11	15	10	365	24.3	26	57	.456	3	8	.375	23	31	.742	20	59	79	5.3	31	1	32	26	8	10	78	5.2
2013-14	18	18	583	32.4	93	181	.514	3	8	.375	65	112	.580	51	86	137	7.6	43	1	82	48	6	37	254	14.1
2014-15	17	17	539	31.7	85	173	.491	1	9	.111	64	86	.744	45	113	158	9.3	36	1	104	39	6	27	235	13.8
TOTAL	50	45	1487	29.7	204	411	.496	7	25	.280	152	229	.664	116	258	374	7.5	110	3	218	113	20	74	567	11.3

BYU BASKETBALL RYAN ANDRUS

#10 • RYAN ANDRUS 6-11 • 215 • FR • FORWARD



AMERICAN FORK, UTAH AMERICAN FORK HS

2014-15 SEASON HIGHS

D.W.O.	
PTS	8 at Portland – 2/26/15
1st H	5, twice, last vs. Santa Clara - 1/31/15
2nd H	6 at Portland – 2/26/15
REB	8 vs. Santa Clara - 1/31/15
AST	1, three times, last at Portland – 2/26/15
STL	2, twice, last at Portland - 2/26/15
BLK	1, twice, last vs. Saint Mary's- 2/12/15
FGM	3 at Portland - 2/26/15
FGA	4 at Portland – 2/26/15
3PM	1, 3 times, last vs. Gonzaga – 3/10/15
3PA	1, 8 times, last vs. Gonzaga – 3/10/15
FTM	5 vs. Santa Clara - 1/31/15
FTA	6 vs. Santa Clara – 1/31/15

MISCELLANE	OUS	
	14-15	Career
Double-Figure Points	0 (0-0)	same
20-plus Points	0 (0-0)	same
Double-Figure Reb	0 (0-0)	same
Double-Doubles	0 (0-0)	same
3-plus Steals	0 (0-0)	same
3-plus Blocks	0 (0-0)	same
3-plus 3-point FG	0 (0-0)	same
Scoring Leader	0 (0-0)	same
Rebound Leader	0 (0-0)	same
Assist Leader	0 (0-0)	same

CAREER STATISTICS (ALL GAMES)

0

0

GS

0

GS | Min | Avg |

150 7.5

150 7.5

Min

108

108 8.3

CAREER STATISTICS (CONFERENCE GAMES)

Avg

8.3

FG | FGA |

21

12

12 21

FG **FGA**

10 16

10 16 Pct

.571 3

.571

Pct

.625 2

.625 2

3FG FGA

3

3FG FGA

8

8

6

6

Pct

.375

.375

Pct

.333 10

.333

FT FTA

16

16

FTA

14

14

11

11

FT

10

Pct

.688 12

.688 12

Pct

.714 10

.714 10

Off

Off

Def

16 28

16 28

Def

12

12 22

TR Avg PF

TR

22

1.4 24

1.4 24

Avg

1.7 18 0

1.7

PF

18 0

FO

0

0

FO Α

Α

3

3

2

2

TO Blk

2

Blk

2

2

5

5 2

TO

3

3

Stl

4

4

Stl

4

4

Pts Avg

1.9

1.9

Avg

38

38

Pts |

32 2.5

32 2.5

GP

20

20

GP

13 0

13

2014-15

2014-15

TOTAL

TOTAL

Year

2014-15 SEASON - PPG: 1.9 RPG: 1.4 APG: 0.2 SPG: 0.2 BPG: 0.1 FG%: .571 3FG%: .375 FT%: .688

Last Time Out

· Had 3 points in 3 minutes on the floor vs. Gonzaga

- · Scored 3 points, grabbed 3 rebounds and had an assist in 16 minutes against Southern Virginia
- Scored a career-best 5 points and hit his first career three at Pacific
- Tied a season high with 5 points and set a season high with 8 rebounds against Santa Clara
- Totaled 2 points, 3 rebounds, 1 assist and 1 block at Pepperdine Scored a career-best 8 points, tied his career highs with 1 assist and 2 steals and added 3 boards at Portland

Before BYU

- · A four-year letterman playing for Doug Meacham at American Fork High School
- As a senior averaged 14.9 points, 7.7 rebounds and 1.7 assists as American Fork finished 17-9 overall and 8-4 in region play and advanced to the 5A state semifinals
- Named first-team all-state by the Deseret News and the Salt Lake
- As a junior averaged 19.4 points, 6.5 rebounds, 1.5 assists and 1.1 steals as American Fork finished 17-9 overall and 7-3 in region play and advanced to the 5A state semifinals
- Named first-team all-state by the Deseret News, second-team allstate by the Salt Lake Tribune, All-Valley by the Daily Herald
- As a sophomore averaged 5.8 points and 3.8 rebounds as American Fork finished 19-3 overall and 9-1 in region play

· Played for DreamVision during the AAU season

- · Parents are David and Yvonne Andrus
- · Has two brothers and one sister
- · Also recruited by Utah and Utah State

Fork finished 19-3	3 overali an	a 9-	i in re	gion	piay																			
2014-15 GAM	E-BY-G <i>A</i>	ME																						
Opponent	Date	GS	Min	FG	FGA	Pct	3FG	FGA	Pct	FT	FTA	Pct	Off	Def	TR	Avg	PF	F0	Α	TO	Blk	Stl	Pts	Avg
Long Beach State	11/14/14											DN	IP.											
Arkansas-Little Rock	11/18/14		1	0	0	.000	0	0	.000	0	0	.000	0	0	0	0.0	0	0	0	0	0	0	0	0.0
Southern Virginia	11/19/14		16	1	2	.500	0	1	.000	1	2	.500	1	2	3	1.5	1	0	1	0	0	0	3	1.5
vs. San Diego State	11/24/14											DN	IP.											
vs. Chaminade	11/25/14		3	0	0	.000	0	0	.000	0	0	.000	0	1	1	1.3	0	0	0	1	0	0	0	1.0
vs. Purdue	11/26/14											D١	IP.											
Eastern Kentucky	11/29/14											D١	IΡ											
at Utah State	12/02/14											D١	IP.											
vs. Hawai'i	12/06/14		1	0	1	.000	0	0	.000	0	0	.000	1	0	1	1.3	0	0	0	0	0	0	0	0.8
Utah	12/10/14											DN	IP											
at Weber State	12/13/14											DN	IP											
Stanford	12/20/14											DN												
UMass	12/23/14											DN	IP.											
Gonzaga	12/27/14											DN	IP.											
Portland	12/29/14											D۱	I P											
at Santa Clara	01/01/15		3	1	2	.500	0	0	.000	0	0	.000	0	0	0	1.0	0	0	0	0	0	0	2	1.0
at San Francisco	01/03/15		3	0	0	.000	0	0	.000	0	0	.000	0	0	0	0.8	0	0	0	0	0	0	0	0.8
Pepperdine	01/08/15											DN												
Loyola Marymount	01/10/15											D۱	IP.											
at Pacific	01/15/15		7	2	2	1.000	1	1	1.000	0	0	.000	0	0	0	0.7	1	0	0	0	0	0	5	1.4
at Saint Mary's	01/17/15		1	0	1	.000	0	1	.000	0	0	.000	0	0	0	0.6	0	0	0	0	0	0	0	1.3
at San Diego	01/24/15											D۱	I P											
San Francisco	01/29/15		5	1	1	1.000	0	0	.000	0	0	.000	1	0	1	0.7	2	0	0	0	0	0	2	1.3
Santa Clara	01/31/15		12	0	1	.000	0	0	.000	5	6	.833	5	3	8	1.4	1	0	0	2	0	0	5	1.7
at Pepperdine	02/05/15		13	1	2	.500	0	1	.000	0	0	.000	1	2	3	1.5	3	0	1	0	1	0	2	1.7
at Loyola Marymount	02/07/15		1	0	0	.000	0	0	.000	0	0	.000	0	0	0	1.4	0	0	0	0	0	0	0	1.6
Saint Mary's	02/12/15		14	1	2	.500	0	1	.000	0	0	.000	0	1	1	1.4	3	0	0	0	1	2	2	1.6
Pacific	02/14/15		13	0	0	.000	0	0	.000	0	0	.000	1	1	2	1.4	1	0	0	1	0	0	0	1.5
San Diego	02/19/15		13	1	1	1.000	1	1	1.000	1	2	.500	1	1	2	1.5	2	0	0	0	0	0	4	1.7
at Portland	02/26/15		20	3	4	.750	0	1	.000	2	2	1.000	1	2	3	1.6	4	0	1	0	0	2	8	2.1
at Gonzaga	02/28/15		3	0	0	.000	0	0	.000	2	4	.500	0	2	2	1.6	1	0	0	0	0	0	2	2.1
vs. Santa Clara	03/07/15		7	0	1	.000	0	0	.000	0	0	.000	0	0	0	1.5	0	0	0	1	0	0	0	1.9
vs. Portland	03/09/15		11	0	0	.000	0	0	.000	0	0	.000	0	1	1	1.5	2	0	0	0	0	0	0	1.8
vs. Gonzaga	03/10/15		3	1	1	1.000	1	1	1.000	0	0	.000	0	0	0	1.4	3	0	0	0	0	0	3	1.9
vs. Ole Miss	03/17/15																							
Totals		0	150	12	21	.571	3	8	.375	11	16	.688	12	16	28	1.4	24	0	3	5	2	4	38	1.9

BYU BASKETBALL JOSH SHARP

2014-15 SEASON - PPG: 1.5 RPG: 2.3 APG: 0.6 SPG: 0.4 BPG: 0.4 FG%: .571 3FG%: .500 FT%: .667

#12 • JOSH SHARP 6-7 • 190 • SR • FORWARD



HIGHLAND, UTAH **UTAH**

2014-15 SEASON HIGHS

2nd H 6 vs. Saint Mary's - 2/12/15

8 vs. Pacific - 2/14/15

2 vs. Pacific - 2/14/15

1st H

REB

AST

STL

BLK

FGM

FGA

3PM

3PA

FTM

FTA

PTS

REB AST

STL

BLK

FGM

FGA 3PM

3PA

FTM

FTA

Double-Figure Points

20-plus Points

Double-Doubles

3-plus Steals

3-plus Blocks 3-plus 3-point FG

Scoring Leader

Rebound Leader

Assist Leader

Double-Figure Reb

1st H

8 vs. Saint Mary's - 2/12/15

5 vs. Saint Mary's - 2/12/15

2, twice, last at LMU - 2/7/15

2, 3 times, last vs. Saint Mary's - 2/12/15

2, twice, last vs. Saint Mary's - 2/12/15

3, twice, last vs. Saint Mary's - 2/12/15

14 at Gonzaga – 1/24/13, SCU – 2/2/13

1. twice, last vs. Pacific - 2/14/15

2 vs. Santa Clara - 1/31/15

4 vs. Saint Mary's - 2/12/15

4 vs. Saint Mary's - 2/12/15

10 at Gonzaga - 1/24/13 2nd H 8 vs. Virginia Tech - 12/29/12 12 vs. LMU - 1/3/13

5 vs. Saint Mary's - 2/12/15

6 vs. Montana - 11/28/12 8 vs. Montana - 11/28/12

2 vs. Santa Clara - 1/31/15

6 at Gonzaga - 1/24/13 **MISCELLANEOUS**

2, 6 times, last at LMU - 2/7/15

2, 3 times, last vs. Pacific - 2/14/15

1. 5 times, last vs. Pacific - 2/14/15

4, 5 times, last vs. Saint Mary's - 2/12/15

0 (0-0)

0(0-0)

0 (0-0)

0(0-0)

0 (0-0)

0 (0-0)

0(0-0)

0(0-0)

0(0-0)

1 (1-0)

5 (4-1)

0(0-0)

3 (2-1) 0 (0-0)

0 (0-0)

0 (0-0)

0(0-0)

1 (0-1)

4 (3-1)

2 (2-0)

CAREER HIGHS

Last Time Out

- · Had 2 points, 4 rebounds and a block vs. Gonzaga
- In 2014-15 Senior Scored 3 points and grabbed 1 rebound against Arkansas-Little Rock
- Scored 4 points, grabbed 4 rebounds and added an assist, a steal and a block against Southern Virginia · Started his first game of the season and finished with 7 rebounds, 3
- assists, 2 points and 2 steals at LMU • Totaled 8 points, 6 rebounds, a career-high 5 assists, 1 block and 1
- steal against Saint Mary's
- Totaled 8 rebounds, 3 points, 2 blocks and 1 assist vs. Pacific

In 2013-14 • Junior

- Posted season highs of 10 points (Loyola Marymount), 7 rebounds (Pacific), 3 assists (San Diego), 2 steals (at San Diego), 3 field goals made (Loyola Marymount), 4 free throws made (Loyola Marymount)
- Scored 10 points and grabbed four rebounds against Loyola Marymount on Jan. 11
- Averaged 1.4 points and 2.4 rebounds and shot .630 from the field and .579 from the free throw line

In 2012-13 • Sophomore

- Was 15th in the WCC in all games in offensive rebounds and 9th in the WCC in conference games
- Played in 32 games, started 22, recorded double-figure points 4 times, double-figure rebounds 3 times ... did not play in the last four games of the season due to a strained Achilles

- Tied for second all-time at BYU with 9 offensive rebounds against Loyola Marymount in Provo
- Led team in scoring once against No. 10 Gonzaga and in rebounding 4 times
- Posted season highs of 14 points (at Gonzaga, vs. Santa Clara), 12 rebounds (vs. LMU), 2 assists (5 times), 2 steals (three times) and 2 blocks (twice)
- Averaged 4.4 points, 3.9 rebounds, 0.7 assists and 0.4 steals, shot .567 from the field and .718 from the free throw line

In 2011-12 • Freshman

- Received Bronze Honors on the WCC Commissioner's Honor Roll
- Posted season highs of 5 points, 6 rebounds, 3 assists, 1 block and

Before BYU

- Played for Quincy Lewis
- Helped the Knights to back-to-back state titles in 2007-08
- Named first-team all-state by the Deseret News and Salt Lake Tribune
- A team captain as a senior and averaged 13.5 points and 6.3 rebounds as a senior

- Parents are Joe and Debbie Sharp
- · Wife's name is Jordan and they have a daughter, Jaycee
- Served a mission for The Church of Jesus Christ of Latter-day Saints in Houston

+	2014-15 GAME	E-BY-GA	ME																						
+	Opponent	Date	GS	Min	FG	FGA	Pct	3FG	FGA	Pct	FT	FTA	Pct	Off	Def	TR	Avg	PF	F0	Α	T0	Blk	Stl	Pts	Avg
ł	Long Beach State	11/14/14		4	0	0	.000	0	0	.000	0	0	.000	0	0	0	0.0	0	0	0	0	0	0	0	0.0
ł	Arkansas-Little Rock	11/18/14		5	1	1	1.000	0	0	.000	1	2	.500	1	0	1	0.5	3	0	0	0	0	0	3	1.5
ł	Southern Virginia	11/19/14		10	2	2	1.000	0	0	.000	0	0	.000	3	1	4	1.7	0	0	1	0	1	1	4	2.3
1	vs. San Diego State	11/24/14											D۱	NP.											
1	vs. Chaminade	11/25/14		7	0	0	.000	0	0	.000	1	2	.500	1	1	2	1.8	2	0	0	0	0	2	1	2.0
	vs. Purdue	11/26/14											DN	VP.											
	Eastern Kentucky	11/29/14		11	0	0	.000	0	0	.000	0	0	.000	0	2	2	1.8	1	0	1	1	0	0	0	1.6
	at Utah State	12/02/14		9	1	2	.500	0	0	.000	0	0	.000	1	0	1	1.7	0	0	0	0	0	0	2	1.7
1	vs. Hawai'i	12/06/14		2	1	1	1.000	0	0	.000	0	0	.000	0	0	0	1.4	1	0	0	0	0	0	2	1.7
1	Utah	12/10/14		7	0	1	.000	0	0	.000	0	0	.000	0	0	0	1.3	2	0	0	0	1	0	0	1.5
ł	at Weber State	12/13/14											DN												
1	Stanford	12/20/14											DN												
$\frac{1}{2}$	UMass	12/23/14											DN												
1	Gonzaga	12/27/14											DN												
1	Portland	12/29/14											DN	-											
1	at Santa Clara	01/01/15		6	0	1	.000	0	0	.000	0	0	.000	0	2	2	1.3	1	0	1	0	0	0	0	1.3
1	at San Francisco	01/03/15		6	0	0	.000	0	0	.000	0	0	.000	0	1	1	1.3	1	0	0	1	0	0	0	1.2
1	Pepperdine	01/08/15											DN	_											
1	Loyola Marymount	01/10/15		5	0	0	.000	0	0	.000	0	0	.000	0	1	1	1.3	0	0	0	0	0	0	0	1.1
1	at Pacific	01/15/15		2	1	1	1.000	0	0	.000	0	0	.000	1	1	2	1.3	0	0	0	0	1	0	2	1.2
	at Saint Mary's	01/17/15											D1												
	at San Diego	01/24/15											DN												
ı	San Francisco	01/29/15											DN												
1	Santa Clara	01/31/15		3	1	2	.500	1	2	.500	0	0	.000	0	0	0	1.2	1	0	0	0	0	0	3	1.3
1	at Pepperdine	02/05/15											DI	_											
1	at Loyola Marymount	02/07/15	*	28	1	3	.333	0	1	.000	0	0	.000	4	3	7	1.6	1	0	3	2	0	2	2	1.4
ł	Saint Mary's	02/12/15	*	25	2	3	.667	0	0	.000	4	4	1.000	5	1	6	1.9	4	0	5	0	1	1	8	1.8
ł	Pacific	02/14/15	*	15	1	1	1.000	1	1	1.000	0	0	.000	3	5	8	2.3	4	0	1	1	2	0	3	1.9
ł	San Diego	02/19/15	*	9	0	1	.000	0	0	.000	0	0	.000	0	1	1	2.2	1	0	0	0	0	0	0	1.8
ł	at Portland	02/26/15	*	12	0	0	.000	0	0	.000	0	0	.000	2	2	4	2.3	3	0	1	0	0	0	0	1.7
1	at Gonzaga	02/28/15	*	8	0	0	.000	0	0	.000	0	0	.000	2	1	3	2.4	2	0	0	0	1	0	0	1.6
1	vs. Santa Clara	03/07/15	*	12	0	0	.000	0	0	.000	0	0	.000	0	0	0	2.3	1	0	0	0	0	1	0	1.5
1	vs. Portland	03/09/15	*	11	0	0	.000	0	0	.000	0	0	.000	0	1	1	2.2	3	0	1	1	1	1	0	1.4
	vs. Gonzaga	03/10/15	*	24	1	2	.500	0	0	.000	0	1	.000	2	2	4	2.3	3	0	0	0	1	0	2	1.5
	vs. Ole Miss	03/17/15																							
	Totals		9	221	12	21	.571	2	4	.500	6	9	.667	25	25	50	2.3	34	0	14	6	9	8	32	1.5

CAREE	R STA	TIST	ICS (A	LL G	AME	S)																			
Year	GP	GS	Min	Avg	FG	FGA	Pct	3FG	FGA	Pct	FT	FTA	Pct	Off	Def	TR	Avg	PF	FO	Α	TO	Blk	Stl	Pts	Avg
2011-12	28	0	197	7.0	9	23	.391	1	5	.200	14	23	.609	16	22	38	1.4	21	0	12	12	3	4	33	1.2
2012-13	32	22	592	18.5	55	97	.567	2	6	.333	28	39	.718	60	64	124	3.9	68	0	21	21	7	13	140	4.4
2013-14	32	3	352	11.0	17	27	.630	0	2	.000	11	19	.579	26	51	77	2.4	52	0	14	6	8	5	45	1.4
2014-15	22	9	221	10.0	12	21	.571	2	4	.500	6	9	.667	25	25	50	2.3	34	0	14	6	9	8	32	1.5
TOTAL	114	34	1362	11.9	93	168	.554	5	17	.294	59	90	.656	127	162	289	2.5	175	0	61	45	27	30	250	2.2

CAREE	R STA	TISTI	CS (C	ONF	EREN	ICE G	AME	S)																	
Year	GP	GS	Min	Avg	FG	FGA	Pct	3FG	FGA	Pct	FT	FTA	Pct	Off	Def	TR	Avg	PF	FO	Α	TO	Blk	Stl	Pts	Avg
2011-12	13	0	63	4.8	0	4	.000	0	1	.000	10	14	.714	6	4	10	0.8	7	0	3	2	3	2	10	0.8
2012-13	16	11	286	17.9	26	43	.605	2	3	.667	14	19	.737	33	27	60	3.8	32	0	15	9	0	8	68	4.3
2013-14	18	3	244	13.6	12	17	.706	0	1	.000	9	16	.563	15	31	46	2.6	38	0	9	2	4	5	33	1.8
2014-15	11	6	119	10.8	6	12	.500	2	4	.500	4	4	1.000	17	18	35	3.2	18	0	11	4	5	3	18	1.6
TOTAL	58	20	712	12.3	44	76	.579	4	9	.444	37	53	.698	71	80	151	2.6	95	0	38	17	12	18	129	2.2

BYU BASKETBALL JAKE TOOLSON

#15 • JAKE TOOLSON 6-5 • 215 • FR • GUARD



GILBERT, ARIZONA HIGHLAND HS

2014-15 SEASON HIGHS

	10 CLASCIT IIIGIIC
PTS	15 vs. SVU - 11/19/14
1st H	9, twice, last at San Francisco – 1/3/15
2nd H	8 vs. Chaminade – 11/25/14
REB	7 vs. SVU - 11/19/14
AST	4 vs. SVU - 11/19/14
STL	4 vs. SVU - 11/19/14
BLK	_
FGM	5 vs. SVU - 11/19/14
FGA	9, twice, last vs. Chaminade - 11/25/14
3PM	5 vs. SVU - 11/19/14
3PA	8 vs. SVU - 11/19/14
FTM	2 vs. Santa Clara - 1/31/15
FTA	2 vs. Santa Clara - 1/31/15

MISCELLANE	ous	
	14-15	Career
Double-Figure Points	2 (2-0)	same
20-plus Points	0 (0-0)	same
Double-Figure Reb	0 (0-0)	same
Double-Doubles	0 (0-0)	same
3-plus Steals	1 (1-0)	same
3-plus Blocks	0 (0-0)	same
3-plus 3-point FG	2 (2-0)	same
Scoring Leader	1 (1-0)	same
Rebound Leader	1 (1-0)	same
Assist Leader	0 (0-0)	same

CAREER STATISTICS (ALL GAMES)

2014-15 SEASON - PPG: 2.4 RPG: 1.4 APG: 0.5 SPG: 0.3 BPG: 0.0 FG%: .408 3FG%: .400 FT%: 1.000

Last Time Out

• Totaled 2 points and 1 rebound in 4 minutes on the floor vs. Gonzaga

In 2014-15 • Freshman

- Scored 3 points, grabbed 3 rebounds and added an assist and a steal in 10 minutes of playing time against Arkansas-Little Rock
- Led the team with 15 points, also set a team season high with 5
 3-pointers against SVU ... added 7 boards, 4 assists and 4 steals
- Had 8 points, hit 2 threes and added 2 rebounds and an assist vs. Chaminade
- Scored 8 points, hit 2 threes and had 2 assists at Santa Clara
- Scored 11 points on 3 of 4 3-point shooting ... added 3 rebounds and 1 assist at San Francisco

Before BYU

- A four-year letterman and two-time first-team all-state honoree playing for Derrick Donaldson at Highland High School
- Scored 2,007 career points at Highland and averaged 19.1 points per game
- As a senior averaged 27.3 points, 12.1 rebounds, 3.5 assists and 1.6 steals per game and hit 59 threes
- Shot .522 from the field, .380 from three and .838 from the free-throw line
- Named first-team Division I All-Arizona by AZcentral.com and firstteam All-Tribune by the East Valley Tribune
- As a junior averaged 18.9 points, 8.0 rebounds, 4.0 assists, 1.6 steals and 1.0 blocks and hit 34 threes while Highland finish 18-10 overall and 11-6 in league play

- Named first-team Division I All-Arizona by AZcentral.com and firstteam All-Tribune by the East Valley Tribune
- As a sophomore averaged 18.4 points, 6.3 rebounds, 1.6 assists and 1.5 steals and hit 49 threes
- Named All-Tribune honorable mention by the East Valley Tribune
- As a freshman averaged 10.2 points, 7.2 rebounds, 1.7 assists and 1.4 steals and hit 47 threes
- Played for Nevada Select during the AAU season
- Played for the Arizona Power during the AAU season

- Parents are Troy and Sheila Toolson
- · Has one brother and two sisters
- Also recruited by Arizona State, Boston College, Utah State and Saint Mary's
- Nephew of former BYU great Danny Ainge

and 11-6 in leagu	e play																							
2014-15 GAME	E-BY-GA	ME																						
Opponent	Date	GS	Min	FG	FGA	Pct	3FG	FGA	Pct	FT	FTA	Pct	Off	Def	TR	Avg	PF	F0	Α	TO	Blk	Stl	Pts	Avg
Long Beach State	11/14/14		4	0	0	.000	0	0	.000	0	0	.000	0	2	2	2.0	0	0	0	0	0	0	0	0.0
Arkansas-Little Rock	11/18/14		10	1	1	1.000	1	1	1.000	0	0	.000	1	2	3	2.5	0	0	1	1	0	1	3	1.5
Southern Virginia	11/19/14		25	5	9	.556	5	8	.625	0	0	.000	0	7	7	4.0	2	0	4	1	0	4	15	6.0
vs. San Diego State	11/24/14		1	0	0	.000	0	0	.000	0	0	.000	0	0	0	3.0	1	0	0	0	0	0	0	4.5
vs. Chaminade	11/25/14		12	3	9	.333	2	5	.400	0	0	.000	0	2	2	2.8	0	0	1	0	0	0	8	5.2
vs. Purdue	11/26/14											D۱	IP.											
Eastern Kentucky	11/29/14		6	0	1	.000	0	1	.000	0	0	.000	0	1	1	2.5	1	0	1	0	0	0	0	4.3
at Utah State	12/02/14											D۱	IP.											
vs. Hawai'i	12/06/14		7	0	0	.000	0	0	.000	0	0	.000	1	1	2	2.4	0	0	0	0	0	0	0	3.7
Utah	12/10/14											D١	I P											
at Weber State	12/13/14											D١	IΡ											
Stanford	12/20/14		3	0	0	.000	0	0	.000	0	0	.000	0	0	0	2.1	1	0	0	0	0	0	0	3.3
UMass	12/23/14		2	0	0	.000	0	0	.000	0	0	.000	0	0	0	1.9	0	0	0	0	0	0	0	2.9
Gonzaga	12/27/14		15	1	3	.333	1	3	.333	0	0	.000	0	3	3	2.0	1	0	0	0	0	1	3	2.9
Portland	12/29/14		9	0	2	.000	0	2	.000	0	0	.000	0	2	2	2.0	0	0	0	0	0	0	0	2.6
at Santa Clara	01/01/15		16	3	5	.600	2	4	.500	0	0	.000	0	1	1	1.9	2	0	2	0	0	1	8	3.1
at San Francisco	01/03/15		17	4	6	.667	3	4	.750	0	0	.000	1	2	3	2.0	2	0	1	0	0	0	11	3.7
Pepperdine	01/08/15		11	0	2	.000	0	2	.000	0	0	.000	0	2	2	2.0	0	0	0	0	0	0	0	3.4
Loyola Marymount	01/10/15		6	1	2	.500	1	2	.500	0	0	.000	0	1	1	1.9	1	0	0	1	0	0	3	3.4
at Pacific	01/15/15		11	0	2	.000	0	2	.000	0	0	.000	0	1	1	1.9	1	0	1	1	0	0	0	3.2
at Saint Mary's	01/17/15		8	1	2	.500	1	2	.500	0	0	.000	0	1	1	1.8	2	0	0	0	0	0	3	3.2
at San Diego	01/24/15											D١	IP.											
San Francisco	01/29/15		6	1	3	.333	0	2	.000	0	0	.000	0	2	2	1.8	2	0	0	0	0	0	2	3.1
Santa Clara	01/31/15		10	0	2	.000	0	2	.000	2	2	1.000	0	1	1	1.8	0	0	0	1	0	0	2	3.1
at Pepperdine	02/05/15		2	0	0	.000	0	0	.000	0	0	.000	0	0	0	1.7	0	0	1	0	0	0	0	2.9
at Loyola Marymount	02/07/15		1	0	0	.000	0	0	.000	0	0	.000	0	0	0	1.6	0	0	0	0	0	0	0	2.8
Saint Mary's	02/12/15		6	0	0	.000	0	0	.000	0	0	.000	0	0	0	1.5	0	0	0	1	0	0	0	2.6
Pacific	02/14/15		1	0	0	.000	0	0	.000	0	0	.000	0	0	0	1.5	0	0	0	0	0	0	0	2.5
San Diego	02/19/15											D١												
at Portland	02/26/15											D۱												
at Gonzaga	02/28/15											DN												
vs. Santa Clara	03/07/15											D۱	I P											
vs. Portland	03/09/15		3	0	0	.000	0	0	.000	0	0	.000	0	0	0	1.4	1	0	0	0	0	0	0	2.4
vs. Gonzaga	03/10/15		4	1	1	1.000	0	0	.000	0	0	.000	0	1	1	1.4	1	0	0	0	0	0	2	2.4
vs. Ole Miss	03/17/15																							
Totals		0	196	21	50	.420	16	40	.400	2	2	1.000	3	32	35	1.4	18	0	12	6	0	7	60	2.4

Year	GP	GS	Min	Avg	FG	FGA	Pct	3FG	FGA	Pct	FT	FTA	Pct	Off	Def	TR	Avg	PF	FO	Α	TO	Blk	Stl	Pts	Avg
2014-15	25	0	196	7.8	21	50	.420	16	40	.400	2	2	1.000	3	32	35	1.4	18	0	12	6	0	7	60	2.4
TOTAL	25	0	196	7.8	21	50	.420	16	40	.400	2	2	1.000	3	32	35	1.4	18	0	12	6	0	7	60	2.4
CAREE	CAREER STATISTICS (CONFERENCE GAMES)																								
Year	GP	GS	Min	Avg	FG	FGA	Pct	3FG	FGA	Pct	FT	FTA	Pct	Off	Def	TR	Avg	PF	FO	Α	TO	Blk	Stl	Pts	Avg
2014-15	14	0	119	8.5	11	29	.379	8	25	.320	2	2	1.000	1	16	17	1.2	11	0	5	4	0	2	32	2.3
TOTAL	14	0	119	8.5	11	29	.379	8	25	.320	2	2	1.000	1	16	17	1.2	11	0	5	4	0	2	32	2.3

BYU BASKETBALL **ANSON WINDER**

#20 • ANSON WINDER 6-3 • 190 • SR • GUARD



LAS VEGAS, NEVADA **BISHOP GORMAN**

2014-15 SEASON HIGHS

PTS 25 vs. UMass – 12/23/14 1st H 17 at San Francisco – 1/3/15 2nd H 18 vs. UMass – 12/23/14 (includes OT) REB 8 vs. Chaminade – 11/25/14 STL 5 at Portland – 2/26/15 BLK 2 vs. SVU – 11/19/14 FGM 10 vs. Portland – 12/29/14 FGA 15 vs. Pepperdine – 1/8/15 3PM 3, 6 times, last at Santa Clara – 1/31/15 3PA 9 vs. LMU – 1/10/15 FTM 11 at Pepperdine – 02/05/14 FTA 13 at Pepperdine – 02/05/14	2017	- 13 OLAGOIT IIIGI IG
2nd H 18 vs. UMass – 12/23/14 (includes OT) REB 8 vs. Chaminade – 11/25/14 AST 6 vs. Hawai'i – 12/6/14 STL 5 at Portland – 2/26/15 BLK 2 vs. SVU – 11/19/14 FGM 10 vs. Portland – 12/29/14 FGA 15 vs. Pepperdine – 1/8/15 3PM 3, 6 times, last at Santa Clara – 1/31/15 3PA 9 vs. LMU – 1/10/15 FTM 11 at Pepperdine – 02/05/14	PTS	25 vs. UMass - 12/23/14
REB 8 vs. Chaminade = 11/25/14 AST 6 vs. Hawai'i = 12/6/14 STL 5 at Portland = 2/26/15 BLK 2 vs. SVU = 11/19/14 FGM 10 vs. Portland = 12/29/14 FGA 15 vs. Pepperdine = 1/8/15 3PM 3, 6 times, last at Santa Clara = 1/31/15 3PA 9 vs. LMU = 1/10/15 FTM 11 at Pepperdine = 02/05/14	1st H	17 at San Francisco – 1/3/15
AST 6 vs. Hawai'i – 12/6/14 STL 5 at Portland – 2/26/15 BLK 2 vs. SVU – 11/19/14 FGM 10 vs. Portland – 12/29/14 FGA 15 vs. Pepperdine – 1/8/15 3PM 3, 6 times, last at Santa Clara – 1/31/15 3PA 9 vs. LMU – 1/10/15 FTM 11 at Pepperdine – 02/05/14	2nd H	18 vs. UMass - 12/23/14 (includes OT)
STL 5 at Portland – 2/26/15 BLK 2 vs. SVU – 11/19/14 FGM 10 vs. Portland – 12/29/14 FGA 15 vs. Pepperdine – 1/8/15 3PM 3, 6 times, last at Santa Clara – 1/31/15 3PA 9 vs. LMU – 1/10/15 FTM 11 at Pepperdine – 02/05/14	REB	8 vs. Chaminade – 11/25/14
BLK 2 vs. SVU – 11/19/14 FGM 10 vs. Portland – 12/29/14 FGA 15 vs. Pepperdine – 1/8/15 3PM 3, 6 times, last at Santa Clara – 1/31/15 3PA 9 vs. LMU – 1/10/15 FTM 11 at Pepperdine – 02/05/14	AST	6 vs. Hawai'i - 12/6/14
FGM 10 vs. Portland – 12/29/14 FGA 15 vs. Pepperdine – 1/8/15 3PM 3, 6 times, last at Santa Clara – 1/31/15 3PA 9 vs. LMU – 1/10/15 FTM 11 at Pepperdine – 02/05/14	STL	5 at Portland - 2/26/15
FGA 15 vs. Pepperdine – 1/8/15 3PM 3, 6 times, last at Santa Clara – 1/31/15 3PA 9 vs. LMU – 1/10/15 FTM 11 at Pepperdine – 02/05/14	BLK	2 vs. SVU - 11/19/14
3PM 3, 6 times, last at Santa Clara – 1/31/15 3PA 9 vs. LMU – 1/10/15 FTM 11 at Pepperdine – 02/05/14	FGM	10 vs. Portland – 12/29/14
3PA 9 vs. LMU – 1/10/15 FTM 11 at Pepperdine – 02/05/14	FGA	15 vs. Pepperdine – 1/8/15
FTM 11 at Pepperdine – 02/05/14	3PM	3, 6 times, last at Santa Clara - 1/31/15
	3PA	9 vs. LMU - 1/10/15
FTA 13 at Pepperdine – 02/05/14	FTM	11 at Pepperdine - 02/05/14
	FTA	13 at Pepperdine - 02/05/14

25 vs. UMass - 12/23/14 1st H 17 at San Francisco – 1/3/15

CAREER HIGHS

- 1	10011	17 at Gail Handidoo 170/10
	2nd H	18 vs. UMass – 12/23/14 (includes OT)
	REB	8 vs. Chaminade – 11/25/14
	AST	9 vs. Northern Arizona – 11/30/11
	STL	6 vs. LMU – 3/8/14
	BLK	2, twice, last vs. SVU - 11/19/14
	FGM	10 vs. Portland – 12/29/14
	FGA	15 vs. Pepperdine – 1/8/15
	3PM	6 vs. Buffalo – 12/20/11
	3PA	9 vs. LMU – 1/10/15
	FTM	11 at Pepperdine - 02/05/14
	FTA	13 at Pepperdine - 02/05/14

MISCELLANE	OUS	
	14-15	Career
Double-Figure Points	20 (14-6)	36 (30-6)
20-plus Points	3 (2-1)	5 (4-1)
Double-Figure Reb	0 (0-0)	0 (0-0)
Double-Doubles	0 (0-0)	0 (0-0)
3-plus Steals	1 (1-0)	10 (8-2)
3-plus Blocks	0 (0-0)	0 (0-0)
3-plus 3-point FG	6 (5-1)	9 (8-1)
Scoring Leader	2 (1-1)	4 (3-1)
Rebound Leader	2 (2-0)	3 (3-0)
Assist Leader	1 (0-1)	9 (8-1)

2014-15 SEASON - PPG: 13.1 RPG: 3.6 APG: 1.9 SPG: 1.4 BPG: 0.2 FG%: .475 3FG%: .379 FT%: .724

Last Time Out

· Did not play vs. Gonzaga

In 2014-15 • Senior

- Had 18 points, a career-high 8 rebounds, 3 assists, 1 block and 2 steals vs. Chaminade
- Scored 18 points on 7 of 9 shooting from the field and 3 of 3 from downtown vs. Purdue
- Totaled 19 points, 5 boards, 1 assist, 2 steals vs. EKU
- Scored 17 points and added 3 boards, 3 assists and 2 steals vs. Utah State
- Scored a career-high 25 points against UMass ... added 5 rebounds and a steal
- Scored 22 points and added 2 rebounds, 3 assists and 2 steals in his first start of the season against Portland
- Had 15 points, 5 assists, 3 rebounds, 2 steals and 1 block vs. LMU

In 2013-14 • Junior

- Posted season highs of 22 points (Mount St. Mary's), 6 rebounds (Santa Clara), 6 assists (Mount St. Mary's), 6 steals (Loyola Marymount), 9 field goals made (Mount St. Mary's), 3 3-pointers made (Prairie View A&M), 10 free throws made (Gonzaga)
- Scored in double figures in five consecutive games from Feb. 20 until March 10
- In the WCC tournament, scored 16 points, hit 8 of 8 from the free throw line and added a career-best 6 steals vs. Loyola Marymount
- Scored in double figures 10 times, had 20-plus points once, led the team in scoring twice and assists once

In 2012-13 • Sophomore

 Averaged 2.1 points, 1.9 rebounds, 0.5 assists and shot .380 from the field

In 2011-12 • Freshman

- Started 15 times and played in 34 games
 Posted season highs of 20 points, 4 rebounds, 9 assists, 4 steals and 2 blocks
- Hit 7 of 8 from the field and 6 of 7 from downtown for a then careerbest 20 points vs. Buffalo
- Averaged 4.3 points, 1.7 assists, 1.6 rebounds and 1.0 steals

Before BYU

- Coached by Grant Rice at Bishop Gorman High School
- Helped lead Bishop Gorman to back-to-back Nevada 4A state titles
- Averaged 17 points and 7 boards as a senior and led Bishop Gorman to a 30-2 record
- Earned first-team All-Southwest League and first-team All-Sunset Division honors

- Parents are Chuck Winder and Teresa Williams
- Has one sister
- · Also recruited by Nevada, SMU, Portland, UC Riverside and Idaho

-	team in scoring tw	ice and as	SISIS	orice																					
-	2014-15 GAME	E-BY-GA	ME																						
-	Opponent	Date	GS	Min	FG	FGA	Pct	3FG	FGA	Pct	FT	FTA	Pct	Off	Def	TR	Avg	PF	F0	Α	TO	Blk	Stl	Pts	Avg
	Long Beach State	11/14/14		24	4	7	.571	2	4	.500	2	3	.667	0	6	6	6.0	1	0	2	0	0	1	12	12.0
1	Arkansas-Little Rock	11/18/14		18	4	9	.444	1	4	.250	0	0	.000	0	5	5	5.5	2	0	2	0	0	1	9	10.5
1	Southern Virginia	11/19/14		15	4	7	.571	0	2	.000	2	2	1.000	0	0	0	3.7	2	0	1	1	2	2	10	10.3
1	vs. San Diego State	11/24/14		37	5	12	.417	2	3	.667	2	4	.500	2	3	5	4.0	3	0	1	0	0	0	14	11.3
1	vs. Chaminade	11/25/14		24	7	11	.636	2	3	.667	2	3	.667	1	7	8	4.8	3	0	3	2	1	2	18	12.6
	vs. Purdue	11/26/14		34	7	9	.778	3	3	1.000	1	2	.500	0	1	1	4.2	3	0	0	0	0	0	18	13.5
	Eastern Kentucky	11/29/14		20	7	11	.636	3	4	.750	2	2	1.000	2	3	5	4.3	3	0	1	3	0	2	19	14.3
	at Utah State	12/02/14		29	6	10	.600	1	4	.250	4	4	1.000	0	3	3	4.1	4	0	3	2	0	2	17	14.6
-	vs. Hawai'i	12/06/14		31	4	10	.400	2	6	.333	1	2	.500	1	4	5	4.2	3	0	6	2	1	2	11	14.2
-	Utah	12/10/14		32	4	8	.500	2	5	.400	0	0	.000	2	2	4	4.2	3	0	2	0	0	2	10	13.8
-	at Weber State	12/13/14		25	4	7	.571	1	3	.333	0	1	.000	0	5	5	4.3	2	0	2	1	0	1	9	13.4
-	Stanford	12/20/14		27	3	8	.375	1	5	.200	6	10	.600	0	4	4	4.3	0	0	2	2	0	0	13	13.3
-	UMass	12/23/14		31	7	13	.538	3	7	.429	8	10	.800	1	4	5	4.3	2	0	0	1	0	1	25	14.2
	Gonzaga	12/27/14		34	5	14	.357	0	4	.000	7	8	.875	0	3	3	4.2	2	0	0	2	0	1	17	14.4
	Portland	12/29/14	*	30	10	14	.714	2	4	.500	0	0	.000	0	2	2	4.1	2	0	3	2	0	2	22	14.9
1	at Santa Clara	01/01/15	*	17	3	8	.375	2	7	.286	0	1	.000	0	3	3	4.0	2	0	0	2	0	0	8	14.5
1	at San Francisco	01/03/15	*	20	5	8	.625	3	6	.500	4	5	.800	0	3	3	3.9	3	0	4	2	0	1	17	14.6
	Pepperdine	01/08/15	*	36	6	15	.400	2	8	.250	2	2	1.000	1	4	5	4.0	3	0	5	3	0	2	16	14.7
	Loyola Marymount	01/10/15	*	37	5	14	.357	3	9	.333	2	2	1.000	0	3	3	3.9	1	0	5	1	1	2	15	14.7
	at Pacific	01/15/15											DN	-											
	at Saint Mary's	01/17/15											DN	IP											
	at San Diego	01/24/15	*	35	4	12	.333	1	4	.250	0	0	.000	1	3	4	4.0	3	0	1	1	0	2	9	14.5
	San Francisco	01/29/15	*	28	3	8	.375	0	2	.000	5	8	.625	0	4	4	4.0	1	0	0	0	0	2	11	14.3
1	Santa Clara	01/31/15	*	23	4	8	.500	3	4	.750	2	5	.400	0	4	4	4.0	0	0	1	0	1	2	13	14.2
ł	at Pepperdine	02/05/15	*	31	4	12	.333	1	6	.167	11	13	.846	1	1	2	3.9	4	0	1	1	0	2	20	14.5
1	at Loyola Marymount	02/07/15		6	0	2	.000	0	1	.000	2	2	1.000	0	0	0	3.7	0	0	0	0	0	0	2	14.0
-	Saint Mary's	02/12/15	$ldsymbol{le}}}}}}}}$										DN												
-	Pacific	02/14/15		,								,	DN	IP											
	San Diego	02/19/15		30	5	7	.714	1	2	.500	4	6	.667	1	1	2	3.6	2	0	2	0	0	1	15	14.0
	at Portland	02/26/15		21	1	8	.125	1	3	.333	2	2	1.000	3	1	4	3.7	0	0	2	1	0	5	5	13.7
-	at Gonzaga	02/28/15	_	24	1	4	.250	1	2	.500	1	2	.500	0	0	0	3.5	3	0	2	1	0	1	4	13.3
	vs. Santa Clara	03/07/15		16	1	3	.333	1	1	1.000	4	6	.667	0	5	5	3.6	0	0	1	1	0	0	7	13.1
	vs. Portland	03/09/15											DN												
	vs. Gonzaga	03/10/15											DN	IP											
	vs. Ole Miss	03/17/15																							
	Totals		9	735	123	259	.475	44	116	.379	76	105	.724	16	84	100	3.6	57	0	52	31	6	39	366	13.1

CAREE	R STA	TISTI	CS (A	LLL G.	AMES	S)																			
Year	GP	GS	Min	Avg	FG	FGA	Pct	3FG	FGA	Pct	FT	FTA	Pct	Off	Def	TR	Avg	PF	FO	А	TO	Blk	Stl	Pts	Avg
2011-12	34	15	551	16.2	48	131	.366	25	84	.298	26	41	.634	3	50	53	1.6	40	0	57	32	3	35	147	4.3
2012-13	31	1	250	8.1	19	50	.380	5	20	.250	21	33	.636	8	24	32	1.0	28	0	16	9	2	13	64	2.1
2013-14	35	9	586	16.7	76	141	.539	25	62	.403	51	69	.739	6	56	62	1.8	55	0	45	19	2	20	228	6.5
2014-15	28	9	735	26.3	123	259	.475	44	116	.379	76	105	.724	16	84	100	3.6	57	0	52	31	6	39	366	13.1
TOTAL	128	34	2122	16.6	266	581	.458	99	282	.351	174	248	.702	33	214	247	1.9	180	0	170	91	13	107	805	6.3

CAREE	R STA	TIST	CS (C	ONF	EREN	ICE G	AME	S)																	
Year	GP	GS	Min	Avg	FG	FGA	Pct	3FG	FGA	Pct	FT	FTA	Pct	Off	Def	TR	Avg	PF	FO	Α	TO	Blk	Stl	Pts	Avg
2011-12	16	7	238	14.9	23	62	.371	10	36	.278	11	14	.786	1	26	27	1.7	26	0	19	11	0	20	67	4.2
2012-13	16	1	160	10.0	17	35	.486	5	14	.357	12	17	.706	6	12	18	1.1	21	0	10	4	1	11	51	3.2
2013-14	18	3	280	15.6	35	63	.556	12	27	.444	29	41	.707	3	26	29	1.6	24	0	17	13	1	4	111	6.2
2014-15	14	9	372	26.6	56	134	.418	20	62	.323	42	56	.750	7	32	39	2.8	26	0	26	16	2	23	174	12.4
TOTAL	64	20	1050	16.4	131	294	.446	47	139	.338	94	128	.734	17	96	113	1.8	97	0	72	44	4	58	403	6.3

BYU BASKETBALL SKYLER HALFORD

#23 • SKYLER HALFORD 6-1 • 175 • SR. • GUARD



OREM, UTAH SALT LAKE CC

SALT LAKE CC

2014	-15 SEASON HIGHS
PTS	19 at Portland – 2/26/15
1st H	9 at Gonzaga – 2/28/15
2nd H	16 at Portland – 2/26/15
REB	5, 3 times, last vs. Santa Clara – 1/31/15
AST	7, twice, last vs. Santa Clara - 1/31/15
STL	3 vs. Utah - 12/10/14
BLK	_
FGM	7, twice, last at Portland - 2/26/15
FGA	12 vs. Saint Mary's - 2/2/15
3РМ	4 at Portland – 2/26/15
3PA	6, 5 times, last vs. LMU - 2/7/15
FTM	6, 3 times, last at Pacific - 1/15/15
FTA	6, 3 times, last at Pacific – 1/15/15

CAR	EER HIGHS
PTS	28 vs. San Diego – 1/04/14
1st H	15 vs. San Diego – 1/04/14
2nd H	16 at Portland – 2/26/15
REB	6, twice, last vs. Santa Clara – 2/6/14
AST	7, twice, last vs. Santa Clara - 1/31/15
STL	3, twice, last vs. Utah – 12/10/14
BLK	1 at Pacific - 2/13/14
FGM	11 vs. San Diego – 1/04/14
FGA	16 vs. San Diego – 1/04/14
3PM	4, twice, last at Portland – 2/26/15
3PA	9 vs. Pacific – 1/30/14
FTM	11 at USF - 1/16/14
FTA	12 at USF - 1/16/14

MISCELLANE	OUS	
	14-15	Career
Double-Figure Points	14 (10-4)	27 (19-8)
20-plus Points	0 (0-0)	1 (1-0)
Double-Figure Reb	0 (0-0)	0 (0-0)
Double-Doubles	0 (0-0)	0 (0-0)
3-plus Steals	1 (0-1)	2 (1-1)
3-plus Blocks	0 (0-0)	0 (0-0)
3-plus 3-point FG	8 (6-2)	11 (9-2)
Scoring Leader	1 (1-0)	2 (2-0)
Rebound Leader	0 (0-0)	0 (0-0)
Assist Leader	6 (4-2)	8 (6-2)

2014-15 SEASON - PPG: 8.7 RPG: 1.8 APG: 2.3 SPG: 0.7 BPG: 0.0 FG%: .486 3FG%: .480 FT%: .881

Last Time Out

 Totaled 13 points, including 3 of 5 from 3-point range, and 1 rebound vs. Gonzaga

In 2014-15 • Senior

- Scored 18 points coming off the bench and led the team with a career-best 7 assists vs. Long Beach State
- Scored 12 points and added 6 assists, 5 rebounds and a steal against Portland
- Hit 3 of 6 from three and 6 of 6 from the free throw line for 15 points at Pacific ... added 4 boards and 2 assists
- Totaled 13 points, tied a career-high 7 assists and added 5 rebounds and 1 steal against Santa Clara
- Scored 17 points and added 5 assists and 2 steals against Saint Mary's
- Scored 18 points and added 4 assists and 3 rebounds vs. Pacific
- Scored a season-high 19 points at Portland on 7 of 10 shooting from the field and 4 of 5 from three
- Finished with 14 points, 4 rebounds, 1 assist and 1 steal at Gonzaga

In 2013-14 • Junior

- Named WCC Player of the Week Jan. 6 for scoring 28 points on 11 of 16 shooting against San Diego while adding 3 assists, 2 rebounds and 1 steal
- Posted season highs of 28 points (San Diego), 6 rebounds (twice), 4 assists (Santa Clara), 3 steals (at San Francisco), 11 field goals made (San Diego), 4 made threes (San Diego) and 11 free throws made (at San Francisco)

- Scored 28 points and had 3 assists against San Diego on Jan. 4
- Scored 18 points against Pepperdine and grabbed 6 rebounds on Jan. 9
- Scored in double figures 13 times, had 20-plus points once and 3-plus threes 3 times

Before BYU

- Named an NJCAA All-America First Team honoree as a sophomore at Salt Lake CC
- Region 18 MVP and Scenic West Athletic Conference Player of the Year
- Led SLCC to a record of 29-5 overall and 14-1 in the SWAC
- Led SLCC to the SWAC and Region 18 titles and to the round of 16 in the NJCAA Tournament
- Averaged 17.4 points, 4.5 rebounds, 4.0 assists and 1.6 steals
- Shot .461 from the field, .393 from three and .908 from the FT line
- Averaged 10.6 points, 3.1 rebounds, 1.8 assists and 1.1 steals as a freshman
- Led SLCC to a record of 22-9 overall and 9-6 in the SWAC
- As a senior at Timpanogos High School was second in 5A in scoring at 23.6 points per game

- · Parents are Rod and Jill
- · Has four siblings
- Served a mission for The Church of Jesus Christ of Latter-day Saints in Brazil

4	2014-15 GAME	E-BY-GA	ME																						
1	Opponent	Date	GS	Min	FG	FGA	Pct	3FG	FGA	Pct	FT	FTA	Pct	Off	Def	TR	Avg	PF	F0	Α	TO	Blk	Stl	Pts	Avg
-	Long Beach State	11/14/14		24	5	7	.714	2	3	.667	6	6	1.00	0	0	0	0.0	3	0	7	2	0	0	18	18.0
4	Arkansas-Little Rock	11/18/14		16	2	6	.333	0	3	.000	0	0	.000	0	0	0	0.0	0	0	3	2	0	0	4	11.0
4	Southern Virginia	11/19/14	*	2	0	1	.000	0	1	.000	0	0	.000	0	0	0	0.0	0	0	1	1	0	0	0	7.3
4	vs. San Diego State	11/24/14											DN	IP											
1	vs. Chaminade	11/25/14		10	1	4	.250	1	2	.500	0	0	.000	1	0	1	0.3	2	0	4	3	0	2	3	6.3
	vs. Purdue	11/26/14		2	0	1	.000	0	1	.000	0	0	.000	0	0	0	0.2	1	0	0	1	0	0	0	5.0
	Eastern Kentucky	11/29/14		19	3	8	.375	3	6	.500	0	0	.000	0	2	2	0.5	1	0	4	3	0	0	9	5.7
	at Utah State	12/02/14		20	0	2	.000	0	2	.000	4	4	1.000	1	3	4	1.0	4	0	2	0	0	1	4	5.4
$\frac{1}{2}$	vs. Hawai'i	12/06/14		10	0	2	.000	0	1	.000	2	2	1.000	0	2	2	1.1	3	0	0	1	0	0	2	5.0
-	Utah	12/10/14		12	1	4	.250	0	1	.000	0	0	.000	0	2	2	1.2	0	0	2	0	0	3	2	4.7
$\frac{1}{2}$	at Weber State	12/13/14		20	2	3	.667	1	1	1.000	0	0	.000	2	3	5	1.6	2	0	3	1	0	1	5	4.7
-	Stanford	12/20/14		10	0	3	.000	0	1	.000	0	0	.000	0	0	0	1.5	0	0	0	0	0	0	0	4.3
1	UMass	12/23/14		11	1	2	.500	0	0	.000	6	6	1.000	0	1	1	1.4	1	0	1	2	0	0	8	4.6
-	Gonzaga	12/27/14		12	3	4	.750	3	4	.750	0	0	.000	0	1	1	1.4	0	0	0	1	0	0	9	4.9
4	Portland	12/29/14		23	3	10	.300	2	6	.333	4	5	.800	1	4	5	1.6	4	0	6	1	0	1	12	5.4
4	at Santa Clara	01/01/15		12	2	3	.667	2	3	.667	2	2	1.000	0	0	0	1.5	0	0	1	1	0	0	8	5.6
1	at San Francisco	01/03/15		13	0	0	.000	0	0	.000	3	4	.750	0	0	0	1.4	1	0	0	3	0	2	3	5.4
1	Pepperdine	01/08/15		9	0	2	.000	0	1	.000	0	0	.000	0	2	2	1.5	1	0	2	0	0	0	0	5.1
1	Loyola Marymount	01/10/15		19	3	6	.500	3	6	.500	0	0	.000	0	1	1	1.4	1	0	4	1	0	2	9	5.3
_	at Pacific	01/15/15	*	28	3	7	.429	3	6	.500	6	6	1.000	2	2	4	1.6	3	0	2	3	0	0	15	5.8
	at Saint Mary's	01/17/15	*	25	4	7	.571	2	4	.500	2	2	1.000	0	2	2	1.6	3	0	1	3	0	1	12	6.2
	at San Diego	01/24/15		29	4	7	.571	2	5	.400	2	2	1.000	1	2	3	1.7	1	0	4	3	0	2	12	6.4
	San Francisco	01/29/15		15	2	7	.286	1	3	.333	3	4	.750	0	1	1	1.6	3	0	2	1	0	0	8	6.5
1	Santa Clara	01/31/15	*	29	4	8	.500	3	5	.600	2	5	.400	0	5	5	1.8	3	0	7	2	0	1	13	6.8
1	at Pepperdine	02/05/15		23	4	5	.800	2	3	.667	1	2	.500	0	1	1	1.8	2	0	3	1	0	1	11	7.0
┨	at Loyola Marymount	02/07/15		25	5	8	.625	3	6	.500	5	5	1.000	0	1	1	1.7	3	0	2	2	0	1	18	7.4
┨	Saint Mary's	02/12/15		25	7	12	.583	1	4	.250	2	2	1.000	0	0	0	1.7	1	0	5	2	0	2	17	7.8
┨	Pacific	02/14/15		27	6	10	.600	2	3	.667	4	4	1.000	1	2	3	1.7	1	0	4	1	0	0	18	8.1
┨	San Diego	02/19/15		20	1	4	.250	1	2	.500	0	0	.000	0	3	3	1.8	3	0	1	1	0	1	3	8.0
┨	at Portland	02/26/15		20	7	10	.700	4	5	.800	1	1	1.000	0	1	1	1.7	3	0	0	2	0	1	19	8.3
1	at Gonzaga	02/28/15		27	5	9	.556	2	3	.667	2	3	.667	0	4	4	1.8	2	0	1	0	0	1	14	8.5
-	vs. Santa Clara	03/07/15		18	4	7	.571	1	4	.250	0	0	.000	0	0	0	1.7	4	0	1	1	0	1	9	8.5
-	vs. Portland	03/09/15		22	4	6	.667	2	2	1.000	0	0	.000	1	2	3	1.8	3	0	2	3	0	0	10	8.6
	vs. Gonzaga	03/10/15		27	4	10	.400	3	5	.600	2	2	1.000	0	1	1	1.8	4	0	0	1	0	0	13	8.7
	vs. Ole Miss	03/17/15	4	007	00	405	400	10	400	400		0.7	004	40	40		4.0	00		75	10	0	0.4	000	0.7
	Totals		4	604	90	185	.486	49	102	.480	59	67	.881	10	48	58	1.8	63	0	75	49	0	24	288	8.7

CAREE	R STA	TIST	ICS (A	LL G	AMES	S)																			
Year	GP	GS	Min	Avg	FG	FGA	Pct	3FG	FGA	Pct	FT	FTA	Pct	Off	Def	TR	Avg	PF	FO	Α	TO	Blk	Stl	Pts	Avg
2013-14	35	13	528	15.1	84	195	.431	29	93	.312	49	58	.845	6	44	50	1.4	49	0	35	29	1	15	246	7.0
2014-15	33	4	604	18.3	90	185	.486	49	102	.480	59	67	.881	10	48	58	1.8	63	0	75	49	0	24	288	8.7
TOTAL	68	17	1132	16.6	174	380	.458	78	195	.400	108	125	.864	16	92	108	1.6	112	0	110	78	1	39	534	7.9

CAREE	R STA	TIST	ICS (C	CONF	EREN	ICE G	AME	S)																	
Year	GP	GS	Min	Avg	FG	FGA	Pct	3FG	FGA	Pct	FT	FTA	Pct	Off	Def	TR	Avg	PF	FO	Α	TO	Blk	Stl	Pts	Avg
2013-14	18	13	346	19.2	52	130	.400	19	64	.297	35	40	.875	5	32	37	2.1	25	0	23	21	1	7	158	8.8
2014-15	18	3	381	21.2	63	119	.529	36	69	.522	39	47	.830	5	32	37	2.1	35	0	45	28	0	16	201	11.2
TOTAL	36	16	727	20.2	115	249	.462	55	133	.414	74	87	.851	10	64	74	2.1	60	0	68	49	1	23	359	10.0

BYU BASKETBALL FRANK BARTLEY IV

#24 • FRANK BARTLEY IV 6-3 • 200 • SO • GUARD



BATON ROUGE, LOUISIANA FUTURE COLLEGE PREP

2014-15 SEASON HIGHS

	10 02/100111110110
PTS	9 vs. Saint Mary's - 2/12/15
1st H	4, twice, last vs. EKU - 11/29/14
2nd H	9 vs. Saint Mary's - 2/12/15
REB	6 vs. SVU - 11/19/14
AST	7 vs. SVU - 11/19/14
STL	4, twice, last at Portland - 2/26/15
BLK	3 vs. Pacific - 2/14/15
FGM	3 vs. Pacific - 2/14/15
FGA	7 vs. Portland – 3/9/15
3PM	2 vs. Saint Mary's - 2/12/15
3PA	3 vs. Pacific – 2/14/15
FTM	4 vs. Santa Clara – 3/7/15
FTA	5 at LMU - 2/7/15

CAREER HIGHS

PTS	16 vs. Mount St. Mary's – 11/15/13
1st H	10 vs. Mount St. Mary's - 11/15/13
2nd H	11 vs. Utah State – 11/30/13
REB	7, twice, last vs. LMU - 12/28/13
AST	7 vs. SVU - 11/19/14
STL	4, twice, last at Portland – 2/26/15
BLK	3 vs. Pacific - 2/14/15
FGM	6 vs. Mount St. Mary's - 11/15/13
FGA	11 vs. Utah State – 11/30/13
3PM	3 vs. Texas - 11/25/13
3PA	5 vs. Wichita State - 11/26/13
FTM	6, twice, last at UMass - 12/7/13
FTA	8, twice, last at UMass - 12/7/13
MIC	CELLANEOUS

MISCELLANE	005	
	14-15	Career
Double-Figure Points	0 (0-0)	6 (4-2)
20-plus Points	0 (0-0)	0 (0-0)
Double-Figure Reb	0 (0-0)	0 (0-0)
Double-Doubles	0 (0-0)	0 (0-0)
3-plus Steals	3 (3-0)	3 (3-0)
3-plus Blocks	1 (1-0)	1 (1-0)
3-plus 3-point FG	0 (0-0)	1 (1-0)
Scoring Leader	0 (0-0)	0 (0-0)
Rebound Leader	0 (0-0)	0 (0-0)
Assist Leader	2 (2-0)	3 (2-1)

2014-15 SEASON - PPG: 2.4 RPG: 1.7 APG: 1.2 SPG: 0.5 BPG: 0.3 FG%: .377 3FG%: .304 FT%: .625

Last Time Out

• Totaled 1 point and 1 rebound vs. Gonzaga

In 2014-15 • Sophomore

- Totaled 6 points, 3 boards and 1 assist vs. Gonzaga
- Scored 3 points and grabbed 1 rebound in 4 minutes vs. Long Beach State
- Set career high with 7 assists and added 6 rebounds, 4 points, 4 steals and a career-high 2 blocks against Southern Virginia
- Had 4 points, 3 rebounds, 4 assists and 1 steal vs. EKU
- Totaled a season-high 9 points, 3 rebounds, 3 assists and 1 block vs. Saint Mary's
- Totaled a 7 points, 4 rebounds and a career-high 3 blocks vs. Pacific
- Totaled 3 points, 3 rebounds and 2 assists against San Diego
 Totaled 3 points, 2 boards, 2 assists and 1 block at Gonzaga
- Had 4 points, 2 rebounds, 3 assists and 1 block vs. Santa Clara

In 2013-14 • Freshman

- Posted season highs of 16 points (Mount St. Mary's), 7 rebounds (twice), 6 assists (Prairie View A&M), 2 steals (twice), 6 field goals made (Mount St. Mary's), 3 3-pointers made (Texas), 6 free throws made (twice)
- Scored 14 points and grabbed five rebounds against Utah State on Nov. 30
- Scored 5 points and had 6 assists to go along with 4 rebounds against Prairie View A&M on Dec. 11
- Scored 6 points, grabbed 7 rebounds and had 4 assists against Loyola Marymount on Dec. 28

- Scored in double figures 5 times, hit 3 threes once and led the team in assists twice
- Averaged 3.9 points and 2.1 rebounds and totaled 25 assists and 13 steals

Before BYU

- Played in 2012-13 at Future College Prep for Les Bean
- Led Future College Prep to a record of 52-13 and the West Coast Prep title
- Averaged 19.7 points, 8.5 rebounds, 6.7 assists, 3.3 steals and 1.0 blocks
- Played three years of high school basketball at Christian Life Academy
- As a senior led Christian Life to a 26-7 overall record and the 1A state title
- Was named LSWA Class 1A MVP, first-team all-state and District 7-1A co-MVP while averaging 14.2 points, 6.2 rebounds and 3.3 assists
- As a junior earned District 7-1A MVP honors and was named all-state and all-metro
- Was a member of the state championship team as a sophomore
- Played football at Christian Life, earned all-district honors and recorded 800-plus receiving yards as a senior

Dorconal

- Parents are Frank Bartley III and Janice
- · Has three sisters
- Also recruited by Auburn, Fordham, George Mason, Marquette, San Diego State and Utah

$\ \ $	2014-15 GAME	E-BY-GA	ME																						
H	Opponent	Date	GS	Min	FG	FGA	Pct	3FG	FGA	Pct	FT	FTA	Pct	Off	Def	TR	Avg	PF	F0	Α	TO	Blk	Stl	Pts	Avg
H	Long Beach State	11/14/14		4	1	2	.500	0	1	.000	1	2	.500	0	1	1	1.0	0	0	0	1	0	0	3	3.0
H	Arkansas-Little Rock	11/18/14		4	1	1	1.000	0	0	.000	0	1	.000	0	1	1	1.0	0	0	2	0	0	0	2	2.5
H	Southern Virginia	11/19/14		16	2	3	.667	0	0	.000	0	0	.000	0	6	6	2.7	0	0	7	3	2	4	4	3.0
H	vs. San Diego State	11/24/14		0	0	0	.000	0	0	.000	0	0	.000	0	0	0	2.0	0	0	0	0	0	0	0	2.3
H	vs. Chaminade	11/25/14		11	0	1	.000	0	1	.000	0	0	.000	0	2	2	2.0	2	0	3	1	0	0	0	1.8
	vs. Purdue	11/26/14		0	0	0	.000	0	0	.000	0	0	.000	0	0	0	1.7	0	0	0	0	0	0	0	1.5
П	Eastern Kentucky	11/29/14		14	2	2	1.000	0	0	.000	0	1	.000	2	1	3	1.9	1	0	4	0	0	1	4	1.9
Н	at Utah State	12/02/14		2	0	1	.000	0	1	.000	1	2	.500	0	0	0	1.6	0	0	0	0	0	0	1	1.8
$\ $	vs. Hawai'i	12/06/14		6	0	1	.000	0	1	.000	2	2	1.000	0	1	1	1.6	1	0	0	1	0	0	2	1.8
H	Utah	12/10/14		10	1	3	.333	0	1	.000	0	0	.000	1	0	1	1.5	1	0	0	1	0	0	2	1.8
H	at Weber State	12/13/14		1	0	0	.000	0	0	.000	0	0	.000	0	0	0	1.4	0	0	0	0	0	0	0	1.6
H	Stanford	12/20/14											DN	VP											
H	UMass	12/23/14		13	0	0	.000	0	0	.000	2	2	1.000	1	2	3	1.5	0	0	1	1	0	0	2	1.7
	Gonzaga	12/27/14		11	1	2	.500	1	2	.500	3	3	1.000	1	2	3	1.6	1	0	1	1	0	0	6	2.0
	Portland	12/29/14		0+	0	0	.000	0	0	.000	0	0	.000	0	0	0	1.5	0	0	0	0	0	0	0	1.9
	at Santa Clara	01/01/15		6	2	2	1.000	0	0	.000	2	2	1.000	0	1	1	1.5	0	0	0	0	1	0	6	2.1
	at San Francisco	01/03/15		8	0	2	.000	0	2	.000	1	2	.500	0	3	3	1.6	0	0	1	0	0	0	1	2.1
	Pepperdine	01/08/15		9	1	1	1.000	0	0	.000	0	0	.000	0	2	2	1.6	1	0	0	2	0	0	2	2.1
	Loyola Marymount	01/10/15											DN	-											
	at Pacific	01/15/15		1	0	0	.000	0	0	.000	0	0	.000	0	0	0	1.5	0	0	0	0	0	0	0	1.9
]	at Saint Mary's	01/17/15		1	0	0	.000	0	0	.000	0	0	.000	0	0	0	1.4	0	0	0	0	0	0	0	1.8
i	at San Diego	01/24/15		1	0	0	.000	0	0	.000	0	0	.000	0	1	1	1.4	2	0	0	0	0	0	0	1.8
П	San Francisco	01/29/15		3	1	1	1.000	0	0	.000	1	2	.500	0	3	3	1.5	2	0	0	0	0	0	3	1.8
H	Santa Clara	01/31/15		17	1	2	.500	1	2	.500	0	1	.000	0	3	3	1.5	1	0	3	1	1	1	3	1.9
H	at Pepperdine	02/05/15		13	1	3	.333	0	0	.000	0	0	.000	0	1	1	1.5	0	0	1	2	0	2	2	1.9
H	at Loyola Marymount	02/07/15		7	0	1	.000	0	0	.000	3	5	.600	0	1	1	1.5	1	0	1	1	0	0	3	1.9
H	Saint Mary's	02/12/15		16	2	4	.500	2	2	1.000	3	4	.750	0	3	3	1.6	0	0	3	1	1	0	9	2.2
H	Pacific	02/14/15		18	3	6	.500	1	3	.333	0	1	.000	1	3	4	1.7	1	0	1	0	3	0	7	2.4
H	San Diego	02/19/15		16	1	2	.500	1	1	1.000	0	1	.000	0	3	3	1.7	1	0	2	1	0	0	3	2.4
	at Portland	02/26/15		21	0	3	.000	0	1	.000	0	2	.000	1	2	3	1.8	2	0	1	0	0	4	0	2.3
	at Gonzaga	02/28/15		12	1	5	.200	1	3	.333	0	0	.000	1	1	2	1.8	1	0	2	0	1	0	3	2.3
	vs. Santa Clara	03/07/15		21	0	4	.000	0	0	.000	4	4	1.000	0	2	2	1.8	0	0	3	0	1	0	4	2.4
	vs. Portland	03/09/15		23	2	7	.286	0	2	.000	2	3	.667	0	0	0	1.7	1	0	2	0	1	3	6	2.5
	vs. Gonzaga	03/10/15		7	0	2	.000	0	0	.000	0	0	.000	1	0	1	1.7	0	0	1	2	0	0	0	2.4
	vs. Ole Miss	03/17/15																							
	Totals		0	292	23	61	.377	7	23	.304	25	40	.625	9	45	54	1.7	19	0	39	19	11	15	78	2.4

CAREE	r sta	TISTI	CS (A	LL G	AMES	S)																			
Year	GP	GS	Min	Avg	FG	FGA	Pct	3FG	FGA	Pct	FT	FTA	Pct	Off	Def	TR	Avg	PF	FO	Α	TO	Blk	Stl	Pts	Avg
2013-14	34	0	370	10.9	44	119	.370	12	36	.333	32	62	.516	21	51	72	2.1	26	0	25	15	6	13	132	3.9
2014-15	32	0	292	9.1	23	61	.377	7	23	.304	25	40	.625	9	45	54	1.7	19	0	39	19	11	15	78	2.4
TOTAL	66	0	662	10.0	67	180	.372	19	59	.322	57	102	.559	30	96	126	1.9	45	0	64	34	17	28	210	3.2

CAREE	R ST/	ATIST	ics (C	CONF	EREN	ICE G	AME	S)																	
Year	GP	GS	Min	Avg	FG	FGA	Pct	3FG	FGA	Pct	FT	FTA	Pct	Off	Def	TR	Avg	PF	FO	Α	TO	Blk	Stl	Pts	Avg
2013-14	17	0	99	5.8	8	33	.242	0	7	.000	2	13	.154	8	13	21	1.2	3	0	11	2	1	3	18	1.1
2014-15	17	0	160	9.4	14	34	.412	7	16	.438	13	23	.565	4	29	33	1.9	13	0	16	9	7	7	48	2.8
TOTAL	34	0	259	7.6	22	67	.328	7	23	.304	15	36	.417	12	42	54	1.6	16	0	27	11	8	10	66	1.9

BYU BASKETBALL DALTON NIXON

#30 • DALTON NIXON 6-7 • 215 • FR • FORWARD



OREM, UTAH OREM HS

2014-15 SEASON HIGHS

2017	10 OLAGOIT IIIGIIO
PTS	10 vs. SVU - 11/19/14
1st H	6 at San Diego - 1/24/15
2nd H	6 vs. SVU - 11/19/14
REB	4, 4 times, last at Saint Mary's – 1/17/15
AST	4 at San Francisco – 1/3/15
STL	1, 4 times, last vs. Saint Mary's – 2/12/15
BLK	2 vs. Santa Clara - 1/31/15
FGM	4, twice, last at San Diego - 1/24/15
FGA	9 vs. SVU - 11/19/14
3PM	1, twice, last at Weber State - 12/13/14
3PA	2, 3 times, last at San Francisco - 1/3/15
FTM	4 at Santa Clara – 1/1/15
FTA	4 at Santa Clara – 1/1/15

MISCELLANE	ous	
	14-15	Career
Double-Figure Points	1 (1-0)	same
20-plus Points	0 (0-0)	same
Double-Figure Reb	0 (0-0)	same
Double-Doubles	0 (0-0)	same
3-plus Steals	0 (0-0)	same
3-plus Blocks	0 (0-0)	same
3-plus 3-point FG	0 (0-0)	same
Scoring Leader	0 (0-0)	same
Rebound Leader	0 (0-0)	same
Assist Leader	0 (0-0)	same

CAREER STATISTICS (ALL GAMES)

2014-15 SEASON - PPG: 2.1 RPG: 1.7 APG: 0.8 SPG: 0.1 BPG: 0.1 FG%: .426 3FG%: .167 FT%: 1.000

Last Time Out

· Saw limited action vs. Gonzaga

In 2014-15 • Freshman

- Had 4 points, the first points of his BYU career, against UALR
- Scored 10 points, grabbed 3 boards, 2 assists and a steal vs. SVU
 Had 7 points, 3 rebounds, 1 assist and 1 block vs. Chaminade
- Hit first career 3-pointer against Purdue
- Posted 4 points, 3 rebounds and 1 block at Pacific
- Posted 3 rebounds and 2 blocks in his first career start against Santa Clara

Before BYU

- A four-year letterman playing for Golden Holt at Orem High School
 Orem's all-time leading scorer with 1.367 points and a three-time
- Orem's all-time leading scorer with 1,367 points and a three-time first-team all-state honoree
- As a senior averaged 20.2 points, 8.9 rebounds, 1.7 assists and 1.1 steals as Orem finished 18-9 overall, 10-2 in region play and advanced to the 4A state championship game
- Named first-team all-state by the Deseret News and the Salt Lake Tribune
- As a junior averaged 17.5 points, 8.2 rebounds, 1.7 assists and 1.3 steals and hit 21 threes as Orem finished 20-4 overall and 13-1 in region play
- Named first-team all-state by the Deseret News and the Salt Lake Tribune, All-Valley by the Daily Herald

- As a sophomore averaged 12.5 points and 5.5 rebounds and hit 33 threes as Orem finished 24-1 overall, 14-0 in region play and won the 4A Utah state title
- Named first-team all-state by the Deseret News and the Salt Lake Tribune and All-Valley by the Daily Herald
- Named the 4A Tournament MVP as a sophomore
- National position recruiting rankings: 51st by ESPN
- Played for the Utah Prospects during the AAU season

Personal

- Parents are Kevin and Stephanie Nixon
- · Has two sisters
- His father Kevin Nixon played at BYU from 1991-93
- Also recruited by Arizona State, Creighton, Hawai'i, San Diego, San Francisco, Utah, Utah State and Weber State


2014-15 GAME	E-BY-GA	ME																						
Opponent	Date	GS	Min	FG	FGA	Pct	3FG	FGA	Pct	FT	FTA	Pct	Off	Def	TR	Avg	PF	F0	Α	TO	Blk	Stl	Pts	Avg
Long Beach State	11/14/14		7	0	1	.000	0	1	.000	0	0	.000	0	1	1	1.0	2	0	0	0	0	0	0	0.0
Arkansas-Little Rock	11/18/14		7	2	3	.667	0	0	.000	0	0	.000	0	0	0	0.5	1	0	1	0	0	0	4	2.0
Southern Virginia	11/19/14		17	4	9	.444	0	2	.000	2	2	1.000	1	2	3	1.3	0	0	2	1	0	1	10	4.7
vs. San Diego State	11/24/14		6	0	0	.000	0	0	.000	0	0	.000	1	2	3	1.8	0	0	2	0	0	0	0	3.5
vs. Chaminade	11/25/14		16	3	5	.600	0	2	.000	1	1	1.000	0	3	3	2.0	3	0	1	1	1	0	7	4.2
vs. Purdue	11/26/14		6	1	2	.500	1	1	1.000	0	0	.000	1	0	1	1.8	3	0	0	0	0	0	3	4.0
Eastern Kentucky	11/29/14		2	0	0	.000	0	0	.000	0	0	.000	0	0	0	1.6	1	0	1	0	0	0	0	3.4
at Utah State	12/02/14											D۱	IP.											
vs. Hawai'i	12/06/14		2	0	1	.000	0	0	.000	0	0	.000	0	1	1	1.5	1	0	0	0	0	0	0	3.0
Utah	12/10/14											D۱	IΡ											
at Weber State	12/13/14		13	2	2	1.000	1	1	1.000	0	0	.000	1	3	4	1.8	1	0	0	0	0	0	5	3.2
Stanford	12/20/14		8	0	3	.000	0	1	.000	0	0	.000	3	1	4	2.0	0	0	1	0	0	0	0	2.9
UMass	12/23/14		8	0	2	.000	0	1	.000	0	0	.000	0	1	1	1.9	1	0	1	1	0	1	0	2.6
Gonzaga	12/27/14											DN	NΡ											
Portland	12/29/14		4	0	1	.000	0	1	.000	0	0	.000	0	0	0	1.8	2	0	0	0	0	0	0	2.4
at Santa Clara	01/01/15		18	0	1	.000	0	1	.000	4	4	1.000	0	4	4	1.9	0	0	1	0	0	0	4	2.5
at San Francisco	01/03/15		15	1	3	.333	0	2	.000	2	2	1.000	1	1	2	1.9	1	0	4	0	0	0	4	2.6
Pepperdine	01/08/15		6	0	1	.000	0	1	.000	0	0	.000	0	0	0	1.8	0	0	0	0	0	0	0	2.5
Loyola Marymount	01/10/15		2	0	0	.000	0	0	.000	0	0	.000	0	1	1	1.8	1	0	0	0	0	0	0	2.3
at Pacific	01/15/15		21	1	2	.500	0	0	.000	2	2	1.000	1	2	3	1.8	3	0	0	1	1	0	4	2.4
at Saint Mary's	01/17/15		31	1	1	1.000	1	1	1.000	0	0	.000	0	4	4	1.9	1	0	2	4	0	0	3	2.4
at San Diego	01/24/15		13	4	4	1.000	0	0	.000	0	0	.000	0	3	3	2.0	5	1	0	1	0	1	8	2.7
San Francisco	01/29/15		11	0	1	.000	0	0	.000	0	0	.000	2	1	3	2.1	0	0	2	1	0	0	0	2.6
Santa Clara	01/31/15	*	21	0	1	.000	0	1	.000	0	0	.000	1	2	3	2.1	3	0	1	0	2	0	0	2.5
at Pepperdine	02/05/15	*	20	0	2	.000	0	1	.000	0	0	.000	0	1	1	2.0	2	0	2	0	0	0	0	2.4
at Loyola Marymount	02/07/15		1	0	0	.000	0	0	.000	2	2	1.000	0	0	0	2.0	0	0	0	0	0	0	2	2.3
Saint Mary's	02/12/15		3	0	0	.000	0	0	.000	0	0	.000	0	0	0	1.9	0	0	0	1	0	1	0	2.3
Pacific	02/14/15		2	1	1	1.000	0	0	.000	0	0	.000	0	0	0	1.8	1	0	0	1	0	0	2	2.2
San Diego	02/19/15											DN												
at Portland	02/26/15											DN	NP.											
at Gonzaga	02/28/15											D١	IΡ											
vs. Santa Clara	03/07/15 DNP																							
vs Portland	03/09/15		2	0	1	.000	0	1	.000	0	0	.000	0	0	0	1.7	0	0	0	0	0	0	0	2.2
vs. Gonzaga	03/10/15		0+	0	0	.000	0	0	.000	0	0	.000	0	0	0	1.7	0	0	0	0	0	0	0	2.1
vs. Ole Miss	03/17/15																							
Totals		2	262	20	47	.426	3	18	.167	13	13	1.000	12	33	45	1.7	32	1	21	12	4	4	56	2.1

2014-15	27	2	262	9.7	20	47	.426	3	18	.167	13	13	1.000	12	33	45	1.7	32	1	21	12	4	4	56	2.1
TOTAL	27	2	262	9.7	20	47	.426	3	18	.167	13	13	1.000	12	33	45	1.7	32	1	21	12	4	4	56	2.1
CAREER STATISTICS (CONFERENCE GAMES)																									
Year	GP	GS	Min	Avg	FG	FGA	Pct	3FG	FGA	Pct	FT	FTA	Pct	Off	Def	TR	Avg	PF	FO	Α	TO	Blk	Stl	Pts	Avg
2014-15	14	2	168	12.0	8	18	.444	1	8	.125	10	10	1.000	5	19	24	1.7	19	1	12	9	3	2	27	1.9
TOTAL	14	2	168	12.0	8	18	.444	1	8	.125	10	10	1.000	5	19	24	1.7	19	1	12	9	3	2	27	1.9

Year | GP | GS | Min | Avg | FG | FGA | Pct | 3FG | FGA | Pct | FT | FTA | Pct | Off | Def | TR | Avg | PF | FO | A | TO | Blk | Stl | Pts | Avg

BYU BASKETBALL NATE AUSTIN

#33 • NATE AUSTIN 6-11 • 230 • SR • FORWARD



ALPINE, UTAH LONE PEAK HS

2014-15 SEASON HIGHS

PTS	8 vs. UALR - 11/18/14
1st H	2, 4 times, last at Utah State 12/2/14
2nd H	6 vs. UALR - 11/18/14
REB	11 vs. UALR - 11/18/14
AST	3, twice, last vs. Chaminade – 11/25/14
STL	2 vs. UALR - 11/18/14
BLK	2 vs. LBSU - 11/14/14
FGM	4 vs. UALR - 11/18/14
FGA	4, 3 times, last at Utah State – 12/2/14
3PM	1 vs. LBSU - 11/14/14
3PA	2, twice, last at Utah State 12/2/14
FTM	3, 3 times, last at Utah State 12/2/14
FTA	4, 3 times, last at Utah State 12/2/14

CAREER HIGHS

PTS	15 vs. Weber State – 12/07/11
1st H	9, twice, last vs. Baylor – 4/2/13
2nd H	13 vs. Weber State - 12/7/11
REB	16 vs. San Francisco – 2/08/14
AST	4, twice, last vs. PVAMU - 12/11/13
STL	4 vs. Prairie View A&M – 12/11/13
BLK	3, 3 times, last vs. North Texas -12/3/13
FGM	7 vs. Weber State - 12/07/11
FGA	8 vs. Weber State - 12/07/11
3PM	1, 13 times, last vs. LBSU - 11/14/14
3PA	2, 15 times, last at Utah State - 12/2/14
FTM	5, 3 times, last at San Diego - 3/1/14
FTA	6, 3 times, last vs. Saint Mary's - 2/1/14

MISCELLANE	ous	
	14-15	Career
Double-Figure Points	0 (0-0)	4 (4-0)
20-plus Points	0 (0-0)	0 (0-0)
Double-Figure Reb	1 (1-0)	13 (7-6)
Double-Doubles	0 (0-0)	1 (1-0)
3-plus Steals	0 (0-0)	2 (1-1)
3-plus Blocks	0 (0-0)	3 (2-1)
3-plus 3-point FG	0 (0-0)	0 (0-0)
Scoring Leader	0 (0-0)	0 (0-0)
Rebound Leader	3 (2-1)	27 (19-8)
Assist Leader	0 (0-0)	1 (1-0)

2014-15 SEASON - PPG: 3.0 RPG: 5.6 APG: 0.9 SPG: 0.7 BPG: 0.2 FG%: .500 3FG%: .200 FT%: .786

In 2014-15 • Senior

- Suffered a torn right hamstring against Utah out for the season
- Scored 6 points, grabbed 9 rebounds, had 3 assists and 2 blocks against Long Beach State
- Had 8 points and 11 boards vs. UALR
- Against Purdue had 7 points, 6 rebounds, 1 assist and 1 steal

In 2013-14 • Junior

- Ranked 53rd in the nation in total rebounds and 97th in rebounds per game
- Ranked 4th in the WCC in rebounding, 4th in offensive rebounds, 4th in defensive rebounds and 9th in blocks
- In the BYU record book, totaled the 3rd most offensive rebounds in a season, 2nd most personal fouls in a season and 5th most games started in a season
- Posted season highs of 12 points (at Stanford), 16 rebounds (San Francisco), 4 assists (Prairie View A&M), 4 steals (Prairie View A&M), 3 blocks (North Texas), 5 field goals made (at Stanford) and 5 free throws made (at Portland)

In 2012-13 • Sophomore

- Was 17th in the WCC in rebounding, 13th in blocked shots, 9th in offensive rebounds
- Played in all 36 games and started 7, including the last 5-straight
- Posted season highs of 9 points (at Gonzaga, vs. Baylor), 11 rebounds (vs. Baylor), 4 assists (vs. Eastern New Mexico), 3 steals (at lowa State) and 3 blocks (twice)

In 2011-12 • Freshman

- Played in every game this season and started 1 game
- Posted season highs of 15 points, 10 rebounds, 3 assists and 2 blocks
- Tied for 10th in the WCC in offensive rebounds in league games
- · Career-high 15 points came on 7 of 8 shooting vs. Weber State

Before BYU

- Helped Lone Peak to a 22-3 record as a senior
- · Earned first-team all-state honors as a senior
- Averaged 11.5 points while helping the Knights to a trip to the state title game in 2009
- Helped Lone Peak win the 2008 state title
- Played with fellow Cougars Tyler Haws and Josh Sharp at Lone Peak
- Coached by Quincy Lewis
- Played for Salt Lake Metro club team directed by Dave Hammer and coached by Marty Haws

- Parents are Randy and Leslie Austin
- Served a mission for The Church of Jesus Christ of Latter-day Saints in McAllen, Texas
- Also recruited by Boise State and Utah State


4	2014-15 GAME	-BY-GA																							
+	Opponent	Date	GS	Min	FG	FGA	Pct	3FG	FGA	Pct	FT	FTA	Pct	Off	Def	TR	Avg	PF	F0	Α	TO	Blk	Stl	Pts	Avg
+	Long Beach State	11/14/14	*	26	1	3	.333	1	1	1.00	3	4	.750	3	6	9	9.0	2	0	3	1	2	0	6	6.0
-	Arkansas-Little Rock	11/18/14	*	30	4	4	1.000	0	0	.000	0	0	.000	2	9	11	10.0	2	0	0	0	0	2	8	7.0
4	Southern Virginia	11/19/14	*	11	0	0	.000	0	0	.000	0	0	.000	0	3	3	7.7	2	0	0	0	0	1	0	4.7
4	vs. San Diego State	11/24/14	*	26	0	4	.000	0	2	.000	0	0	.000	3	2	5	7.0	5	1	0	0	0	1	0	3.5
4	vs. Chaminade	11/25/14	*	17	1	1	1.000	0	0	.000	2	2	1.000	1	6	7	7.0	1	0	3	0	0	0	4	3.6
J	vs. Purdue	11/26/14	*	23	2	2	1.000	0	0	.000	3	4	.750	3	3	6	6.8	5	1	1	0	0	1	7	4.2
1	Eastern Kentucky	11/29/14	*	23	0	0	.000	0	0	.000	0	0	.000	0	2	2	6.1	2	0	1	2	0	1	0	3.6
П	at Utah State	12/02/14	*	31	1	4	.250	0	2	.000	3	4	.750	3	6	9	6.5	2	0	1	0	0	1	5	3.8
+	vs. Hawai'i	12/06/14	*	10	0	0	.000	0	0	.000	0	0	.000	0	4	4	6.2	1	0	0	0	0	0	0	3.3
+	Utah	12/10/14	*	0+	0	0	.000	0	0	.000	0	0	.000	0	0	0	5.6	0	0	0	0	0	0	0	3.0
+	at Weber State	12/13/14											DN												
4	Stanford	12/20/14											D۱												
4	UMass	12/23/14											DN												
4	Gonzaga	12/27/14											DN												
4	Portland	12/29/14											D۱												
4	at Santa Clara	01/01/15											D١												
1	at San Francisco	01/03/15											D۱												
	Pepperdine	01/08/15											D۱												
	Loyola Marymount	01/10/15		DNP																					
	at Pacific	01/15/15											D۱												
	at Saint Mary's	01/17/15											D۱												
1	at San Diego	01/24/15											D۱												
	San Francisco	01/29/15											DN												
Н	Santa Clara	01/31/15											D۱												
+	at Pepperdine	02/05/15											D۱												
+	at Loyola Marymount	02/07/15											D۱												
+	Saint Mary's	02/12/15											DN												
+	Pacific	02/14/15											DN												
4	San Diego	02/19/15											DN												
4	at Portland	02/26/15											D۱												
4	at Gonzaga	02/28/15											DN												
4	vs. Santa Clara	03/07/15											D۱												
	vs. Portland	03/09/15											DN												
	vs. Gonzaga	03/10/15											D۱	IP											
	vs. Ole Miss	03/17/15																							
	Totals		10	197	9	18	.500	1	5	.200	11	14	.786	15	41	56	5.6	22	2	9	3	2	7	30	3.0

CAREE	CAREER STATISTICS (ALL GAMES)																								
Year	GP	GS	Min	Avg	FG	FGA	Pct	3FG	FGA	Pct	FT	FTA	Pct	Off	Def	TR	Avg	PF	FO	Α	TO	Blk	Stl	Pts	Avg
2011-12	35	1	450	12.9	58	107	.542	7	23	.304	20	39	.513	53	79	132	3.8	95	6	19	20	15	9	143	4.1
2012-13	36	7	631	17.5	52	109	.477	3	15	.200	24	41	.585	77	88	165	4.6	92	5	20	21	23	21	131	3.6
2013-14	35	35	934	26.7	48	88	.545	2	4	.500	34	52	.654	90	188	278	7.9	119	6	32	38	31	26	132	3.8
2014-15	10	10	197	19.7	9	18	.500	1	5	.200	11	14	.786	15	41	56	5.6	22	2	9	3	2	7	30	3.0
TOTAL	116	53	2212	19.1	167	322	.519	13	47	.277	89	146	.610	235	396	631	5.4	328	19	80	82	71	63	436	3.8

CAREE	AREER STATISTICS (CONFERENCE GAMES)																								
Year	GP	GS	Min	Avg	FG	FGA	Pct	3FG	FGA	Pct	FT	FTA	Pct	Off	Def	TR	Avg	PF	FO	Α	TO	Blk	Stl	Pts	Avg
2011-12	16	1	230	14.4	28	52	.538	2	10	.200	12	22	.545	33	36	69	4.3	48	4	9	8	5	5	70	4.4
2012-13	16	0	281	17.6	20	39	.513	1	8	.125	7	15	.467	29	39	68	4.3	41	2	8	9	10	9	48	3.0
2013-14	18	18	505	28.1	24	42	.571	0	0	.000	21	32	.656	50	94	144	8.0	59	3	13	21	15	9	69	3.8
TOTAL	50	19	1016	20.3	72	133	.541	3	18	.167	40	69	.580	112	169	281	5.6	148	9	30	38	30	23	187	3.7

BYU BASKETBALL ISAAC NEILSON

#35 • ISAAC NEILSON 6-11 • 225 • FR • FORWARD



MISSION VIEJO, CALIFORNIA MISSION VIEJO HS

2014-15 SEASON HIGHS

2017	10 OLAGOIT IIIGIIO
PTS	15 at Weber State - 12/13/14
1st H	8 vs. LBSU - 11/14/14
2nd H	11 vs. SVU - 11/19/14
REB	9 vs. Santa Clara - 1/31/15
AST	2 vs. SVU - 11/19/14
STL	4 vs. SVU - 11/19/14
BLK	2, 3 times, last vs. Stanford – 12/20/14
FGM	5, twice, last at Weber State - 12/13/14
FGA	9 at Weber State - 12/13/14
3PM	4 at Weber State - 12/13/14
3PA	5, twice, last at Weber State - 12/13/14
FTM	6 vs. LBSU - 11/14/14
FTA	7 vs. LBSU - 11/14/14

MISCELLANEOUS 14-15 Career Double-Figure Points 4 (3-1) same 20-plus Points 0 (0-0) same Double-Figure Reb 0(0-0)same Double-Doubles 0 (0-0) same 3-plus Steals 0 (0-0) same 3-plus Blocks 0 (0-0) same 3-plus 3-point FG 1 (1-0) same Scoring Leader 0 (0-0) Rebound Leader 2 (2-0) same Assist Leader 0 (0-0) same

CAREER STATISTICS (ALL GAMES)

5

5

2014-15

34

34

GP GS Min Avg

308

308

9.1

9.1

FG | FGA |

79 .494 8

79

39

39

Pct 3FG

.494 8 FGA Pct

.348 20 32

23 .348

23

2014-15 SEASON - PPG: 3.1 RPG: 2.4 APG: 0.1 SPG: 0.3 BPG: 0.3 FG%: .494 3FG%: .348 FT%: .625

Last Time Out

· Totaled 4 points and 5 rebounds vs. Gonzaga

In 2014-15 • Freshman

- Became the first freshman since 2005 to score in double digits in the season opener with 10 points, also grabbed 1 rebound vs. Long Beach State
- Scored 13 points and added 7 rebounds, 2 assists and 4 steals against Southern Virginia
- Totaled 12 points, hit 2 threes and added 4 rebounds, 1 assist and 2 blocks vs. San Diego State
- Posted a career-high 9 rebounds and 1 steal against Santa Clara
- Totaled 4 points and 5 rebounds vs. Gonzaga

Before BYU

- Played for Troy Roelen at Mission Viejo
- As a senior averaged 15.3 points, 11.3 rebounds and 5.0 blocks while Mission Viejo finished 29-3 overall and 7-1 in league play Posted season highs of 29 points, 25 rebounds and 11 blocks
- Named MaxPreps All-State Division II Second Team, All-CIF Southern Section Team Division 2AA, Orange County Register All-County Team
- Named MVP of the 2010 Diablo Inferno Tournament where he averaged 14 points, 12 rebounds and 8 blocks
- As a junior averaged 9.0 points, 9.0 rebounds and 4.5 blocks
- Named first-team All-South Coast Conference

Personal

- Served a two-year mission for The Church of Jesus Christ of Latterday Saints in Alabama
- · Parents are Jim and Janice
- Has three brothers and two sisters

2014-15 GAMI	E-BY-GA	ME																						
Opponent	Date	GS	Min	FG	FGA	Pct	3FG	FGA	Pct	FT	FTA	Pct	Off	Def	TR	Avg	PF	F0	Α	TO	Blk	Stl	Pts	Avg
Long Beach State	11/14/14		11	2	3	.667	0	0	.000	6	7	.857	1	0	1	1.0	0	0	0	0	0	0	10	10.0
Arkansas-Little Rock	11/18/14		6	2	5	.400	0	1	.000	0	1	.000	1	1	2	1.5	2	0	1	0	0	0	4	7.0
Southern Virginia	11/19/14		16	5	8	.625	0	1	.000	3	6	.500	5	2	7	3.3	4	0	2	1	0	4	13	9.0
vs. San Diego State	11/24/14		22	4	7	.571	2	5	.400	2	2	1.000	1	3	4	3.5	1	0	1	0	2	0	12	9.8
vs. Chaminade	11/25/14		15	2	5	.400	1	1	1.000	0	0	.000	2	3	5	3.8	2	0	0	0	0	0	5	8.8
vs. Purdue	11/26/14		13	2	5	.400	0	1	.000	0	0	.000	1	2	3	3.7	4	0	0	0	2	0	4	8.0
Eastern Kentucky	11/29/14	*	8	0	1	.000	0	0	.000	0	0	.000	2	1	3	3.6	1	0	0	1	0	0	0	6.9
at Utah State	12/02/14		1	0	1	.000	0	1	.000	0	0	.000	0	0	0	3.1	0	0	0	0	0	0	0	6.0
vs. Hawai'i	12/06/14		1	0	0	.000	0	0	.000	0	0	.000	2	0	2	3.0	0	0	0	2	0	0	0	5.3
Utah	12/10/14		10	0	3	.000	0	1	.000	0	0	.000	0	0	0	2.7	1	0	0	0	0	0	0	4.8
at Weber State	12/13/14	*	26	5	9	.556	4	5	.800	1	2	.500	1	5	6	3.0	4	0	0	0	1	2	15	5.7
Stanford	12/20/14	*	23	2	5	.400	0	1	.000	2	2	1.000	2	4	6	3.3	3	0	0	1	2	0	6	5.8
UMass	12/23/14	*	14	2	4	.500	0	2	.000	0	0	.000	2	3	5	3.4	1	0	0	2	1	1	4	5.6
GONZAGA	12/27/14	*	8	0	1	.000	0	1	.000	0	0	.000	0	1	1	3.2	1	0	0	1	0	0	0	5.2
Portland	12/29/14		2	0	0	.000	0	0	.000	0	0	.000	0	0	0	3.0	0	0	0	0	0	0	0	4.9
at Santa Clara	01/01/15		8	0	1	.000	0	0	.000	1	2	.500	1	1	2	2.9	2	0	0	0	0	0	1	4.6
at San Francisco	01/03/15		9	2	3	.667	0	1	.000	0	1	.000	0	2	2	2.9	1	0	0	1	0	0	4	4.6
Pepperdine	01/08/15		2	1	2	.500	0	0	.000	0	0	.000	1	0	1	2.8	0	0	0	0	0	0	2	4.4
Loyola Marymount	01/10/15		3	0	0	.000	0	0	.000	0	0	.000	0	0	0	2.6	2	0	0	1	0	0	0	4.2
at Pacific	01/15/15		17	1	1	1.000	0	0	.000	2	2	1.000	0	3	3	2.7	4	0	0	1	1	0	4	4.2
at Saint Mary's	01/17/15		5	0	1	.000	0	1	.000	0	0	.000	1	0	1	2.6	3	0	0	0	0	2	0	4.0
at San Diego	01/24/15		5	0	1	.000	0	0	.000	0	0	.000	1	1	2	2.5	1	0	0	0	0	0	0	3.8
San Francisco	01/29/15		6	1	1	1.000	0	0	.000	2	2	1.000	1	1	2	2.5	2	0	0	0	0	0	4	3.8
Santa Clara	01/31/15		12	0	2	.000	0	0	.000	0	1	.000	3	6	9	2.8	4	0	0	1	0	1	0	3.7
at Pepperdine	02/05/15		20	2	3	.667	0	0	.000	0	0	.000	3	0	3	2.8	2	0	1	0	1	0	4	3.7
at Loyola Marymount	02/07/15		8	2	2	1.000	0	0	.000	0	0	.000	2	1	3	2.8	1	0	0	0	0	0	4	3.7
Saint Mary's	02/12/15		2	0	1	.000	0	0	.000	0	0	.000	0	0	0	2.7	0	0	0	1	0	0	0	3.6
Pacific	02/14/15		6	0	0	.000	0	0	.000	0	0	.000	0	0	0	2.6	1	0	0	0	0	0	0	3.4
San Diego	02/19/15		4	1	1	1.000	0	0	.000	0	0	.000	0	1	1	2.6	2	0	0	0	0	0	2	3.4
at Portland	02/26/15		2	0	0	.000	0	0	.000	0	0	.000	0	0	0	2.5	0	0	0	0	0	0	0	3.3
at Gonzaga	02/28/15		0+	0	0	.000	0	0	.000	0	0	.000	0	0	0	2.4	0	0	0	0	0	0	0	3.2
vs. Santa Clara	03/07/15		5	0	0	.000	0	0	.000	0	2	.000	1	2	3	2.4	2	0	0	0	0	0	0	3.1
vs. Portland	03/09/15		6	2	2	1.000	0	0	.000	0	0	.000	0	0	0	2.3	2	0	0	0	0	0	4	3.1
vs. Gonzaga	03/10/15		12	1	1	1.000	1	1	1.000	1	2	.500	0	5	5	2.4	3	0	0	0	0	0	4	3.1
vs. Ole Miss	03/17/15																							
Totals		5	308	39	79	.494	8	23	.348	20	32	.625	34	48	82	2.4	56	0	5	13	10	10	106	3.1

CAREE	R STA	TIST	ics (c	ONF	EREN	ICE G	AME	S)																	
Year	GP	GS	Min	Avg	FG	FGA	Pct	3FG	FGA	Pct	FT	FTA	Pct	Off	Def	TR	Avg	PF	FO	Α	TO	Blk	Stl	Pts	Avg
2014-15	18	1	119	6.6	10	20	.500	0	3	.000	5	8	.625	13	17	30	1.7	26	0	1	6	2	3	25	1.4
TOTAL	18	1	119	6.6	10	20	.500	0	3	.000	5	8	.625	13	17	30	1.7	26	0	1	6	2	3	25	1.4

Pct Off

.625

.625 34

34

Def

48 82

48 82

TR

Avg PF

2.4 56

2.4 56 FO

0

0

Α

5

5

TO Blk

13

13

10

10

FT FTA

20 32 Pts Avg

106 3.1

106 3.1

Stl

10

10

BYU BASKETBALL LUKE WORTHINGTON

#41 • LUKE WORTHINGTON 6-10 • 235 • SO • FORWARD



MEQUON, WISCONSIN HOMESTEAD HS

HOMESTEAD HS

2014	-15 SEASON HIGHS
PTS	12 vs. SVU - 11/19/14
1st H	8 vs. SVU - 11/19/14
2nd H	4, twice, last at Utah State - 12/2/14
REB	6 at Utah State - 12/2/14
AST	1, 5 times, last at Pacific - 1/15/15
STL	2 vs. SVU - 11/19/14
BLK	1, twice, last vs. Pacific - 2/14/15
FGM	6 vs. SVU - 11/19/14
FGA	7, twice, last vs. SVU - 11/19/14
3РМ	_
3PA	_
FTM	3, twice, last vs. Stanford - 12/20/14
FTA	4, twice, last vs. Stanford - 12/20/14

1st H 8 vs. SVU – 11/19/14 2nd H 4, twice, last at Utah State – 12/2/14 REB 6 at Utah State – 12/2/14 AST 1, 9 times, last at Pacific – 1/15/15 STL 2 vs. SVU – 11/19/14 BLK 1.4 times, last vs. Pacific – 2/14/15

CAREER HIGHSPTS 12 vs. SVU – 11/19/14

SIL	2 VS. SVU — 11/19/14
BLK	1, 4 times, last vs. Pacific – 2/14/15
FGM	6 vs. SVU - 11/19/14
FGA	7, twice, last vs. SVU - 11/19/14
3PM	_
3PA	_
FTM	3, 3 times, last vs. Stanford - 12/20/14

FTA 4, 3 times, last vs. Stanford – 12/20/14

MISCELLANE	ous	
	14-15	Career
Double-Figure Points	1 (1-0)	1 (1-0)
20-plus Points	0 (0-0)	0 (0-0)
Double-Figure Reb	0 (0-0)	0 (0-0)
Double-Doubles	0 (0-0)	0 (0-0)
3-plus Steals	0 (0-0)	0 (0-0)
3-plus Blocks	0 (0-0)	0 (0-0)
3-plus 3-point FG	0 (0-0)	0 (0-0)
Scoring Leader	0 (0-0)	0 (0-0)
Rebound Leader	0 (0-0)	0 (0-0)
Assist Leader	0 (0-0)	0 (0-0)

2014-15 SEASON - PPG: 1.9 RPG: 1.7 APG: 0.2 SPG: 0.3 BPG: 0.1 FG%: .457 3FG%: .000 FT%: .667

Last Time Out

· Had 5 rebounds and 2 points vs. Gonzaga

In 2014-15 • Sophomore

- Had 7 points, 4 rebounds and a steal vs. UALR
- Set a career-high in points with 12 and steals with 2, while tying a career-high with 4 rebounds against Southern Virginia
- Totaled 4 points and 6 rebounds at Utah State
- Had 5 rebounds and 2 points vs. Gonzaga

In 2013-14 • Freshman

- Posted season highs of 7 points (Santa Clara), 4 rebounds (at Saint Mary's), 2 field goals made (twice), 3 free throws made (Santa Clara).
- Hit 2 of 3 from the field and 3 of 4 from the free throw line to score 7 points against Santa Clara on Feb. 6
- Grabbed 4 rebounds, including 3 on the offensive end, and scored a point against Saint Mary's on Feb. 15
- Started in games against Portland, San Diego and Loyola Marymount from Feb. 22 until March 8
- Scored 5 points against Portland on Feb. 22
- Scored 4 points against Mount St. Mary's
- Averaged 1.0 points and 0.9 rebounds and shot .462 from the field

Before BYU

- Played for Kevin McKenna at Homestead High School
- Ranked the No. 7 prospect in the class of 2013 in the state of Wisconsin and No. 43 among power forwards nationally by ESPN. com

- One of seven Wisconsin players nominated for the McDonald's All-America Game
- As a senior was a team captain and averaged 13.6 points and 10.0 rebounds per game
- Led Homestead to a record of 13-7 overall and 8-4 in league play
- Named Wisconsin Basketball Coaches Association Division I All-State Honorable Mention
- Named third-team All-Area by the Milwaukee Wisconsin Journal Sentinel
- Named first-team All-North Shore Conference
- As a junior, averaged 12 points, 9 rebounds and 2 blocks
- Led Homestead to a record of 15-5 overall and 10-3 in league play
- Named first-team All-North Shore Conference
- Played for Wisconsin Playground Elite coached by Duane "Ike" Wilson
- Played football at Homestead, was a team captain and helped lead team to the 2012 Wisconsin state title
- Received all-conference, all-region and all-state honors in football
- Recruited by BYU and Wisconsin to play football
- Maintained a GPA above 4.0 and was a member of the National Honor Society

- Parents are John and Kris Worthington
- · Has one brother and two sisters
- Also recruited by Butler, Princeton, Penn, Davidson, Yale, DePaul, Lehigh, Bucknell, Utah State and Saint Louis

1																				-					
+	2014-15 GAME																								
+	Opponent	Date	GS	Min	FG	FGA	Pct	3FG	FGA	Pct	FT	FTA	Pct	Off	Def	TR	Avg	PF	F0	Α	TO	Blk	Stl	Pts	Avg
1	Long Beach State	11/14/14	*	13	1	2	.500	0	0	.000	0	0	.000	1	1	2	2.0	2	0	0	1	0	0	2	2.0
1	Arkansas-Little Rock	11/18/14	*	16	3	7	.429	0	0	.000	1	2	.500	1	3	4	3.0	2	0	0	0	0	1	7	4.5
1	Southern Virginia	11/19/14	*	13	6	7	.857	0	0	.000	0	1	.000	4	0	4	3.3	2	0	0	3	0	2	12	7.0
1	vs. San Diego State	11/24/14	*	8	0	1	.000	0	0	.000	0	0	.000	0	1	1	2.8	3	0	0	1	0	0	0	5.3
1	vs. Chaminade	11/25/14	*	8	2	3	.667	0	0	.000	0	0	.000	1	0	1	2.4	1	0	0	1	0	0	4	5.0
	vs. Purdue	11/26/14	*	20	0	1	.000	0	0	.000	3	4	.750	1	2	3	2.5	5	1	1	1	0	1	3	4.7
ı	Eastern Kentucky	11/29/14		16	0	0	.000	0	0	.000	1	2	.500	1	1	2	2.4	3	0	0	0	0	1	1	4.1
	at Utah State	12/02/14	*	25	2	6	.333	0	0	.000	0	2	.000	3	3	6	2.9	4	0	0	0	0	0	4	4.1
+	vs. Hawai'i	12/06/14	*	12	0	1	.000	0	0	.000	0	0	.000	0	1	1	2.7	3	0	0	0	0	0	0	3.7
1	Utah	12/10/14	*	12	0	1	.000	0	0	.000	2	2	1.000	1	1	2	2.6	2	0	1	1	0	1	2	3.5
1	at Weber State	12/13/14	*	18	0	2	.000	0	0	.000	2	2	1.000	0	1	1	2.5	4	0	0	1	0	1	2	3.4
-	Stanford	12/20/14	*	23	1	1	1.000	0	0	.000	3	4	.750	1	1	2	2.4	3	0	0	1	0	0	5	3.5
1	UMass	12/23/14	*	24	1	3	.333	0	0	.000	0	0	.000	1	1	2	2.4	2	0	1	1	1	0	2	3.4
1	Gonzaga	12/27/14	*	15	0	1	.000	0	0	.000	2	2	1.000	1	1	2	2.4	5	1	0	0	0	1	2	3.3
1	Portland	12/29/14	*	20	0	2	.000	0	0	.000	0	0	.000	0	2	2	2.3	3	0	0	0	0	0	0	3.1
1	at Santa Clara	01/01/15	*	16	2	3	.667	0	0	.000	0	0	.000	1	2	3	2.4	3	0	0	0	0	0	4	3.1
	at San Francisco	01/03/15	*	13	0	0	.000	0	0	.000	0	0	.000	0	0	0	2.2	3	0	0	0	0	0	0	2.9
	Pepperdine	01/08/15	*	17	0	0	.000	0	0	.000	1	2	.500	1	0	1	2.2	3	0	0	1	0	0	1	2.8
	Loyola Marymount	01/10/15	*	16	0	0	.000	0	0	.000	0	0	.000	1	1	2	2.2	3	0	1	2	0	0	0	2.7
	at Pacific	01/15/15	*	9	0	0	.000	0	0	.000	0	0	.000	0	1	1	2.1	4	0	1	0	0	1	0	2.6
]	at Saint Mary's	01/17/15	*	17	0	1	.000	0	0	.000	0	0	.000	0	0	0	2.0	3	0	0	0	0	0	0	2.4
ĺ	at San Diego	01/24/15	*	14	1	1	1.000	0	0	.000	2	2	1.000	0	2	2	2.0	4	0	0	0	0	0	4	2.5
	San Francisco	01/29/15		9	0	0	.000	0	0	.000	1	2	.500	1	1	2	2.0	2	0	0	0	0	0	1	2.4
1	Santa Clara	01/31/15		1	0	0	.000	0	0	.000	0	0	.000	0	0	0	1.9	1	0	0	0	0	0	0	2.3
+	at Pepperdine	02/05/15											D١	-											
1	at Loyola Marymount	02/07/15		3	1	1	1.000	0	0	.000	0	0	.000	0	0	0	1.8	0	0	0	0	0	0	2	2.3
1	Saint Mary's	02/12/15		7	0	0	.000	0	0	.000	0	0	.000	0	0	0	1.8	5	1	0	0	0	0	0	2.2
-	Pacific	02/14/15		9	0	1	.000	0	0	.000	0	0	.000	0	2	2	1.8	1	0	0	0	1	0	0	2.1
1	San Diego	02/19/15		8	0	0	.000	0	0	.000	0	0	.000	0	1	1	1.8	2	0	0	0	0	0	0	2.1
1	at Portland	02/26/15		3	0	0	.000	0	0	.000	0	0	.000	0	0	0	1.7	3	0	0	0	0	0	0	2.0
1	at Gonzaga	02/28/15		8	0	0	.000	0	0	.000	0	0	.000	0	0	0	1.6	5	1	1	0	0	1	0	1.9
1	vs. Santa Clara	03/07/15											D۱	NP.											
	vs. Portland	03/09/15		5	0	0	.000	0	0	.000	0	0	.000	0	0	0	1.6	2	0	0	0	0	0	0	1.9
	vs. Gonzaga	03/10/15		8	1	1	1.000	0	0	.000	0	0	.000	3	2	5	1.7	4	0	0	0	0	0	2	1.9
	vs. Ole Miss	03/17/15																							
	Totals		21	406	21	46	.457	0	0	.000	18	27	.667	23	31	54	1.7	92	4	6	14	2	10	60	1.9
																								_	_

CAREE	r sta	TIST	ICS (A	ALL G	AMES	S)																			
Year	GP	GS	Min	Avg	FG	FGA	Pct	3FG	FGA	Pct	FT	FTA	Pct	Off	Def	TR	Avg	PF	FO	Α	TO	Blk	Stl	Pts	Avg
2013-14	31	3	251	8.1	12	26	.462	0	0	.000	8	20	.400	13	16	29	0.9	56	2	4	14	2	4	32	1.0
2014-15	32	21	406	12.7	21	46	.457	0	0	.000	18	27	.667	23	31	54	1.7	92	4	6	14	2	10	60	1.9
TOTAL	63	24	657	10.4	33	72	.458	0	0	.000	26	47	.553	36	47	83	1.3	148	6	10	28	4	14	92	1.5
CAREE	D STA	TIST	ורפ ונ	ONE	EDEN	ICE G	AME	61																	

CAREE	A SIA	(11911	100 (C	ONE		ICE G	AIVIE	رد																	
Year	GP	GS	Min	Avg	FG	FGA	Pct	3FG	FGA	Pct	FT	FTA	Pct	Off	Def	TR	Avg	PF	FO	Α	TO	Blk	Stl	Pts	Avg
2013-14	16	2	147	9.2	5	10	.500	0	0	.000	7	12	.583	11	8	19	1.2	33	2	2	7	2	4	17	1.1
2014-15	17	9	185	10.9	4	10	.400	0	0	.000	6	8	.750	5	13	18	1.1	50	3	3	3	1	3	14	0.8
TOTAL	33	11	332	10.1	9	20	.450	0	0	.000	13	20	.650	16	21	37	1.1	83	5	5	10	3	7	31	0.9

BYU BASKETBALL CORBIN KAUFUS

#44 • CORBIN KAUFUSI 6-10 • 245 • FR • CENTER



PROVO, UTAH TIMPVIEW HS

2014-15 SEASON HIGHS 9 vs. Portland - 3/9/15

8 vs. Chaminade - 11/25/14

4 vs. Saint Mary's - 2/12/15 FGM 4 vs. Portland – 3/9/15 FGA 6 vs. Portland - 3/9/15

1, 3 times, last vs. Santa Clara – 3/9/15

2, 3 times, last vs. Santa Clara - 3/9/15

9 vs. Gonzaga - 3/10/15

1st H 5 vs. Santa Clara – 3/7/15

2nd H

REB

AST

BI K

2014-15 SEASON - PPG: 3.3 RPG: 3.8 APG: 0.1 SPG: 0.3 BPG: 1.0 FG%: .556 3FG%: .000 FT%: .600

Last Time Out

• Had a career-high 9 rebounds and 1 block vs. Gonzaga

In 2014-15 • Freshman

- Scored career-high 9 points and grabbed 6 boards vs. Portland in WCC Semis
- Had 5 points and 4 boards vs. UALR
- Tied his season-high with 5 points, 4 rebounds and 1 assist vs. SVU
 Had career-bests of 8 points, 6 rebounds and 2 blocks vs.
- Chaminade
- Had 6 points on 2 of 2 shooting from the field and 2 of 2 from the free throw line and added 1 block and 2 steals against UMass
- Totaled 7 blocks in consecutive games against LMU (3) and Saint Mary's (4)
- Posted 6 points, 2 boards and a block vs. Pacific
- Totaled 6 points, 5 rebounds and 1 block at Portland
- Totaled 7 points, 6 rebounds, 3 blocks and 2 steals at Gonzaga
- · Had 7 points, a career-best 7 boards, 1 assist, 2 steals, 2 blocks vs. Santa Clara
- · Scored a career-best 9 points and added 6 boards vs. Portland

- Played football and helped Timpview win state titles in 2008 and 2009
- Second-team all-state in football in 2011
- A member of the National Honors Society and a four-year academic honoree
- Also recruited by Stanford to play football

- Parents are Steve (an assistant coach on the BYU football team) and Michelle and has four siblings
- Brother Bronson plays football at BYU and played basketball for the Cougars in 2012-13
- Served a two-year mission for The Church of Jesus Christ of Latterday Saints in South Korea
- An Eagle Scout

- Coached by Perry Wildeboer at Timpview High School
- As a junior averaged 11.6 points while helping Timpview to a record of 19-6
- As a sophomore helped Timpview win the 4A state title and finish with a record of 19-7
- Played in the 2011 All-Valley Basketball All-Star Classic

1 0/1	O VO. 1 Orticario	0/0/10		⊣ Arkansas-Litt
3PM	-			Southern Virg
3PA	<u> </u>			vs. San Diego
FTM	5, twice, last	vs. Santa Clar	a – 3/9/15	vs. Chaminad
FTA	9 vs. SVU – 1	1/19/14		vs. Purdue
MIS	CELLANE	ous		Eastern Kentu
		14-15	Career	at Utah State
Double	-Figure Points	0 (0-0)	same	vs. Hawai'i
	Points	0 (0-0)	same	Utah
	-Figure Reb	0 (0-0)	same	at Weber Sta
	-Doubles	0 (0-0)	same	Stanford
3-plus		0 (0-0)	same	UMass
				Gonzaga
3-plus		3 (3-0)	same	Portland
	3-point FG	0 (0-0)	same	at Santa Clar
	Leader	0 (0-0)	same	at San Franc
Rebour	nd Leader	1 (0-1)	same	Pepperdine
Assist I	_eader	0 (0-0)	same	Loyola Maryn
				at Pacific
				at Saint Mary
				at San Diego
				San Francisc
				Santa Clara
				at Pepperdin
				at Loyola Ma

2014-15 GAMI	E-BY-GA	ME																						
Opponent	Date	GS	Min	FG	FGA	Pct	3FG	FGA	Pct	FT	FTA	Pct	Off	Def	TR	Avg	PF	F0	Α	TO	Blk	Stl	Pts	Avg
Long Beach State	11/14/14		6	0	1	.000	0	0	.000	0	0	.000	1	0	1	1.0	3	0	0	1	0	0	0	0.0
Arkansas-Little Rock	11/18/14		12	2	4	.500	0	0	.000	1	3	.333	3	1	4	2.5	2	0	0	1	0	0	5	2.5
Southern Virginia	11/19/14		10	0	0	.000	0	0	.000	5	9	.556	0	4	4	3.0	1	0	1	2	0	0	5	3.3
vs. San Diego State	11/24/14		15	1	3	.333	0	0	.000	1	4	.250	2	2	4	3.3	4	0	0	0	1	0	3	3.3
vs. Chaminade	11/25/14		12	2	4	.500	0	0	.000	4	5	.800	4	2	6	3.8	2	0	0	3	2	0	8	4.2
vs. Purdue	11/26/14		9	1	2	.500	0	0	.000	0	2	.000	1	3	4	3.8	4	0	0	0	1	0	2	3.8
Eastern Kentucky	11/29/14											DN	IP											
at Utah State	12/02/14		1	0	0	.000	0	0	.000	0	0	.000	0	0	0	3.3	0	0	0	0	0	0	0	3.3
vs. Hawai'i	12/06/14		16	1	1	1.000	0	0	.000	2	2	1.000	2	2	4	3.4	3	0	0	2	0	1	4	3.4
Utah	12/10/14		18	1	3	.333	0	0	.000	0	0	.000	1	0	1	3.1	3	0	0	0	0	1	2	3.2
at Weber State	12/13/14		14	2	3	.667	0	0	.000	2	2	1.000	2	2	4	3.2	4	0	0	4	0	1	6	3.5
Stanford	12/20/14		8	0	0	.000	0	0	.000	0	0	.000	0	2	2	3.1	2	0	0	0	1	0	0	3.2
UMass	12/23/14		21	2	2	1.000	0	0	.000	2	2	1.000	1	0	1	2.9	3	0	0	0	1	2	6	3.4
Gonzaga	12/27/14		22	2	3	.667	0	0	.000	1	2	.500	3	2	5	3.1	4	0	0	1	0	0	5	3.5
Portland	12/29/14		18	1	1	1.000	0	0	.000	0	1	.000	2	3	5	3.2	4	0	1	0	0	0	2	3.4
at Santa Clara	01/01/15		14	0	0	.000	0	0	.000	4	6	.667	1	5	6	3.4	5	1	0	1	2	1	4	3.5
at San Francisco	01/03/15		15	1	1	1.000	0	0	.000	3	5	.600	3	0	3	3.4	3	0	0	0	0	0	5	3.6
Pepperdine	01/08/15		18	1	1	1.000	0	0	.000	0	0	.000	2	2	4	3.4	4	0	0	0	1	0	2	3.5
Loyola Marymount	01/10/15		21	0	3	.000	0	0	.000	0	2	.000	2	2	4	3.4	3	0	0	2	1	0	0	3.3
at Pacific	01/15/15		7	0	0	.000	0	0	.000	2	2	1.000	0	1	1	3.3	4	0	0	2	0	0	2	3.2
at Saint Mary's	01/17/15		17	1	1	1.000	0	0	.000	0	0	.000	1	0	1	3.2	4	0	0	0	1	1	2	3.2
at San Diego	01/24/15		15	1	3	.333	0	0	.000	0	0	.000	2	2	4	3.2	3	0	0	0	2	0	2	3.1
San Francisco	01/29/15	*	22	2	2	1.000	0	0	.000	1	3	.333	2	3	5	3.3	5	1	0	2	2	0	5	3.2
Santa Clara	01/31/15	*	15	0	1	.000	0	0	.000	0	0	.000	0	2	2	3.3	3	0	0	1	1	0	0	3.0
at Pepperdine	02/05/15	*	10	0	1	.000	0	0	.000	0	0	.000	1	1	2	3.2	4	0	0	0	0	0	0	2.9
at Loyola Marymount	02/07/15	*	29	1	3	.333	0	0	.000	0	0	.000	0	6	6	3.3	4	0	0	1	3	0	2	2.9
Saint Mary's	02/12/15	*	19	0	0	.000	0	0	.000	0	0	.000	0	5	5	3.4	2	0	0	1	4	0	0	2.8
Pacific	02/14/15	*	17	3	4	.750	0	0	.000	0	0	.000	1	1	2	3.3	3	0	0	0	1	0	6	2.9
San Diego	02/19/15	*	16	0	1	.000	0	0	.000	2	2	1.000	3	1	4	3.4	5	1	0	1	2	0	2	2.9
at Portland	02/26/15	*	15	3	5	.600	0	0	.000	0	0	.000	4	1	5	3.4	5	1	0	0	1	0	6	3.0
at Gonzaga	02/28/15	*	29	2	2	1.000	0	0	.000	3	5	.600	2	4	6	3.5	4	0	0	0	3	2	7	3.1
vs. Santa Clara	03/07/15	*	27	1	1	1.000	0	0	.000	5	6	.833	3	4	7	3.6	4	0	1	2	2	2	7	3.2
vs. Portland	03/09/15	*	18	4	6	.667	0	0	.000	1	1	1.000	2	4	6	3.7	4	0	0	2	0	0	9	3.4
vs. Gonzaga	03/10/15	*	22	0	1	.000	0	0	.000	0	1	.000	4	5	9	3.8	4	0	0	2	1	0	0	3.3
vs. Ole Miss	03/17/15																							Ш
Totals		12	528	35	63	.556	0	0	.000	39	65	.600	55	72	127	3.8	112	4	3	31	33	11	109	3.3

CAREE	R STA	TIST	ICS (A	LLL G	AME	S)																			
Year	GP	GS	Min	Avg	FG	FGA	Pct	3FG	FGA	Pct	FT	FTA	Pct	Off	Def	TR	Avg	PF	FO	Α	TO	Blk	Stl	Pts	Avg
2014-15	33	12	528	16.0	35	63	.556	0	0	.000	39	65	.600	55	72	127	3.8	112	4	3	31	33	11	109	3.3
TOTAL	33	12	528	16.0	35	63	.556	0	0	.000	39	65	.600	55	72	127	3.8	112	4	3	31	33	11	109	3.3
CAREE	R STA	TIST	ics (c	ONF	EREN	ICE G	AMES	S)																	
Year	GP	GS	Min	Avg	FG	FGA	Pct	3FG	FGA	Pct	FT	FTA	Pct	Off	Def	TR	Avg	PF	FO	Α	TO	Blk	Stl	Pts	Avg
2014-15	18	9	319	17.7	18	32	.563	0	0	.000	16	28	.571	29	41	70	3.9	69	4	1	12	24	4	52	2.9
TOTAL	18	9	319	17.7	18	32	.563	0	0	.000	16	28	.571	29	41	70	3.9	69	4	1	12	24	4	52	2.9

5 players scored in double figures

at San Francisco, Haws 22, Fischer 20, Winder 17, Collinsworth 12, Toolson 11

6 players scored in double figures 1/19/14 vs. SVU, Toolson 15. Neil vs. SVU, Toolson 15, Neilson 13, Haws 13, Fischer 10, Winder 10, Nixon 10

No players scored in double figures at Air Force, 39-70 L

One player recorded a double-double

vs. Portland

Kyle Collinsworth, 13 points, 14 rebounds, 11 assists

Two players recorded a double-double

vs. San Francisco Kyle Collinsworth, 18 points, 12 rebounds Eric Mika, 11 points, 10 rebounds

One player recorded a triple-double

Kyle Collinsworth, 13 points, 14 rebounds, 11 assists

Two double-digit rebounders
3/10/14 vs. San Francisco
Collinsworth and Mika - 12 and 10 rebounds

Six players had 5 or more rebounds

vs. Fresno Pacific, C. Collinsworth-8, Rogers-5, Emery-5, Hartsock-5, Abouo-5, Davies-5

Five players had 6 or more rebounds

vs. Chicago State, Abouo-8, K. Collinsworth-7, Rogers-7, Anderson-6, C. Collinsworth-6, Davies-6

Four players had 9 or more rebounds 12/30/06 vs. Seton Hall, Cummard-12, Plaisted-9 Young-9, Ainge-9

Two players fouled out

at Gonzaga Luke Worthington, Kyle Collinsworth

Three or more players fouled out
1/3/09 vs. Wake Forest
Chris Miles, Gavin MacGregor, Charles Abouo

A BYU player received a technical foul 1/3/15 at San Francisco, Anson Wind

at San Francisco, Anson Winder

An opponent player received a technical foul vs. Pacific, Jacob Lampkin

BYU coach received a technical foul vs. Gonzaga, Dave Rose

An opponent coach received a technical foul 1/29/15 vs. San Francisco Perrita "

A BYU player ejected from a game 12/14/13 at Utah, Eric Mika (flagrant 2 foul)

An opponent player ejected from a game 2/1/14 vs. Saint Mary's, Garrett Jackson (flagrant 2 foul)

A coach ejected from the game

vs. Lamar (at Delta Center)
Lamar coach Billy Tubbs (2 technical fouls)

AT LEAST two players scored 20+ points 2/7/15 at LMU, Collinsworth 23, Haws 22

Three players scored 20+ points
12/29/14 vs. Portland, Haws 24, Winder 22, Collinsworth 21

Four players scored 20+ points
1/13/79 vs. New Mexico, D. Ainge-27, Scott Runia-25,
Devin Durrant-20, Alan Taylor-20

Two players scored 25+ points 3/18/10 vs. Florida-NCAA 1st Round

Jimmer Fredette 37, Michael Loyd, Jr. 26

A player scored 30+ points 3/9/15 vs. Santa Clara, Tyler Haws 30

A player scored 40+ points 1/23/14 at Portland, Tyler Haws 48

A player attempted 20 or more field goals 3/10/15 vs. Gonzaga, Kyle Collinsworth 22

A player with 5 or more steals 2/26/15 at Portland, Anson Winder 5

A player had double-digit assists 3/9/15 vs. Portland, Kyle Collinsworth 11

A player made double-digit free throws 3/7/15 vs. Santa Clara, Tyler Haws (11-12)

A player shot 100% at the free throw line (min. 8 atts) 2/17/15 vs. San Diego, Tyler Haws (10-10)

A player shot 100% from the floor (min. 5 atts) 1/7/12 vs. San Francisco, Brock Zylstra (8-8)

A player shot 100% on threes (min. 3 atts) 12/11/13 vs. Prairie View A&M, Anson Winder (3-3)

Did not make a three 3/8/14 vs. Loyola Marymount (0-12)

28 #BYUhoops

Last time opponent did not make a three

at Wyoming (0-15

BYU had six or fewer turnovers at Utah State, 6

BYU committed 25-plus turnovers

vs. Pepperdine, 86-67 W (29)

BYU committed 11 or less team fouls in a game 1/21/12 at Pepperdine, 11

BYU scored 90 points 1/15/15 at Pacific, 9

BYU scored 100 points 11/25/14 vs. Chaminade, 121

BYU scored 110 points 11/25/14 vs. Chaminade, 121

BYU scored less than 50 points in a game 1/15/08 at UNLV 41-70 L

Held opponent to less than 50 points in a game 11/19/14 $\,$ vs. SVU 101-48 W

BYU scored less than 40 points in a game 2/21/05 at Air Force 39-70 L

Held opponent to less than 40 points in a game 11/23/10 vs. Mississippi Valley State 83-36 W

Shot 60% from the field 1/3/15 at San Francisco (.600) 33-55

Opponent shot 60% from the field

at Utah State (.600) 36-60

Shot 70% from the field in a half 1/3/15 at San Francisco (.741) 20-27

Did not miss a 2-point FG attempt in a half

vs. Air Force, 13-13 inside the arc, (14-17, .824 overall)

Shot less than 30% from the field 2/21/05 at Air Force, (.280), 14-50

Shot 100% from the free throw line 11/26/11 vs. Wisconsin (11-11)

Shot 90% from the free throw line (at least 10 attempts) 3/19/13 vs. Washington, (.913), 21-23

Shot less than 50% from the free throw line

Shot 60% on 3-pointers 12/13/14 at Weber State (.632), 12-19

Shot 70% on 3-pointers 12/11/13 vs. Prairie View A&M (.714), 10-14

Opponent scored less than 20 points in the 1st half 12/10/11 at Utah, 17 (25-17, 61-42 W)

Opponent scored less than 20 points in the 2nd half 1/10/13 vs. Pepperdine, 16 (46-16, 76-51 W)

BYU scored less than 20 points in the 1st half

BYU scored less than 20 points in the 2nd half 1/15/00 vs. Utah, 19

Opponent scored 50 or more points in a half 2/5/15 at Pepperdine, 55 (2nd half)

BYU scored 50 or more points in the first half at San Francisco, 57

BYU scored 50 or more points in the second half 1/15/15 at Pacific, 50

BYU scored 60 or more points in the first half 11/25/14 vs. Chaminade, 66

BYU scored 60 or more points in the second half 12/2/14 at Utah State, 60

Won by 60 or more points (largest margin ever) 12/22/06 vs. W. Oregon (62) 102-40

Won by 50 or more points 11/19/14 vs. SVU (53) 101-48

Won by 40 or more points 11/19/14 vs. SVU (53) 101-48

Won by 30 or more points at San Francisco (31) 99-68

Won by 25 or more points vs. Pacific (25) 84-59

Lost by 35-plus points 11/22/04 vs. North Carolina (36) 86-50

Lost by 30-plus points

at Air Force (31) 39-70

Lost by 25-plus points

at UNLV (29) 70-41

Played an overtime game 12/23/14 vs. UMass, 77-71 W (OT)

Won in single overtime

vs. UMass, 77-71 W (OT) 12/23/14

Lost in overtime 11/26/14 vs. Purdue, 85-87 L (OT)

Played a double OT game 11/24/14 vs. San Diego State, 87-92 L (2OT)

Played a triple OT game 1/23/14 at Portland, 114-110 L (3OT)

Won 15-straight games

2009-10 (15)

Won 10-straight games

2010-11 (10)

Lost 3-straight games 2013-14 @ Oregon, @ LMU, @ Pepperdine

Lost 4-straight games 2013-14 @ Utah, @ Oregon, @ LMU, @ Pepperdine

Lost 5-straight games 2004-05 @ UNM, @ AFA, @ Utah, UNLV, vs. UNM (at MWC)

Lost 9-straight games

Lost 10-straight games 1996-97 (21) - school record

Played an NCAA tournament game 3/20/14 vs. Oregon-NCAA 2nd Round, 68-87

Won an NCAA Tournament game 3/13/12 vs. lona-NCAA 1st Round, 78-72

Won two NCAA Tournament games
1980-81 Princeton 60-51, UCLA 78-55, Notre Dame
51-50, then lost to Virginia 60-74

2010-11 Wofford 74-66, Gonzaga 89-67

Won three NCAA Tournament games
1980-81 Princeton 60-51, UCLA 78-55, Notre Dame
51-50, then lost to Virginia 60-74

Played in the NIT 4/2/13 vs. Baylor, 76-70 L

Won an NIT game 3/27/13 at Southern Miss 79-62 W

Won two NIT games Washington, 90-79, Mercer 90-79, Southern Miss 2012-13

79-62

Won three NIT games 2012-13 Advanced to NIT semifinals 1965-66 NIT CHAMPIONS

1950-51 NIT CHAMPIONS

Won a conference tournament

Won a regular season conference title

Won a conference regular season outright 2007-08

Defeated a ranked team

at Gonzaga (3/2), 73-70 Defeated a ranked team at home

2/20/14 vs. Gonzaga (25/22), 73-65 Defeated a ranked team on the road 2/28/15 at Gonzaga (3/2), 73-70

Was ranked in the top 25 AP Poll 3/14/11 Ranked 10th

Was ranked in the top 25 Coaches Poll

Finished season ranked in the top 25 polls

10th (AP), 13th (Coaches)

BYU BASKETBALL 2014-15 BOX SCORES

Official Basketball Box Score -- Game Totals -- Final Statistics Long Beach State vs BYU 11/14/14 5:05 pm at Provo, Utah, Marriott Center

Long Beach State 90 • 0-1

			Total	3-Ptr		Rel	ooun	ds							
##	Player		FG-FGA	FG-FGA	FT-FTA	Off	Def	Tot	PF	TP	Α	TO	Blk	Stl	Min
05	Caffey, Mike	*	10-16	4-5	2-3	3	2	5	3	26	6	7	0	5	33
11	Samuels, David	*	4-7	0-0	0-0	2	1	3	2	8	0	2	1	0	18
14	Jones, Branford	*	2-5	0-1	0-1	0	3	3	3	4	2	2	0	1	25
31	LaSalle, McKay	*	5-8	5-8	1-2	0	1	1	2	16	1	0	0	1	32
35	Williams, Jack	*	4-7	2-4	0-0	1	1	2	3	10	1	1	0	1	20
04	Yussuf, Temidayo		0-1	0-0	4-8	1	2	3	5	4	0	1	1	0	13
12	McKnight, Eric		2-4	0-0	0-0	1	2	3	3	4	0	1	1	0	19
13	North, Deontae		5-12	2-4	4-6	1	3	4	3	16	2	3	0	2	30
21	Bibbins, Justin		1-1	0-0	0-0	0	0	0	1	2	3	1	0	0	10
	Team					2	3	5							
	Totals		33-61	13-22	11-20	11	18	29	25	90	15	18	3	10	200

FG % 1st Half: 16-32 50.0% 2nd half: 17-29 58.6% Game: 33-61 54.1% 3FG % 1st Half: 7-12 58.3% 2nd half: 6-10 60.0% Game: 13-22 59.1% FT % 1st Half: 8-15 53.3% 2nd half: 3-5 60.0% Game: 11-20 55.1%

Deadball Rebounds

BYU 95 • 1-0

			lotal	3-Ptr		Rei	oour	ıds .							
##	Player		FG-FGA	FG-FGA	FT-FTA	Off	Def	Tot	PF	TP	Α	TO	Blk	Stl	Min
01	FISCHER, Chase	*	4-9	4-8	5-5	0	3	3	3	17	5	2	0	1	31
03	HAWS, Tyler	*	7-13	2-5	5-6	0	3	3	3	21	1	4	1	3	33
05	COLLINSWORTH, Kyle	*	3-6	0-1	0-0	1	1	2	3	6	1	5	0	1	13
33	AUSTIN, Nate	*	1-3	1-1	3-4	3	6	9	2	6	3	1	2	0	26
41	WORTHINGTON, Luke	*	1-2	0-0	0-0	1	1	2	2	2	0	1	0	0	13
12	SHARP, Josh		0-0	0-0	0-0	0	0	0	0	0	0	0	0	0	4
15	TOOLSON, Jake		0-0	0-0	0-0	0	2	2	0	0	0	0	0	0	4
20	WINDER, Anson		4-7	2-4	2-3	0	6	6	1	12	2	0	0	1	24
23	HALFORD, Skyler		5-7	2-3	6-6	0	0	0	3	18	7	2	0	0	24
24	BARTLEY IV, Frank		1-2	0-1	1-2	0	1	1	0	3	0	1	0	0	4
30	NIXON, Dalton		0-1	0-1	0-0	0	1	1	2	0	0	0	0	0	7
35	NEILSON, Isaac		2-3	0-0	6-7	1	0	1	0	10	0	0	0	0	11
44	KAUFUSI, Corbin		0-1	0-0	0-0	1	0	1	3	0	0	1	0	0	6
	Team					2	0	2							
	Totals		28-54	11-24	28-33	9	24	33	22	95	19	17	3	6	200

FG % 1st Half: 14-26 53.8% 2nd half: 14-28 50.0% Game: 28-54 51.9% 3FG % 1st Half: 5-12 41.7% 2nd half: 6-12 50.0% Game: 11-24 45.8% FT % 1st Half: 13-15 86.7% 2nd half: 15-18 83.3% Game: 28-33 84.8%

Officials: Brady Chelette, Martin Cichocki, Ryan McCarty Technical fouls: Long Beach State-None. BYU-None. Attendance: 16778

Score by periods	1st	2nd	Total
Long Beach State	47	43	90
BYU	46	49	95

Last FG - LBSU 2nd-00:00, BYU 2nd-00:54. Largest lead - LBSU by 5 1st-06:48, BYU by 10 2nd-04:57. LBSU led for 05:51. BYU led for 30:38. Game was tied for 03:24.

2nd Fast Chance Break 13 7 4 9 Off T/O 15 19

Official Basketball Box Score -- Game Totals -- Final Statistics Arkansas-Little Rock vs BYU 11/18/14 7:35 pm at Provo, Utah, Marriott Center

Arkansas-Little Rock 62 • 1-1

		Total	3-Ptr		Rel	ooun	ds							
##	Player	FG-FGA	FG-FGA	FT-FTA	Off	Def	Tot	PF	TP	Α	TO	Blk	Stl	Min
00	Woods, Roger *	6-11	2-3	5-7	2	7	9	0	19	0	2	1	1	19
14	Thomas, J.T. *	1-7	0-2	0-0	0	0	0	1	2	6	1	0	1	22
22	Reid, James *	4-7	2-4	0-0	0	3	3	3	10	0	1	0	0	29
24	Dillard, Ben *	0-4	0-3	4-4	0	0	0	2	4	3	2	0	0	23
33	White, James *	3-9	0-0	0-0	1	8	9	2	6	0	4	2	0	27
01	Brown, Andre	0-0	0-0	0-0	0	0	0	0	0	0	0	0	0	3
02	Washington, Jerron	1-1	0-0	1-2	0	0	0	1	3	0	1	0	0	3
03	Hagins, Josh	2-9	1-3	0-0	0	1	1	1	5	1	0	0	0	21
10	Hill, Maurius	2-4	1-1	1-2	3	1	4	2	6	0	2	0	1	16
11	Smith, DeVonte	0-2	0-0	0-0	0	1	1	1	0	0	0	0	0	18
21	Isom, Mareik	1-5	0-2	3-4	1	0	1	2	5	0	1	0	0	13
55	Leeper, Gus	1-2	0-0	0-0	0	0	0	3	2	0	0	1	0	6
	Team				2	3	5	1						
	Totals	21-61	6-18	14-19	9	24	33	19	62	10	14	4	3	200

FG % 1st Half: 8-31 25.8% 2nd half: 13-30 43.3% Game: 21-61 34.4% 3FG % 1st Half: 2-9 22.2% 2nd half: 4-9 44.4% Game: 6-18 33.3% FT % 1st Half: 10-12 83.3% 2nd half: 4-7 57.1% Game 14-19 73.2%

Total 3-Ptr

BYU 91 • 2-0

##	Player		FG-FGA	FG-FGA	FT-FTA	Off	Def	Tot	PF	TP	Α	TO	Blk	StI	Min
01	FISCHER, Chase	*	7-12	4-7	1-1	0	2	2	1	19	1	2	0	1	28
03	HAWS, Tyler	*	6-11	1-4	5-6	0	4	4	0	18	5	1	0	2	30
05	COLLINSWORTH, Kyle	*	2-5	0-0	1-4	3	5	8	3	5	6	4	0	1	17
33	AUSTIN, Nate	*	4-4	0-0	0-0	2	9	11	2	8	0	0	0	2	30
41	WORTHINGTON, Luke	*	3-7	0-0	1-2	1	3	4	2	7	0	0	0	1	16
10	ANDRUS, Ryan		0-0	0-0	0-0	0	0	0	0	0	0	0	0	0	1
12	SHARP, Josh		1-1	0-0	1-2	1	0	1	3	3	0	0	0	0	5
15	TOOLSON, Jake		1-1	1-1	0-0	1	2	3	0	3	1	1	0	1	10
20	WINDER, Anson		4-9	1-4	0-0	0	5	5	2	9	2	0	0	1	18
23	HALFORD, Skyler		2-6	0-3	0-0	0	0	0	0	4	3	2	0	0	16
24	BARTLEY IV, Frank		1-1	0-0	0-1	0	1	1	0	2	2	0	0	0	4
30	NIXON, Dalton		2-3	0-0	0-0	0	0	0	1	4	1	0	0	0	7
35	NEILSON, Isaac		2-5	0-1	0-1	1	1	2	2	4	1	0	0	0	6
44	KAUFUSI, Corbin		2-4	0-0	1-3	3	1	4	2	5	0	1	0	0	12
	Team					1	1	2							
	Totals		37-69	7-20	10-20	13	34	47	18	91	22	11	0	9	200

Rehounds

FG % 1st Half: 14-30 46.7% 2nd half: 23-39 59.0% Game: 37-69 53.6% 3FG % 1st Half: 26- 33.3% 2nd half: 5-14 35.7% Game: 7-20 35.0% FT % 1st Half: 7-14 50.0% Cand half: 3-6 50.0% Game: 10-20 50.0%

Officials: Michael Irving, Sam Haddad, Kevin Brill Technical fouls: Arkansas-Little Rock-TEAM 2. BYU-None. Attendance: 12469

Score by periods	1st	2nd	Total
Arkansas-Little Rock	28	34	62
BYU	37	54	91

Last FG - UALR 2nd-00:05, BYU 2nd-00:30. Largest lead - UALR by 3 1st-19:37, BYU by 31 2nd-00:30. UALR led for 01:31. BYU led for 35:27. Game was tied for 03:02.

Score tied - 5 times. Lead changed - 1 time.

Official Basketball Box Score -- Game Totals -- Final Statistics Southern Virginia vs BYU

11/19/14 7:05 pm at Provo, Utah, Marriott Center

Southern Virginia 48 • 1-1, 0-0

			, Total	. 3-Ptr .			ooun								
##	Player		FG-FGA	FG-FGA	FT-FTA	Off	Def	Tot	PF	TP	Α	TO	Blk	Stl	Min
01	Preston Eaton	*	2-11	0-3	7-8	2	3	5	2	11	3	1	0	0	24
04	Wesley Evans	*	1-4	1-3	0-0	0	0	0	3	3	0	0	0	3	20
21	Kaleio Manuela	*	1-4	0-1	0-0	1	3	4	4	2	0	0	0	0	19
30	Kevin Walker	*	1-5	0-1	0-1	2	0	2	2	2	1	10	0	2	20
45	Justin Langford	*	2-2	0-0	0-0	1	1	2	2	4	0	1	0	0	11
02	Cody Hosier		0-3	0-2	0-0	1	0	1	1	0	0	1	0	1	8
05	Kyle Dragnich		0-3	0-0	0-0	0	2	2	1	0	0	0	0	0	8
11	David Baety		3-13	1-6	0-0	0	2	2	2	7	1	5	0	1	18
12	Emmitt Mosely		0-3	0-1	0-0	0	0	0	0	0	1	3	0	0	14
20	Austin Wood		1-3	0-1	0-0	0	0	0	0	2	1	0	0	0	8
23	Joseph Ojelade		0-0	0-0	0-0	0	1	1	1	0	0	0	0	0	2
32	Taylor Larson		2-3	0-1	0-0	2	3	5	2	4	0	1	1	1	17
33	Aarun Rumbaugh		2-3	1-1	0-0	0	0	0	2	5	0	0	0	0	6
44	Ben Canevari		3-5	0-1	0-0	1	0	1	2	6	0	2	0	1	13
50	Michael Neufville		0-0	0-0	2-2	0	3	3	1	2	1	0	0	0	7
55	Cale Thornton		0-0	0-0	0-0	0	1	1	1	0	0	2	0	0	5
	Team					3	1	4							
	Totals		18-62	3-21	9-11	13	20	33	26	48	8	26	1	9	200

FG % 1st Half: 10-35 28.6% 2nd half: 8-27 29.6% Game: 18-62 29.0% 3FG % 1st Half: 2-13 15.4% 2nd half: 1-8 12.5% Game: 3-21 14.3% FT % 1st Half: 0-0 0.0% 2nd half: 9-11 81.8% Game: 9-11 81.8%

BYU 101 • 3-0, 0-0

BY	U 101 • 3-0, 0-0														
			Total	3-Ptr			ooun								
##	Player		FG-FGA	FG-FGA	FT-FTA	Off	Def	Tot	PF	TP	Α	TO	Blk	Stl	Min
01	FISCHER, Chase	*	4-9	0-4	2-4	0	3	3	1	10	3	2	0	0	16
03	HAWS, Tyler	*	3-10	0-2	7-7	1	2	3	2	13	1	2	0	0	17
23	HALFORD, Skyler	*	0-1	0-1	0-0	0	0	0	0	0	1	1	0	0	2
33	AUSTIN, Nate	*	0-0	0-0	0-0	0	3	3	2	0	0	0	0	1	11
41	WORTHINGTON, Luke	*	6-7	0-0	0-1	4	0	4	2	12	0	3	0	2	13
02	ELLIS, Jordan		1-1	0-0	0-0	0	0	0	1	2	0	0	0	0	16
10	ANDRUS, Ryan		1-2	0-1	1-2	1	2	3	1	3	1	0	0	0	16
12	SHARP, Josh		2-2	0-0	0-0	3	1	4	0	4	1	0	1	1	10
15	TOOLSON, Jake		5-9	5-8	0-0	0	7	7	2	15	4	1	0	4	25
20	WINDER, Anson		4-7	0-2	2-2	0	0	0	2	10	1	1	2	2	15
24	BARTLEÝ IV, Frank		2-3	0-0	0-0	0	6	6	0	4	7	3	2	4	16
30	NIXON, Dalton		4-9	0-2	2-2	1	2	3	0	10	2	1	0	1	17
35	NEILSON, Isaac		5-8	0-1	3-6	5	2	7	4	13	2	1	0	4	16
44	KAUFUSI, Corbin		0-0	0-0	5-9	0	4	4	1	5	1	2	0	0	10
	Team					3	1	4							
	Totals		37-68	5-21	22-33	18	33	51	18	101	24	17	5	19	200

FG % 1st Half: 17-36 47.2% 2nd half: 20-32 62.5% Game: 37-68 54.4% 3FG % 1st Half: 3-12 25.0% 2nd half: 2-9 22.2% Game: 5-21 23.8% FT % 1st Half: 12-16 75.0% 2nd half: 10-17 58.8% Game: 22-33 66.7%

Officials: Glen Mayberry, Nate Harris, Scott Brown Technical fouls: Southern Virginia-None. BYU-None. Attendance: 13099

Score by periods			Total
Southern Virginia			48
Score by periods Southern Virginia BYU	49	52	101

Last FG - SVU 2nd-00:17, BYU 2nd-00:02. Largest lead - SVU None, BYU by 56 2nd-02:08. SVU led for 00:00. BYU led for 39:50. Game was tied for 00:10.

| In Off 2nd Fast | Fast | Off | Off

Official Basketball Box Score -- Game Totals -- Final Statistics BYU vs SAN DIEGO STATE 11-24-14 6:30 p.m. at Lahaina Civic Center, Maui, Hawaii

BYU 87 • 3-1

ъ.	00, 00 1														
			Total	3-Ptr		Rel	ooun	ds							
##	Player		FG-FGA	FG-FGA	FT-FTA	Off	Def	Tot	PF	TP	Α	TO	Blk	Stl	Min
33	AUSTIN, Nate	f	0-4	0-2	0-0	3	2	5	5	0	0	0	0	1	26
41	WORTHINGTON, Luke	f	0-1	0-0	0-0	0	1	1	3	0	0	1	0	0	8
01	FISCHER, Chase	g	4-13	3-9	0-0	0	1	1	2	11	2	3	1	1	42
03	HAWS, Tyler	g	9-24	5-9	3-4	2	0	2	1	26	1	4	0	1	48
05	COLLINSWORTH, Kyle	g	7-14	1-2	6-8	1	6	7	4	21	6	2	0	3	45
15	TOOLSON, Jake		0-0	0-0	0-0	0	0	0	1	0	0	0	0	0	1
20	WINDER, Anson		5-12	2-3	2-4	2	3	5	3	14	1	0	0	0	37
24	BARTLEY IV, Frank		0-0	0-0	0-0	0	0	0	0	0	0	0	0	0	0+
30	NIXON, Dalton		0-0	0-0	0-0	1	2	3	0	0	2	0	0	0	6
35	NEILSON, Isaac		4-7	2-5	2-2	1	3	4	1	12	1	0	2	0	22
44	KAUFUSI, Corbin		1-3	0-0	1-4	2	2	4	4	3	0	0	1	0	15
	Team					5	1	6				1			
	Totals		30-78	13-30	14-22	17	21	38	24	87	13	11	4	6	250

FG % 1st Half: 11-28 39.3% 2nd half: 13-30 43.3% OT: 6-20 30.0% Game: 30-78 38.5% Deadball 3FG % 1st Half: 6-9 66.7% 2nd half: 5-12 41.7% OT: 2-9 22.2% Game: 13-30 43.3% Rebounds FT % 1st Half: 5-7 71.4% 2nd half: 3-9 33.8% OT: 6-6 100.0 Game: 14-22 63.6% 4.2

Total 2 Dtr

SAN DIEGO STATE 92 • 4-0

		iotai	3=PU		Rei	Journ	us							
##	Player	FG-FGA	FG-FGA	FT-FTA	Off	Def	Tot	PF	TP	Α	TO	Blk	Stl	Min
00	SPENCER, Skylar f	3-4	0-0	2-6	4	5	9	3	8	1	1	5	0	37
05	POLEE II, Dwayne f	3-9	1-5	2-6	1	2	3	2	9	3	2	0	2	29
13	SHEPARD, Winston f	6-10	1-2	5-6	3	5	8	3	18	3	3	1	0	40-
20	O'BRIEN, JJ f	6-11	1-2	0-0	4	5	9	2	13	6	2	1	1	48
12	KELL, Trey	3-7	0-1	8-10	0	4	4	1	14	2	1	0	1	24
02	ZABO, Kevin	2-6	0-2	0-0	0	2	2	2	4	2	3	0	1	18
03	CHOL, Angelo	1-1	0-0	2-2	0	3	3	3	4	0	2	2	1	12
04	ALLEN, Dakarai	0-0	0-0	0-0	0	0	0	0	0	0	0	0	0	4
10	QUINN, Ageel	8-18	6-15	0-1	1	4	5	1	22	0	1	0	0	38
	Team				2	3	5				1			
	Totals	32-66	9-27	19-31	15	33	48	17	92	17	16	9	6	250

FG % 1st Half: 16-33 48.5% 2nd half: 10-21 47.6% OT: 6-12 50.0% Game: 32-66 48.5% Deadba 3FG % 1st Half: 4-14 28.6% 2nd half: 2-7 28.6% OT: 3-6 50.0% Game: 9-27 33.3% Rebound FT % 1st Half: 5-7 71.4% 2nd half: 4-8 50.0% OT: 10-16 62.5% Game: 19-31 61.3% 8,2

Officials: Randy McCall, Mike Sanzere, Wally Rutecki Technical fouls: BYU-None. SAN DIEGO STATE-None. Attendance: 2400

Score by periods	1st	2nd	ОТ	OT2	Total
BYU	33	34	9	11	87
SAN DIEGO STATE	41	26	9	16	92

BYU BASKETBALL 2014-15 BOX SCORES

Official Basketball Box Score -- Game Totals -- Final Statistics BYU vs Chaminade

11-25-14 11:30 a.m. at Lahaina Civic Center, Maui, Hawaii

		lotal	. 3-Ptr		. Ret	ooun	ıds .							
##	Player	FG-FGA	FG-FGA	FT-FTA	Off	Def	Tot	PF	TP	Α	TO	Blk	Stl	Min
33	AUSTIN, Nate	1-1	0-0	2-2	1	6	7	1	4	3	0	0	0	17
41	WORTHINGTON, Luke	2-3	0-0	0-0	1	0	1	1	4	0	1	0	0	8
01	FISCHER, Chase	10-14	10-13	0-0	0	0	0	2	30	3	0	0	1	23
03	HAWS, Tyler	6-7	1-2	6-6	1	0	1	2	19	3	0	0	0	16
05	COLLINSWORTH, Kyle		0-0	6-7	3	5	8	1	14	6	3	0	3	21
02	ELLIS, Jordan	0-0	0-0	0-0	0	2	2	0	0	1	0	0	0	5
10	ANDRUS, Ryan	0-0	0-0	0-0	0	1	1	0	0	0	1	0	0	3
12	SHARP, Josh	0-0	0-0	1-2	1	1	2	2	1	0	0	0	2	7
15	TOOLSON, Jake	3-9	2-5	0-0	0	2	2	0	8	1	0	0	0	12
20	WINDER, Anson	7-11	2-3	2-3	1	7	8	3	18	3	2	1	2	24
23	HALFORD, Skyler	1-4	1-2	0-0	1	0	1	2	3	4	3	0	2	10
24	BARTLEY IV, Frank	0-1	0-1	0-0	0	2	2	2	0	3	1	0	0	11
30	NIXON, Dalton	3-5	0-2	1-1	0	3	3	3	7	1	1	1	0	16
35	NEILSON, Isaac	2-5	1-1	0-0	2	3	5	2	5	0	0	0	0	15
44	KAUFUSI, Corbin	2-4	0-0	4-5	4	2	6	2	8	0	3	2	0	12
	Team				0	1	1							
	Totals	41-74	17-29	22-26	15	35	50	23	121	28	15	4	10	200

FG % 1st Half: 23-37 62.2% 2nd half: 18-37 48.6% Game: 41-74 55.4% 3FG % 1st Half: 14-18 77.8% 2nd half: 3-11 27.3% Game: 17-29 58.6% FT % 1st Half: 6-8 75.0% 2nd half: 16-18 88.9% Game: 22-26 84.6% Deadball Rebounds 0

Chaminade 85 • 2-2

			lotai	. 3=PU			Jour								
##	Player		FG-FGA	FG-FGA	FT-FTA	Off	Def	Tot	PF	TP	Α	TO	Blk	Stl	Min
25	Eteuati, Frankie	f	3-8	0-1	2-4	1	4	5	2	8	1	0	2	0	19
05	Bailey, Lee	g	2-6	1-1	5-6	0	4	4	2	10	2	5	0	2	25
14	Kuany, Kuany	g	5-13	1-3	3-4	1	3	4	3	14	2	2	1	0	29
23	Hu, Kevin	q	2-5	1-2	3-5	0	0	0	4	8	0	2	0	1	14
33	Shastri, Kiran	q	4-11	3-10	5-6	0	2	2	1	16	1	2	1	2	26
01	Boyd, De'Von		1-3	0-1	2-2	0	0	0	0	4	0	0	1	0	6
02	Puʻulei-Auld, Kahanu		2-5	0-1	0-0	1	1	2	2	4	1	1	0	2	11
03	Harper, James		2-6	1-1	1-3	2	2	4	1	6	1	1	0	0	15
10	Mathew, AJ		0-1	0-0	0-0	0	0	0	0	0	1	0	0	1	8
11	Ware, David		6-7	3-3	0-0	1	1	2	3	15	1	1	0	1	18
12	Rosen, Amu		0-0	0-0	0-0	0	1	1	2	0	0	0	0	0	4
15	Sakazaki, Michael		0-2	0-0	0-0	0	1	1	1	0	0	0	0	0	4
22	Louder, Michael		0-2	0-0	0-0	2	0	2	3	0	0	1	1	0	16
24	Pedroso, Oscar		0-3	0-2	0-0	0	0	0	0	0	0	0	0	1	5
	Team					8	3	11							
	Totals		27-72	10-25	21-30	16	22	38	24	85	10	15	- 6	10	200

FG % 1st Half: 14-36 38.9% 2nd half: 13-36 36.1% Game: 27-72 37.5% 3F6 % 1st Half: 8-13 53.8% 2nd half: 3-12 25.0% Game: 12-3 40.0% FT % 1st Half: 8-16 50.0% 2nd half: 13-14 92.9% Game: 21-30 70.0%

Officials: Dick Cartnell, Wally Rutecki, Sean Hull Technical fouls: BYU-None. Chaminade-None. Attendance: 2400 Chase Fischer's 10 3 pointers ties EA Sports Maui Invitational record, tying Notre Dame's Kyle McAlarney (2008) and Chaminade's Christophe Varidel (2013) Fischer's 10 3 pointers also breaks BYU school record of 9 (Jimmer Fredette)

Score by periods	1st	2nd	Total
BYU	66	55	121
Chaminade	43	42	85

Official Basketball Box Score -- Game Totals -- Final Statistics PURDUE vs BYU 11-26-14 12 p.m. at Lahaina Civic Center, Maui, Hawaii

PURDUE 87 • 5-1

			Total	3-Ptr		Rebounds -FTA Off Def Tot P									
##	Player		FG-FGA	FG-FGA	FT-FTA	Off	Def	Tot	PF	TP	Α	то	Blk	Stl	Min
12	Edwards, Vince	f	7-9	3-5	8-9	3	6	9	3	25	2	2	0	0	41
20	Hammons, A.J.	С	5-10	0-1	2-4	2	2	4	4	12	1	3	4	0	20
00	Octeus, Jon	g	4-10	0-2	0-0	2	2	4	4	8	3	2	2	1	34
21	Stephens, Kendall	g	1-9	1-5	1-2	1	4	5	1	4	1	2	1	1	32
35	Davis, Rapheal	g	4-10	0-1	10-11	0	4	4	3	18	1	4	0	2	35
01	Scott, Bryson		0-1	0-0	2-2	0	0	0	0	2	2	0	0	1	6
03	Thompson, P.J.		1-3	1-2	1-2	0	1	1	1	4	1	1	0	1	16
05	Smotherman, Basil		0-0	0-0	0-0	0	0	0	0	0	2	0	0	0	8
31	Mathias, Dakota		1-2	0-1	0-0	0	2	2	3	2	1	0	0	0	11
44	Haas, Isaac		4-5	0-0	4-6	1	1	2	4	12	0	2	1	0	22
	Team					3	4	7				1			
	Totals		27-59	5-17	28-36	12	26	38	23	87	14	17	8	6	225

FG % 1st Half: 14-28 50.0% 2nd half: 10-24 41.7% OT: 3-7 42.9% Game: 27-59 45.8% Deadball 3FG % 1st Half: 3-7 42.9% 2nd half: 2-9 22.2% OT: 0-1 0.0% Game: 5-17 29.4% Rebounds FT % 1st Half: 9-10 90.0% 2nd half: 19-26 73.1% OT: 0-0 0.0% Game: 28-36 73-8% 4.1

RVII 85 a 4-2

Deadball

Rebounds 3

			Total	3-Ptr		Rel	boun	ds .							
#	Player		FG-FGA	FG-FGA	FT-FTA	Off	Def	Tot	PF	TP	Α	TO	Blk	Stl	Mi
3	AUSTIN, Nate	f	2-2	0-0	3-4	3	3	6	5	7	1	0	0	1	2
1	WORTHINGTON, Luke	f	0-1	0-0	3-4	1	2	3	5	3	1	1	0	1	2
1	FISCHER, Chase	g	2-11	2-11	1-2	0	3	3	1	7	2	3	0	1	3
13	HAWS, Tyler	g	9-19	1-3	13-14	0	5	5	0	32	2	2	3	0	40
15	COLLINSWORTH, Kyle	g	3-10	0-1	3-4	1	3	4	4	9	8	4	1	6	4
0	WINDER, Anson		7-9	3-3	1-2	0	1	1	3	18	0	0	0	0	3
3	HALFORD, Skyler		0-1	0-1	0-0	0	0	0	1	0	0	1	0	0	
4	BARTLEY IV, Frank		0-0	0-0	0-0	0	0	0	0	0	0	0	0	0	0
0	NIXON, Dalton		1-2	1-1	0-0	1	0	1	3	3	0	0	0	0	
5	NEILSON, Isaac		2-5	0-1	0-0	1	2	3	4	4	0	0	2	0	1
4	KAUFUSI, Corbin		1-2	0-0	0-2	1	3	4	4	2	0	0	1	0	
	Team					3	0	3							
	Totals		27-62	7-21	24-32	11	22	33	30	85	14	11	7	9	22

FG % 1st Half: 11-29 37.9% 2nd half: 15-28 53.6% OT: 1-5 20.0% Game: 27-62 43.5% Deadball 3FG % 1st Half: 3-10 30.0% 2nd half: 4-10 40.0% OT: 0-1 0.0% Game: 7-21 33.3% Rebounds FT% 1st Half: 10-16 6.5% 2nd half: 12-14 85.7% OT: 2-2 100.0 Game: 24-32 75.0% 5,2

Officials: Dick Cartnell, Wally Rutecki, Ryan Wells Technical fouls: PURDUE-None. BYU-None. Attendance: 2400

Score by periods	1st	2nd	ОТ	Total
PURDUE	40	41	6	87
BYU	35	46	4	85

Official Basketball Box Score -- Game Totals -- Final Statistics Eastern Kentucky vs BYU 11/29/14 7:35 pm at Provo, Utah, Marriott Center

Eastern Kentucky 76 • 4-1, 0-0 Total 3-Ptr

##	Player		FG-FGA	FG-FGA	FT-FTA	Off	Def	Tot	PF	TP	Α	то	Blk	Stil	Min
02	WALDEN, Corey	*	3-9	0-4	9-10	2	0	2	4	15	7	5	0	2	36
05	McGLONE, Isaac	*	1-2	1-2	0-0	0	1	1	4	3	2	1	0	1	24
22	KNIPP, Timmy	*	4-6	2-4	0-0	1	4	5	0	10	1	2	1	1	27
32	POWELL, Ja'Mill	*	7-13	3-5	6-9	1	2	3	4	23	0	2	0	1	28
42	STUTZ, Eric	*	4-5	0-0	2-2	0	1	1	3	10	1	3	0	1	25
03	RICHARDSON, Denzel		1-4	0-1	0-0	1	2	3	0	2	0	2	0	0	17
04	MATTHEWS, Tommy		0-0	0-0	0-0	0	0	0	0	0	0	0	0	0	1
11	BABB-HARRISON, Jayle		2-5	1-3	0-0	0	2	2	2	5	1	2	0	0	14
13	NORL, Daniel		0-0	0-0	0-0	0	0	0	1	0	1	0	0	0	5
23	HOOD, Jonathan		1-4	1-4	0-0	0	0	0	0	3	0	0	0	0	11
33	MUFF, Deverin		1-1	1-1	2-2	0	2	2	2	5	0	0	3	2	12
	Team					0	2	2							
	Totals		24-49	9-24	19-23	5	16	21	20	76	13	17	4	8	200

Rebounds

FG % 1st Half: 11-21 52.4% 2nd half: 13-28 46.4% Game: 24-49 49.0% 3FG % 1st Half: 4-12 33.3% 2nd half: 5-12 41.7% Game: 9-24 37.5% FT % 1st Half: 4-4 10.00. 2nd half: 15-19 78.9% Game: 19-23 82.5% Deadball Rebounds 2

BYU 90 • 5-2, 0-0

			Total	3-Ptr		Rel	ooun	ıds į							
##	Player		FG-FGA	FG-FGA	FT-FTA	Off	Def	Tot	PF	TP	Α	TO	Blk	Stl	Min
01	FISCHER, Chase	*	7-12	4-8	2-3	0	3	3	2	20	2	3	0	0	27
03	HAWS, Tyler	*	10-15	4-8	2-2	2	2	4	1	26	4	2	0	0	31
05	COLLINSWORTH, Kyle	*	3-5	1-1	4-5	1	3	4	2	11	5	4	0	3	23
33	AUSTIN, Nate	*	0-0	0-0	0-0	0	2	2	2	0	1	2	0	1	23
35	NEILSON, Isaac	*	0-1	0-0	0-0	2	1	3	1	0	0	1	0	0	8
02	ELLIS, Jordan		0-0	0-0	0-0	0	0	0	0	0	0	0	0	0	0+
12	SHARP, Josh		0-0	0-0	0-0	0	2	2	1	0	1	1	0	0	11
15	TOOLSON, Jake		0-1	0-1	0-0	0	1	1	1	0	1	0	0	0	6
20	WINDER, Anson		7-11	3-4	2-2	2	3	5	3	19	1	3	0	2	20
23	HALFORD, Skyler		3-8	3-6	0-0	0	2	2	1	9	4	3	0	0	19
24	BARTLEY IV, Frank		2-2	0-0	0-1	2	1	3	1	4	4	0	0	1	14
30	NIXON, Dalton		0-0	0-0	0-0	0	0	0	1	0	1	0	0	0	2
41	WORTHINGTON, Luke		0-0	0-0	1-2	1	1	2	3	1	0	0	0	1	16
	Team					0	1	1							
	Totals		32-55	15-28	11-15	10	22	32	19	90	24	19	0	8	200

FG % 1st Half: 12-24 50.0% 2nd half: 20-31 64.5% Game: 32-55 58.2% 3FG % 1st Half: 5-13 38.5% 2nd half: 10-15 66.7% Game: 15-28 53.6% FT % 1st Half: 3-5 60.0% 2nd half: 8-10 80.0% Game: 11-15 73.3% Deadball Rebounds

Officials: Richard Batsell, Marc Beasley, Casey McClellan Technical fouls: Eastern Kentucky-None. BYU-None. Attendance: 16770

Score by periods	1st	2nd	Total
Eastern Kentucky	30	46	76
BYU	32	58	90

Last FG - EKU 2nd-00:23, BYU 2nd-00:54. Largest lead - EKU by 3 1st-17:36, BYU by 25 2nd-10:45. EKU led for 04:11. BYU led for 31:18. Game was tied for 04:29.

Off 2nd Fast T/O Chance Break Bench 17 5 2 15 22 12 10 33

Score tied - 6 times. Lead changed - 4 times.

Official Basketball Box Score -- Game Totals -- Final Statistics BYU vs Utah State

12/02/14 7:00 pm at Logan, Utah (Dee Glen Smith Spectrum)

BYU 91 • 6-2, 0-0 WCC

			Total	3-Ptr		Rel	oour	ıds ˌ							
##	Player		FG-FGA	FG-FGA	FT-FTA	Off	Def	Tot	PF	TP	Α	TO	Blk	Stl	Min
33	AUSTIN, Nate	f	1-4	0-2	3-4	3	6	9	2	5	1	0	0	1	31
41	WORTHINGTON, Luke	f	2-6	0-0	0-2	3	3	6	4	4	0	0	0	0	25
01	FISCHER, Chase	g	1-9	1-5	0-0	1	2	3	1	3	1	0	0	1	17
03	HAWS, Tyler	g	10-19	3-8	12-13	2	4	6	3	35	2	2	0	1	32
05	COLLINSWORTH, Kyle	g	5-12	0-2	10-10	4	6	10	1	20	4	2	1	3	33
12	SHARP, Josh		1-2	0-0	0-0	1	0	1	0	2	0	0	0	0	9
20	WINDER, Anson		6-10	1-4	4-4	0	3	3	4	17	3	2	0	2	29
23	HALFORD, Skyler		0-2	0-2	4-4	1	3	4	4	4	2	0	0	1	20
24	BARTLEY IV, Frank		0-1	0-1	1-2	0	0	0	0	1	0	0	0	0	2
35	NEILSON, Isaac		0-1	0-1	0-0	0	0	0	0	0	0	0	0	0	1
44	KAUFUSI, Corbin		0-0	0-0	0-0	0	0	0	0	0	0	0	0	0	1
	Team					2	2	4							
	Totals		26-66	5-25	34-39	17	29	46	19	91	13	6	1	9	200

FG % 1st Half: 11-33 33.3% 2nd half: 15-33 45.5% Game: 26-66 39.4% 37G % 1st Half: 2-9 22.2% 2nd half: 3-16 18.8% Game: 5-25 20.0% FT % 1st Half: 7-9 77.8% 2nd half: 27-30 90.0% Game: 34-39 87.2%

Utah State 81 • 3-3, 0-0 MW

		Total	. 3-Ptr		Rel	oour	ıds							
##	Player	FG-FGA	FG-FGA	FT-FTA	Off	Def	Tot	PF	TP	Α	TO	Blk	Stl	Min
13	COLLETTE, David f	4-6	0-0	4-8	2	3	5	5	12	0	2	0	0	16
14	MOORE, Jalen f	4-13	1-2	6-8	4	7	11	1	15	0	0	1	1	36
02	PERKINS, Darius	8-12	3-6	2-3	0	2	2	4	21	3	5	0	2	27
24	McGLASTON, Jojo	1-9	1-3	1-2	0	5	5	5	4	1	2	0	0	28
34	SMITH, Chris	7-10	3-5	8-9	0	3	3	3	25	4	1	0	1	37
01	NOMA'AEA, Viko	0-0	0-0	0-0	0	0	0	0	0	0	0	0	0	1
03	ORCHARD, Sam	0-1	0-0	0-0	0	1	1	0	0	0	0	0	0	4
05	PEARRE, Julion	0-3	0-0	0-0	0	0	0	1	0	1	2	0	0	11
20	BOLTON, Henry	0-0	0-0	0-0	0	1	1	2	0	2	0	0	0	11
30	HARRIS, Sean	2-3	0-0	0-0	1	1	2	3	4	1	1	1	0	22
50	JONES, Elston	0-0	0-0	0-0	0	1	1	2	0	1	0	0	0	7
	Team				0	2	2				2			
	Totals	26-57	8-16	21-30	7	26	33	26	81	13	15	2	4	200

Officials: R - Mike Reid, U1 - Daron White, U2 - Brett Nansel Technical fouls: BYU-HAWS, Tyler. Utah State-McGLASTON, Jojo. Attendance: 10270

Score by periods	1st	2nd	Total
BYU	31	60	91
Utah State	32	49	81

Last FG - BYU 2nd-03:17, USU 2nd-00:25. Largest lead - BYU by 14 2nd-03:17, USU by 5 2nd-19:09. BYU led for 22:42. USU led for 12:05. Game was tied for 05:13.

Points Paint BYU 26 USU 26 Off 2nd Fast T/O Chance Break 18 18 11 4 8 2

Score tied - 6 times. Lead changed - 11 times.

BYU BASKETBALL 2014-15 BOX SCORES

Official Basketball Box Score -- Game Totals -- Final Statistics Hawaii vs BYU

12/06/14 4:05 pm at Salt Lake City, EnergySolutions Arena

Hawaii 70 • 7-3, 0-0

			Total	3-Ptr		Rel	ooun	ds							
##	Player		FG-FGA	FG-FGA	FT-FTA	Off	Def	Tot	PF	TP	Α	TO	Blk	Stl	Min
01	Nevels, Garrett	*	4-11	2-6	2-2	0	3	3	2	12	1	1	0	0	29
05	Bobbitt, Roderick	*	5-12	0-3	5-7	2	2	4	4	15	7	4	0	5	33
11	Smith, Quincy	*	1-5	0-0	2-2	1	2	3	1	4	1	1	0	1	26
23	Valdes, Aaron	*	8-14	2-2	6-8	3	4	7	4	24	2	2	0	1	33
25	Thomas, Mike	*	4-9	0-0	0-0	2	3	5	4	8	1	0	1	4	26
00	Fleming, Isaac		3-10	1-4	0-0	0	2	2	1	7	3	3	0	1	24
02	Filipovich, Niko		0-1	0-1	0-0	0	1	1	1	0	0	0	0	0	4
03	Jawato, Brandon		0-2	0-2	0-0	0	0	0	1	0	0	0	0	0	7
15	Jovanovic, Stefan		0-2	0-0	0-1	0	2	2	2	0	1	1	1	1	18
	Team					1	2	3							
	Totals		25-66	5-18	15-20	9	21	30	20	70	16	12	2	13	200

FG % 1st Half: 12-32 37.5% 2nd half: 13-34 38.2% Game: 25-66 37.9% Game 1st Half: 4-10 40.0% 2nd half: 13-16 81.3% Game: 5-18 27.8% Game: 5-18 27.8% Game: 15-20 75.0%

Deadball

BYU 90 • 7-2, 0-0

			Total	3-Ptr		Rel	bour	ıds							
##	Player		FG-FGA	FG-FGA	FT-FTA	Off	Def	Tot	PF	TP	Α	TO	Blk	Stl	Min
01	FISCHER, Chase	*	6-11	4-9	4-5	1	4	5	2	20	5	3	0	3	32
03	HAWS, Tyler	*	9-17	2-5	10-10	2	5	7	2	30	1	1	0	1	34
05	COLLINSWORTH, Kyle	*	8-14	1-2	2-4	2	10	12	1	19	10	6	2	1	35
33	AUSTIN, Nate	*	0-0	0-0	0-0	0	4	4	1	0	0	0	0	0	10
41	WORTHINGTON, Luke	*	0-1	0-0	0-0	0	1	1	3	0	0	0	0	0	12
02	ELLIS, Jordan		0-0	0-0	0-0	0	0	0	0	0	1	1	0	0	1
10	ANDRUS, Ryan		0-1	0-0	0-0	1	0	1	0	0	0	0	0	0	1
12	SHARP, Josh		1-1	0-0	0-0	0	0	0	1	2	0	0	0	0	2
15	TOOLSON, Jake		0-0	0-0	0-0	1	1	2	0	0	0	0	0	0	7
20	WINDER, Anson		4-10	2-6	1-2	1	4	5	3	11	6	2	1	2	31
23	HALFORD, Skyler		0-2	0-1	2-2	0	2	2	3	2	0	1	0	0	10
24	BARTLEY IV, Frank		0-1	0-1	2-2	0	1	1	1	2	0	1	0	0	6
30	NIXON, Dalton		0-1	0-0	0-0	0	1	1	1	0	0	0	0	0	2
35	NEILSON, Isaac		0-0	0-0	0-0	2	0	2	0	0	0	2	0	0	1
44	KAUFUSI, Corbin		1-1	0-0	2-2	2	2	4	3	4	0	2	0	1	16
	Team					1	1	2							
	Totals		29-60	9-24	23-27	13	36	49	21	90	23	19	3	8	200

FG % 1st Half: 14-34 41.2% 2nd half: 15-26 57.7% Game: 29-60 48.3% 3FG % 1st Half: 4-14 28.6% 2nd half: 5-10 50.0% Game: 9-24 37.5% FT % 1st Half: 5-6 83.3% 2nd half: 18-21 85.7% Game: 23-27 85.2%

Deadball Rebounds

Officials: Frank Harvey, Nate Harris, Scott Brown Technical fouls: Hawaii-None. BYU-None. Attendance: 13623

Score by periods	1s	t 2nd	Total
Hawaii	30	40	70
BYU	37	53	90

Last FG - UH 2nd-00:26, BYU 2nd-00:21. Largest lead - UH by 9 1st-06:23, BYU by 24 2nd-01:44. UH led for 10:24. BYU led for 27:30. Game was tied for 02:06. | In Off 2nd Fast | Points | Paint | T/O | Chance | Break | Bench | UH | 38 | 22 | 11 | 4 | 7 | BYU | 34 | 12 | 14 | 16 | 21 |

Score tied - 3 times. Lead changed - 5 times.

Official Basketball Box Score -- Game Totals -- Final Statistics Utah vs BYU 12/10/14 7:05 pm at Provo, Utah, Marriott Center

Utah 65 • 7-1, 0-0

			Total	3-Ptr		Rel	bour	ıds							
##	Player		FG-FGA	FG-FGA	FT-FTA	Off	Def	Tot	PF	TP	Α	TO	Blk	Stl	Min
11	TAYLOR, Brandon	*	1-7	1-6	0-2	0	2	2	1	3	2	1	0	1	28
20	REYES, Chris	*	2-2	0-0	0-0	0	1	1	0	4	0	0	1	0	13
25	OGBE, Kenneth	*	2-5	0-0	3-3	1	3	4	1	7	1	1	0	0	22
42	POELTL, Jakob	*	3-5	0-0	0-3	1	6	7	1	6	0	4	2	0	27
55	WRIGHT, Delon	*	6-10	0-3	6-7	2	9	11	1	18	3	4	2	2	37
00	CHAPMAN, Brekkott		3-5	0-0	2-2	2	2	4	4	8	0	0	0	2	13
01	WRIGHT, Isaiah		1-2	0-1	0-0	0	0	0	1	2	1	1	0	0	8
14	TUCKER, Dakarai		1-6	1-4	2-4	0	6	6	1	5	1	2	1	0	27
31	BACHYNSKI, Dallin		0-1	0-0	5-6	1	1	2	1	5	0	1	0	0	16
35	KUZMA, Kyle		3-5	0-0	1-3	0	1	1	3	7	1	1	0	0	9
	Team					2	3	5							
	Totals		22-48	2-14	19-30	9	34	43	14	65	9	15	6	5	200
	Totals		122 10	2 17	15 50	, ,	5 1	13	1 4-7	05	_	13	U	٦,	

Deadball Rebounds

BYU 61 • 7-3, 0-0

			local	. J=PU		. Rei	Jour	ius .							
##	Player		FG-FGA	FG-FGA	FT-FTA	Off	Def	Tot	PF	TP	Α	TO	Blk	StI	Min
01	FISCHER, Chase	*	1-5	1-5	0-0	0	0	0	4	3	1	1	0	0	22
03	HAWS, Tyler	*	9-22	3-5	2-3	2	6	8	3	23	1	2	1	0	39
05	COLLINSWORTH, Kyle	*	7-15	1-2	2-5	1	8	9	2	17	5	2	1	1	38
33	AUSTIN, Nate	*	0-0	0-0	0-0	0	0	0	0	0	0	0	0	0	0+
41	WORTHINGTON, Luke	*	0-1	0-0	2-2	1	1	2	2	2	1	1	0	1	12
12	SHARP, Josh		0-1	0-0	0-0	0	0	0	2	0	0	0	1	0	7
20	WINDER, Anson		4-8	2-5	0-0	2	2	4	3	10	2	0	0	2	32
23	HALFORD, Skyler		1-4	0-1	0-0	0	2	2	0	2	2	0	0	3	12
24	BARTLEY IV, Frank		1-3	0-1	0-0	1	0	1	1	2	0	1	0	0	10
35	NEILSON, Isaac		0-3	0-1	0-0	0	0	0	1	0	0	0	0	0	10
44	KAUFUSI, Corbin		1-3	0-0	0-0	1	0	1	3	2	0	0	0	1	18
	Team					2	2	4							
	Totals		24-65	7-20	6-10	10	21	31	21	61	12	7	3	8	200

FG % 1st Half: 12-28 42.9% 2nd half: 12-37 32.4% Game: 24-65 36.9% 3FG % 1st Half: 3-8 37.5% 2nd half: 4-12 33.3% Game: 7-20 35.0% FT% 1st Half: 4-6 6.7% 2nd half: 2-4 50.0% Game: 6-10 60.0%

Deadball Rebounds

Officials: Michael Reed, Michael Irving, Rick Batsell Technical fouls: Utah-None. BYU-None. Attendance: 20900

Score by periods	1st	2nd	Total
Utah	30	35	65
BYU	31	30	61

Last FG - UTAH 2nd-03:42, BYU 2nd-00:18. Largest lead - UTAH by 13 1st-10:18, BYU by 4 2nd-18:04. UTAH led for 33:50. BYU led for 04:00. Game was tied for 01:57. In Off 2nd Fast
ts Paint T/O Chance Break Bench
H 32 13 7 6 27
J 26 24 10 8 16

Score tied - 2 times. Lead changed - 3 times.

Official Basketball Box Score -- Game Totals -- Final Statistics BYU vs Weber State

BYU vs Weber State 12/13/14 7:05 p.m. at Ogden, Utah (Dee Events Center)

BYU 76 • 8-3

			Total	3-PLF		Rei	our	ius .							
##	Player		FG-FGA	FG-FGA	FT-FTA	Off	Def	Tot	PF	TP	Α	TO	Blk	Stl	Min
03	HAWS, Tyler	f	5-10	1-2	8-10	2	5	7	1	19	5	4	0	1	31
35	NEILSON, Isaac	f	5-9	4-5	1-2	1	5	6	4	15	0	0	1	2	26
41	WORTHINGTON, Luke	С	0-2	0-0	2-2	0	1	1	4	2	0	1	0	1	18
01	FISCHER, Chase	g	4-8	4-7	1-2	0	0	0	3	13	4	1	0	0	33
05	COLLINSWORTH, Kyle	g	1-2	0-0	0-0	0	2	2	4	2	2	4	0	1	19
20	WINDER, Anson		4-7	1-3	0-1	0	5	5	2	9	2	1	0	1	25
23	HALFORD, Skyler		2-3	1-1	0-0	2	3	5	2	5	3	1	0	1	20
24	BARTLEY IV, Frank		0-0	0-0	0-0	0	0	0	0	0	0	0	0	0	1
30	NIXON, Dalton		2-2	1-1	0-0	1	3	4	1	5	0	0	0	0	13
44	KAUFUSI, Corbin		2-3	0-0	2-2	2	2	4	4	6	0	4	0	1	14
	Team					0	0	0							
	Totals		25-46	12-19	14-19	8	26	34	25	76	16	16	1	8	200

FG % 1st Half: 12-21 57.1% 2nd half: 13-25 52.0% Game: 25-46 54.3% 3FG % 1st Half: 8-10 80.0% 2nd half: 4-9 44.4% Game: 12-19 63.2% FT % 1st Half: 7-9 77.8% 2nd half: 7-10 70.0% Game: 14-19 73.2%

Deadball Rebounds 2

Deadball Rebounds 2

Weber State 60 • 3-5

			lotal	3-Ptr		Re	ooun	ids _							
##	Player		FG-FGA	FG-FGA	FT-FTA	Off	Def	Tot	PF	TP	Α	TO	Blk	Stl	Min
21	BOLOMBOY, Joel	f	2-6	0-1	5-6	3	4	7	0	9	1	1	1	0	31
35	HILL, Kyndahl	f	2-3	2-2	2-2	0	3	3	4	8	1	3	1	2	22
45	HAJEK, James	С	5-7	0-0	1-2	2	2	4	4	11	0	0	0	0	24
23	GITTENS, Richaud	g	3-9	0-1	0-0	0	3	3	2	6	1	3	0	1	31
30	SENGLIN, Jeremy	g	4-9	1-5	7-10	1	2	3	2	16	5	2	0	2	38
02	JOHNSON-COSTON, J.		2-8	0-0	0-0	2	0	2	2	4	0	1	0	1	19
03	HUNTER, Hayden		0-2	0-0	0-0	0	1	1	0	0	1	0	0	0	11
11	GOLDEN, Chris		1-7	0-3	4-4	0	1	1	3	6	2	0	0	0	21
22	RICHARDSON, Ryan		0-0	0-0	0-0	0	0	0	0	0	0	0	0	0	3
	Team					1	0	1							
	Totals		19-51	3-12	19-24	9	16	25	17	60	11	10	2	6	200

FG % 1st Half: 9-25 36.0% 2nd half: 10-26 38.5% Game: 19-51 37.3% 3FG % 1st Half: 1-6 16.7% 2nd half: 2-6 33.3% Game: 3-12 25.0% FT% 1st Half: 6-10 60.0% 2nd half: 13-14 92.9% Game: 19-24 79.2%

Officials: Brett Nansel, Wilson Holland, Michael Rapp Technical fouls: BYU-None. Weber State-None. Attendance: 10122

Score by periods	1st	2nd	Total
BYU	39	37	76
Weber State	25	35	60

Last FG - BYU 2nd-00:38, WSU 2nd-00:19. Largest lead - BYU by 20 2nd-03:59, WSU None. BYU led for 38:56. WSU led for 00:00. Game was tied for 01:04.

Points BYU WSII	In Paint 14	Off T/O 21	2nd Chance 7	Fast Break 0	Bench 25
WSU	30	15	7	0	10

Score tied - 0 times. Lead changed - 0 times.

Official Basketball Box Score -- Game Totals -- Final Statistics Stanford vs BYU

12/20/14 9:05 pm at Provo, Utah, Marriott Center

Stanford 77 • 6-3, 0-0

			Total	3-Ptr		Rel	oour	ıds							
##	Player		FG-FGA	FG-FGA	FT-FTA	Off	Def	Tot	PF	TP	Α	TO	Blk	Stl	Min
04	Nastic, Stefan	*	8-14	0-0	4-4	3	6	9	4	20	1	3	0	0	33
05	Randle, Chasson	*	9-23	4-7	2-3	1	4	5	3	24	5	1	0	2	39
11	Pickens, Dorian	*	0-1	0-0	0-0	1	0	1	1	0	1	0	0	0	10
21	Brown, Anthony	*	3-7	0-3	0-0	0	6	6	3	6	2	5	0	1	30
22	Travis, Reid	*	7-11	0-0	1-2	4	2	6	2	15	2	3	1	2	26
01	Sanders, Christian		2-3	1-2	0-1	0	0	0	2	5	2	0	0	0	10
02	Cartwright, Robert		0-1	0-1	0-0	1	1	2	3	0	3	1	0	0	20
10	Humphrey, Michael		0-0	0-0	0-0	0	1	1	2	0	0	0	0	0	1
15	Allen, Marcus		0-0	0-0	0-0	0	1	1	2	0	0	0	0	0	4
25	Allen, Rosco		3-6	1-2	0-0	1	3	4	2	7	3	1	1	0	25
30	Verhoeven, Grant		0-0	0-0	0-0	0	0	0	0	0	1	0	0	0	2
	Team					0	1	1							
	Totals		32-66	6-15	7-10	11	25	36	24	77	20	14	2	5	200

FG % 1st Half: 16-33 48.5% 2nd half: 16-33 48.5% Game: 32-66 48.5% 15t Half: 1-4 25.0% 2nd half: 5-11 45.5% Game: 6-15 40.0% FT % 1st Half: 2-2 100.0 2nd half: 5-8 62.5% Game: 7-10 70.0%

Deadba Rebound

BYU 79 • 9-3, 0-0

			Total	3-Ptr		Reb	ooun	ıds ˌ							
##	Player		FG-FGA	FG-FGA	FT-FTA	Off	Def	Tot	PF	TP	Α	TO	Blk	Stl	Min
01	FISCHER, Chase	*	6-14	2-6	2-2	1	0	1	1	16	3	3	0	2	31
03	HAWS, Tyler	*	8-15	3-7	5-7	1	2	3	1	24	4	0	0	0	33
05	COLLINSWORTH, Kyle	*	6-12	0-0	3-4	3	7	10	3	15	7	5	0	2	34
35	NEILSON, Isaac	*	2-5	0-1	2-2	2	4	6	3	6	0	1	2	0	23
41	WORTHINGTON, Luke	*	1-1	0-0	3-4	1	1	2	3	5	0	1	0	0	23
15	TOOLSON, Jake		0-0	0-0	0-0	0	0	0	1	0	0	0	0	0	3
20	WINDER, Anson		3-8	1-5	6-10	0	4	4	0	13	2	2	0	0	27
23	HALFORD, Skyler		0-3	0-1	0-0	0	0	0	0	0	0	0	0	0	10
30	NIXON, Dalton		0-3	0-1	0-0	3	1	4	0	0	1	0	0	0	8
44	KAUFUSI, Corbin		0-0	0-0	0-0	0	2	2	2	0	0	0	1	0	8
	Team					4	3	7							
	Totals		26-61	6-21	21-29	15	24	39	14	79	17	12	3	4	200

FG % 1st Half: 14-32 43.8% 2nd half: 12-29 41.4% Game: 26-61 42.6% 3FG % 1st Half: 4-13 30.8% 2nd half: 2-8 25.0% Game: 21-28.6% FT% 1st Half: 4-5 80.0% 2nd half: 17-24 70.8% Game: 21-29 72.4%

Rebounds

Officials: Michael Irving, Gregory Nixon, Tom Nally Technical fouls: Stanford-None. BYU-None. Attendance: 13247

Score by periods	1st	2nd	Total
Stanford	35	42	77
BYU	36	43	79

Last FG - STAN 2nd-00:53, BYU 2nd-03:41. Largest lead - STAN by 2 2nd-16:51, BYU by 13 2nd-04:54. STAN led for 01:23. BYU led for 37:24. Game was tied for 01:09. | In Off 2nd Fast | Points Paint 7/0 Chance Break Bench | STAN 28 13 13 5 12 | BYU 30 22 25 9 13

Score tied - 4 times. Lead changed - 8 times. **BYU BASKETBALL 2014-15 BOX SCORES**

Official Basketball Box Score -- Game Totals -- Final Statistics 12/23/14 12:05 pm at Provo, Utah, Marriott Center

UMass 71 • 6-6, 0-0

			Total	3-Ptr		6-8 3 6 9 5 16 0 2 1-3 0 5 5 4 7 3 2 0-0 0 1 1 4 9 4 3 0-0 0 4 4 3 11 3 2 3-4 5 5 10 2 11 0 3 2-2 0 0 0 0 1 1 0 0 0 0-0 0 1 1 0 0 0 0 0-0 0 2 2 3 3 1 1									
##	Player		FG-FGA	FG-FGA	FT-FTA	Off	Def	Tot	PF	TP	Α	TO	Blk	Stl	Min
01	ESHO, Maxie	*	5-7	0-0	6-8	3	6	9	5	16	0	2	0	0	28
02	GORDON, Derrick	*	3-8	0-1	1-3	0	5	5	4	7	3	2	0	1	40
04	HINDS, Jabarie	*	4-8	1-3	0-0	0	1	1	4	9	4	3	0	1	23
12	DAVIS, Trey	*	4-14	3-10	0-0	0	4	4	3	11	3	2	1	3	39
25	LALANNE, Cady	*	4-7	0-1	3-4	5	5	10	2	11	0	3	2	0	39
00	CLARK, Donte		6-12	0-4	2-2	0	3	3	3	14	3	2	0	2	29
11	BERGANTINO, Tyler		0-0	0-0	0-0	0	0	0	1	0	0	0	0	0	6
13	COLEMAN, Zach		0-2	0-2	0-0	0	1	1	0	0	0	0	0	0	8
23	ANDERSON, C.J.		1-1	1-1	0-0	0	2	2	3	3	1	1	0	1	13
	Team					0	1	1							
	Totals		27-59	5-22	12-17	8	28	36	25	71	14	15	3	8	225

FG % 1st Half: 10-27 37.0% 2nd half: 14-22 63.6% OT: 3-10 30.0% Game: 27-59 45.8% Deadball 3FG % 1st Half: 3-14 21.4% 2nd half: 0-2 0.0% OT: 2-6 33.3% Game: 5-22 22.7% Rebounds FT % 1st Half: 7-8 87-5% 2nd half: 4-7 57.1% OT: 1-2 50.0% Game: 12-17 70.6% 2

Total 2 Dtv

BYU 77 • 10-3.0-0

			IULai	J-F U		I.C.	Jour	ius .							
##	Player		FG-FGA	FG-FGA	FT-FTA	Off	Def	Tot	PF	TP	Α	TO	Blk	Stl	Min
01	FISCHER, Chase	*	3-12	2-8	0-0	0	1	1	1	8	2	1	0	2	35
03	HAWS, Tyler	*	2-9	0-3	0-1	0	3	3	0	4	2	0	0	0	27
05	COLLINSWORTH, Kyle	*	5-12	0-0	8-11	5	10	15	2	18	4	3	0	3	39
35	NEILSON, Isaac	*	2-4	0-2	0-0	2	3	5	1	4	0	2	1	1	14
41	WORTHINGTON, Luke	*	1-3	0-0	0-0	1	1	2	2	2	1	1	1	0	24
02	ELLIS, Jordan		0-0	0-0	0-0	0	0	0	0	0	0	0	0	0	0+
15	TOOLSON, Jake		0-0	0-0	0-0	0	0	0	0	0	0	0	0	0	2
20	WINDER, Anson		7-13	3-7	8-10	1	4	5	2	25	0	1	0	1	31
23	HALFORD, Skyler		1-2	0-0	6-6	0	1	1	1	8	1	2	0	0	11
24	BARTLEY IV, Frank		0-0	0-0	2-2	1	2	3	0	2	1	1	0	0	13
30	NIXON, Dalton		0-2	0-1	0-0	0	1	1	1	0	1	1	0	1	8
44	KAUFUSI, Corbin		2-2	0-0	2-2	1	0	1	3	6	0	0	1	2	21
	Team					2	1	3							
	Totals		23-59	5-21	26-32	13	27	40	13	77	12	12	3	10	225

FG % 1st Half: 13-34 38.2% 2nd half: 8-22 36.4% OT: 2-3 66.7% Game: 23-59 39.0% Deadball 3FG % 1st Half: 2-1 18.2% 2nd half: 3-9 33.3% OT: 0-1 0.0% Game: 5-21 23.8% Rebounds FT% 1st Half: 4-4 10.00 2nd half: 11-16 68.8% OT: 11-12 91.7% Game: 26-32 81.3% 1

Officials: Frank Harvey, Glen Mayberry, Klaus Endrissat Technical fouls: UMass-None. BYU-None. Attendance: 15789 Overtime

Score by periods	1st	2nd	ОТ	Total
UMass	30	32	9	71
BYU	32	30	15	77
,				

Last FG - UMASS OT-00:05, BYU OT-00:56. Largest lead - UMASS by 7 1st-12:32, BYU by 7 OT-00:12. UMASS led for 19:14. BYU led for 18:00. Game was tied for 07:42.

Off 2nd Fast T/O Chance Break Bench 15 14 10 17 18 14 6 41

Score tied - 14 times. Lead changed - 18 times.

Official Basketball Box Score -- Game Totals -- Final Statistics Gonzaga vs BYU 12/27/14 4:05 pm at Provo, Utah, Marriott Center

Gonzaga 87 • 12-1, 1-0

			Total	3-Ptr		Rebounds									
##	Player		FG-FGA	FG-FGA	FT-FTA	Off	Def	Tot	PF	TP	Α	TO	Blk	Stl	Min
04	PANGOS, Kevin	*	6-11	5-8	4-6	1	1	2	5	21	7	1	0	2	38
05	BELL JR., Gary	*	1-5	1-3	0-1	0	7	7	3	3	3	2	1	1	23
22	WESLEY, Byron	*	5-12	0-1	5-6	2	8	10	3	15	3	0	0	2	29
24	KARNOWSKI, Przemek	*	4-6	0-0	1-2	2	8	10	4	9	3	2	1	0	33
33	WILTJER, Kyle	*	11-23	2-5	0-0	4	1	5	1	24	2	0	1	0	31
00	MELSON, Silas		3-5	0-1	0-0	0	1	1	2	6	0	1	0	1	8
03	DRANGINIS, Kyle		1-2	0-1	5-5	0	3	3	0	7	4	2	0	1	24
11	SABONIS, Domantas		1-1	0-0	0-1	0	0	0	3	2	0	2	0	0	14
	Team					1	1	2							
	Totals		32-65	8-19	15-21	10	30	40	21	87	22	10	3	7	200

FG % 1st Half: 17-34 50.0% 2nd half: 15-31 48.4% Game: 32-65 49.2% 3F6 % 1st Half: 2-9 22.2% 2nd half: 6-10 60.0% Game: 8-19 42.1% FT % 1st Half: 7-10 70.0% 2nd half: 8-11 72.7% Game: 15-21 71.2%

BYU 80 • 10-4, 0-1

о.	0 00 4 10-4, 0-1														
			Total	3-Ptr		Rel	bour	ıds							
##	Player		FG-FGA	FG-FGA	FT-FTA	Off	Def	Tot	PF	TP	Α	TO	Blk	Stl	Min
01	FISCHER, Chase	*	2-7	1-6	3-4	1	1	2	2	8	1	2	0	0	19
03	HAWS, Tyler	*	4-12	0-3	9-9	0	4	4	1	17	1	0	0	0	33
)5	COLLINSWORTH, Kyle	*	5-11	1-2	2-3	2	8	10	1	13	10	4	0	1	31
35	NEILSON, Isaac	*	0-1	0-1	0-0	0	1	1	1	0	0	1	0	0	8
41	WORTHINGTON, Luke	*	0-1	0-0	2-2	1	1	2	5	2	0	0	0	1	15
15	TOOLSON, Jake		1-3	1-3	0-0	0	3	3	1	3	0	0	0	1	15
20	WINDER, Anson		5-14	0-4	7-8	0	3	3	2	17	0	2	0	1	34
23	HALFORD, Skyler		3-4	3-4	0-0	0	1	1	0	9	0	1	0	0	12
24	BARTLEY IV, Frank		1-2	1-2	3-3	1	2	3	1	6	1	1	0	0	11
44	KAUFUSI, Corbin		2-3	0-0	1-2	3	2	5	4	5	0	1	0	0	22
	Team					0	1	1							
	Totals		23-58	7-25	27-31	8	27	35	18	80	13	12	0	4	200

FG % 1st Half: 14-30 46.7% 2nd half: 9-28 32.1% Game: 23-58 39.7% 3FG % 1st Half: 5-12 41.7% 2nd half: 2-13 15.4% Game: 7-25 28.0% FT % 1st Half: 10-10 10.00 2nd half: 17-21 81.0% Game: 27-31 87.1% Deadball Rebounds

Officials: Michael Greenstein, Tommy Nunez, Deldre Carr Technical fouls: Gonzaga-None. BYU-None. Attendance: 20900 Marriott Center sold out.

Score by periods	1st	2nd	Total
Gonzaga	43	44	87
BYU	43	37	80

Last FG - GON 2nd-01:04, BYU 2nd-00:18. Largest lead - GON by 16 1st-09:06, BYU by 6 2nd-15:28. GON led for 30:28. BYU led for 06:45. Game was tied for 02:47.

Off 2nd Fast T/O Chance Break 13 13 6 11 9 6

Score tied - 6 times. Lead changed - 6 times.

Official Basketball Box Score -- Game Totals -- Final Statistics Portland vs BYU

12/29/14 7:05 pm at Provo, Utah, Marriott Center

Portland 88 • 10-4, 1-1

1 ordana 00 v 10 4/ 1 1															
			Total	3-Ptr		Rel	ooun	ds							
##	Player		FG-FGA	FG-FGA	FT-FTA	Off	Def	Tot	PF	TP	Α	TO	Blk	Stl	Min
01	PRESSLEY, Bryce	*	4-10	2-4	0-0	1	3	4	3	10	5	1	0	0	29
02	WINTERING, Alec	*	6-12	3-3	15-17	0	3	3	2	30	3	4	0	1	35
12	VAN DER MARS, Thoma	*	4-6	0-0	2-2	0	4	4	1	10	0	1	1	0	25
14	BARKER, Riley	*	5-6	0-0	0-0	3	5	8	5	10	1	0	3	2	24
52	GERUN, Volodymyr	*	6-10	0-0	2-2	2	3	5	4	14	1	3	0	0	27
05	TYSON, D'Marques		0-5	0-5	0-0	0	0	0	2	0	1	1	0	0	8
10	TODD, Jason		2-5	1-3	0-0	1	4	5	2	5	7	2	0	1	25
11	SHARP, Bobby		3-9	3-8	0-0	0	2	2	5	9	1	1	0	0	24
15	HARTWICH, Philipp		0-0	0-0	0-0	0	0	0	0	0	0	0	0	0	0+
24	TAYLOR, Gabe		0-0	0-0	0-0	0	0	0	1	0	0	0	0	0	3
	Team					3	2	5							
	Totals		30-63	9-23	19-21	10	26	36	25	88	19	13	4	4	200

FG % 1st Half: 11-27 40.7% 2nd half: 19-36 52.8% Game: 30-63 47.6% 3FG % 1st Half: 2-9 22.2% 2nd half: 7-14 50.0% Game: 9-23 39.1% FT % 1st Half: 13-14 92.9% 2nd half: 6-7 85.7% Game: 19-21 90.5%

BYU 97 • 11-4, 1-1

Total 3-Ptr Rebounds															
			Total	3-Ptr		Rel	boun	ds							
##	Player		FG-FGA	FG-FGA	FT-FTA	Off	Def	Tot	PF	TP	Α	TO	Blk	Stl	Min
01	FISCHER, Chase	*	5-7	2-3	4-4	1	2	3	2	16	2	2	0	2	27
03	HAWS, Tyler	*	8-20	1-5	7-8	1	4	5	2	24	6	1	0	2	35
05	COLLINSWORTH, Kyle	*	6-8	0-0	9-13	4	4	8	2	21	4	2	2	2	32
20	WINDER, Anson	*	10-14	2-4	0-0	0	2	2	2	22	3	2	0	2	30
41	WORTHINGTON, Luke	*	0-2	0-0	0-0	0	2	2	3	0	0	0	0	0	20
15	TOOLSON, Jake		0-2	0-2	0-0	0	2	2	0	0	0	0	0	0	9
23	HALFORD, Skyler		3-10	2-6	4-5	1	4	5	4	12	6	1	0	1	23
24	BARTLEY IV, Frank		0-0	0-0	0-0	0	0	0	0	0	0	0	0	0	0+
30	NIXON, Dalton		0-1	0-1	0-0	0	0	0	2	0	0	0	0	0	4
35	NEILSON, Isaac		0-0	0-0	0-0	0	0	0	0	0	0	0	0	0	2
44	KAUFUSI, Corbin		1-1	0-0	0-1	2	3	5	4	2	1	0	0	0	18
	Team					2	1	3							
	Totals		33-65	7-21	24-31	11	24	35	21	97	22	8	2	9	200

FG % 1st Half: 14-31 45.2% 2nd half: 19-34 55.9% Game: 33-65 50.8% 3FG % 1st Half: 4-14 28.6% 2nd half: 3-7 42.9% Game: 7-21 33.3% FT % 1st Half: 11-14 78.6% 2nd half: 13-17 76.5% Game: 24-31 77.4%

Deadball Rebounds 2

Officials: Michael Irving, Richard Batsell, Brett Nansel Technical fouls: Portland-None. BYU-None. Attendance: 17452

Score by periods	1st	2nd	Total
Portland	37	51	88
BYU	43	54	97
610	13	51	_

Last FG - POR 2nd-00:06, BYU 2nd-00:46. Largest lead - POR by 5 1st-13:26, BYU by 22 2nd-10:10. POR led for 03:11. BYU led for 36:05. Game was tied for 00:28.

Off 2nd Fast T/O Chance Break Bench 6 6 0 14 22 12 16 14

Score tied - 0 times. Lead changed - 2 times.

Official Basketball Box Score -- Game Totals -- Final Statistics BYU vs Santa Clara

Total 3-Ptr

01/01/15 2 pm at Leavey Center, Santa Clara, Calif.

BYU 81 • 12-4, 2-1 WCC

		local	3-PU		. Rei	Journ	ius .							
##	Player	FG-FGA	FG-FGA	FT-FTA	Off	Def	Tot	PF	TP	Α	то	Blk	Stl	Min
41	WORTHINGTON, Luke f	2-3	0-0	0-0	1	2	3	3	4	0	0	0	0	16
01	FISCHER, Chase g	4-9	2-5	4-4	0	3	3	1	14	3	3	0	0	27
03	HAWS, Tyler g	5-9	0-2	4-5	1	2	3	0	14	3	1	0	1	24
05	COLLINSWORTH, Kyle g	3-9	0-0	2-2	4	11	15	1	8	6	2	0	3	29
20	WINDER, Anson g	3-8	2-7	0-1	0	3	3	2	8	0	2	0	0	17
02	ELLIS, Jordan	0-0	0-0	0-0	0	0	0	0	0	1	0	0	1	4
10	ANDRUS, Ryan	1-2	0-0	0-0	0	0	0	0	2	0	0	0	0	3
12	SHARP, Josh	0-1	0-0	0-0	0	2	2	1	0	1	0	0	0	6
15	TOOLSON, Jake	3-5	2-4	0-0	0	1	1	2	8	2	0	0	1	16
23	HALFORD, Skyler	2-3	2-3	2-2	0	0	0	0	8	1	1	0	0	12
24	BARTLEY IV, Frank	2-2	0-0	2-2	0	1	1	0	6	0	0	1	0	6
30	NIXON, Dalton	0-1	0-1	4-4	0	4	4	0	4	1	0	0	0	18
35	NEILSON, Isaac	0-1	0-0	1-2	1	1	2	2	1	0	0	0	0	8
44	KAUFUSI, Corbin	0-0	0-0	4-6	1	5	6	5	4	0	1	2	1	14
	Team				1	1	2							
	Totals	25-53	8-22	23-28	9	36	45	17	81	18	10	3	7	200

Rehounds

FG % 1st Half: 15-28 53.6% 2nd half: 10-25 40.0% Game: 25-53 47.2% 3FG % 1st Half: 2-8 25.0% 2nd half: 6-14 42.9% Game: 8-22 36.4% FT% 1st Half: 9-12 75.0% 2nd half: 14-16 87.5% Game: 23-28 82.1%

Santa Clara 46 • 6-8, 1-2 WCC

			Total	3-PLF		Rei	Journ	us .							
##	Player		FG-FGA	FG-FGA	FT-FTA	Off	Def	Tot	PF	TP	Α	TO	Blk	Stl	Min
22	HUBBARD, Matt	f	4-11	0-3	1-4	1	2	3	2	9	0	2	0	0	23
43	KRATCH, Nate	f	0-1	0-0	1-3	2	2	4	4	1	1	1	0	1	25
03	CLARK, Brandon	g	4-14	2-9	2-2	0	3	3	2	12	1	2	0	1	22
20	JOHNSON, Denzel	g	3-12	1-4	0-0	0	2	2	1	7	3	0	0	2	30
23	BROWNRIDGE, Jared	g	4-10	2-5	0-0	1	3	4	1	10	6	2	0	1	29
00	EDWARDS, Stephen		0-3	0-0	0-0	0	1	1	0	0	1	0	0	0	12
01	WARDLOW, Evan		1-1	0-0	0-0	0	1	1	1	2	1	0	0	0	14
04	PUGH, Jarvis		0-0	0-0	0-0	0	1	1	1	0	0	0	0	0	6
05	RICHARD, Jalen		0-1	0-0	1-2	1	3	4	2	1	0	1	0	1	15
10	HEALY, Kai		1-2	1-2	0-0	0	0	0	1	3	0	1	0	0	13
42	ROMEO, Dominic		0-0	0-0	1-2	0	0	0	0	1	0	0	0	0	2
50	NDUMANYA, Emmanuel		0-1	0-0	0-2	1	3	4	4	0	0	2	0	0	9
	Team					1	0	1				1			
	Totals		17-56	6-23	6-15	7	21	28	19	46	13	12	0	6	200

FG % 1st Half: 8-28 28.6% 2nd half: 9-28 32.1% Game: 17-56 30.4% 3FG % 1st Half: 2-9 22.2% 2nd half: 4-14 28.6% Game: 6-23 26.1% FT % 1st Half: 4-9 44.4% 2nd half: 2-6 33.3% Game: 6-15 40.0%

Officials: Deidre Carr, Ken Ditty, Daryl Gelinas Technical fouls: BYU-None. Santa Clara-None. Attendance: 2375

Score by periods	1st	2nd	Total
BYU	41	40	81
Santa Clara	22	24	46

Last FG - BYU 2nd-00:55, SCU 2nd-02:44. Largest lead - BYU by 38 2nd-10:15, SCU None. BYU led for 38:58. SCU led for 00:00. Game was tied for 00:20.

Score tied - 0 times. Lead changed - 0 times.

BYU BASKETBALL 2014-15 BOX SCORES

Official Basketball Box Score -- Game Totals -- Final Statistics BYU vs University of San Francisco 01/03/15 8:00 p.m. at San Francisco, CA (Memorial Gymnasium)

BYU 99 • 13-4 (3-1)

			Total	3-Ptr		Rel	oour	ıds							
##	Player		FG-FGA	FG-FGA	FT-FTA	Off	Def	Tot	PF	TP	Α	TO	Blk	Stl	Min
01	FISCHER, Chase	*	7-12	6-9	0-0	0	1	1	0	20	2	0	0	1	23
03	HAWS, Tyler	*	8-12	3-4	3-4	3	4	7	1	22	0	0	0	1	28
05	COLLINSWORTH, Kyle	*	5-7	0-0	2-2	0	12	12	2	12	10	2	0	1	27
20	WINDER, Anson	*	5-8	3-6	4-5	0	3	3	3	17	4	2	0	1	20
41	WORTHINGTON, Luke	*	0-0	0-0	0-0	0	0	0	3	0	0	0	0	0	13
02	ELLIS, Jordan		0-1	0-0	0-0	0	0	0	1	0	0	0	0	0	3
10	ANDRUS, Ryan		0-0	0-0	0-0	0	0	0	0	0	0	0	0	0	3
12	SHARP, Josh		0-0	0-0	0-0	0	1	1	1	0	0	1	0	0	6
15	TOOLSON, Jake		4-6	3-4	0-0	1	2	3	2	11	1	0	0	0	17
23	HALFORD, Skyler		0-0	0-0	3-4	0	0	0	1	3	0	3	0	2	13
24	BARTLEY IV, Frank		0-2	0-2	1-2	0	3	3	0	1	1	0	0	0	8
30	NIXON, Dalton		1-3	0-2	2-2	1	1	2	1	4	4	0	0	0	15
35	NEILSON, Isaac		2-3	0-1	0-1	0	2	2	1	4	0	1	0	0	9
44	KAUFUSI, Corbin		1-1	0-0	3-5	3	0	3	3	5	0	0	0	0	15
	Team					2	1	3				1			
	Totals		33-55	15-28	18-25	10	30	40	19	99	22	10	0	6	200

FG % 1st Half: 20-27 74.1% 2nd half: 13-28 46.4% Game: 33-55 60.0% 3FG % 1st Half: 11-15 73.3% 2nd half: 4-13 30.8% Game: 15-28 53.6% FT % 1st Half: 6-7 85.7% 2nd half: 12-18 66.7% Game: 18-25 72.0%

University of San Francisco 68 • 7-9 (1-3)

			Total	3-Ptr		Rel	oour	ıds							
##	Player		FG-FGA	FG-FGA	FT-FTA	Off	Def	Tot	PF	TP	Α	TO	Blk	Stl	Min
05	GLOVER, Matt	*	2-4	1-2	2-3	3	2	5	3	7	2	1	0	1	23
15	PINKINS, Kruize	*	6-12	2-5	1-1	2	1	3	1	15	2	3	0	0	25
21	WATSON, Devin	*	4-11	2-5	3-5	2	2	4	2	13	4	1	0	1	27
23	TOLLEFSEN, Mark	*	5-8	0-1	2-2	1	1	2	3	12	1	2	0	0	28
32	DERKSEN, Tim	*	4-11	1-4	2-3	1	5	6	2	11	3	1	0	2	28
00	CLEMONS, Montray		0-0	0-0	0-0	0	0	0	0	0	1	0	0	0	3
01	HILLIARD, Corey		0-0	0-0	0-0	0	0	0	0	0	0	1	0	0	3
02	OFOEGBU, Uche		1-1	1-1	1-2	0	1	1	0	4	0	0	0	0	6
03	CHRISTIANSEN, Matt		1-2	0-0	0-0	0	0	0	2	2	0	0	0	0	9
10	ADAMS, Chris		0-2	0-2	0-0	0	0	0	1	0	1	0	0	1	9
11	HOFFMANN, Gavin		0-0	0-0	0-0	0	0	0	0	0	0	0	0	0	2
13	FERRARI, Frankie		0-2	0-1	2-2	0	3	3	2	2	2	0	0	0	16
22	FOSTER, Chase		0-3	0-3	0-2	0	2	2	3	0	0	0	0	0	10
25	ROBERTSON, Derrell		1-2	0-0	0-1	0	0	0	3	2	1	0	1	0	11
	Team					1	1	2							
	Totals	T	24-58	7-24	13-21	10	18	28	22	68	17	9	1	5	200

FG % 1st Half: 10-26 38.5% 2nd half: 14-32 43.8% Game: 24-58 41.4% 3FG % 1st Half: 3-12 25.0% 2nd half: 4-12 33.3% Game: 7-24 29.2% FT% 1st Half: 6-8 75.0% 2nd half: 7-13 53.8% Game: 13-21 61.9%

Officials: Frank Harvey, Sam Haddad, Horace Shields Technical fouls: BYU-WINDER, Anson. University of San Francisco-ROBERTSON, Derrell. Attendance: 2585 Time of Game: 1:50

Score by periods	1st	2nd	Total
BYU	57	42	99
University of San Francisco	29	39	68

Last FG - BYU 2nd-03:13, USF 2nd-00:49. Largest lead - BYU by 35 2nd-15:46, USF by 3 1st-19:47. BYU led for 37:44. USF led for 00:23. Game was tied for 00:58.

 In
 Off Paint
 2nd Fast

 Paint
 T/O
 Chance Break Bench

 28
 11
 18
 2
 28

 26
 10
 4
 2
 10

Official Basketball Box Score -- Game Totals -- Final Statistics Pepperdine vs BYU 01/08/15 9:05 pm at Provo, Utah, Marriott Center

Pepperdine 67 • 10-5, 3-1

			Total	3-Ptr		Rel	ooun	ds							
##	Player		FG-FGA	FG-FGA	FT-FTA	Off	Def	Tot	PF	TP	Α	TO	Blk	StI	Min
03	MAJOR, Jeremy	*	3-9	2-5	6-7	1	2	3	4	14	3	3	0	2	26
11	RUSSELL, Atif	*	2-7	0-3	0-0	1	1	2	2	4	2	1	0	0	29
21	OLDEN, Shawn	*	2-7	0-3	2-4	2	2	4	0	6	2	1	0	2	34
25	JOHN, A.J.	*	1-2	0-0	0-0	0	7	7	0	2	0	1	2	0	18
45	RAINES, Jett	*	4-6	0-1	2-2	1	3	4	1	10	1	0	0	0	26
00	UDENYI, Amadi		2-4	2-2	0-0	2	1	3	1	6	6	1	0	0	19
01	BIYENDOLO, Marley		1-2	0-0	0-0	0	0	0	2	2	1	0	0	1	11
05	DAVIS, Stacy		8-17	2-5	5-7	2	6	8	3	23	2	3	2	2	32
12	JESPERSON, David		0-0	0-0	0-0	0	2	2	0	0	0	0	0	0	5
	Team					3	1	4							
	Totals		23-54	6-19	15-20	12	25	37	13	67	17	10	4	7	200

FG % 1st Half: 14-30 46.7% 2nd half: 9-24 37.5% Game: 23-54 42.6% 3FG % 1st Half: 6-13 46.2% 2nd half: 0-6 0.0% Game: 6-19 31.6% FT % 1st Half: 5-7 17.4% 2nd half: 10-13 76.9% Game: 15-20 75.6%

BYU 61 • 13-5. 3-2

			Total	3-Ptr											
##	Player		FG-FGA	FG-FGA	FT-FTA	Off	Def	Tot	PF	TP	Α	TO	Blk	StI	Min
01	FISCHER, Chase	*	3-9	2-6	0-0	0	1	1	2	8	2	1	0	0	29
03	HAWS, Tyler	*	11-22	2-5	2-2	2	4	6	0	26	1	1	2	1	38
05	COLLINSWORTH, Kyle	*	1-8	0-3	2-2	1	2	3	3	4	2	3	0	2	25
20	WINDER, Anson	*	6-15	2-8	2-2	1	4	5	3	16	5	3	0	2	36
41	WORTHINGTON, Luke	*	0-0	0-0	1-2	1	0	1	3	1	0	1	0	0	17
15	TOOLSON, Jake		0-2	0-2	0-0	0	2	2	0	0	0	0	0	0	11
23	HALFORD, Skyler		0-2	0-1	0-0	0	2	2	1	0	2	0	0	0	9
24	BARTLEY IV, Frank		1-1	0-0	0-0	0	2	2	1	2	0	2	0	0	9
30	NIXON, Dalton		0-1	0-1	0-0	0	0	0	0	0	0	0	0	0	6
35	NEILSON, Isaac		1-2	0-0	0-0	1	0	1	0	2	0	0	0	0	2
44	KAUFUSI, Corbin		1-1	0-0	0-0	2	2	4	4	2	0	0	1	0	18
	Team					7	3	10							
	Totals		24-63	6-26	7-8	15	22	37	17	61	12	11	3	5	200

FG % 1st Half: 12-33 36.4% 2nd half: 12-30 40.0% Game: 24-63 38.1% 3FG % 1st Half: 5-14 35.7% 2nd half: 1-12 8.3% Game: 6-26 23.1% FT % 1st Half: 0-0 0.0% 2nd half: 7-8 87.5% Game: 7-8 87.5%

Officials: Ken Ditty, Ronald Brokenbrough, Donald McAllister Technical fouls: Pepperdine-None. BYU-None. Attendance: 15852

Score by periods	1st	2nd	Total
Pepperdine	39	28	67
BYU	29	32	61

Last FG - PEP 2nd-00:11, BYU 2nd-00:04. Largest lead - PEP by 14 1st-06:03, BYU None. PEP led for 39:10. BYU led for 00:00. Game was tied for 00:40.

Off 2nd Fast T/O Chance Break Bench 9 8 4 31 9 16 6 6 In Points Paint

Score tied - 0 times. Lead changed - 0 times.

Official Basketball Box Score -- Game Totals -- Final Statistics Loyola Marymount vs BYU 01/10/15 7:05 pm at Provo, Utah, Marriott Center

Loyola Marymount 72 ● 4-13, 0-5

		Total	3-Ptr		Rel	ooun	ıds ˌ							
##	Player	FG-FGA	FG-FGA	FT-FTA	Off	Def	Tot	PF	TP	Α	TO	Blk	Stl	Min
22	OKONJI, Godwin *	4-6	0-0	6-9	4	1	5	3	14	2	1	0	1	21
23	FLINT, Chase *	1-3	0-1	0-0	1	1	2	3	2	8	1	0	1	27
24	EGBEYEMI, Ayodeji *	5-13	1-2	0-0	0	4	4	3	11	2	3	0	0	38
42	MORNAR, Marin *	5-12	1-2	5-5	5	3	8	3	16	1	4	0	0	33
45	HUMPHRIES, David *	5-10	2-5	0-0	0	3	3	1	12	3	3	0	2	38
03	NORRIS, Casey	0-1	0-1	0-0	0	0	0	1	0	1	2	1	2	4
10	HAYES, Matt	4-5	3-3	0-0	0	0	0	2	11	0	0	0	0	13
11	HERMAN, Petr	0-1	0-0	0-0	0	0	0	0	0	0	0	0	0	4
14	SIAME, Patson	3-9	0-0	0-1	1	3	4	2	6	1	2	0	0	22
	Team				4	3	7							
	Totals	27-60	7-14	11-15	15	18	33	18	72	18	16	1	6	200

FG % 1st Half: 14-32 43.8% 2nd half: 13-28 46.4% Game: 27-60 45.0% 3FG % 1st Half: 3-6 50.0% 2nd half: 4-8 50.0% Game: 7-14 50.0% FT% 1st Half: 5-8 62.5% 2nd half: 6-7 85.7% Game: 11-15 73.3%

BYU 85 • 14-5, 4-2

			lotai	3-Ptr		Kei	ooun	ıas .							
##	Player		FG-FGA	FG-FGA	FT-FTA	Off	Def	Tot	PF	TP	Α	TO	Blk	Stl	Min
01	FISCHER, Chase	*	6-9	5-8	2-2	1	2	3	2	19	4	0	1	1	30
03	HAWS, Tyler	*	9-16	1-4	7-7	2	2	4	0	26	3	3	0	1	31
05	COLLINSWORTH, Kyle	*	4-5	0-0	5-8	4	6	10	2	13	8	2	0	4	30
20	WINDER, Anson	*	5-14	3-9	2-2	0	3	3	1	15	5	1	1	2	37
41	WORTHINGTON, Luke	*	0-0	0-0	0-0	1	1	2	3	0	1	2	0	0	16
12	SHARP, Josh		0-0	0-0	0-0	0	1	1	0	0	0	0	0	0	5
15	TOOLSON, Jake		1-2	1-2	0-0	0	1	1	1	3	0	1	0	0	6
23	HALFORD, Skyler		3-6	3-6	0-0	0	1	1	1	9	4	1	0	2	19
30	NIXON, Dalton		0-0	0-0	0-0	0	1	1	1	0	0	0	0	0	2
35	NEILSON, Isaac		0-0	0-0	0-0	0	0	0	2	0	0	1	0	0	3
44	KAUFUSI, Corbin		0-3	0-0	0-2	2	2	4	3	0	0	2	1	0	21
	Team					1	1	2							
	Totals		28-55	13-29	16-21	11	21	32	16	85	25	13	3	10	200

FG % 1st Half: 15-30 50.0% 2nd half: 13-25 52.0% Game: 28-55 50.9% 3FG % 1st Half: 9-20 45.0% 2nd half: 4-9 44.4% Game: 13-29 44.8% FT % 1st Half: 8-10 80.0% 2nd half: 8-11 72.7% Game: 16-21 76.2%

Officials: Tom Spitznagel, LaDonte King, Tim Marion Technical fouls: Loyola Marymount-EGBEYEMI, Ayodeji. BYU-FISCHER, Chase. Attendance: 16912

Score by periods	1st	2nd	Total
Loyola Marymount	36	36	72
RYLI	47	38	85

Last FG - LMU 2nd-01:13, BYU 2nd-01:50. Largest lead - LMU None, BYU by 17 2nd-09:46. LMU led for 00:00. BYU led for 38:50. Game was tied for 01:10.

Score tied - 0 times. Lead changed - 0 times.

Official Basketball Box Score -- Game Totals -- Final Statistics **BYU vs Pacific**

01/15/15 8:08 pm at Stockton, Calif. (Alex G. Spanos Center)

BYU 93 • 15-5, 5-2 WCC

		lotal	3-Ptr		. Ret									
##	Player	FG-FGA	FG-FGA	FT-FTA	Off	Def	Tot	PF	TP	Α	TO	Blk	Stl	Min
01	FISCHER, Chase	6-11	5-9	1-2	0	2	2	3	18	1	2	0	0	23
02	ELLIS, Jordan	0-0	0-0	0-2	0	1	1	0	0	0	0	0	0	1
03	HAWS, Tyler	8-16	1-1	9-10	1	4	5	2	26	3	2	0	2	35
05	COLLINSWORTH, Kyle	6-10	0-1	5-6	3	8	11	1	17	11	2	1	3	38
10	ANDRUS, Ryan	2-2	1-1	0-0	0	0	0	1	5	0	0	0	0	7
12	SHARP, Josh	1-1	0-0	0-0	1	1	2	0	2	0	0	1	0	2
15	TOOLSON, Jake	0-2	0-2	0-0	0	1	1	1	0	1	1	0	0	11
23	HALFORD, Skyler	3-7	3-6	6-6	2	2	4	3	15	2	3	0	0	28
24	BARTLEY IV, Frank	0-0	0-0	0-0	0	0	0	0	0	0	0	0	0	1
30	NIXON, Dalton	1-2	0-0	2-2	1	2	3	3	4	0	1	1	0	21
35	NEILSON, Isaac	1-1	0-0	2-2	0	3	3	4	4	0	1	1	0	17
41	WORTHINGTON, Luke	0-0	0-0	0-0	0	1	1	4	0	1	0	0	1	9
44	KAUFUSI, Corbin	0-0	0-0	2-2	0	1	1	4	2	0	2	0	0	7
	Team				1	0	1				1			
	Totals	28-52	10-20	27-32	9	26	35	26	93	19	15	4	6	200

FG % 1st Half: 16-30 53.3% 2nd half: 12-22 54.5% Game: 28-52 53.8% 3FG % 1st Half: 6-11 54.5% 2nd half: 4-9 44.4% Game: 10-20 50.0% FT % 1st Half: 5-6 83.3% 2nd half: 22-26 84.6% Game: 27-32 84.4%

Deadball Rebounds

Pacific 80 • 9-9, 1-5 WCC

		Total	3-Ptr											
##	Player	FG-FGA	FG-FGA	FT-FTA	Off	Def	Tot	PF	TP	Α	TO	Blk	Stl	Min
02	WALLACE, T.J. g	7-14	1-5	3-4	0	2	2	4	18	3	3	0	1	30
03	KOBRE, Alec	2-4	1-3	1-1	0	1	1	3	6	0	0	0	0	19
04	HENDRICKS, Aaron	0-0	0-0	0-0	0	0	0	0	0	0	0	0	0	1
05	ROBINSON, Dulani	3-12	2-6	4-4	0	4	4	2	12	4	0	0	2	29
11	AGUIRRE, Gabriel	3-6	0-0	9-10	2	2	4	4	15	2	1	0	0	19
12	THOMPSON, Eric f	6-9	0-0	1-4	3	3	6	4	13	1	2	1	0	23
21	LAMPKIN, Jacob	1-1	0-0	2-2	0	2	2	3	4	0	0	0	0	9
22	BOWLES, Ray f	3-8	0-2	0-0	3	1	4	5	6	1	4	0	3	29
24	TAYLOR, David g	2-5	0-2	2-2	1	0	1	1	6	1	0	0	1	25
25	WARNER, Kaleb	0-0	0-0	0-0	0	0	0	0	0	0	0	0	0	1
30	PETERS, Thomas	0-0	0-0	0-0	0	0	0	0	0	0	0	0	0	1
33	THEODOROU, Ilias	0-0	0-0	0-0	0	0	0	0	0	0	0	0	0	1
35	ELERAKY, Sami c	0-0	0-0	0-0	0	2	2	1	0	0	2	1	0	13
	Team				1	0	1				1			
	Totals	27-59	4-18	22-27	10	17	27	27	80	12	13	2	7	200

FG % 1st Half: 14-28 50.0% 2nd half: 13-31 41.9% Game: 27-59 45.8% 3FG % 1st Half: 0-9 0.0% 2nd half: 4-9 44.4% Game: 4-18 22.2% FT % 1st Half: 6-8 75.0% 2nd half: 16-19 84.2% Game: 22-27 81.5%

Officials: Tommy Nunez, Glen Mayberry, Wilson Holland Technical fouls: BYU-None. Pacific-None. Attendance: 3626

Score by periods	1st	2nd	Total
BYU	43	50	93
Pacific	34	46	80

Last FG - BYU 2nd-03:32, PAC 2nd-01:09. Largest lead - BYU by 16 2nd-05:59, PAC None. BYU led for 38:59. PAC led for 00:00. Game $\,$ was tied for 00:30.

Off 2nd Fast T/O Chance Break Bench 17 12 7 17 20 7 8 37 Score tied - 0 times Lead changed - 0 times.

BYU BASKETBALL 2014-15 BOX SCORES

Official Basketball Box Score -- Game Totals -- Final Statistics BYU vs Saint Mary's (CA) 01/17/15 8:00 PM at Moraga, Calif. (McKeon Pavilion)

BYU 77 • 15-6, 5-3 WCC

			Total	3-Ptr		Rel	oour	ıds							
##	Player		FG-FGA	FG-FGA	FT-FTA	Off	Def	Tot	PF	TP	Α	TO	Blk	Stl	Min
41	WORTHINGTON, Luke	f	0-1	0-0	0-0	0	0	0	3	0	0	0	0	0	17
01	FISCHER, Chase	g	6-15	5-12	2-3	1	4	5	2	19	2	1	0	0	31
03	HAWS, Tyler	g	9-19	1-4	9-11	4	2	6	2	28	3	3	0	2	36
05	COLLINSWORTH, Kyle	g	3-7	0-0	4-4	0	6	6	4	10	3	1	0	0	28
23	HALFORD, Skyler	g	4-7	2-4	2-2	0	2	2	3	12	1	3	0	1	25
10	ANDRUS, Ryan		0-1	0-1	0-0	0	0	0	0	0	0	0	0	0	1
15	TOOLSON, Jake		1-2	1-2	0-0	0	1	1	2	3	0	0	0	0	8
24	BARTLEY IV, Frank		0-0	0-0	0-0	0	0	0	0	0	0	0	0	0	1
30	NIXON, Dalton		1-1	1-1	0-0	0	4	4	1	3	2	4	0	0	31
35	NEILSON, Isaac		0-1	0-1	0-0	1	0	1	3	0	0	0	0	2	5
44	KAUFUSI, Corbin		1-1	0-0	0-0	1	0	1	4	2	0	0	1	1	17
	Team					0	2	2							
	Totals		25-55	10-25	17-20	7	21	28	24	77	11	12	1	6	200

FG % 1st Half: 11-25 44.0% 2nd half: 14-30 46.7% Game: 25-55 45.5% 3FG % 1st Half: 4-10 40.0% 2nd half: 6-15 40.0% Game: 10-25 40.0% FT % 1st Half: 11-12 91.7% 2nd half: 6-8 75.0% Game: 17-20 85.0%

Deadball Rebounds

Saint Mary's (CA) 82 • 15-3, 7-0 WCC

			Total	3-Ptr											
##	Player		FG-FGA	FG-FGA	FT-FTA	Off	Def	Tot	PF	TP	Α	TO	Blk	Stl	Min
00	Waldow,Brad	f	10-15	0-0	4-7	7	7	14	2	24	3	2	2	1	37
22	Jackson,Garrett	f	7-10	3-3	3-5	4	5	9	2	20	1	2	0	2	33
30	Simmons, Desmond	f	3-10	0-1	0-0	4	2	6	4	6	2	2	0	0	35
03	Carter, Kerry	g	3-12	1-8	3-4	2	3	5	3	10	2	2	1	4	30
20	Bright, Aaron	g	1-7	1-6	4-4	0	2	2	3	7	1	1	0	0	22
11	Pineau,Dane		1-2	0-0	0-0	0	0	0	1	2	0	0	0	0	5
13	Landale, Jock		1-1	0-0	0-0	0	0	0	1	2	0	0	0	0	3
24	Hermanson, Calvin		0-0	0-0	1-3	0	0	0	2	1	0	0	0	0	9
25	Duffy,Treaven		0-0	0-0	0-0	0	0	0	0	0	0	0	0	0	0+
41	Naar,Emmett		3-4	2-3	2-3	0	3	3	2	10	7	3	0	0	26
	Team					0	2	2							
	Totals		29-61	7-21	17-26	17	24	41	20	82	16	12	3	7	200
11 13 24 25	Pineau,Dane Landale,Jock Hermanson,Calvin Duffy,Treaven Naar,Emmett Team	g	1-2 1-1 0-0 0-0 3-4	0-0 0-0 0-0 0-0 2-3	0-0 0-0 1-3 0-0 2-3	0 0 0 0	0 0 0 0 0 3 2	0 0 0 0 3 2	1 1 2 0 2	2 1 0 10	0 0 0 7	0 0 0 3	0 0 0 0	0	0 2

FG % 1st Half: 15-33 45.5% 2nd half: 14-28 50.0% Game: 29-61 47.5% 3FG % 1st Half: 5-13 38.5% 2nd half: 2-8 25.0% Game: 7-21 33.3% FT % 1st Half: 10-12 83.3% 2nd half: 7-14 50.0% Game: 17-26 65.4%

Deadball Rebounds 3

Officials: Klaus Endrissat, Horace Shields, Jimmy Casas Technical fouls: BYU-None. Saint Mary's (CA)-None. Attendance: 3500

Score by periods	1st	2nd	Total
BYU	37	40	77
Saint Mary's (CA)	45	37	82

Last FG - BYU 2nd-00:46, SMC 2nd-01:26. Largest lead - BYU by 6 1st-05:40, SMC by 11 2nd-12:31. BYU led for 06:51. SMC led for 28:08. Game was tied for 05:01. | In Off 2nd Fast | Points | Paint T/O | Chance Break Bench | BYU 26 18 6 0 8 | SMC 42 17 12 6 15

Score tied - 5 times.

Official Basketball Box Score -- Game Totals -- Final Statistics BYU vs San Diego 01/24/15 1:00 pm at Jenny Craig Pavilion

BYU 74 • 15-7, 5-4

		Total	3-Ptr		Rel	bour	ds							
##	Player	FG-FGA	FG-FGA	FT-FTA	Off	Def	Tot	PF	TP	Α	TO	Blk	Stl	Min
41	WORTHINGTON, Luke f	1-1	0-0	2-2	0	2	2	4	4	0	0	0	0	14
01	FISCHER, Chase	3-8	0-3	0-0	0	1	1	2	6	1	2	0	1	25
03	HAWS, Tyler	5-13	0-2	10-11	0	2	2	2	20	3	2	0	0	34
05	COLLINSWORTH, Kyle	6-14	0-1	1-2	1	8	9	1	13	3	2	0	0	29
20	WINDER, Anson	4-12	1-4	0-0	1	3	4	3	9	1	1	0	2	35
23	HALFORD, Skyler	4-7	2-5	2-2	1	2	3	1	12	4	3	0	2	29
24	BARTLEY IV, Frank	0-0	0-0	0-0	0	1	1	2	0	0	0	0	0	1
30	NIXON, Dalton	4-4	0-0	0-0	0	3	3	5	8	0	1	0	1	13
35	NEILSON, Isaac	0-1	0-0	0-0	1	1	2	1	0	0	0	0	0	5
44	KAUFUSI, Corbin	1-3	0-0	0-0	2	2	4	3	2	0	0	2	0	15
	Team				4	4	8							
	Totals	28-63	3-15	15-17	10	29	39	24	74	12	11	2	6	200

FG % 1st Half: 16-30 53.3% 2nd half: 12-33 36.4% Game: 28-63 44.4% 3FG % 1st Half: 3-9 33.3% 2nd half: 0-6 0.0% Game: 3-15 20.0% FT % 1st Half: 3-3 10.00. 2nd half: 12-14 85.7% Game: 15-17 88.2%

Deadball Rebounds

San Diego 77 • 10-11, 3-6

			TOLAI	3=PU		Rei	Journ	ius .							
#	# Player		FG-FGA	FG-FGA	FT-FTA	Off	Def	Tot	PF	TP	Α	TO	Blk	Stl	Min
3	BAILEY, Brett	f	0-1	0-0	1-2	0	3	3	0	1	1	3	0	0	11
2	FAJEMISIN, Simi	с	1-1	0-0	1-3	0	2	2	2	3	0	0	1	0	14
0	ANDERSON, Chris	g	1-6	0-3	3-4	1	2	3	5	5	7	3	1	2	24
0	DEE, Johnny	g	7-16	4-8	0-0	0	4	4	1	18	0	2	0	2	34
1	SANADZE, Duda	g	2-9	0-4	0-0	1	2	3	1	4	0	1	0	1	19
0	PERRY, Brandon		3-5	0-0	2-3	3	2	5	1	8	1	0	1	0	13
0	SARBAUGH, Chris		2-6	0-1	1-2	0	1	1	4	5	1	0	0	0	17
1	HARRIS, Marcus		0-0	0-0	2-2	0	0	0	0	2	1	0	0	0	8
1	PUSICA, Vasa		3-4	1-1	2-3	0	0	0	2	9	2	1	0	1	21
1	JACOBS, Thomas		6-10	0-1	7-11	6	7	13	0	19	1	0	0	0	25
3	KOK, Jito		1-2	0-0	1-2	0	2	2	1	3	0	0	3	1	14
	Team					2	1	3				2			
	Totals	٦	26-60	5-18	20-32	13	26	39	17	77	14	12	6	7	200

FG % 1st Half: 11-30 36.7% 2nd half: 15-30 50.0% Game: 26-60 43.3% 3FG % 1st Half: 3-8 37.5% 2nd half: 2-10 20.0% Game: 5-18 27.8% FT % 1st Half: 8-14 57.1% 2nd half: 12-18 66.7% Game: 20-32 62.5%

Deadball Rebounds

Officials: Glen Mayberry, Dennis Flannery, Scott Harris Technical fouls: BYU-None. San Diego-None. Attendance: 2463

Score by periods	1st	2nd	Total
BYU	38	36	74
San Diego	33	44	77

Last FG - BYU 2nd-00:11, USD 2nd-02:00. Largest lead - BYU by 9 2nd-13:41, USD by 7 1st-11:04. BYU led for 24:32. USD led for 11:25. Game was tied for 04:02.

| In Off | 2nd Fast | Points | Paint | T/O | Chance Break Bench | BYU | 14 | 15 | 16 | 0 | 22 | USD | 20 | 11 | 16 | 0 | 46 |

Score tied - 5 times.

Official Basketball Box Score -- Game Totals -- Final Statistics San Francisco vs BYU 01/29/15 9:05 pm at Provo, Utah, Marriott Center

San Francisco 74 ● 9-13, 3-7

			Total	3-Ptr		Rel	boun	nds							
##	Player		FG-FGA	FG-FGA	FT-FTA	Off	Def	Tot	PF	TP	Α	TO	Blk	Stl	Min
05	GLOVER, Matt	*	1-3	0-2	0-0	0	10	10	5	2	7	4	0	1	33
15	PINKINS, Kruize	*	1-6	0-0	6-8	0	1	1	2	8	1	2	1	0	28
21	WATSON, Devin	*	4-8	2-4	0-1	1	1	2	5	10	1	3	0	0	18
23	TOLLEFSEN, Mark	*	10-14	1-3	1-2	3	4	7	3	22	0	1	0	0	32
32	DERKSEN, Tim	*	2-7	0-4	5-7	0	8	8	4	9	5	3	0	2	27
02	OFOEGBU, Uche		0-0	0-0	0-0	0	0	0	3	0	0	0	0	0	6
03	CHRISTIANSEN, Matt		6-8	0-0	1-4	2	2	4	2	13	0	2	1	0	22
10	ADAMS, Chris		3-10	2-8	2-2	0	3	3	4	10	1	2	0	0	28
13	FERRARI, Frankie		0-0	0-0	0-0	0	0	0	0	0	0	0	0	0	1
22	FOSTER, Chase		0-0	0-0	0-0	0	1	1	0	0	0	0	0	0	5
	Team					1	4	5							1
	Totals		27-56	5-21	15-24	7	34	41	28	74	15	17	2	3	200

FG % 1st Half: 11-25 44.0% 2nd half: 16-31 51.6% Game: 27-56 48.2% 3FG % 1st Half: 1-9 11.19% 2nd half: 4-12 33.3% Game: 5-21 23.8% FT % 1st Half: 7-9 77.8% 2nd half: 8-15 53.3% Game: 15-24 62.5%

Deadball

BYU 78 • 16-7, 6-4

			Total	3-Ptr		Rel	ooun	ıds ˌ							
##	Player		FG-FGA	FG-FGA	FT-FTA	Off	Def	Tot	PF	TP	Α	TO	Blk	Stl	Min
01	FISCHER, Chase	*	2-10	1-8	1-1	0	2	2	1	6	4	1	0	1	26
03	HAWS, Tyler	*	9-20	1-5	9-10	0	4	4	0	28	1	2	0	3	36
05	COLLINSWORTH, Kyle	*	4-11	0-0	0-1	2	4	6	2	8	5	1	0	2	33
20	WINDER, Anson	*	3-8	0-2	5-8	0	4	4	1	11	0	0	0	2	28
44	KAUFUSI, Corbin	*	2-2	0-0	1-3	2	3	5	5	5	0	2	2	0	22
10	ANDRUS, Ryan		1-1	0-0	0-0	1	0	1	2	2	0	0	0	0	5
15	TOOLSON, Jake		1-3	0-2	0-0	0	2	2	2	2	0	0	0	0	6
23	HALFORD, Skyler		2-7	1-3	3-4	0	1	1	3	8	2	1	0	0	15
24	BARTLEY IV, Frank		1-1	0-0	1-2	0	3	3	2	3	0	0	0	0	3
30	NIXON, Dalton		0-1	0-0	0-0	2	1	3	0	0	2	1	0	0	11
35	NEILSON, Isaac		1-1	0-0	2-2	1	1	2	2	4	0	0	0	0	6
41	WORTHINGTON, Luke		0-0	0-0	1-2	1	1	2	2	1	0	0	0	0	9
	Team					2	1	3							
	Totals		26-65	3-20	23-33	11	27	38	22	78	14	8	2	8	200

FG % 1st Half: 12-32 37.5% 2nd half: 14-33 42.4% Game: 26-65 40.0% 3FG % 1st Half: 3-13 23.1% 2nd half: 0-7 0.0% Game: 3-20 15.0% FT % 1st Half: 7-12 58.3% 2nd half: 16-21 76.2% Game: 3-33 69.7%

Deadball Rebounds 4

Officials: Michael Greenstein, Coban Lopez, LaDonte King Technical fouls: San Francisco-TEAM. BYU-None. Attendance: 12452

Score by periods	1st	2nd	Total
San Francisco	30	44	74
BYU	34	44	78

Last FG - USF 2nd-00:03, BYU 2nd-00:34. Largest lead - USF by 4 1st-17:13, BYU by 8 1st-01:18. USF led for 03:27. BYU led for 33:12. Game was tied for 03:18. | Normal | N

Score tied - 4 times. Lead changed - 2 times.

Official Basketball Box Score -- Game Totals -- Final Statistics Santa Clara vs BYU

01/31/15 7:05 pm at Provo, Utah, Marriott Center

Santa Clara 57 • 11-12, 5-6 Total 3-Ptr

			lotal	3-Ptr		Ret	ooun	ds .							
##	Player		FG-FGA	FG-FGA	FT-FTA	Off	Def	Tot	PF	TP	Α	TO	Blk	Stl	Min
03	CLARK, Brandon	*	4-16	1-8	2-3	0	3	3	3	11	0	2	0	1	30
20	JOHNSON, Denzel	*	2-5	1-2	0-0	1	2	3	1	5	3	0	1	0	24
22	HUBBARD, Matt	*	2-9	1-5	0-1	0	2	2	1	5	3	1	0	0	23
23	BROWNRIDGE, Jared	*	5-11	1-4	5-7	0	5	5	3	16	3	2	0	0	26
43	KRATCH, Nate	*	4-7	0-0	1-1	2	1	3	3	9	1	0	1	1	25
00	EDWARDS, Stephen		0-1	0-1	1-2	0	0	0	0	1	0	0	0	0	4
01	WARDLOW, Evan		1-3	0-0	0-0	0	0	0	0	2	2	1	0	1	11
04	PUGH, Jarvis		0-0	0-0	0-0	1	0	1	2	0	0	0	0	0	10
05	RICHARD, Jalen		0-2	0-0	0-0	1	2	3	2	0	0	0	1	1	17
10	HEALY, Kai		0-1	0-1	2-2	0	2	2	2	2	0	0	0	0	9
30	PAPENFUS, Andrew		0-2	0-1	0-0	0	1	1	1	0	0	0	0	1	4
42	ROMEO, Dominic		0-0	0-0	0-0	0	0	0	1	0	0	0	0	0	2
50	NDUMANYA, Emmanuel		3-4	0-0	0-0	2	4	6	3	6	0	2	0	0	15
	Team					6	2	8							
	Totals		21-61	4-22	11-16	13	24	37	22	57	12	8	3	5	200

FG % 1st Half: 11-32 34.4% 2nd half: 10-29 34.5% Game: 21-61 34.4% 3FG % 1st Half: 3-12 25.0% 2nd half: 1-10 10.0% Game: 4-22 18.2% FT % 1st Half: 4-6 66.7% 2nd half: 7-10 70.0% Game: 11-16 68.8%

Deadball Rebounds

BYU 78 • 17-7, 7-4

			Total	3-Ptr		Rel	ooun	ds .							
##	Player		FG-FGA	FG-FGA	FT-FTA	Off	Def	Tot	PF	TP	Α	TO	Blk	Stl	Min
03	HAWS, Tyler	*	6-15	2-4	7-7	1	2	3	1	21	4	1	0	1	29
20	WINDER, Anson	*	4-8	3-4	2-5	0	4	4	0	13	1	0	1	2	23
23	HALFORD, Skyler	*	4-8	3-5	2-5	0	5	5	3	13	7	2	0	1	29
30	NIXON, Dalton	*	0-1	0-1	0-0	1	2	3	3	0	1	0	2	0	21
44	KAOI 031, COIDIII	*	0-1	0-0	0-0	0	2	2	3	0	0	1	1	0	15
01	FISCHER, Chase		6-12	5-9	1-1	0	2	2	1	18	1	2	0	0	24
02	ELLIS, Jordan		0-0	0-0	0-0	0	0	0	1	0	0	0	0	0	4
10	ANDRUS, Ryan		0-1	0-0	5-6	5	3	8	1	5	0	2	0	0	12
12	SHARP, Josh		1-2	1-2	0-0	0	0	0	1	3	0	0	0	0	3
15	TOOLSON, Jake		0-2	0-2	2-2	0	1	1	0	2	0	1	0	0	10
24	BARTLEY IV, Frank		1-2	1-2	0-1	0	3	3	1	3	3	1	1	1	17
35	NEILSON, Isaac		0-2	0-0	0-1	3	6	9	4	0	0	1	0	1	12
41	WORTHINGTON, Luke		0-0	0-0	0-0	0	0	0	1	0	0	0	0	0	1
	Team					4	1	5							
	Totals	T	22-54	15-29	19-28	14	31	45	20	78	17	11	5	6	200

FG % 1st Half: 9-26 34.6% 2nd half: 13-28 46.4% Game: 22-54 40.7% 3FG % 1st Half: 5-9 55.6% 2nd half: 10-20 50.0% Game: 15-29 51.7% FT % 1st Half: 12-20 60.0% 2nd half: 7-8 87.5% Game: 19-28 67.9%

Rebounds 3

Officials: Dennis Flannery, Nate Harris, Sam Haddad Technical fouls: Santa Clara-None. BYU-None. Attendance: 17771

Score by periods	1st	2nd	Total
Santa Clara	29	28	57
BYU	35	43	78

Last FG - SCU 2nd-04:17, BYU 2nd-01:16. Largest lead - SCU by 6 1st-15:59, BYU by 27 2nd-06:50. SCU led for 04:19. BYU led for 33:55. Game was tied for 01:46. Points Paint T/O Chance Break Bench SCU 20 9 15 0 11 BYU 8 9 14 2 31 **BYU BASKETBALL 2014-15 BOX SCORES**

Official Basketball Box Score -- Game Totals -- Final Statistics BYU vs Pepperdine 02/05/15 8:03 p.m. at Malibu, Calif. (Firestone Fieldhouse)

BYU 74 • 17-8, 7-5 WCC

			Total	3-Ptr		Rel	ooun	ıds							
##	Player		FG-FGA	FG-FGA	FT-FTA	Off	Def	Tot	PF	TP	Α	TO	Blk	Stl	Min
30	NIXON, Dalton	f	0-2	0-1	0-0	0	1	1	2	0	2	0	0	0	20
44	KAUFUSI, Corbin	С	0-1	0-0	0-0	1	1	2	4	0	0	0	0	0	10
03	HAWS, Tyler	g	7-16	1-5	7-9	2	2	4	1	22	0	4	0	1	36
05	COLLINSWORTH, Kyle	g	6-9	0-1	1-3	4	6	10	3	13	2	4	0	0	32
20	WINDER, Anson	g	4-12	1-6	11-13	1	1	2	4	20	1	1	0	2	31
02	ELLIS, Jordan		0-0	0-0	0-0	0	0	0	0	0	0	0	0	0	0+
10	ANDRUS, Ryan		1-2	0-1	0-0	1	2	3	3	2	1	0	1	0	13
15	TOOLSON, Jake		0-0	0-0	0-0	0	0	0	0	0	1	0	0	0	2
23	HALFORD, Skyler		4-5	2-3	1-2	0	1	1	2	11	3	1	0	1	23
24	BARTLEY IV, Frank		1-3	0-0	0-0	0	1	1	0	2	1	2	0	2	13
35	NEILSON, Isaac		2-3	0-0	0-0	3	0	3	2	4	1	0	1	0	20
	Team					0	4	4	1						
	Totals		25-53	4-17	20-27	12	19	31	22	74	12	12	2	6	200

FG % 1st Half: 14-25 56.0% 2nd half: 11-28 39.3% Game: 25-53 47.2% 3FG % 1st Half: 2-8 25.0% 2nd half: 2-9 22.2% Game: 4-17 23.5% FT % 1st Half: 8-11 72.7% 2nd half: 12-16 75.0% Game: 20-27 74.1%

Deadball Rebounds

Pepperdine 80 • 15-8, 8-4 WCC

			Total	3-Ptr		Rel	ooun	ıds							
##	Player		FG-FGA	FG-FGA	FT-FTA	Off	Def	Tot	PF	TP	Α	TO	Blk	Stl	Min
05	DAVIS, Stacy	f	5-7	0-0	12-16	5	2	7	4	22	0	3	3	2	24
45	RAINES, Jett	f	3-4	0-1	8-8	0	4	4	4	14	0	1	1	0	32
00	UDENYI, Amadi	g	3-6	1-3	1-2	0	3	3	1	8	9	3	0	1	29
20	LAPRAY, A.J.	g	0-4	0-4	0-0	0	0	0	3	0	1	0	0	1	14
21	OLDEN, Shawn	g	2-8	2-5	0-0	1	2	3	3	6	0	3	0	2	27
03	MAJOR, Jeremy		2-5	2-4	2-2	1	1	2	3	8	3	1	1	3	23
11	RUSSELL, Atif		0-1	0-1	0-0	0	0	0	1	0	0	0	0	0	3
12	JESPERSON, David		2-3	0-0	0-0	1	1	2	1	4	1	0	1	0	17
30	MURRAY JR., Lamond		8-13	0-2	2-3	2	5	7	2	18	1	1	0	1	31
	Team					0	3	3							
	Totals		25-51	5-20	25-31	10	21	31	22	80	15	12	6	10	200

FG % 1st Half: 9-26 34.6% 2nd half: 16-25 64.0% Game: 25-51 49.0% 3FG % 1st Half: 3-11 27.3% 2nd half: 2-9 22.2% Game: 5-20 25.0% FT % 1st Half: 4-6 66.7% 2nd half: 21-25 84.0% Game: 25-31 80.6%

Officials: Ken Ditty, Ronald Brokenbrough, Donald McAllister Technical fouls: BYU-TEAM. Pepperdine-None. Attendance: 2630

Score by periods	1st	2nd	Total
BYU	38	36	74
Pepperdine	25	55	80

Last FG - BYU 2nd-00:11, PEP 2nd-01:52. Largest lead - BYU by 16 1st-00:31, PEP by 9 2nd-01:52. BYU led for 30:43. PEP led for 07:55. Game was tied for 01:22.

Points	In Paint	Off T/O	2nd Chance	Fast Break	Bench
BYU	36	11	19	4	19
PEP	30	11	11	8	30

Score tied - 3 times. Lead changed - 10 times.

Official Basketball Box Score -- Game Totals -- Final Statistics BYU vs Loyola Marymount 02/07/15 1:00 pm at Los Angeles, CA (Gersten Pavilion)

BYU 87 • 18-8, 8-5 WCC

			Total	3-Ptr		Reb	ooun	ds							
##	Player		FG-FGA	FG-FGA	FT-FTA	Off	Def	Tot	PF	TP	Α	то	Blk	Stl	Min
12	SHARP, Josh	f	1-3	0-1	0-0	4	3	7	1	2	3	2	0	2	28
44	KAUFUSI, Corbin	С	1-3	0-0	0-0	0	6	6	4	2	0	1	3	0	29
01	FISCHER, Chase	g	3-9	1-7	0-0	0	2	2	0	7	1	1	0	0	22
03	HAWS, Tyler	g	7-16	2-5	6-6	4	2	6	1	22	3	2	0	1	32
05	COLLINSWORTH, Kyle	g	7-14	0-0	9-11	6	6	12	2	23	10	1	0	3	36
02	ELLIS, Jordan		0-0	0-0	0-0	0	1	1	1	0	0	0	0	0	1
10	ANDRUS, Ryan		0-0	0-0	0-0	0	0	0	0	0	0	0	0	0	1
15	TOOLSON, Jake		0-0	0-0	0-0	0	0	0	0	0	0	0	0	0	1
20	WINDER, Anson		0-2	0-1	2-2	0	0	0	0	2	0	0	0	0	6
23	HALFORD, Skyler		5-8	3-6	5-5	0	1	1	3	18	2	2	0	1	25
24	BARTLEY IV, Frank		0-1	0-0	3-5	0	1	1	1	3	1	1	0	0	7
30	NIXON, Dalton		0-0	0-0	2-2	0	0	0	0	2	0	0	0	0	1
35	NEILSON, Isaac		2-2	0-0	0-0	2	1	3	1	4	0	0	0	0	8
41	WORTHINGTON, Luke		1-1	0-0	0-0	0	0	0	0	2	0	0	0	0	3
	Team					1	2	3							
	Totals		27-59	6-20	27-31	17	25	42	14	87	20	10	3	7	200

FG % 1st Half: 14-27 51.9% 2nd half: 13-32 40.6% Game: 27-59 45.8% 3F6 % 1st Half: 3-8 37.5% 2nd half: 3-12 25.0% Game: 6-20 30.0% FT % 1st Half: 9-11 81.8% 2nd half: 18-20 90.0% Game: 27-31 87.1%

Loyola Marymount 68 • 8-17, 4-9 WCC

		Total	3-Ptr		Reb	oour	ıds							
##	Player	FG-FGA	FG-FGA	FT-FTA	Off	Def	Tot	PF	TP	Α	TO	Blk	StI	Min
22	OKONJI, Godwin f	3-6	0-0	2-4	2	2	4	3	8	0	1	3	1	31
42	MORNAR, Marin f	7-13	2-3	1-1	3	2	5	3	17	1	3	1	0	34
10	HAYES, Matt g	0-3	0-2	0-0	1	0	1	0	0	2	0	0	1	14
23	FLINT, Chase g	1-3	1-1	0-0	0	1	1	4	3	2	1	0	1	18
45	HUMPHRIES, David g	3-6	2-4	2-2	0	9	9	0	10	4	2	0	0	37
01	PAYNE, Evan	5-12	0-3	5-6	0	1	1	3	15	4	1	0	2	30
02	SPIERS, Joshua	2-3	1-2	3-6	0	1	1	1	8	1	0	0	0	11
03	NORRIS, Casey	0-2	0-2	0-0	0	0	0	4	0	2	1	0	1	11
11	HERMAN, Petr	1-2	1-1	0-0	0	0	0	0	3	0	0	0	0	4
14	SIAME, Patson	2-4	0-0	0-0	1	1	2	5	4	0	1	1	0	10
20	WYATT, Devin	0-1	0-1	0-0	0	0	0	0	0	0	0	0	0	0+
	Team				1	0	1							
	Totals	24-55	7-19	13-19	8	17	25	23	68	16	10	5	6	200

FG % 1st Half: 11-31 35.5% 2nd half: 13-24 54.2% Game: 24-55 43.6% 3FG % 1st Half: 4-11 36.4% 2nd half: 3-8 37.5% Game: 7-19 36.8% FT% 1st Half: 4-4 10.00. 2nd half: 9-15 60.0% Game: 13-19 68.4%

Officials: Klaus Endrissat, Rob Rorke, Mark Cook Technical fouls: BYU-None. Loyola Marymount-None. Attendance: 3232 BYU - #5 Collinsworth sets NCAA record with 5th triple-double of season

ore by periods	1st	2nd	Total	
/U	40	47	87	
yola Marymount	30	38	68	

Last FG - BYU 2nd-02:45, LMU 2nd-00:35. Largest lead - BYU by 20 2nd-03:36, LMU by 5 1st-10:12. BYU led for 34:31. LMU led for 02:04. Game was tied for 03:25.

Deadball Rebounds

Score tied - 6 times. Lead changed - 4 times.

Official Basketball Box Score -- Game Totals -- Final Statistics Saint Mary's vs BYU 02/12/15 7:05 pm at Provo, Utah, Marriott Center

Saint Mary's 60 ● 18-6, 10-3

		Total	3-Ptr		Rel	ooun	ds .							
##	Player	FG-FGA	FG-FGA	FT-FTA	Off	Def	Tot	PF	TP	Α	TO	Blk	Stl	Min
00	Waldow,Brad *	6-12	0-0	5-10	2	3	5	3	17	3	3	1	0	28
03	Carter, Kerry *	4-12	1-5	2-2	0	1	1	2	11	1	4	0	0	31
22	Jackson,Garrett *	3-9	0-2	7-8	1	1	2	2	13	0	1	0	1	34
30	Simmons,Desmond *	0-2	0-0	0-0	2	3	5	3	0	0	0	0	0	22
41	Naar,Emmett *	1-3	0-1	0-0	0	1	1	1	2	1	2	0	0	24
05	Biebel,Jack	0-0	0-0	0-0	0	0	0	0	0	0	0	0	0	2
11	Pineau,Dane	2-2	0-0	0-0	3	5	8	1	4	1	0	1	2	23
13	Landale,Jock	1-1	0-0	3-3	0	1	1	1	5	0	3	0	0	8
20	Bright,Aaron	2-5	1-1	1-1	1	1	2	2	6	1	1	0	0	18
24	Hermanson, Calvin	0-2	0-2	0-0	0	0	0	4	0	0	0	0	1	7
25	Duffy,Treaven	1-1	0-0	0-0	0	0	0	1	2	0	1	0	2	3
	Team				0	1	1							
	Totals	20-49	2-11	18-24	9	17	26	20	60	7	15	2	6	200

FG % 1st Half: 11-26 42.3% 2nd half: 9-23 39.1% Game: 20-49 40.8% 3FG % 1st Half: 2-7 28.6% 2nd half: 0-4 0.0% Game: 2-11 18.2% FT% 1st Half: 6-7 85.7% 2nd half: 12-17 70.6% Game: 18-24 75.0%

Total 3-Ptr

Deadball Rebounds

BYU 82 • 19-8, 9-5

		Total	. 3-PLF		. Kei	our	us .							
##	Player	FG-FGA	FG-FGA	FT-FTA	Off	Def	Tot	PF	TP	Α	TO	Blk	Stl	Min
01	FISCHER, Chase *	4-9	4-8	2-4	2	2	4	0	14	1	1	0	2	30
03	HAWS, Tyler *	6-13	2-4	1-1	1	3	4	4	15	2	0	0	0	19
05	COLLINSWORTH, Kyle *	7-14	0-0	3-4	2	7	9	0	17	3	2	0	1	32
12	SHARP, Josh *	2-3	0-0	4-4	5	1	6	4	8	5	0	1	1	25
44	KAUFUSI, Corbin *	0-0	0-0	0-0	0	5	5	2	0	0	1	4	0	19
02	ELLIS, Jordan	0-0	0-0	0-0	0	0	0	0	0	0	0	0	0	2
10	ANDRUS, Ryan	1-2	0-1	0-0	0	1	1	3	2	0	0	1	2	14
15	TOOLSON, Jake	0-0	0-0	0-0	0	0	0	0	0	0	1	0	0	6
23	HALFORD, Skyler	7-12	1-4	2-2	0	0	0	1	17	5	2	0	2	25
24	BARTLEY IV, Frank	2-4	2-2	3-4	0	3	3	0	9	3	1	1	0	16
30	NIXON, Dalton	0-0	0-0	0-0	0	0	0	0	0	0	1	0	1	3
35	NEILSON, Isaac	0-1	0-0	0-0	0	0	0	0	0	0	1	0	0	2
41	WORTHINGTON, Luke	0-0	0-0	0-0	0	0	0	5	0	0	0	0	0	7
	Team				3	2	5							
	Totals	29-58	9-19	15-19	13	24	37	19	82	19	10	7	9	200

FG % 1st Half: 16-30 53.3% 2nd half: 13-28 46.4% Game: 29-58 50.0% 3FG % 1st Half: 6-10 60.0% 2nd half: 3-9 33.3% Game: 9-19 47.4% FT% 1st Half: 4-4 100.0 2nd half: 11-15 73.3% Game: 15-19 78.9%

Deadball Rebounds

Officials: Michael Reed, Michael Irving, Tommy Nunez Technical fouls: Saint Mary's-None. BYU-None. Attendance: 14317

Score by periods	1st	2nd	Total
Saint Mary's	30	30	60
BYU	42	40	82

Last FG - SMC 2nd-00:00, BYU 2nd-03:41. Largest lead - SMC None, BYU by 31 2nd-08:43. SMC led for 00:00. BYU led for 39:11. Game was tied for 00:46.

Score tied - 1 time. Lead changed - 0 times.

Official Basketball Box Score -- Game Totals -- Final Statistics Pacific vs BYU

02/14/15 7:05 pm at Provo, Utah, Marriott Center

Pacific 59 • 10-16, 2-12

			Total	3-Ptr		Rel	ooun	ds							
##	Player		FG-FGA	FG-FGA	FT-FTA	Off	Def	Tot	PF	TP	Α	TO	Blk	Stl	Min
02	WALLACE, T.J.	*	4-13	1-5	0-0	1	4	5	4	9	0	2	0	1	27
11	AGUIRRE, Gabriel	*	6-12	0-0	2-7	3	3	6	2	14	3	0	1	0	36
12	THOMPSON, Eric	*	4-9	0-0	3-4	1	4	5	4	11	0	0	1	0	26
22	BOWLES, Ray	*	1-5	0-2	0-0	2	2	4	4	2	2	0	0	1	25
24	TAYLOR, David	*	4-9	3-5	0-0	1	0	1	3	11	2	1	0	1	28
03	KOBRE, Alec		0-0	0-0	0-0	0	0	0	0	0	0	0	0	0	1
05	ROBINSON, Dulani		5-14	2-8	0-0	0	4	4	0	12	5	1	0	0	37
21	LAMPKIN, Jacob		0-2	0-0	0-1	1	1	2	3	0	0	1	1	0	16
25	WARNER, Kaleb		0-1	0-0	0-0	0	0	0	0	0	0	0	0	0	4
	Team					7	0	7							
	Totals		24-65	6-20	5-12	16	18	34	20	59	12	5	3	3	200

FG % 1st Half: 12-33 36.4% 2nd half: 12-32 37.5% Game: 24-65 36.9% 3FG % 1st Half: 2-9 22.2% 2nd half: 4-11 36.4% Game: 6-20 30.0% FT% 1st Half: 4-6 66.7% 2nd half: 1-6 16.7% Game: 5-12 41.7%

BYU 84 • 20-8,10-5

			Total	3-Ptr		Rel	our	ds							
##	Player		FG-FGA	FG-FGA	FT-FTA	Off	Def	Tot	PF	TP	Α	TO	Blk	Stl	Min
01	FISCHER, Chase	*	4-11	4-7	4-4	0	1	1	1	16	2	0	0	1	26
03	HAWS, Tyler	*	7-16	1-4	5-6	1	1	2	1	20	1	1	1	0	32
05	COLLINSWORTH, Kyle	*	4-8	0-0	4-7	3	9	12	1	12	9	3	1	0	33
12	SHARP, Josh	*	1-1	1-1	0-0	3	5	8	4	3	1	1	2	0	15
44	KAUFUSI, Corbin	*	3-4	0-0	0-0	1	1	2	3	6	0	0	1	0	17
02	ELLIS, Jordan		0-0	0-0	0-0	0	1	1	0	0	0	0	0	0	1
10	ANDRUS, Ryan		0-0	0-0	0-0	1	1	2	1	0	0	1	0	0	13
15	TOOLSON, Jake		0-0	0-0	0-0	0	0	0	0	0	0	0	0	0	1
23	HALFORD, Skyler		6-10	2-3	4-4	1	2	3	1	18	4	1	0	0	27
24	BARTLEY IV, Frank		3-6	1-3	0-1	1	3	4	1	7	1	0	3	0	18
30	NIXON, Dalton		1-1	0-0	0-0	0	0	0	1	2	0	1	0	0	2
35	NEILSON, Isaac		0-0	0-0	0-0	0	0	0	1	0	0	0	0	0	6
41	WORTHINGTON, Luke		0-1	0-0	0-0	0	2	2	1	0	0	0	1	0	9
	Team					3	4	7							
	Totals		29-58	9-18	17-22	14	30	44	16	84	18	8	9	1	200

FG % 1st Half: 11-26 42.3% 2nd half: 18-32 56.3% Game: 29-58 50.0% 3FG % 1st Half: 4-8 50.0% 2nd half: 5-10 50.0% Game: 9-18 50.0% FT % 1st Half: 7-10 70.0% 2nd half: 10-12 83.3% Game: 17-22 77.3%

Officials: Michael Greenstein, Klaus Endrissat, Daryl Gelinas Technical fouls: Pacific-LAMPKIN, Jacob. BYU-None. Attendance: 16202

Score by periods	1st	2nd	Total
Pacific	30	29	59
BYU	33	51	84

Last FG - PAC 2nd-04:47, BYU 2nd-00:08. Largest lead - PAC by 3 1st-16:30, BYU by 25 2nd-00:08. PAC led for 03:55. BYU led for 32:57. Game was tied for 02:32.

Points	Paint	T/O	Chance	Break	Bench
PAC	22	10	18	2	12
BYU	30	8	23	9	27

Score tied - 8 times. Lead changed - 13 times.

BYU BASKETBALL 2014-15 BOX SCORES

Official Basketball Box Score -- Game Totals -- Final Statistics San Diego vs BYU 02/19/15 8:05 pm at Provo, Utah, Marriott Center

San Diego 62 • 14-14, 7-9

	-		Total	3-Ptr		Dol	ooun	de							
									i					1	l
##	Player		FG-FGA	FG-FGA	FT-FTA	Off	Def	Tot	PF	TP	Α	TO	Blk	Stl	Min
00	ANDERSON, Chris	*	0-4	0-3	4-4	2	2	4	2	4	9	2	0	3	37
01	DEE, Johnny	*	5-13	2-8	1-1	0	4	4	1	13	0	2	0	0	32
02	PERRY, Brandon	*	3-5	0-0	2-6	1	0	1	5	8	0	3	0	0	14
10	SANADZE, Duda	*	5-10	2-4	0-0	1	3	4	5	12	0	2	0	0	22
33	KOK, Jito	*	1-2	0-0	2-2	0	3	3	3	4	0	0	2	0	25
03	BEDART-GHANI, Khalil		0-0	0-0	0-0	0	0	0	0	0	0	0	0	0	1
05	SARBAUGH, Chris		0-2	0-1	0-0	0	0	0	2	0	2	0	0	0	6
11	HARRIS, Marcus		3-6	2-4	1-2	1	0	1	2	9	1	0	0	0	16
13	PUSICA, Vasa		0-1	0-1	0-0	1	0	1	1	0	1	1	0	0	8
15	JACOBS, Thomas		3-3	0-0	1-3	2	1	3	0	7	1	1	1	0	14
22	KERR, Nick		0-1	0-1	0-0	0	0	0	0	0	0	0	0	0	1
25	FAJEMISIN, Simi		0-0	0-0	0-0	0	0	0	2	0	1	0	0	0	3
32	BAILEY, Brett		2-3	1-1	0-0	0	2	2	2	5	0	1	0	0	21
	Team					0	0	0							
	Totals		22-50	7-23	11-18	8	15	23	25	62	15	12	3	3	200

FG % 1st Half: 10-25 40.0% 2nd half: 12-25 48.0% Game: 22-50 44.0% 3FG % 1st Half: 5-15 33.3% 2nd half: 2-8 25.0% Game: 7-23 30.4% FT% 1st Half: 3-4 75.0% 2nd half: 8-14 57.1% Game: 11-18 61.1%

Total 3-Dtr

Deadball Rebounds

BYU 75 • 21-8, 11-5

			IULAI	. 3-PU		Rei	Jour	ius .							
##	Player		FG-FGA	FG-FGA	FT-FTA	Off	Def	Tot	PF	TP	Α	TO	Blk	Stl	Min
01	FISCHER, Chase	*	0-4	0-3	2-2	0	1	1	0	2	1	1	0	2	14
03	HAWS, Tyler	*	8-17	2-3	10-10	2	3	5	2	28	1	4	1	2	35
05	COLLINSWORTH, Kyle	*	6-11	0-0	4-4	3	8	11	4	16	4	4	1	0	35
12	SHARP, Josh	*	0-1	0-0	0-0	0	1	1	1	0	0	0	0	0	9
44	KAUFUSI, Corbin	*	0-1	0-0	2-2	3	1	4	5	2	0	1	2	0	16
10	ANDRUS, Ryan		1-1	1-1	1-2	1	1	2	2	4	0	0	0	0	13
20	WINDER, Anson		5-7	1-2	4-6	1	1	2	2	15	2	0	0	1	30
23	HALFORD, Skyler		1-4	1-2	0-0	0	3	3	3	3	1	1	0	1	20
24	BARTLEY IV, Frank		1-2	1-1	0-1	0	3	3	1	3	2	1	0	0	16
35	NEILSON, Isaac		1-1	0-0	0-0	0	1	1	2	2	0	0	0	0	4
41	WORTHINGTON, Luke		0-0	0-0	0-0	0	1	1	2	0	0	0	0	0	8
	Team					3	1	4							
	Totals		23-49	6-12	23-27	13	25	38	24	75	11	12	4	6	200

Poboundo

FG % 1st Half: 9-22 40,9% 2nd half: 14-27 51,9% Game: 23-49 46,9% 3FG % 1st Half: 2-4 50.0% 2nd half: 4-8 50.0% Game: 6-12 50.0% FT % 1st Half: 13-14 92,9% 2nd half: 10-13 76,9% Game: 23-27 85,2%

Deadball Rebounds 2

Officials: Richard Batsell, Tom Spitznagel, Jimmy Casas Technical fouls: San Diego-None. BYU-None. Attendance: 17092

Score by periods	1st	2nd	Total
San Diego	28	34	62
BYII	33	42	75

Last FG - USD 2nd-03:04, BYU 2nd-00:09. Largest lead - USD by 7 1st-15:05, BYU by 17 2nd-14:37. USD led for 10:15. BYU led for 27:07. Game was tied for 02:31. | Points | Paint | T/O | Chance | Break | Bench | USD | 26 | 12 | 8 | 3 | 21 | BYU | 30 | 15 | 8 | 12 | 27 |

Score tied - 5 times.

Official Basketball Box Score -- Game Totals -- Final Statistics BYU vs Portland 02/26/15 7:00 PM at Portland, Ore. (Chiles Center)

BYU 82 • 22-8 (12-5 WCC)

	(•													
			Total	3-Ptr		Rel	bour	ıds							
##	Player		FG-FGA	FG-FGA	FT-FTA	Off	Def	Tot	PF	TP	Α	TO	Blk	Stl	Min
12	SHARP, Josh	f	0-0	0-0	0-0	2	2	4	3	0	1	0	0	0	12
01	FISCHER, Chase	g	3-11	2-5	0-1	0	2	2	0	8	0	1	0	1	17
03	HAWS, Tyler	g	9-17	0-3	3-5	2	5	7	1	21	1	3	0	1	34
05	COLLINSWORTH, Kyle	g	4-10	0-0	7-7	0	6	6	2	15	11	2	0	3	34
44	KAUFUSI, Corbin	g	3-5	0-0	0-0	4	1	5	5	6	0	0	1	0	15
02	ELLIS, Jordan		0-0	0-0	0-0	0	0	0	0	0	0	0	0	0	1
10	ANDRUS, Ryan		3-4	0-1	2-2	1	2	3	4	8	1	0	0	2	20
20	WINDER, Anson		1-8	1-3	2-2	3	1	4	0	5	2	1	0	5	21
23	HALFORD, Skyler		7-10	4-5	1-1	0	1	1	3	19	0	2	0	1	20
24	BARTLEY IV, Frank		0-3	0-1	0-2	1	2	3	2	0	1	0	0	4	21
35	NEILSON, Isaac		0-0	0-0	0-0	0	0	0	0	0	0	0	0	0	2
41	WORTHINGTON, Luke		0-0	0-0	0-0	0	0	0	3	0	0	0	0	0	3
	Team					2	0	2							
	Totals		30-68	7-18	15-20	15	22	37	23	82	17	9	1	17	200

Deadball Rebounds

Portland 69 • 16-13 (7-10 WCC)

			. I Ocai				Journ	us .							
##	Player		FG-FGA	FG-FGA	FT-FTA	Off	Def	Tot	PF	TP	Α	TO	Blk	Stl	Min
52	GERUN, Volodymyr	f	2-4	0-0	4-6	2	3	5	1	8	2	2	2	0	25
12	VAN DER MARS, Thoma	С	3-7	0-0	2-8	6	7	13	4	8	0	2	3	3	33
00	BAILEY, Kevin	g	4-15	1-5	9-9	1	4	5	5	18	0	4	0	0	28
01	PRESSLEY, Bryce	g	6-7	4-5	0-2	0	1	1	2	16	1	4	2	2	36
02	WINTERING, Alec	g	6-10	0-1	1-2	0	3	3	2	13	7	5	0	0	36
10	TODD, Jason		2-5	1-2	1-1	2	4	6	0	6	2	1	0	0	26
11	SHARP, Bobby		0-3	0-3	0-0	0	1	1	2	0	0	0	0	2	12
24	TAYLOR, Gabe		0-0	0-0	0-0	0	0	0	1	0	0	1	0	0	3
54	ZUBIZARRETA, Aitor		0-0	0-0	0-0	1	0	1	0	0	0	0	0	0	1
	Team					0	4	4							
	Totals		23-51	6-16	17-28	12	27	39	17	69	12	19	7	7	200

Rehounds

FG % 1st Half: 15-28 53.6% 2nd half: 8-23 34.8% Game: 23-51 45.1% 3FG % 1st Half: 5-10 50.0% 2nd half: 1-6 16.7% Game: 6-16 37.5% FT % 1st Half: 6-8 75.0% 2nd half: 11-20 55.0% Game: 17-28 60.7%

Deadball Rebounds

Officials: Greg Nixon, Klaus Endrissat, Ken Ditty Technical fouls: BYU-None. Portland-None. Attendance: 3743

Score by periods	1st	2nd	Total
BYU	33	49	82
Portland	41	28	69

Last FG - BYU 2nd-01:15, POR 2nd-01:07. Largest lead - BYU by 15 2nd-01:15, POR by 8 1st-00:16. BYU led for 16:33. POR led for 19:26. Game was tied for 04:01. | In Off | 2nd | Fast | Points | Paint | T/O | Chance | Break | Bench | BYU | 34 | 23 | 14 | 4 | 32 | POR | 32 | 8 | 13 | 4 | 6 |

Score tied - 9 times. Lead changed - 9 times.

Official Basketball Box Score -- Game Totals -- Final Statistics BYU COUGARS vs GONZAGA BULLDOGS 02/28/15 7:00 pm at McCARTHEY ATHLETIC CENTER

BYU COUGARS 73 • 23-8, 13-5 WCC

			Total	3-Ptr		Rel	oour	nds							
##	Player		FG-FGA	FG-FGA	FT-FTA	Off	Def	Tot	PF	TP	Α	TO	Blk	Stl	Min
12	SHARP, Josh	f	0-0	0-0	0-0	2	1	3	2	0	0	0	1	0	8
44	KAUFUSI, Corbin	С	2-2	0-0	3-5	2	4	6	4	7	0	0	3	2	29
01	FISCHER, Chase	g	5-11	3-7	0-0	0	4	4	0	13	0	1	0	0	23
03	HAWS, Tyler	g	3-11	0-0	4-8	1	3	4	1	10	1	5	0	2	31
05	COLLINSWORTH, Kyle	g	8-17	0-1	4-7	6	2	8	5	20	3	2	1	2	35
10	ANDRUS, Ryan		0-0	0-0	2-4	0	2	2	1	2	0	0	0	0	3
20	WINDER, Anson		1-4	1-2	1-2	0	0	0	3	4	2	1	0	1	24
23	HALFORD, Skyler		5-9	2-3	2-3	0	4	4	2	14	1	0	0	1	27
24	BARTLEY IV, Frank		1-5	1-3	0-0	1	1	2	1	3	2	0	1	0	12
35	NEILSON, Isaac		0-0	0-0	0-0	0	0	0	0	0	0	0	0	0	0+
41	WORTHINGTON, Luke		0-0	0-0	0-0	0	0	0	5	0	1	0	0	1	8
	Team					3	5	8				2			
	Totals		25-59	7-16	16-29	15	26	41	24	73	10	11	6	9	200

FG % 1st Half: 13-33 39.4% 2nd half: 12-26 46.2% Game: 25-59 42.4% 3FG % 1st Half: 6-11 54.5% 2nd half: 1-5 20.0% Game: 7-16 43.8% FT % 1st Half: 4-9 44.4% 2nd half: 12-20 60.0% Game: 16-29 55.2%

Deadball

GONZAGA BULLDOGS 70 • 29-2, 17-1 WCC

			Total	3-Ptr		Ret	ooun	ıds į							
##	Player		FG-FGA	FG-FGA	FT-FTA	Off	Def	Tot	PF	TP	Α	TO	Blk	Stl	Min
33	WILTJER, Kyle	f	2-11	0-4	0-0	1	5	6	1	4	1	1	0	0	23
24	KARNOWSKI, Przemek	С	4-8	0-0	0-0	1	2	3	0	8	0	1	3	0	22
04	PANGOS, Kevin	g	3-12	2-5	0-0	0	3	3	3	8	5	2	0	4	39
05	BELL JR., Gary	g	1-4	1-3	0-0	0	1	1	4	3	2	0	0	2	23
22	WESLEY, Byron	g	6-9	0-0	5-7	1	8	9	4	17	1	3	0	1	28
00	MELSON, Silas		1-1	1-1	0-0	0	1	1	1	3	1	0	0	0	5
03	DRANGINIS, Kyle		2-3	1-2	3-4	2	2	4	3	8	1	2	1	1	24
11	SABONIS, Domantas		4-6	0-0	4-8	4	4	8	3	12	2	2	0	0	27
21	McCLELLAN, Eric		2-3	1-1	2-2	0	1	1	1	7	0	1	0	0	9
	Team					2	1	3							
	Totals		25-57	6-16	1/1-21	11	28	30	20	70	13	12	1	Ω	200

FG % 1st Half: 15-30 50.0% 2nd half: 10-27 37.0% Game: 25-57 43.9% 3FG % 1st Half: 5-8 62.5% 2nd half: 1-8 12.5% Game: 6-16 37.5% FT% 1st Half: 1-2 50.0% 2nd half: 13-19 68.4% Game: 14-21 66.7%

1 66.7%

Officials: Michael Reed, Frank Harvey, Glen Mayberry
Technical fouls: BYU COUGARS-None. GONZAGA BULLDOGS-None.
Attendance: 6000

Score by periods 1st 2nd Total

 Points BYU
 Paint 24
 14
 19
 4
 23

 GON
 28
 11
 12
 2
 30

Score tied - 1 time. Lead changed - 0 times.

Official Basketball Box Score -- Game Totals -- Final Statistics Santa Clara vs BYU

03-07-15 8:30 PM at Orleans Arena (Las Vegas, Nev.)

Santa Clara 76 • 14-18 (7-11)

			Total	3-Ptr		Reb	oun	ds							
##	Player		FG-FGA	FG-FGA	FT-FTA	Off	Def	Tot	PF	TP	Α	TO	Blk	Stl	Min
43	KRATCH, Nate	f	1-2	0-0	2-2	2	5	7	4	4	0	0	2	0	27
03	CLARK, Brandon	g	8-18	2-7	5-7	0	5	5	3	23	4	3	0	1	28
04	PUGH, Jarvis	g	1-2	0-0	0-0	0	5	5	4	2	2	1	0	0	36
20	JOHNSON, Denzel	g	5-10	0-2	2-2	0	3	3	3	12	3	1	0	2	29
23	BROWNRIDGE, Jared	g	10-17	6-11	3-3	0	1	1	2	29	2	0	0	3	38
00	EDWARDS, Stephen		1-1	1-1	0-0	0	1	1	0	3	0	3	0	0	7
01	WARDLOW, Evan		0-2	0-0	0-0	0	3	3	3	0	0	1	1	0	20
05	RICHARD, Jalen		0-1	0-0	0-0	0	0	0	0	0	0	0	0	0	1
22	HUBBARD, Matt		1-6	1-1	0-1	3	1	4	4	3	0	0	0	0	11
50	NDUMANYA, Emmanuel		0-0	0-0	0-0	0	1	1	2	0	0	0	0	0	3
	Team					1	1	2							
	Totals		27-59	10-22	12-15	6	26	32	25	76	11	9	3	6	200

FG % 1st Half: 14-27 51.9% 2nd half: 13-32 40.6% Game: 27-59 45.8% 3FG % 1st Half: 6-10 60.0% 2nd half: 4-12 33.3% Game: 10-22 45.5% FT% 1st Half: 2-2 10.00 2nd half: 10-13 76.9% Game: 12-15 80.0%

Rebounds

BYU 78 • 24-8 (13-5)

			Total	3-Ptr		Rel	bour	ıds							
##	Player		FG-FGA	FG-FGA	FT-FTA	Off	Def	Tot	PF	TP	Α	TO	Blk	Stl	Min
12	SHARP, Josh	f	0-0	0-0	0-0	0	0	0	1	0	0	0	0	1	12
44	KAUFUSI, Corbin	С	1-1	0-0	5-6	3	4	7	4	7	1	2	2	2	27
01	FISCHER, Chase	g	2-7	2-5	0-0	0	1	1	4	6	1	1	0	0	30
03	HAWS, Tyler	g	9-19	1-5	11-12	1	8	9	0	30	2	2	0	1	34
05	COLLINSWORTH, Kyle	g	5-8	0-0	5-8	2	6	8	2	15	3	1	0	1	30
10	ANDRUS, Ryan		0-1	0-0	0-0	0	0	0	0	0	0	1	0	0	7
20	WINDER, Anson		1-3	1-1	4-6	0	5	5	0	7	1	1	0	0	16
23	HALFORD, Skyler		4-7	1-4	0-0	0	0	0	4	9	1	1	0	1	18
24	BARTLEY IV, Frank		0-4	0-0	4-4	0	2	2	0	4	3	0	1	0	21
35	NEILSON, Isaac		0-0	0-0	0-2	1	2	3	2	0	0	0	0	0	5
	Team					0	1	1							
	Totals		22-50	5-15	29-38	7	29	36	17	78	12	9	- 3	6	200

FG % 1st Half: 10-23 43.5% 2nd half: 12-27 44.4% Game: 22-50 44.0% 3FG % 1st Half: 2-8 25.0% 2nd half: 3-7 42.9% Game: 51-33.3% FT % 1st Half: 14-18 77.8% 2nd half: 15-20 75.0% Game: 29-38 76.3%

Rebounds 4

Officials: Deldre Carr, Marc Beasley, Kurt Walker Technical fouls: Santa Clara-None. BYU-None. Attendance: 8537

Score by periods	1st	2nd	Total
Santa Clara	36	40	76
BYU	36	42	78

Last FG - SCU 2nd-00:28, BYU 2nd-00:04. Largest lead - SCU by 5 1st-02:51, BYU by 8 2nd-11:04. SCU led for 15:56. BYU led for 17:55. Game was tied for 06:06. In Off 2nd Fast Points Paint T/O Chance Break Bench SCU 26 11 3 4 6 BYU 28 9 7 2 20

> Score tied - 10 times. Lead changed - 10 times.

BYU BASKETBALL 2014-15 BOX SCORES

Official Basketball Box Score -- Game Totals -- Final Statistics Portland vs BYU 03/09/15 8:30PM at The Orleans Arena (Las Vegas,NV)

Portland 70 • 17-15 (7-11)

			Total	3-Ptr		Rel	oun	ds							
##	Player		FG-FGA	FG-FGA	FT-FTA	Off	Def	Tot	PF	TP	Α	TO	Blk	Stl	Min
10	TODD, Jason	f	0-3	0-1	0-0	2	1	3	0	0	0	0	0	1	25
12	VAN DER MARS, Thomas	С	4-7	0-0	8-10	3	6	9	3	16	0	1	2	0	33
00	BAILEY, Kevin	g	3-10	0-1	2-2	0	0	0	5	8	0	1	0	1	21
01	PRESSLEY, Bryce	g	5-9	0-2	2-2	1	2	3	1	12	2	3	0	3	31
02	WINTERING, Alec	g	1-3	0-1	4-6	0	1	1	1	6	2	3	0	2	20
05	TYSON, D'Marques		0-1	0-1	0-0	0	0	0	0	0	0	0	0	0	5
11	SHARP, Bobby		1-5	1-4	0-0	0	1	1	1	3	3	0	0	0	21
15	HARTWICH, Philipp		0-1	0-0	2-2	0	1	1	0	2	0	0	0	0	5
20	LIVINGSTON, Max		0-0	0-0	0-0	0	0	0	0	0	0	0	0	0	2
24	TAYLOR, Gabe		7-8	0-0	0-0	0	0	0	1	14	0	1	0	1	15
52	GERUN, Volodymyr		0-2	0-0	4-4	2	3	5	1	4	0	3	0	0	9
54	ZUBIZARRETA, Aitor		2-2	1-1	0-0	0	0	0	3	5	1	1	0	3	13
	Team					1	2	3							
	Totals		23-51	2-11	22-26	9	17	26	16	70	8	13	2	11	200

FG % 1st Half: 9-29 31.0% 2nd half: 14-22 63.6% Game: 23-51 45.1% 3FG % 1st Half: 1-8 12.5% 2nd half: 1-3 33.3% Game: 2-11 18.2% FT % 1st Half: 5-8 62.5% 2nd half: 17-18 94.4% Game: 22-26 84.6%

Deadball Rebounds 3

BYU 84 • 25-8 (13-5)

			Total	3-Ptr		Rel	oour	ds							
##	Player		FG-FGA	FG-FGA	FT-FTA	Off	Def	Tot	PF	TP	Α	TO	Blk	Stl	Min
12	SHARP, Josh	f	0-0	0-0	0-0	0	1	1	3	0	1	1	1	1	11
44	KAUFUSI, Corbin	c	4-6	0-0	1-1	2	4	6	4	9	0	2	0	0	18
01	FISCHER, Chase	ا و	7-15	6-12	4-5	1	1	2	1	24	0	2	0	0	30
03	HAWS, Tyler	ا و	8-11	2-4	0-0	1	0	1	2	18	3	4	0	2	35
05	COLLINSWORTH, Kyle	9	4-8	0-0	5-6	4	10	14	0	13	11	4	0	2	32
02	ELLIS, Jordan		0-0	0-0	0-0	0	0	0	0	0	0	1	0	0	2
10	ANDRUS, Ryan		0-0	0-0	0-0	0	1	1	2	0	0	0	0	0	11
15	TOOLSON, Jake		0-0	0-0	0-0	0	0	0	1	0	0	0	0	0	3
23	HALFORD, Skyler		4-6	2-2	0-0	1	2	3	3	10	2	3	0	0	22
24	BARTLEY IV, Frank		2-7	0-2	2-3	0	0	0	1	6	2	0	1	3	23
30	NIXON, Dalton		0-1	0-1	0-0	0	0	0	0	0	0	0	0	0	2
35	NEILSON, Isaac		2-2	0-0	0-0	0	0	0	2	4	0	0	0	0	6
41	WORTHINGTON, Luke		0-0	0-0	0-0	0	0	0	2	0	0	0	0	0	5
	Team					1	1	2							
	Totals	Т	31-56	10-21	12-15	10	20	30	21	84	19	17	2	8	200

FG % 1st Half: 15-26 57.7% 2nd half: 16-30 53.3% Game: 31-56 55.4% 3FG % 1st Half: 8-12 66.7% 2nd half: 2-9 22.2% Game: 10-21 47.6% FT % 1st Half: 4-5 80.0% 2nd half: 8-10 80.0% Game: 12-15 80.0%

Deadball Rebounds 1

Officials: Technical fouls: Portland-None. BYU-None. Attendance: 8546

Score by periods	1st	2nd	Total		
Portland	24	46	70	Points	Pa
BYU	42	42	84	POR BYU	3

Last FG - POR 2nd-00:07, BYU 2nd-00:18. Largest lead - POR by 2 1st-19:35, BYU by 23 2nd-10:25. POR led for 00:31. BYU led for 37:07. Game was tied for 02:13.

Off 2nd Fast T/O Chance Break Bench 13 9 0 28 22 13 4 20

Score tied - 4 times. Lead changed - 1 time.

Official Basketball Box Score -- Game Totals -- Final Statistics BYU vs Gonzaga 03/10/15 6:00 PM at Orleans Arena (Las Vegas, Nev.)

BYU 75 • 25-9

			Total	3-Ptr		Rel	oour	ıds							
##	Player		FG-FGA	FG-FGA	FT-FTA	Off	Def	Tot	PF	TP	Α	TO	Blk	Stl	Min
12	SHARP, Josh	f	1-2	0-0	0-1	2	2	4	3	2	0	0	1	0	24
44	KAUFUSI, Corbin	С	0-1	0-0	0-1	4	5	9	4	0	0	2	1	0	22
01	FISCHER, Chase	g	3-12	0-4	0-0	0	2	2	0	6	2	0	0	0	29
03	HAWS, Tyler	g	6-14	0-3	3-3	0	4	4	4	15	4	2	0	0	29
05	COLLINSWORTH, Kyle	g	9-22	1-1	9-11	4	4	8	1	28	5	3	0	1	35
02	ELLIS, Jordan		0-0	0-0	0-0	0	0	0	0	0	0	0	0	0	0+
10	ANDRUS, Ryan		1-1	1-1	0-0	0	0	0	3	3	0	0	0	0	3
15	TOOLSON, Jake		1-1	0-0	0-0	0	1	1	1	2	0	0	0	0	4
23	HALFORD, Skyler		4-10	3-5	2-2	0	1	1	4	13	0	1	0	0	27
24	BARTLEY IV, Frank		0-2	0-0	0-0	1	0	1	0	0	1	2	0	0	7
30	NIXON, Dalton		0-0	0-0	0-0	0	0	0	0	0	0	0	0	0	0+
35	NEILSON, Isaac		1-1	1-1	1-2	0	5	5	3	4	0	0	0	0	12
41	WORTHINGTON, Luke		1-1	0-0	0-0	3	2	5	4	2	0	0	0	0	8
	Team					1	1	2							
	Totals		27-67	6-15	15-20	15	27	42	27	75	12	10	2	1	200

FG % 1st Half: 13-34 38.2% 2nd half: 14-33 42.4% Game: 27-67 40.3% 3FG % 1st Half: 5-10 50.0% 2nd half: 1-5 20.0% Game: 6-15 40.0% FT% 1st Half: 11-14 78.6% 2nd half: 4-6 66.7% Game: 15-20 75.0%

Gonzaga 91 • 32-2

			Total	3-Ptr		Rel	ooun	ds							
##	Player		FG-FGA	FG-FGA	FT-FTA	Off	Def	Tot	PF	TP	Α	TO	Blk	Stl	Min
33	WILTJER, Kyle	f	7-12	3-3	1-3	1	9	10	1	18	1	3	0	0	35
24	KARNOWSKI, Przemek	С	4-8	0-0	4-8	2	2	4	3	12	1	0	0	1	20
04	PANGOS, Kevin	g	5-8	2-3	4-5	1	2	3	2	16	5	2	0	1	40-
05	BELL JR., Gary	g	5-11	3-6	2-3	0	4	4	1	15	1	0	0	2	28
22	WESLEY, Byron	g	1-4	0-0	1-2	0	4	4	4	3	3	0	0	0	20
00	MELSON, Silas		0-0	0-0	0-0	0	0	0	0	0	0	0	0	0	0+
02	NUNEZ, Angel		0-0	0-0	0-0	0	0	0	1	0	0	0	0	0	5
03	DRANGINIS, Kyle		3-4	0-0	4-6	0	1	1	3	10	2	1	2	2	24
11	SABONIS, Domantas		4-6	0-0	7-8	3	3	6	3	15	1	0	1	0	18
14	GRIFFIN, Connor		0-0	0-0	0-0	0	0	0	0	0	0	0	0	0	0+
21	McCLELLAN, Eric		0-1	0-0	2-2	0	0	0	0	2	1	0	0	1	10
	Team					0	5	5							
	Totals		29-54	8-12	25-37	7	30	37	18	91	15	6	3	7	200

FG % 1st Half: 16-33 48.5% 2nd half: 13-21 61.9% Game: 29-54 53.7% 3FG % 1st Half: 5-7 71.4% 2nd half: 3-5 60.0% Game: 8-12 65.7% TF % 1st Half: 11-17 64.7% 2nd half: 14-20 70.0% Game: 25-37 6.76%

Officials: Tommy Nunez, Mike Greenstein, Michael Irving Technical fouls: BYU-TEAM. Gonzaga-None. Attendance: 8585 Winner receives WCC's automatic berth to 2015 NCAA Basketball Tournament

Score by periods	1st	2nd	Total		In		Off	Off 2nd	Off 2nd Fas
BYU	42	33	75	Points	Paint	T/C)	Chance	Chance Brea
onzaga	48	43	91	BYU GON	20 34	16		12	12 2

Last FG - BYU 2nd-00:24, GON 2nd-01:03. Largest lead - BYU by 2 1st-17:17, GON by 18 2nd-00:28. BYU led for 01:50. GON led for 33:40. Game was tied for 04:02.

Score tied - 3 times. Lead changed - 4 times.

BYU BASKETBALL SEASON STATS

THE STAT CREW SYSTEM BYU Combined Team Statistics (as of Mar 10, 2015) All games

Overall record: 25-9 Conf: 13-5 Home: 13-3 Away: 8-3 Neutral: 4-3

					Total		3-Poi	nt	F-Thro	w		Rebou	ınds									
##	Player	gp-gs	min	avg	fg-fga	fg%	3fg-fga	3fg%	ft-fta	ft%	off	def	tot	avg	pf	dq	а	to	blk	stl	pts	avg
03	HAWS, Tyler	34-34	1087	32.0	245-515	.476	49-138	.355	204-233	.876	45	106	151	4.4	47	0	78	67	9	33	743	21.9
05	COLLINSWORTH, Kyl	32-32	993	31.0	157-328	.479	6-21	.286	128-173	.740	80	199	279	8.7	69	1	187	91	11	59	448	14.0
20	WINDER, Anson	28-9	735	26.3	123-259	.475	44-116	.379	76-105	.724	16	84	100	3.6	57	0	52	31	6	39	366	13.1
01	FISCHER, Chase	33-32	880	26.7	140-337	.415	97-236	.411	48-61	.787	10	59	69	2.1	48	0	65	48	2	25	425	12.9
23	HALFORD, Skyler	33-4	604	18.3	90-185	.486	49-102	.480	59-67	.881	10	48	58	1.8	63	0	75	49	0	24	288	8.7
44	KAUFUSI, Corbin	33-12	528	16.0	35-63	.556	0-0	.000	39-65	.600	55	72	127	3.8	112	4	3	31	33	11	109	3.3
35	NEILSON, Isaac	34-5	308	9.1	39-79	.494	8-23	.348	20-32	.625	34	48	82	2.4	56	0	5	13	10	10	106	3.1
33	AUSTIN, Nate	10-10	197	19.7	9-18	.500	1-5	.200	11-14	.786	15	41	56	5.6	22	2	9	3	2	7	30	3.0
24	BARTLEY IV, Frank	32-0	292	9.1	23-61	.377	7-23	.304	25-40	.625	9	45	54	1.7	19	0	39	19	11	15	78	2.4
15	TOOLSON, Jake	25-0	196	7.8	21-50	.420	16-40	.400	2-2	1.000	3	32	35	1.4	18	0	12	6	0	7	60	2.4
30	NIXON, Dalton	27-2	262	9.7	20-47	.426	3-18	.167	13-13	1.000	12	33	45	1.7	32	1	21	12	4	4	56	2.1
10	ANDRUS, Ryan	20-0	150	7.5	12-21	.571	3-8	.375	11-16	.688	12	16	28	1.4	24	0	3	5	2	4	38	1.9
41	WORTHINGTON, Luke	32-21	406	12.7	21-46	.457	0-0	.000	18-27	.667	23	31	54	1.7	92	4	6	14	2	10	60	1.9
12	SHARP, Josh	22-9	221	10.0	12-21	.571	2-4	.500	6-9	.667	25	25	50	2.3	34	0	14	6	9	8	32	1.5
02	ELLIS, Jordan	16-0	41	2.6	1-2	.500	0-0	.000	0-2	.000	0	5	5	0.3	4	0	3	2	0	1	2	0.1
	Team										66	51	117		1			5				
	Total	34	6900		948-2032	.467	285-734	.388	660-859	.768	415	895	1310	38.5	698	12	572	402	101	257	2841	83.6
	Opponents	34	6900		858-1972	.435	211-643	.328	540-770	.701	354	788	1142	33.6	718	16	469	449	119	224	2467	72.6

SCORING 2841 2467 11/14/14 LONG BEACH STATE W 95-90 16778 Points per game 83.6 72.6 11/18/14 ARKANASS-LILE ROCK W 91-62 12469 Scoring margin +11.0 - 11/19/14 SOUTHERN VIRGINIA W 10-62 12469 FIELD GOALS-ATT 948-2032 858-1972 11-24-14 vs SAN DIEGO STATE Lo2 87-92 2400 Field goal pct 467 A35 11-25-14 vs Chaminade W 121-85 2400 3 POINT FG-ATT 285-734 211-643 11-26-14 vs Chaminade W 90-76 16770 3-point FG pct 388 328 11/29/14 EASTERN KENTUCKY W 90-76 16770 3-pt FG made per game 8.4 6.2 12/00/14 at Utah State W 91-81 10270 Free throw pct .768 .701 12/10/14 UTAH L 61-65 20990 Fibrous made per game 138.5	TEAM STATISTICS	BYU	OPP	_	Date	Opponent		Score	Att.
Scoring margin					11/14/14	LONG BEACH STATE	W	95-90	16778
FIELD GOALS-ATT			72.6		11/18/14	ARKANSAS-LITTLE ROCK	W	91-62	12469
Field goal pct			-		11/19/14	SOUTHERN VIRGINIA	W	101-48	13099
3 POINT FG-ATT 285-734 211-643 11-26-14 vs PURDUE Let 85-87 2400					11-24-14	vs SAN DIEGO STATE	Lo2	87-92	2400
3-point FG pct 3-88 3-28 11/29/14 EASTERN KENTUCKY W 90-76 16770					11-25-14	vs Chaminade	W	121-85	2400
3-pt FG made per game					11-26-14	vs PURDUE	Lot	85-87	2400
FREE THROWS-ATT 660-859 540-770 12/06/14 vs Hawaii W 90-70 13623 Free throw pct .768 .701 12/10/14 UTAH L 61-65 20900 F-Throws made per game 19.4 15.9 12/13/14 at Weber State W 76-60 10122 REBOUNDS 1310 1142 12/20/14 STANFORD W 79-77 13247 Rebounds per game 38.5 33.6 12/23/14 UMASS Wot 77-71 15789 Rebounding margin +4.9 - 12/29/14 PORTLAND W 97-88 17452 ASSISTS 572 469 12/29/14 PORTLAND W 87-86 2375 TURNOVERS 402 449 01/03/15 at Santa Clara W 81-86 2375 Turnover per game 11.8 13.2 01/08/15 PEPPERDINE L 61-67 15852 Turnover ratio 1.4 1.0 01/15/15 at Santa Clara W 85-72 16912 STEALS 257					11/29/14	EASTERN KENTUCKY	W	90-76	16770
Free throw pct					12/02/14	at Utah State	W	91-81	10270
F-Throws made per game					12/06/14	vs Hawaii	W	90-70	13623
REBOUNDS 1310 1142 12/20/14 STANFORD W 79-77 13247 Rebounds per game 38.5 33.6 12/23/14 UMASS Wot 77-71 15789 Rebounding margin +4.9 - 12/27/14 GONZAGA L 80-87 20900 ASSISTS 572 469 - 12/29/14 PORTLAND W 97-88 17452 Assists per game 16.8 13.8 - 01/03/15 at Santa Clara W 81-46 2375 TURNOVERS 402 449 - 01/03/15 at University of San Francisco W 99-68 2585 Turnover pagame 11.8 13.2 - 01/08/15 PEPPPERDINE L 61-67 15852 Turnover margin +1.4 - - 01/10/15 LOYOLA MARYMOUNT W 85-72 16912 Assist/turnover ratio 1.4 1.0 01/15/15 at Pacific W 93-80 3626 <	•				12/10/14	UTAH	L	61-65	20900
Rebounds per game 38.5 33.6 12/23/14 UMASS Wot 77-71 15789 Rebounding margin +4.9 - 12/27/14 GONZAGA L 80-87 20900 ASSISTS 572 469 - 12/29/14 PORTLAND W 97-88 17452 Assists per game 16.8 13.8 - 01/01/15 at Santa Clara W 81-46 2375 TURNOVERS 402 449 - 01/03/15 at University of San Francisco W 99-68 2585 Turnover per game 11.8 13.2 01/08/15 PEPPERDINE L 61-67 15852 Turnover margin +1.4 - 01/10/15 LOYOLA MARYMOUNT W 85-72 16912 Assist/turnover ratio 1.4 1.0 01/13/15 at Pacific W 93-80 3626 STEALS 257 224 01/17/15 at Saint Mary's (CA) L 77-82 3500 Steals per game					12/13/14	at Weber State	W	76-60	10122
Rebounding margin					12/20/14	STANFORD	W	79-77	13247
ASSISTS Assists per game 16.8 13.8 13.8 01/01/15 at Santa Clara W 81-46 2375 TURNOVERS 402 449 01/03/15 at University of San Francisco W 99-68 2585 Turnovers per game 11.8 13.2 01/08/15 PEPPERDINE L 61-67 15852 Turnover margin +1.4 - 01/10/15 LOYOLA MARYMOUNT W 85-72 16912 Steals per game 1.4 1.0 01/15/15 at Pacific W 93-80 3626 STEALS Steals per game 7.6 6.6 01/12/15 at Sant Mary's (CA) L 74-77 2463 BLOCKS 101 119 01/29/15 SAN FRANCISCO W 78-74 12452 Blocks per game 3.0 3.5 01/31/15 SANTA CLARA W 78-57 17771 ATTENDANCE Domains Home games-Avg/Game 16-16125 11-4595 Neutral site-Avg/Game 16-16125 11-4595 Neutral site-Avg/Game 1326 1476 28 11 2841 Opponents 1138 1289 24 16 2467 D0/20/15 at GonZAGA BULLDOGS W 73-70 6000			33.6		12/23/14	UMASS	Wot	77-71	15789
Assists per game 16.8 13.8 01/01/15 at Santa Clara W 81-46 2375 TURNOVERS 402 449 01/03/15 at University of San Francisco W 99-68 2585 Turnover per game 11.8 13.2 01/08/15 PEPPERDINE L 61-67 15852 Turnover margin +1.4 - 01/10/15 LOYOLA MARYMOUNT W 85-72 16912 Assist/turnover ratio 1.4 1.0 01/15/15 at Pacific W 93-80 3626 STEALS 257 224 01/17/15 at Saint Mary's (CA) L 77-82 3500 Steals per game 7.6 6.6 01/24/15 at San Diego L 74-77 2463 BLOCKS 101 119 01/29/15 SAN FRANCISCO W 78-74 12452 Blocks per game 3.0 3.5 01/31/15 SANTA CLARA W 78-57 17771 ATTENDANCE 258002 97037 02/05/15 at Pepperdine L 74-80 2630 Home games-Avg/Game			-	*	12/27/14	GONZAGA	L	80-87	20900
TURNOVERS 402 449 • 01/03/15 at University of San Francisco W 99-68 2585 Turnover per game 11.8 13.2 • 01/08/15 PEPPERDINE L 61-67 15852 Turnover margin +1.4 - • 01/10/15 LOYOLA MARYMOUNT W 85-72 16912 Assist/turnover ratio 1.4 1.0 • 01/15/15 at Pacific W 93-80 3626 STEALS 257 224 • 01/17/15 at Saint Mary's (CA) L 77-82 3500 Steals per game 7.6 6.6 • 01/24/15 at Saint Mary's (CA) L 77-82 3500 BLOCKS 101 119 • 01/29/15 SAN FRANCISCO W 78-74 12452 Blocks per game 3.0 3.5 • 01/31/15 SANTA CLARA W 78-57 17771 ATTENDANCE 258002 97037 • 02/05/15 at Pepperdine L 74-80 2630 Home games-Avg/Game 16-16125				*	12/29/14	PORTLAND	W	97-88	17452
Turnovers per game 11.8 13.2 01/08/15 PEPPERDINE L 61-67 15852 Turnover margin +1.4 - 01/10/15 LOYOLA MARYMOUNT W 85-72 16912 Assist/turnover ratio 1.4 1.0 01/15/15 at Pacific W 93-80 3626 STEALS 257 224 01/17/15 at Saint Mary's (CA) L 77-82 3500 Steals per game 7.6 6.6 01/24/15 at Saint Mary's (CA) L 74-77 2463 BLOCKS 101 119 01/29/15 SAN FRANCISCO W 78-74 12452 Blocks per game 3.0 3.5 01/31/15 SANTA CLARA W 78-57 17771 ATTENDANCE 258002 97037 02/05/15 at Pepperdine L 74-80 2630 Home games-Avg/Game 16-16125 11-4595 02/07/15 at Loyola Marymount W 87-68 3232 Neutral site-Avg/Game - 7-6642				*	01/01/15	at Santa Clara	W	81-46	2375
Turnover margin +1.4 - 01/10/15 LOYOLA MARYMOUNT W 85-72 16912 Assist/turnover ratio 1.4 1.0 01/15/15 at Pacific W 93-80 3626 STEALS 257 224 01/17/15 at Saint Mary's (CA) L 77-82 3500 Steals per game 7.6 6.6 01/24/15 at Saint Mary's (CA) L 74-77 2463 BLOCKS 101 119 01/29/15 SAN FRANCISCO W 78-74 12452 Blocks per game 3.0 3.5 01/31/15 SANTA CLARA W 78-57 17771 ATTENDANCE 258002 97037 02/05/15 at Pepperdine L 74-80 2630 Home games-Avg/Game 16-16125 11-4595 02/07/15 at Loyola Marymount W 87-68 3232 Neutral site-Avg/Game - 7-6642 02/12/15 SAINT MARY'S W 82-60 14317 Score by Periods 1st 2nd OT OT2				*	01/03/15	at University of San Francisco	W	99-68	2585
Assist/turnover ratio 1.4 1.0 • 01/15/15 at Pacific W 93-80 3626 STEALS 257 224 • 01/17/15 at Saint Mary's (CA) L 77-82 3500 Steals per game 7.6 6.6 • 01/24/15 at Saint Mary's (CA) L 74-77 2463 BLOCKS 101 119 • 01/29/15 SAN FRANCISCO W 78-74 12452 Blocks per game 3.0 3.5 • 01/31/15 SANTA CLARA W 78-57 17771 ATTENDANCE 258002 97037 • 02/05/15 at Pepperdine L 74-80 2630 Home games-Avg/Game 16-16125 11-4595 • 02/07/15 at Loyola Marymount W 87-68 3232 Neutral site-Avg/Game - 7-6642 • 02/12/15 SAINT MARY'S W 82-60 14317 5 - 02/14/15 PACIFIC W 84-59 16202 5 - 1326 1476 28			13.2	*		PEPPERDINE	L		
STEALS 257 224 * 01/17/15 at Saint Mary's (CA) L 77-82 3500 Steals per game 7.6 6.6 * 01/24/15 at Saint Mary's (CA) L 74-77 2463 BLOCKS 101 119 * 01/29/15 SAN FRANCISCO W 78-74 12452 Blocks per game 3.0 3.5 * 01/31/15 SANTA CLARA W 78-57 17771 ATTENDANCE 258002 97037 * 02/05/15 at Pepperdine L 74-80 2630 Home games-Avg/Game 16-16125 11-4595 * 02/07/15 at Loyola Marymount W 87-68 3232 Neutral site-Avg/Game - 7-6642 * 02/12/15 SAINT MARY'S W 82-60 14317 Score by Periods 1st 2nd OT OTZ Totals * 02/19/15 SAN DIEGO W 75-62 17092 BYU 1326 1476 28 11 2841 * 02/26/15 at Portland W <td< td=""><td>•</td><td></td><td>-</td><td>*</td><td></td><td>LOYOLA MARYMOUNT</td><td>W</td><td></td><td></td></td<>	•		-	*		LOYOLA MARYMOUNT	W		
Steals per game 7.6 6.6 + 01/24/15 at San Diego L 74-77 2463 BLOCKS 101 119 + 01/29/15 SAN FRANCISCO W 78-74 12452 Blocks per game 3.0 3.5 + 01/31/15 SANTA CLARA W 78-57 17771 ATTENDANCE 258002 97037 + 02/05/15 at Pepperdine L 74-80 2630 Home games-Avg/Game 16-16125 11-4595 + 02/07/15 at Loyola Marymount W 87-68 3232 Neutral site-Avg/Game - 7-6642 + 02/12/15 SAINT MARY'S W 82-60 14317 5 - 02/14/15 PACIFIC W 84-59 16202 5 - 02/19/15 SAN DIEGO W 75-62 17092 BYU 1326 1476 28 11 2841 + 02/26/15 at Portland W 82-69 3743 Opponents 1138 1289 24 <td< td=""><td></td><td></td><td></td><td>*</td><td>01/15/15</td><td>at Pacific</td><td>W</td><td>93-80</td><td>3626</td></td<>				*	01/15/15	at Pacific	W	93-80	3626
BLOCKS 101 119 + 01/29/15 SAN FRANCISCO W 78-74 12452 Blocks per game 3.0 3.5 + 01/31/15 SANTA CLARA W 78-57 17771 ATTENDANCE 258002 97037 + 02/05/15 at Pepperdine L 74-80 2630 Home games-Avg/Game 16-16125 11-4595 + 02/07/15 at Loyola Marymount W 87-68 3232 Neutral site-Avg/Game - 7-6642 + 02/12/15 SAINT MARY'S W 82-60 14317 + 02/14/15 PACIFIC W 84-59 16202 Score by Periods 1st 2nd 0T 0T2 Totals				*	01/17/15	at Saint Mary's (CA)	L		
Blocks per game				*			L		
ATTENDANCE 258002 97037 * 02/05/15 at Pepperdine L 74-80 2630 Home games-Avg/Game 16-16125 11-4595 * 02/07/15 at Loyola Marymount W 87-68 3232 Neutral site-Avg/Game - 7-6642 * 02/12/15 SAINT MARY'S W 82-60 14317 * 02/14/15 PACIFIC W 84-59 16202 Score by Periods 1st 2nd OT OT2 Totals BYU 1326 1476 28 11 2841 * 02/26/15 at Portland W 82-69 3743 Opponents 1138 1289 24 16 2467 * 02/28/15 at GONZAGA BULLDOGS W 73-70 6000				*			W		
Home games-Avg/Game 16-16125 11-4595 + 02/07/15 at Loyola Marymount W 87-68 3232 Neutral site-Avg/Game - 7-6642 + 02/12/15 SAINT MARY'S W 82-60 14317				*		SANTA CLARA	W		
Neutral site-Avg/Game - 7-6642 * 02/12/15 SAINT MARY'S W 82-60 14317 * 02/14/15 PACIFIC W 84-59 16202 Score by Periods 1st 2nd OT OTZ Totals * 02/19/15 SAN DIEGO W 75-62 17092 BYU 1326 1476 28 11 2841 * 02/26/15 at Portland W 82-69 3743 Opponents 1138 1289 24 16 2467 * 02/28/15 at GONZAGA BULLDOGS W 73-70 6000				*		• •	L		
Score by Periods 1st 2nd OT OTZ Totals * 02/14/15 PACIFIC W 84-59 16202 BYU 1326 1476 28 11 2841 * 02/19/15 SAN DIEGO W 75-62 17092 Opponents 1138 1289 24 16 2467 * 02/26/15 at Portland W 82-69 3743 4 02/28/15 at GONZAGA BULLDOGS W 73-70 6000		16-16125		*			W		
Score by Periods 1st 2nd OT OT2 Totals * 02/19/15 SAN DIEGO W 75-62 17092 BYU 1326 1476 28 11 2841 * 02/26/15 at Portland W 82-69 3743 Opponents 1138 1289 24 16 2467 * 02/28/15 at GONZAGA BULLDOGS W 73-70 6000	Neutral site-Avg/Game	-	7-6642	*			W		
BYU 1326 1476 28 11 2841 * 02/26/15 at Portland W 82-69 3743 Opponents 1138 1289 24 16 2467 * 02/28/15 at GONZAGA BULLDOGS W 73-70 6000				*			W		
Opponents 1138 1289 24 16 2467 * 02/28/15 at GONZAGA BULLDOGS W 73-70 6000				*			W		
11 10 10 10 10 10 10 10 10 10 10 10 10 1				*			W		
03/07/15 vs Santa Clara w 78-76 8537	Opponents 1138	1289 24 1	6 2467	*			W		
03/09/15 vs Portland w 84-70 8546							W		
03/10/15 vs Gonzaga L 75-91 8585					03/10/15	vs Gonzaga	L	75-91	8585

^{* -} Conference game

BYU BASKETBALL CONFERENCE STATS

THE STAT CREW SYSTEM BYU Combined Team Statistics (as of Mar 10, 2015) Conference games

RECORD:	OVERALL	HOME	AWAY	NEUTRAL
ALL GAMES	13-5	7-2	6-3	0-0
CONFERENCE	13-5	7-2	6-3	0-0
NON-CONFERENCE	0-0	0-0	0-0	0-0

					Total		3-Poir	nt	F-Thro	w		Rebou	nds									
##	Player	gp-gs	min	avg		fg%	3fg-fga	3fg%	ft-fta	ft%	off	def	tot	avg	pf	dq	а	to	blk	stl	pts	avg
03	HAWS, Tyler	18-18	578	32.1	129-280	.461	20-63	.317	112-129	.868	28	53	81	4.5	22	0	37	35	4	21	390	21.7
05	COLLINSWORTH, Kyl	17-17	539	31.7	85-173	.491	1-9	.111	64-86	.744	45	113	158	9.3	36	1	104	39	6	27	235	13.8
01	FISCHER, Chase	17-16	416	24.5	69-164	.421	48-115	.417	26-32	.813	6	33	39	2.3	19	0	28	21	1	12	212	12.5
20	WINDER, Anson	14-9	372	26.6	56-134	.418	20-62	.323	42-56	.750	7	32	39	2.8	26	0	26	16	2	23	174	12.4
23	HALFORD, Skyler	18-3	381	21.2	63-119	.529	36-69	.522	39-47	.830	5	32	37	2.1	35	0	45	28	0	16	201	11.2
44	KAUFUSI, Corbin	18-9	319	17.7	18-32	.563	0-0	.000	16-28	.571	29	41	70	3.9	69	4	1	12	24	4	52	2.9
24	BARTLEY IV, Frank	17-0	160	9.4	14-34	.412	7-16	.438	13-23	.565	4	29	33	1.9	13	0	16	9	7	7	48	2.8
10	ANDRUS, Ryan	13-0	108	8.3	10-16	.625	2-6	.333	10-14	.714	10	12	22	1.7	18	0	2	3	2	4	32	2.5
15	TOOLSON, Jake	14-0	119	8.5	11-29	.379	8-25	.320	2-2	1.000	1	16	17	1.2	11	0	5	4	0	2	32	2.3
30	NIXON, Dalton	14-2	168	12.0	8-18	.444	1-8	.125	10-10	1.000	5	19	24	1.7	19	1	12	9	3	2	27	1.9
12	SHARP, Josh	11-6	119	10.8	6-12	.500	2-4	.500	4-4	1.000	17	18	35	3.2	18	0	11	4	5	3	18	1.6
35	NEILSON, Isaac	18-1	119	6.6	10-20	.500	0-3	.000	5-8	.625	13	17	30	1.7	26	0	1	6	2	3	25	1.4
41	WORTHINGTON, Luke	17-9	185	10.9	4-10	.400	0-0	.000	6-8	.750	5	13	18	1.1	50	3	3	3	1	3	14	8.0
02	ELLIS, Jordan	9-0	17	1.9	0-1	.000	0-0	.000	0-2	.000	0	3	3	0.3	3	0	1	0	0	1	0	0.0
	Team										39	34	73		1			4				
	Total	18	3600		483-1042	.464	145-380	.382	349-449	.777	214	465	679	37.7	366	9	292	193	57	128	1460	81.1
	Opponents	18	3600		446-1031	.433	107-347	.308	267-391	.683	198	406	604	33.6	379	11	265	217	59	107	1266	70.3

TEAM STATISTICS	BYU	OPP
SCORING	1460	1266
Points per game	81.1	70.3
Scoring margin	+10.8	-
FIELD GOALS-ATT	483-1042	446-1031
Field goal pct	.464	.433
3 POINT FG-ATT	145-380	107-347
3-point FG pct	.382	.308
3-pt FG made per game	8.1	5.9
FREE THROWS-ATT	349-449	267-391
Free throw pct	.777	.683
F-Throws made per game	19.4	14.8
REBOUNDS	679	604
Rebounds per game	37.7	33.6
Rebounding margin	+4.2	-
ASSISTS	292	265
Assists per game	16.2	14.7
TURNOVERS	193	217
Turnovers per game	10.7	12.1
Turnover margin	+1.3	-
Assist/turnover ratio	1.5	1.2
STEALS	128	107
Steals per game	7.1	5.9
BLOCKS	57	59
Blocks per game	3.2	3.3
ATTENDANCE	148950	30154
Home games-Avg/Game	9-16550	9-3350
Neutral site-Avg/Game	-	0-0

Score by Periods	1st	2nd	Totals
BYU	702	758	1460
Opponents	597	669	1266

	Date	Opponent		Score	Att.
*	12/27/14	GONZAGA	L	80-87	20900
*	12/29/14	PORTLAND	W	97-88	17452
*	01/01/15	at Santa Clara	W	81-46	2375
*	01/03/15	at University of San Francisco	W	99-68	2585
*	01/08/15	PEPPERDINE	L	61-67	15852
*	01/10/15	LOYOLA MARYMOUNT	W	85-72	16912
*	01/15/15	at Pacific	W	93-80	3626
*	01/17/15	at Saint Mary's (CA)	L	77-82	3500
*	01/24/15	at San Diego	L	74-77	2463
*	01/29/15	SAN FRANCISCO	W	78-74	12452
*	01/31/15	SANTA CLARA	W	78-57	17771
*	02/05/15	at Pepperdine	L	74-80	2630
*	02/07/15	at Loyola Marymount	W	87-68	3232
*	02/12/15	SAINT MARY'S	W	82-60	14317
*	02/14/15	PACIFIC	W	84-59	16202
*	02/19/15	SAN DIEGO	W	75-62	17092
*	02/26/15	at Portland	W	82-69	3743
*	02/28/15	at GONZAGA BULLDOGS	W	73-70	6000

^{* -} Conference game

BYU BASKETBALL 2014-15 WCC CHAMPIONSHIPS

THE STAT CREW SYSTEM BYU Combined Team Statistics (as of Mar 10, 2015) WCC Championships

RECORD:	OVERALL	HOME	AWAY	NEUTRAL
ALL GAMES	2-1	0-0	0-0	2-1
CONFERENCE	0-0	0-0	0-0	0-0
NON-CONFERENCE	2-1	0-0	0-0	2-1

					Tota	l	3-Poi	nt	F-Thro	ow	Rebounds											
##	Player	gp-gs	min	avg	fg-fga	fg%	3fg-fga	3fg%	ft-fta	ft%	off	def	tot	avg	pf	dq	а	to	blk	stl	pts	avg
03	HAWS, Tyler	3-3	98	32.7	23-44	.523	3-12	.250	14-15	.933	2	12	14	4.7	6	0	9	8	0	3	63	21.0
05	COLLINSWORTH, Kyl	3-3	97	32.3	18-38	.474	1-1	1.000	19-25	.760	10	20	30	10.0	3	0	19	8	0	4	56	18.7
01	FISCHER, Chase	3-3	89	29.7	12-34	.353	8-21	.381	4-5	.800	1	4	5	1.7	5	0	3	3	0	0	36	12.0
23	HALFORD, Skyler	3-0	67	22.3	12-23	.522	6-11	.545	2-2	1.000	1	3	4	1.3	11	0	3	5	0	1	32	10.7
20	WINDER, Anson	1-0	16	16.0	1-3	.333	1-1	1.000	4-6	.667	0	5	5	5.0	0	0	1	1	0	0	7	7.0
44	KAUFUSI, Corbin	3-3	67	22.3	5-8	.625	0-0	.000	6-8	.750	9	13	22	7.3	12	0	1	6	3	2	16	5.3
24	BARTLEY IV, Frank	3-0	51	17.0	2-13	.154	0-2	.000	6-7	.857	1	2	3	1.0	1	0	6	2	2	3	10	3.3
35	NEILSON, Isaac	3-0	23	7.7	3-3	1.000	1-1	1.000	1-4	.250	1	7	8	2.7	7	0	0	0	0	0	8	2.7
10	ANDRUS, Ryan	3-0	21	7.0	1-2	.500	1-1	1.000	0-0	.000	0	1	1	0.3	5	0	0	1	0	0	3	1.0
15	TOOLSON, Jake	2-0	7	3.5	1-1	1.000	0-0	.000	0-0	.000	0	1	1	0.5	2	0	0	0	0	0	2	1.0
41	WORTHINGTON, Luke	2-0	13	6.5	1-1	1.000	0-0	.000	0-0	.000	3	2	5	2.5	6	0	0	0	0	0	2	1.0
12	SHARP, Josh	3-3	47	15.7	1-2	.500	0-0	.000	0-1	.000	2	3	5	1.7	7	0	1	1	2	2	2	0.7
30	NIXON, Dalton	2-0	2	1.0	0-1	.000	0-1	.000	0-0	.000	0	0	0	0.0	0	0	0	0	0	0	0	0.0
02	ELLIS, Jordan	2-0	2	1.0	0-0	.000	0-0	.000	0-0	.000	0	0	0	0.0	0	0	0	1	0	0	0	0.0
	Team										2	3	5									
	Total	3	600		80-173	.462	21-51	.412	56-73	.767	32	76	108	36.0	65	0	43	36	7	15	237	79.0
	Opponents	3	600		79-164	.482	20-45	.444	59-78	.756	22	73	95	31.7	59	1	34	28	8	24	237	79.0

TEAM STATISTICS	BYU	OPP
SCORING	237	237
Points per game	79.0	79.0
Scoring margin	+0.0	-
FIELD GOALS-ATT	80-173	79-164
Field goal pct	.462	.482
3 POINT FG-ATT	21-51	20-45
3-point FG pct	.412	.444
3-pt FG made per game	7.0	6.7
FREE THROWS-ATT	56-73	59-78
Free throw pct	.767	.756
F-Throws made per game	18.7	19.7
REBOUNDS	108	95
Rebounds per game	36.0	31.7
Rebounding margin	+4.3	-
ASSISTS	43	34
Assists per game	14.3	11.3
TURNOVERŠ	36	28
Turnovers per game	12.0	9.3
Turnover margin	-2.7	_
Assist/turnover ratio	1.2	1.2
STEALS	15	24
Steals per game	5.0	8.0
BLOCKS	7	8
Blocks per game	2.3	2.7
ATTENDANCE	0	25668
Home games-Avg/Game	0-0	0-0
Neutral site-Avg/Game	-	3-8556

Score by Periods	1st	2nd	Totals
BYU	120	117	237
Opponents	108	129	237

Date	Opponent		Score	Att.
03/07/15	vs Santa Clara	W	78-76	8537
03/09/15	vs Portland	W	84-70	8546
03/10/15	vs Gonzaga	L	75-91	8585

^{* -} Conference game

BIUD	BASKETBALL								BYU NCAA TOURNAMENT RECORDS	3
CAREER					3-Point Field Goal Percentage				Assists Per Game*	
Points										Avg
Danny ANoah HaKresimiMichael	Years Fredette, 08, 09, 10, 11 Ainge, 79, 80, 81 artsock, 09, 10, 11, 12 fr Cosic, 71, 72 I Smith, 84, 87, 88 tchins, 50, 51	G 7 6 8 4 5 5	Pts 184 107 96 89 87 81	Avg 26.3 17.8 12.0 22.3 17.4 16.2	Name, Years Noah Hartsock, 09, 10, 11, 12	FG 9 5 7 13 5	14 8 12 31 13 34	Pct .643 .625 .583 .419 .385 .382	2 Nathan Call, 87, 88, 91, 92 6 26 4 3 Jimmer Fredette, 08, 09, 10, 11 7 30 4 4 Bernie Fryer, 71, 72 4 16	5.7 4.33 4.29 4.0 3.7
	oberts, 79, 80, 81 Fryer, 71, 72	6 4	75 75	12.5 18.8	Free Throws Made				Rk Name, Years G Blk A	Avg
10 Gary Tro	Minson, 50, 51 ost, 88, 91, 92, 93	5 6	73 72	14.6 12.0	Rk Name, Years 1 Jimmer Fredette, 08, 09, 10, 11			FT 47	2 Noah Hartsock, 09, 10, 11, 12 8 7 3 Brandon Davies, 10, 11, 12 4 5	6.0 0.9 1.3
Scoring A Rk Name,	-	G	Pts	Avg	 Danny Ainge, 79, 80, 81 Bernie Fryer, 71, 72 Gary Trost, 88, 91, 92, 93 			29 23 23		1.0
1 Jimmer 2 Kresimi 3 Jeff Cha 4 Bernie f 5 Danny A 6 Michael	r Fredette, 08, 09, 10, 11 ir Cosic, 71, 72 atman, 87, 88 Fryer, 71, 72 Ainge, 79, 80, 81 I Smith, 84, 87, 88	7 4 3 4 6 5	184 89 101 75 107 87	26.3 22.3 20.3 18.8 17.8	Kresimir Cosic, 71, 72 6 Jim Usevitch, 84, 87, 88 7 Fred Roberts, 79, 80, 81 Devin Durrant, 79, 80, 84 9 John Fairchild, 65			23 19 17 17 15	1 Shawn Bradley, 91 2 12 2 Brandon Davies, 10, 11, 12 4 5 3 Jim Usevitch, 84, 87, 88 5 5	Avg 6.0 1.3 1.0
	tchins, 50, 51 Games Played or 75 Points	5	81	16.2	Free Throw Attempts Rk Name, Years			FTA		1.0 0.9
Field Goal	Years			FG	1 Jimmer Fredette, 08, 09, 10, 11 2 Danny Ainge, 79, 80, 81 3 Bernie Fryer, 71, 72			55 33 31	Steals	
2 Danny A 3 Noah H 4 Michael 5 Kresimi 6 Fred Ro 7 Bernie B 8 Devin D Jeff Cha	Fredette, 08, 09, 10, 11 Ainge, 79, 80, 81 antsock, 09, 10, 11, 12 ISmith, 84, 87, 88 ir Cosic, 71, 72 obbetts, 79, 80, 81 Fryer, 71, 72 Jurrant, 79, 80, 84 atman, 87, 88			59 39 38 34 33 29 26 25 25	4 Gary Trost, 88, 91, 92, 93 5 Kreslimi Cosic, 71, 72 Jim User Osoic, 71, 72 Jim User Osoic, 71, 72 Jim User Osoic, 71, 73 8 Fred Roberts, 79, 80, 81 8 Brandon Davies, 10, 11, 12 9 Devin Durrant, 79, 80, 84 10 John Fairchild, 65 Free Throw Percentage*			29 26 26 25 22 21 20	1 Danny Ainge, 79, 80, 81 6 12 2 Noah Hartsock, 09, 10, 11, 12 8 9 Jackson Emery, 09, 10, 11 6 9 Jimmer Fredette, 08, 09, 10, 11 7 9 Jonathan Tavernari, 07, 08, 09, 10 5 9 6 Kyle Collinsworth, 11 3 8 Nathan Call, 87, 88, 91, 92 6 8	Avg 2.0 1.1 1.5 1.3 1.8 2.7 1.3 1.2
-	ost, 88, 91, 92, 93			24	Rk Name, Years 1 Tyler Haws, 10, 14	FT 14	FTA 14	Pct 1.000	Steals Per Game*	
Rk Name, 1 Jimmer 2 Danny A 3 Michael 4 Noah H 5 Kresimi	Years Fredette, 08, 09, 10, 11 Ainge, 79, 80, 81 I Smith, 84, 87, 88 antsock, 09, 10, 11, 12 Ir Cosle, 71, 72			FGA 140 86 69 67 66	 Noah Hartsock, 09, 10, 11, 12 Charles Abouo, 09, 10, 11, 12 Mike Gardner, 65 Kresimir Cosic, 71, 72 Danny Ainge, 79, 80, 81 Michael Smith, 84, 87, 88 *Minimum 10 FT Made 	11 10 10 23 29 14	12 11 11 26 33 16	.917 .909 .909 .885 .879	1 Kyle Collinsworth, 11 3 8 2 Danny Ainge, 79, 80, 81 6 12 3 Jonathan Tavernari, 07, 08, 09, 10 5 9 4 Jackson Emery, 09, 10, 11 6 9	2.7 2.0 1.8 1.5 1.3
7 Fred Ro8 Devin D	Fryer, 71, 72 oberts, 79, 80, 81 Ourrant, 79, 80, 84 Craig, 79, 80, 81			61 51 49 48	Rebounds Rk Name, Years	G	Reb	Avg	INDIVIDUAL GAME RECORDS Points	
10 Steve K	Celly, 71			47	 Kresimir Cosic, 71, 72 Michael Smith, 84, 87, 88 	4 5	60 45	15.0 9.0	1 Jimmer Fredette vs. Florida, 03/18/2010	Pts 37
Field Goal	I Percentage*	FG	FGA	Pct	3 Fred Roberts, 79, 80, 81 Steve Trumbo, 79, 80, 81 5 Gary Trost, 88, 91, 92, 93	6 6 6	43 43 41	7.2 7.2 6.8	Danny Ainge vs. UCLA, 03/14/1981 Jimmer Fredette vs. Gonzaga, 03/19/2011 Jimmer Fredette vs. Florida, 03/24/2011	37 34 32
1 Steve K 2 Jim Use	rcans Kramer, 65 evitch, 84, 87, 88 h Roberts, 91, 95	13 22 12	18 32 19	.722 .688 .632	6 Noah Hartsock, 09, 10, 11, 12 7 John Fairchild, 65 Jim Usevitch, 84, 87, 88	8 2 5	36 34 34	4.5 17.0 6.8	Jimmer Fredette vs. Wofford, 03/17/2011	32
5 Steve S 6 Nathan	atman, 87, 88 Schreiner, 88, 90, 91 Call, 87, 88, 91, 92	25 12 14	40 20 24	.625 .600 .583	Brandon Davies, 10, 11, 12 Rebounds Per Game*	4	34	8.5		FG
8 Noah H	oberts, 79, 80, 81 lartsock, 09, 10, 11, 12	29 38	51 67	.569 .567	Rk Name, Years	G	Reb	Avg	2 Jimmer Fredette vs. Florida, 03/18/2010	14
	ylor, 79, 80 Larson, 92, 93, 95 <i>0 FG Made</i>	16 23	29 45	.552 .511	1 John Fairchild, 65 2 Kresimir Cosic, 71, 72 3 Kyle Collinsworth, 11 4 Michael Smith, 84, 87, 88	2 4 3 5	34 60 33 45	17.0 15.0 11.0 9.0	Jimmer Fredette vs. Florida, 03/24/2011 Michael Smith vs. UNC-Charlotte, 03/17/1988	11 11 11 11
3-Point Fi	eld Goals Made				5 Brandon Davies, 10, 11, 12 6 Fred Roberts, 79, 80, 81	4	34 43	8.5 7.2		11
	Fredette, 08, 09, 10, 11			3FG 19	Steve Trumbo, 79, 80, 81 8 Gary Trost, 88, 91, 92, 93	6	43 41	7.2 6.8	Field Goals Attempted	FC.*
Nick Sa	n Emery, 09, 10, 11 anderson, 92, 93 lartsock, 09, 10, 11, 12			13 13 9	*Minimum 5 Games Played or 30 Rebounds Assists				1 Jimmer Fredette vs. Florida, 03/24/2011	FGA 29 26
Jonatha	lartsock, 09, 10, 11, 12 an Tavernari, 07, 08, 09, 10 Call, 87, 88, 91, 92			9 9 7	Rk Name, Years	G	Ast	Avg	3 Jimmer Fredette vs. Wofford, 03/17/2011	25 25
7 Mike Ro Michael	ose, 04, 07 ose, 04, 07 ol Smith, 84, 87, 88 oolson, 88, 90			5 5 5	 Jimmer Fredette, 08, 09, 10, 11 Nathan Call, 87, 88, 91, 92 Danny Ainge, 79, 80, 81 	7 6 6	30 26 22	4.3 4.3 3.7	5 Jimmer Fredette vs. Gonzaga, 03/19/2011 Keena Young vs. Xavier, 03/15/2007	23 23 23
3-Point Fi	eld Goal Attempts				4 Gary Trost, 88, 91, 92, 93 5 Fred Roberts, 79, 80, 81	6	18 17	3.0 2.8	Field Goal Percentage*	
2 Jacksor 3 Nick Sa 4 Jonatha 5 Mark Bi 6 Noah H Michael Matt Ca	Years Fredette, 08, 09, 10, 11 n Emery, 09, 10, 11 nnderson, 92, 93 an Tavernari, 07, 08, 09, 10 igelow, 03, 04 dartsock, 09, 10, 11, 12 l Smith, 84, 87, 88 arlimo, 12, 14 likon, 92, 93 bolson, 88, 90			Pts 60 34 31 25 17 14 14 14 13	Randy Reid, 93, 95 7 Bernie Fryer, 71, 72 Brian Taylor, 84, 87, 88 Steve Craig, 79, 80, 81	3 4 5 6	17 16 16 16	5.7 4.0 3.2 2.7	1 Doug Richards vs. Long Beach State, 03/11/1972 9 10 2 Alan Taylor vs. Clemson, 03/08/1980 10 12 3 Russell Larson vs. SMU, 03/18/1993 9 11 4 Steve Kramer vs. Oklahoma City, 03/14/1965 8 11	Pct .900 .833 .818 .727 .714

BYU NCAA TOURNAMENT RECORDS

BYU NCAA TOURNAMENT RECORDS

3-Point Field Goals Made

Rk Name vs. Opponent, Date 3FG 1 Jimmer Fredette vs. Gonzaga, 03/19/2011 7 2 Nick Sanderson vs. Kansas, 03/20/1993 6 3 Mike Rose vs. Xavier, 03/15/2007 5 Nick Sanderson vs. Louisiana State, 03/19/1992 5 5 Luiz Lemes vs. Syracuse, 03/18/2004 4 Michael Smith vs. Louisville, 03/19/1988 4

3-Point Field Goals Attempted

Rk	Name vs. Opponent, Date	3FGA
1	Nick Sanderson vs. Kansas, 03/20/1993	15
	Jimmer Fredette vs. Florida, 03/24/2011	15
3	Nick Sanderson vs. Louisiana State, 03/19/1992	13
4	Jimmer Fredette vs. Gonzaga, 03/19/2011	12
5	Mark Bigelow vs. Syracuse, 03/18/2004	10

3-Point Field Goal Percentage*

Rk	Name, Year	FG	FGA	Pct
1	Mike Rose vs. Xavier, 03/15/2007	5	6	.833
2	Michael Loyd, Jr. vs. Florida, 03/18/2010	3	5	.600
	Craig Cusick vs. Marquette, 03/15/2012	3	5	.600
	Mark Heslop vs. Louisiana State, 03/19/1992	3	5	.600
	Andy Toolson vs. Louisville, 03/19/1988	3	5	.600
6	Jimmer Fredette vs. Gonzaga, 03/19/2011	7	12	.583
*Min	imum 5 3-Point Field Goal Attempts			

Free Throws Made

Rk	Name vs. Opponent, Date	FT
1	Bernie Fryer at Utah State, 03/13/1971	13
2	Eric Mika vs. Oregon, 03/20/2014	11
3	Jimmer Fredette vs. Kansas State, 03/20/2010	10
	Jimmer Fredette vs. Wofford, 03/17/2011	10
	Kresimir Cosic at Utah State, 03/13/1971	10

Free Throws Attempted

Rk	Name vs. Opponent, Date	FTA
1	Eric Mika vs. Oregon, 03/20/2014	16
2	Bernie Fryer at Utah State, 03/13/1971	15
3	Jimmer Fredette vs. Wofford, 03/17/2011	12
	Kresimir Cosic at Utah State, 03/13/1971	12
	John Fairchild vs. Oklahoma City, 03/14/1965	12

Free Throw Percentage*

Rk	Name, Year	FG	FGA	Pct
1	Jimmer Fredette vs. Kansas State, 03/20/2010	10	11	.909
2	Michael Loyd, Jr. vs. Florida, 03/18/2010	9	10	.900
	Danny Ainge vs. UCLA, 03/14/1981	9	10	.900
	Jim Usevitch vs. Louisville, 03/19/1988	9	10	.900
*Mini	mum 10 Free Throw Attempts			

Rebounds

Rk	Name vs. Opponent, Date	Reb
1	Kresimir Cosic vs. UCLA, 03/18/1971	23
2	John Fairchild vs. Oklahoma City, 03/14/1965	21
3	Michael SMITH vs. New Orleans, 03/12/1987	15
	Kyle Collinsworth vs. Florida, 03/24/2011	15
	Brandon Davies vs. Iona, 03/13/2012	15

Offensive Rebounds

Rk	Name vs. Opponent, Date	OReb
1	Michael Smith vs. New Orleans, 03/12/1987	7
2	Greg Kite vs. UCLA, 03/14/1981	5
	Mark Heslop vs. Louisiana State, 03/19/1992	5
	Jake Shoff vs. Syracuse, 03/18/2004	5

Assists

Rk	Name vs. Opponent, Date	Ast
1	Luiz Lemes vs. Syracuse, 03/18/2004	9
2	Gary Trost vs. Kansas, 03/20/1993	8
	Craig Cusick vs. Iona, 03/13/2012	8
	Randy Reid vs. SMU, 03/18/1993	8

Minutes Played

Rk	Name vs. Opponent, Date	Min
1	Jimmer Fredette vs. Florida, 03/18/2010	46
2	Jimmer Fredette vs. Florida, 03/24/2011	44
3	Noah Hartsock vs. Florida, 03/24/2011	42
	Michael Smith vs. UNC-Charlotte, 03/17/1988	42

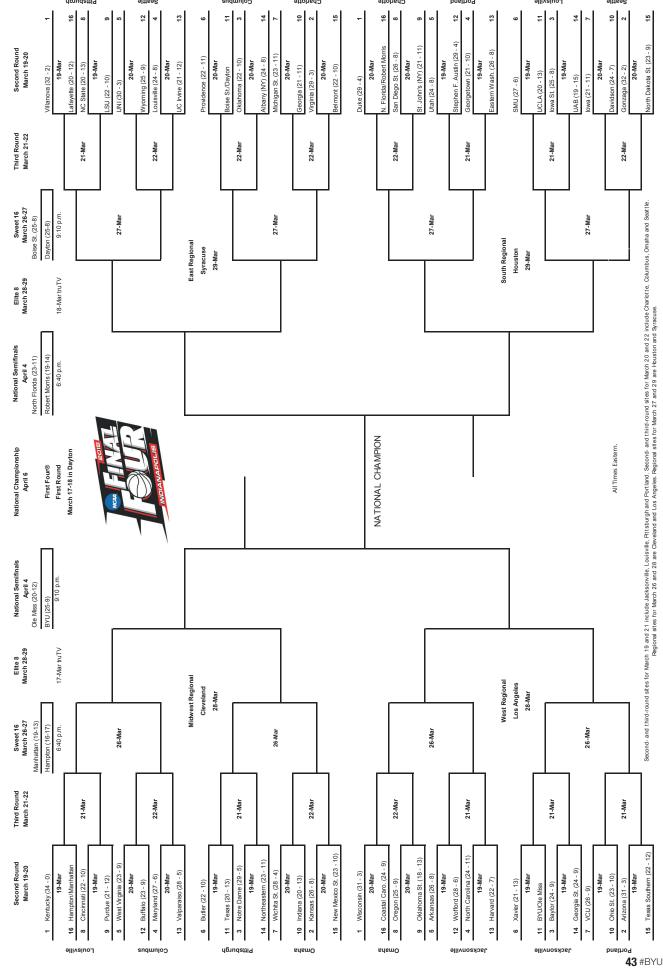
Blocks

Rk	Name vs. Opponent, Date	Blk
1	Shawn Bradley vs. Virginia, 03/14/1991	10
2	Greg Kite vs. UCLA, 03/14/1981	4
3	Devin Durrant at UAB, 03/15/1984	3

Steals

Rk	Name vs. Opponent, Date	StI
1	Scott Sinek at UAB, 03/15/1984	5
2	Robbie Reid vs. Tulane, 03/16/1995	5
3	Kyle Collinsworth vs. Wofford, 03/17/2011	4
4	Michael Loyd, Jr. vs. Florida, 03/18/2010	4
5	Nathan Call vs. Louisiana State, 03/19/1992	4
6	Jimmer Fredette vs. Texas A&M, 03/20/2009	4

2015 NCAA Division I Men's Basketball Championship



© 2015 National Collegiate Athletic Association. No commercial use without the NCAA's written permission. The NCAA opposes all forms of sports wagering.