

Kyle Chilton, BYU Athletic Communications | O: (801) 422-4909 | C: (801) 372-2080 | kyle_chilton@byu.edu | facebook.com/byubasketball, @byubasketball

	В	/U 2012-13 SC	HEDUL	E
024	Wed	Cougar Tipoff (Ex)		84-70
026	Fri	SE Okla. State (Ex)	BYUtv	W, 103-57
N3	Sat	Findlay (Ex)	BYUtv	W, 90-61
N9	Fri	Tennessee State#	BYUtv	W, 81-66
N13	Tue	Georgia State#	BYUtv	W, 80-62
N16	Fri	vs. Florida State#	truTV	L, 70-88
N17	Sat	vs. Notre Dame#	truTV	L, 68-78
N21	Wed	UT-San Antonio	BYUtv	W, 81-62
N24	Sat	Cal State Northridge	BYUtv	W, 87-75
N28	Wed	vs. Montana^	BYUtv	W, 85-60
D1	Sat	at Iowa State	Cyclones.tv	L, 62-83
D8	Sat	Utah	BYUtv	W, 61-58
D15	Sat	at Weber State	BYUtv	W, 78-68
D18	Tue	Eastern New Mexico	BYUtv	W, 95-62
D21	Fri	at Baylor	ESPN2	L, 64-79
D27	Thu	Northern Arizona	BYUtv	W, 84-54
D29	Sat	vs. Virginia Tech^	ESPNU	W, 97-71
J3	Thu	Loyola Marymount*	BYUtv	W, 92-51
J5	Sat	at San Francisco*	BYUtv	W, 80-76
J10	Thu	Pepperdine*	BYUtv	W, 76-51
J12	Sat	at Santa Clara*	TWC/Root	W, 82-64
J16	Wed	Saint Mary's*	ESPNU	L, 69-70
J19	Sat	San Diego*	BYUtv	W, 74-57
J24	Thu	at Gonzaga*	ESPN2	L, 63-83
J26	Sat	at Portland*	ESPNU	W, 85-67
<u>J31</u>	Thu	at Pepperdine*	TWC/Root	W, 63-61
F2	Sat	Santa Clara*	BYUtv	W, 96-79
F7	Thu	at San Diego*	BYUtv	L, 68-74
F9	Sat	San Francisco*	BYUtv	L, 87-99
F16	Sat	Portland*	BYUtv	W, 86-72
F19	Tue	Utah State	BYUtv	W, 70-68
F21	Thu	at Saint Mary's*	ESPN2	L, 57-64
F28	Thu	Gonzaga*	ESPN2	L, 65-70
M2	Sat	at Loyola Marymount*	ESPNU	W, 73-70
M8	Fri	vs. San Diego+	ESPNU	L, 69-72
M19	Tue	Washington~	ESPN	W, 90-79
M25	Mon	Mercer~	ESPNEWS	W, 90-71
M27	Wed	at Southern Miss~	ESPNU	7 p.m. CDT

All times local to site

- # Acura Coaches vs. Cancer Classic
- ^ at EnergySolutions Arena
- * West Coast Conference game
- +WCC Championships at the Orleans Arena
- ~National Invitational Tournament



SOUTHERN MISS (27-9, 12-4 CUSA) GOLDEN EAGLES - No. 1 seed

Head Coach	Donnie Tyndall
Alma Mater Morehe	ead State, 1993
Career Record	141-94 (7th)
Record at Southern Miss	27-9 (1st)

GAME INFORMATION

IVESPNU
TV Talent Dave Neal (play-by-play)
Joe Dean, Jr. (analyst)
Live Video watchespn.com
Radio KSL 102.7 FM / 1160 AM
BYU Radio - Sirius XM 143
Radio Talent Greg Wrubell (play-by-play)
Brian Santiago (analyst)
Live Audio KSL.com
Live Stats BYUcougars.com

SERIES INFORMATION

Series Record First meeting
Last Meeting First meeting
H/A/N 0-0/0-0/0-0



BYU (23-11, 10-6 WCC) COUGARS - No. 3 seed

Head Coach
Alma Mater Houston, 1983
Division I Career Record 208-65 (8th)
Record at BYU Same

BYU STORYLINES



- This is BYU's 11th appearance in the NIT. The Cougars have a 14-8 record in the NIT, including titles in 1951 and 1966.
- BYU has played in the NIT in the following years: 1951, 1953, 1954, 1966, 1982, 1986, 1994, 2000, 2002, 2006 and 2013.
- BYU retired the jerseys of Mel Hutchins and Roland Minson on Feb. 16, 2013. Hutchins and Minson led the Cougars to the 1951 NIT title.
- BYU's game with Southern Miss will be the latest the Cougars have planned into the calendar year since 1903.

BYU'S PROJECTED STARTING LINEUP



#10 | Matt Carlino Guard 6-2 | 175 | So.

Scottsdale, Ariz. times this season ... Feb. 4 WCC Player of the VBloomington South HS $\,$ 6.5 rebounds and 2.0 steals in two NIT games



#13 | Brock Zylstra Guard 6-6 | 210 | Sr. La Verne, Calif.



#3 | Tyler Haws Guard 6-5 | 200 | So. Alpine, Utah Lone Peak HS

Bonita HS



#33 | Nate Austin Forward 6-11 | 230 | So. Alpine, Utah Lone Peak HS



#0 | Brandon Davies
Forward
6-9 | 235 | Sr.
Provo, Utah

Provo HS

ı									
	GP/GS	MPG	Pts	Reb	Ast	Stl	FG%	3PT%	FT%
	34/30	28.2	11.2	3.4	4.6	1.8	.417	.331	.716

Last Game: Totaled 18 points, 9 assists, 6 rebounds and 2 steals vs. Mercer **Notes:** Scored in double figures in 13 of 16 league games ... has totaled 3-plus steals 11 times this season ... Feb. 4 WCC Player of the Week ... averaging 19.0 points, 9.0 assists, 6.5 rebounds and 2.0 steals in two NIT ranges.

GP/GS	MPG	Pts	Reb	Ast	Stl	FG%	3PT%	FT%
34/31	25.2	7.3	3.9	2.0	1.0	.420	.350	.733

Last Game: Had 14 points, 6 rebounds, 2 assists and 1 steal and hit 4 of 8 from three against Mercer

Notes: Has started games at both shooting guard and power forward this season ... has hit 2-plus threes in 13 games

GP/GS	MPG	Pts	Reb	Ast	Stl	FG%	3PT%	FT%
34/34	34.1	21.5	4.6	2.0	1.3	.479	.383	.876

Last Game: Scored 24 points and hit 7 of 7 from the free throw line against Mercer **Notes:** Averaging 30.5 points, 4.0 rebounds and 2.5 assists in BYU's two NIT games ... All-WCC and USBWA/NABC All-District ... after missing his first 2 FTs vs. Gonzaga, has hit 35 of 36 from the free throw line (.972)

GP/GS	MPG	Pts	Reb	Ast	Blk	FG%	3PT%	FT%
34/5	16.7	3.5	4.3	0.5	0.6	.465	.200	.568

Last Game: Had 4 points, 7 rebounds, 1 assist and 1 block vs. Mercer Notes: Has started 5 games this season ... is shooting .643 from the field over the last six games

GP/GS	MPG	Pts	Reb	Ast	Blk	FG%	3PT%	FT%
34/34	29.2	18.0	7.9	2.5	1.0	.530	.357	.687

Last Game: Posted 26 points, 10 rebounds, 3 assists and 2 steals vs. Mercer **Notes:** Is averaging at least one of everything (points, rebounds, assists, blocks, steals) and has 10 double-doubles this season ... earned All-WCC and All-District honors ... averaging 24.0 points, 9.5 rebounds, 1.5 assist, 1.0 steals and 1.0 blocks in two NIT games

C	OFF THE BENCH	1							
No.	Name	Pos.	Ht.	Wt.	Yr.	Pts.	Reb.	Hometown (Previous School)	Notes
1	Raul Delgado	G	6-2	195	Jr.	1.8	0.9	Chihuahua, Mexico (Western Neb. CC)	Played 1 minute vs. Mercer
2	Craig Cusick	G	6-2	185	Sr.	4.0	2.4	Orem, Utah (Orem HS)	Had 3 assists and 1 rebound vs. Mercer
5	Agustin Ambrosino	F	6-8	225	Jr.	1.8	1.4	Cordoba, Argentina (Salt Lake CC)	Had 1 point and 2 rebounds vs. Mercer
12	Josh Sharp	F	6-7	185	So.	4.4	3.9	Highland, Utah (Utah)	Did not play vs. Mercer due to a strained Achilles
20	Anson Winder	G	6-3	195	So.	2.1	1.1	Las Vegas, Nev. (Bishop Gorman HS)	Had 1 point and 1 rebound vs. Mercer
23	Cory Calvert	G	6-3	185	Fr.	2.0	0.8	Parker, Colo. (Chaparral HS)	Played 7 rebounds and had 1 rebound and 1 assist vs. Mercer
30	Cooper Ainge	G	6-0	175	Fr.	_	_	Wellesley, Mass. (Wellesley HS)	Is redshirting in 2012-13
42	lan Harward	С	6-11	215	Fr.	1.0	1.0	Orem, Utah (Orem HS)	Played 1 minute vs. Mercer
44	Bronson Kaufusi	F	6-7	260	Fr.	1.2	1.7	Provo, Utah (Timpview HS)	Had 2 points and 3 rebounds vs. Mercer

BYU BASKETBALL

SOUTHERN MISS

Overall Series Record: First meeting

Southern	Miss'	projected	starting	lineup

No.	Name	Ht.	Pos.	Ppg	Rpg
4	Dwayne Davis	6-5	G	16.3	4.5
5	Neil Watson	5-11	G	9.8	2.7
23	Jerrold Brooks	6-0	G	10.8	2.5
11	Daveon Boardinghan	า 6-7	F	8.4	4.0
24	Jonathan Mills	6-6	F	9.4	7.8

Southern Miss' last game

W, 63-52 vs. Louisiana Tech, 3/25/13

BYU	CATEGORY	SO. MISS
23-11, 10-6	W-L	27-9, 12-4
5-5	Last 10	7-3
3-2	Last 5	4-1
77.3	PPG	74.2
69.5	Opp PPG	63.0
+7.8	Margin	+11.2
.458	FG%	.483
.423	FG% Def	.408
.338	3FG%	.384
5.8	3FG/Game	6.7
.334	Opp 3FG%	.327
.728	FT%	.698
38.6	RPG	35.6
34.9	Opp RPG	29.7
+3.7	Margin	+5.9
15.9	Assist/Game	15.1
12.1	TO/Game	14.9
14.1	Opp TO/Game	17.4
+2.0	Margin	+2.5
8.4	Steals/Game	9.7
2.5	Blocks/Game	2.7

BY THE NUMBERS

The number of players in BYU history to reach 1,000 career points as a sophomore. Danny Ainge was the first to do so and had 1,130 points in 57 games by the end of his sophomore season (1978-79). Sophomore Tyler Haws joined Ainge earlier this season when he reached the 1,000 career point mark at Gonzaga. Haws currently has 1,127 points in 69 games.

With Tuesday's 90-79 win over Washington, BYU has now won a postseason game for four-straight years, a program record.

The Cougars defeated Florida 99-92 in double overtime in the first round of the NCAA Tournament in 2010 and in 2011
BYU advanced to the Sweet 16 with wins over Wofford and Gonzaga. Last season, the Cougars overcame a 25-point deficit to defeat Iona in the First Four in Dayton. It marked the largest deficit overcome in the history of the NCAA Tournament.

Dave Rose and the Cougars have reached the postseason for an eighth-straight season, a BYU record. In his first year as head coach, Rose and the Cougars went to the 2006 NIT. That was followed by six-straight trips to the NCAA Tournament and this season's NIT hid

Matt Carlino hit a three in 14-straight games before the streak ended at Saint Mary's. His streak tied Jimmer Fredette (2010) and Terrell Lyday (2001) for the eighth-longest streak of consecutive games with a 3-pointer in program history.

Brandon Davies has taken 21 charges in 34 games this season, including a season high of three vs. Tennessee State. He has now taken 52 charges the last two seasons, including 31 in 2011-12. Nate Austin has taken eight charges this season after drawing 29 offensive fouls last season.

The number of career double-doubles for senior Brandon Davies. He has 10 double-doubles this season, with 22 points and 10 rebounds vs. UTSA, 21 and 10 vs. Montana, 26 and 17 at Baylor, 27 and 10 vs. Northern Arizona, 20 and 10 at Portland, 20 and 12 at Pepperdine, 16 and 11 vs. Santa Clara, 20 and 10 at San Diego, 12 and 11 vs. Gonzaga and 26 and 10 vs. Mercer.

The number of points scored by Tyler Haws against Washington in the first round of the NIT, a BYU record for points in an NIT game. Roland Minson held the previous record of 28 set in 1951. The number 37 is also how many points Matt Carlino was a part of in the second half against Washington. He scored 18 himself and his nine assists led to 19 BYU points.

Dave Rose (2005 to present) is second all-time in BYU basketball history with 208 career victories, behind only the great Stan Watts, who coached the Cougars to 371 wins from 1949 to 1972 and was inducted into the Naismith Memorial Rasketball Hall of Fame in 1986

The number of points Tyler Haws and Brandon Davies have combined for this season, the third most by two players in one season in BYU history. Jimmer Fredette and Jackson Emery combined for 1,530 in 2010-11 and Danny Ainge and Fred Roberts totaled 1,385 in 1980-81.

BYU WCC P	BYU WCC PLAYER OF THE WEEK HONORS						
Name Date Notes							
Brandon Davies	Dec. 17, 2012	33 points, 8 rebounds, 1 block vs. Weber State					
Tyler Haws	Dec. 31, 2012	28.5 points, 3.5 rebounds, 2.0 steals vs. Nothern Arizona, Virginia Tech, career-high 42 vs. VT					
Tyler Haws	Jan. 14, 2013	24.0 points and .643 shooting from the field, .400 from three, .909 FTs vs. Pepperdine, Santa Clara					
Matt Carlino	Feb. 2, 2013	20.0 points, 5.0 assists and 2.5 steals in wins over Pepperdine and Santa Clara					

BYU BASKETBALL ON KSL NEWSRADIO, 102.7 FM AND 1160 AM; SIRIUSXM 143

The "Voice of the Cougars" is KSL's Greg Wrubell, in his 17th season as the play-by-play broadcaster for BYU Basketball. Joining Wrubell on the broadcasts is former Cougar letterman Mark Durrant, in his 16th year as game analyst. All game broadcasts start one hour prior to tipoff with "Cougar Pregame Live."

Other Ways to Listen

Fans can listen to the radio broadcast of BYU vs. Washington via ksl.com and via the KSL and KSLGameCenter apps for iPhone and Android. Those in the Marriott Center can listen to home game broadcasts by tuning their portable radios to KSL's delay-free and static-free in-arena translator at 1100 AM.

Network Affiliates

Bowling Green

Southern Illinois

at Notre Dame

UC Irvine

at Memphis

KMGR 95.9 FM - Manti, Utah

KDXU 890 AM - St. George, Utah

KTHK 105.5 FM - Idaho Falls, Idaho

South Bend, Ind. L, 52-64

Memphis Tenn I 69-80

W 81-54

W. 82-57

W. 78-55


Provo, Utah

Provo. Utah

Provo. Utah

BYU	IN THE NIT			
1951 3/21 3/23 3/24	vs. St. Louis vs. Seton Hall vs. Dayton (NIT Final)	New York New York New York	W, 75-58 W, 69-59 W, 62-43	2000 3/15 3/20 3/22
1953 3/9	vs. Niagara	New York	L, 76-82	2002 3/14 3/20
1954 3/8	vs. St. Francis PA	New York	L, 68-81	2006 3/15
1966 3/14 3/17 3/19	vs. Temple vs. Army vs. NYU (NIT Final)	New York New York New York	W, 90-78 W, 97-60 W, 97-84	2013 3/19 3/25
1982 3/10	Washington	Provo, Utah	L, 63-66	Overa Home Away
1986 3/13 3/18 3/21	SMU UC Irvine at Ohio State	Provo, Utah Provo, Utah Columbus, Ohio	W, 67-63 W, 93-80 L, 68-79	Neutra Cham
1994 3/17 3/22 2 #BYU	Arizona State at Fresno State Jhoops	Provo, Utah Fresno, Calif.	W, 74-67 L, 66-68	

06 at Houston Houston, Texas L, 67-77 15 13 Washington Provo, Utah W, 90-79 19 Mercer Provo, Utah W, 90-71 verall Record: 14-8 (11 appearances) ome Record: 8-1 vay Record: 0-5 eutral Record: 6-2 nampionships: 2 (1951, 1966)



BYU BASKETBALL NIT RECORDS

Points in a Single Game

- 37, Tyler Haws vs. Washington (3/19/13)
- 28, Roland Minson vs. St. Louis (3/12/51)
- 27, Dick Nemelka vs. Temple (3/14/66)
- 26, Roland Minson vs. Seton Hall (3/15/51)
- 26, Roland Minson vs. Dayton (3/17/51)
- 26, Brandon Davies vs. Mercer (3/25/13)
- 24, Tyler Haws vs. Mercer (3/25/13)
- 23, Steve Kramer vs. Army (3/17/66)
- 23, Travis Hansen vs. UC Irvine (3/14/02)
- 22, Fred Roberts vs. Washington (3/10/82)
- 22, Jeff Congdon vs. Temple (3/14/66)
- 22, Russell Larson vs. Arizona State (3/17/94)
- 22, Brandon Davies vs. Washington (3/19/13)
- 21, Gary Hill vs. NYU (3/19/66)
- 21, Craig Raymond vs. NYU (3/19/66)
- 20, Tom Gneiting vs. SMU (3/13/86)
- 20, Jeff Chatman vs. UC Irvine (3/18/86)
- 20, Steve Kramer vs. NYU (3/19/66)
- 20, Matt Carlino vs. Washington (3/19/13)
- 19, Terrell Lyday vs. Southern Illinois (3/20/00)
- 19, Tom Gneiting vs. UC Irvine (3/18/86)
- 18, Trent Plaisted at Houston (3/15/06)
- 18, Matt Carlino vs. Mercer (3/25/13)
- 17, Richie Webb vs. Ohio State (3/21/86)
- 17, Travis Hansen at Memphis (3/20/02)
- 17, Mark Bigelow at Memphis (3/20/02)

Field Goals in a Single Game

- 15, Tyler Haws vs. Washington (3/19/13)
- 13, Roland Minson vs. St. Louis (3/12/51)
- 11, Roland Minson vs. Seton Hall (3/15/51)
- 11, Roland Minson vs. Dayton (3/17/51)
- 10, Dick Nemelka vs. Temple (3/14/66)
- 10, Craig Raymond vs. NYU (3/19/66)
- 9, Jeff Chatman vs. UC Irvine (3/18/86)
- 9, Joe Richey vs. Niagara (3/9/53)
- 9, Jeff Congdon vs. Temple (3/14/66)
- 9, Steve Kramer vs. NYU (3/19/66)
- 9, Gary Hill vs. NYU (3/19/66)
- 9, Russell Larson vs. Arizona State (3/17/94)
- 8, Travis Hansen vs. UC Irvine (3/14/02)
- 8, Terrell Lyday vs. Southern Illinois (3/20/00)
- 8, Brandon Davies vs. Washington (3/19/13)
- 8. Brandon Davies vs. Mercer (3/25/13)
- 8, Tyler Haws vs. Mercer (3/25/13)
- 7, Travis Hansen at Memphis (3/20/02)
- 7, Richie Webb vs. SMU (3/13/86)
- 7, Jeff Chatman vs. Ohio State (3/21/86) 7, Richie Webb vs. Ohio State (3/21/86)
- 6, Steve Trumbo vs. Washington (3/10/82)
- 6, Scott Sinek vs. Washington (3/10/82)
- 6, Russell Larson vs. Fresno State (3/22/94) 6, Mekeli Wesley vs. Bowling Green (3/15/00)
- 6, Eric Nielsen vs. Bowling Green (3/15/00)
- 6, Trent Plaisted at Houston (3/15/06)
- 6, Matt Carlino vs. Mercer (3/25/13)

Field Goals Attempted in a Single Game

- 24, Tyler Haws vs. Washington (3/19/13)
- 20, Steve Kramer vs. NYU (3/19/66)
- 19, Terrell Lyday vs. Southern Illinois (3/20/00)
- 18, Dick Nemelka vs. Temple (3/14/66)
- 18, Jeff Congdon vs. Temple (3/14/66)
- 18, Jeff Chatman vs. UC Irvine (3/18/86)
- 18, Jeff Chatman vs. Ohio State (3/21/86)
- 17, Tyler Haws vs. Mercer (3/25/13)
- 16, Brandon Davies vs. Mercer (3/25/13) 16, Travis Hansen vs. Memphis (3/20/02)
- 14, Robbie Reid vs. Fresno St. (3/22/94)
- 14, Terrell Lyday vs. Notre Dame (3/22/00)
- 13, Richie Webb vs. Ohio St. (3/21/86)
- 13, Shane Knight vs. Fresno St. (3/22/94)
- 13, Travis Hansen vs. UC Irvine (3/14/02)
- 13, Matt Carlino vs. Mercer (3/25/13) 12, Bob Capener vs. SMU (3/13/86)
- 12, Tom Gneiting vs. SMU (3/13/86)

3-Point Field Goals in a Single Game

- 5, Terrell Lyday vs. Bowling Green (3/15/00)
- 5, Matt Carlino vs. Mercer (3/25/13)
- 4, Daniel Bobik at Memphis (3/20/02)
- 4, Matt Carlino vs. Washington (3/19/13)
- 4, Brock Zylstra vs. Mercer (3/25/13)

- 3, Mark Bigelow vs. UC Irvine (3/14/02)
- 3, Mark Bigelow at Memphis (3/20/02)
- 3, Robbie Reid vs. Arizona State (3/17/94)
- 3, Michael Vranes vs. Southern Illinois (3/20/00)
- 2, Robbie Reid vs. Fresno State (3/22/94)
- 2, Randy Reid vs. Fresno State (3/22/94)
- 2, Mekeli Wesley vs. Notre Dame (3/22/00)
- 2, Michael Vranes vs. Notre Dame (3/22/00)
- 2, Terrell Lyday vs. Notre Dame (3/22/00)
- 2, John Allen vs. Notre Dame (3/22/00)
- 2, Brock Reichner at Houston (3/15/06)

3-Point Field Goals Attempted in a Single Game

- 11, Terrell Lyday vs. Notre Dame (3/22/00)
- 10, Matt Carlino vs. Mercer (3/25/13)
- 8, Matt Carlino vs. Washington (3/19/13)
- 8, Brock Zylstra vs. Mercer (3/25/13)
- 7, Robbie Reid vs. Arizona State (3/17/94)
- 6. Robbie Reid vs. Fresno State (3/22/94)
- 6, Terrell Lyday vs. Bowling Green (3/15/00)
- 6, Terrell Lyday vs. Southern Illinois (3/20/00) 6, Mark Bigelow vs. UC Irvine (3/14/02)

Free Throws Made in a Single Game

- 12, Fred Roberts vs. Washington (3/10/82)
- 10, Brandon Davies vs. Mercer (3/25/13)
- 8, Steve Kramer vs. Temple (3/14/66) 8, Tom Gneiting vs. SMU (3/13/86)
- 7, Richie Webb vs. UC Irvine (3/18/86)
- 7, Steve Kramer vs. Army (3/17/66)
- 7, Dick Nemelka vs. Temple (3/14/66)
- 7, Craig Raymond vs. Army (3/17/66)
- 7, Bob Capener vs. Ohio State (3/21/86) 7. Tyler Haws vs. Mercer (3/25/13)
- 6, Jim Eakins vs. Temple (3/14/66)
- 6, Bob Capener vs. UC Irvine (3/18/86)
- 6, Kenneth Roberts vs. Arizona State (3/17/94)
- 6, Travis Hansen vs. UC Irvine (3/14/02)
- 6, Trent Plaisted at Houston (3/15/06)
- 6. Matt Carlino vs. Washington (3/19/13) 6, Tyler Haws vs. Washington (3/19/13)

Free Throws Attempted in a Single Game

- 12, Fred Roberts vs. Washington (3/10/82)
- 11, Dick Nemelka vs. Temple (3/14/66)
- 11, Brandon Davies vs. Mercer (3/25/13)
- 10, Jeff Chatman vs. SMU (3/13/86)
- 10, Tom Gneiting vs. SMU (3/13/86) 10, Trent Plaisted at Houston (3/15/06)
- 9, Sherman Crump vs. St. Francis (3/8/54)
- 8, Steve Kramer vs. Temple (3/14/66)
- 8, Steve Kramer vs. Army (3/17/66)
- 8, Craig Raymond vs. Army (3/17/66)
- 8, Richie Webb vs. UC Irvine (3/18/86)
- 8, Bob Capener vs. UC Irvine (3/18/86) 8, Bob Capener vs. Ohio State (3/21/86)
- 8, Kenneth Roberts vs. Arizona State (3/17/94)
- 7, Travis Hansen vs. UC Irvine (3/14/02)
- 7, Craig Raymond vs. NYU (3/19/66)
- 7, Brandon Davies vs. Washington (3/19/13) 7, Tyler Haws vs. Mercer (3/25/13)
- 6, Randy Reid vs. Fresno State (3/22/94)
- 6, Mark Bigelow vs. UC Irvine (3/14/02)
- 6, Matt Carlino vs. Washington (3/19/13)
- 6, Tyler Haws vs. Washington (3/19/13)

Rebounds in a Single Game

- 18, Craig Raymond vs. NYU (3/19/66) 16, Steve Kramer vs. NYU (3/19/66)
- 14, Steve Kramer vs. Army (3/17/66)
- 13, Tom Gneiting vs. UC Irvine (3/18/86) 13, Trent Plaisted at Houston (3/15/06)
- 12, Steve Kramer vs. Temple (3/14/66)
- 12, Tom Gneiting vs. SMU (3/13/86)
- 11, Tom Gneiting vs. Ohio State (3/21/86) 11, Gary Hill vs. NYU (3/19/66)
- 10, Steve Trumbo vs. Washington (3/10/82)
- 10, Greg Kite vs. Washington (3/10/82) 10, Brandon Davies vs. Mercer (3/25/13)
- 9, Russell Larson vs. Arizona State (3/17/94)
- 9, Robbie Reid vs. Fresno State (3/22/94) 9, Mekeli Wesley vs. Southern Illinois (3/20/00)
- 9, Brandon Davies vs. Washington (3/19/13) 7, Mekeli Wesley vs. Bowling Green (3/15/00)

- 7, David Nielsen vs. Bowling Green (3/15/00)
- 7, Matt Carlino vs. Washington (3/19/13)
- 7, Nate Austin vs. Mercer (3/25/13)

Assists in a Single Game

- 12, Matt Montague vs. UC Irvine (3/14/02)
- 10, Matt Montague vs. Southern Illinois (3/20/00)
- 9, Matt Carlino vs. Washington (3/19/13)
- 9, Matt Carlino vs. Mercer (3/25/13)
- 8, Richie Webb vs. UC Irvine (3/18/86)
- 8, Bob Capener vs. UC Irvine (3/18/86)
- 8, Matt Montague vs. Notre Dame (3/22/00)
- 6, Bob Capener vs. SMU (3/13/86)
- 6, Robbie Reid vs. Fresno State (3/22/94)
- 6, Nathan Cooper vs. Bowling Green (3/15/00)
- 5, Steve Kramer vs. Temple (3/14/66)
- 5, Gary Hill vs. Temple (3/14/66)
- 5, Gary Hill vs. NYU (3/19/66)
- 5, Matt Montague at Memphis (3/20/02)
- 5, Travis Hansen at Memphis (3/20/02)
- 5, Rashaun Broadus at Houston (3/15/06)
- 5, Lee Cummard at Houston (3/15/06) 5, Michael Vranes vs. Bowling Green (3/15/00)
- 5, Michael Vranes vs. So. Illinois (3/20/00)

- Blocked Shots in a Single Game
- 4, Greg Kite vs. Washington (3/10/82) 4, Trent Plaisted at Houston (3/15/06)
- 3, Kenneth Roberts vs. Arizona State (3/17/94)
- 3, Nate Austin vs. Washington (3/19/13)
- 2, Alan Pollard vs. SMU (3/13/86)
- 2, Jeff Chatman vs. Ohio State (3/21/86) 2, Brandon Davies vs. Washington (3/19/13)

- Steals in a Single Game
- 5, Richie Webb vs. SMU (3/13/86)
- 4, Mark Bigelow at Memphis (3/20/02) 3, Travis Hansen vs. UC Irvine (3/14/02)
- 3, Alan Pollard vs. UC Irvine (3/18/86) 3. David Nielsen vs. Bowling Green (3/15/00)

3, Michael Vranes vs. Southern Illinois (3/20/00)

- Minutes Play in a Single Game
- 40, Steve Trumbo vs. Washington (3/10/82) 40, Richie Webb vs. SMU (3/13/86)
- 40, Tom Gneiting vs. SMU (3/13/86)
- 39, Robbie Reid vs. Fresno State (3/22/94) 38, Tom Gneiting vs. Ohio State (3/21/86)
- 38, Richie Webb vs. Ohio State (3/21/86)
- 38, Robbie Reid vs. Arizona State (3/17/94) 38, Terrell Lyday vs. Notre Dame (3/22/00)
- 38, Tyler Haws vs. Washington (3/19/13)
- 37, Bob Capener vs. UC Irvine (3/18/86) 37, Tyler Haws vs. Mercer (3/25/13)
- 36, Trent Plaisted at Houston (3/15/06) 34, Michael Vranes vs. Bowling Green (3/15/00)
- 34, David Nielsen vs. Bowling Green (3/15/00) 34, Matt Montague vs. UC Irvine (3/14/02)

32

34, Brandon Davies vs. Washington (3/19/13) **Career NIT Points**

Roland Minson	80
Steve Kramer	61
Tyler Haws	61
Dick Nemelka	57
Joe Richey	53
Richie Webb	52
Tom Gneiting	48
Brandon Davies	48
Jeff Chatman	45
Terrell Lyday	42
Jeff Congdon	42
Travis Hansen	40
Mekeli Wesley	39
Bob Capener	38
Matt Carlino	38
Michael Vranes	37
Eric Nielsen	37
Craig Raymond	36
Russell Larson	35

Mark Bigelow

BYU BASKETBALL NOTES

OUICK FACTS

University Information

Location: Provo, Utah 84602 Elevation: 4,553 feet Enrollment: 32,955 (Daytime) Founded: October 15, 1875

Owned: The Church of Jesus Christ of Latter-day Saints

Nickname: Cougars Mascot: Cosmo Colors: Blue and White

Arena (capacity): Marriott Center (20,900) Conference: West Coast Conference President: Cecil O. Samuelson (Utah, 1966) Athletic Director: Tom Holmoe (BYU, 1983) Athletic Website: BYUcougars.com Tickets: (801) 422-BYU1 or (800) 322-BYU1

2012-13 Preview

Lettermen Returning/Lost: 8/6

Newcomers: 4

Returning Redshirt Freshmen: 1 Starters Returning/Lost: 4/2*

Returning Points: 56.9% (1,552 of 2,727 points)
Returning Rebounds: 66.1% (890 of 1,347 rebounds)
Returning Assists: 69.1% (414 of 599 assists)
Returning Blocks: 53.2% (82 of 154 blocks)
Returning Minutes: 63.4% (4,439 of 7,000 minutes)
*Includes Tyler Haws, who started as a freshman

2011-12 Review

Overall Record: 26-9

Conference Record/Finish: 12-4 (3rd) 2012 Postseason: (1-1) Lost, NCAA Second Round (Louisville) vs. Marquette, 68-88 2012 Final National Ranking: NR/NR

BYU Coaching Staff

Head Coach: Dave Rose

Alma Mater (year): Houston (1983) Record at School (years): 208-65 (8th year) Career Division I Record (years): same Basketball Office Fax: (801) 422-5965 Assistant Coaches (Alma Mater, year)

Terry Nashif (BYU, 2005) Tim LaComb (Utah, 2006) Mark Pope (Kentucky, 1996)

Dir. of Basketball Operations: Mike Hall (BYU, 2005) Coord. of Player Development: Garrett Faucette (BYU, 2008)

BYU History

First Year of Basketball: 1903

Overall All-Time Record: 1689-1025 (.622)

Winning Seasons: 85 (last 2012)

Regular Season Conf. Championships: 29 (last 2011) Postseason Appearances (record): 37 (26-37)

Total NCAA Appearances (record): 27 (15-29)

Last NCAA Appearance: 2012

First Round: W vs. No. 14 seed lona, 78-72

Second Round: L vs. No. 3 seed Marquette, 68-88 Total NIT Appearances (Record): 11 (13-8)

Last NIT Appearance: 2006 Result: (0-1) lost at Houston, 77-67

MOST POINTS IN A GAME - 2012-13 NCA						
Name	Opponent	Date	Pts			
Nate Wolters, SDSU	IPFW	2/7/13	53			
Travis Bader, Oakland	IUPUI	1/24/13	47			
Kendall Williams, New Mexico	Colorado St.	2/23/13	46			
Michael Lyons, Air Force	Colorado St.	2/16/13	45			
Sam Prescott, Mt. St. Mary's	Bryant	2/14/13	44			
Christian Williams, Jackson St.	MVSU	2/23/13	44			
Tyler Haws, BYU	Virginia Tech	12/29/12	42			
Kyle Vinales, Central Conn. St.	Wagner	2/14/13	42			

2012-13 STORYLINES AND NOTES

Player and team notes

- BYU won its 20th game with a 70-68 victory against Utah State, giving the Cougars eight-straight 20-win seasons, the longest such streak in program history. All eight seasons have come under Dave Rose, a program record for 20-win seasons by one coach. Stan Watts had seven 20-win seasons.
- Dave Rose earned his 200th career victory with a 74-57 win over San Diego on Jan. 19, 2013. Stan Watts is the only other coach in BYU history with 200-plus wins. Watts won his 200th game during his 12th season at the helm on Feb. 2, 1961, at New Mexico. It was his 329th career game (Watts' career record was 371-254 in 23 seasons). Rose is in his eighth season and earned win number 200 in his 259th game.
- BYU has completed five comebacks after trailing at the half this season. The Cougars trailed Utah and San Francisco by nine at the half and won 61-58 and 80-76. BYU trailed Pepperdine by five at the half at home and came back to win 76-51. The Cougars trailed at Pepperdine 31-20 but bounced back in the second half to win 63-61. BYU was behind 35-33 at the half against Washington before rallying to a 90-79 victory.
- The Cougars have a chance to break team records in steals in a season and steals per game for a season. BYU has 285 steals in 34 games, good for 8.4 per game. The current records of 307 steals (36 games) and 8.5 steals per game were set during the 2009-10 season.
- Tyler Haws hit 14 of 14 from the free throw line at LMU on March 2, his fourth game this season shooting 100 percent from the line while attempting at least 10 free throws, a BYU single-season record. He had been tied with Russell Larson (1993-94) and Ken Roberts (1994-95) for most perfect days from the line (minimum of 10 attempts) in a single season at three. Haws has five such games in his career, also a BYU record, and one ahead of Jimmer Fredette. Danny Ainge, Lee Cummard, Larson and Roberts are tied for third on the career list with three.

Haws's big day

On Dec. 29, 2012, Tyler Haws scored a career-high 42 points against Virginia Tech as he hit 14 of 25 from the field, 6 of 8 from three and 8 of 9 from the free throw line. See below for the records Haws set in his breakout game:

- · Most points scored by a BYU sophomore
- Tied for eighth-most points scored by an individual in BYU history
- Most points scored by a BYU player not named Jimmer Fredette since 1961 (Bob Skousen, 47 vs. UCLA)
- Gives BYU a father-son duo in the 40-point club (Haws's father Marty scored 40 vs. Siena in 1989)
- In the final five minutes of games this season, Tyler Haws is 32 of 49 from the field, 7 of 9 from three and 22 of 24 from the free throw line in the last five minutes of games.

Fast start for Tyler Haws

Tyler Haws opened 2012-13 with six-straight 20-point games, the second best such streak in program history. Only Devin Durrant started a season with more consecutive 20-point games, seven in 1983-84. Danny Ainge, Kresimir Cosic and Michael Smith started seasons with five-straight 20-point games.

Davies does it all

Brandon Davies has stuffed the stat sheet this season, averaging 18.0 points, 7.9 rebounds, 2.5 assists, 1.0 blocks and 1.4 steals in 34 games. Last season he became the second Cougar in program history to average at least one of everything (points, rebounds, assists, steals and blocks). Russell Larson is the only other BYU player to produce a 'one of everything' season and did so twice, in 1993-94 and 1994-95 (blocks and steals were not tracked until the 1977-78 season).

Dave Rose

BYU head coach Dave Rose has led BYU to its most successful eight-year run since taking over in 2005. His career record of 208-65 ranks him second in BYU history in total victories and first in winning percentage (.762). Rose has been named conference coach of the year three times, district coach of the year twice and has guided the Cougars to four conference titles, six NCAA Tournament appearances and six 25-win seasons. In 2010 he led BYU to its first NCAA Tournament win in 17 years and the Cougars have also won at least one tournament game in the two seasons since, including a trip to the Sweet 16 in 2011.

Rose among the nation's best

Da	ve Rose is seventh in ca	reer win	ning pe	rcenta	ge amon	ig acti	ve NCAA Division I head	coache	s (as o	f 3/20/	13)
	Coach	Yrs.	W	L	Pct.	Co	ach	Yrs.	W	L	Pct.
1	Mark Few, Gonzaga	14	373	92	.802	6	John Calipari, Kentucky	21	526	164	.762
2	Roy Williams, UNC	25	699	179	.796	7	Dave Rose, BYU	8	207	65	.761
3	Brad Stevens, Butler	6	165	48	.775	8	Bo Ryan, Wisconsin	29	674	215	.758
4	Thad Matta, Ohio State	13	349	103	.772	9	Bill Self, Kansas	20	505	163	.756
5	Mike Krzyzewski. Duke	38	954	296	.763	10	Jamie Dixon, Pittsburgh	10	262	85	.755

Jimmer Fredette

Devin Durrant

Michael Smith

Jimmer Fredette

Michael Smith

Devin Durrant

Danny Ainge

Tyler Haws

20-POINT GAMES IN A SEASON

2010-11

1983-84

1988-89

1980-81

2012-13

2009-10

1987-88

1982-83

Senior

Senior

Senior

Senior

Sophomore

Junior

Junior

Junior

Games

33

27

27

24

23

22

22

20

CAREER 20	D-POINT GA	MES				
	Years	Fr.	So.	Jr.	Sr.	Total
Michael Smith	1983-84, 86-89	0	17	22	27	66
Danny Ainge	1977-81	18	11	12	24	65
Jimmer Fredette	2007-11	0	8	22	33	63
Devin Durrant	1978-80, 82-84	5	5	20	27	57
Kresimir Cosic	1970-73	_*	7	19	12	38
Jeff Chatman	1984-88	0	12	10	14	36
Russell Larson	1992-95	2	1	15	16	34
Fred Roberts	1978-82	8	4	14	7	31
John Fairchild	1963-65	_**	_**	13	17	30
Mekeli Wesley	1997-01	5	1	10	12	28
Tyler Haws	2009-10, 12-13	4	23	_	_	27
Brandon Davies	2009-13	1	2	8	14	25

^{*}Freshmen were not eligible when Cosic was a Cougar

^{**}Fairchild played at Pepperdine and Palomar JC before transferring to BYU

ALL-WCC HONOREES

Brandon Davies

- In league games was fifth in scoring, second rebounding, sixth in field goal percentage, 14th in assists, 10th in steals and 14th in blocks
- Has scored in double figures 33 times and shot .500 or better in 21 of 34 games
- WCC Player of the Week Dec. 17
- Totaled 22 points, 9 rebounds and 2 blocks vs. Washington
- Had 26 points, 10 rebound, 3 assists and 2 steals vs. Mercer
- Had four-consecutive double-doubles with 20 and 11 at Portland, 20 and 12 at Pepperdine, 16 and 11 vs. Santa Clara and 20 and 10 at San Diego
- Had a near triple-double with 20 points, 9 rebounds and 8 assists vs. San Diego
- Posted 27 points and 10 rebounds vs. Northern Arizona for his fourth double-double of the season
- Had 33 points on 14 of 17 shooting at Weber State and added 8 boards
- At Baylor had 26 points and a season-high 17 rebounds
- Totaled 21 points, 10 boards, 6 assists, 2 blocks and 4 steals vs. Montana
- Registered a double-double with 22 points and 10 rebounds vs. UTSA and added 3 assists and a block
- Posted 28 points, 9 boards, 3 assists, 3 blocks and 2 steals vs. Georgia State
- Earned a spot on the Wooden Award Preseason Top 50 and the Lute Olson Award Preseason All-America team
- Named preseason All-WCC by the league's coaches

Tyler Haws

- WCC scoring champ in league games at 20.6 points per game
- In league games was 10th in field goal percentage, fourth in free throw percentage, 12th in steals, 18th in rebounding and second in minutes played
- Has scored 20-plus points in 23 of 34 games and double figures in 32 of 34 games
- WCC Player of the Week Dec. 31 and Jan. 14
- Scored a career-high 42 points vs. Virginia Tech, the sixth-most scored in NCAA Division I this season
- Had 37 points on 15 of 24 shooting and added 6 boards and 3 assists vs. Washington
- Had 28 points, 8 boards, 3 assists and 2 steals against Portland
- Scored 27 points at San Diego on 10 of 17 shooting from the field and 2 of 2 from three
- Had 24 points on 8 of 14 shooting from the field and 7 of 7 from the FT line against Pepperdine
- Had 24 points on 10 of 14 shooting and added 5 rebounds and 3 steals at Santa Clara
- Totaled 23 points and 7 boards vs. Saint Mary's
 Had 23 points, 6 rebounds and 3 assists at
- Weber StateScored 32 points vs. CSUN
- Had 21 points, 8 rebounds, 4 assists and 2 steals vs. Notre Dame and earned a spot on the Acura CVC Classic All-Tournament Team
- Totaled 22 points and 4 boards and hit 8 of 9 free throws in season opener vs. Tennessee State

Opponent (1) (2) (3) (4) (5) Tennessee State Carlino Zylstra Haws Sharp Davies Georgia State Carlino Zylstra Haws Sharp Davies vs. Notre Dame Carlino Zylstra Haws Sharp Davies UTSA Carlino Zylstra Haws Sharp Davies UTSA Carlino Zylstra Haws Sharp Davies USA Montana Cusick Zylstra Haws Sharp Davies vs. Montana Cusick Zylstra Haws Sharp Davies uthan Cusick Zylstra Haws Sharp Davies at Weber State Carlino Cusick Zylstra Haws Sharp Davies at Weber State Carlino Cusick Lylstra Haws Austin Davies at Sant Say Carlino Cusick Haws Austin Davies	2012-13 BYU STARTIN	2012-13 BYU STARTING LINEUPS								
Georgia State Carlino Zylstra Haws Sharp Davies vs. Florida State Carlino Zylstra Haws Sharp Davies vs. Florida State Carlino Zylstra Haws Sharp Davies UTSA Carlino Zylstra Haws Sharp Davies UTSA Carlino Zylstra Haws Sharp Davies UTSA Carlino Zylstra Haws Sharp Davies Cal State Northridge Cusick Zylstra Haws Sharp Davies at Iowa State Cusick Zylstra Haws Sharp Davies at Weber State Carlino Cusick Haws Sharp Davies at Weber State Carlino Cusick Haws Sharp Davies Carlino Cusick Haws Sharp Davies at Baylor Carlino Cusick Haws Austin Davies Northern Arizona Carlino Zylstra Haws Sharp Davies Vs. Wirginia Tech Carlino Zylstra Haws Sharp Davies Vs. Wirginia Tech Carlino Zylstra Haws Sharp Davies at San Francisco Carlino Zylstra Haws Sharp Davies at San Sharp Davies Carlino Zylstra Haws Sharp Davies at San Sharp Davies Carlino Zylstra Haws Sharp Davies at San Sharp Davies Carlino Zylstra Haws Sharp Davies at San Sharp Davies Carlino Zylstra Haws Sharp Davies As Sharp Davies As Sharp Davies Carlino Zylstra Haws Sharp Davies As Sharp Davies As San Diego Carlino Zylstra Haws Sharp Davies at Popperdine Carlino Zylstra Haws Sharp Davies As Davies As Popperdine Carlino Zylstra Haws Sharp Davies As Davies As Popperdine Carlino Zylstra Haws Sharp Davies As As Popperdine Carlino Zylstra Haws Sharp Davies As As Davies Carlino Zylstra Haws Sharp Davies As As Davies Carlino Zylstra Haws Sharp Davies As As Sharp Davies Carlino Cusick Haws Zylstra Davies As Shar	Opponent	(1)	(2)	(3)	(4)	(5)				
vs. Florida State vs. Notre Dame Carlino Zylstra Haws Sharp Davies vs. Notre Dame Carlino Zylstra Haws Sharp Davies Cal State Northridge Cusick Zylstra Haws Sharp Davies Vs. Montana Cusick Zylstra Haws Sharp Davies vs. Montana Cusick Zylstra Haws Sharp Davies Vs. Montana Cusick Zylstra Haws Sharp Davies Lutah Cusick Zylstra Haws Sharp Davies Lutah Cusick Lylstra Haws Sharp Davies Lylstra Haws Sharp Davies Lylstra Haws Sharp Davies Lylstra Haws Sharp Davies Loyola Marymount Carlino Zylstra Haws Sharp Davies Lylstra Lylstra Davies Lylstra Lylstra Davies Lylstr	Tennessee State	Carlino	Zylstra	Haws	Sharp	Davies				
vs. Notre Dame Carlino Zylstra Haws Sharp Davies UTSA Carlino Zylstra Haws Sharp Davies Ousick Zylstra Haws Ambrosino Davies vs. Montana Cusick Zylstra Haws Sharp Davies Vs. Montana Cusick Zylstra Haws Sharp Davies Sharp Davies Sharp Davies The Sharp Davies Vs. Montana Cusick Zylstra Haws Sharp Davies The Sharp Northern Arizona Carlino Cusick Haws Sharp Davies The Sharp Davies Northern Arizona Carlino Zylstra Haws Sharp Davies Northern Arizona Carlino Zylstra Haws Sharp Davies The Sharp The Sharp Davies The Sharp Davies The Sharp Davies The Sharp Davies The Sharp The Sharp The Sharp The Sharp Davies The Sharp The	Georgia State	Carlino	Zylstra	Haws	Sharp	Davies				
UTSA Carlino Zylstra Haws Sharp Davies Cal State Northridge Cusick Zylstra Haws Ambrosino Davies vs. Montana Cusick Zylstra Haws Sharp Davies at Iowa State Cusick Zylstra Haws Sharp Davies at Weber State Carlino Cusick Haws Sharp Davies Eastern New Mexico Carlino Cusick Haws Austin Davies at Baylor Carlino Cusick Haws Austin Davies at Baylor Carlino Cusick Haws Sharp Davies vs. Virginia Tech Carlino Zylstra Haws Sharp Davies at San Francisco Carlino Zylstra Haws Sharp Davies Sharp Davies Sharp Davies at San Francisco Carlino Zylstra Haws Sharp Davies at San Francisco Carlino Zylstra Haws Sharp Davies at Santa Clara Carlino Zylstra Haws Sharp Davies at Santa Clara Carlino Zylstra Haws Sharp Davies San Diego Carlino Zylstra Haws Sharp Davies San Diego Carlino Zylstra Haws Sharp Davies San Diego Carlino Zylstra Haws Sharp Davies At Portland Carlino Zylstra Haws Sharp Davies San Diego Carlino Zylstra Haws Sharp Davies San Diego Carlino Zylstra Haws Sharp Davies At Portland Carlino Zylstra Haws Sharp Davies At Portland Carlino Zylstra Haws Sharp Davies Santa Clara Carlino Cusick Haws Sylstra Davies Taxint Mary's Carlino Cusick Haws Zylstra Davies Taxint Mary's Carlino Zylstra Haws Sh	vs. Florida State	Carlino	Zylstra	Haws	Sharp	Davies				
Cal State Northridge Cusick Zylstra Haws Sharp Davies Vs. Montana Cusick Zylstra Haws Sharp Davies Justra Lowa State Cusick Zylstra Haws Sharp Davies Cusick Zylstra Haws Sharp Davies Lowa Sharp Davies	vs. Notre Dame	Carlino	Zylstra	Haws	Sharp	Davies				
vs. Montana Cusick Zylstra Haws Sharp Davies at lowa State Cusick Zylstra Haws Sharp Davies Davies Austin Cusick Austin Cusick Austin Cusick Austin Cusick Austin Cusick Austin Davies Carlino Cusick Haws Sharp Davies Carlino Cusick Haws Austin Davies Austin Davies Austin Davies Northern Arizona Carlino Zylstra Haws Sharp Davies Northern Arizona Carlino Zylstra Haws Sharp Davies Sharp Davies Loyola Marymount Carlino Zylstra Haws Sharp Davies Carlino Zylstra Haws Sharp Davies Carlino Zylstra Haws Sharp Davies Austin Davies Northern Arizona Carlino Zylstra Haws Sharp Davies Austin Davies Sharp Davies Loyola Marymount Carlino Zylstra Haws Sharp Davies Austin Davies Austin Davies Sharp Davies Austin Davies Carlino Zylstra Haws Sharp Davies Austin Austin Austin Austin Davies Austin Da	UTSA	Carlino	Zylstra	Haws	Sharp	Davies				
at lowa State	Cal State Northridge	Cusick	Zylstra	Haws	Ambrosino	Davies				
Utah Cusick Zylstra Haws Sharp Davies at Weber State Carlino Cusick Haws Sharp Davies Eastern New Mexico Carlino Cusick Haws Austin Davies at Baylor Carlino Cusick Haws Austin Davies Northern Arizona Carlino Zylstra Haws Sharp Davies vs. Virginia Tech Carlino Zylstra Haws Sharp Davies Loyola Marymount Carlino Zylstra Haws Sharp Davies at San Francisco Carlino Zylstra Haws Sharp Davies At Sant Clara Carlino Zylstra Haws Sharp Davies Sal Diego Carlino Zylstra Haws Sharp Davies San Diego Carlino Zylstra Haws Sharp Davies at Portland Carlino Zylstra Haws Sharp Davies A	vs. Montana	Cusick	Zylstra	Haws	Sharp	Davies				
at Weber State	at Iowa State	Cusick	Zylstra	Haws	Sharp	Davies				
Eastern New Mexico Carlino Cusick Haws Austin Davies at Baylor Carlino Cusick Haws Austin Davies Aus	Utah	Cusick	Zylstra	Haws	Sharp	Davies				
at Baylor Carlino Cusick Haws Austin Davies Northern Arizona Carlino Zylstra Haws Sharp Davies vs. Virginia Tech Carlino Zylstra Haws Sharp Davies Loyola Marymount Carlino Zylstra Haws Sharp Davies at San Francisco Carlino Zylstra Haws Sharp Davies at San Francisco Carlino Zylstra Haws Sharp Davies at Sant Clara Carlino Zylstra Haws Sharp Davies at Santa Clara Carlino Zylstra Haws Sharp Davies at Santa Clara Carlino Zylstra Haws Sharp Davies Sant Mary's Carlino Zylstra Haws Sharp Davies Sant Diego Carlino Zylstra Haws Sharp Davies San Diego Carlino Zylstra Haws Sharp Davies at Portland Carlino Zylstra Haws Sharp Davies at Portland Carlino Zylstra Haws Sharp Davies at Pepperdine Carlino Zylstra Haws Sharp Davies at Pepperdine Carlino Zylstra Haws Sharp Davies Santa Clara Carlino Zylstra Haws Sharp Davies Santa San Diego Carlino Zylstra Haws Sharp Davies Santa Santa Clara Carlino Zylstra Haws Sharp Davies Santa Santa Clara Carlino Zylstra Haws Sharp Davies Santa Santa Clara Carlino Zylstra Haws Sharp Davies Santa Clara Carlino Zylstra Haws Sharp Davies Santa Santa Clara Carlino Zylstra Haws Sharp Davies Santa Santa Clara Carlino Zylstra Haws Sharp Davies Santa Santa Clara Carlino Zylstra Haws Sharp Davies Utah State Carlino Cusick Haws Zylstra Davies Utah State Carlino Cusick Haws Zylstra Davies at Sant Mary's Carlino Cusick Haws Zylstra Davies San Diego Carlino Zylstra Haws Austin Davies Washington Carlino Zylstra Haws Austin Davies Washington Carlino Zylstra Haws Sharp Davies To Carlino Cusick Haws Sharp	at Weber State	Carlino	Cusick	Haws	Sharp	Davies				
Northern Arizona Carlino Zylstra Haws Sharp Davies vs. Virginia Tech Carlino Zylstra Haws Sharp Davies Davies Carlino Zylstra Haws Sharp Davies Sharp Davies Davies Sharp Davies Sharp Davies Tarancisco Carlino Zylstra Haws Sharp Davies Pepperdine Carlino Zylstra Haws Sharp Davies Pepperdine Carlino Zylstra Haws Sharp Davies Sant Bara Carlino Zylstra Haws Sharp Davies Sant Mary's Carlino Zylstra Haws Sharp Davies San Diego Carlino Zylstra Haws Sharp Davies San Diego Carlino Zylstra Haws Sharp Davies at Gonzaga Carlino Zylstra Haws Sharp Davies At Pepperdine Carlino Zylstra Haws Sharp Davies Santa Clara Carlino Zylstra Haws Sharp Davies San Francisco Carlino Zylstra Haws Sharp Davies San Francisco Carlino Zylstra Haws Sharp Davies Carlino Cusick Haws Zylstra Davies Utah State Carlino Cusick Haws Zylstra Davies Gonzaga Carlino Cusick Haws Zylstra Davies Gonzaga Carlino Cusick Haws Zylstra Davies Tat Loyola Marymount Carlino Cusick Haws Austin Davies Washington Carlino Zylstra Haws Austin Davies Wanderer Carlino Zylstra Haws Sharp Davies Teles T	Eastern New Mexico	Carlino	Cusick	Haws	Austin	Davies				
vs. Virginia Tech Loyola Marymount Carlino Carlino Zylstra Haws Sharp Davies at San Francisco Carlino Carlino Zylstra Alws Sharp Davies at San Francisco Carlino Carlino Zylstra Alws Sharp Davies Alsan Francisco Carlino Zylstra Alws Sharp Davies at Santa Clara Carlino Zylstra Alws Sharp Davies Alsanta Clara Carlino Zylstra Alws Sharp Davies San Diego Carlino Zylstra Alws Sharp Davies San Diego Carlino Zylstra Alws Sharp Davies Al Gonzaga Carlino Zylstra Alws Sharp Davies Al Gonzaga Carlino Zylstra Alws Sharp Davies Al Fepperdine Carlino Zylstra Alws Sharp Davies Al Fepperdine Carlino Zylstra Alws Sharp Davies Santa Clara Carlino Zylstra Alws Sharp Davies San Francisco Carlino Cusick Alws Zylstra Davies Carlino Cusick Alws Zylstra Davies Al Saint Mary's Davies Al Saint Mary's Carlino Cusick Alws Zylstra Davies Al Saint Mary's Davies Al	at Baylor	Carlino	Cusick	Haws	Austin	Davies				
Loyola MarymountCarlinoZylstraHawsSharpDaviesat San FranciscoCarlinoZylstraHawsSharpDaviesPepperdineCarlinoZylstraHawsSharpDaviesat Santa ClaraCarlinoZylstraHawsSharpDaviesSaint Mary'sCarlinoZylstraHawsSharpDaviesSan DiegoCarlinoZylstraHawsSharpDaviesat GonzagaCarlinoZylstraHawsSharpDaviesat PortlandCarlinoZylstraHawsSharpDaviesat PepperdineCarlinoZylstraHawsSharpDaviesSanta ClaraCarlinoZylstraHawsSharpDaviesSant ClaraCarlinoZylstraHawsSharpDaviesSan FranciscoCarlinoZylstraHawsSharpDaviesPortlandCarlinoZylstraHawsSharpDaviesUtah StateCarlinoCusickHawsZylstraDaviesUtah StateCarlinoCusickHawsZylstraDaviesd Saint Mary'sCarlinoCusickHawsZylstraDaviesd Saint Mary'sCarlinoCusickHawsZylstraDaviesd San DiegoCarlinoCusickHawsZylstraDaviesd San DiegoCarlinoCusickHawsAustinDaviesd San DiegoCarlinoZylstraHa	Northern Arizona	Carlino	Zylstra		Sharp	Davies				
at San Francisco Carlino Zylstra Haws Sharp Davies Pepperdine Carlino Zylstra Alwas Sharp Davies Sharp Davies Sharp Davies Sharp Davies Staint Many's Carlino Zylstra Haws Sharp Davies San Diego Carlino Zylstra Alwas Sharp Davies San Diego Carlino Zylstra Alwas Sharp Davies Sharp Davies At Gonzaga Carlino Zylstra Alwas Sharp Davies At Portland Carlino Zylstra Alwas Sharp Davies At Pepperdine Carlino Zylstra Alwas Sharp Davies Sharp Davies Sharp Davies At Pepperdine Carlino Zylstra Alwas Sharp Davies Carlino Zylstra Haws Sharp Davies Sharp Davies Sharp Davies Carlino Cusick Haws Zylstra Davies Tylstra Davies Carlino Cusick Haws Zylstra Davies Gonzaga Carlino Cusick Haws Zylstra Davies Gonzaga Carlino Cusick Haws Zylstra Davies Tylstra Davies Carlino Cusick Haws Zylstra Davies Tylstra Davies Ty	vs. Virginia Tech	Carlino	Zylstra	Haws	Sharp	Davies				
Pepperdine Carlino Zylstra Haws Sharp Davies at Santa Clara Carlino Zylstra Haws Sharp Davies Saint Mary's Carlino Zylstra Haws Sharp Davies San Diego Carlino Zylstra Haws Sharp Davies San Diego Carlino Zylstra Haws Sharp Davies at Gonzaga Carlino Zylstra Haws Sharp Davies at Portland Carlino Zylstra Haws Sharp Davies at Pepperdine Carlino Zylstra Haws Sharp Davies at Pepperdine Carlino Zylstra Haws Sharp Davies Santa Clara Carlino Winder Haws Zylstra Davies at San Diego Carlino Zylstra Haws Sharp Davies San Francisco Carlino Zylstra Haws Sharp Davies San Francisco Carlino Zylstra Haws Sharp Davies San Francisco Carlino Zylstra Haws Sharp Davies Utah State Carlino Cusick Haws Zylstra Davies Utah State Carlino Cusick Haws Zylstra Davies at Saint Mary's Carlino Cusick Haws Zylstra Davies Gonzaga Carlino Cusick Haws Zylstra Davies Gonzaga Carlino Cusick Haws Zylstra Davies Ws. San Diego Carlino Zylstra Haws Austin Davies Ws. San Diego Carlino Zylstra Haws Sharp Davies San Carlino Cusick Haws Sharp Davies San Davies Carlino Cusick Haws Ambrosino Davies San Carlino Cusick Haws Ambrosino Davies San Carlino Cusick Haws Ambrosino Davies San Carlino Cusick Haws Zylstra Davies Davies San Davies San Carlino Cusick Haws Ambrosino Davies San Carlino Cusick Haws Ambrosino Davies San Davies	Loyola Marymount	Carlino	Zylstra	Haws	Sharp	Davies				
at Santa Clara Carlino Zylstra Haws Sharp Davies San Diego Carlino Zylstra Haws Sharp Davies San Diego Carlino Zylstra Haws Sharp Davies San Diego Carlino Zylstra Haws Sharp Davies At Gonzaga Carlino Zylstra Haws Sharp Davies At Portland Carlino Zylstra Haws Sharp Davies At Pepperdine Carlino Zylstra Haws Sharp Davies Santa Clara Carlino Winder Haws Sharp Davies Santa Clara Carlino Zylstra Haws Sharp Davies Santa Clara Carlino Zylstra Haws Sharp Davies San Francisco Carlino Zylstra Haws Sharp Davies San Francisco Carlino Zylstra Haws Sharp Davies Carlino Cusick Haws Zylstra Davies Utah State Carlino Cusick Haws Zylstra Davies Gonzaga Carlino Cusick Haws Zylstra Davies At Loyola Marymount Carlino Cusick Haws Austin Davies Washington Carlino Zylstra Haws Austin Davies Won-Loss Records (1) (2) (3) (4) (5) 12-6 Carlino Cusick Zylstra Haws Sharp Davies 1-0 Cusick Zylstra Haws Sharp Davies Austin Davies 1-0 Cusick Zylstra Haws Sharp Davies Austin Davies Davies 1-0 Cusick Zylstra Haws Sharp Davies Austin Davies Austin Davies Austin Davies Austin Davies Austin Davies 1-0 Cusick Zylstra Haws Sharp Davies Austin	at San Francisco	Carlino	Zylstra	Haws	Sharp	Davies				
Saint Mary'sCarlinoZylstraHawsSharpDaviesSan DiegoCarlinoZylstraHawsSharpDaviesat GonzagaCarlinoZylstraHawsSharpDaviesat PortlandCarlinoZylstraHawsSharpDaviesat PepperdineCarlinoZylstraHawsSharpDaviesSanta ClaraCarlinoWinderHawsZylstraDaviesSanta DiegoCarlinoZylstraHawsSharpDaviesSan FranciscoCarlinoZylstraHawsSharpDaviesPortlandCarlinoCusickHawsZylstraDaviesUtah StateCarlinoCusickHawsZylstraDaviesGonzagaCarlinoCusickHawsZylstraDaviesdat Loyola MarymountCarlinoCusickHawsZylstraDaviesvs. San DiegoCarlinoZylstraHawsAustinDaviesWashingtonCarlinoZylstraHawsAustinDaviesMercerCarlinoZylstraHawsAustinDaviesWon-Loss Records(1)(2)(3)(4)(5)12-6CarlinoZylstraHawsSharpDavies1-1CarlinoCusickHawsAustinDavies1-0CusickZylstraHawsAustinDavies1-0CusickZylstraHawsAmbrosinoDavies	Pepperdine	Carlino	Zylstra	Haws	Sharp	Davies				
San DiegoCarlinoZylstraHawsSharpDaviesat GonzagaCarlinoZylstraHawsSharpDaviesat PortlandCarlinoZylstraHawsSharpDaviesat PepperdineCarlinoZylstraHawsSharpDaviesSanta ClaraCarlinoWinderHawsZylstraDaviesSan DiegoCarlinoZylstraHawsSharpDaviesSan FranciscoCarlinoZylstraHawsSharpDaviesPortlandCarlinoCusickHawsZylstraDaviesUtah StateCarlinoCusickHawsZylstraDaviesat Saint Mary'sCarlinoCusickHawsZylstraDaviesdat Loyola MarymountCarlinoCusickHawsZylstraDaviesvs. San DiegoCarlinoCusickHawsZylstraDaviesvs. San DiegoCarlinoZylstraHawsAustinDavieswSashingtonCarlinoZylstraHawsAustinDaviesMercerCarlinoZylstraHawsAustinDaviesWon-Loss Records(1)(2)(3)(4)(5)12-6CarlinoZylstraHawsSharpDavies1-1CarlinoCusickHawsAustinDavies1-0CarlinoCusickHawsAustinDavies3-2CarlinoCusickHawsAmbrosinoDavies <td>at Santa Clara</td> <td>Carlino</td> <td>Zylstra</td> <td>Haws</td> <td>Sharp</td> <td>Davies</td>	at Santa Clara	Carlino	Zylstra	Haws	Sharp	Davies				
at Gonzaga Carlino Zylstra Haws Sharp Davies at Portland Carlino Zylstra Haws Sharp Davies at Pepperdine Carlino Zylstra Haws Sharp Davies at Pepperdine Carlino Zylstra Haws Sharp Davies Santa Clara Carlino Winder Haws Zylstra Davies at San Diego Carlino Zylstra Haws Sharp Davies San Francisco Carlino Zylstra Haws Sharp Davies San Francisco Carlino Cusick Haws Sharp Davies Portland Carlino Cusick Haws Zylstra Davies Utah State Carlino Cusick Haws Zylstra Davies at Saint Mary's Carlino Cusick Haws Zylstra Davies Gonzaga Carlino Cusick Haws Zylstra Davies at Loyola Marymount Carlino Cusick Haws Zylstra Davies at Loyola Marymount Carlino Cusick Haws Zylstra Davies Washington Carlino Zylstra Haws Austin Davies Washington Carlino Zylstra Haws Austin Davies Mercer Carlino Zylstra Haws Austin Davies at Southern Miss Won-Loss Records (1) (2) (3) (4) (5) 12-6 Carlino Cusick Haws Sharp Davies 1-1 Carlino Cusick Haws Austin Davies 1-1 Carlino Cusick Haws Sharp Davies 1-0 Carlino Cusick Haws Sharp Davies 1-0 Carlino Cusick Haws Sharp Davies 3-2 Carlino Cusick Haws Ambrosino Davies 1-0 Cusick Zylstra Haws Ambrosino Davies 1-0 Carlino Cusick Haws Ambrosino Davies 1-0 Carlino Cusick Haws Ambrosino Davies 1-0 Carlino Cusick Haws Zylstra Davies	Saint Mary's	Carlino	Zylstra	Haws	Sharp	Davies				
at Portland Carlino Zylstra Haws Sharp Davies at Pepperdine Carlino Zylstra Haws Sharp Davies Santa Clara Carlino Winder Haws Zylstra Davies at San Diego Carlino Zylstra Haws Sharp Davies San Francisco Carlino Zylstra Haws Sharp Davies Portland Carlino Cusick Haws Zylstra Davies Utah State Carlino Cusick Haws Zylstra Davies at Saint Mary's Carlino Cusick Haws Zylstra Davies Gonzaga Carlino Cusick Haws Zylstra Davies at Loyola Marymount Carlino Cusick Haws Zylstra Davies vs. San Diego Carlino Zylstra Haws Austin Davies Washington Carlino Zylstra Haws Austin Davies Mercer Carlino Zylstra Haws Austin Davies at Southern Miss Won-Loss Records (1) (2) (3) (4) (5) 12-6 Carlino Cusick Haws Sharp Davies 1-1 Carlino Cusick Haws Sharp Davies 1-0 Carlino Cusick Haws Sharp Davies 1-0 Cusick Zylstra Haws Austin Davies 1-0 Cusick Zylstra Haws Sharp Davies 1-0 Cusick Zylstra Haws Austin Davies 1-0 Cusick Zylstra Haws Sharp Davies 1-0 Cusick Zylstra Haws Austin Davies 1-0 Cusick Zylstra Haws Sharp Davies 1-0 Cusick Zylstra Haws Austin Davies 1-0 Cusick Zylstra Haws Austin Davies 1-0 Cusick Zylstra Haws Austin Davies 1-0 Cusick Zylstra Haws Ambrosino Davies 1-0 Cusick Zylstra Haws Ambrosino Davies 1-0 Cusick Zylstra Davies	San Diego	Carlino	Zylstra	Haws	Sharp	Davies				
at Pepperdine Carlino Zylstra Haws Sharp Davies Santa Clara Carlino Winder Haws Zylstra Davies at San Diego Carlino Zylstra Haws Sharp Davies San Francisco Carlino Zylstra Haws Sharp Davies San Francisco Carlino Cusick Haws Zylstra Davies Utah State Carlino Cusick Haws Zylstra Davies at Saint Mary's Carlino Cusick Haws Zylstra Davies at Saint Mary's Carlino Cusick Haws Zylstra Davies at Loyola Marymount Carlino Cusick Haws Zylstra Davies at Loyola Marymount Carlino Cusick Haws Zylstra Davies ws. San Diego Carlino Zylstra Haws Austin Davies Washington Carlino Zylstra Haws Austin Davies Mercer Carlino Zylstra Haws Austin Davies at Southern Miss Won-Loss Records (1) (2) (3) (4) (5) 12-6 Carlino Cylstra Haws Sharp Davies 2-1 Cusick Zylstra Haws Sharp Davies 1-1 Carlino Cusick Haws Sharp Davies 1-0 Carlino Cusick Haws Sharp Davies 1-0 Carlino Cusick Haws Sharp Davies 1-0 Cusick Zylstra Haws Austin Davies 3-2 Carlino Cusick Haws Sharp Davies	at Gonzaga	Carlino	Zylstra	Haws	Sharp	Davies				
Santa ClaraCarlinoWinderHawsZylstraDaviesat San DiegoCarlinoZylstraHawsSharpDaviesSan FranciscoCarlinoZylstraHawsSharpDaviesPortlandCarlinoCusickHawsZylstraDaviesUtah StateCarlinoCusickHawsZylstraDaviesat Saint Mary'sCarlinoCusickHawsZylstraDaviesGonzagaCarlinoCusickHawsZylstraDaviesat Loyola MarymountCarlinoCusickHawsZylstraDaviesvs. San DiegoCarlinoZylstraHawsAustinDaviesWashingtonCarlinoZylstraHawsAustinDaviesMercerCarlinoZylstraHawsAustinDaviesat Southern MissWon-Loss Records(1)(2)(3)(4)(5)12-6CarlinoZylstraHawsSharpDavies2-1CusickZylstraHawsSharpDavies1-1CarlinoCusickHawsSharpDavies1-0CarlinoCusickHawsSharpDavies3-2CarlinoCusickHawsZylstraDavies1-0CarlinoCusickHawsZylstraDavies1-0CarlinoCusickHawsZylstraDavies	1000	Carlino	Zylstra	Haws	Sharp	Davies				
at San Diego Carlino Zylstra Haws Sharp Davies San Francisco Carlino Zylstra Haws Sharp Davies Portland Carlino Cusick Haws Zylstra Davies Utah State Carlino Cusick Haws Zylstra Davies at Saint Mary's Carlino Cusick Haws Zylstra Davies Gonzaga Carlino Cusick Haws Zylstra Davies 4 Loyola Marymount Carlino Zylstra Haws Austin Davies 4 Loyola Marymount Carlino Zylstra Haws Austin Davies 5 Washington Carlino Zylstra Haws Austin Davies 6 Washington Carlino Zylstra Haws Austin Davies 6 Washington Carlino Zylstra Haws Austin Davies 6 Won-Loss Records (1) (2) (3) (4) (5) (5) (5) (2-6) (2-6) (2-7	at Pepperdine	Carlino		Haws	Sharp	Davies				
San FranciscoCarlinoZylstraHawsSharpDaviesPortlandCarlinoCusickHawsZylstraDaviesUtah StateCarlinoCusickHawsZylstraDaviesat Saint Mary'sCarlinoCusickHawsZylstraDaviesGonzagaCarlinoCusickHawsZylstraDaviesat Loyola MarymountCarlinoCusickHawsZylstraDaviesvs. San DiegoCarlinoZylstraHawsAustinDaviesWashingtonCarlinoZylstraHawsAustinDaviesMercerCarlinoZylstraHawsAustinDaviesat Southern Miss(1)(2)(3)(4)(5)Won-Loss Records(1)(2)(3)(4)(5)12-6CarlinoZylstraHawsSharpDavies2-1CusickZylstraHawsSharpDavies1-1CarlinoCusickHawsAustinDavies1-0CarlinoCusickZylstraHawsAmbrosinoDavies3-2CarlinoCusickHawsZylstraDavies1-0CarlinoCusickHawsZylstraDavies	Santa Clara	Carlino	Winder	Haws	Zylstra	Davies				
Portland Carlino Cusick Haws Zylstra Davies Utah State Carlino Cusick Haws Zylstra Davies at Saint Mary's Carlino Cusick Haws Zylstra Davies Gonzaga Carlino Cusick Haws Zylstra Davies at Loyola Marymount Carlino Cusick Haws Zylstra Davies vs. San Diego Carlino Zylstra Haws Austin Davies Washington Carlino Zylstra Haws Austin Davies Mercer Carlino Zylstra Haws Austin Davies at Southern Miss Won-Loss Records (1) (2) (3) (4) (5) 12-6 Carlino Zylstra Haws Sharp Davies 2-1 Cusick Zylstra Haws Austin Davies 1-0 Carlino Cusick Haws Austin Davies 1-0	at San Diego	Carlino	Zylstra	Haws	Sharp	Davies				
Utah State Carlino Cusick Haws Zylstra Davies at Saint Mary's Carlino Cusick Haws Zylstra Davies Gonzaga Carlino Cusick Haws Zylstra Davies at Loyola Marymount Carlino Cusick Haws Zylstra Davies vs. San Diego Carlino Zylstra Haws Austin Davies Washington Carlino Zylstra Haws Austin Davies Mercer Carlino Zylstra Haws Austin Davies at Southern Miss Von-Loss Records (1) (2) (3) (4) (5) 12-6 Carlino Zylstra Haws Sharp Davies 2-1 Cusick Zylstra Haws Sharp Davies 1-1 Carlino Cusick Haws Austin Davies 1-0 Carlino Cusick Haws Ambrosino Davies 3-2 Carlino Cusick Haws Zylstra Davies 1-0 Carlino Cusick Haws Zylstra Davies					Sharp	Davies				
at Saint Mary's Carlino Cusick Haws Zylstra Davies Gonzaga Carlino Cusick Haws Zylstra Davies at Loyola Marymount Carlino Cusick Haws Zylstra Davies vs. San Diego Carlino Zylstra Haws Austin Davies Washington Carlino Zylstra Haws Austin Davies Mercer Carlino Zylstra Haws Austin Davies Won-Loss Records (1) (2) (3) (4) (5) 12-6 Carlino Zylstra Haws Sharp Davies 2-1 Cusick Zylstra Haws Sharp Davies 1-1 Cusick Zylstra Haws Sharp Davies 1-0 Carlino Cusick Haws Sharp Davies 1-0 Carlino Cusick Haws Sharp Davies 3-2 Carlino Cusick Haws Ambrosino Davies 3-2 Carlino Cusick Haws Zylstra Davies 1-0 Carlino Cusick Haws Ambrosino Davies 1-0 Carlino Cusick Haws Zylstra Davies	Portland	Carlino	Cusick	Haws		Davies				
Gonzaga Carlino Cusick Haws Zylstra Davies at Loyola Marymount Carlino Cusick Haws Zylstra Davies vs. San Diego Carlino Zylstra Haws Austin Davies Washington Carlino Zylstra Haws Austin Davies Mercer Carlino Zylstra Haws Austin Davies at Southern Miss Won-Loss Records (1) (2) (3) (4) (5) 12-6 Carlino Zylstra Haws Sharp Davies 2-1 Cusick Zylstra Haws Sharp Davies 1-1 Carlino Cusick Haws Austin Davies 1-0 Carlino Cusick Haws Austin Davies 1-0 Carlino Cusick Haws Austin Davies 3-2 Carlino Cusick Haws Sharp Davies 3-2 Carlino Cusick Haws Ambrosino Davies 3-2 Carlino Cusick Haws Zylstra Davies 1-0 Carlino Cusick Haws Ambrosino Davies	Utah State	Carlino		Haws		Davies				
at Loyola Marymount Carlino Cusick Haws Zylstra Davies vs. San Diego Carlino Zylstra Haws Austin Davies Washington Carlino Zylstra Haws Austin Davies Mercer Carlino Zylstra Haws Austin Davies More Carlino Zylstra Haws Austin Davies Won-Loss Records (1) (2) (3) (4) (5) 12-6 Carlino Zylstra Haws Sharp Davies 2-1 Cusick Zylstra Haws Sharp Davies 1-1 Carlino Cusick Haws Austin Davies 1-0 Carlino Cusick Haws Sharp Davies 1-0 Carlino Cusick Haws Sharp Davies 3-2 Carlino Cusick Haws Ambrosino Davies 3-2 Carlino Cusick Haws Zylstra Davies 1-0 Carlino Cusick Haws Ambrosino Davies	at Saint Mary's	Carlino	Cusick	Haws		Davies				
vs. San Diego Carlino Zylstra Haws Austin Davies Washington Carlino Zylstra Haws Austin Davies Mercer Carlino Zylstra Haws Austin Davies at Southern Miss Won-Loss Records (1) (2) (3) (4) (5) 12-6 Carlino Zylstra Haws Sharp Davies 2-1 Cusick Zylstra Haws Sharp Davies 1-1 Carlino Cusick Haws Austin Davies 1-0 Carlino Cusick Haws Sharp Davies 1-0 Cusick Zylstra Haws Sharp Davies 1-0 Cusick Haws Sharp Davies 1-0 Cusick Zylstra Haws Ambrosino Davies 3-2 Carlino Cusick Haws Zylstra Davies 1-0 Carlino Cusick Haws Zylstra Davies										
Washington Carlino Zylstra Haws Austin Davies Mercer Carlino Zylstra Haws Austin Davies at Southern Miss Won-Loss Records (1) (2) (3) (4) (5) 12-6 Carlino Zylstra Haws Sharp Davies 2-1 Cusick Zylstra Haws Sharp Davies 1-1 Carlino Cusick Haws Austin Davies 1-0 Carlino Cusick Haws Ambrosino Davies 3-2 Carlino Cusick Haws Zylstra Davies 1-0 Carlino Cusick Haws Zylstra Davies 3-2 Carlino Cusick Haws Zylstra Davies 1-0 Carlino Cusick Haws Zylstra Davies 1-0 Carlino <t< td=""><td></td><td></td><td></td><td></td><td>Zylstra</td><td>Davies</td></t<>					Zylstra	Davies				
Mercer Carlino Zylstra Haws Austin Davies at Southern Miss Won-Loss Records (1) (2) (3) (4) (5) 12-6 Carlino Zylstra Haws Sharp Davies 2-1 Cusick Zylstra Haws Sharp Davies 1-1 Carlino Cusick Haws Austin Davies 1-0 Carlino Cusick Haws Sharp Davies 1-0 Cusick Zylstra Haws Ambrosino Davies 3-2 Carlino Cusick Haws Zylstra Davies 1-0 Carlino Winder Haws Zylstra Davies										
at Southern Miss (1) (2) (3) (4) (5) 12-6 Carlino Zylstra Haws Sharp Davies 2-1 Cusick Zylstra Haws Sharp Davies 1-1 Carlino Cusick Haws Austin Davies 1-0 Carlino Cusick Haws Sharp Davies 1-0 Cusick Zylstra Haws Ambrosino Davies 3-2 Carlino Cusick Haws Zylstra Davies 1-0 Carlino Winder Haws Zylstra Davies						Davies				
Won-Loss Records (1) (2) (3) (4) (5) 12-6 Carlino Zylstra Haws Sharp Davies 2-1 Cusick Zylstra Haws Sharp Davies 1-1 Carlino Cusick Haws Austin Davies 1-0 Carlino Cusick Haws Sharp Davies 1-0 Cusick Zylstra Haws Ambrosino Davies 3-2 Carlino Cusick Haws Zylstra Davies 1-0 Carlino Winder Haws Zylstra Davies		Carlino	Zylstra	Haws	Austin	Davies				
12-6 Carlino Zylstra Haws Sharp Davies 2-1 Cusick Zylstra Haws Sharp Davies 1-1 Carlino Cusick Haws Austin Davies 1-0 Carlino Cusick Haws Sharp Davies 1-0 Cusick Zylstra Haws Ambrosino Davies 3-2 Carlino Cusick Haws Zylstra Davies 1-0 Carlino Winder Haws Zylstra Davies	***************************************									
2-1 Cusick Zylstra Haws Sharp Davies 1-1 Carlino Cusick Haws Austin Davies 1-0 Carlino Cusick Haws Sharp Davies 1-0 Cusick Zylstra Haws Ambrosino Davies 3-2 Carlino Cusick Haws Zylstra Davies 1-0 Carlino Winder Haws Zylstra Davies						. ,				
1-1 Carlino Cusick Haws Austin Davies 1-0 Carlino Cusick Haws Sharp Davies 1-0 Cusick Zylstra Haws Ambrosino Davies 3-2 Carlino Cusick Haws Zylstra Davies 1-0 Carlino Winder Haws Zylstra Davies										
1-0 Carlino Cusick Haws Sharp Davies 1-0 Cusick Zylstra Haws Ambrosino Davies 3-2 Carlino Cusick Haws Zylstra Davies 1-0 Carlino Winder Haws Zylstra Davies										
1-0 Cusick Zylstra Haws Ambrosino Davies 3-2 Carlino Cusick Haws Zylstra Davies 1-0 Carlino Winder Haws Zylstra Davies										
3-2 Carlino Cusick Haws Zylstra Davies 1-0 Carlino Winder Haws Zylstra Davies	-									
1-0 Carlino Winder Haws Zylstra Davies										
					,					
2-1 Carlino Zylstra Haws Austin Davies										
	2-1	Carlino	Zylstra	Haws	Austin	Davies				

GAMES PLAYED					
	2012-13	Career			
Brandon Davies	34 (23-11)	133 (106-27)			
Brock Zylstra	34 (23-11)	117 (90-27)			
Tyler Haws	34 (23-11)	69 (53-16)			
Craig Cusick	34 (23-11)	69 (49-20)			
Nate Austin	34 (23-11)	69 (49-20)			
Anson Winder	30 (20-10)	64 (46-18)			
Josh Sharp	32 (21-11)	60 (41-19)			
Matt Carlino	34 (23-11)	59 (41-18)			
Agustin Ambrosino	31 (21-10)	same			
Raul Delgado	26 (19-7)	same			
Cory Calvert	26 (18-8)	same			
lan Harward	23 (16-7)	same			
Bronson Kaufusi	18 (12-6)	same			

STDEAKS

		·	
	GAMES STARTE	0	
		2012-13	Career
	Brandon Davies	34 (23-11)	96 (73-23)
	Tyler Haws	34 (23-11)	67 (51-16)
	Brock Zylstra	31 (21-10)	59 (41-18)
	Matt Carlino	30 (20-10)	54 (38-16)
	Anson Winder	1 (1-0)	16 (13-3)
	Craig Cusick	12 (8-4)	15 (10-5)
	Josh Sharp	22 (15-7)	same
	Nate Austin	5 (3-2)	6 (4-2)
	Agustin Ambrosino	1 (1-0)	same
1			

Streak	12-13	Overall
Current won/loss streak	2 wins	same
At home	2 wins	same
On the road	1 win	same
On a neutral floor	1 loss	same
At home vs. Nonconference	10 wins	13 wins
At home vs. WCC	1 loss	same
On the road vs. Nonconference	1 loss	same
On the road vs. WCC	1 win	same
On a neutral floor vs. Nonconference	2 wins	same
On a neutral floor vs. WCC	1 loss	2 losses
At regular season tournament	2 losses	same
At WCC Tournament	1 loss	2 losses
NCAA Tournament	_	1 loss
At NIT	2 wins	same
Games with a 3-point make	34	544

LEADS AND DEFI	CITS, BYU'S BIGGEST
halftime lead	25 (twice, last vs. VT, 12/29/12)
halftime lead lost in defeat	9 (48-39 vs. USF, 2/9/13)
halftime deficit	19 (21-40 at Gonzaga, 1/24/13)
halftime deficit erased in vict	ory 11 (20-31 at Pepperdine, 1/31/13)
overall lead	44 (92-48 vs. LMU, 1/3/13)
margin of victory	41 (92-51 vs. LMU, 1/3/13)
margin of defeat	21 (62-83 at Iowa State, 12/1/12)
lead lost in defeat	16 (20-4 vs. SMC, 1/16/13)
overall deficit	27 (50-77 vs. Florida St., 11/16/12)
	12 (19-31 vs. Utah, 12/8/12)
deficit overcome in victory	12 (32-44 at USF, 1/5/13)
	12 (22-34 at Pepperdine, 1/31/13)

			ON RAN										
AREER				24. Michael Vranes		78-201	.388	5. Marty Haws	1986-90 123	3 502 4.1	12. Bruce Burton	1960-63	21
oints				25. Danny Bower		77-211	.365				Paul Ruffner	1968-70	21
ame	Years	GP	Points	26. Travis Hansen		76-206		Blocks			15. Fred Roberts	1978-82	20
. Jimmer Fredette	2007-11	139	2599	Tyler Haws (09-10, 12-13	66-175	.377	Name	Years	GP Blocks	16. Greg Kite	1979-83	18
Danny Ainge	1977-81	118	2467	Dahaumda				Greg Kite Shown Bradley	1979-83	112 208	16. Steve Kramer	1963-66	18
Michael Smith Devin Durrant	83-84, 86-89 78-80, 82-84	122 117	2319 2285	Rebounds Name	Years	CD D	ebounds	Shawn Bradley Noah Hartsock	1990-91 2008-11	34 177 129 177	18. Trent Plaisted 18. Ken Roberts	2004-08 90-91, 93-96	17 17
Russell Larson	1991-95	129	1885		83-84, 86-89	122	922	4. Russell Larson	1991-95	100 166	20. Jim Eakins	1965-68	16
Fred Roberts	1978-82	119	1841	Kresimir Cosic	1970-73	79	919	5. Brandon Davie		133 122	20. Tom Gneiting	1984-87	16
Jeff Chatman	1984-88	122	1824	2. Alan Taylor	1976-80	110	919	6. Alan Taylor	1976-80	110 119	20. IOIT Griding	1304-07	10
Mekeli Wesley	1997-01	115	1740	4. Greg Kite	1979-83	112	847	7. Jeff Chatman	1984-88	122 107	SEASON		
Mark Bigelow	98-99.01-04	120	1715	5. Fred Roberts	1978-82	119	838	7. Trent Plaisted	2004-08	103 107	Points Per Game		
0. Brandon Davi	es 2009-13	133	1655	6. Steve Trumbo	1978-82	116	835	9. Lee Cummard	2005-09	131 106	Name	Season GP	Points Avg
. Ken Roberts	90-91, 93-96	126	1652	7. Brandon Davies	2009-13	133	822				1. Jimmer Fredette	2010-11 37	1068 28.9
2. Lee Cummard	2005-09	131	1569	8. Russell Larson	1991-95	129	821	Steals			2. Devin Durrant	1983-84 31	866 27.9
3. Jonathan Tavemar		132	1519	John Benson	1954-57	78	803	Name	Years	GP Steals	Michael Smith	1988-89 29	765 26.4
4. Kresimir Cosic	1970-73	79	1513	10. Mark Handy	1973-77	96	801	Jackson Emery	05-06, 08-11	133 249	4. Danny Ainge	1980-81 32	782 24.4
5. Jay Cheesman	1973-77	103	1408	11. Bruce Burton	1960-63	78	776	2. Danny Ainge	1977-81	118 195	Dick Nemelka	1965-66 25	599 24.0
. Roland Minson	1948-51	106	1407		90-91, 93-96	126	753	3. Marty Haws	1986-90	123 182	6. Devin Durrant	1982-83 29	662 22.8
. Andy Toolson	84-85, 87-90	117	1388	13. Herschel Pedersen	1953-56	73	721	4. Jimmer Fredette	2007-11	139 167	7. Kresimir Cosic	1971-72 26	581 22.3
. Trent Plaisted	2004-08	103	1372	14. Jay Cheesman	1973-77	103	712	5. Jonathan Tavernari	2006-10	132 165	8. Jimmer Fredette	2009-10 34	751 22.1
Joe Nelson	1947-50 1986-90	89 123	1360 1337	15. Jeff Chatman 16. Lee Cummard	1984-88 2005-09	122 131	696 686	6. Scott Sinek 7. Nathan Call	1981-85	115 140 129 138	9. Timo Saarelainen 10. John Fairchild	1984-85 29 1964-65 28	639 22.0 602 21.5
. Marty Haws Dick Namalka	1963-66	78	1299	16. Trent Plaisted	2003-09	103	686	8. Russell Larson	86-88, 90-92 1991-95	129 130	11. Tyler Haws	2012-13 34	
. Dick Nemelka . Alan Taylor	1963-66	78 110	1299	18. John Fairchild	2004-08 1963-65	53	678	8. Brandon Davies		133 131	12. Michael Smith	2012-13 34 1987-88 32	679 21.3
. Alait tayloi . Jackson Emery	05-06, 08-11	133	1235	19. Nick Mateljan	1951-54	77	673	10. Lee Cummard	2005-2013	131 129	13. Danny Ainge	1907-00 32	632 21.1
. Doug Richards	1971-74	78	1218	20. Jonathan Tavernari	2006-10	132	660	11. Matt Montague	96-97, 99-02	122 124	14. John Fairchild	1963-64 25	507 20.3
. Gary Trost	87-88, 90-93	114	1205	21. Kari Liimo	1966-69	76	655	12. Randy Reid	1992-96	125 118	15. Doug Richards	1973-74 26	527 20.3
. Eldon Brinley	1927-31	_	1195		78-80, 82-84	117	643	13. Mark Bigelow	98-99, 01-04	120 116	. S. Soug Filotiai ao	.0.071 20	J_1
. Noah Hartsock	2008-12	134	1191	23. Mekeli Wesley	1997-01	115	617	14. Ken Roberts	90-91, 93-96	126 104	Points		
. Joe Richey	1950-53	89	1177					15. Justin Weidauer	91-92, 95-98	85 102	Name	Season GP	Points Avg
. Randy Reid	1992-96	125	1170	Offensive Rebour	nds			16. Terrell Lyday	1999-01	66 99	1. Jimmer Fredette	2010-11 37	1068 28.9
. Kari Liimo	1966-69	76	1156	Name	Years	GP (Off Reb	16. Matt Carlino	2011-13	59 99	2. Devin Durrant	1983-84 31	866 27.9
. Elwood Romney	1929-33	_	1150	1. Ken Roberts	90-91, 93-96	126	268	18. Mekeli Wesley	1997-01	115 97	3. Danny Ainge	1980-81 32	782 24.4
. Doug Howard	1967-70	79	1143	Russell Larson	1991-95	129	245	19. Robbie Reid	1993-95	64 94	4. Michael Smith	1988-89 29	765 26.4
. Travis Hansen	2000-03	86	1137	Brandon Davies	2009-13	133	240	20. Scott Runia	1976-80	110 92	Jimmer Fredette	2009-10 34	751 22.1
. Steve Schreiner	1988-91	93	1128	Trent Plaisted	2004-08	103	231	21. Mike Hall	2003-05	60 89	6. Tyler Haws	2012-13 34	730 21.
5. Tyler Haws	09-10, 12-13	69	1127	Gary Trost	87-88, 90-93	114	210	22. Rafael Araujo	2002-04	62 88	Michael Smith	1987-88 32	679 21.2
Mel Hutchins	47-48, 49-51	95	1123	Lee Cummard	2005-09	131	202	23. Mark Durrant	89-90, 92-95	128 87	8. Devin Durrant	1982-83 29	662 22.8
. John Fairchild	1963-65	53	1109	Keena Young	2004-07	188	201	24. Jimmy Balderson	01-02, 04-07	115 85	9. Michael Smith	1986-87 32	643 20.1
3. Gary Earnest	1958-61	77	1108					25. Brian Taylor	82-84, 86-88	118 84	10. Timo Saarelainen	1984-85 29	639 22.0
). Terrell Lyday	1999-01	66	1105	Assists				25. Andy Toolson	84-85, 87-90	117 84			
). Mark Handy	1973-77	96	1098	Name	Years		Assists	27. Marty Perry	1982-85	85 83	Steals Per Game		
. Bruce Burton	1960-63	78	1089	•	96-97, 99-02	122	570	28. Bob Capener	81-83, 85-87	97 82	Name	Season GP	Steals Avg
. Keena Young	2004-07	88	1068	2. Danny Ainge	1977-81	118	539	28. Jeff Chatman	1984-88	122 82	Jackson Emery Jackson Emery	2010-11 37	101 2.73
B. Scott Runia	1976-80	110	1051		86-88, 90-92	129	528 515	28. Brock Zylstra 31. Fred Roberts		117 82 119 81	Jackson Emery Morty House	2009-10 35 1989-90 30	91 2.60
. Bernie Fryer	1970-72 1958-61	55 69	1030 1015	Jimmer Fredette Morty House	2007-11 1986-90	139 123	502		1978-82 78-80, 82-84	119 81 117 77	Marty Haws Depay Aings	1989-90 30 1977-78 30	66 2.20 60 2.00
. Dave Eastis	1930-01	09	1015	Marty HawsRandy Reid	1900-90	125	458	32. Devin Durrant 33. Steve Craig	75-76, 78-81	112 76	Danny Ainge Robbie Reid	1994-95 32	61 1.91
ree Throw Perc	entage (Min	100 at	omnte)	7. Scott Runia	1976-80	110	405	33. Nathan Cooper	95-96, 98-01	122 76	6. Terrell Lyday	1999-00 33	62 1.88
ame	Years	FTM-FTA		8. Lee Cummard	2005-09	131	372	33. Jared Miller	1990-93	88 76	7. Matt Carlino	2012-13 34	
Tyler Haws	09-10, 12-13			9. Austin Ainge	2003-07	101	355	36. Austin Ainge	2003-07	101 75	8. Danny Ainge	1978-79 27	46 1.70
Jimmer Fredette	2007-11	627-711		10. Fred Roberts	1978-82	119	341	37. Brett Applegate	1982-84	60 74	9. Marty Haws	1988-89 29	48 1.66
Michael Smith	83-84. 86-89				82-84, 86-88	118	330	orr broter pprogato	.002 0 .	00 7.	10. Brett Applegate	1983-84 31	51 1.65
Lee Cummard	2005-09	294-349		40.01.0.1	75-76, 78-81	112	329	Steals Per Game	,				
Reid, Randy	1992-96	338-407			83-84, 86-89	122	317	Name	Years GP	Steals Avg	Steals		
Mark Heslop	1988-92	101-122	.828	14. Jackson Emery	05-06, 08-11	133	312	1. Jackson Emery 05	5-06, 08-11 133	3 249 1.87	Name	Season GP	Steals Avg
Brian Taylor	82-84, 86-88	229-277		15. Scott Sinek	1981-85	115	311	2. Matt Carlino			 Jackson Emery 	2010-11 37	101 2.73
Nick Sanderson	1991-93	181-219		16. Marty Perry	1982-85	85	299	3. Danny Ainge	1977-81 118		2. Jackson Emery	2009-10 35	91 2.60
Gary Batchelor	1960-63	251-304			90-91, 93-96	126	272		1999-01 66	99 1.50	3. Marty Haws	1989-90 30	66 2.20
. Scott Runia	1976-80	161-195	.826	17. Matt Carlino	2011-13	59	272		2003-05 60		4. Matt Carlino	2012-13 34	
					78-80, 82-84	117	268	Marty Haws	1986-90 123	3 182 1.48	Terrell Lyday	1999-00 33	62 1.88
Point Field Go					98-99, 01-04	120	260				6. Robbie Reid	1994-95 32	61 1.9
ime		SFGM-3FC			89-90, 92-95	128	258	Wins Played In	.,	an	7. Danny Ainge	1977-78 30	60 2.0
Jimmer Fredette	2007-11	296-752		22. Chris Nikchevich	1982-85	88	250	Name	Years	GP Wins	Brett Applegate Brenden Device	1983-84 31	51 1.6
Jonathan Tavernari	2006-10	265-698			81-83, 85-87	97	235	Charles Abouo Frage Frage Transport	2008-12	141 113	8. Brandon Davies	2011-12 35	51 1.4
Jackson Emery	05-06, 08-11			24. Robbie Reid	1993-95	64	226	Jimmer Fredette Neeb Heatreel	2007-11	139 112	10. Jimmer Fredette	2008-09 33	50 1.5
Mark Bigelow	98-99, 01-04	213-559		25. Brandon Davie		133	209	3. Noah Hartsock	2008-12	134 107	10. Jonathan Tavernar	i 2009-10 36	50 1.3
Mike Rose	2003-07	163-381			95-96, 98-01	122	208	4. Jackson Emery	05-06, 08-11	133 106	SINGLE CAME		
ee Cummard Andy Toolson	2005-09 84-85, 87-90	153-355 141-323		27. Andy Toolson 28. Steve Trumbo	84-85, 87-90 1978-82	117 116	198 195	4. Brandon Davies6. Jonathan Tavernari	2009-13 2006-10	133 106 132 103	SINGLE GAME Points		
Vick Sanderson	1991-93	129-350		29. Kevin Santiago	1978-82	59	193	o. Jonanian iavenian	2000-10	102 100	Name	Date, Opponent	Poir
Vick Sanderson Ferrell Lyday	1991-93	127-321		•	87-88, 90-93	114	186	Double-Doubles				3/11/11, vs. New	
ierreii Lyday . Mark Heslop	1988-92	126-283		31. Jonathan Tavernari	2006-10	132	182	Name	Years	DDs		12/28/09, at Arizo	
. Michael Smith	83-84, 86-89				96-97, 98-00	63	171	1. Kresimir Cosic	1970-73	47		1/11/11, at Utah	ла 48 47
. Randy Reid	1992-96	114-355			77-78, 79-82	106	168	2. John Fairchild	1964-65	38	3. Bob Skousen	12/2/61, UCLA	47
. Austin Ainge	2003-07	113-281		34. Brian Dignan	1997-99	55	157	3. Alan Taylor	1976-80	34		3/11/10, vs. TCU	45
. Nathan Call	86-88, 90-92			34. Ben Murdock	2006-08	66	157	4. Steve Trumbo	1978-82	30	6. Dave Eastis	2/5/60, New Mexi	
i. Jimmy Balderson	01-02, 04-07			36. Mekeli Wesley	1997-01	115	154	5. Michael Smith	83-84, 86-89	29		1/26/11, San Dieg	
. Todd Christensen	95-96, 98-00			37. Travis Hansen	2000-03	86	150	6. Brett Applegate	1982-84	28		1/22/11, at Colora	
. Brock Zylstra		97-275		O	2000 00	50		7. Russell Larson	1991-95	27	8. Tyler Haws	12/29/12, vs.	
. Robbie Reid	1993-95	96-265		Assists Per Game	•			8. Jay Cheesman	1973-77	26	J, ioi riums	,,, v 3.	1001172
. Mekeli Wesley	1997-01	91-257		Name	, Years Gi	P Ast	t Avg	9. Rafael Araujo	2002-04	24			
D. Matt Carlino		88-266		1. Matt Montague 96				9. Kari Liimo	1966-69	24			
	04-05, 06-08	81-196		2. Matt Carlino 2			2 <i>4.6</i>	11. Brandon David		23			
. Sam Burness													
1. Sam Burgess 2. Shane Knight	1991-95	80-245			1977-81 11			12. Mark Handy	1973-77	22			

BYU BASKETBALL


BYU'S RECORD WHEN		
Venue	2012-13	Under Rose
Overall	23-11	208-65
Home	15-3	117-11
Away	6-5	62-35
Neutral	2-3	29-19
Lead at the half/end of game	2012-13	Under Rose
BYU leads at the half	18-4	175-19
Opponent leads at the half	5-7	28-42
Score tied at the half	0-0	5-4
BYU leads w/5 min left	22-2	197-7
Opponent leads w/5 min left	1-9	9-57
Score tied w/5 min left	0-0	2-1
BYU leads w/1 min left	23-0	203-0
Opponent leads w/1 min left	0-10	3-61
Score tied w/1 min left	0-1	2-4
Game goes into overtime	0-0	6-3
BYU scores	2012-13	Under Rose
100-plus points	0-0	9-0
90-99 points	6-0	36-0
80-89 points	10-1	67-7
70-79 points	5-1	74-20
60-69 points	2-8	19-32
60 or less points	0-1	3-6
Opponent scores	2012-13	Under Rose
100-plus points	0-0	1-0
90-99 points	0-1	3-6
80-89 points	0-3	9-22
70-79 points	8-6	39-31
60-69 points	10-1	92-6
50-59 points	5-0	47-0
50 or less points	0-0	18-0
BYU double figure scorers	2012-13	Under Rose
One player in double figures	0-0	1-4
Two players in double figures	2-4	24-18
Three players in double figures	15-4	83-29
Four players in double figures	5-2	68-12
Five players in double figures	1-1	26-2
Six players in double figures	0-0	6-0
Shooting and rebounding	2012-13	Under Rose
BYU shoots 50% or better	11-2	92-9
Opponent shoots 50% or better	1-4	13-25
BYU outshoots opponent	19-3	170-13
Opponent outshoots BYU	4-8	37-50
Teams shoot equal FG%	0-0	1-2
BYU outrebounds opponent	19-3	159-16
Opponent outrebounds BYU	3-8	40-46
BYU, opponent tie in rebounds	1-0	9-3
Wins, losses and rest	2012-13	Under Rose
Coming off a win	14-8	154-53
Coming off a loss	9-3	54-12
Two-plus days between games	17-8	179-51
One day between games	6-2	20-4
Playing the next day	0-1	9-10
Days	2012-13	Under Rose
Monday	1-0	3-0
Tuesday	4-0	32-3
Wednesday	2-1	47-11
Thursday	4-4	21-15
Friday	1-3	21-7
Saturday	11-3	84-29

BYU'S RECORD WHEN		
On television	2012-13	Under Rose
All games on TV	23-10	172-58
On BYUtv	16-2	52-6
On ESPN	1-0	1-1
On ESPN2	0-4	2-10
On ESPNU	3-2	8-3
On ESPNEWS	1-0	1-0
On TWC/Root Sports	2-0	2-0
On truTV	0-2	1-2
On CBS	0-0	4-5
Top 25	2012-13	Under Rose
vs. a top 25 opponent	0-3	8-19
as a top 25 team	0-0	57-16
Months	2012-13	Under Rose
November	5-2	38-8
December	5-2	49-13
January	7-2	49-17
February	3-4	45-11
March	3-1	27-16
Margin of victory/defeat	2012-13	Under Rose
1-4 points	5-2	21-14
5-9 points	0-3	35-16
10-15 points	4-3	51-20
16-19 points	7-1	26-11
20-29 points	4-2	46-4
30-39 points	2-0	18-0
40-49 points	1-0	7-0
50+ points	0-0	4-0

2012-13	Career
29	86
7	11
2	4
5	7
10	11
1	2
1	1
1	1
56	
42	
	29 7 2 5 10 1 1 1 56

FREE TH	ROW	STREAKS
Haws	50	2/13/10 - 11/9/12
Haws	26	12/8/12 - 12/29/12
Haws	21	2/28/13 - 3/8/13
Haws	19	11/21/12 - 11/28/12
Haws	15	11/9/12 - 11/17/12
Haws	15	1/16/13 - 1/24/13
Haws	14	12/29/12 - 1/5/13
Haws	14	3/8/13 - present
Davies	12	11/21/12 - 11/28/12
Davies	12	2/16/13 - 2/21/13
Haws	12	2/7/13 - 2/16/13
Haws	12	2/19/13 - 2/21/13
Carlino	12	1/26/13 - 2/9/13
Sharp	11	1/24/13 - 3/2/13
Zylstra	11	3/13/12 - 11/24/12

LATE GAME FREE THROWS						
Player	5:00-2:00	2:00-0:00				
Brandon Davies	19-27 (.704)	5-6 (.833)				
Matt Carlino	7-9 (.778)	10-13 (.769)				
Tyler Haws	16-17 (.941)	16-17 (.941)				
Craig Cusick	0-0 (.000)	6-10 (.600)				
Anson Winder	2-3 (.667)	5-10 (.500)				
Josh Sharp	1-2 (.500)	0-0 (.000)				
lan Harward	0-0 (.000)	1-2 (.500)				
Agustin Ambrosino	0-0 (.000)	3-7 (.429)				
Cory Calvert	1-2 (.500)	2-4 (.500)				
Raul Delgado	0-0 (.000)	2-2 (1.000)				
Nate Austin	0-1 (.000)	1-2 (.500)				
Brock Zylstra	0-0 (.000)	1-2 (.500)				
Totals	46-61 (.754)	52-75 (.693)				
Under Rose	479-663 (.722)	617-817 (.755)				





2012-13 SCOR	ING BY I	HALF (BYU-OP	PONENT	Γ)							
Opponent	1st half	Margin	FG %	2nd half	Margin	FG %	OT	Margin	FG %	Final	Margin	FG %
TENNESSEE STATE	34-28	+6	48.3-38.5	47-38	+9	61.5 -31.0	_			81-66	+15	54.5-33.8
GEORGIA STATE	44-26	+18	58.1-26.5	36-36	0	44.8-45.2	_	_	_	80-62	+18	51.7-35.4
vs. Florida State	35-44	-9	36.1-60.0	35-44	-9	30.8-56.0	_	_	_	70-88	-18	33.3-58.0
vs. Notre Dame	32-31	+1	42.3-35.5	36-47	-11	40.6-63.6	_	_	_	68-78	-10	38.1-52.1
UTSA	48-28	+20	55.9-39.3	33-34	-1	46.2-39.4	_	_	_	81-62	+19	51.7-39.3
CS NORTHRIDGE	46-40	+6	42.4-46.4	41-35	+6	51.6-38.9	_		_	87-75	+12	46.9-42.2
vs. Montana	42-31	+11	62.5 -48.0	43-29	+14	44.1-29.2	_	_	_	85-60	+25	51.7-38.8
at Iowa State	37-48	-11	42.4-51.7	25-35	-10	31.3-44.8	_	_	_	62-83	-21	36.9-48.3
UTAH	26-35	-9	29.0-46.4	35-23	+12	33.3- 25.0	_	_	_	61-58	+3	31.1-36.5
at Weber State	36-26	+10	48.0-40.7	42-42	0	58.6-48.3	_	_	_	78-68	+10	53.7-44.6
EASTERN NM	44-29	+15	48.6-37.5	51-33	+18	58.3-35.3	_	_	_	95-62	+33	53.5-36.4
at Baylor	31-40	-9	41.9-41.4	33-39	-6	35.5-48.4	_		_	64-79	-15	38.7-45.0
NORTHERN ARIZONA	48-23	+25	52.8-30.0	36-31	+5	39.4-43.3	_	_	_	84-54	+30	46.4-36.7
vs. Virginia Tech	56 -31	+25	60.0-30.3	41-40	+1	36.6-46.7	_	_	_	97 -71	+26	46.5-38.1
LMU	35- 20	+15	43.3- 23.5	57 -31	+26	55.9-38.7	_	_	_	92- 51	+41	50.0- 30.8
at San Francisco	37-46	-9	43.8-61.5	43-30	+13	54.8-40.0	_	_	_	80-76	+4	49.2-50.0
PEPPERDINE	30-35	-5	28.1-50.0	46- 16	+30	58.1-27.3	_	_	_	76-51	+25	42.9-39.6
at Santa Clara	41-32	+9	53.1-41.4	42-31	+9	54.2-36.1	_	_	_	82-64	+18	53.6-38.5
SAINT MARY'S	34-27	+7	53.6-35.5	35-43	-8	52.2-48.3	_	_	_	69-70	-1	52.9-41.7
SAN DIEGO	43-31	+12	48.5-36.0	31-26	+5	41.4-37.5	_	_	_	74-57	+17	45.2-36.7
at Gonzaga	21-40	-19	25.8-51.7	42-43	-1	46.4-63.6	_	_	_	63-83	-20	35.6-56.9
at Portland	39-29	+10	51.7-48.0	46-38	+8	51.6-45.8	_	_	_	85-67	+18	51.7-46.9
at Pepperdine	20-31	-11	31.3-39.3	43-30	+13	53.6-45.8				63-61	+2	41.7-42.3
SANTA CLARA	47-46	+1	55.6-44.1	49-33	+16	60.6-31.0		—	_	96-79	+17	58.3-38.1
at San Diego	36-40	-4	51.7-48.5	32-34	-2	33.3-52.2	_		_	68-74	-6	41.9-50.0
SAN FRANCISCO	48-39	+9	48.6-45.2	39-60	-21	35.5-72.0	_	—	_	87-99	-12	42.4-57.1
PORTLAND	46-25	+21	60.7-33.3	40-47	-7	58.6-60.0	_	_	_	86-72	+14	59.6 -46.7
UTAH STATE	41-32	+9	45.8-44.0	29-36	-7	26.7-44.4	_	—	_	70-68	+2	35.2-44.2
at Saint Mary's	32-28	+4	59.1-34.6	25-36	-11	42.1-37.5	_	—	_	57-64	-7	51.2-36.0
GONZAGA	31-35	-4	35.3-37.0	34-35	-1	37.9-46.2	_	_	_	65-70	-5	36.5-41.5
at LMU	34-28	+6	45.2-35.5	39-42	-3	43.8-41.9	_	_	_	73-70	+3	44.7-38.7
vs. San Diego	28-35	-7	35.5-38.2	41-37	+4	55.6-52.6		_	_	69-72	-3	44.8-43.4
Washington	33-35	-2	33.3-37.5	57 -44	+13	58.3-45.7	_	_	_	90-79	+11	47.0-41.8
Mercer	44-35	+9	48.3-51.9	46-36	+10	44.1-37.1	_	_	_	90-71	+19	46.0-43.5
at Southern Miss												
Season Totals	37.6-33.2	+4.4	45.5-41.2	39.7-36.3	+3.4	46.1-43.5	_	—	_	77.3-69.5	+7.8	45.8-42.3

^{*} Superlatives in bold

TENNESSEE STATE	2012-13 OFFE	ISIVE T	RENDS	(BYU-O	PPONE	NT)							
GEORGIA STATE 42-24 +18 20-15 +5 7-8 -1 14-4 +10 7-6 +1 16-09-0 29/- vs. Florida State 25-34 -9 15-20 -5 15-6 +9 15-4 +11 18-37 -19 12-0/13-0 -/27 vs. Notre Dame 28-30 -2 13-8 +5 19-4 +15 4-4 0 16-10 +6 7-0/12-0 7/10 UTSA 34-22 +12 15-9 +6 11-5 +6 12-2 +10 24-6 +18 8-0/7-0 23/2 UTSA 34-22 +10 14-13 +1 13-17 -4 16-0 +16 22-16 +6 12-0/8-0 12/4 vs. Montana 32-16 +16 26-7 +19 9-7 +2 4-0 +4 19-18 +1 12-0/6-0 25/- at lows State 30-32 -2 13-21 -8 8-12 -4 4-4 0 25-19 +6 5-0/12-0 2/22 UTSA 38-30 +6 14-18 -4 6-6 0 0-0 0 0 14-22 -8 8-0/9-0 3/12 at Weber State 36-30 +6 14-18 -4 6-6 0 0-0 0 0 14-22 -8 8-0/9-0 15/2 EASTERN NM 45-22 +22 15-11 +4 11-12 -1 17-2 +15 43-28 +15 0-0/9-0 3/12 at Baylor 42-34 +8 16-14 +2 12-15 -3 0-4 -4 9-15 -6 9-0/12-0 11/23 NORTHERN ARIZONA 40-18 +22 18-6 +12 11-8 +3 15-6 +9 28-19 +9 16-0/8-0 3/2- uS. Virginia Tech 40-30 +10 14-10 +4 18-10 +8 7-6 +1 17-27 -10 9-0/12-0 3/2- at Santa Clara 36-26 +10 18-10 +8 14-9 +5 4-0 +4 12-8 +4 18-9 +9 16-0/8-0 44/6-6 at San Francisco 34-28 +6 19-13 +6 12-3 +9 2-0 +2 8-12 -4 18-0/9-0 1/2/ SAND IGGO 32-18 +114 17-0 +17 11-1 17-1 17-2 +15 18-3 -7 9-0/9-0 6/12-3 SAND IGGO 32-18 +114 17-0 +17 11-1 17-1 +16 17-1 17-2 +15 18-0-0/9-0 17-2 SAND IGGO 32-18 +114 17-0 +17 11-3 +8 16-2 +114 8-9 +1 18-0/9-0 17/2 SAND IGGO 32-18 +114 17-0 +17 11-3 +8 16-2 +114 8-9 +1 18-0/9-0 17/2 SAND IGGO 32-18 +114 17-0 +17 11-3 +8 16-2 +114 8-9 +1 18-0/9-0 17/2 SAND IGGO 32-18 +114 17-0 +17 11-3 +8 16-2 +114 8-9 +1 8-0/9-0 17/2 SAND IGGO 32-18 +114 17-0 +17 11-3 +8 16-2 +114 8-9 +1 8-0/9-0 17/2 SAND IGGO 32-28 +4 12-24 4-20 11-10 +1 8-4 4-4 10-0 4-3 4-4 10-0 4-7 7-0/12-0 -9-0/7-0 16/6 SAND IGGO 32-18 +114 19-17 +2 13-12 +1 6-5 +1 17-10 +7 7-0/12-0 -9-0/7-0 16/6 SAND IGGO 32-18 +114 19-17 +2 13-12 +1 6-5 +1 17-10 +7 7-0/12-0 -9-0/7-0 16/6 SAND IGGO 32-18 +114 19-17 +2 13-12 +1 6-5 +1 0-2 -2 -2 4-49 -25 9-0/12-0 17/2 SAND IGGO 32-28 +4 12-24 4-20 11-10 +1 8-4 4-4 11-20 -9 7-0/7-0 16/6 SAND IGGO 32-28 +4 12-24 4-20 11-10 +1 8-4 4-4 11-20 -9 7-0/7-0 10/7-0 13/7-0 4-4 4-4 11-0 4-4 11-0 4-4 11-0-	Opponent	Pts/F	Paint	Pts 0	ff TO	2nd Cha	ance Pts	Fastbre	eak Pts	Bend	h Pts	Big Run	Big Lead
vs. Fiorida State 25-34 -9 15-20 -5 15-6 +9 15-4 +11 18-37 -19 12-0/13-0 -/27 vs. Notre Dame 28-30 -2 13-8 +5 19-4 +15 4-4 0 16-10 +6 7-0/12-0 7/10 UTSA 34-22 +10 14-13 +1 13-17 -4 16-0 +16 22-16 +8 8-07-0 23/2 CS NORTHRIDGE 42-32 +10 14-13 +1 13-17 -4 16-0 +16 22-16 +6 5-0/12-0 22/2 UTAH 18-22 -4 13-6 +7 9-8 +1 4-0 +4 19-18 +1 12-06-0 25-19 +6 5-0/12-0 22/2 UTAH 18-22 -4 13-6 +7 9-8 +1 4-0 +4 26-23 +3 6-0/7-0 3/12 EASTERN NM 45-22 +23 15-11 +4 <t< td=""><td>TENNESSEE STATE</td><td>40-18</td><td>+22</td><td>17-17</td><td>0</td><td>2-11</td><td>-9</td><td>18-2</td><td>+16</td><td>16-13</td><td>+3</td><td>9-0/7-0</td><td>19/5</td></t<>	TENNESSEE STATE	40-18	+22	17-17	0	2-11	-9	18-2	+16	16-13	+3	9-0/7-0	19/5
vs. Notre Dame	GEORGIA STATE	42-24	+18	20-15	+5	7-8	-1	14-4	+10	7-6	+1	16-0/9-0	29/-
UTSA	vs. Florida State	25-34	-9	15-20	-5	15-6	+9	15-4	+11	18-37	-19	12-0/13-0	-/27
GS NORTHRIDGE 42-32 +10 14-13 +1 13-17 -4 16-0 +16 22-16 +6 12-0/8-0 12/4 vs. Montana 32-16 +16 26-7 +19 9-7 +2 4-0 +4 19-18 +1 12-0/6-0 25/- 12-21 towa State 30-32 -2 13-21 -8 8-12 -4 4-4 0 25-19 +6 5-0/12-0 25/- 12-21 towa State 30-32 -2 13-21 -8 8-12 -4 4-4 0 0 25-19 +6 5-0/12-0 25/- 12-21 towa State 36-30 +6 14-18 -4 6-6 0 0 0-0 0 14-22 -8 8-0/9-0 15/2 at Weber State 36-30 +6 14-18 -4 6-6 0 0 0-0 0 14-22 -8 8-0/9-0 15/2 at Baylor 42-34 +8 16-14 +2 12-15 -3 0-4 -4 9-15 -6 9-0/12-0 17/23 at Baylor 42-34 +8 16-14 +2 12-15 -3 0-4 -4 9-15 -6 9-0/12-0 17/23 at Baylor 42-34 +8 16-14 +2 12-15 -3 0-4 -4 9-15 -6 9-0/12-0 17/23 at Baylor 42-34 +8 16-14 +2 12-15 -3 0-4 -4 9-15 -6 9-0/12-0 17/23 at Baylor 40-30 +10 14-10 +4 18-10 +8 7-6 +1 17-27 -10 9-0/12-0 38/2 vs. Virginia Tech 40-30 +10 14-10 +4 18-10 +8 7-6 +1 17-27 -10 9-0/12-0 32/- 1LMU 36-18 +18 19-8 +11 9-2 +7 12-4 +8 828-19 +9 16-0/8-0 44/6 at San Francisco 34-28 +6 19-13 +6 12-3 +9 2-0 +2 8-12 -4 9-0/9-0 6/12 PEPPERDINE 26-22 -4 23-2 +21 14-10 +4 16-0 +16 15-15 0 12-0/8-0 25/9 at Santa Glara 36-26 +10 18-10 +8 14-9 +5 4-0 +4 12-8 +4 18-0/6-0 21/2 SANT MARY'S 20-22 -2 7-13 -6 10-4 +6 8-4 +4 9-16 -7 9-0/7-0 16/6 SAN DIEGO 32-18 +14 17-0 +17 11-3 +8 16-2 +14 8-9 -1 8-0/6-0 19/5 SAN DIEGO 32-18 +14 17-0 +17 11-3 +8 16-2 +14 8-9 -1 8-0/6-0 19/5 SANTA CLARA 50-20 +6 21-9 +12 11-4 +7 4-10 -6 10-17 -7 9-0/6-0 4/12 PEPPERDIND 34-24 +10 14-8 +6 6-9 -3 6-6 0 6-34 -28 10-0/8-0 24/- UTAH STATE 14-28 +4 8-12-3 -1 16-6 -1 10-14 -4 10-0/8-0 11/2 at Sant Mary'S 33-16 +17 9-12 -3 49 9-5 3-0 43 9-24 -15 6-0/7-0 15/6 SANTA CLARA 50-20 +30 17-11 -6 6-9 -3 6-6 0 6-34 -28 10-0/8-0 24/- UTAH STATE 14-28 -14 18-14 +4 12-15 -3 5-6 -1 10-14 -4 10-0/8-0 11/2 at Sant Mary'S 33-16 +17 9-12 -3 3-2 -19 10-13 -3 5-6 -1 10-14 -4 10-0/8-0 11/2 at Sant Mary'S 33-16 +17 9-12 -3 4-9 -5 3-0 4-3 4-4 -2 7-18 -11 5-0/4-0 -7 11/3 Mercer 26-30 -4 20-10 +10 23-13 +10 4-4 26-6107 +159 521-613 -92 11/3 Mercer 26-30 -4 20-10 +10 23-13 +10 4-4 0 4-9 -5 51-00/7-0 11/3 Mercer 26-30 -4 20-10 +10 23-13 +10 4-4	vs. Notre Dame	28-30	-2	13-8	+5	19-4	+15	4-4	0	16-10	+6	7-0/12-0	7/10
vs. Montana 32-16 +16 26-7 +19 9-7 +2 4-0 +4 19-18 +1 12-0/6-0 25/- at lows State 30-32 -2 13-21 -8 8-12 -4 4-4 0 25-19 +6 5-0/12-0 2/22 at Weber State 36-30 +6 14-18 -4 6-6 0 0-0 0 14-22 -8 8-0/9-0 15/2 at Weber State 36-30 +6 14-18 -4 6-6 0 0-0 0 14-22 -8 8-0/9-0 15/2 EASTERN NM 45-22 +23 15-11 +4 11-12 -1 17-2 +15 43-28 +15 10-0/9-0 37/2 at Baylor 42-34 +8 16-14 +2 12-15 -3 0-4 -4 9-15 -6 9-0/12-0 11/23 NORTHERN ARIZONA 40-18 +22 18-6 +12 11-8 +3 15-6 +9 28-19 +9 18-0/12-0 38/2 vs. Virginia Tech 40-30 +10 14-10 +4 18-10 +8 7-6 +1 17-27 -10 9-0/12-0 32/- LIMU 36-18 +18 19-8 +11 9-2 +7 12-4 +8 28-19 +9 16-0/8-0 44/6 PEPPERDINE 26-22 +4 23-2 +21 14-10 +4 16-0 +16 15-15 0 12-0/8-0 25/9 at Santa Clara 36-26 +10 18-10 +8 14-9 +5 4-0 +4 12-8 +4 18-0/6-0 21/2 SANT MARY'S 20-22 -2 7-13 -6 10-4 +6 8-4 +4 9-16 -7 9-0/7-0 16/6 SAN DIEGO 32-18 +14 17-0 +17 11-3 +8 16-2 +14 8-9 -1 8-0/6-0 19/5 at Pepperdine 26-20 +6 21-9 +12 11-4 +7 4-10 -6 10-17 -7 9-0/6-0 19/5 ASANTA CLARA 50-20 +30 17-11 +6 15-15 0 20-4 +16 20-17 +3 9-0/5-0 21/2 SANTA CLARA 50-20 +30 17-11 +6 15-15 0 20-4 +16 20-17 +3 9-0/5-0 23/3 at Sant Sant Fancisco 34-28 +4 12-13 -1 -1 -4 +4 10-0 -6 10-17 -7 9-0/6-0 4/12 SANTA CLARA 50-20 +30 17-11 +6 15-15 0 20-4 +16 20-17 +3 9-0/5-0 23/3 at Sant Diego 33-32 +6 23-15 +8 2-7 -5 8-4 +4 11-20 -9 7-0/5-0 21/- SANTA CLARA 50-20 +30 17-11 +6 15-15 0 20-4 -15 9-0/12-0 15/16 PORTLAND 34-24 +10 14-8 +6 6-9 -3 6-6 0 6-34 -28 10-0/8-0 11/2 SANTA CLARA 50-20 +30 17-11 +6 15-15 0 20-4 -15 9-0/12-0 15/16 PORTLAND 34-24 +10 14-8 +6 6-9 -3 6-6 0 6-34 -28 10-0/8-0 11/2 SANTA CLARA 50-20 +30 17-11 +6 15-15 0 20-4 +16 20-17 +3 9-0/5-0 23/3 at San Diego 32-28 +4 12-13 -1 6-5 +1 0-1 0-1 0-6 6-6 6-13 -7 6-0/7-0 7/7 GONZAGA 22-30 -8 7-12 -5 19-16 +3 2-4 -2 7-18 11 5-0/7-0 15/6 Vs. San Diego 32-28 +4 8-15 -7 8-7 +1 0-6 6-6 6-13 -7 6-0/7-0 7/7 GONZAGA 22-30 -8 7-12 -5 19-16 +3 2-4 -2 7-18 11 5-0/7-0 15/6 Vs. San Diego 32-28 +4 8-15 -7 8-7 +1 0-6 6-6 6-13 -7 6-0/7-0 7/7 GONZAGA 22-30 -8 7-12 -5 19-16 4-3 2-4 2-7 1-10 5-20 -15 9-0/7-0 11/	UTSA	34-22	+12	15-9	+6	11-5	+6	12-2	+10	24-6	+18	8-0/7-0	23/2
at lowa State 30-32 -2 13-21 -8 8-12 -4 4-4 0 25-19 +6 5-0/12-0 2/22 UTAH 18-22 -4 13-6 +7 9-8 +1 4-0 +4 26-23 +3 6-0/7-0 3/12 at Weber State 36-30 +6 14-18 -4 6-6 0 0-0 0 0 14-22 -8 8-0/9-0 15/2 EASTERN NM 45-22 +23 15-11 +4 11-12 -1 17-2 +15 43-28 +15 10-0/9-0 37/2 at Baylor 42-34 +8 16-14 +2 12-15 -3 0-4 -4 9-15 -6 9-0/12-0 11/23 NORTHERN ARIZONA 40-18 +22 18-6 +12 11-8 +3 15-6 +9 28-19 +9 18-0/12-0 38/2 vs. Virginia Tech 40-30 +10 14-10 +4 18-10 +8 7-6 +1 17-27 -10 9-0/12-0 32/- LMU 36-18 +18 19-8 +11 9-2 +7 12-4 +8 28-19 +9 16-0/8-0 44/6 25-2 +4 23-2 +21 14-10 +4 16-0 +16 15-15 0 12-0/8-0 6/12 PEPPERDINE 26-22 +4 23-2 +21 14-10 +4 16-0 +16 15-15 0 12-0/8-0 25/9 at Santa Clara 36-26 +10 18-10 +8 14-9 +5 4-0 +4 12-8 +4 18-0/6-0 21/2 SANT IMARY'S 20-22 -2 7-13 -6 10-4 +6 8-4 +4 9-16 -7 9-0/7-0 16/6 SAN DIEGO 32-18 +14 17-0 +17 11-3 +8 16-2 +14 8-9 -1 8-0/6-0 19/5 at Gonzaga 28-42 -14 19-17 +2 13-12 +1 6-5 +1 17-10 +7 7-0/12-0 -/23 at Portland 36-24 +12 24-4 +20 11-10 +1 8-4 16-5 +1 17-10 +7 7-0/12-0 -/23 at Deptading 28-32 +4 12-34 +20 11-10 +1 8-4 +4 11-20 -9 7-0/5-0 21/- SANT ACHARA 50-20 +6 21-9 +12 11-4 +7 4-10 -6 10-17 -7 9-0/6-0 21/2 SANT ACHARA 50-20 +6 21-9 +12 11-4 +7 4-10 -6 10-17 -7 9-0/6-0 21/2 SANT ACHARA 50-20 +6 21-9 +12 11-4 +7 4-10 -6 10-17 -7 9-0/6-0 21/2 SANT ACHARA 50-20 +30 17-11 +6 15-15 0 20-4 +16 20-17 +3 9-0/5-0 23/3 at San Diego 38-32 +6 23-15 +8 2-7 -5 8-4 +4 12-15 -3 8-0/7-0 8/11 24 SANT ACHARA 50-20 +30 17-11 +6 15-15 0 20-4 +16 20-17 +3 9-0/5-0 23/3 at San Diego 32-28 +4 12-13 -1 6-5 +1 0-2 -2 24-49 -25 9-0/12-0 15/16 PORTLAND 34-24 +10 14-8 +6 6-9 -3 6-6 0 6-34 -28 10-0/8-0 24/- UTAH STATE 14-28 -4 8-15 -7 8-7 +1 0-6 6-6 6-13 -7 8-0/7-0 15/16 PORTLAND 34-24 +10 14-8 +6 6-9 -3 6-6 0 6-34 -28 10-0/8-0 24/- UTAH STATE 14-28 -4 8-15 -7 8-7 +1 0-6 6-6 6-13 -7 8-0/7-0 15/16 PORTLAND 32-24 +10 14-8 +6 6-9 -3 6-6 0 6-34 -28 10-0/8-0 24/- UTAH STATE 14-28 -4 8-15 -7 8-7 +1 0-6 6-6 6-13 -7 8-0/7-0 15/16 PORTLAND 32-24 +10 14-8 +6 6-9 -3 6-6 0 6-34 -28 10-0/8-0 24/- UTAH STATE 14-28 -4 8-1	CS NORTHRIDGE	42-32	+10	14-13	+1	13-17	-4	16-0	+16	22-16	+6	12-0/8-0	12/4
UTAH 18-22 -4 13-6 +7 9-8 +1 4-0 +4 26-23 +3 6-07-0 3/12 at Weber State 36-30 +6 14-18 -4 6-6 0 0-0 0 14-22 -8 8-09-0 15/2 EASTERN NM 45-22 +23 15-11 +4 11-12 -1 17-2 +15 43-28 +15 10-0/9-0 37/2 at Baylor 42-34 +8 16-14 +2 12-15 -3 0-4 -4 9-15 6-6 9-0/12-0 11/23 NORTHERN ARIZONA 40-18 +22 18-6 +12 11-8 +3 15-6 +9 28-19 +9 18-0/12-0 38/2 vs. Virginia Tech 40-30 +10 14-10 +4 18-10 +8 7-6 +1 17-27 -10 9-0/12-0 38/2 vs. Virginia Tech 40-30 +10 14-10 +4 18-10 +8 7-6 +1 17-27 -10 9-0/12-0 38/2 vs. Virginia Tech 40-30 +10 14-10 +4 18-10 +8 7-6 +1 17-27 -10 9-0/12-0 38/2 vs. Virginia Tech 40-30 +10 14-10 +4 18-10 +8 19-2 +7 12-4 +8 28-19 +9 16-0/8-0 44/6 at San Francisco 34-28 +6 19-13 +6 12-3 +9 2-0 +2 8-12 -4 9-0/9-0 6/12 PEPPERDINE 26-22 +4 23-2 +21 14-10 +4 16-0 +16 15-15 0 12-0/8-0 25/9 SAINT MARY'S 20-22 -2 7-13 -6 10-4 +6 8-4 +4 9-16 7-7 9-0/7-0 16/6 SAN DIEGO 32-18 +14 17-0 +17 11-3 +8 16-2 +14 8-9 -1 8-0/6-0 19/5 at Bortand 36-24 +12 24-4 +20 11-10 +1 8-4 +4 11-20 -9 7-0/5-0 -21/- at Pepperdine 26-20 +6 21-9 +12 11-4 +7 4-10 -6 10-17 -7 9-0/6-0 4/12 SAINT ACARA 50-20 +30 17-11 +6 15-15 0 20-4 4-16 20-17 +3 9-0/6-0 21/- 2SAINT GLARA 50-20 +30 17-11 +6 15-15 0 20-4 4-16 20-17 +3 9-0/6-0 21/- SAN FRANCISCO 32-28 +4 12-13 -1 6-5 +1 0-2 -2 24-49 -25 9-0/12-0 15/16 PORTLAND 34-24 +10 14-8 +6 6-9 -3 6-6 0 6-34 -28 10-0/8-0 24/- UTAH STATE 14-28 -14 18-14 +4 12-15 -3 8-0/6-0 11/5 PORTLAND 34-24 +10 14-8 +6 6-9 -3 6-6 0 6-34 -28 10-0/8-0 24/- UTAH STATE 14-28 -14 18-14 +4 12-15 -3 8-0/6-0 11/2 SAN FRANCISCO 32-28 +4 12-13 -1 6-5 +1 0-2 -2 24-49 -25 9-0/12-0 15/16 PORTLAND 18-20 -2 3-22 -19 10-13 -3 0-2 -2 16-15 +1 8-0/7-0 15/16 PORTLAND 18-20 -2 3-22 -19 10-13 -3 0-2 -2 16-15 +1 8-0/7-0 15/16 PORTLAND 18-20 -2 3-22 -19 10-13 -3 0-2 -2 16-15 -1 10-14 -4 10-0/8-0 11/2 **San Diego 32-28 +4 8-15 -7 8-7 +1 0-6 6-6 6-13 -7 6-0/7-0 2/13 **Mercer 26-30 -4 20-10 +10 23-13 +10 4-4 0 4-9 -5 11-0/10-0 21/3 **Touthern Miss **San Diego 18-84 -422 153-49 +140 352-304 +64 266-107 1-159 521-13 -92 **Times Led, Record (W/W) 175-46-6	vs. Montana	32-16	+16	26 -7	+19	9-7	+2	4-0	+4	19-18	+1	12-0/6-0	25/-
at Weber State 36-30 +6 14-18 -4 6-6 0 0-0 0 14-22 -8 8-0/9-0 15/2 EASTERN NM 45-22 +23 15-11 +4 11-12 -1 17-2 +15 43-28 +15 10-0/9-0 37/2 at Baylor 42-34 +8 16-14 +2 12-15 -3 0-4 -4 9-15 -6 9-0/12-0 11/23 NORTHERN ARIZONA 40-18 +22 18-6 +12 11-8 +3 15-6 +9 28-19 +9 18-0/12-0 38/2 vs. Virginia Tech 40-30 +10 14-10 +4 18-10 +8 7-6 +1 17-27 -10 9-0/12-0 32/2 LMU 36-18 +18 19-8 +11 9-2 +7 12-4 +8 28-19 +9 16-0/8-0 44/6 at San Francisco 34-28 +6 19-13 +6 12-3 +9 2-0 +2 8-12 -4 9-0/9-0 6/12 PEPPERDINE 26-22 +4 23-2 +21 14-10 +4 16-0 +16 15-15 0 12-0/8-0 25/9 at Santa Clara 36-26 +10 18-10 +8 14-9 +5 4-0 +4 12-8 +4 18-0/6-0 21/2 SAND IBGO 32-18 +14 17-0 +17 11-3 +8 16-2 +14 8-9 -1 8-0/6-0 19/5 at Gonzaga 28-42 -14 19-17 +2 13-12 +1 6-5 +1 17-10 +7 7-0/12-0 -/23 at Portland 36-24 +12 24-4 +20 11-10 +1 8-4 +4 11-20 -9 7-0/5-0 21/- at Pepperdine 26-20 +6 21-9 +12 11-4 +7 4-10 -6 10-17 -7 9-0/6-0 4/12 SANTA CLARA 50-20 +30 17-11 +6 15-15 0 20-4 44 12-15 -3 8-0/7-0 8/11 SAN FRANCISCO 32-28 +4 12-13 -1 6-5 +1 0-2 -2 24-49 -25 9-0/12-0 15/16 PORTLAND 34-24 +10 14-8 +6 6-9 -3 6-6 0 6-34 -28 10-0/8-0 24/- UTAH STATE 14-28 -14 18-14 +4 12-15 -3 8-0/7-0 15/16 PORTLAND 34-24 +10 14-8 +6 6-9 -3 6-6 0 6-34 -28 10-0/8-0 24/- UTAH STATE 14-28 -14 18-14 +4 12-15 -3 5-6 -1 10-14 -4 10-0/8-0 11/2 at Saint Mary's 33-16 +17 9-12 -3 4-9 -5 3-0 +3 9-24 -15 6-0/7-0 7/7 GONZAGA 22-30 -8 7-12 -5 19-16 +3 2-4 -2 7-18 -11 5-0/4-0 -/11 at LMU 18-20 -2 3-22 -19 10-13 -3 0-2 -2 16-15 +1 8-0/7-0 11/2 at Saint Mary's 33-16 +17 9-12 -3 4-9 -5 3-0 +3 9-24 -15 6-0/7-0 17/7 GONZAGA 22-30 -4 20-10 +10 23-13 +10 4-4 0 4-9 -5 11-0/10-0 21/3 **Tortland Miss **Tort	at Iowa State	30-32	-2	13-21	-8	8-12	-4	4-4	0	25-19	+6	5-0/12-0	2/22
EASTERN NM	UTAH	18-22	-4	13-6	+7	9-8	+1	4-0	+4	26-23	+3	6-0/7-0	3/12
at Baylor	at Weber State	36-30	+6	14-18	-4	6-6	0	0-0	0	14-22	-8	8-0/9-0	15/2
NORTHERN ARIZONA 40-18 +22 18-6 +12 11-8 +3 15-6 +9 28-19 +9 18-0/12-0 38/2 vs. Virginia Tech 40-30 +10 14-10 +4 18-10 +8 7-6 +1 17-27 -10 9-0/12-0 32/2 LMU 36-18 +18 19-8 +11 9-2 +7 12-4 +8 28-19 +9 16-0/8-0 44/6 at San Francisco 34-28 +6 19-13 +6 12-3 +9 2-0 +2 8-12 -4 9-0/9-0 6/12 PEPPERDINE 26-22 +4 23-2 +21 14-10 +4 16-0 +16 15-15 0 12-0/8-0 25/9 at Santa Clara 36-26 +10 18-10 +8 14-9 +5 4-0 +4 12-8 +4 18-0/6-0 21/2 SAINT MARY'S 20-22 -2 7-13 -6 10-4 +6 8-4 +4 9-16 -7 9-0/7-0 16/6 SAN DIEGO 32-18 +14 17-0 +17 11-3 +8 16-2 +14 8-9 -1 8-0/6-0 19/5 sAN DIEGO 32-18 +14 17-0 +17 11-3 +8 16-2 +14 8-9 -1 8-0/6-0 19/5 at Gonzaga 28-42 -14 19-17 +2 13-12 +1 6-5 +1 17-10 +7 7-0/12-0 -/23 at Portland 36-24 +12 24-4 +20 11-10 +1 8-4 +4 11-20 -9 7-0/5-0 21/2 SAINT ACLARA 50-20 +6 21-9 +12 11-4 +7 4-10 -6 10-17 -7 9-0/6-0 4/12 SAINT CLARA 50-20 +30 17-11 +6 15-15 0 20-4 +16 20-17 +3 9-0/5-0 23/3 at San Diego 38-32 +4 12-13 -1 6-5 +1 0-2 -2 24-4 9-25 9-0/12-0 15/16 PORTLAND 34-24 +10 14-8 +6 6-9 -3 6-6 0 6-34 -28 10-0/8-0 24/- UTAH STATE 14-28 -14 18-14 +4 12-15 -3 8-0/7-0 7/7 GONZAGA 22-30 -8 7-12 -5 19-16 +3 2-4 2 7-18 -11 5-0/4-0 -/11 24 SAINT Mary's 33-16 +17 9-12 -3 4-9 -5 3-0 +3 9-24 -15 6-0/7-0 7/7 GONZAGA 22-30 -8 7-12 -5 19-16 +3 2-4 2 7-9 -2 12-2 11-10 5-20 -15 9-0/7-0 11/3 Mercer 26-30 -4 20-10 +10 23-13 +10 4-4 0 4-9 -5 11-0/10-0 21/3 at Southern Miss Season Totals 1095-874 +221 534-394 +140 352-304 +64 266-107 +159 521-613 -92 1 11-0/10-0 13-7/8-4/2-0 17-5/3-4/3-2 12-3/10-8/1-0	EASTERN NM	45-22	+23	15-11	+4	11-12	-1	17-2	+15	43 -28	+15	10-0/9-0	37/2
VS. Virginia Tech 40-30 +10 14-10 +4 18-10 +8 7-6 +1 17-27 -10 9-0/12-0 32/- LMU 36-18 +18 19-8 +111 9-2 +7 12-4 +8 28-19 +9 16-0/8-0 44/6 at San Francisco 34-28 +6 19-13 +6 12-3 +9 2-0 +2 8-12 -4 9-0/9-0 6/12 EPEPERDINE 26-22 +4 23-2 +21 14-10 +4 16-0 +16 15-15 0 12-0/8-0 25/9 at Santa Clara 36-26 +10 18-10 +8 14-9 +5 4-0 +4 12-8 +4 18-0/6-0 21/2 SAINT MARY'S 20-22 -2 7-13 -6 10-4 +6 8-4 +4 9-16 -7 9-0/7-0 16/6 SAN DIEGO 32-18 +14 17-0 +17 11-3 +8 16-2 +14 8-9 -1 8-0/6-0 19/5 at Gonzaga 28-42 -14 19-17 +2 13-12 +1 6-5 +1 17-10 +7 7-0/12-0 -/23 at Portland 36-24 +12 24-4 +20 11-10 +1 8-4 +4 11-20 -9 7-0/5-0 21/- at Pepperdine 26-20 +6 21-9 +12 11-4 +7 4-10 -6 10-17 -7 9-0/6-0 4/12 SANTA CLARA 50-20 +30 17-11 +6 15-15 0 20-4 +16 20-17 +3 9-0/5-0 23/3 at San Diego 38-32 +6 23-15 +8 2-7 -5 8-4 +4 12-15 -3 8-0/7-0 8/11 SAN FRANCISCO 32-28 +4 12-13 -1 6-5 +1 0-2 -2 24-49 -25 9-0/12-0 15/16 PORTLAND 34-24 +10 14-8 +6 6-9 -3 6-6 0 6-34 -28 10-0/8-0 24/- UTAH STATE 14-28 -14 18-14 +4 12-15 -3 5-6 -1 10-14 -4 10-0/8-0 11/2 at Saint Mary's 33-16 +17 9-12 -3 4-9 -5 3-0 +3 9-24 -15 6-0/7-0 7/7 GONZAGA 22-30 -8 7-12 -5 19-16 +3 2-4 -2 7-18 -11 5-0/4-0 -/11 Washington 32-30 +2 13-11 +2 7-9 -2 12-2 +10 5-20 -15 9-0/7-0 11/3 Mercer 26-30 -4 20-10 +10 23-13 +10 4-4 0 4-9 -5 11-0/10-0 21/3 at Southern Miss Season Totals 1095-874 +221 534-394 +140 352-304 +64 266-107 +159 521-613 -92 Times Led, Record (W/L/T) 19-5/4-6/0-0 20-4/2-7/1-0 13-7/8-4/2-0 17-5/3-4/3-2 12-3/10-8/1-0	at Baylor	42-34	+8	16-14	+2	12-15	-3	0-4	-4	9-15	-6	9-0/12-0	11/23
LMU 36-18 +18 19-8 +11 9-2 +7 12-4 +8 28-19 +9 16-0/8-0 44/6 at San Francisco 34-28 +6 19-13 +6 12-3 +9 2-0 +2 8-12 -4 9-0/9-0 6/12 PEPPERDINE 26-22 +4 23-2 +21 14-10 +4 16-0 +16 15-15 0 12-0/8-0 25/9 at Santa Clara 36-26 +10 18-10 +8 14-9 +5 4-0 +4 12-8 +4 18-0/6-0 21/2 SANT MARY'S 20-22 -2 7-13 -6 10-4 +6 8-4 +4 9-16 -7 9-0/7-0 16/6 SAN DIEGO 32-18 +14 17-0 +17 11-3 +8 16-2 +14 8-9 -1 8-0/6-0 19/5 at Gonzaga 28-42 -14 19-17 +2 13-12 +1 6-5 +1 17-10 +7 7-0/12-0 -/23 at Portland 36-24 +12 24-4 +20 11-10 +1 8-4 +4 11-20 -9 7-0/5-0 21/- at Pepperdine 26-20 +6 21-9 +12 11-4 +7 4-10 -6 10-17 -7 9-0/6-0 4/12 SANTA CLARA 50-20 +30 17-11 +6 15-15 0 20-4 +16 20-17 +3 9-0/5-0 23/3 at San Diego 38-32 +6 23-15 +8 2-7 -5 8-4 +4 12-15 -3 8-0/7-0 8/11 SAN FRANCISCO 32-28 +4 12-13 -1 6-5 +1 0-2 -2 24-49 -25 9-0/12-0 15/16 PORTLAND 34-24 +10 14-8 +6 6-9 -3 6-6 0 6-34 -28 10-0/8-0 24/- UTAH STATE 14-28 -14 18-14 +4 12-15 -3 5-6 -1 10-14 -4 10-0/8-0 11/2 at Saint Mary's 33-16 +17 9-12 -3 4-9 -5 3-0 +3 9-24 -15 6-0/7-0 7/7 GONZAGA 22-30 -8 7-12 -5 19-16 +3 2-4 -2 7-18 -11 5-0/4-0 -/11 at LMU 18-20 -2 3-22 -19 10-13 -3 0-2 -2 16-15 +1 8-0/7-0 11/3 Mercer 26-30 -4 20-10 +10 23-13 +10 4-4 0 4-9 -5 11-0/10-0 21/3 at Southern Miss Season Totals 1095-874 +221 534-394 +140 352-304 +64 266-107 +159 521-613 -92 11-0/10-0 20-4/2-7/1-0 13-7/8-4/2-0 17-5/3-4/3-2 12-3/10-8/1-0	NORTHERN ARIZONA	40-18	+22	18-6	+12	11-8	+3	15-6	+9	28-19	+9	18-0 /12-0	38/2
at San Francisco 34-28 +6 19-13 +6 12-3 +9 2-0 +2 8-12 -4 9-0/9-0 6/12 PEPPERDINE 26-22 +4 23-2 +21 14-10 +4 16-0 +16 15-15 0 12-0/8-0 25/9 at Santa Clara 36-26 +10 18-10 +8 14-9 +5 4-0 +4 12-8 +4 18-0/6-0 21/2 SAINT MARY'S 20-22 -2 7-13 -6 10-4 +6 8-4 +4 9-16 -7 9-0/7-0 16/6 SAN DIEGO 32-18 +14 17-0 +17 11-3 +8 16-2 +14 8-9 -1 8-0/6-0 19/5 at Gonzaga 28-42 -14 19-17 +2 13-12 +1 6-5 +1 17-10 +7 7-0/12-0 -/23 at Portland 36-24 +12 24-4 +20 11-10 +1 8-4	vs. Virginia Tech	40-30	+10	14-10	+4	18-10	+8	7-6	+1	17-27	-10	9-0/12-0	32/-
PEPPERDINE 26-22 +4 23-2 +21 14-10 +4 16-0 +16 15-15 0 12-0/8-0 25/9 at Santa Clara 36-26 +10 18-10 +8 14-9 +5 4-0 +4 12-8 +4 18-0/6-0 21/2 SAINT MARY'S 20-22 -2 7-13 -6 10-4 +6 8-4 +4 9-16 -7 9-0/7-0 16/6 SAN DIEGO 32-18 +14 17-0 +17 11-3 +8 16-2 +14 8-9 -1 8-0/6-0 19/5 34 Gonzaga 28-42 -14 19-17 +2 13-12 +1 6-5 +1 17-10 +7 7-0/12-0 -/23 at Portland 36-24 +12 24-4 +20 11-10 +1 8-4 +4 11-20 -9 7-0/5-0 21/2 SANTA CLARA 50-20 +6 21-9 +12 11-4 +7 4-10 -6 10-17 -7 9-0/6-0 4/12 SANTA CLARA 50-20 +30 17-11 +6 15-15 0 20-4 +16 20-17 +3 9-0/5-0 23/3 at San Diego 38-32 +6 23-15 +8 2-7 -5 8-4 +4 12-15 -3 8-0/7-0 8/11 SAN FRANCISCO 32-28 +4 12-13 -1 6-5 +1 0-2 -2 24-49 -25 9-0/12-0 15/16 PORTLAND 34-24 +10 14-8 +6 6-9 -3 6-6 0 6-34 -28 10-0/8-0 24/- UTAH STATE 14-28 -14 18-14 +4 12-15 -3 5-6 -1 10-14 -4 10-0/8-0 11/2 at Saint Mary's 33-16 +17 9-12 -3 4-9 -5 3-0 +3 9-24 -15 6-0/7-0 7/7 GONZAGA 22-30 -8 7-12 -5 19-16 +3 2-4 -2 7-18 -11 5-0/4-0 -/11 at LMU 18-20 -2 3-22 -19 10-13 -3 0-2 -2 16-15 +1 8-0/7-0 15/6 Ws. San Diego 32-28 +4 8-15 -7 8-7 +1 0-6 -6 6-13 -7 6-0/7-0 2/11 Washington 32-30 +2 13-11 +2 7-9 -2 12-2 +10 5-20 -15 9-0/7-0 11/3 Mercer 26-30 -4 20-10 +10 23-13 +10 4-4 0 4-9 -5 11-0/10-0 21/3 at Southern Miss Season Totals 1095-874 +221 534-394 +140 352-304 +64 266-107 +159 521-613 -92 Times Led, Record (W/L/I) 19-5/4-6/0-0 20-4/2-7/1-0 13-7/8-4/2-0 17-5/3-4/3-2 12-3/10-8/1-0	LMU	36-18	+18	19-8	+11	9-2	+7	12-4	+8	28-19	+9	16-0/8-0	44 /6
at Santa Clara 36-26 +10 18-10 +8 14-9 +5 4-0 +4 12-8 +4 18-0/6-0 21/2 SAINT MARY'S 20-22 -2 7-13 -6 10-4 +6 8-4 +4 9-16 -7 9-0/7-0 16/6 SAN DIEGO 32-18 +14 17-0 +17 11-3 +8 16-2 +14 8-9 -1 8-0/6-0 19/5 at Gonzaga 28-42 -14 19-17 +2 13-12 +1 6-5 +1 17-10 +7 7-0/12-0 -/23 at Portland 36-24 +12 24-4 +20 11-10 +1 8-4 +4 11-20 -9 7-0/5-0 21/- at Perpperdine 26-20 +6 21-9 +12 11-4 +7 4-10 -6 10-17 -7 9-0/6-0 4/12 SANTA CLARA 50-20 +30 17-11 +6 15-15 0 20-4 +16 20-17 +3 9-0/5-0 23/3 at San Diego 38-32 +6 23-15 +8 2-7 -5 8-4 +4 12-15 -3 8-0/7-0 8/11 SAN FRANCISCO 32-28 +4 12-13 -1 6-5 +1 0-2 -2 24-49 -25 9-0/12-0 15/16 PORTLAND 34-24 +10 14-8 +6 6-9 -3 6-6 0 6-34 -28 10-0/8-0 24/- UTAH STATE 14-28 -14 18-14 +4 12-15 -3 5-6 -1 10-14 -4 10-0/8-0 11/2 at Saint Mary's 33-16 +17 9-12 -3 4-9 -5 3-0 +3 9-24 -15 6-0/7-0 7/7 GONZAGA 22-30 -8 7-12 -5 19-16 +3 2-4 -2 7-18 -11 5-0/4-0 -/11 at LMU 18-20 -2 3-22 -19 10-13 -3 0-2 -2 16-15 +1 8-0/7-0 2/13 MERCER 14-20 13-11 +2 7-9 -2 12-2 +10 5-20 -15 9-0/7-0 11/3 Mercer 26-30 -4 20-10 +10 23-13 +10 4-4 0 4-9 -5 11-0/10-0 2/13 at Southern Miss Season Totals 1095-874 +221 534-394 +140 352-304 +64 266-107 +159 521-613 -92 Times Led, Record (W/L/I) 19-5/4-6/0-0 20-4/2-7/1-0 13-7/8-4/2-0 17-5/3-4/3-2 12-3/10-8/1-0	at San Francisco	34-28	+6	19-13	+6	12-3	+9	2-0	+2	8-12	-4	9-0/9-0	6/12
SAINT MARY'S 20-22 -2 7-13 -6 10-4 +6 8-4 +4 9-16 -7 9-0/7-0 16/6 SAN DIEGO 32-18 +14 17-0 +17 11-3 +8 16-2 +14 8-9 -1 8-0/6-0 19/5 at Gonzaga 28-42 -14 19-17 +2 13-12 +1 6-5 +1 17-10 +7 7-0/12-0 -/23 at Portland 36-24 +12 24-4 +20 11-10 +1 8-4 +4 11-20 -9 7-0/5-0 21/- 34 Pepperdine 26-20 +6 21-9 +12 11-4 +7 4-10 -6 10-17 -7 9-0/6-0 4/12 SANTA CLARA 50-20 +30 17-11 +6 15-15 0 20-4 +16 20-17 +3 9-0/5-0 23/3 at San Diego 38-32 +6 23-15 +8 2-7 -5 8-4 +4 12-15 -3 8-0/7-0 8/11 SAN FRANCISCO 32-28 +4 12-13 -1 6-5 +1 0-2 -2 24-49 -25 9-0/12-0 15/16 PORTLAND 34-24 +10 14-8 +6 6-9 -3 6-6 0 6-34 -28 10-0/8-0 24/- UTAH STATE 14-28 -14 18-14 +4 12-15 -3 5-6 -1 10-14 -4 10-0/8-0 11/2 GONZAGA 22-30 -8 7-12 -5 19-16 +3 2-4 -2 7-18 -11 5-0/4-0 -/11 at LMU 18-20 -2 3-22 -19 10-13 -3 0-2 -2 16-15 +1 8-0/7-0 15/6 vs. San Diego 32-28 +4 8-15 -7 8-7 +1 0-6 -6 6-13 -7 6-0/7-0 2/11 Washington 32-30 +2 13-11 +2 7-9 -2 12-2 +10 5-20 -15 9-0/7-0 11/3 Mercer 26-30 -4 20-10 +10 23-13 +10 4-4 0 4-9 -5 11-0/10-0 21/3 at Southern Miss Season Totals 1095-874 +221 534-394 +140 352-304 +64 266-107 +159 521-613 -92 Times Led, Record (W/L/T) 19-5/4-6/0-0 20-4/2-7/1-0 13-7/8-4/2-0 17-5/3-4/3-2 12-3/10-8/1-0	PEPPERDINE	26-22	+4	23-2	+21	14-10	+4	16-0	+16	15-15	0	12-0/8-0	25/9
SAN DIEGO 32-18 +14 17-0 +17 11-3 +8 16-2 +14 8-9 -1 8-0/6-0 19/5 at Gonzaga 28-42 -14 19-17 +2 13-12 +1 6-5 +1 17-10 +7 7-0/12-0 -/23 at Portland 36-24 +12 24-4 +20 11-10 +1 8-4 +4 11-20 -9 7-0/5-0 21/- at Pepperdine 26-20 +6 21-9 +12 11-4 +7 4-10 -6 10-17 -7 9-0/6-0 4/12 SANTA CLARA 50-20 +30 17-11 +6 15-15 0 20-4 +16 20-17 +3 9-0/5-0 23/3 at San Diego 38-32 +6 23-15 +8 2-7 -5 8-4 +4 12-15 -3 8-0/7-0 8/11 SAN FRANCISCO 32-28 +4 12-13 -1 6-5 +1 0-2 -2 24-49 -25 9-0/12-0 15/16 PORTLAND 34-24 +10 14-8 +6 6-9 -3 6-6 0 6-34 -28 10-0/8-0 24/- UTAH STATE 14-28 -14 18-14 +4 12-15 -3 5-6 -1 10-14 -4 10-0/8-0 11/2 at Saint Mary's 33-16 +17 9-12 -3 4-9 -5 3-0 +3 9-24 -15 6-0/7-0 7/7 GONZAGA 22-30 -8 7-12 -5 19-16 +3 2-4 -2 7-18 -11 5-0/4-0 -/11 at LMU 18-20 -2 3-22 -19 10-13 -3 0-2 -2 16-15 +1 8-0/7-0 15/6 vs. San Diego 32-28 +4 8-15 -7 8-7 +1 0-6 -6 6-13 -7 6-0/7-0 2/11 Washington 32-30 +2 13-11 +2 7-9 -2 12-2 +10 5-20 -15 9-0/7-0 11/3 at Southern Miss Season Totals 1095-874 +221 534-394 +140 352-304 +64 266-107 +159 521-613 -92 11-0/10-0 21/3 11-0/10-0 20-4/2-7/1-0 13-7/8-4/2-0 17-5/3-4/3-2 12-3/10-8/1-0	at Santa Clara	36-26	+10	18-10	+8	14-9	+5	4-0	+4	12-8	+4	18-0 /6-0	21/2
at Gonzaga 28-42 -14 19-17 +2 13-12 +1 6-5 +1 17-10 +7 7-0/12-0 -/23 at Portland 36-24 +12 24-4 +20 11-10 +1 8-4 +4 11-20 -9 7-0/5-0 21/- at Pepperdine 26-20 +6 21-9 +12 11-4 +7 4-10 -6 10-17 -7 9-0/6-0 4/12 SANTA CLARA 50-20 +30 17-11 +6 15-15 0 20-4 +16 20-17 +3 9-0/5-0 23/3 at San Diego 38-32 +6 23-15 +8 2-7 -5 8-4 +4 12-15 -3 8-0/7-0 8/11 SAN FRANCISCO 32-28 +4 12-13 -1 6-5 +1 0-2 -2 24-49 -25 9-0/12-0 15/16 PORTLAND 34-24 +10 14-8 +6 6-9 -3 6-6 0 6-34 -28 10-0/8-0 24/- UTAH STATE 14-28 -14 18-14 +4 12-15 -3 5-6 -1 10-14 -4 10-0/8-0 11/2 at Saint Mary's 33-16 +17 9-12 -3 4-9 -5 3-0 +3 9-24 -15 6-0/7-0 7/7 GONZAGA 22-30 -8 7-12 -5 19-16 +3 2-4 -2 7-18 -11 5-0/4-0 -/11 at LMU 18-20 -2 3-22 -19 10-13 -3 0-2 -2 16-15 +1 8-0/7-0 15/6 vs. San Diego 32-28 +4 8-15 -7 8-7 +1 0-6 -6 6-13 -7 6-0/7-0 2/11 Washington 32-30 +2 13-11 +2 7-9 -2 12-2 +10 5-20 -15 9-0/7-0 11/3 at Southern Miss Season Totals 1095-874 +221 534-394 +140 352-304 +64 266-107 +159 521-613 -92 11-0/10-0 20-4/2-7/1-0 13-7/8-4/2-0 17-5/3-4/3-2 12-3/10-8/1-0	SAINT MARY'S	20-22	-2	7-13	-6	10-4	+6	8-4	+4	9-16	-7	9-0/7-0	16/6
at Portland 36-24 +12 24-4 +20 11-10 +1 8-4 +4 11-20 -9 7-0/5-0 21/- at Pepperdine 26-20 +6 21-9 +12 11-4 +7 4-10 -6 10-17 -7 9-0/6-0 4/12 SANTA CLARA 50-20 +30 17-11 +6 15-15 0 20-4 +16 20-17 +3 9-0/5-0 23/3 at San Diego 38-32 +6 23-15 +8 2-7 -5 8-4 +4 12-15 -3 8-0/7-0 8/11 SAN FRANCISCO 32-28 +4 12-13 -1 6-5 +1 0-2 -2 24-49 -25 9-0/12-0 15/16 PORTLAND 34-24 +10 14-8 +6 6-9 -3 6-6 0 6-34 -28 10-0/8-0 24/- UTAH STATE 14-28 -14 18-14 +4 12-15 -3 5-6 -1 10-14 -4 10-0/8-0 11/2 at Saint Mary's 33-16 +17 9-12 -3 4-9 -5 3-0 +3 9-24 -15 6-0/7-0 7/7 GONZAGA 22-30 -8 7-12 -5 19-16 +3 2-4 -2 7-18 -11 5-0/4-0 -/11 at LMU 18-20 -2 3-22 -19 10-13 -3 0-2 -2 16-15 +1 8-0/7-0 15/6 vs. San Diego 32-28 +4 8-15 -7 8-7 +1 0-6 -6 6-13 -7 6-0/7-0 2/11 Washington 32-30 +2 13-11 +2 7-9 -2 12-2 +10 5-20 -15 9-0/7-0 11/3 at Southern Miss Season Totals 1095-874 +221 534-394 +140 352-304 +64 266-107 +159 521-613 -92 Times Led, Record (W/L/T) 19-5/4-6/0-0 20-4/2-7/1-0 13-7/8-4/2-0 17-5/3-4/3-2 12-3/10-8/1-0	SAN DIEGO	32-18	+14	17-0	+17	11-3	+8	16-2	+14	8-9	-1	8-0/6-0	19/5
at Pepperdine 26-20 +6 21-9 +12 11-4 +7 4-10 -6 10-17 -7 9-0/6-0 4/12 SANTA CLARA 50-20 +30 17-11 +6 15-15 0 20-4 +16 20-17 +3 9-0/5-0 23/3 at San Diego 38-32 +6 23-15 +8 2-7 -5 8-4 +4 12-15 -3 8-0/7-0 8/11 SAN FRANCISCO 32-28 +4 12-13 -1 6-5 +1 0-2 -2 24-49 -25 9-0/12-0 15/16 PORTLAND 34-24 +10 14-8 +6 6-9 -3 6-6 0 6-34 -28 10-0/8-0 24/- 24 14-28 -14 18-14 +4 12-15 -3 5-6 -1 10-14 -4 10-0/8-0 11/2 at Saint Mary's 33-16 +17 9-12 -3 4-9 -5 3-0 +3 9-24 -15 6-0/7-0 7/7 GONZAGA 22-30 -8 7-12 -5 19-16 +3 2-4 -2 7-18 -11 5-0/4-0 -/11 at LMU 18-20 -2 3-22 -19 10-13 -3 0-2 -2 16-15 +1 8-0/7-0 15/6 vs. San Diego 32-28 +4 8-15 -7 8-7 +1 0-6 -6 6-13 -7 6-0/7-0 2/11 Washington 32-30 +2 13-11 +2 7-9 -2 12-2 +10 5-20 -15 9-0/7-0 11/3 at Southern Miss Season Totals 1095-874 +221 534-394 +140 352-304 +64 266-107 +159 521-613 -92 Times Led, Record (W/L/I) 19-5/4-6/0-0 20-4/2-7/1-0 13-7/8-4/2-0 17-5/3-4/3-2 12-3/10-8/1-0	at Gonzaga	28-42	-14	19-17	+2	13-12	+1	6-5	+1	17-10	+7	7-0/12-0	-/23
SANTA CLARA 50-20 +30 17-11 +6 15-15 0 20-4 +16 20-17 +3 9-0/5-0 23/3 at San Diego 38-32 +6 23-15 +8 2-7 -5 8-4 +4 12-15 -3 8-0/7-0 8/11 SAN FRANCISCO 32-28 +4 12-13 -1 6-5 +1 0-2 -2 24-49 -25 9-0/12-0 15/16 PORTLAND 34-24 +10 14-8 +6 6-9 -3 6-6 0 6-34 -28 10-0/8-0 24/- UTAH STATE 14-28 -14 18-14 +4 12-15 -3 5-6 -1 10-14 -4 10-0/8-0 11/2 at Saint Mary's 33-16 +17 9-12 -3 4-9 -5 3-0 +3 9-24 -15 6-0/7-0 7/7 GONZAGA 22-30 -8 7-12 -5 19-16 +3 2-4 -2 7-18 -11 5-0/4-0 -/11 at LMU 18-20 -2 3-22 -19 10-13 -3 0-2 -2 16-15 +1 8-0/7-0 15/6 vs. San Diego 32-28 +4 8-15 -7 8-7 +1 0-6 -6 6-13 -7 6-0/7-0 2/11 Washington 32-30 +2 13-11 +2 7-9 -2 12-2 +10 5-20 -15 9-0/7-0 11/3 Mercer 26-30 -4 20-10 +10 23-13 +10 4-4 0 4-9 -5 11-0/10-0 21/3 at Southern Miss Season Totals 1095-874 +221 534-394 +140 352-304 +64 266-107 +159 521-613 -92 Times Led, Record (W/L/I) 19-5/4-6/0-0 20-4/2-7/1-0 13-7/8-4/2-0 17-5/3-4/3-2 12-3/10-8/1-0	at Portland	36-24	+12	24-4	+20	11-10	+1	8-4	+4	11-20	-9	7-0/5-0	21/-
at San Diego 38-32 +6 23-15 +8 2-7 -5 8-4 +4 12-15 -3 8-0/7-0 8/11 SAN FRANCISCO 32-28 +4 12-13 -1 6-5 +1 0-2 -2 24-49 -25 9-0/12-0 15/16 PORTLAND 34-24 +10 14-8 +6 6-9 -3 6-6 0 6-34 -28 10-0/8-0 24/- UTAH STATE 14-28 -14 18-14 +4 12-15 -3 5-6 -1 10-14 -4 10-0/8-0 11/2 14 Saint Mary's 33-16 +17 9-12 -3 4-9 -5 3-0 +3 9-24 -15 6-0/7-0 7/7 GONZAGA 22-30 -8 7-12 -5 19-16 +3 2-4 -2 7-18 -11 5-0/4-0 -/11 at LMU 18-20 -2 3-22 -19 10-13 -3 0-2 -2 16-15 +1 8-0/7-0 15/6 vs. San Diego 32-28 +4 8-15 -7 8-7 +1 0-6 -6 6-13 -7 6-0/7-0 2/11 Washington 32-30 +2 13-11 +2 7-9 -2 12-2 +10 5-20 -15 9-0/7-0 11/3 Mercer 26-30 -4 20-10 +10 23-13 +10 4-4 0 4-9 -5 11-0/10-0 21/3 at Southern Miss Season Totals 1095-874 +221 534-394 +140 352-304 +64 266-107 +159 521-613 -92 Times Led, Record (W/L/I) 19-5/4-6/0-0 20-4/2-7/1-0 13-7/8-4/2-0 17-5/3-4/3-2 12-3/10-8/1-0	at Pepperdine	26-20	+6	21-9	+12	11-4	+7	4-10	-6	10-17	-7	9-0/6-0	4/12
SAN FRANCISCO 32-28 +4 12-13 -1 6-5 +1 0-2 -2 24-49 -25 9-0/12-0 15/16 PORTLAND 34-24 +10 14-8 +6 6-9 -3 6-6 0 6-34 -28 10-0/8-0 24/- UTAH STATE 14-28 -14 18-14 +4 12-15 -3 5-6 -1 10-14 -4 10-0/8-0 11/2 at Saint Mary's 33-16 +17 9-12 -3 4-9 -5 3-0 +3 9-24 -15 6-0/7-0 7/7 GONZAGA 22-30 -8 7-12 -5 19-16 +3 2-4 -2 7-18 -11 5-0/4-0 -/11 at LMU 18-20 -2 3-22 -19 10-13 -3 0-2 -2 16-15 +1 8-0/7-0 15/6 vs. San Diego 32-28 +4 8-15 -7 8-7 +1 0-6 -6	SANTA CLARA	50 -20	+30	17-11	+6	15-15	0	20 -4	+16	20-17		9-0/5-0	
PORTLAND 34-24 +10 14-8 +6 6-9 -3 6-6 0 6-34 -28 10-0/8-0 24/- UTAH STATE 14-28 -14 18-14 +4 12-15 -3 5-6 -1 10-14 -4 10-0/8-0 11/2 at Saint Mary's 33-16 +17 9-12 -3 4-9 -5 3-0 +3 9-24 -15 6-0/7-0 7/7 GONZAGA 22-30 -8 7-12 -5 19-16 +3 2-4 -2 7-18 -11 5-0/4-0 -/11 at LMU 18-20 -2 3-22 -19 10-13 -3 0-2 -2 16-15 +1 8-0/7-0 15/6 vs. San Diego 32-28 +4 8-15 -7 8-7 +1 0-6 -6 6-13 -7 6-0/7-0 2/11 washington 32-30 +2 13-11 +2 7-9 -2 12-2 +10 5-20 -15 9-0/7-0 11/3 Mercer 26-30 -4 20-10 +10 23-13 +10 4-4 0 4-9 -5 11-0/10-0 21/3 at Southern Miss Season Totals 1095-874 +221 534-394 +140 352-304 +64 266-107 +159 521-613 -92 Times Led, Record (W/L/T) 19-5/4-6/0-0 20-4/2-7/1-0 13-7/8-4/2-0 17-5/3-4/3-2 12-3/10-8/1-0	at San Diego	38-32						8-4		12-15		8-0/7-0	8/11
UTAH STATE 14-28 -14 18-14 +4 12-15 -3 5-6 -1 10-14 -4 10-0/8-0 11/2 at Saint Mary's 33-16 +17 9-12 -3 4-9 -5 3-0 +3 9-24 -15 6-0/7-0 7/7 GONZAGA 22-30 -8 7-12 -5 19-16 +3 2-4 -2 7-18 -11 5-0/4-0 -/11 at LMU 18-20 -2 3-22 -19 10-13 -3 0-2 -2 16-15 +1 8-0/7-0 15/6 vs. San Diego 32-28 +4 8-15 -7 8-7 +1 0-6 -6 6-13 -7 6-0/7-0 2/11 Washington 32-30 +2 13-11 +2 7-9 -2 12-2 +10 5-20 -15 9-0/7-0 11/3 at Southern Miss 2 26-30 -4 20-10 +10 23-13 +10 4-	SAN FRANCISCO	32-28	+4	12-13	-1			0-2	-2	24-49	-25	9-0/12-0	15/16
at Saint Mary's 33-16 +17 9-12 -3 4-9 -5 3-0 +3 9-24 -15 6-0/7-0 7/7 GONZAGA 22-30 -8 7-12 -5 19-16 +3 2-4 -2 7-18 -11 5-0/4-0 -/11 at LMU 18-20 -2 3-22 -19 10-13 -3 0-2 -2 16-15 +1 8-0/7-0 15/6 vs. San Diego 32-28 +4 8-15 -7 8-7 +1 0-6 -6 6-13 -7 6-0/7-0 2/11 Washington 32-30 +2 13-11 +2 7-9 -2 12-2 +10 5-20 -15 9-0/7-0 11/3 Mercer 26-30 -4 20-10 +10 23-13 +10 4-4 0 4-9 -5 11-0/10-0 21/3 at Southern Miss Season Totals 1095-874 +221 534-394 +140 352-304 +64 266-107 +159 521-613 -92 Times Led, Record (W/L/T) 19-5/4-6/0-0 20-4/2-7/1-0 13-7/8-4/2-0 17-5/3-4/3-2 12-3/10-8/1-0	PORTLAND								_				
GONZAGA 22-30 -8 7-12 -5 19-16 +3 2-4 -2 7-18 -11 5-0/4-0 -/11 at LMU 18-20 -2 3-22 -19 10-13 -3 0-2 -2 16-15 +1 8-0/7-0 15/6 vs. San Diego 32-28 +4 8-15 -7 8-7 +1 0-6 -6 6-13 -7 6-0/7-0 2/11 Washington 32-30 +2 13-11 +2 7-9 -2 12-2 +10 5-20 -15 9-0/7-0 11/3 Mercer 26-30 -4 20-10 +10 23-13 +10 4-4 0 4-9 -5 11-0/10-0 21/3 at Southern Miss Season Totals 1095-874 +221 534-394 +140 352-304 +64 266-107 +159 521-613 -92 Times Led, Record (W/L/I) 19-5/4-6/0-0 20-4/2-7/1-0 13-7/8-4/2-0 17-5/3-4/3-2 12-3/10-8/1-0	UTAH STATE		-14				_			_			
at LMU 18-20 -2 3-22 -19 10-13 -3 0-2 -2 16-15 +1 8-0/7-0 15/6 vs. San Diego 32-28 +4 8-15 -7 8-7 +1 0-6 -6 6-13 -7 6-0/7-0 2/11 Washington 32-30 +2 13-11 +2 7-9 -2 12-2 +10 5-20 -15 9-0/7-0 11/3 Mercer 26-30 -4 20-10 +10 23-13 +10 4-4 0 4-9 -5 11-0/10-0 21/3 at Southern Miss Season Totals 1095-874 +221 534-394 +140 352-304 +64 266-107 +159 521-613 -92 Times Led, Record (W/L/T) 19-5/4-6/0-0 20-4/2-7/1-0 13-7/8-4/2-0 17-5/3-4/3-2 12-3/10-8/1-0	at Saint Mary's		+17	9-12		4-9	-5	3-0	+3	9-24	-15	6-0/7-0	7/7
vs. San Diego 32-28 +4 8-15 -7 8-7 +1 0-6 -6 6-13 -7 6-0/7-0 2/11 Washington 32-30 +2 13-11 +2 7-9 -2 12-2 +10 5-20 -15 9-0/7-0 11/3 Mercer 26-30 -4 20-10 +10 23-13 +10 4-4 0 4-9 -5 11-0/10-0 21/3 at Southern Miss Season Totals 1095-874 +221 534-394 +140 352-304 +64 266-107 +159 521-613 -92 Times Led, Record (W/L/T) 19-5/4-6/0-0 20-4/2-7/1-0 13-7/8-4/2-0 17-5/3-4/3-2 12-3/10-8/1-0	GONZAGA	22-30	-8	7-12	-5	19-16	+3	2-4	-2	7-18	-11	5-0/4-0	-/11
Washington 32-30 +2 13-11 +2 7-9 -2 12-2 +10 5-20 -15 9-0/7-0 11/3 Mercer 26-30 -4 20-10 +10 23-13 +10 4-4 0 4-9 -5 11-0/10-0 21/3 at Southern Miss Season Totals 1095-874 +221 534-394 +140 352-304 +64 266-107 +159 521-613 -92 Times Led, Record (W/L/T) 19-5/4-6/0-0 20-4/2-7/1-0 13-7/8-4/2-0 17-5/3-4/3-2 12-3/10-8/1-0	at LMU		-2			10-13		0-2			+1	8-0/7-0	
Mercer 26-30 -4 20-10 +10 23-13 +10 4-4 0 4-9 -5 11-0/10-0 21/3 at Southern Miss Season Totals 1095-874 +221 534-394 +140 352-304 +64 266-107 +159 521-613 -92 Times Led, Record (W/L/T) 19-5/4-6/0-0 20-4/2-7/1-0 13-7/8-4/2-0 17-5/3-4/3-2 12-3/10-8/1-0	vs. San Diego	32-28	+4	8-15	-7		+1	0-6	-6	6-13	-7	6-0/7-0	2/11
at Southern Miss Season Totals 1095-874 +221 534-394 +140 352-304 +64 266-107 +159 521-613 -92 Times Led, Record (W/L/T) 19-5/4-6/0-0 20-4/2-7/1-0 13-7/8-4/2-0 17-5/3-4/3-2 12-3/10-8/1-0	Washington		+2	_		_			+10		_		
Season Totals 1095-874 +221 534-394 +140 352-304 +64 266-107 +159 521-613 -92 Times Led, Record (W/L/T) 19-5/4-6/0-0 20-4/2-7/1-0 13-7/8-4/2-0 17-5/3-4/3-2 12-3/10-8/1-0	Mercer	26-30	-4	20-10	+10	23-13	+10	4-4	0	4-9	-5	11-0/10-0	21/3
Times Led, Record (W/L/T) 19-5/4-6/0-0 20-4/2-7/1-0 13-7/8-4/2-0 17-5/3-4/3-2 12-3/10-8/1-0	at Southern Miss												
	Season Totals						-						
Under Rose (W/L/T) 137-23/61-40/10-2 163-23/38-40/7-2 129-24/66-38/13-3 147-31/40-22/21-12 117-29/85-35/6-1	Times Led, Record (W/L/T)												
	Under Rose (W/L/T)	137-23/61	1-40/10-2	163-23/3	8-40/7-2	129-24/6	6-38/13-3	147-31/40	-22/21-12	117-29/8	35-35/6-1		

^{*} Superlatives in bold



2012-13 WCC Standings (as of 3/26/13)

	Overall	Pct	WCC	Pct
Gonzaga	31-3	.914	16-0	1.000
Saint Mary's	28-6	.824	14-2	.875
BYU	23-11	.676	10-6	.625
Santa Clara	23-11	.676	9-7	.562
San Francisco	15-16	.484	7-9	.438
San Diego	16-18	.471	7-9	.438
Pepperdine	12-18	.400	4-12	.250
Portland	11-21	.344	4-12	.250
Loyola Marymount	11-23	.324	1-15	.062

2012-13 All-WCC Team

Player	School	Yr.	Pos.
Brandon Davies	BYU	Sr.	F
Matthew Dellavedova	Saint Mary's	Sr.	G
Cole Dickerson	San Francisco	Jr.	F
Kevin Foster	Santa Clara	Sr.	G
Elias Harris	Gonzaga	Sr.	F
Tyler Haws	BYU	So.	G
Anthony Ireland	Loyola Marymount	Jr.	G
Kelly Olynyk	Gonzaga	Jr.	F
Kevin Pangos	Gonzaga	So.	G
Marc Trasolini	Santa Clara	Sr.	F

WCC Players of the Week

Nov. 12	Kevin Foster, Santa Clara
Nov. 19	Johnny Dee, San Diego
Nov. 26	Elias Harris, Gonzaga
Dec. 3	Cole Dickerson, San Francisco
Dec. 10	Johnny Dee, San Diego
Dec. 17	Brandon Davies, BYU
Dec. 24	Marc Trasolini, Santa Clara
Dec. 31	Tyler Haws, BYU
Jan. 7	Kelly Olynyk, Gonzaga
Jan. 14	Tyler Haws, BYU
Jan. 21	Kevin Foster, Santa Clara
Jan. 28	Beau Levesque, Saint Mary's
Feb. 4	Matt Carlino, BYU
eb. 11	De'End Parker, San Francisco
eb. 18	Kelly Olynyk, Gonzaga
eb. 25	Matthew Dellavedova, Saint Mary'
March 4	Cole Dickerson, San Francisco

2012-13 WCC Preseason Poll Team (First Place Votes)

16	am (First Place Votes)	Point
1.	Gonzaga (7)	63
2.	BYU (1)	55
3.	Saint Mary's (1)	52
4.	Loyola Marymount	37
5.	San Diego	36
6.	Santa Clara	35
7.	San Francisco	19
8.	Portland	15
9.	Pepperdine	12

2012-13 Preseason All-WCC Team

Yr.	Pos.
So.	G
Sr.	F
So.	G
Sr.	G
Jr.	С
Sr.	G
Sr.	F
Jr.	G
Jr.	G
So.	G
	So. Sr. So. Sr. Jr. Sr. Jr. Jr. Jr.

TEAM		
WCC Stats (3/24/13)	All	Conf
Scoring Offense	2nd	2nd
Scoring Defense	9th	4th
Scoring Margin	3rd	3rd
FT Percentage	1st	6th
FG Percentage	3rd	2nd
FG Percentage Defense	5th	3rd
3FG Percentage	7th	3rd
3FG Percentage Defense	3rd	4th
3-Point FG Made/Game	7th	6th
Rebounding Offense	1st	3rd
Rebounding Defense	9th	4th
Rebounding Margin	3rd	3rd
Blocked Shots	6th	9th
Assists	1st	2nd
Steals	1st	1st
Turnover Margin	3rd	3rd
Assist/Turnover Ratio	2nd	2nd
Offensive Rebounds	3rd	6th
Defensive Rebounds	1st	2nd
Defensive Reb Pct	2nd	2nd
Offensive Reb Pct	6th	6th
NCAA Stats (3/24/13)	Rank	Actual
Won-Lost Percentage	70	66.7
Scoring Offense	14	76.9
Scoring Defense	248	69.5
Scoring Margin	58	7.4
Field-Goal Percentage	55	45.8
Field-Goal Pct Defense	149	42.3
3-Point Field Goals/Game	225	5.7
3-Point Field-Goal Pct	193	33.5
3-Point FG Defense	145	33.1
Free-Throw Percentage	65	72.7
Rebound Margin	72	3.5
Assists Per Game	18	15.8
Assist Turnover Ratio	25	1.29
Blocked Shots Per Game	279	2.5
Charle Day Cours	28	8.5
Steals Per Game		
Turnovers Per Game	86	12.2
	86	12.2 1.9

INDIVIDUAL		
WCC (3/24/13)	Top BYU player - All	Top BYU player - Conf
Scoring	Tyler Haws - 1st	Tyler Haws - 1st
Rebounding	Brandon Davies - 7th	Brandon Davies - 2nd
FG Percentage	Brandon Davies - 5th	Brandon Davies - 6th
Assists	Matt Carlino - 5th	Matt Carlino - 4th
FT Percentage	Tyler Haws - 2nd	Tyler Haws - 4th
Steals	Matt Carlino - 3rd	Matt Carlino - 1st
3FG Percentage	Tyler Haws - T12th	Craig Cusick - 1st
3FG Made/Game	_	Matt Carlino - 11th
Blocked Shots	Brandon Davies - 6th	Austin, Davies - T14th
Assist/TO Ratio	Matt Carlino - 7th	Matt Carlino - 6th
Offensive Rebounds	Austin, Davies - T13th	Josh Sharp - T9th
Defensive Rebounds	Brandon Davies - 3rd	Brandon Davies - 2nd
Minutes Played	Tyler Haws - 3rd	Tyler Haws - 2nd
NCAA Stats (3/24/13)	BYU Player - Rank	Actual
Points Per Game	Tyler Haws - 10	21.4
	Brandon Davies - 60	17.8
Field Goal Percentage	Brandon Davies - 59	53.1
	Tyler Haws - 107	48.0
Free Throw Percentage	Tyler Haws - 23	87.2
Rebounds Per Game	Brandon Davies - 111	7.8
Assists Per Game	Matt Carlino - 99	4.5
Steals Per Game	Matt Carlino - 82	1.85
Assist/Turnover Ratio	Matt Carlino - 165	1.64
Double-Doubles	Brandon Davies - 78	9

Е	BYU BASKETBALL ROSTER AND CAREER HIGHS							
No	o. Name	Pos.	Ht.	Wt.	Yr.	Hometown (Previous School)	Pronunciations	
0	Brandon Davies	F	6-9	235	Sr.	Provo, Utah (Provo HS)	A CLICTINI ANADDOCINO	ANSON WINDER
1	Raul Delgado	G	6-2	195	Jr.	Chihuahua, Mexico (Western Neb. CC)	AGUSTIN AMBROSINO AH-go-steen ahm-bro-	ANSON WINDER AN-sun WINE-der
2	Craig Cusick	G	6-2	185	Sr.	Orem, Utah (Utah)	SEE-no	7 (14 Sail Will aci
3	Tyler Haws	G	6-5	200	So.	Alpine, Utah (Lone Peak HS)		BROCK ZYLSTRA
5	Agustin Ambrosino	F	6-8	225	Jr.	Cordoba, Argentina (Salt Lake CC)	MATT CARLINO	ZIL-stra
10	Matt Carlino	G	6-2	175	So.	Scottsdale, Ariz. (Bloomington South HS)	car-LEE-no	
12	Josh Sharp	F	6-7	185	So.	Highland, Utah (Utah)	. RAUL DELGADO	TERRY NASHIF
13	Brock Zylstra	G	6-6	210	Sr.	La Verne, Calif. (Bonita HS)	rah-OOL del-GAH-doh	NASH-if
20	Anson Winder	G	6-3	195	So.	Las Vegas, Nev. (Bishop Gorman HS)		
23	Cory Calvert	G	6-3	185	Fr.	Parker, Colo. (Chaparral HS)	IAN HARWARD	ROBERT RAMOS
30	Cooper Ainge	G	6-0	175	Fr.	Wellesley, Mass. (Wellesley HS)	HAR-word	RAY-mus
33	Nate Austin	F	6-10	230	So.	Alpine, Utah (Lone Peak HS		
42	lan Harward	С	6-11	215	Fr.	Orem, Utah (Orem HS)		
44	Bronson Kaufusi	F	6-7	260	Fr.	Provo, Utah (Timpview HS)		
		0.11		1000				

Head Coach: Dave Rose, 8th year (Houston, 1983)

Assistant Coaches: Terry Nashif (BYU, 2005); Tim LaComb (Utah, 2006); Mark Pope (Kentucky, 1996)

Director of Basketball Operations: Mike Hall (BYU, 2005)

Coordinator of Player Development: Garrett Faucette (BYU, 2008)

Team Trainer: Robert Ramos (BYU, 1995)

2012	2-13 SEASON AND	CAREE	R HIGHS		
#	Player		Points	Rebounds	Assists
0	Brandon Davies	Season: Career:	33 at Weber State same	17 at Baylor 22 vs. San Diego (11-12)	8 vs. San Diego-WCC same
1	Raul Delgado	Season: Career:	11 vs. NAU same	6 vs. ENMU same	3 vs. ENMU same
2	Craig Cusick	Season: Career:	12 vs. San Francisco 12, 3 times, last vs. USF (12-13)	8 vs. UTSA same	7 vs. Portland 8 vs. Weber State (11-12), vs. Iona (11-12)
3	Tyler Haws	Season: Career:	42 vs. Virginia Tech same	9 vs. FSU, vs. LMU 11, twice, last at UTEP (09-10)	5 vs. GSU, vs. FSU, vs. SCU 6 vs. Idaho State (09-10)
5	Agustin Ambrosino	Season: Career:	14 vs. ENMU same	8 vs. ENMU same	2 vs. UTSA, vs. ENMU, vs. NAU same
10	Matt Carlino	Season: Career:	28 vs. Santa Clara 30 at San Francisco (11-12)	7 at USF, vs. USD-WCC, vs. Wash. 7, 5 times, last vs. Washington (12-13)	10 vs. TSU 11 vs. Buffalo (11-12)
12	Josh Sharp	Season: Career:	14 at Gonzaga, vs. Santa Clara same	12 vs. LMU same	2, 5 times, last at San Diego 3 vs. Longwood (11-12)
13	Brock Zylstra	Season: Career:	18 vs. San Francisco 26 vs. Buffalo (11-12)	8 vs. Santa Clara 9 vs. Portland (11-12)	6 vs. Pepperdine same
20	Anson Winder	Season: Career:	10 at Santa Clara 20 vs. Buffalo (11-12)	4 at USC, vs. SMC, vs. USU 6 at San Francisco (11-12)	3 vs. ENMU, vs. Portland 9 vs. Northern Arizona (11-12)
23	Cory Calvert	Season: Career:	10 vs. ENMU same	3 vs. Virginia Tech same	3 vs. Washington same
33	Nate Austin	Season: Career:	9 at Gonzaga 15 vs. Weber State (11-12)	9 vs. San Diego 10 at Gonzaga (11-12)	4 vs. ENMU same
42	lan Harward	Season: Career:	7 vs. Notre Dame same	5 vs. Virginia Tech same	1 vs. Montana same
44	Bronson Kaufusi	Season: Career:	5 vs. San Francisco same	6 at LMU same	1 at Pepperdine same

GEOGRAPHIC BREAKDOWN						
Argentina	Agustin Ambrosino					
Mexico	Raul Delgado					
Arizona	Matt Carlino					
California	Brock Zylstra					
Colorado	Cory Calvert					
Massachusetts	Cooper Ainge					
Nevada	Anson Winder					
Utah	Nate Austin, Brandon Davies, Craig Cusick, Ian Harward, Tyler Haws, Josh Sharp					

CLASS BREAKDOWN							
Seniors	Juniors	Sophomores	Freshmen				
Craig Cusick Brandon Davies Brock Zylstra	Agustin Ambrosino Raul Delgado	Nate Austin Matt Carlino Tyler Haws Josh Sharp Anson Winder	Cooper Ainge* Cory Calvert Ian Harward				
*Redshirting in 2012-13							

BYU BASKETBALL DAVE ROSE

CAREER HIGHLIGHTS

- 208-65 overall record (second all-time at BYU in wins) for a BYU record .762 winning percentage
- With 185 victories through first seven seasons is fourth all-time for best career starts by wins in NCAA history
- · With 159 victories through first six seasons is tied for third all-time for best career starts by wins in NCAA history
- Fourth among active coaches in career winning percentage, behind Roy Williams, Mark Few and John Calipari and ahead of Thad Matta and Mike Krzyzewski
- · Four Mountain West Conference regular season titles, a BYU and MWC record
- Three-time MWC Coach of the Year (2006, 2007, 2011)
- Two-time USBWA District VIII Coach of the Year (2006, 2011)
- · Naismith Coach of the Year Finalist in 2011
- Finalist for the Clair Bee Award in 2010
- · Honorable Mention for National Coach of the Year by Scout.com (2006)
- Six-consecutive trips to the NCAA Tournament, a BYU record
- · Six-consecutive 25-win seasons, a BYU record
- BYU basketball has 11 25-win seasons in its 110-year history and Rose has been the head coach of six
 of those teams
- Holds top two spots for wins in a season in BYU history with 32 in 2010-11 and 30 in 2009-10
- · Only BYU coach to win at least 20 games in each of his first seven seasons
- Took BYU to the Sweet 16 in 2011 for the first time since 1981
- Coached Jimmer Fredette, the 2011 Consensus National Player of the Year (received the Wooden Award, Naismith Trophy, Oscar Robertson Trophy and other national awards)

COACHING EXPERIENCE

- BYU Head Coach (2005-present)
- BYU Associate Head Coach (2000-2005)
- BYU Assistant Coach (1997-2000)
- Dixie State Head Coach (1990-1997)
- Dixie State Assistant Coach (1987-1990)
- · Assistant coach at Pine View High School (1986-87)
- · Head coach at Millard High School (1983-86)

SERVICE

- A member of the National Coaches vs. Cancer Council that includes Mike Krzyzewski (Duke), Roy Williams (North Carolina), Jim Boeheim (Syracuse) and Mike Brey (Notre Dame)
- · Assisting with the Hope Lodge, a facility to be constructed in Salt Lake City to house families of cancer patients
- NABC Game Pillar Award for Service in 2008
- 63rd recipient of the Dale Rex Memorial Award
- Honorary Chair of the Children with Cancer Christmas Foundation
- Was the first coach in the state of Utah to participate in the American Cancer Society's nationwide Coaches vs. Cancer campaign
- Lobbied before Congress for more funding for cancer research in September 2010

EDUCATION

• Houston (1983, B.A.)

PLAYING CAREER

- · Played baseball and basketball at Dixie State College
- Played for Houston from 1980-83 (played in 1980-81 and 82-83, redshirted in 1981-82)
- Co-Captain on the famous "Phi-Slamma Jamma" team that featured Hakeem (then Akeem) Olajuwon and Clyde Drexler
- · Helped Houston achieve a No. 1 ranking and reach the national championship game in 1983

мізвіли

· Manchester England (1977-79)

PERSONAL/FAMILY

- · Wife: Cheryl
- · Children: Daughter Chanell and husband Brock Reichner, son Garrett and wife Brooke, daughter Taylor
- Dave and Cheryl Rose have seven grandchildren

ROSE ²	S BYU	COACH	HING LE	EDGER								
Season	Overall	Pct.	Home	Pct.	Away	Pct.	Neutral	Pct.	Conf.	Pct.	Tourney	NCAA/NIT
05-06	20-9	.690	14-1	.933	5-7	.417	1-2	.500	12-4	.750	0-1	0-1 NIT
06-07	25-9	.735	17-0	1.000	6-7	.462	2-2	.500	13-3	.813	2-1	0-1 NCAA
07-08	27-8	.771	16-0	1.000	9-3	.615	3-3	.500	14-2	.875	2-1	0-1 NCAA
08-09	25-8	.758	14-2	.875	8-5	.750	2-3	.400	12-4	.750	1-1	0-1 NCAA
09-10	30-6	.833	15-1	.938	10-4	.714	5-1	.833	13-3	.813	1-1	1-1 NCAA
10-11	32-5	.865	13-1	.929	10-1	.909	9-3	.750	14-2	.875	2-1	2-1 NCAA
11-12	26-9	.743	13-3	.813	8-3	.727	5-3	.625	12-4	.750	1-1	1-1 NCAA
12-13	23-11	.676	15-3	.833	6-5	.545	2-3	.400	10-6	.625	0-1	2-0 NIT
Totals	208-65	.762	117-11	.914	62-35	.639	29-19	.604	100-28	.781	9-8	6-7



Scan to view Rose's profile on BYUcougars.com



NUMBER OF YEARS (THROUGH 2011-12)						
Coach, School	Yrs.	W	L	Pct.		
Steve Prohm, Murray State	1	31	2	.939		
Andy Toole, Robert Morris	2	44	25	.638		
Shaka Smart, VCU	3	84	28	.750		
John Groce, Illinois	4	85	56	.603		
Brad Stevens, Butler	5	139	40	.777		
Anthony Grant, Alabama	6	139	64	.685		
Dave Rose, BYU	7	185	54	.774		
Sean Miller, Arizona	8	189	82	.697		
Jamie Dixon, Pittsburgh	9	238	77	.756		
Mike Anderson, Arkansas	10	218	112	.661		
Randy Bennett, Saint Mary's	11	235	118	.666		
Thad Matta, Ohio State	12	323	96	.771		
Mark Few, Gonzaga	13	342	90	.792		
Bruce Weber, Kansas State	14	313	155	.669		
Mark Gottfried, NC State	15	303	167	.645		

BEST CAREER STARTS BY WINS, 7 SEASONS						
Coach, School	Date	W	L	Pct.		
Mark Few, Gonzaga	2000-06	188	41	.821		
Jamie Dixon, Pittsburgh	2004-10	188	54	.777		
Everett Case, NC State	1947-53	187	45	.806		
Dave Rose, BYU	2006-12	185	54	.774		
Roy Williams, Kansas	1989-95	184	51	.783		
Thad Matta, Butler, Xavier, OSU	2001-07	183	53	.775		
Larry Brown, UCLA & Kansas	1980-81, 84-88	172	60	.741		

ROSE'S MILESTONE VICTORIES								
Win	Date	Opponent	Score	Record				
25	12/06/06	San Jose State	81-69	25-11 (.694)				
50	11/23/07	vs. No. 6 Louisville	78-76	50-18 (.735)				
75	11/20/08	North Florida	74-41	75-26 (.743)				
100	11/20/09	at Hawaii	83-65	100-34 (.746)				
125	03/06/10	at TCU	107-77	125-38 (.767)				
150	02/09/11	at Air Force	90-52	150-42 (.781)				
175	01/16/12	at San Diego	82-63	175-49 (.781)				
200	01/19/12	San Diego	74-57	200-59 (.772)				

BYU BASKETBALL BRANDON DAVIES

0 — BRANDON DAVIES

6-9 • 235 • SENIOR • FORWARD • PROVO, UTAH (PROVO HS)

BYUcougars.com

2012-13 SEASON - PPG: 18.0 RPG: 7.9 APG: 2.5 SPG: 1.4 BPG: 1.0 FG%: .530 3FG%: .357 FT%: .687

Last Time Out

Had a double-double with 26 points and 10 rebounds, and 2 steals vs. Mercer in the NIT 2nd Round

In 2012-13

- Named All-WCC and All-District VIII by the USBWA (first team) and NABC (second team)
- Has scored in double figures in 33 of 34 games and shot .500 or better in 21 of 34 games
- Has 10 double-doubles this season, including 4-straight against Portland, Pepperdine, Santa Clara and USD
- Has dished out 3 or more assists 18 different times this season
- Had 27 points, 10 rebounds and 3 steals vs. Northern Arizona
- Totaled 26 points, 17 rebounds, 3 assists, 1 blocks and 3 steals at Baylor ... hit 11 of 15 from the free throw line
- Posted a career-high 33 points, including 18 in the first half, against Weber State
- Scored 22 points and added 9 boards, 3 assists, 3 blocks and 2 steals vs. Georgia State Named to the Wooden Award Preseason Top 50 list, the Lute Olson Preseason All-America team and the preseason All-WCC Team

Other

WASHINGTON

at Southern Miss

MERCER

03/19/13

03/25/13

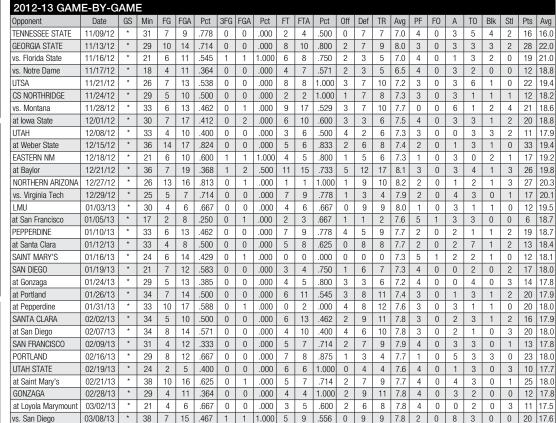
03/27/13

34 8 16 .500 1 1 1.000 5

33

8 16

- Mother is Linda Kathleen Davies and has one brother and one sister
- Played for Craig Drury at Provo High School where he helped lead the Bulldogs to state titles as a sophomore and junior and a second-place finish as a senior



.714 2 7 9 7.8 3 0 0 1 2 0 22 17.8

11 .909 5

10 7.9

5

1

0

2

26 18.0

4

0

3


68 201 269 7.9 103 2 84 88 34 Totals 34 | 993 | 220 | 415 | .530 | 5 14 .357 167 243 .687 47 612 18 0 **CAREER STATISTICS (ALL GAMES)** GS Min Avg FG **FGA** Pct 3FG **FGA** Pct FT FTA Pct Off Def TR Avg PF FO Α TO Blk Stl Pts Avg Year 2009-10 35 474 13.5 69 128 .539 0 .000 50 88 .568 30 74 104 3.0 91 9 47 14 13 188 5.4 2010-11 29 26 721 24.9 115 219 525 0 0 .000 93 138 .674 63 117 180 6.2 90 4 43 44 27 20 323 11.1 7.7 2011-12 35 35 1002 28.6 196 380 .516 1 3 333 139 210 .662 79 190 269 114 4 73 100 47 51 532 15.2 2012-13 34 34 993 292 220 415 530 5 14 357 167 243 687 68 201 269 79 103 2 84 88 34 612 18.0 .661 TOTAL 133 96 3190 24.0 600 6 .333 449 679 240 582 822 6.2 398 209 279 122 131 1655 12.4 1142 .525 18 11

.500

0 .000 10

0

CAREE	R STA	TIST	ics (c	CONF	EREN	ICE G	AME	S)																	
Year	GP	GS	Min	Avg	FG	FGA	Pct	3FG	FGA	Pct	FT	FTA	Pct	Off	Def	TR	Avg	PF	FO	Α	TO	Blk	Stl	Pts	Avg
2009-10	15	0	187	12.5	29	63	.460	0	1	.000	22	41	.537	13	35	48	3.2	35	0	3	21	5	6	80	5.3
2010-11	14	14	395	28.2	54	111	.486	0	0	.000	51	74	.689	30	72	102	7.3	46	2	29	25	16	13	159	11.4
2011-12	16	16	491	30.7	103	191	.539	0	0	.000	82	121	.678	37	92	129	8.1	54	2	35	55	25	29	288	18.0
2012-13	16	16	470	29.4	94	186	.505	0	4	.000	65	102	.637	31	95	126	7.9	52	2	35	41	10	21	253	15.8
TOTAL	61	46	1543	25.3	280	551	.508	0	5	.000	220	338	.651	111	294	405	6.6	187	6	102	142	56	69	780	12.8



18, WSU - 12/15/12, NAU - 12/27/12 REB 17, at Baylor - 12/21/12 AST 8, vs. USD - 3/8/13 STL 4, vs. Montana - 11/28/12 BI K 4. Tennessee State - 11/9/12 FGM 14. Weber State - 12/15/12 **FGA** at Baylor – 12/21/12 3PM 1, 3 times, last at Baylor - 12/21/12 3PA 2, twice, last at Baylor - 12/21/12 FTM 11, at Baylor -12/21/12

17, vs. Montana - 11/28/12

FTA

CAR	EER HIGHS
PTS	33, Weber State - 12/15/12
REB	22, San Diego – 12/31/11
AST	8, vs. USD - 3/8/13
STL	8, at Portland – 2/4/12
BLK	4, Tennessee State – 11/9/12
FGM	14, Weber State - 12/15/12
FGA	19, at Baylor – 12/21/12
3PM	1, four times, last at Baylor – 12/21/12
3PA	2, twice, last at Baylor - 12/21/12
FTM	15, at Pepperdine – 1/21/12
FTA	18, at Pepperdine – 1/21/12

MISCELLANE	OUS	
	12-13	Career
Double-Figure PTS	33 (23-10)	87 (67-20)
20-plus Pts	15 (11-4)	27 (19-7)
Double-Figure REB	10 (7-3)	23 (17-6)
Double-Doubles	10 (7-3)	23 (17-6)
3-plus STL	7 (4-3)	14 (8-6)
3-plus BLK	4 (4-0)	7 (7-0)
3-plus 3-point FG	0 (0-0)	0 (0-0)
Scoring Leader	11 (6-5)	23 (13-10)
Rebound Leader	23 (15-8)	53 (37-16)
Assist Leader	7 (2-5)	12 (7-5)

BYU BASKETBALL RAUL DELGADO



2012-13 SEASON HIGHS

11, NAU – 12/27/12 5, VT – 12/29/12

8, NAU - 12/27/12

2. NAU - 12/27/12

4, NAU - 12/27/12

7, NAU - 12/27/12

3, NAU - 12/27/12

5, NAU - 12/27/12

MISCELLANEOUS

Double-Figure PTS

Double-Figure REB

Double-Doubles

3-plus 3-point FG

Scoring Leader

Rebound Leader

Assist Leader

20-plus Pts

3-plus STL

3-plus BLK

6, ENMU – 12/18/12 3, ENMU – 12/18/12

2, twice, last vs. ENMU - 12/18/12

2, Baylor – 12/21/12, LMU – 1/3/13

2, Baylor - 12/21/12, LMU - 1/3/13

12-13

1 (1-0)

0(0-0)

0 (0-0)

0(0-0)

0(0-0)

0(0-0)

1 (1-0)

0 (0-0)

0(0-0)

0(0-0)

Career

1 (1-0)

0(0-0)

0 (0-0)

0(0-0)

0(0-0)

0(0-0)

0 (0-0)

0 (0-0)

0 (0-0)

0(0-0)

1st H 2nd H

REB

AST

STL BI K

FGM

FGA

3PM

3PA

FTM

FTA

1 - RAUL DELGADO

6-2 • 195 • JUNIOR • GUARD • CHIHUAHUA, MEXICO (WESTERN NEBRASKA CC)

2012-13 SEASON - PPG: 1.8 RPG: 0.9 APG: 0.5 SPG: 0.3 BPG: 0.2 FG%: .346 3FG%: .258 FT%: .800

Last Time Out

· Played 1 minute vs. Mercer in the NIT 2nd Round

In 2012-13

- Scored a career-best points in back-to-back games against Baylor and Northern Arizona with 7 and 11 points, respectively
- · Scored a career-high 11 points against NAU while hitting 3 3-pointers, also a career high, and adding 2 blocks
- Scored 4 points and added 6 rebounds, 3 assists and 2 steals in 16 minutes against Eastern New Mexico
- · Played 12 minutes and contributed 2 points, 2 rebounds, 2 assists and 2 steals against Weber State

BYUcougars.con

Before BYU

- Played two seasons at Western Nebraska Community College for Russell Beck and was a team captain
- As a sophomore in 2011-12 led WNCC to a 26-7 record, averaged 18.3 points, 3.2 rebounds and 1.8 steals per game while shooting .485 from the field, .433 from three and .768 from the free throw line

- Parents are Luis Raul Delgado Torres and Maria de Los Angeles Cruz Muños and has one sister
- · Lived with his adoptive family, David and Cheri Erekson and their five children, when he came to the United States

 Lived with his a 	adoptive 1	tamily	/, Da	vid a	nd C	heri E	reks	on a	nd the	eir fiv	e ch	ildren,	whe	en he	can	ne to	the	Unit	ed S	tates	3			
2012-13 GAM	E-BY-G	AMI	=																					
Opponent	Date	GS	Min	FG	FGA	Pct	3FG	FGA	Pct	FT	FTA	Pct	Off	Def	TR	Avg	PF	F0	Α	TO	Blk	Stl	Pts	Avg
TENNESSEE STATE	11/09/12		5	0	0	.000	0	0	.000	0	0	.000	0	0	0	0.0	0	0	0	0	0	1	0	0.0
GEORGIA STATE	11/13/12		10	0	1	.000	0	1	.000	0	0	.000	1	3	4	2.0	2	0	1	0	0	0	0	0.0
vs. Florida State	11/16/12		7	0	2	.000	0	1	.000	0	0	.000	0	0	0	1.3	1	0	1	0	0	0	0	0.0
vs. Notre Dame	11/17/12	DNP																						
UTSA	11/21/12		6	1	3	.333	0	0	.000	0	0	.000	0	0	0	1.0	1	0	1	0	0	0	2	0.5
CS NORTHRIDGE	11/24/12	DNP																						
vs. Montana	11/28/12		10	2	3	.667	1	2	.500	0	0	.000	0	0	0	0.8	2	0	1	0	0	1	5	1.4
at Iowa State	12/01/12		10	1	4	.250	0	1	.000	0	0	.000	1	1	2	1.0	1	0	0	1	0	0	2	1.5
UTAH	12/08/12		1	0	1	.000	0	1	.000	0	0	.000	1	0	1	1.0	0	0	0	0	0	0	0	1.3
at Weber State	12/15/12		12	1	2	.500	0	1	.000	0	0	.000	0	2	2	1.1	2	0	2	0	0	2	2	1.4
EASTERN NM	12/18/12		16	2	6	.333	0	2	.000	0	1	.000	1	5	6	1.7	3	0	3	3	0	2	4	1.7
at Baylor	12/21/12		17	2	5	.400	1	2	.500	2	2	1.000	0	2	2	1.7	2	0	0	0	0	0	7	2.2
NORTHERN ARIZONA	12/27/12		17	4	7	.571	3	5	.600	0	0	.000	0	0	0	1.5	0	0	2	0	2	1	11	3.0
vs. Virginia Tech	12/29/12		17	2	4	.500	1	3	.333	0	0	.000	1	2	3	1.7	3	0	0	1	0	1	5	3.2
LMU	01/03/13		9	2	6	.333	1	4	.250	2	2	1.000	1	0	1	1.6	4	0	0	2	0	1	7	3.5
at San Francisco	01/05/13		6	0	1	.000	0	1	.000	0	0	.000	0	0	0	1.5	0	0	1	0	0	0	0	3.2
PEPPERDINE	01/10/13		5	0	2	.000	0	2	.000	0	0	.000	0	0	0	1.4	1	0	0	1	0	0	0	3.0
at Santa Clara	01/12/13		0	0	0	.000	0	0	.000	0	0	.000	0	0	0	1.3	0	0	0	0	0	0	0	2.8
SAINT MARY'S	01/16/13	DNP																						
SAN DIEGO	01/19/13		2	0	0	.000	0	0	.000	0	0	.000	0	0	0	1.2	0	0	0	0	0	0	0	2.6
at Gonzaga	01/24/13		1	0	0	.000	0	0	.000	0	0	.000	0	0	0	1.2	0	0	0	0	0	0	0	2.5
at Portland	01/26/13	DNP																						
at Pepperdine	01/31/13	DNP																						
SANTA CLARA	02/02/13		2	0	1	.000	0	1	.000	0	0	.000	0	0	0	1.1	0	0	0	0	1	0	0	2.4
at San Diego	02/07/13	DNP																						
SAN FRANCISCO	02/09/13	DNP																						
PORTLAND	02/16/13		2	0	1	.000	0	1	.000	0	0	.000	0	0	0	1.1	0	0	0	0	0	0	0	2.3
UTAH STATE	02/19/13		2	0	0	.000	0	0	.000	0	0	.000	0	0	0	1.0	2	0	0	0	0	0	0	2.1
at Saint Mary's	02/21/13		7	1	1	1.000	1	1	1.000	0	0	.000	0	1	1	1.0	0	0	0	0	0	0	3	2.2
GONZAGA	02/28/13		3	0	1	.000	0	1	.000	0	0	.000	0	2	2	1.0	2	0	0	0	0	0	0	2.1
at Loyola Marymount	03/02/13		2	0	1	.000	0	1	.000	0	0	.000	0	0	0	1.0	2	0	0	0	0	0	0	2.0
vs. San Diego	03/08/13		1	0	0	.000	0	0	.000	0	0	.000	0	0	0	1.0	0	0	0	0	0	0	0	1.9
WASHINGTON	03/19/13	DNP																						
MERCER	03/25/13		1	0	0	.000	0	0	.000	0	0	.000	0	0	0	0.9	0	0	0	0	0	0	0	1.8
at Southern Miss	03/27/13																							
Totals		0	171	18	52	.346	8	31	.258	4	5	.800	6	18	24	0.9	28	0	12	8	3	9	48	1.8

CAREE	R STA	TIST	CS (A	LL G	AME	S)																			
Year	GP	GS	Min	Avg	FG	FGA	Pct	3FG	FGA	Pct	FT	FTA	Pct	Off	Def	TR	Avg	PF	FO	Α	TO	Blk	Stl	Pts	Avg
2012-13	26	0	171	6.6	18	52	.346	8	31	.258	4	5	.800	6	18	24	0.9	28	0	12	8	3	9	48	1.8
2012-13	26	0	171	6.6	18	52	.346	8	31	.258	4	5	.800	6	18	24	0.9	28	0	12	8	3	9	48	1.8

CAREE	R STA	TIST	CS (C	CONF	EREN	ICE G	AME	S)																	
Year	GP	GS	Min	Avg	FG	FGA	Pct	3FG	FGA	Pct	FT	FTA	Pct	Off	Def	TR	Avg	PF	FO	Α	TO	Blk	Stl	Pts	Avg
2012-13	11	0	39	3.5	3	14	.214	2	12	.167	2	2	1.000	1	3	4	0.4	9	0	1	3	1	1	10	0.9
2012-13	11	0	39	3.5	3	14	.214	2	12	.167	2	2	1.000	1	3	4	0.4	9	0	1	3	1	1	10	0.9

CAREER	STA	TISTI	cs	(AL



BYU BASKETBALL CRAIG CUSICK

2 - CRAIG CUSICK

6-2 • 185 • SENIOR • GUARD • OREM, UTAH (UTAH)

2012-13 SEASON - PPG: 4.0 RPG: 2.4 APG: 2.1 SPG: 1.0 BPG: 0.0 FG%: .381 3FG%: .403 FT%: .667

Last Time Out

· Had 3 assists and 1 rebound vs. Mercer in the NIT 2nd Round

In 2012-13

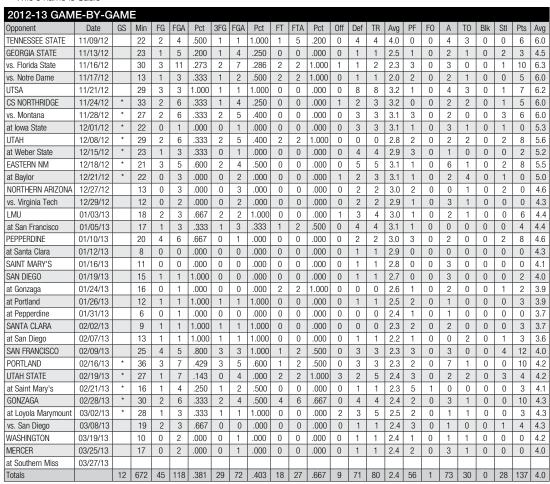
- Has hit a three in 19 games, and posted 2-plus assists in 23 of 34 games this season
- Tied his career highs with 12 points, 4 steals and 3 threes against San Francisco
- · Had 10 points, 4 rebounds and 3 assists vs. Gonzaga
- · Had 12 points and 4 steals and hit 3 of 3 from three vs. San Francisco
- · Had 10 points and 7 assists and hit 3 of 5 from three vs. Portland
- · Contributed a season-high 6 assists, 8 points, 5 rebounds and 2 steals against Eastern New Mexico
- · Scored 10 points and added 2 rebounds and 3 assists vs. Florida State

In 2011-12

- · Named Academic All-WCC and to the NABC Honors Court and received Silver Honors on the WCC Commissioner's Honor Roll
- Posted season highs of 12 points, 4 rebounds, 8 assists and 4 steals

Other

- · Parents are Randy and Debbie Cusick
- · Wife's name is Sadie





4, Gonzaga - 2/28/13

6, Gonzaga - 2/28/13

FTM

FTA

CAR	EER HIGHS
PTS	12, 3 times, last vs. USF - 2/9/13
REB	8, vs. UTSA - 11/21/12
AST	8, 2 times, last vs. lona – 3/13/12
STL	4, at Portland - 2/4/12, USF - 2/9/13
BLK	_
FGM	4, 3 times, last vs. USF - 2/9/13
FGA	11, vs. Florida State – 11/16/12
3PM	3, 4 times, last at Portland – 2/16/13
3PA	7, vs. Florida State – 11/16/12
FTM	4, 3 times, last vs. Gonzaga - 2/28/13
FTA	6, twice, last vs. Gonzaga - 2/28/13

MISCELLANE	OUS	
	12-13	Career
Double-Figure PTS	4 (1-3)	7 (3-4)
20-plus Pts	0 (0-0)	0 (0-0)
Double-Figure REB	0 (0-0)	0 (0-0)
Double-Doubles	0 (0-0)	0 (0-0)
3-plus STL	3 (2-1)	4 (3-1)
3-plus BLK	0 (0-0)	0 (0-0)
3-plus 3-point FG	2 (1-1)	4 (2-2)
Scoring Leader	0 (0-0)	0 (0-0)
Rebound Leader	1 (1-0)	1 (1-0)
Assist Leader	5 (3-2)	11 (6-5)

CAREE	r sta	TIST	ICS (A	ALL G	AME	S)																			
Year	GP	GS	Min	Avg	FG	FGA	Pct	3FG	FGA	Pct	FT	FTA	Pct	Off	Def	TR	Avg	PF	FO	Α	ТО	Blk	Stl	Pts	Avg
2011-12	35	3	588	16.8	33	89	.371	22	58	.379	22	34	.647	5	47	52	1.5	39	0	74	25	0	29	110	3.1
2012-13	34	12	672	19.8	45	118	.381	29	72	.403	18	27	.667	9	71	80	2.4	56	1	73	30	0	28	137	4.0
TOTAL	69	15	1260	18.3	78	207	.377	51	130	.392	40	61	.656	14	118	132	1.9	95	1	147	55	0	57	247	3.6

CAREE	RSTA	TIST	ics (c	ONF	EREN	ICE G	AME	5)																	
Year	GP	GS	Min	Avg	FG	FGA	Pct	3FG	FGA	Pct	FT	FTA	Pct	Off	Def	TR	Avg	PF	FO	Α	TO	Blk	Stl	Pts	Avg
2011-12	16	0	286	17.9	18	49	.367	14	30	.467	10	16	.625	4	21	25	1.6	17	0	29	12	0	17	60	3.8
2012-13	16	4	280	17.5	22	43	.512	16	24	.667	9	14	.643	3	28	31	1.9	26	1	30	6	0	8	69	4.3
TOTAL	32	4	566	17.7	40	92	.435	30	54	.556	19	30	.633	7	49	56	1.8	43	1	59	18	0	25	129	4.0



BYU BASKETBALL TYLER HAWS

2012-13 SEASON HIGHS

42, vs. VT – 12/29/12 29, vs. VT – 12/29/12

20, vs. Washington - 3/19/13

9, FSU - 11/16/12, LMU - 1/3/13

3, 5 times, last vs. USU - 2/19/13

15, vs. Washington - 3/19/13

25, at VT - 12/29/12

6, at VT - 12/29/12

8, at VT - 12/29/12

14, at LMU - 3/2/13

42, vs. VT - 12/29/12

6. Idaho State - 11/17/09

2. Idaho State - 11/17/09

15, vs. Washington - 3/19/13

8. twice, last at VT - 12/29/12

14, USU - 2/19/13, at LMU - 3/2/13

12-13

32 (23-9)

23 (18-5)

0 (0-0)

0(0-0)

5 (3-2)

0(0-0)

4 (4-0)

19 (14-5)

3 (2-1)

6 (1-5)

Career

53 (42-11)

27 (22-5)

2 (2-0)

2 (2-0)

7 (5-2)

0(0-0)

8 (7-1)

24 (19-5)

11 (9-2)

8 (3-5)

4. Air Force - 2/13/10

25, at VT - 12/29/12

6, at VT - 12/29/12

14. at LMU - 3/2/13

MISCELLANEOUS

Double-Figure PTS

Double-Figure REB

3-plus 3-point FG

Scoring Leader

Rebound Leader

Assist Leader

Double-Doubles

20-plus Pts

3-plus STL

3-plus BLK

CAREER HIGHS

1, 4 times, last vs. Mercer - 3/25/13

14, USU - 2/19/13, at LMU - 3/2/13

11, twice, last at UTEP - 1/9/10

5, 3 times, last vs. Santa Clara - 2/2/13

PTS

1st H 2nd F

RFB

AST

STL

BI K

FGM

FGA

3PM

3PA

FTM

FTA

PTS

RFB

AST

STI

BLK

FGM

FGA

3PM

3PA

FTM

FTA

3 - TYLER HAWS

6-5 • 200 • SOPHOMORE • GUARD • ALPINE, UTAH (LONE PEAK HS)

2012-13 SEASON - PPG: 21.5 RPG: 4.6 APG: 2.0 SPG: 1.3 BPG: 0.1 FG%: .479 3FG%: .383 FT%: .876

Last Time Out

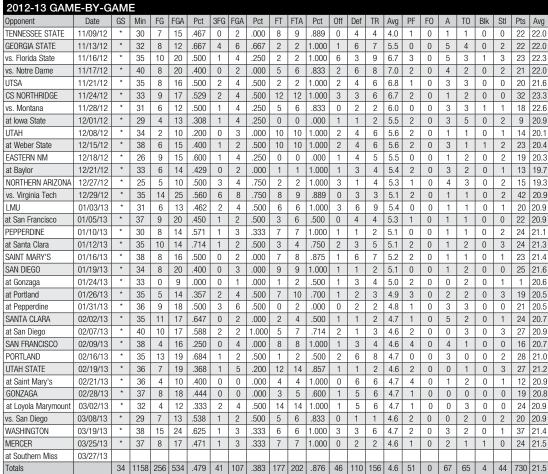
· Finished with 24 points, 2 rebounds and 2 assists vs. Mercer in the NIT 2nd Round

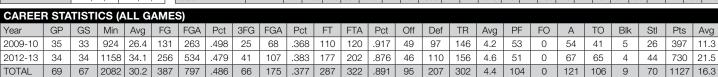
In 2012-13

- Named All-WCC and All-District VIII by the USBWA (first team) and NABC (first team)
- Has scored 30-plus points in 3 games, 20-plus in 23 games this season and in double figures in 32 games
- Finished the regular season as the West Coast Conference scoring leader
- Hit 15 of 24 from the field for 37 points against Washington
- Had 28 points on 13 of 19 shoot and 8 rebounds against Portland
- Scored 24 points in consecutive games against Pepperdine and at Santa Clara
- Scored a career-high 42 points vs. Virginia Tech including 29 in the first half and added 3 boards and 2 steals
- Has shot a perfect 100 percent from the free throw line 15 times this season
- Scored 32 points and hit a career-best 12 of 12 from the free throw line vs. CSUN
- · Named to the Acura Coaches vs. Cancer Classic All-Tournament Team

Other

- Named 5A state MVP as a junior and senior by the Salt Lake Tribune and as a sophomore by the Deseret News
- · Led Lone Peak to state titles as a sophomore and junior and a second-place finish as a senior





CAREE	RSTA	TIST	ics (c	ONF	EREN	CE G	AME	S)																	
Year	GP	GS	Min	Avg	FG	FGA	Pct	3FG	FGA	Pct	FT	FTA	Pct	Off	Def	TR	Avg	PF	FO	Α	TO	Blk	Stl	Pts	Avg
2009-10	16	16	424	26.5	57	129	.442	14	37	.378	51	55	.927	24	40	64	4.0	18	0	28	18	2	13	179	11.2
2012-13	16	16	562	35.1	117	247	.474	15	41	.366	80	98	.816	18	55	73	4.6	24	0	24	26	0	18	329	20.6
TOTAL	32	32	986	30.8	174	376	.463	29	78	.372	131	153	.856	42	95	137	4.3	42	0	52	44	2	31	508	15.9



Scan for Cusick's bio on

BYU BASKETBALL AGUSTIN AMBROSINO

2012-13 SEASON HIGHS

6, UTSA - 11/21/12

11, ENMU - 12/18/12

8, ENMU - 12/18/12

6. ENMU - 12/18/12

13, ENMU - 12/18/12

2, Santa Clara - 2/2/13

6. NAU - 12/27/12

MISCELLANEOUS

Double-Figure PTS

Double-Figure REB

Double-Doubles

3-plus 3-point FG

Scoring Leader

Rebound Leader

Assist Leader

20-plus Pts

3-plus STL

3-plus BLK

2, 3 times, last vs. NAU - 12/27/12

1. GSU - 11/13/12. FSU - 11/16/12

2, 3 times, last vs. NAU - 12/27/12

2, 5 times, last vs. Mercer - 3/25/13

12-13

1 (1-0)

0(0-0)

0(0-0)

0(0-0)

0(0-0)

0(0-0)

0(0-0)

0(0-0)

1 (1-0)

0(0-0)

Career

0 (0-0)

0(0-0)

0(0-0)

0(0-0)

0(0-0)

0 (0-0)

0 (0-0)

0 (0-0)

0(0-0)

0(0-0)

1. 3 times, last vs. LMU - 1/3/13

1st H

2nd F

REB

AST

STL

BI K

FGM

FGA

3PM

3PA

FTM

FTA

14, ENMU - 12/18/12

5 — AGUSTIN AMBROSINO 6-8 • 225 • JUNIOR • FORWARD • CORDOBA, ARGENTINA (SALT LAKE CC)

2012-13 SEASON - PPG: 1.8 RPG: 1.4 APG: 0.3 SPG: 0.1 BPG: 0.1 FG%: .385 3FG%: .324 FT%: .500

Last Time Out

· Played 5 minutes, had 2 rebounds and 1 point vs. Mercer in the NIT 2nd Round

In 2012-13

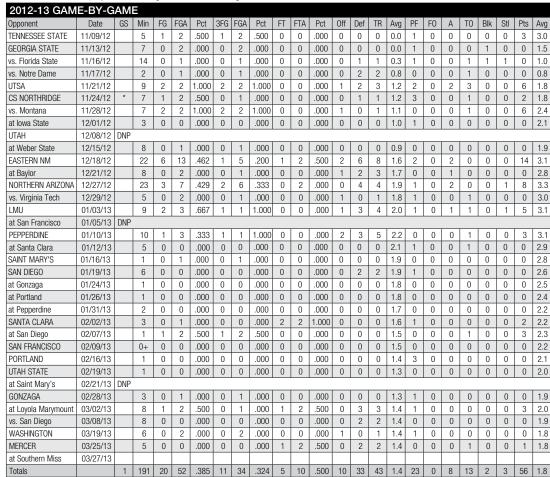
- · Contributed career highs against Eastern New Mexico with 14 points and 8 rebounds
- Hit 2 of 2 from three for 6 points against Montana
- Posted career highs of 6 points, 2 made threes, 3 rebounds and 2 assists vs. UTSA
- Post 3 points in his BYU debut vs. Tennessee State

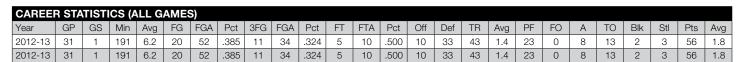
Before BYU

- Played at Salt Lake Community College for Todd Phillips in 2011-12
- Averaged 9.6 points and 5.3 rebounds while shooting .498 from the field, .438 from three and .778 from the free throw line as SLCC went 22-9
- · Earned All-SWAC honors

Other

- Parents are Nestor Ambrosino and Maria Alejandra Noriega and has two sisters
- His father Nestor played minor league basketball in Argentina





CAREE	R STA	TIST	ics (C	CONF	EREN	ICE G	AME	S)																	
Year	GP	GS	Min	Avg	FG	FGA	Pct	3FG	FGA	Pct	FT	FTA	Pct	Off	Def	TR	Avg	PF	FO	Α	ТО	Blk	StI	Pts	Avg
2012-13	14	0	51	3.6	5	13	.385	3	7	.429	3	4	.750	3	11	14	1.0	9	0	1	4	0	1	16	1.1
2012-13	14	0	51	3.6	5	13	.385	3	7	.429	3	4	.750	3	11	14	1.0	9	0	1	4	0	1	16	1.1



BYU BASKETBALL MATT CARLING



2012-13 SEASON HIGHS

5, at USF - 1/5/13

1st H 2nd H

REB

AST

STL

BLK FGM

FGA

3PM

3PA

FTM

FTA

PTS

RFB

AST

STL BLK

FGM

FGA

3PM

3PA

FTM

FTA

CAREER HIGHS

28, Santa Clara - 2/2/13

13, vs. Mercer - 3/25/13

18, vs. Washington - 3/19/13

7, 3 times, last vs. UW - 3/19/13

1, SCU - 2/2/13, Portland - 2/16/13

5, Utah - 12/8/12, Mercer - 3/25/13

10, Utah - 12/8/12, Mercer - 3/25/13

6, at USF - 1/5/13, vs. UW - 3/19/13

10, Tennessee State - 11/9/12

10, twice, last vs. SCU - 2/2/13

17, twice, last vs. SCU - 2/2/13

6, vs. Washington - 3/19/13

30, at San Francisco - 2/16/12

11, Buffalo – 12/20/11 5, at USF – 1/5/13

7, 5 times, last vs. UW - 3/19/13

1, 9 times, last vs. Portland - 2/16/13

5. Utah - 12/8/12. Mercer - 3/25/13

10, Utah - 12/8/12, Mercer - 3/25/13

13, at San Francisco - 2/16/12

23, at Gonzaga - 2/23/12

7, at Portland - 2/4/12

8, at Portland - 2/4/12

MISCELLANEOUS

10 — MATT CARLINO 6-2 • 175 • SOPHOMORE • GUARD • SCOTTSDALE, ARIZ. (BLOOMINGTON SOUTH HS) 2012-13 SEASON — PPG: 11.2 RPG: 3.4 APG: 4.6 SPG: 1.9 BPG: 0.1 FG%: .417 3FG%: .331 FT%: .716

Last Time Out

• Finished with 18 points, 9 assists, 6 rebounds and 2 steals vs. Mercer in the NIT 2nd Round

In 2012-13

- Has posted 3-plus assists 24 times, including the first 13 WCC games
- Scored in double figures in the first 10 WCC games
- Averaged 13.8 ppg and 4.8 apg through WCC action
- Had 20 points, 9 assists, 7 rebounds and 2 steals vs. Washington
- Put up a season-high 28 points against Santa Clara
- Scored a season-high 24 points, shooting 10 for 17 from the field, at Portland
- Scored back-to-back season-high points against LMU and USF with 21 and 22 points, respectively

In 2011-12

- Named All-WCC Honorable Mention and to the WCC All-Freshman Team
- · Averaged 12.2 points, 4.6 assists, 3.0 rebounds and 1.4 steals and started in 24 of 25 games played

Other

- Redshirted at BYU in 2010-11 after transferring from UCLA
- Led Bloomington South to a 23-1 record while averaging 13.4 points, 5.9 rebounds and 4.3 assists per game

2012-13 GAM	IE-BY-G	AM	Ξ																					
Opponent	Date	GS	Min	FG	FGA	Pct	3FG	FGA	Pct	FT	FTA	Pct	Off	Def	TR	Avg	PF	F0	Α	TO	Blk	Stl	Pts	Avg
TENNESSEE STATE	11/09/12	*	30	3	6	.500	0	3	.000	3	4	.750	0	5	5	5.0	2	0	10	4	0	1	9	9.0
GEORGIA STATE	11/13/12	*	32	5	8	.625	1	2	.500	0	0	.000	0	4	4	4.5	1	0	7	4	0	4	11	10.0
vs. Florida State	11/16/12	*	16	0	9	.000	0	4	.000	0	1	.000	2	1	3	4.0	0	0	2	2	0	0	0	6.7
vs. Notre Dame	11/17/12	*	30	1	5	.200	0	4	.000	0	0	.000	0	2	2	3.5	0	0	3	0	0	2	2	5.5
UTSA	11/21/12	*	10	1	8	.125	0	2	.000	0	0	.000	2	0	2	3.2	1	0	3	1	0	0	2	4.8
CS NORTHRIDGE	11/24/12		20	4	9	.444	0	2	.000	0	0	.000	2	0	2	3.0	1	0	6	1	0	1	8	5.3
vs. Montana	11/28/12		24	2	4	.500	1	1	1.000	1	2	.500	1	1	2	2.9	2	0	2	0	0	1	6	5.4
at Iowa State	12/01/12		24	5	11	.455	1	4	.250	1	1	1.000	0	3	3	2.9	1	0	3	1	0	0	12	6.3
UTAH	12/08/12		30	7	13	.538	5	10	.500	0	0	.000	0	3	3	2.9	2	0	5	2	0	3	19	7.7
at Weber State	12/15/12	*	30	3	7	.429	0	3	.000	0	0	.000	0	4	4	3.0	3	0	2	6	0	1	6	7.5
EASTERN NM	12/18/12	*	16	1	3	.333	1	2	.500	0	0	.000	1	1	2	2.9	1	0	3	2	0	3	3	7.1
at Baylor	12/21/12	*	27	4	9	.444	0	2	.000	0	0	.000	1	2	3	2.9	3	0	1	3	0	1	8	7.2
NORTHERN ARIZONA	12/27/12	*	18	3	9	.333	0	1	.000	0	0	.000	0	2	2	2.8	1	0	6	3	0	2	6	7.1
vs. Virginia Tech	12/29/12	*	20	3	7	.429	0	1	.000	3	4	.750	2	2	4	2.9	3	0	2	2	0	1	9	7.2
LMU	01/03/13	*	33	7	15	.467	4	8	.500	3	5	.600	1	4	5	3.1	0	0	5	4	0	4	21	8.1
at San Francisco	01/05/13	*	38	8	15	.533	2	6	.333	4	6	.667	1	6	7	3.3	2	0	4	1	0	5	22	9.0
PEPPERDINE	01/10/13	*	25	4	8	.500	3	4	.750	2	3	.667	0	4	4	3.4	2	0	4	0	0	2	13	9.2
at Santa Clara	01/12/13	*	35	5	14	.357	1	4	.250	2	2	1.000	2	3	5	3.4	2	0	8	0	0	3	13	9.4
SAINT MARY'S	01/16/13	*	34	6	12	.500	2	4	.500	2	3	.667	0	4	4	3.5	2	0	5	6	0	0	16	9.8
SAN DIEGO	01/19/13	*	29	5	14	.357	1	6	.167	0	1	.000	0	3	3	3.5	1	0	6	0	0	3	11	9.9
at Gonzaga	01/24/13	*	32	4	11	.364	1	7	.143	2	2	1.000	0	1	1	3.3	2	0	4	4	0	4	11	9.9
at Portland	01/26/13	*	37	10	17	.588	2	2	1.000	2	3	.667	1	1	2	3.3	1	0	6	2	0	4	24	10.5
at Pepperdine	01/31/13	*	31	3	11	.273	1	3	.333	5	5	1.000	2	3	5	3.3	1	0	4	3	0	3	12	10.6
SANTA CLARA	02/02/13	*	33	10	17	.588	3	6	.500	5	5	1.000	0	3	3	3.3	1	0	6	4	1	2	28	11.3
at San Diego	02/07/13	*	37	4	14	.286	1	7	.143	0	0	.000	0	3	3	3.3	4	0	4	5	0	4	9	11.2
SAN FRANCISCO	02/09/13	*	23	4	12	.333	1	4	.250	1	2	.500	0	0	0	3.2	2	0	3	1	0	0	10	11.2
PORTLAND	02/16/13	*	32	4	6	.667	1	1	1.000	1	1	1.000	0	2	2	3.1	1	0	7	2	1	2	10	11.1
UTAH STATE	02/19/13	*	32	3	12	.250	1	7	.143	2	2	1.000	0	3	3	3.1	3	0	5	2	0	1	9	11.1
at Saint Mary's	02/21/13	*	35	1	5	.200	0	3	.000	0	2	.000	0	1	1	3.1	2	0	2	5	0	0	2	10.8
GONZAGA	02/28/13	*	23	3	11	.273	1	3	.333	0	0	.000	1	3	4	3.1	1	0	2	2	0	1	7	10.6
at Loyola Marymount	03/02/13	*	28	4	6	.667	2	3	.667	1	3	.333	0	3	3	3.1	3	0	7	9	0	0	11	10.6
vs. San Diego	03/08/13	*	34	5	11	.455	2	5	.400	1	2	.500	1	6	7	3.2	0	0	2	4	0	1	13	10.7
WASHINGTON	03/19/13	*	28	5	11	.455	4	8	.500	6	6	1.000	1	6	7	3.3	2	0	9	5	0	2	20	11.0
MERCER	03/25/13	*	34	6	13	.462	5	10	.500	1	2	.500	1	5	6	3.4	0	0	9	3	0	2	18	11.2
at Southern Miss	03/27/13																							
Totals		30	960	143	343	.417	47	142	.331	48	67	.716	22	94	116	3.4	53	0	157	93	2	63	381	11.2

Career Double-Figure PTS 33 (24-9) 19 (15-4) 20-plus Pts 5 (5-0) 8 (8-0) Double-Figure REB 0 (0-0) 0 (0-0) Double-Doubles 0 (0-0) 1 (1-0) 3-plus STL 11 (9-2) 16 (14-2) 3-plus BLK 0 (0-0) 0 (0-0) 3-plus 3-point FG 5 (5-0) 12 (9-3) Scoring Leader 5 (5-0) 8 (6-2) Rebound Leader 0 (0-0) 0 (0-0) Assist Leader 21 (18-3) 34 (26-8)

CAREE	r sta	TIST	ICS (A	ALL G	AMES	S)																			
Year	GP	GS	Min	Avg	FG	FGA	Pct	3FG	FGA	Pct	FT	FTA	Pct	Off	Def	TR	Avg	PF	FO	Α	TO	Blk	Stl	Pts	Avg
2011-12	25	24	692	27.7	110	274	.401	41	124	.331	44	58	.759	9	66	75	3.0	58	2	115	75	7	36	305	12.2
2012-13	34	30	960	28.2	143	343	.417	47	142	.331	48	67	.716	22	94	116	3.4	53	0	157	93	2	63	381	11.2
TOTAL	59	54	1652	28.0	253	617	.410	88	266	.331	92	125	.736	31	160	191	3.2	111	2	272	168	9	99	686	11.6

CAREE	RSTA	TIST	CS (C	ONF	EKEN	ICE G	AME	S)																	
Year	GP	GS	Min	Avg	FG	FGA	Pct	3FG	FGA	Pct	FT	FTA	Pct	Off	Def	TR	Avg	PF	FO	Α	TO	Blk	StI	Pts	Avg
2011-12	16	16	437	27.3	72	177	.407	23	77	.299	29	41	.707	7	43	50	3.1	37	2	74	36	4	22	196	12.3
2012-13	16	16	505	31.6	82	188	.436	26	71	.366	30	43	.698	8	44	52	3.3	27	0	77	48	2	37	220	13.8
TOTAL	32	32	942	29.4	154	365	.422	49	148	.331	59	84	.702	15	87	102	3.2	64	2	151	84	6	59	416	13.0



BYU BASKETBALL

2012-13 SEASON HIGHS

14, at Gonzaga - 1/24/13, SCU - 2/2/13 10, at Gonzaga - 1/24/13

2, 5 times, last at USD - 2/7/13

2, 3 times, last at SCU - 1/12/13

1, SCU - 1/12/13, SMC - 1/16/13

1, 6 times, last at Gonzaga - 1/24/13

4, 3 times, last vs. Santa Clara – 2/2/13

14, at Gonzaga - 1/24/13, SCU - 2/2/13

2, twice, last CSUN - 11/24/12

6, vs. Montana – 11/28/12 8, vs. Montana – 11/28/12

6, at Gonzaga - 1/24/13

3, Longwood - 11/18/11 2, 3 times, last at SCU - 1/12/13

2, twice, last CSUN - 11/24/12

1, 3 times, last vs. SMC - 1/16/13

1, 11 times, last at Gonzaga - 1/24/13

4, 3 times, last vs. Santa Clara - 2/2/13

12-13

4 (3-1)

0 (0-0)

3 (2-1)

0 (0-0)

0 (0-0)

0 (0-0)

0 (0-0)

1 (0-1)

4 (3-1)

0 (0-0)

Career

4 (3-1)

0 (0-0)

3 (2-1)

0 (0-0)

0 (0-0)

0 (0-0)

0 (0-0)

1 (0-1)

3 (2-1)

0 (0-0)

6, vs. Montana - 11/28/12

8, vs. Montana - 11/28/12

6, at Gonzaga - 1/24/13

MISCELLANEOUS

Double-Figure PTS

Double-Figure REB

3-plus 3-point FG

Scoring Leader

Rebound Leader

Assist Leader

Double-Doubles

20-plus Pts

3-plus STL

3-plus BLK

12, LMU - 1/3/13

CAREER HIGHS

8, vs. VT - 12/29/12

12, LMU - 1/3/13

1st H

2nd H

REB

AST

STL

BI K

FGM

FGA

3PM 3PA

FTM

FTA

PTS

RFB

AST

STL

BLK FGM

FGA

3PM

3PA

FTM

FTA

12 - JOSH SHARP

6-7 • 185 • SOPHOMORE • FORWARD • HIGHLAND, UTAH (UTAH)

2012-13 SEASON - PPG: 4.4 RPG: 3.9 APG: 0.6 SPG: 0.4 BPG: 0.2 FG%: .567 3FG%: .333 FT%: .718

Last Time Out

· Did not play vs. Mercer in the NIT 2nd Round due to a strained Achilles

In 2012-13

- Scored a career-high 14 points on 5 of 6 shooting from the field and 4 of 6 shooting from the free throw line at Gonzaga
- Finished with 12 rebounds against LMU, 8 on the offensive end to tie for the 2nd most in BYU history
- Tied his career-high 14 points against Santa Clara, shooting 4 for 4 from the free throw line
- Scored 13 points on 6 of 8 shooting and added 8 rebounds vs. Montana
- Scored 9 points and added 3 rebounds and 2 blocks vs. CSUN

Totaled 7 points and 10 rebounds vs. Notre Dame

In 2011-12

Played in 28 games and averaged 1.2 points and 1.4 rebounds ... received Bronze Honors on the WCC Commissioner's Honor Roll

Other

- Parents are Joe and Debbie Sharp
- · Wife's name is Jordan
- · Served a mission for The Church of Jesus Christ of Latter-day Saints in Houston

Opponent	Date	GS	Min	FG	FGA	Pct	3FG	FGA	Pct	FT	FTA	Pct	Off	Def	TR	Avg	PF	F0	Α	T0	Blk	Stl	Pts	Avg
TENNESSEE STATE	11/09/12	*	26	3	5	.600	0	0	.000	1	2	.500	1	2	3	3.0	3	0	1	3	2	0	7	7.0
GEORGIA STATE	11/13/12	*	25	2	4	.500	0	0	.000	0	0	.000	3	3	6	4.5	2	0	0	1	0	1	4	5.5
vs. Florida State	11/16/12	*	9	0	0	.000	0	0	.000	0	0	.000	0	0	0	3.0	3	0	0	0	1	0	0	3.7
vs. Notre Dame	11/17/12	*	38	2	6	.333	0	1	.000	3	3	1.000	7	3	10	4.8	3	0	1	1	0	0	7	4.5
UTSA	11/21/12	*	30	4	5	.800	0	0	.000	0	0	.000	2	4	6	5.0	2	0	0	1	1	1	8	5.2
CS NORTHRIDGE	11/24/12		23	4	7	.571	0	0	.000	1	2	.500	1	2	3	4.7	3	0	1	2	2	0	9	5.8
vs. Montana	11/28/12	*	25	6	8	.750	0	0	.000	1	2	.500	5	3	8	5.1	3	0	0	1	0	0	13	6.9
at Iowa State	12/01/12	*	12	0	0	.000	0	0	.000	0	0	.000	0	2	2	4.8	1	0	0	1	1	0	0	6.0
UTAH	12/08/12	*	31	1	6	.167	0	1	.000	0	2	.000	3	6	9	5.2	4	0	0	0	0	2	2	5.6
at Weber State	12/15/12	*	8	0	0	.000	0	0	.000	0	0	.000	0	2	2	4.9	4	0	1	0	0	0	0	5.0
EASTERN NM	12/18/12		13	2	3	.667	0	0	.000	2	2	1.000	2	1	3	4.7	2	0	0	0	0	0	6	5.1
at Baylor	12/21/12		10	0	0	.000	0	0	.000	0	0	.000	0	2	2	4.5	1	0	0	0	0	0	0	4.7
NORTHERN ARIZONA	12/27/12	*	13	1	3	.333	0	0	.000	0	0	.000	0	4	4	4.5	0	0	1	1	0	0	2	4.5
vs. Virginia Tech	12/29/12	*	24	3	5	.600	0	1	.000	4	5	.800	1	2	3	4.4	2	0	1	0	0	0	10	4.9
LMU	01/03/13	*	27	3	5	.600	0	0	.000	1	2	.500	8	4	12	4.9	1	0	2	2	0	2	7	5.0
at San Francisco	01/05/13	*	35	3	4	.750	0	0	.000	0	1	.000	4	6	10	5.2	1	0	0	2	0	0	6	5.1
PEPPERDINE	01/10/13	*	19	0	3	.000	0	0	.000	0	0	.000	4	1	5	5.2	0	0	0	0	0	0	0	4.8
at Santa Clara	01/12/13	*	33	2	5	.400	1	1	1.000	0	0	.000	3	2	5	5.2	1	0	2	1	0	2	5	4.8
SAINT MARY'S	01/16/13	*	18	1	1	1.000	1	1	1.000	0	0	.000	1	1	2	5.0	2	0	2	0	0	1	3	4.7
SAN DIEGO	01/19/13	*	10	1	1	1.000	0	0	.000	1	2	.500	0	1	1	4.8	4	0	1	0	0	0	3	4.6
at Gonzaga	01/24/13	*	18	5	6	.833	0	1	.000	4	6	.667	0	1	1	4.6	4	0	0	0	0	0	14	5.0
at Portland	01/26/13	*	27	3	4	.750	0	0	.000	0	0	.000	4	1	5	4.6	3	0	2	1	0	0	6	5.1
at Pepperdine	01/31/13	*	10	0	1	.000	0	0	.000	0	0	.000	0	2	2	4.5	1	0	0	0	0	0	0	4.9
SANTA CLARA	02/02/13		24	5	7	.714	0	0	.000	4	4	1.000	4	2	6	4.6	4	0	1	0	0	1	14	5.3
at San Diego	02/07/13	*	9	0	0	.000	0	0	.000	0	0	.000	0	0	0	4.4	2	0	2	0	0	0	0	5.0
SAN FRANCISCO	02/09/13	*	23	2	3	.667	0	0	.000	2	2	1.000	3	3	6	4.5	2	0	1	1	0	1	6	5.1
PORTLAND	02/16/13		12	0	1	.000	0	0	.000	0	0	.000	1	0	1	4.3	2	0	1	0	0	0	0	4.9
UTAH STATE	02/19/13		13	0	1	.000	0	0	.000	2	2	1.000	1	1	2	4.3	1	0	0	1	0	1	2	4.8
at Saint Mary's	02/21/13		1	0	0	.000	0	0	.000	0	0	.000	0	0	0	4.1	1	0	0	1	0	0	0	4.6
GONZAGA	02/28/13		1	0	0	.000	0	0	.000	0	0	.000	0	0	0	4.0	0	0	0	0	0	0	0	4.5
at Loyola Marymount	03/02/13		19	1	2	.500	0	0	.000	2	2	1.000	1	3	4	4.0	4	0	1	1	0	1	4	4.5
vs. San Diego	03/08/13		6	1	1	1.000	0	0	.000	0	0	.000	1	0	1	3.9	2	0	0	0	0	0	2	4.4
WASHINGTON	03/19/13	DNP																						
MERCER	03/25/13	DNP																						
at Southern Miss	03/27/13																							
Totals		22	592	55	97	.567	2	6	.333	28	39	.718	60	64	124	3.9	68	0	21	21	7	13	140	4.4

CAREE	R STA	TIST	ICS (A	LL G	AME	S)																			
Year	GP	GS	Min	Avg	FG	FGA	Pct	3FG	FGA	Pct	FT	FTA	Pct	Off	Def	TR	Avg	PF	FO	Α	TO	Blk	Stl	Pts	Avg
2011-12	28	0	197	7.0	9	23	.391	1	5	.200	14	23	.609	16	22	38	1.4	21	0	12	12	3	4	33	1.2
2012-13	32	22	592	18.5	55	97	.567	2	6	.333	28	39	.718	60	64	124	3.9	68	0	21	21	7	13	140	4.4
TOTAL	60	22	789	13.2	64	120	.533	3	11	.273	42	62	.677	76	86	162	2.7	89	0	33	33	10	17	173	2.9

CAREE	RSIA	IIISII	ics (c	ONF	EKEN	ICE G	AME	5)																	
Year	GP	GS	Min	Avg	FG	FGA	Pct	3FG	FGA	Pct	FT	FTA	Pct	Off	Def	TR	Avg	PF	FO	Α	TO	Blk	StI	Pts	Avg
2011-12	13	0	63	4.8	0	4	.000	0	1	.000	10	14	.714	6	4	10	0.8	7	0	3	2	3	2	10	8.0
2012-13	16	11	286	17.9	26	43	.605	2	3	.667	14	19	.737	33	27	60	3.8	32	0	15	9	0	8	68	4.3
TOTAL	29	11	349	12.0	26	47	.553	2	4	.500	24	33	.727	39	31	70	2.4	39	0	18	11	3	10	78	2.7



BYU BASKETBALL BROCK ZYLSTRA

13 - BROCK ZYLSTRA

6-6 • 210 • SENIOR • GUARD • LA VERNE, CALIF, (BONITA HS)

2012-13 SEASON - PPG: 7.3 RPG: 3.9 APG: 2.0 SPG: 1.0 BPG: 0.2 FG%: .420 3FG%: .350 FT%: .733

Last Time Out

• Contributed 14 points, 6 rebounds, 2 assists and 1 steal and hit 4 of 8 threes vs. Mercer in the NIT 2nd Round

In 2012-13

- Has hit a three in 23 of 34 games including 2+ threes in 13 games
- Has scored in double figures 11 times, including 6 in WCC action
- · Scored season-high points in both meetings with San Francisco 16 points on the road and 18 at home
- Totaled 15 points and 3 assists and hit 3 of 4 from three at Santa Clara
- Totaled 8 points, 8 rebounds, 3 assists and 2 steals vs. Santa Clara
- Against Tennessee State posted 11 points, 4 rebounds and 1 assist and hit 2 threes

In 2011-12

- Received the Most Improved Player Award at the team banquet and Bronze Honors on the WCC Commissioner's Honor Roll
- Posted season highs of 26 points, 9 rebounds, 5 assists and 4 steals

Other

- Parents are Dave and Maxine Zylstra
- Wife's name is Sarah and they have a daughter, Sophia

2012-13 GAM	E-BY-G	AM	<u> </u>																					
Opponent	Date	GS	Min	FG	FGA	Pct	3FG	FGA	Pct	FT	FTA	Pct	Off	Def	TR	Avg	PF	F0	Α	TO	Blk	Stl	Pts	Avg
TENNESSEE STATE	11/09/12	*	22	4	7	.571	2	4	.500	1	1	1.000	0	4	4	4.0	2	0	1	1	0	0	11	11.0
GEORGIA STATE	11/13/12	*	16	3	7	.429	2	5	.400	0	0	.000	0	2	2	3.0	3	0	1	1	0	1	8	9.5
vs. Florida State	11/16/12	*	31	3	10	.300	2	5	.400	2	2	1.000	1	2	3	3.0	3	0	4	0	0	4	10	9.7
vs. Notre Dame	11/17/12	*	35	4	9	.444	2	4	.500	0	0	.000	0	4	4	3.3	3	0	3	2	0	0	10	9.8
UTSA	11/21/12	*	32	2	5	.400	1	3	.333	0	0	.000	0	5	5	3.6	0	0	3	0	0	1	5	8.8
CS NORTHRIDGE	11/24/12	*	36	4	9	.444	2	5	.400	4	5	.800	0	7	7	4.2	4	0	5	2	1	2	14	9.7
vs. Montana	11/28/12	*	28	3	6	.500	2	5	.400	0	0	.000	1	4	5	4.3	4	0	2	1	0	1	8	9.4
at Iowa State	12/01/12	*	28	3	8	.375	1	5	.200	1	2	.500	1	2	3	4.1	2	0	2	1	0	2	8	9.3
UTAH	12/08/12	*	21	0	6	.000	0	4	.000	0	0	.000	0	5	5	4.2	1	0	1	3	0	0	0	8.2
at Weber State	12/15/12		11	0	2	.000	0	1	.000	0	0	.000	1	1	2	4.0	0	0	0	1	0	0	0	7.4
EASTERN NM	12/18/12		11	2	3	.667	1	1	1.000	1	2	.500	0	2	2	3.8	0	0	0	0	0	0	6	7.3
at Baylor	12/21/12		11	1	1	1.000	0	0	.000	0	0	.000	0	0	0	3.5	3	0	0	0	0	0	2	6.8
NORTHERN ARIZONA	12/27/12	*	19	2	4	.500	0	1	.000	2	3	.667	2	2	4	3.5	1	0	2	0	1	3	6	6.8
vs. Virginia Tech	12/29/12	*	17	1	5	.200	0	2	.000	0	0	.000	2	2	4	3.6	1	0	4	1	0	0	2	6.4
LMU	01/03/13	*	13	1	5	.200	0	3	.000	2	2	1.000	0	3	3	3.5	2	0	0	2	0	0	4	6.3
at San Francisco	01/05/13	*	34	6	8	.750	3	4	.750	1	2	.500	1	6	7	3.8	2	0	1	1	1	2	16	6.9
PEPPERDINE	01/10/13	*	27	2	7	.286	0	4	.000	1	2	.500	0	4	4	3.8	2	0	6	1	0	3	5	6.8
at Santa Clara	01/12/13	*	23	6	8	.750	3	4	.750	0	0	.000	0	2	2	3.7	4	0	3	0	0	0	15	7.2
SAINT MARY'S	01/16/13	*	33	2	2	1.000	2	2	1.000	0	0	.000	0	4	4	3.7	0	0	3	2	1	0	6	7.2
SAN DIEGO	01/19/13	*	29	4	8	.500	1	4	.250	1	2	.500	2	5	7	3.9	0	0	4	2	0	2	10	7.3
at Gonzaga	01/24/13	*	20	1	6	.167	1	2	.500	3	3	1.000	1	3	4	3.9	2	0	1	1	0	1	6	7.2
at Portland	01/26/13	*	24	2	6	.333	1	4	.250	0	0	.000	0	3	3	3.8	5	1	3	2	0	2	5	7.1
at Pepperdine	01/31/13	*	25	0	3	.000	0	3	.000	0	0	.000	0	2	2	3.7	2	0	1	2	0	0	0	6.8
SANTA CLARA	02/02/13	*	32	3	4	.750	1	1	1.000	1	2	.500	0	8	8	3.9	1	0	3	0	0	2	8	6.9
at San Diego	02/07/13	*	28	0	7	.000	0	4	.000	0	0	.000	2	4	6	4.0	4	0	2	2	0	0	0	6.6
SAN FRANCISCO	02/09/13	*	31	6	12	.500	2	6	.333	4	4	1.000	0	3	3	4.0	2	0	1	0	0	1	18	7.0
PORTLAND	02/16/13	*	25	3	6	.500	1	3	.333	2	2	1.000	0	6	6	4.0	2	0	0	2	0	1	9	7.1
UTAH STATE	02/19/13	*	20	4	6	.667	2	4	.500	0	1	.000	1	2	3	4.0	4	0	1	1	0	1	10	7.2
at Saint Mary's	02/21/13	*	25	2	3	.667	1	2	.500	1	2	.500	0	0	0	3.9	2	0	1	0	0	1	6	7.2
GONZAGA	02/28/13	*	34	3	8	.375	3	5	.600	1	2	.500	2	3	5	3.9	1	0	2	2	0	0	10	7.3
at Loyola Marymount	03/02/13	*	27	3	7	.429	1	5	.200	1	2	.500	1	0	1	3.8	2	0	1	2	0	0	8	7.3
vs. San Diego	03/08/13	*	28	2	5	.400	0	2	.000	0	0	.000	0	4	4	3.8	5	1	1	1	0	0	4	7.2
WASHINGTON	03/19/13	*	32	1	4	.250	0	2	.000	2	2	1.000	0	4	4	3.8	2	0	3	1	0	2	4	7.1
MERCER	03/25/13	*	30	4	10	.400	4	8	.500	2	2	1.000	2	4	6	3.9	4	0	2	0	0	1	14	7.3
at Southern Miss	03/27/13																							
Totals		31	858	87	207	.420	41	117	.350	33	45	.733	20	112	132	3.9	75	2	67	37	4	33	248	7.3

2012-13 SEASON HIGHS 18, San Francisco - 2/9/13 1st H 13, at SCU - 1/12/13 2nd H 9, CSUN - 11/24/12 REB 8, Santa Clara - 2/2/13 6, Pepperdine - 1/10/13 AST STL 4, vs. Florida State - 11/16/12 1, 4 times, last vs. SMC - 1/16/13 BI K 6, 3 times, last vs. USF - 2/9/13 FGM FGA 12, USF - 2/9/13 3PM 4, vs. Mercer - 3/25/13 3PA 8, vs. Mercer – 3/25/13 4, CSUN - 11/24/12, USF - 2/9/13 FTM FTA 5, CSUN - 11/24/12

CAR	EER HIGHS
PTS	26, Buffalo – 12/20/11
REB	9, Portland – 2/25/12
AST	6, Pepperdine – 1/10/13
STL	4, 3 times, last vs. FSU - 11/16/12
BLK	1, 12 times, last vs. SMC - 1/16/13
FGM	9, Buffalo – 12/20/11
FGA	16, Buffalo – 12/20/11
3PM	6, vs. San Francisco – 1/7/12
3PA	10, Buffalo – 12/20/11
FTM	6, at Portland – 2/4/12
FTA	9, at Portland – 2/4/12

MISCELLANE	OUS	
	12-13	Career
Double-Figure PTS	11 (7-4)	20 (16-4)
20-plus Pts	0 (0-0)	4 (4-0)
Double-Figure REB	0 (0-0)	0 (0-0)
Double-Doubles	0 (0-0)	0 (0-0)
3-plus STL	3 (2-1)	6 (4-2)
3-plus BLK	0 (0-0)	0 (0-0)
3-plus 3-point FG	4 (3-1)	11 (10-1)
Scoring Leader	1 (0-1)	5 (4-1)
Rebound Leader	0 (0-0)	2 (2-0)
Assist Leader	2 (2-0)	3 (2-1)

CAREE	RSTA	TIST	ICS (A	ALL G	AME	S)																			
Year	GP	GS	Min	Avg	FG	FGA	Pct	3FG	FGA	Pct	FT	FTA	Pct	Off	Def	TR	Avg	PF	FO	Α	TO	Blk	Stl	Pts	Avg
2009-10	20	0	63	3.2	7	18	.389	0	3	.000	5	8	.625	2	11	13	0.7	4	0	2	4	1	1	19	1.0
2010-11	29	0	150	5.2	10	32	.313	6	22	.273	7	12	.583	5	19	24	0.8	13	0	9	4	0	8	33	1.1
2011-12	34	28	959	28.2	97	213	.455	50	133	.376	38	59	.644	32	115	147	4.3	60	0	64	48	7	40	282	8.3
2012-13	34	31	858	25.2	87	207	.420	41	117	.350	33	45	.733	20	112	132	3.9	75	2	67	37	4	33	248	7.3
TOTAL	117	59	2030	17.4	201	470	.428	97	275	.353	83	124	.669	59	257	316	2.7	152	2	142	93	12	82	582	5.0

CAREE	KSIA	IISII	CS (C	CONF	EKEN	ICE G	AME	5)																	
Year	GP	GS	Min	Avg	FG	FGA	Pct	3FG	FGA	Pct	FT	FTA	Pct	Off	Def	TR	Avg	PF	FO	Α	ТО	Blk	Stl	Pts	Avg
2009-10	8	0	24	3.0	3	7	.429	0	1	.000	2	4	.500	1	1	2	0.3	2	0	1	2	0	0	8	1.0
2010-11	11	0	40	3.6	2	7	.286	0	3	.000	3	7	.429	2	5	7	0.6	4	0	2	0	0	2	7	0.6
2011-12	15	9	426	28.4	41	88	.466	20	57	.351	20	33	.606	17	57	74	4.9	27	0	23	19	2	17	122	8.1
2012-13	16	16	430	26.9	44	100	.440	20	56	.357	18	25	.720	9	56	65	4.1	33	1	32	21	2	15	126	7.9
TOTAL	50	25	920	18.4	90	202	.446	40	117	.342	43	69	.623	29	119	148	3.0	66	1	58	42	4	34	263	5.3



BYU BASKETBALL ANSON WINDER



2012-13 SEASON HIGHS

10, at SCU - 1/12/13

2nd H 6, 3 times, last at Pepp - 1/31/13

4, at SCU - 1/12/13, SMC - 1/16/13

3, twice, last vs. Portland -2/16/133, at Pepperdine -1/31/13

4, at SCU - 1/12/13

1st H

REB

AST

STL

20 - ANSON WINDER

6-3 • 195 • SOPHOMORE • GUARD • LAS VEGAS, NEV. (BISHOP GORMAN HS)

2012-13 SEASON - PPG: 2.1 RPG: 1.1 APG: 0.5 SPG: 0.4 BPG: 0.1 FG%: .380 3FG%: .250 FT%: .636

Last Time Out

• Played 3 minutes, had 1 point and 1 rebound vs. Mercer in the NIT 2nd Round

In 2012-13

- Scored a season-high 10 points and grabbed a season-high 4 rebounds at Santa Clara
- Had four-straight games with 6 points against San Diego, Gonzaga, Portland and Pepperdine
- Had 6 points, 1 rebound, 2 assists and 2 steals at Gonzaga
- Had 10 points and 4 rebounds at Santa Clara
- · Had 6 points in 10 minutes vs. San Diego

In 2011-12

- Started 15 times and played in 34 games
- Posted season highs of 20 points, 4 rebounds, 9 assists, 4 steals and 2 blocks
- Was BYU's assist leader in 7 games, scored in double figures 5 times and had 3-plus steals 7 times

Other

- · Parents are Chuck Winder and Teresa Williams
- Also recruited by Nevada, SMU, Portland, UC Riverside and Idaho



BYUcougars.con

Opponent	Date	GS	Min	FG	FGA	Pct	3FG	FGA	Pct	FT	FTA	Pct	Off	Def	TR	Avg	PF	F0	Α	TO	Blk	Stl	Pts	Α
TENNESSEE STATE	11/09/12	DNP																						
GEORGIA STATE	11/13/12	DNP																						
vs. Florida State	11/16/12		1	0	0	.000	0	0	.000	0	0	.000	0	0	0	0.0	1	0	0	0	0	0	0	0
vs. Notre Dame	11/17/12	DNP																						
UTSA	11/21/12		2	0	0	.000	0	0	.000	1	2	.500	0	0	0	0.0	0	0	0	0	0	0	1	0
CS NORTHRIDGE	11/24/12		7	0	0	.000	0	0	.000	0	0	.000	0	0	0	0.0	0	0	0	0	0	0	0	0
vs. Montana	11/28/12		4	0	1	.000	0	1	.000	0	0	.000	0	0	0	0.0	0	0	0	0	0	0	0	0
at Iowa State	12/01/12		4	0	0	.000	0	0	.000	0	0	.000	1	1	2	0.4	1	0	0	0	0	0	0	C
UTAH	12/08/12		8	1	4	.250	0	2	.000	1	2	.500	0	1	1	0.5	0	0	0	0	0	0	3	(
at Weber State	12/15/12	DNP																						
EASTERN NM	12/18/12		14	1	4	.250	0	1	.000	1	2	.500	0	1	1	0.6	0	0	3	1	1	1	3	1
at Baylor	12/21/12		6	0	1	.000	0	0	.000	0	0	.000	0	0	0	0.5	0	0	0	0	0	0	0	(
NORTHERN ARIZONA	12/27/12		17	0	2	.000	0	2	.000	1	2	.500	0	3	3	0.8	2	0	2	1	0	1	1	(
vs. Virginia Tech	12/29/12		4	0	1	.000	0	0	.000	0	0	.000	0	1	1	0.8	2	0	1	1	0	0	0	(
LMU	01/03/13		4	2	2	1.000	0	0	.000	0	1	.000	0	0	0	0.7	0	0	0	0	0	2	4	1
at San Francisco	01/05/13		1	0	0	.000	0	0	.000	0	0	.000	1	0	1	0.8	1	0	0	1	0	0	0	
PEPPERDINE	01/10/13		5	1	2	.500	0	0	.000	0	0	.000	0	0	0	0.7	0	0	0	0	0	1	2	T
at Santa Clara	01/12/13		14	2	5	.400	0	0	.000	6	8	.750	1	3	4	0.9	2	0	0	0	1	1	10	
SAINT MARY'S	01/16/13		14	1	1	1.000	1	1	1.000	0	0	.000	0	4	4	1.1	1	0	1	0	0	0	3	T
SAN DIEGO	01/19/13		10	2	2	1.000	1	1	1.000	1	1	1.000	1	1	2	1.2	3	0	0	1	0	1	6	1
at Gonzaga	01/24/13		18	2	8	.250	1	4	.250	1	2	.500	1	0	1	1.2	2	0	2	0	0	2	6	:
at Portland	01/26/13		15	2	3	.667	0	1	.000	2	3	.667	1	2	3	1.3	2	0	1	1	0	1	6	
at Pepperdine	01/31/13		25	2	4	.500	2	3	.667	0	0	.000	0	1	1	1.3	2	0	1	0	0	3	6	T
SANTA CLARA	02/02/13	*	12	0	0	.000	0	0	.000	0	0	.000	0	0	0	1.2	1	0	0	0	0	0	0	
at San Diego	02/07/13		13	1	3	.333	0	1	.000	0	0	.000	0	1	1	1.2	3	0	0	0	0	0	2	
SAN FRANCISCO	02/09/13		6	0	0	.000	0	0	.000	2	2	1.000	0	0	0	1.1	1	0	0	0	0	0	2	t
PORTLAND	02/16/13		10	1	2	.500	0	1	.000	0	0	.000	0	0	0	1.1	0	0	3	0	0	0	2	T
UTAH STATE	02/19/13		11	0	0	.000	0	0	.000	4	6	.667	1	3	4	1.2	0	0	0	0	0	0	4	Ť
at Saint Mary's	02/21/13		4	0	0	.000	0	0	.000	0	0	.000	0	0	0	1.2	1	0	0	0	0	0	0	T
GONZAGA	02/28/13		7	1	3	.333	0	2	.000	0	0	.000	1	0	1	1.2	1	0	2	0	0	0	2	T
at Loyola Marymount	03/02/13		2	0	0	.000	0	0	.000	0	0	.000	0	0	0	1.1	1	0	0	1	0	0	0	Ť
vs. San Diego	03/08/13		4	0	2	.000	0	0	.000	0	0	.000	0	1	1	1.1	0	0	0	0	0	0	0	t
WASHINGTON	03/19/13		3	0	0	.000	0	0	.000	0	0	.000	0	0	0	1.1	0	0	0	1	0	0	0	T
MERCER	03/25/13		3	0	0	.000	0	0	.000	1	2	.500	0	1	1	1.1	0	0	0	0	0	0	1	t
at Southern Miss	03/27/13																							t
Totals		1	248	19	50	.380	5	20	.250	21	33	.636	8	24	32	1.1	27	0	16	8	2	13	64	t

CAREE	R STA	TIST	CS (A	ALL G	AME	S)																			
Year	GP	GS	Min	Avg	FG	FGA	Pct	3FG	FGA	Pct	FT	FTA	Pct	Off	Def	TR	Avg	PF	FO	Α	TO	Blk	Stl	Pts	Avg
2011-12	34	15	551	16.2	48	131	.366	25	84	.298	26	41	.634	3	50	53	1.6	40	0	57	32	3	35	147	4.3
2012-13	30	1	248	8.3	19	50	.380	5	20	.250	21	33	.636	8	24	32	1.1	27	0	16	8	2	13	64	2.1
TOTAL	64	16	799	12.5	67	181	.370	30	104	.288	47	74	.635	11	74	85	1.3	67	0	73	40	5	48	211	3.3

CAREE	R STA	TIST	CS (C	ONF	EREN	ICE G	AME	S)																	
Year	GP	GS	Min	Avg	FG	FGA	Pct	3FG	FGA	Pct	FT	FTA	Pct	Off	Def	TR	Avg	PF	FO	Α	TO	Blk	Stl	Pts	Avg
2011-12	16	7	238	14.9	23	62	.371	10	36	.278	11	14	.786	1	26	27	1.7	26	0	19	11	0	20	67	4.2
2012-13	16	1	160	10.0	17	35	.486	5	14	.357	12	17	.706	6	12	18	1.1	21	0	10	4	1	11	51	3.2
TOTAL	32	8	398	12.4	40	97	.412	15	50	.300	23	31	.742	7	38	45	1.4	47	0	29	15	1	31	118	3.7

BLK 1, ENMU – 12/18/12 FGM 2, 5 times, last at Pepp – 1/31/13 FGA 8, at Gonzaga – 1/24/13 3PM 2, at Pepperdine – 1/31/13 3PA 4, at Gonzaga – 1/24/13 FTM 6, at SCU – 1/12/13 FTA 8, at SCU – 1/12/13 CAREER HIGHS PTS 20 Buffelo – 12/20/11

CAR	EER HIGHS
PTS	20, Buffalo – 12/20/11
REB	6, at San Francisco – 2/16/12
AST	9, vs. Northern Arizona – 11/30/11
STL	4, vs. Nevada - 11/25/11
BLK	2, vs. Northern Arizona – 11/30/11
FGM	7, Buffalo – 12/20/11
FGA	9, vs. Nevada - 11/25/11
3PM	6, Buffalo – 12/20/11
3PA	7, twice, last, Pepperdine - 2/11/12
FTM	6, at SCU - 1/12/13
FTA	8, at SCU - 1/12/13

MISCELLANE	OUS	
	12-13	Career
Double-Figure PTS	1 (1-0)	6 (6-0)
20-plus Pts	0 (0-0)	1 (1-0)
Double-Figure REB	0 (0-0)	0 (0-0)
Double-Doubles	0 (0-0)	0 (0-0)
3-plus STL	1 (1-0)	8 (6-2)
3-plus BLK	0 (0-0)	0 (0-0)
3-plus 3-point FG	0 (0-0)	2 (2-0)
Scoring Leader	0 (0-0)	0 (0-0)
Rebound Leader	0 (0-0)	1 (1-0)
Assist Leader	0 (0-0)	7 (7-0)

BYU BASKETBALL CORY CALVERT



10, ENMU - 12/18/12

10, ENMU - 12/18/12

3, vs. VT - 12/29/12

4 FNMII - 12/18/12

2, ENMU - 12/18/12

3, NAU - 12/27/12

MISCELLANEOUS

Double-Figure PTS

Double-Figure REB

Double-Doubles

3-plus 3-point FG

Scoring Leader

Rebound Leader

Assist Leader

20-plus Pts

3-plus STL

3-plus BLK

5, vs. Washington - 3/19/13

3, vs. Washington - 3/19/13

6, vs. Washington – 3/19/13

5, vs. Washington - 3/19/13

2, 4 times, last vs. UW - 3/19/13

12-13

1 (1-0)

0(0-0)

0(0-0)

0(0-0)

0(0-0)

0(0-0)

0 (0-0)

0(0-0)

0(0-0)

0(0-0)

Career

1 (1-0)

0(0-0)

0(0-0)

0(0-0)

0(0-0)

0(0-0)

0 (0-0)

0 (0-0)

0(0-0)

0(0-0)

1, 5 times, last vs. UW - 3/19/13

PTS

1st H 2nd H

REB

AST

STL

BI K

FGM

FGA

3PM

3PA

FTM

FTA

23 - CORY CALVERT

6-3 • 185 • FRESHMAN • GUARD • PARKER, COLO, (CHAPARRAL HS)

2012-13 SEASON - PPG: 2.0 RPG: 0.8 APG: 0.6 SPG: 0.2 BPG: 0.0 FG%: .321 3FG%: .200 FT%: .677

Last Time Out

· Played 7 minutes, had 1 rebound and 1 assist vs. Mercer in the NIT 2nd Round

In 2012-13

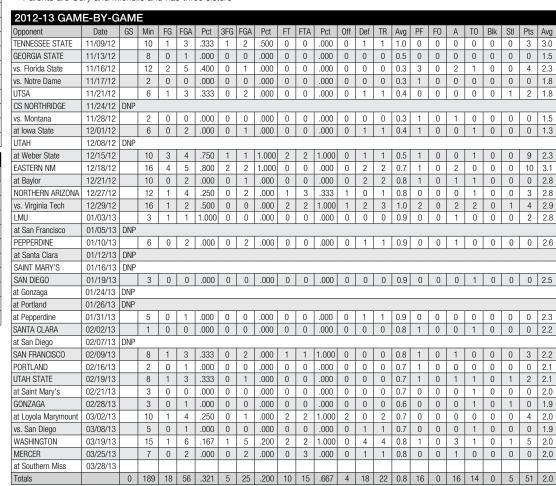
- Played 15 minutes against Washington and had 5 points, 4 rebounds, 3 assists and 1 steal
- Had 4 points and 2 rebounds at Loyola Marymount
- · Against Virginia Tech had 4 points, 3 rebounds, 2 assists and 1 steal
- Had his first double-figure point performance of the season against ENMU, tallying a carer-high 10 points and going 2 for 2 from the 3-point line
- Had 9 points on 3 of 4 shooting at Weber State

Before BYU

- Named the 2012 5A MVP in Colorado by the Denver Post and MaxPreps.com
- · Led Chaparral to the 2012 5A state title and a 25-3 record while averaging 22.3 points, 6.0 rebounds and 5.1 assists

Other

· Parents are Cory and Michelle and has three sisters



CAREE	R STA	ATIST	ICS (#	ALL G	AMES	S)																			
Year	GP	GS	Min	Avg	FG	FGA	Pct	3FG	FGA	Pct	FT	FTA	Pct	Off	Def	TR	Avg	PF	FO	Α	TO	Blk	Stl	Pts	Avg
2012-13	26	0	189	7.3	18	56	.321	5	25	.200	10	15	.667	4	18	22	0.8	16	0	16	14	0	5	51	2.0
2012-13	26	0	189	7.3	18	56	.321	5	25	.200	10	15	.667	4	18	22	0.8	16	0	16	14	0	5	51	2.0

CAREE	R STA	TIST	ics (c	CONF	EREN	ICE G	AME:	S)																	
Year	GP	GS	Min	Avg	FG	FGA	Pct	3FG	FGA	Pct	FT	FTA	Pct	Off	Def	TR	Avg	PF	FO	Α	ТО	Blk	Stl	Pts	Avg
2012-13	10	0	44	4.4	3	13	.231	0	5	.000	3	3	1.000	2	2	4	0.4	3	0	3	4	0	1	9	0.9
2012-13	10	0	44	4.4	3	13	.231	0	5	.000	3	3	1.000	2	2	4	0.4	3	0	3	4	0	1	9	0.9



BYU BASKETBALL NATE AUSTIN

2012-13 SEASON HIGHS

9, at Gonzaga - 1/24/13

6, at Baylor - 12/21/12

7, at Gonzaga - 1/24/13

3, at Iowa State - 12/1/12

3, at GU - 1/24/13, vs. UW - 3/19/13

4, twice, last at Gonzaga - 1/24/13

1, 3 times, last at Gonzaga - 1/24/13

2, 3 times, last at Gonzaga - 1/24/13

9, vs. USD - 1/19/13

4, ENMU - 12/18/12

7, vs. VT - 12/29/12

5, NAU - 12/27/12

6, NAU - 12/27/12

15, Weber State - 12/07/11

10, at Gonzaga - 2/23/12

3, at Iowa State - 12/01/12

7, Weber State - 12/07/11

8, Weber State - 12/07/11

5, NAU - 12/27/12

3, at GU - 1/24/13, vs. UW - 3/19/13

1. 10 times, last at Gonzaga - 1/24/13

2, 11 times, last at Gonzaga - 1/24/13

4, ENMU - 12/18/12

CAREER HIGHS

PTS

1st H 2nd H

REB

AST

STL

BI K

FGM

FGA

3PM

3PA

FTM

FTA

PTS

RFB

AST

STI

BLK

FGM

FGA

3PM

3PA

FTM

33 - NATE AUSTIN

6-11 • 230 • SOPHOMORE • FORWARD • ALPINE, UTAH (LONE PEAK HS)

2012-13 SEASON - PPG: 3.5 RPG: 4.3 APG: 0.5 SPG: 0.6 BPG: 0.5 FG%: .465 3FG%: .200 FT%: .568

Last Time Out

• Finished with 4 points, 7 rebounds, 1 assist and 1 block vs. Mercer in the NIT 2nd Round

In 2012-13

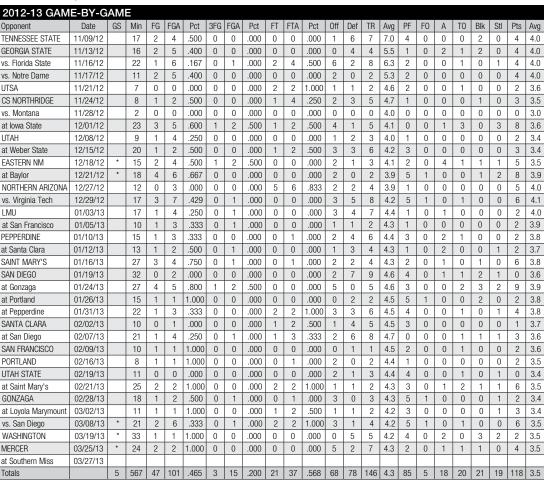
- · Has hit 9 of 14 from the field in the last 6 games
- Posted 4 points, 7 rebounds and 1 block vs. Washington
- · Had 9 points, 5 rebounds, 3 blocks and 2 steals at Gonzaga
- Posted 6 points and 8 rebounds vs. Virginia Tech
- · Had 8 points, 2 rebounds, 1 block and 2 steals at Baylor
- Tallied a season-high 8 points and hit his first 3-pointer of the season against lowa State

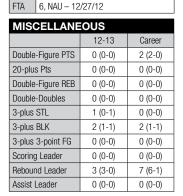
In 2011-12

- Played in every game and started 1 game
- Posted season highs of 15 points, 10 rebounds, 3 assists and 2 blocks
- Career-high 15 points came on 7 of 8 shooting vs. Weber State

Other

- Served a mission for The Church of Jesus Christ of Latter-day Saints in McAllen, Texas
- · Also recruited by Boise State and Utah State





CAREE	R STA	TIST	ICS (A	ALL G	AMES	S)																			
Year	GP	GS	Min	Avg	FG	FGA	Pct	3FG	FGA	Pct	FT	FTA	Pct	Off	Def	TR	Avg	PF	FO	Α	TO	Blk	Stl	Pts	Avg
2011-12	35	1	450	12.9	58	107	.542	7	23	.304	20	39	.513	53	79	132	3.8	95	6	19	20	15	9	143	4.1
2012-13	34	5	567	16.7	47	101	.465	3	15	.200	21	37	.568	68	78	146	4.3	85	5	18	20	21	19	118	3.5
TOTAL	69	6	1017	14.7	105	208	.505	10	38	.263	41	76	.539	121	157	278	4.0	180	11	37	40	36	28	261	3.8

CAREE	K SIA	IIISII	CS (C	JONE	EKEN	ICE G	AME	5)																	
Year	GP	GS	Min	Avg	FG	FGA	Pct	3FG	FGA	Pct	FT	FTA	Pct	Off	Def	TR	Avg	PF	FO	Α	ТО	Blk	Stl	Pts	Avg
2011-12	16	1	230	14.4	28	52	.538	2	10	.200	12	22	.545	33	36	69	4.3	48	4	9	8	5	5	70	4.4
2012-13	16	0	281	17.6	20	39	.513	1	8	.125	7	15	.467	29	39	68	4.3	41	2	8	9	10	9	48	3.0
TOTAL	32	1	511	16.0	48	91	.527	3	18	.167	19	37	.514	62	75	137	4.3	89	6	17	17	15	14	118	3.7



BYU BASKETBALL IAN HARWARD

2012-13 SEASON HIGHS

2, vs. VT - 12/29/12

1st H

2nd H

7, vs. Notre Dame - 11/17/12

7, vs. Notre Dame - 11/17/12

42 - IAN HARWARD

6-11 • 215 • FRESHMAN • CENTER • OREM, UTAH (OREM HS)

2012-13 SEASON - PPG: 1.0 RPG: 1.0 APG: 0.0 SPG: 0.1 BPG: 0.1 FG%: .333 3FG%: .000 FT%: .667

Last Time Out

· Played 1 minute vs. Mercer in the NIT 2nd Round

In 2012-13

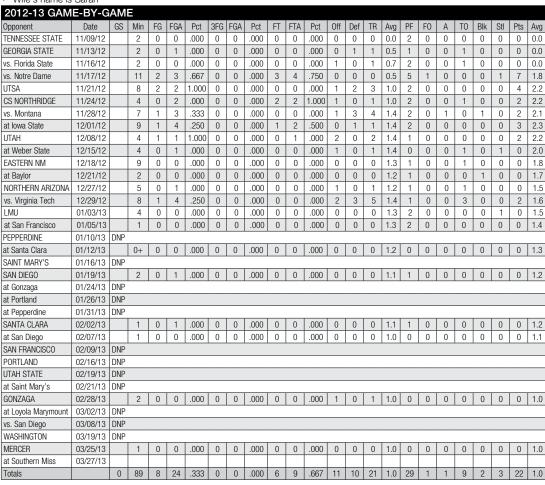
- Had 2 points and 5 rebounds vs. Virginia Tech
- Had 2 points, a career-best 4 rebounds and his first career block and first career assist vs. Montana
- · Scored 4 points and added a career-best 3 boards vs. UTSA
- Scored 7 points vs. Notre Dame on 2 of 3 shooting from the field and 3 of 4 shooting from the free throw line and added 1 steal
- Had 1 rebound vs. Florida State and 1 vs. Georgia State

Before BYU

- Helped Orem to a 15-7 record and averaged 14.0 points per game
- · Played for the Pump 'N Run AAU team run by John Palica and coached by O'Connor and Todd Phillips

Other

- Parents are Brad and Alice Harward
- Wife's name is Sarah





FTA	4, vs. Notre Dame – 11/17/12

MISCELLANE	OUS	
	12-13	Career
Double-Figure PTS	0 (0-0)	0 (0-0)
20-plus Pts	0 (0-0)	0 (0-0)
Double-Figure REB	0 (0-0)	0 (0-0)
Double-Doubles	0 (0-0)	0 (0-0)
3-plus STL	0 (0-0)	0 (0-0)
3-plus BLK	0 (0-0)	0 (0-0)
3-plus 3-point FG	0 (0-0)	0 (0-0)
Scoring Leader	0 (0-0)	0 (0-0)
Rebound Leader	0 (0-0)	0 (0-0)
Assist Leader	0 (0-0)	0 (0-0)

CAREE	R STA	TIST	ICS (A	ALL G	AME:	S)																			
Year	GP	GS	Min	Avg	FG	FGA	Pct	3FG	FGA	Pct	FT	FTA	Pct	Off	Def	TR	Avg	PF	FO	Α	TO	Blk	Stl	Pts	Avg
2012-13	22	0	89	4.0	8	24	.333	0	0	.000	6	9	.667	11	10	21	1.0	29	1	1	9	2	3	22	1.0
2012-13	22	0	89	4.0	8	24	.333	0	0	.000	6	9	.667	11	10	21	1.0	29	1	1	9	2	3	22	1.0

CAREE	R STA	TIST	ics (c	CONF	EREN	ICE G	AME	S)																	
Year	GP	GS	Min	Avg	FG	FGA	Pct	3FG	FGA	Pct	FT	FTA	Pct	Off	Def	TR	Avg	PF	FO	Α	ТО	Blk	Stl	Pts	Avg
2012-13	7	0	11	1.6	0	2	.000	0	0	.000	0	0	.000	1	0	1	0.1	6	0	0	0	0	1	0	0.0
2012-13	7	0	11	1.6	0	2	.000	0	0	.000	0	0	.000	1	0	1	0.1	6	0	0	0	0	1	0	0.0



Scan for Harward's bio on

BYU BASKETBALL BRONSON KAUFUSI



44 - BRONSON KAUFUSI

6-7 • 260 • FRESHMAN • FORWARD • PROVO, UTAH (TIMPVIEW HS)

2012-13 SEASON - PPG: 1.2 RPG: 1.7 APG: 0.1 SPG: 0.3 BPG: 0.2 FG%: .643 3FG%: .000 FT%: .273

Last Time Out

· Contributed 2 points and 3 rebounds vs. Mercer in the NIT 2nd Round

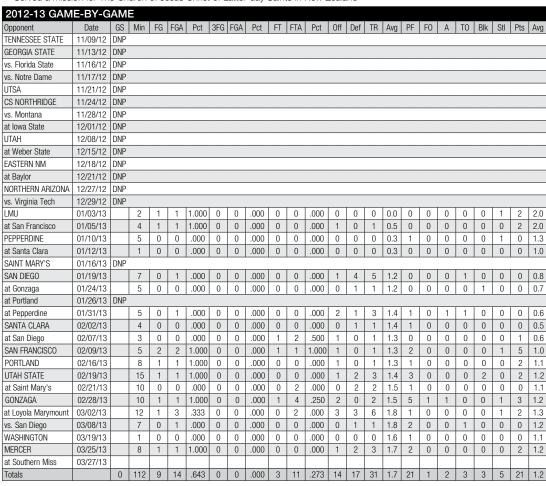
In 2012-13

- · Grabbed a season-high 6 rebounds at LMU in the final regular season game of the year
- · Had 2 points and 1 steal in his collegiate basketball debut vs. LMU
- · Scored a season-high 5 points against San Francisco

Before BYU

- · Played basketball and football at Timpview High School
- Averaged 16.5 points per game as a sophomore and 15.0 points per game as a junior

- · Parents are Steve (an assistant coach on the BYU football team) and Michelle and has four siblings
- Also plays for the BYU football team
- Registered 23 tackles, 5.5 tackles for loss, 4.5 sacks, 1 pass breakup and 1 fumble recovery as a freshman in 2012
- Served a mission for The Church of Jesus Christ of Latter-day Saints in New Zealand





MISCELLANE	OUS	
	12-13	Career
Double-Figure PTS	0 (0-0)	0 (0-0)
20-plus Pts	0 (0-0)	0 (0-0)
Double-Figure REB	0 (0-0)	0 (0-0)
Double-Doubles	0 (0-0)	0 (0-0)
3-plus STL	0 (0-0)	0 (0-0)
3-plus BLK	0 (0-0)	0 (0-0)
3-plus 3-point FG	0 (0-0)	0 (0-0)
Scoring Leader	0 (0-0)	0 (0-0)
Rebound Leader	0 (0-0)	0 (0-0)
Assist Leader	0 (0-0)	0 (0-0)

CAREE	RSTA	TIST	ICS (A	ALL G	AME	S)																			
Year	GP	GS	Min	Avg	FG	FGA	Pct	3FG	FGA	Pct	FT	FTA	Pct	Off	Def	TR	Avg	PF	FO	Α	TO	Blk	Stl	Pts	Avg
2012-13	18	0	112	6.2	9	14	.643	0	0	.000	3	11	.273	14	17	31	1.7	21	1	2	3	3	5	21	1.2
2012-13	18	0	112	6.2	9	14	.643	0	0	.000	3	11	.273	14	17	31	1.7	21	1	2	3	3	5	21	1.2

CAREE	R STA	TIST	ics (c	CONF	EREN	ICE G	AME	S)																	
Year	GP	GS	Min	Avg	FG	FGA	Pct	3FG	FGA	Pct	FT	FTA	Pct	Off	Def	TR	Avg	PF	FO	Α	ТО	Blk	Stl	Pts	Avg
2012-13	14	0	81	5.8	7	11	.636	0	0	.000	3	11	.273	12	12	24	1.7	13	1	2	2	1	5	17	1.2
2012-13	14	0	81	5.8	7	11	.636	0	0	.000	3	11	.273	12	12	24	1.7	13	1	2	2	1	5	17	1.2



BYU BASKETBALL THE LAST TIM

5 players scored in double figures 2/9/13 vs. San Francisco, 99-76 L, Zylstra - 18, Haws - 16, Davies - 13, Cusick - 12, Carlino - 10

6 players scored in double figures
12/7/11 vs. Weber State, 94-66 W, Hartsock - 19, Austin - 15, Abouo - 15, Rogers - 15, Zylstra - 15, Davies - 11

No players scored in double figures at Air Force, 39-70 I

One player recorded a double-double

Brandon Davies, 26 points, 10 rebounds

Two players recorded a double-double

at Gonzaga Brandon Davies, 23 points, 10 rebounds Charles Abouo, 10 points, 10 rebounds

Two double-digit rebounders

at Gonzaga
Davies, Abouo and Austin - 10 rebounds

Six players had 5 or more rebounds 1/1/11 vs. Fresno Pacific, C. Collinsworth-8, Rogers-5, Emery-5, Hartsock-5, Abouo-5, Davies-5

vs. Chicago State, Abouo-8, K. Collinsworth-7, Rogers-7, Anderson-6, C. Collinsworth-6, Davies-6

Four players had 9 or more rebounds

vs. Seton Hall, Cummard-12, Plaisted-9 Young-9, Ainge-9

Two players fouled out

vs. Gonzaga Nate Austin, Bronson Kaufusi

Three or more players fouled out

vs. Wake Forest Chris Miles, Gavin MacGregor, Charles Abouo

A BYU player received a technical foul 3/2/13 at LMU, Craig Cusick

An opponent player received a technical foul 2/21/13 at Saint Mary's, Brad Waldow & Mitchell Young

BYU Coach received a technical foul 3/8/12 vs. Gonzaga - Dave Rose

An opponent Coach received a technical foul 1/19/13 vs. San Diego, Bill Grier

A BYU player ejected from a game 11/23/02 vs. Kansas State

Travis Hansen (2 technical fouls)

An opponent player ejected from a game 1/30/10 vs. Utah - Marshall Henderson (flagrant foul)

A coach ejected from the game
11/30/05 vs. Lamar (at Delta Center)
Lamar coach Billy Tubbs (2 technical fouls)

AT LEAST two players scored 20+ points 3/25/13 vs. Mercer, Brandon Davies 26, Tyler Haws 24

Three players scored 20+ points 3/19/13 vs. Washington, Haws 37, Davies 22, Carlino 20

Four players scored 20+ points
1/13/79 vs. UNM, D. Ainge-27, Scott Runia-25,
Devin Durrant-20, Alan Taylor-20

Two players scored 25+ points
3/18/10 vs. Florida-NCAA 1st Round
Jimmer Fredette 37, Michael Loyd, Jr. 26

A player scored 30+ points 3/19/13 vs. Washington, 7

vs. Washington, Tyler Haws, 37

A player attempted 20 or more field goals 1/5/13 at San Francisco, Tyler Haws, 20

A player with 5 or more steals 1/5/13 at San Francisco, Matt Carlino, 5

A player had double-digit assists 11/13/12 vs. Tennessee State, Matt Carlino, 10

A player made double-digit free throws 3/25/13 vs. Mercer, Brandon Davies (10-11)

A player shot 100% at the free throw line (min. 8 atts) 3/2/13 at LMU, Tyler Haws (14-14)

A player shot 100% from the floor (min. 5 atts) 1/7/12 vs. San Francisco, Brock Zylstra (8-8)

A player shot 100% on threes (min. 3 atts) 1/7/12 vs. San Francisco, Brock Zylstra (6-6)

Did not make a three 11/22/96 vs. CS Fullerton (0-9)

Last time opponent did not make a three 2/2/08 at Wyoming (0-15)

BYU had six or fewer turnovers

BYU committed 25-plus turnovers vs. Pepperdine, 86-67 W (29)

BYU committed 11 or less team fouls in a game

at Pepperdine, 11

BYU scored 90 points 2/2/13 vs. Santa Clara, 96-79 W

BYU scored 100 points

vs. Wyoming, 102-78 W

BYU scored 110 points 12/22/09 vs. Nevada 110-104 W

BYU scored less than 50 points in a game 1/15/08 at UNLV 41-70 L

Held opponent to less than 50 points in a game 12/10/11 at Utah 61-42 W

BYU scored less than 40 points in a game 2/21/05 at Air Force 39-70 L

Held opponent to less than 40 points in a game 11/23/10 vs. Mississippi Valley State 83-36 W

Shot 60% from the field 3/6/10 at TCU, (.623), 38-61

Opponent shot 60% from the field 12/22/05 at Utah State, (.600), 36-60

Shot 70% from the field in a half

Did not miss a 2-point FG attempt in a half 2/23/04 vs. Air Force, 13-13 inside the arc, (14-17, .824

overall)

Shot less than 30% from the field

at Air Force, (.280), 14-50

Shot 100% from the free throw line

Shot 90% from the free throw line (at least 10 attempts) 12/15/12 vs. Weber State, (.900), 18-20

Shot less than 50% from the free throw line 11/20/08 vs. North Florida, (.400), 4-10

Shot 60% on 3-pointers 1/7/12 vs. San Francisco, (.632), 12-19

Shot 70% on 3-pointers vs. New Mexico, (.813), 13-16

Opponent scored less than 20 points in the 1st half 12/10/11 at Utah, 17 (25-17, 61-42 W)

Opponent scored less than 20 points in the 2nd half 1/10/13 vs. Pepperdine, 16 (46-16, 76-51 W)

BYU scored less than 20 points in the 1st half 2/21/05 at Air Force, 13 (BYU trailed 13-37)

BYU scored less than 20 points in the 2nd half

Opponent scored 50 or more points in a half 2/9/13 vs. San Francisco, 60 (second half)

BYU scored 50 or more points in the first half 12/29/12 vs. Virginia Tech, 56

BYU scored 50 or more points in the second half 3/19/13 vs. Washington, 57

BYU scored 60 or more points in the first half 11/20/10 vs. Chicago State, 60

BYU scored 60 or more points in the second half

vs. Nevada, 6

Won by 50 or more points (largest margin ever)

12/22/06 vs. W. Oregon (62) 102-40

Won by 50 or more points 11/23/10 vs. Mississippi Valley State (50) 86-36

Won by 40 or more points 1/3/13 vs. LMU (41) 92-51

Won by 30 or more points 1/3/13 vs. LMU (41) 92-51

Won by 25 or more points vs. Pepperdine (25) 76-51

Lost by 35-plus points 11/22/04 vs. North Carolina (36) 86-50

Lost by 30-plus points 2/21/05 at Air Force (31) 39-70

Lost by 25-plus points

at UNLV (29) 70-41

Played an overtime game

vs. Florida, 74-83 (OT)

Won in single overtime 2/26/08 at New Mexico, 70-69

Lost in overtime 3/24/11 vs. Fl vs. Florida, 74-83 (OT)

Played a double OT game 11/26/10 vs. South Florida, 77-75 (2OT)

Played a triple OT game 2/28/98 at UTEP 76-75 W (3OT)

Won 15-straight games 2009-10 (15)

Won 10-straight games 2010-11 (10)

Lost 3-straight games

Lost 3-straight games 2004-05 (three times) last time - @ New Mexico, @ Air Force, @ Utah

Lost 4-straight games 2004-05 @ New Mexico, @ Air Force, @ Utah, UNLV

Lost 5-straight games 2004-05 @ UNM, @ AFA, @ Utah, UNLV, vs. UNM (at MWC)

Lost 9-straight games

Lost 10-straight games

1996-97 (21) - school record

Played an NCAA tournament game 3/15/12 vs. Marquette-NCAA 2nd Round, 68-88

Won an NCAA Tournament game 3/13/12 vs. lona-NCAA 1st Round, 78-72

 Won two NCAA Tournament games

 1980-81
 Princeton 60-51, UCLA 78-55, Notre Dame

 51-50, then lost to Virginia 60-74

 2010-11
 Wofford 74-66, Gonzaga 89-67

Won three NCAA Tournament games
1980-81 Princeton 60-51, UCLA 78-55, Notre Dame
51-50, then lost to Virginia 60-74

Played in the NIT 3/25/13 vs. Me vs. Mercer, 90-71W

Won an NIT game 3/25/13 vs. Mercer 90-71 W

Won two NIT games 2012-13 Washington, 90-79 and Mercer 90-79

Won three NIT games 1965-66 NIT CHAMPIONS 1950-51 NIT CHAMPIONS

Won a conference tournament 2000-01

Won a regular season conference title

Won a conference regular season outright

Defeated a ranked team 2/2/12 vs. Gonzaga (24/RV), 83-73

Defeated a ranked team at home vs. Gonzaga (24/RV), 83-73

Defeated a ranked team on the road 2/26/11 at SDSU (6/4), 80-67

Was ranked in the top 25 AP Poll Ranked 10th

Was ranked in the top 25 Coaches Poll 3/29/11 Ranked 13th

Finished season ranked in the top 25 polls 10th (AP), 13th (Coache

Official Basketball Box Score -- Game Totals -- Final Statistics Tennessee State vs BYU

11/09/12 7:05 pm at Provo, Utah, Marriott Center

Tennessee State 66 • 0-1, 0-0 OVC

			Total	3-Ptr		Rel	boun	ds							
##	Player		FG-FGA	FG-FGA	FT-FTA	Off	Def	Tot	PF	TP	Α	TO	Blk	Stl	Min
01	THORNTON, Kellen	*	9-18	2-5	0-0	4	4	8	2	20	1	3	0	1	31
02	MILLER, Patrick	*	3-10	2-3	4-4	0	4	4	4	12	9	3	0	3	33
04	RHETT, M.J.	*	1-3	0-0	3-5	3	5	8	3	5	0	2	0	1	17
33	COVINGTON, Robert	*	2-12	0-2	5-6	1	4	5	5	9	1	1	2	2	19
45	CYPHERS, Jordan	*	2-8	1-4	2-3	0	1	1	2	7	0	3	2	1	25
03	BUTCHER, Kharon		1-6	1-4	0-0	1	2	3	4	3	2	0	0	0	21
05	HARRIS, Jay		0-0	0-0	0-2	1	0	1	3	0	1	3	0	0	13
22	FREDRICK, Tashan		0-0	0-0	0-0	0	1	1	0	0	0	0	0	0	6
24	McCLUNG, Devante		1-2	0-0	0-1	0	2	2	1	2	0	2	0	0	10
32	WELLIAN, Chaed		0-2	0-1	0-0	0	0	0	0	0	0	0	0	0	5
44	GREEN, Michael		4-7	0-2	0-2	2	2	4	0	8	1	0	0	0	20
	Team					2	1	3							
	Totals	T	23-68	6-21	14-23	14	26	40	24	66	15	17	4	8	200

FG % 1st Half: 10-26 38.5% 2nd half: 13-42 31.0% Game: 23-68 33.8% 3FG % 1st Half: 4-11 36.4% 2nd half: 21-10 20.0% Game: 6-21 28.6% FT % 1st Half: 4-7 57.1% 2nd half: 10-16 62.5% Game: 14-23 60.9%

Deadball Rebounds 3

BYU 81 • 1-0, 0-0 WCC

			Total	3-Ptr		Rel	oun	ds							
##	Player		FG-FGA	FG-FGA	FT-FTA	Off	Def	Tot	PF	TP	Α	TO	Blk	Stl	Min
00	DAVIES, Brandon	*	7-9	0-0	2-4	0	7	7	4	16	3	5	4	2	31
03	HAWS, Tyler	*	7-15	0-2	8-9	0	4	4	1	22	1	1	0	0	30
10	CARLINO, Matt	*	3-6	0-3	3-4	0	5	5	2	9	10	4	0	1	30
12	SHARP, Josh	*	3-5	0-0	1-2	1	2	3	3	7	1	3	2	0	26
13	ZYLSTRA, Brock	*	4-7	2-4	1-1	0	4	4	2	11	1	1	0	0	22
01	DELGADO, Raul		0-0	0-0	0-0	0	0	0	0	0	0	0	0	1	5
02	CUSICK, Craig		2-4	1-1	1-5	0	4	4	0	6	4	3	0	0	22
05	AMBROSINO, Agustin		1-2	1-2	0-0	0	0	0	1	3	0	0	0	0	5
23	CALVERT, Cory		1-3	1-2	0-0	0	1	1	0	3	0	0	0	0	10
33	AUSTIN, Nate		2-4	0-0	0-0	1	6	7	4	4	0	0	2	0	17
42	HARWARD, Ian		0-0	0-0	0-0	0	0	0	2	0	0	0	0	0	2
	Team					1	4	5							
	Totals		30-55	5-14	16-25	3	37	40	19	81	20	17	8	4	200

FG % 1st Half: 14-29 48.3% 2nd half: 16-26 61.5% Game: 30-55 54.5% 3FG % 1st Half: 2-9 22.2% 2nd half: 3-5 60.0% Game: 5-14 35.7% FT % 1st Half: 4-5 80.0% 2nd half: 12-20 60.0% Game: 16-25 64.0%

Officials: James Giron, Marc Beasley, Jeffrey Kent Technical fouls: Tennessee State-None. BYU-None Attendance: 16283

Score by periods	1st	2nd	Total
Tennessee State	28	38	66
BYU	34	47	81

Last FG - TSU 2nd-01:13, BYU 2nd-00:49. Largest lead - TSU by 5 1st-12:52, BYU by 19 2nd-02:07.

7/0 Chance Break Bench 17 11 2 13 17 2 18 16

Score tied - 5 times. Lead changed - 8 times.

Official Basketball Box Score -- Game Totals -- Final Statistics Georgia State vs BYU 11/13/12 7:05 pm at Provo, Utah, Marriott Center

Georgia State 62 • 0-2

			Total	3-Ptr		Ret	ooun	ids							
##	Player		FG-FGA	FG-FGA	FT-FTA	Off	Def	Tot	PF	TP	Α	TO	Blk	StI	Min
12	White, Devonta	*	5-17	0-6	4-4	1	4	5	0	14	3	5	0	3	36
22	Hunter, R.J.	*	2-9	0-5	8-9	2	5	7	1	12	2	2	1	2	34
23	Atkins, Manny	*	9-18	3-6	0-0	2	6	8	2	21	1	1	0	3	36
33	Crider, Markus	*	0-0	0-0	0-0	0	1	1	1	0	0	2	0	0	13
45	Burguillos, Denny	*	4-6	0-0	1-2	3	3	6	4	9	0	0	1	1	28
02	Green, Ryann		0-1	0-1	0-0	0	0	0	0	0	0	0	0	0	1
20	Travers, David		0-0	0-0	0-0	0	0	0	0	0	1	0	0	1	3
21	Solomon, Cameron		0-3	0-0	0-0	1	0	1	0	0	0	2	0	0	5
25	Richardson, Rashaad		3-9	0-4	0-0	0	2	2	4	6	2	1	0	3	32
31	Shipes, T.J.		0-2	0-0	0-0	1	0	1	2	0	0	1	0	0	8
50	Vincent, James		0-0	0-0	0-0	1	0	1	0	0	0	0	1	0	4
	Team					0	1	1							
	Totals		23-65	3-22	13-15	11	22	33	14	62	9	14	3	13	200

FG % 1st Half: 9-34 26.5% 2nd half: 14-31 45.2% Game: 23-65 35.4% 3F6 % 1st Half: 2-12 16.7% 2nd half: 1-10 10.0% Game: 3-22 13.6% FT% 1st Half: 6-6 10.00 2nd half: 7-9 7.8% Game: 13-15 86.7%

BYU 80 • 2-0

			TOLAI	3-PU		. Rei	Journ	us .							
##	Player		FG-FGA	FG-FGA	FT-FTA	Off	Def	Tot	PF	TP	Α	TO	Blk	Stl	Min
00	DAVIES, Brandon	*	10-14	0-0	8-10	2	7	9	3	28	3	3	3	2	29
03	HAWS, Tyler	*	8-12	4-6	2-2	1	6	7	0	22	5	4	0	2	32
10	CARLINO, Matt	*	5-8	1-2	0-0	0	4	4	1	11	7	4	0	4	32
12	SHARP, Josh	*	2-4	0-0	0-0	3	3	6	2	4	0	1	0	1	25
13	ZYLSTRA, Brock	*	3-7	2-5	0-0	0	2	2	3	8	1	1	0	1	16
01	DELGADO, Raul		0-1	0-1	0-0	1	3	4	2	0	1	0	0	0	10
02	CUSICK, Craig		1-5	1-4	0-0	0	1	1	1	3	2	1	0	2	23
05	AMBROSINO, Agustin		0-2	0-2	0-0	0	0	0	1	0	0	0	1	0	7
23	CALVERT, Cory		0-1	0-0	0-0	0	0	0	0	0	0	0	0	0	8
33	AUSTIN, Nate		2-5	0-0	0-0	0	4	4	1	4	2	1	2	0	16
42	HARWARD, Ian		0-1	0-0	0-0	0	1	1	1	0	0	1	0	0	2
	Team					1	2	3							
	Totals		31-60	8-20	10-12	8	33	41	15	80	21	16	6	12	200

Officials: Michael Reed, Gregory Nixon, Mark Cook Technical fouls: Georgia State-None. BYU-None. Attendance: 13181

Score by periods	1st	2nd	Total
Georgia State	26	36	62
BYU	44	36	80

Points GSU BYU

Last FG - GSU 2nd-00:23, BYU 2nd-02:00. Largest lead - GSU None, BYU by 29 1st-10:31.

Score tied - 0 times. Lead changed - 0 times.

Official Basketball Box Score -- Game Totals -- Final Statistics Florida State vs BYU 11/16/12 7:10 p.m. at Brooklyn, N.Y. (Barclays Center)

Florida State 88 • 2-1

FIO	rida State 88 • 2-1														
			Total	3-Ptr		Rel	ooun	ds							
##	Player		FG-FGA	FG-FGA	FT-FTA	Off	Def	Tot	PF	TP	Α	TO	Blk	Stl	Min
10	White, Okaro	f	5-6	1-2	6-7	0	6	6	2	17	2	2	2	0	23
11	Turpin, Kiel	С	1-3	0-0	0-0	3	2	5	1	2	1	0	2	1	14
05	Brandon, Montay	g	0-3	0-2	1-4	0	3	3	3	1	3	2	0	0	19
21	Snaer, Michael	g	4-9	3-5	5-5	0	10	10	2	16	4	5	0	1	32
30	Miller, Ian	g	6-8	3-5	0-0	2	1	3	3	15	2	2	0	0	27
01	Bookert, Devon		5-7	3-4	2-3	1	4	5	4	15	5	2	1	1	20
02	Shannon, Terrance		4-6	0-0	0-1	0	3	3	4	8	0	1	0	0	16
14	Gilchrist, Robert		0-1	0-0	0-0	0	0	0	0	0	0	0	1	0	5
15	Bojanovsky, Boris		1-1	0-0	2-2	0	2	2	1	4	2	1	2	1	18
25	Thomas, Aaron		2-4	0-0	2-4	1	1	2	1	6	1	2	0	0	14
31	Whisnant, Terry		1-2	1-2	1-1	0	0	0	1	4	0	1	0	0	10
50	Ojo, Michael		0-0	0-0	0-0	0	0	0	1	0	0	0	0	0	2
	Team					1	_1	2				2			
	Totals		29-50	11-20	19-27	8	33	41	23	88	20	20	8	4	200

FG % 1st Half: 15-25 60.0% 2nd half: 14-25 56.0% Game: 29-50 58.0% 3F6 % 1st Half: 4-8 50.0% 2nd half: 7-12 58.3% Game: 11-20 55.0% FT% 1st Half: 10-13 76.9% 2nd half: 9-14 64.3% Game: 19-27 70.4%

Deadball Rebounds

BYU 70 • 2-1

			Total	3-Ptr		Ret	oour	ıds							
##	Player		FG-FGA	FG-FGA	FT-FTA	Off	Def	Tot	PF	TP	Α	то	Blk	Stl	Min
00	DAVIES, Brandon	f	6-11	1-1	6-8	2	3	5	4	19	1	3	2	0	21
12	SHARP, Josh	f	0-0	0-0	0-0	0	0	0	3	0	0	0	1	0	9
03	HAWS, Tyler	g	10-20	1-4	2-2	6	3	9	3	23	5	3	1	3	35
10	CARLINO, Matt	g	0-9	0-4	0-1	2	1	3	0	0	2	2	0	0	16
13	ZYLSTRA, Brock	g	3-10	2-5	2-2	1	2	3	3	10	4	0	0	4	31
01	DELGADO, Raul		0-2	0-1	0-0	0	0	0	1	0	1	0	0	0	7
02	CUSICK, Craig		3-11	2-7	2-2	1	1	2	3	10	3	0	0	1	30
05	AMBROSINO, Agustin		0-1	0-1	0-0	0	1	1	1	0	0	1	1	1	14
20	WINDER, Anson		0-0	0-0	0-0	0	0	0	1	0	0	0	0	0	1
23	CALVERT, Cory		2-5	0-1	0-0	0	0	0	3	4	2	1	0	0	12
33	AUSTIN, Nate		1-6	0-1	2-4	6	2	8	2	4	0	1	0	1	22
42	HARWARD, Ian		0-0	0-0	0-0	1	0	1	2	0	0	1	0	0	2
	Team					3	5	8							
	Totals		25-75	6-25	14-19	22	18	40	26	70	18	12	5	10	200

FG % 1st Half: 13-36 36.1% 2nd half: 12-39 30.8% Game: 25-75 33.3% 3FG % 1st Half: 3-12 25.0% 2nd half: 3-13 23.1% Game: 6-25 24.0% FT % 1st Half: 6-7 85.7% 2nd half: 8-12 66.7% Game: 14-19 73.7%

Deadball Rebounds 1

Officials: Karl Hess, Les Jones, Ray Natili Technical fouls: Florida State-None. BYU-None. Attendance:

Score by periods	1st	2nd	Total
Florida State	44	44	88
BYU	35	35	70

Last FG - FS 2nd-04:01, BYU 2nd-02:08. Largest lead - FS by 27 2nd-09:47, BYU None.

| In Off 2nd Fast Points | Points | Paint | T/O | Chance Break Bench | FS | 34 | 20 | 6 | 4 | 37 | BYU | 25 | 15 | 15 | 18 |

Score tied - 1 time. Lead changed - 0 times.

Official Basketball Box Score -- Game Totals -- Final Statistics BYU vs Notre Dame 11/17/12 7:00 p.m. at Brooklyn, N.Y. (Barclays Center)

Total 3-Ptr

BYU 68 • 2-2

			local	J-FU		. IVE	Journ	ius .							
##	Player		FG-FGA	FG-FGA	FT-FTA	Off	Def	Tot	PF	TP	Α	TO	Blk	Stl	Min
00	DAVIES, Brandon	f	4-11	0-0	4-7	2	3	5	4	12	3	2	0	0	18
12	SHARP, Josh	f	2-6	0-1	3-3	7	3	10	3	7	1	1	0	0	38
03	HAWS, Tyler	g	8-20	0-2	5-6	2	6	8	2	21	4	2	0	2	40-
10	CARLINO, Matt	g	1-5	0-4	0-0	0	2	2	0	2	3	0	0	2	30
13	ZYLSTRA, Brock	g	4-9	2-4	0-0	0	4	4	3	10	3	2	0	0	35
02	CUSICK, Craig		1-3	1-2	2-2	0	1	1	2	5	2	1	0	0	13
05	AMBROSINO, Agustin		0-1	0-1	0-0	0	2	2	0	0	0	1	0	0	2
23	CALVERT, Cory		0-0	0-0	0-0	0	0	0	1	0	0	0	0	0	2
33	AUSTIN, Nate		2-5	0-0	0-0	2	0	2	2	4	0	0	0	0	11
42	HARWARD, Ian		2-3	0-0	3-4	0	0	0	5	7	0	0	0	1	11
	Team					3	0	3							
	Totals		24-63	3-14	17-22	16	21	37	22	68	16	9	0	5	200

Rehounds

FG % 1st Half: 11-31 35.5% 2nd half: 13-32 40.6% Game: 24-63 38.1% 3FG % 1st Half: 2-8 25.0% 2nd half: 1-6 16.7% Game: 3-14 21.4% FT % 1st Half: 8-12 66.7% 2nd half: 9-10 90.0% Game: 17-22 77.3%

Notre Dame 78 • 3-1

			lotal	3-Ptr		Rei	ooun	ıds							
##	Player		FG-FGA	FG-FGA	FT-FTA	Off	Def	Tot	PF	TP	Α	TO	Blk	Stl	Min
24	CONNAUGHTON, Pat	f	1-5	1-4	2-4	0	6	6	3	5	4	1	3	0	39
45	COOLEY, Jack	f	7-12	0-1	5-8	5	8	13	3	19	1	2	2	0	38
00	ATKINS, Eric	g	5-10	3-4	3-4	0	1	1	2	16	2	3	0	0	38
14	MARTIN, Scott	g	2-4	1-1	4-4	1	5	6	4	9	1	0	2	1	27
22	GRANT, Jerian	g	6-9	1-2	6-6	0	0	0	2	19	5	4	0	3	31
01	BIEDSCHEID, Cameron		2-5	0-1	2-2	0	1	1	0	6	0	0	0	0	12
11	SHERMAN, Garrick		2-3	0-0	0-0	0	2	2	2	4	1	3	0	0	15
	Team					1	4	5							
	Totals		25-48	6-13	22-28	7	27	34	16	78	14	13	7	4	200

FG % 1st Half: 11-26 42.3% 2nd half: 14-22 63.6% Game: 25-48 52.1% 3FG % 1st Half: 1-7 14.3% 2nd half: 5-6 83.3% Game: 6-13 46.2% FT % 1st Half: 8-10 80.0% 2nd half: 14-18 77.8% Game: 22-28 78.6%

Officials: Brian Dorsey, Tim Kelly, Jerry Heater Technical fouls: BYU-None. Notre Dame-None. Attendance:

 Score by periods
 1st
 2nd
 Total

 BYU
 32
 36
 68

 Notre Dame
 31
 47
 78

Off 2nd Fast T/O Chance Break Bench 13 19 4 16 8 4 4 10 Points Paint BYU 28 ND 30

Last FG - BYU 2nd-00:36, ND 2nd-03:36. Largest lead - BYU by 7 2nd-14:45, ND by 10 2nd-00:02. Score tied - 12 times Lead changed - 10 times.

Official Basketball Box Score -- Game Totals -- Final Statistics UTSA vs BYU

11/21/12 7:05 pm at Provo, Utah, Marriott Center

UTSA 62 • 3-2, 0-0 WAC

03 Wilkins, Larry * 2-6 0-0 0-0 0 1 1 1 3 4 3 2 0 0 26 20 2 1 13 4 4 0 2 40- 11 Hale III, Michael * 4-8 2-4 3-4 0 2 2 1 13 4 4 0 2 2 40- 12 Hill, Jeromie * 5-17 1-4 1-2 0 6 6 6 4 12 0 1 0 1 37 22 Burrage, Kannon * 9-21 0-4 4-4 0 3 3 3 1 22 2 1 0 1 37 32 Sims, Jordan * 2-3 1-2 0-0 0 2 2 1 5 1 0 0 0 0 2 2 1 5 1 0 0 0 0 0 0 Price, A.J. 0-0 0-0 0-0 0 1 1 0 0 0 0 0 0 0 0 0 0 0	UT	SA 62 • 3-2, 0-0 WAC														
03 Wilkins, Larry * 2-6 0-0 0-0 0 1 1 3 4 3 2 0 0 26 11 Halle III, Michael * 4-8 2-4 3-4 0 2 2 1 3 4 4 0 2 40- 1 0 1 1 3 4 4 0 2 2 1 3 4 4 0 2 4 1 0 0 0 0 1 1 3 4 4 0 2 4 1 2 0 0 0 6 6 4 12 0 1 3 3 1 22 2 1 3 3 1 22 2 1 3 3 1 22 2 1 3 3 1 22 2 1 3 0 0 0 0 0				Total	3-Ptr		Rel	ooun	ds							
11 Hale III, Michael	##	Player		FG-FGA	FG-FGA	FT-FTA	Off	Def	Tot	PF	TP	Α	TO	Blk	Stl	Min
11 Hill, Jeromie	03	Wilkins, Larry	*	2-6	0-0	0-0	0	1	1	3	4	3	2	0	0	26
12 Him, Jerolina 1-4 1-2 1	11	Hale III, Michael	*	4-8	2-4	3-4	0	2	2	1	13	4	4	0	2	40-
32 Sims, Jordan * 2-3 1-2 0-0 0 2 2 1 5 1 0 0 4 23 00 Price, A.J. 0-0 0-0 0-0 0 1 1 0 0 0 0 0 0 8 02 2 1 0 5 1 0 0 1 0 0 1 0 1 0 0 1 0 0 1 0 0 0 0	12	Hill, Jeromie	*	5-17	1-4	1-2	0	6	6	4	12	0	1	0	1	37
00 Price, A.J. 0-0 0-0 0-0 0 1 1 0	22	Burrage, Kannon	*	9-21	0-4	4-4	0	3	3	1	22	2	1	0	1	37
02 Thomas, Hyjii 1-2 0-0 0-1 0 2 2 1 2 0 1 0 0 1 0	32	Sims, Jordan	*	2-3	1-2	0-0	0	2	2	1	5	1	0	0	4	23
10 Hines, Jeremy 0-0 0-0 0-0 0 0	00	Price, A.J.		0-0	0-0	0-0	0	1	1	0	0	0	0	0	0	8
20 McGregor, Edrico 1-3 0-0 2-2 1 0 1 5 4 0 1 0 0 11 42 Wood, Tyler 0-1 0-1 0-0 0 0 0 0 0 0 1 0 1 7 Team	02	Thomas, Hyjii		1-2	0-0	0-1	0	2	2	1	2	0	1	0	0	11
42 Wood, Tyler 0-1 0-1 0-0 0 0 0 0 0 1 0 1 7 Team	10	Hines, Jeremy		0-0	0-0	0-0	0		0		0	0	0	0	0	0+
Team 2 1 3	20	McGregor, Edrico		1-3	0-0	2-2	1	0	1	5	4	0	1	0	0	
	42	Wood, Tyler		0-1	0-1	0-0	0	0	0	0	0	0	1	0	1	7
Totals 24-61 4-15 10-13 3 18 21 16 62 10 11 0 9 200		Team					2	1	3							
		Totals		24-61	4-15	10-13	3	18	21	16	62	10	11	0	9	200

FG % 1st Half: 11-28 39.3% 2nd half: 13-33 39.4% Game: 24-61 39.3% 3FG % 1st Half: 1-5 20.0% 2nd half: 3-10 30.0% Game: 4-15 26.7% FT % 1st Half: 5-8 62.5% 2nd half: 5-5 100.0 Game: 10-13 76.9% Deadball Rebounds

Rebounds

Total 3-Ptr

BYU 81 • 3-2, 0-0 WCC

##	Player		FG-FGA	FG-FGA	FT-FTA	Off	Def	Tot	PF	TP	Α	TO	Blk	Stl	Min
00	DAVIES, Brandon	*	7-13	0-0	8-8	3	7	10	3	22	3	6	1	0	26
03	HAWS, Tyler	*	8-16	2-4	2-2	2	4	6	1	20	3	3	0	0	35
10	CARLINO, Matt	*	1-8	0-2	0-0	2	0	2	1	2	3	1	0	0	10
12	SHARP, Josh	*	4-5	0-0	0-0	2	4	6	2	8	0	1	1	1	30
13	ZYLSTRA, Brock	*	2-5	1-3	0-0	0	5	5	0	5	3	0	0	1	32
01	DELGADO, Raul		1-3	0-0	0-0	0	0	0	1	2	1	0	0	0	6
02	CUSICK, Craig		3-3	1-1	0-0	0	8	8	1	7	4	3	0	1	29
05	AMBROSINO, Agustin		2-2	2-2	0-0	1	2	3	2	6	2	3	0	0	9
20	WINDER, Anson		0-0	0-0	1-2	0	0	0	0	1	0	0	0	0	2
23	CALVERT, Cory		1-3	0-2	0-0	0	1	1	0	2	0	0	0	1	6
33	AUSTIN, Nate		0-0	0-0	2-2	1	1	2	2	2	0	1	0	0	7
42	HARWARD, Ian		2-2	0-0	0-0	1	2	3	2	4	0	0	0	0	8
	Team					0	2	2							
	Totals		31-60	6-14	13-14	12	36	48	15	81	19	18	2	4	200

FG % 1st Half: 19-34 55.9% 2nd half: 12-26 46.2% Game: 31-60 51.7% 3FG % 1st Half: 4-8 50.0% 2nd half: 2-6 33.3% Game: 6-14 42.9% FT % 1st Half: 6-6 100.0 2nd half: 7-8 87.5% Game: 13-14 92.9%

Officials: Donald McAllister, Justin Van Duyne, Tom Nally Technical fouls: UTSA-None. BYU-None. Attendance: 16475

Score by periods	1st	2nd	Total
UTSA	28	34	62
BYU	48	33	81

Last FG - UTSA 2nd-00:39, BYU 2nd-02:30. Largest lead - UTSA by 2 1st-16:52, BYU by 23 1st-01:54.

Off 2nd Fast T/O Chance Break Bench 9 5 2 6 15 11 12 24

Score tied - 4 times. Lead changed - 8 times.

Official Basketball Box Score -- Game Totals -- Final Statistics Cal State Northridge vs BYU 11/24/12 7:05 pm at Provo, Utah, Marriott Center

Cal State Northridge 75 ● 6-1, 0-0

		Total	3-Ptr		Re	oour	ıds							
##	Player	FG-FGA	FG-FGA	FT-FTA	Off	Def	Tot	PF	TP	Α	TO	Blk	Stl	Min
00	Greene, Josh *	4-12	3-7	2-2	1	1	2	1	13	2	1	0	0	30
03	Hicks, Stephan *	7-13	2-2	9-11	3	5	8	3	25	1	1	0	1	33
21	Maxwell, Stephen *	8-13	0-0	1-2	2	3	5	4	17	3	3	0	1	24
25	Guei, Allan *	2-4	0-0	0-0	0	3	3	0	4	0	0	0	0	26
35	Hale-Edmerson, Tre *	0-2	0-1	0-1	2	1	3	2	0	5	2	0	3	26
02	Drew, Landon	2-6	0-1	0-0	0	1	1	4	4	3	2	0	0	14
12	Johnson, Donovan	0-3	0-0	0-0	1	0	1	1	0	0	1	0	0	12
22	Tilford, Morgan	0-0	0-0	0-2	0	4	4	2	0	0	2	0	0	7
30	Williams, Trevone	2-7	0-2	2-2	1	5	6	2	6	1	1	0	0	17
32	Perry, Brandon	2-4	0-0	2-2	1	0	1	4	6	0	0	0	0	11
	Team				2	1	3							
	Totals	27-64	5-13	16-22	13	24	37	23	75	15	13	0	5	200

FG % 1st Half: 13-28 46.4% 2nd half: 14-36 38.9% Game: 27-64 42.2% 3FG % 1st Half: 0-3 0.0% 2nd half: 5-10 50.0% Game: 5-13 38.5% FT% 1st Half: 14-18 77.8% 2nd half: 2-4 50.0% Game: 16-22 72.7%

Total 3-Ptr

Deadball Rebounds

BYU 87 • 4-2, 0-0

		Total	J-FU		. 1/61	Jour	ius .							
##	Player	FG-FGA	FG-FGA	FT-FTA	Off	Def	Tot	PF	TP	Α	TO	Blk	Stl	Min
00	DAVIES, Brandon *	5-10	0-0	2-2	1	7	8	3	12	3	1	1	1	29
02	CUSICK, Craig *	2-6	1-4	0-0	1	2	3	0	5	2	2	0	1	33
03	HAWS, Tyler *	9-17	2-4	12-12	3	3	6	2	32	1	2	0	0	33
05	AMBROSINO, Agustin *	1-2	0-1	0-0	0	1	1	3	2	0	1	0	0	7
13	ZYLSTRA, Brock *	4-9	2-5	4-5	0	7	7	4	14	5	2	1	2	36
10	CARLINO, Matt	4-9	0-2	0-0	2	0	2	1	8	6	1	0	1	20
12	SHARP, Josh	4-7	0-0	1-2	1	2	3	3	9	1	2	2	0	23
20	WINDER, Anson	0-0	0-0	0-0	0	0	0	0	0	0	0	0	0	7
33	AUSTIN, Nate	1-2	0-0	1-4	2	3	5	1	3	0	0	1	0	8
42	HARWARD, Ian	0-2	0-0	2-2	1	0	1	2	2	0	1	0	0	4
	Team				1	2	3							
	Totals	30-64	5-16	22-27	12	27	39	19	87	18	12	5	5	200

Rehounds

Deadball Rebounds

Officials: Michael Greenstein, Kurt Walker, Milton Stowe Technical fouls: Cal State Northridge-Greene, Josh. BYU-ZYLSTRA, Brock; DAVIES, Brandon. Attendance: 20900 Marriott Center sellout

Score by periods	1st	2nd	Total
Cal State Northridge	40	35	75
BVII	46	41	87

Last FG - CSUN 2nd-04:01, BYU 2nd-00:35. Largest lead - CSUN by 4 1st-12:24, BYU by 12 2nd-00:20.

Off 2nd Fast T/O Chance Break Bench 13 17 0 16 14 13 16 22 Points CSUN BYU 32 42

Score tied - 9 times. Lead changed - 4 times.

Official Basketball Box Score -- Game Totals -- Final Statistics

Montana vs BYU 11/28/12 7:05 pm at Salt Lake City UT Energy Solutions Arena

Montana 60 • 3-2, 0-0 Big Sky

			Total	3-Ptr		Reb	oun	ds							
##	Player		FG-FGA	FG-FGA	FT-FTA	Off	Def	Tot	PF	TP	Α	TO	Blk	Stl	Min
02	HENDERSON, Kevin	*	0-2	0-1	0-0	0	0	0	0	0	0	0	0	0	14
20	DESHIELDS, Keron	*	3-8	1-1	5-5	1	2	3	2	12	2	3	0	0	26
32	JAMAR, Kareem	*	6-11	1-2	4-6	1	8	9	1	17	2	2	0	0	35
40	WARD, Mathias	*	3-8	0-3	1-2	0	1	1	5	7	0	3	0	0	19
41	MARTIN, Andy	*	0-2	0-0	6-6	1	2	3	5	6	0	2	1	0	19
10	GREGORY, Jordan		3-7	2-4	0-0	1	2	3	1	8	3	1	0	2	32
12	WILEY, Jake		0-1	0-0	0-0	0	2	2	2	0	0	1	0	0	11
15	EMERSON, Nick		0-0	0-0	0-0	0	0	0	0	0	0	0	0	0	2
24	COLEMAN, Spencer		1-5	1-3	0-2	0	2	2	5	3	1	2	0	1	18
33	WEISNER, Mike		3-5	1-2	0-0	0	2	2	1	7	0	3	1	1	24
	Team					5	0	5							
	Totals		19-49	6-16	16-21	9	21	30	22	60	8	17	2	4	200

FG % 1st Half: 12-25 48.0% 2nd half: 7-24 29.2% Game: 19-49 38.8% 3FG % 1st Half: 4-9 44.4% 2nd half: 2-7 28.6% Game: 6-16 37.5% FT % 1st Half: 3-4 75.0% 2nd half: 13-17 76.5% Game: 16-21 76.2%

Deadball Rebounds 6

Deadball Rebounds 0

BYU 85 • 5-2, 0-0 WCC

		Total	3-PLF		Rei	our	ius .							
##	Player	FG-FGA	FG-FGA	FT-FTA	Off	Def	Tot	PF	TP	Α	TO	Blk	Stl	Min
00	DAVIES, Brandon *	6-13	0-1	9-17	3	7	10	0	21	6	1	2	4	33
02	CUSICK, Craig *	2-6	2-5	0-0	0	3	3	3	6	2	0	0	3	27
03	HAWS, Tyler *	6-12	1-4	5-6	0	2	2	0	18	3	3	1	1	31
12	SHARP, Josh *	6-8	0-0	1-2	5	3	8	3	13	0	1	0	0	25
13	ZYLSTRA, Brock *	3-6	2-5	0-0	1	4	5	4	8	2	1	0	1	28
01	DELGADO, Raul	2-3	1-2	0-0	0	0	0	2	5	1	0	0	1	10
05	AMBROSINO, Agustin	2-2	2-2	0-0	1	0	1	0	6	0	1	0	0	7
10	CARLINO, Matt	2-4	1-1	1-2	1	1	2	2	6	2	0	0	1	24
20	WINDER, Anson	0-1	0-1	0-0	0	0	0	0	0	0	0	0	0	4
23	CALVERT, Cory	0-0	0-0	0-0	0	0	0	1	0	1	0	0	0	2
33	AUSTIN, Nate	0-0	0-0	0-0	0	0	0	0	0	0	0	0	0	2
42	HARWARD, Ian	1-3	0-0	0-0	1	3	4	2	2	1	0	1	0	7
	Team				0	0	0							
	Totals	30-58	9-21	16-27	12	23	35	17	85	18	7	4	11	200

FG % 1st Half: 15-24 62.5% 2nd half: 15-34 44.1% Game: 30-58 51.7% 3FG % 1st Half: 6-10 60.0% 2nd half: 3-11 27.3% Game: 92-1 42.9% FT % 1st Half: 6-11 54.5% 2nd half: 10-16 62.5% Game: 16-27 59.3% Officials: Michael Irving, Brett Nansel, Courtney Holmes Technical fouls: Montana-DESHIELDS, Keron. BYU-None. Attendance: 12378

Score by periods	1	st	2nd	Total
Montana	3	1	29	60
BYU	4	2	43	85

Last FG - UM 2nd-02:09, BYU 2nd-00:48. Largest lead - UM None, BYU by 25 2nd-00:48.

	In	Off	2nd	Fast	
Points	Paint	T/O	Chance	Break	Bench
UM	16	7	7	0	18
BYU	32	26	9	4	19

Score tied - 1 time. Lead changed - 0 times.

Official Basketball Box Score -- Game Totals -- Final Statistics BYU vs Iowa State 12-01-12 1 p.m. at Ames, Iowa - Hilton Coliseum

Total 3-Ptr

BYU 62 • 5-3

							,,,,,,,,,,,,,,,,,,,,,,,,,,,,,,,,,,,,,,,								
##	Player		FG-FGA	FG-FGA	FT-FTA	Off	Def	Tot	PF	TP	Α	TO	Blk	Stl	Min
00	DAVIES, Brandon	*	7-17	0-2	6-10	3	3	6	4	20	3	3	1	2	30
02	CUSICK, Craig	*	0-1	0-1	0-0	0	3	3	1	0	3	1	0	1	22
03	HAWS, Tyler	*	4-13	1-4	0-0	1	1	2	2	9	3	5	0	2	29
12	SHARF, JUSH	*	0-0	0-0	0-0	0	2	2	1	0	0	1	1	0	12
13	ZYLSTRA, Brock	*	3-8	1-5	1-2	1	2	3	2	8	2	1	0	2	28
01	DELGADO, Raul		1-4	0-1	0-0	1	1	2	1	2	0	1	0	0	10
05	AMBROSINO, Agustin		0-0	0-0	0-0	0	0	0	1	0	0	0	0	0	3
10	CARLINO, Matt		5-11	1-4	1-1	0	3	3	1	12	3	1	0	0	24
20	WINDER, Anson		0-0	0-0	0-0	1	1	2	1	0	0	0	0	0	4
23	CALVERT, Cory		0-2	0-1	0-0	0	1	1	1	0	0	1	0	0	6
33	AUSTIN, Nate		3-5	1-2	1-2	4	1	5	0	8	1	3	0	3	23
42	HARWARD, Ian		1-4	0-0	1-2	0	1	1	2	3	0	0	0	0	9
	Team					4	3	7				1			
	Totals	T	24-65	4-20	10-17	15	22	37	17	62	15	18	2	10	200

Rehounds

FG % 1st Half: 14-33 42.4% 2nd half: 10-32 31.3% Game: 24-65 36.9% 3FG % 1st Half: 3-9 33.3% 2nd half: 1-11 9.1% Game: 4-20 20.0% FT % 1st Half: 6-9 66.7% 2nd half: 4-8 50.0% Game: 10-17 58.8%

Iowa State 83 ● 5-2

		Total	3-Ptr		Ret	ooun	ds .							
##	Player	FG-FGA	FG-FGA	FT-FTA	Off	Def	Tot	PF	TP	Α	TO	Blk	Stl	Min
02	Babb, Chris *	2-6	1-5	0-0	0	0	0	1	5	0	0	0	1	32
03	Ejim, Melvin *	5-8	1-2	2-2	4	4	8	1	13	2	4	1	1	28
13	Lucious, Korie *	4-9	0-3	4-4	1	1	2	0	12	9	4	0	3	30
21	Clyburn, Will *	9-16	4-7	10-11	1	4	5	0	32	0	2	2	2	30
22	Booker, Anthony *	1-1	0-0	0-0	1	2	3	3	2	0	0	0	1	8
11	Okoro, Nkereuwem	0-0	0-0	0-0	0	0	0	0	0	0	0	0	0	2
12	McBeth, Austin	0-0	0-0	0-0	0	0	0	1	0	0	0	0	0	1
15	Long, Naz	0-0	0-0	0-0	0	0	0	1	0	1	1	0	0	4
24	Gibson, Percy	3-6	0-0	1-4	0	7	7	3	7	0	1	0	0	27
25	McGee, Tyrus	3-9	1-4	2-2	1	6	7	0	9	2	1	0	3	23
31	Niang, Georges	1-3	0-1	1-2	1	3	4	3	3	2	2	0	1	14
33	Ellerman, Tyler	0-0	0-0	0-0	0	0	0	0	0	0	0	0	0	1
	Team				1	3	4							
	Totals	28-58	7-22	20-25	10	30	40	13	83	16	15	3	12	200

FG % 1st Half: 15-29 51.7% 2nd half: 13-29 44.8% Game: 28-58 48.3% 3FG % 1st Half: 7-14 50.0% 2nd half: 0-8 0.0% Game: 7-22 31.8% FT % 1st Half: 11-15 73.3% 2nd half: 9-10 90.0% Game: 20-25 80.0%

Officials: Duke Edsall, Rick Crawford, Jeb Hartness Technical fouls: BYU-None. Iowa State-None. Attendance: 13739

Score by periods	1st	2nd	Total
BYU	37	25	62
Iowa State	48	35	83

Last FG - BYU 2nd-01:51, ISU 2nd-01:24. Largest lead - BYU by 2 1st-10:21, ISU by 22 2nd-02:54.

Off 2nd Fast T/O Chance Break Bench 13 8 4 25 21 12 4 19 Points Paint BYU 30 ISU 32

Score tied - 1 time. Lead changed - 8 times

Official Basketball Box Score -- Game Totals -- Final Statistics UTAH vs BYU

Total 3-Dtr

12/08/12 7:05 pm at Provo, Utah, Marriott Center

UTAH 58 • 6-3, 0-0 Pac 12

		Total	3-PLF		Rei	Journ	ius .							
##	Player	FG-FGA	FG-FGA	FT-FTA	Off	Def	Tot	PF	TP	Α	TO	Blk	Stl	Min
01	Dean, Glen *	3-10	3-6	1-2	0	4	4	1	10	3	3	0	0	32
05	DuBois, Jarred *	1-8	0-6	2-4	0	2	2	4	4	2	6	0	1	33
21	Loveridge, Jordan *	5-11	1-2	3-3	0	0	0	1	14	1	0	1	0	36
31	Bachynski, Dallin *	2-3	0-0	3-4	2	7	9	4	7	2	2	1	0	16
43	Martin, Cedric *	0-4	0-2	0-0	2	4	6	3	0	2	0	0	2	25
02	Dotson, Aaron	2-3	0-1	0-0	0	0	0	1	4	2	1	0	0	9
03	Seymour, Justin	1-6	1-5	2-2	0	6	6	2	5	0	2	0	0	18
10	Lenz, Renan	1-2	1-1	2-2	0	1	1	3	5	0	0	0	0	8
42	Washburn, Jason	4-5	0-0	1-1	3	4	7	2	9	0	1	2	0	23
	Team				2	3	5							
	Totals	19-52	6-23	14-18	9	31	40	21	58	12	15	4	3	200

Deadball Rebounds 2

BYU 61 • 6-3, 0-0 WCC

			lotai	3-Ptr		Kei	boun	as .							
##	Player		FG-FGA	FG-FGA	FT-FTA	Off	Def	Tot	PF	TP	Α	TO	Blk	Stl	Min
00	DAVIES, Brandon	*	4-10	0-0	3-6	4	2	6	3	11	0	3	3	2	33
02	CUSICK, Craig	*	2-6	2-5	2-2	0	0	0	2	8	2	2	0	2	29
03	HAWS, Tyler	*	2-10	0-3	10-10	2	4	6	2	14	1	1	0	1	34
12	SHARP, Josh	*	1-6	0-1	0-2	3	6	9	4	2	0	0	0	2	31
13	ZYLSTRA, Brock	*	0-6	0-4	0-0	0	5	5	1	0	1	3	0	0	21
01	DELGADO, Raul		0-1	0-1	0-0	1	0	1	0	0	0	0	0	0	1
10	CARLINO, Matt		7-13	5-10	0-0	0	3	3	2	19	5	2	0	3	30
20	WINDER, Anson		1-4	0-2	1-2	0	1	1	0	3	0	0	0	0	8
33	AUSTIN, Nate		1-4	0-0	0-0	1	2	3	1	2	0	0	0	0	9
42	HARWARD, Ian		1-1	0-0	0-1	2	0	2	1	2	0	0	0	0	4
	Team					3	3	6							
	Totals		19-61	7-26	16-23	16	26	42	16	61	9	11	3	10	200

FG % 1st Half: 9-31 29.0% 2nd half: 10-30 33.3% Game: 19-61 31.1% 3FG % 1st Half: 3-14 21.4% 2nd half: 4-12 33.3% Game: 7-26 26.9% FT % 1st Half: 5-6 83.3% 2nd half: 11-17 64.7% Game: 16-23 96.6% Deadball Rebounds 2

Officials: Mike Scyphers, Randy McCall, Ken Ditty Technical fouls: UTAH-None. BYU-DAVIES, Brandon. Attendance: 16109

Score by periods	1st	2nd	Total
UTAH	35	23	58
BYU	26	35	61

Last FG - UTAH 2nd-07:05, BYU 2nd-02:47. Largest lead - UTAH by 12 1st-02:59, BYU by 3 2nd-00:16.

Points UTAH BYU	In Paint 22 18	Off T/O 6 13	2nd Chance 8 9	Fast Break 0 4	Bench 23 26
-----------------------	-------------------------	-----------------------	-------------------------	-------------------------	-------------------

Score tied - 6 times. Lead changed - 5 times.

Official Basketball Box Score -- Game Totals -- Final Statistics **BYU vs Weber State** 12/15/12 7:00 p.m. at Ogden, Utah (Dee Events Center)

BYU 78 • 7-3

			Total	3-Ptr		Rel	oour	ıds							
##	Player		FG-FGA	FG-FGA	FT-FTA	Off	Def	Tot	PF	TP	Α	TO	Blk	Stl	Min
03	HAWS, Tyler	f	6-15	1-2	10-10	2	4	6	2	23	3	1	1	2	38
12	SHARP, Josh	f	0-0	0-0	0-0	0	2	2	4	0	1	0	0	0	8
00	DAVIES, Brandon	С	14-17	0-0	5-6	2	6	8	2	33	1	3	1	0	36
02	CUSICK, Craig	g	1-3	0-1	0-0	0	4	4	3	2	1	0	0	0	23
10	CARLINO, Matt	g	3-7	0-3	0-0	0	4	4	3	6	2	6	0	1	30
01	DELGADO, Raul		1-2	0-1	0-0	0	2	2	2	2	2	0	0	2	12
05	AMBROSINO, Agustin		0-1	0-1	0-0	0	0	0	0	0	0	0	0	0	8
13	ZYLSTRA, Brock		0-2	0-1	0-0	1	1	2	0	0	0	1	0	0	11
23	CALVERT, Cory		3-4	1-1	2-2	0	1	1	1	9	0	1	0	0	10
33	AUSTIN, Nate		1-2	0-0	1-2	3	3	6	3	3	0	0	0	0	20
42	HARWARD, Ian		0-1	0-0	0-0	1	0	1	0	0	0	1	0	1	4
	Team					0	0	0							
	Totals		29-54	2-10	18-20	9	27	36	20	78	10	13	2	6	200

FG % 1st Half: 12-25 48.0% 2nd half: 17-29 58.6% Game: 29-54 53.7% 3FG % 1st Half: 0-4 0.0% 2nd half: 2-6 33.3% Game: 2-10 20.0% FT % 1st Half: 12-12 100.0 2nd half: 6-8 75.0% Game: 18-20 90.0%

Weber State 68 ● 4-3

•••	bei blate oo v 4 5														
			Total	3-Ptr		Rel	ooun	ds							
##	Player		FG-FGA	FG-FGA	FT-FTA	Off	Def	Tot	PF	TP	Α	TO	Blk	Stl	Min
13	OTIS, Frank	f	3-4	0-0	0-1	2	5	7	1	6	1	3	0	0	25
15	BERRY, Davion	f	10-14	1-4	4-5	0	2	2	3	25	2	2	0	2	30
44	TRESNAK, Kyle	С	1-4	0-0	2-5	1	1	2	3	4	0	2	0	0	17
04	BAMFORTH, Scott	g	1-8	1-5	0-2	0	1	1	2	3	3	1	0	0	28
05	RICHARDSON, Jordan	g	3-9	2-7	0-0	0	2	2	1	8	2	0	0	0	29
00	WHEELWRIGHT, Gelaun		4-9	0-3	4-4	1	1	2	3	12	3	1	0	1	20
21	BOLOMBOY, Joel		3-5	0-0	1-4	3	4	7	3	7	0	1	1	0	27
32	WILLIAMS, Royce		0-0	0-0	3-4	0	0	0	1	3	0	0	0	0	12
45	HAJEK, James		0-3	0-0	0-0	3	1	4	2	0	0	1	0	1	12
	Team					1	0	1							
	Totals		25-56	4-19	14-25	11	17	28	19	68	11	11	1	4	200

Deadball Rebounds 4

Officials: Horace Shields, Klaus Endrissat, Deldre Carr Technical fouls: BYU-None. Weber State-None. Attendance: 8695

Score by periods	1st	2nd	Total
BYU	36	42	78
Weber State	26	42	68

Last FG - BYU 2nd-00:40, WSU 2nd-00:32. Largest lead - BYU by 15 2nd-06:01, WSU by 2 1st-17:20.

Official Basketball Box Score -- Game Totals -- Final Statistics Eastern New Mexico vs BYU 12/18/12 7:05 pm at Provo, Utah, Marriott Center

Eastern New Mexico 62 • 5-6, 0-0 LSC

			lotai	3-Ptr		. Kei	ooun	as							
##	Player		FG-FGA	FG-FGA	FT-FTA	Off	Def	Tot	PF	TP	Α	TO	Blk	Stl	Min
01	BLACKMON, Rodney	*	5-12	2-3	2-2	0	1	1	3	14	6	6	0	0	32
04	LOVE, Rafael	*	1-6	1-6	0-0	1	3	4	0	3	0	1	0	1	29
10	LANTZ, Kyle	*	0-3	0-1	0-0	0	2	2	0	0	0	0	0	2	18
11	HARDWELL, Dennis	*	3-8	1-2	2-2	1	3	4	0	9	3	1	0	1	21
20	MCFARLAND, Greg	*	4-7	0-2	0-0	2	1	3	3	8	2	2	0	0	24
03	HOULIHAN, Dylan		0-2	0-2	0-0	0	2	2	2	0	1	0	0	0	7
22	ROMERO, Jordan		4-9	4-9	0-0	1	4	5	2	12	1	1	0	0	23
23	DE LA CERDA, Deyton		0-3	0-1	0-0	1	1	2	2	0	0	0	0	0	12
24	AWOYE, Jordan		0-3	0-1	0-0	0	1	1	3	0	1	0	0	0	10
30	DOMINGO, Lawrence		4-8	0-0	2-5	1	4	5	1	10	1	3	0	0	16
32	HENRY, Phil		3-5	0-0	0-1	0	1	1	3	6	0	1	0	0	8
	Team					4	3	7							
	Totals		24-66	8-27	6-10	11	26	37	19	62	15	15	0	4	200

Total 2 Dtr

Deadball

BYU 95 • 8-3, 0-0 WCC

		iotai	J=PU		Rei	Journ	ius .							
##	Player	FG-FGA	FG-FGA	FT-FTA	Off	Def	Tot	PF	TP	Α	TO	Blk	Stl	Min
00	DAVIES, Brandon *	6-10	1-1	4-5	1	5	6	1	17	3	0	2	1	21
02	CUSICK, Craig *	3-5	2-4	0-0	0	5	5	1	8	6	1	0	2	21
03	HAWS, Tyler *	9-15	1-4	0-0	1	4	5	0	19	1	2	0	2	26
10	CARLINO, Matt *	1-3	1-2	0-0	1	1	2	1	3	3	2	0	3	16
33	AUSTIN, Nate *	2-4	1-2	0-0	2	1	3	2	5	4	1	1	1	15
01	DELGADO, Raul	2-6	0-2	0-1	1	5	6	3	4	3	3	0	2	16
05	AMBROSINO, Agustin	6-13	1-5	1-2	2	6	8	2	14	2	0	0	0	22
12	SHARP, Josh	2-3	0-0	2-2	2	1	3	2	6	0	0	0	0	13
13	ZYLSTRA, Brock	2-3	1-1	1-2	0	2	2	0	6	0	0	0	0	11
20	WINDER, Anson	1-4	0-1	1-2	0	1	1	0	3	3	1	1	1	14
23	CALVERT, Cory	4-5	2-2	0-0	0	2	2	1	10	2	0	0	0	16
42	HARWARD, Ian	0-0	0-0	0-0	0	0	0	1	0	0	1	0	0	9
	Team				0	1	1							
	Totals	38-71	10-24	9-14	10	34	44	14	95	27	11	4	12	200

FG % 1st Half: 17-35 48.6% 2nd half: 21-36 58.3% Game: 38-71 53.5% 3FG % 1st Half: 4-9 44.4% 2nd half: 6-15 40.0% Game: 10-24 41.7% FT % 1st Half: 6-8 75.0% 2nd half: 3-6 50.0% Game: 9-14 64.3%

Officials: Richard Batsell, Michael Eggers, Tom Spitznagel Technical fouls: Eastern New Mexico-None. BYU-None. Attendance: 15820

Score by periods	1st	2nd	Total
Eastern New Mexico	29	33	62
BYU	44	51	95

Last FG - ENMU 2nd-00:10, BYU 2nd-01:41. Largest lead - ENMU by 2 1st-19:27, BYU by 37 2nd-01:41.

Off 2nd Fast T/O Chance Break Bench 11 12 2 28 15 11 17 43

Score tied - 2 times. Lead changed - 3 times.

Official Basketball Box Score -- Game Totals -- Final Statistics BYU vs Baylor 12/21/12 8:00 pm at Ferrell Center; Waco, Texas

BYU 64 • 8-4

		Total	3-Ptr		Rel	boun	ds							
##	Player	FG-FGA	FG-FGA	FT-FTA	Off	Def	Tot	PF	TP	Α	TO	Blk	Stl	Min
00	DAVIES, Brandon f	7-19	1-2	11-15	5	12	17	3	26	3	4	1	3	36
33	AUSTIN, Nate f	4-6	0-0	0-0	2	0	2	5	8	0	0	1	2	18
02	CUSICK, Craig g	0-3	0-2	0-0	1	2	3	1	0	2	4	0	1	22
03	HAWS, Tyler g	6-14	0-2	1-1	1	3	4	2	13	3	2	0	1	33
10	CARLINO, Matt g	4-9	0-2	0-0	1	2	3	3	8	1	3	0	1	27
01	DELGADO, Raul	2-5	1-2	2-2	0	2	2	2	7	0	0	0	0	17
05	AMBROSINO, Agustin	0-2	0-1	0-0	1	2	3	0	0	1	0	0	0	8
12	SHARP, Josh	0-0	0-0	0-0	0	2	2	1	0	0	0	0	0	10
13	ZYLSTRA, Brock	1-1	0-0	0-0	0	0	0	3	2	0	0	0	0	11
20	WINDER, Anson	0-1	0-0	0-0	0	0	0	0	0	0	0	0	0	6
23	CALVERT, Cory	0-2	0-1	0-0	0	2	2	1	0	1	1	0	0	10
42	HARWARD, Ian	0-0	0-0	0-0	0	0	0	1	0	0	0	1	0	2
	Team				1	1	2							
	Totals	24-62	2-12	14-18	12	28	40	22	64	11	14	3	8	200

FG % 1st Half: 13-31 41.9% 2nd half: 11-31 35.5% Game: 24-62 38.7% 3FG % 1st Half: 1-3 33.3% 2nd half: 1-9 11.1% Game: 2-12 16.7% FT % 1st Half: 4-5 80.0% 2nd half: 10-13 76.9% Game: 14-18 77.8%

Baylor 79 • 8-3

		Total	3-Ptr		Rel	ooun	ds .							
##	Player	FG-FG/	FG-FGA	FT-FTA	Off	Def	Tot	PF	TP	Α	TO	Blk	Stl	Min
34	Jefferson, Cory	5-10	0-0	3-5	4	12	16	2	13	0	1	0	1	33
21	Austin, Isaiah	5-15	1-3	3-5	4	6	10	4	14	2	3	5	0	32
05	Heslip, Brady	4-7	3-5	0-0	1	0	1	0	11	1	0	0	0	33
22	Walton, A.J.	4-6	2-3	0-0	0	3	3	2	10	4	2	0	2	24
55	Jackson, Pierre	4-11	1-3	7-10	0	3	3	2	16	9	3	0	4	34
01	Rose, L.J.	0-1	0-1	0-0	0	0	0	0	0	1	0	0	0	6
02	Gathers, Rico	3-6	0-0	1-3	2	1	3	4	7	0	1	1	0	14
04	Franklin, Gary	2-3	2-3	2-2	0	2	2	1	8	2	1	0	2	17
14	Bello, Deuce	0-1	0-0	0-0	0	1	1	0	0	0	0	0	0	4
20	Lowery, Logan	0-0	0-0	0-0	0	0	0	0	0	0	0	0	0	1
23	Neubert, Jacob	0-0	0-0	0-0	0	0	0	0	0	0	0	0	0	1
35	Prince, Taurean	0-0	0-0	0-0	0	0	0	0	0	0	0	0	0	1
	Team				2	1	3							
	Totals	27-60	9-18	16-25	13	29	42	15	79	19	11	6	9	200

FG % 1st Half: 12-29 41.4% 2nd half: 15-31 48.4% Game: 27-60 45.0% 3FG % 1st Half: 5-10 50.0% 2nd half: 4-8 50.0% Game: 9-18 50.0% FG % 1st Half: 11-17 64.0% 2nd half: 5-8 62.5% Game: 6-25 64.0%

Officials: Jimmy Casas, Daryl Gelinas, Casey McClellan Technical fouls: BYU-CUSICK, Craig. Baylor-Gathers, Rico. Attendance: 7239 Fouled Out: BYU #33 Austin 9:06

 Score by periods
 1st
 2nd
 Total

 BYU
 31
 33
 64

 Baylor
 40
 39
 79

Last FG - BYU 2nd-01:08, BU 2nd-03:27. Largest lead - BYU by 11 1st-12:46, BU by 23 2nd-10:19.

Off 2nd Fast T/O Chance Break Bench 16 12 0 9 14 15 4 15

Score tied - 3 times. Lead changed - 2 times.

Deadball Rebounds

Deadball Rebounds 1

Official Basketball Box Score -- Game Totals -- Final Statistics Northern Arizona vs BYU

12/27/12 7:05 pm at Provo, Utah, Marriott Center

Northern Arizona 54 • 4-8, 1-1

			Total	3-Ptr		Reb	oun	ds							
##	Player		FG-FGA	FG-FGA	FT-FTA	Off	Def	Tot	PF	TP	Α	TO	Blk	Stl	Min
20	BEWERNICK, Gaellan	f	2-4	0-0	0-0	3	4	7	2	4	1	0	0	0	22
33	JACOBSEN, Max	f	3-6	0-0	0-0	1	1	2	1	6	0	2	0	2	21
11	ROGERS, Gabe	g	2-13	0-6	4-5	1	2	3	0	8	3	10	0	0	32
12	RUSSELL, DeWayne	g	4-14	1-3	0-0	0	0	0	3	9	1	4	0	1	27
21	SALDIVAR, Stallon	g	3-6	2-3	0-0	1	8	9	2	8	4	3	0	3	35
01	HAMILTON, Blake		0-1	0-1	0-0	0	0	0	0	0	0	0	0	0	0
02	DUNN, Michael		7-9	1-3	2-2	0	4	4	2	17	1	2	0	1	19
10	HEINE, Chris		0-0	0-0	0-0	0	0	0	0	0	0	0	0	1	2
23	FLORES, Luis		0-2	0-2	0-0	0	0	0	0	0	0	0	0	0	4
30	GOSAR, Bryce		0-0	0-0	0-0	0	0	0	0	0	0	1	0	0	2
34	MARTIN, Jordyn		0-1	0-0	0-1	0	4	4	5	0	0	2	1	0	22
42	EKANEM, Ephraim		1-4	0-0	0-2	0	8	8	0	2	0	0	1	2	14
	Team					3	1	4							
	Totals	7	22-60	4-18	6-10	9	32	41	15	54	10	24	2	10	200

FG % 1st Half: 9-30 30.0% 2nd half: 13-30 43.3% Game: 22-60 36.7% 3F6 % 1st Half: 2-9 22.2% 2nd half: 2-9 22.2% Game: 4-18 22.2% FT% 1st Half: 3-3 40.00 2nd half: 3-7 42.9% Game: 6-10 6.00%

BYU 84 • 9-4, 0-0

			Total	3-Ptr		Ret	ooun	ıds _							
##	Player		FG-FGA	FG-FGA	FT-FTA	Off	Def	Tot	PF	TP	Α	TO	Blk	Stl	Min
00	DAVIES, Brandon	f	13-16	0-1	1-1	1	9	10	2	27	1	2	1	3	26
12	SHARP, Josh	f	1-3	0-0	0-0	0	4	4	0	2	1	1	0	0	13
03	HAWS, Tyler	g	5-10	3-4	2-2	3	1	4	1	15	4	3	0	2	25
10	CARLINO, Matt	g	3-9	0-1	0-0	0	2	2	1	6	6	3	0	2	18
13	ZYLSTRA, Brock	g	2-4	0-1	2-3	2	2	4	1	6	2	0	1	3	19
01	DELGADO, Raul		4-7	3-5	0-0	0	0	0	0	11	2	0	2	1	17
02	CUSICK, Craig		0-3	0-3	0-0	0	2	2	2	0	0	1	0	2	13
05	AMBROSINO, Agustin		3-7	2-6	0-2	0	4	4	1	8	2	0	0	1	23
20	WINDER, Anson		0-2	0-2	1-2	0	3	3	2	1	2	1	0	1	17
23	CALVERT, Cory		1-4	0-2	1-3	1	0	1	0	3	0	1	0	0	12
33	AUSTIN, Nate		0-3	0-0	5-6	2	2	4	1	5	0	0	0	0	12
42	HARWARD, Ian		0-1	0-0	0-0	1	0	1	1	0	0	1	0	0	5
	Team					1	3	4							
	Totals	Ξ	32-69	8-25	12-19	11	32	43	12	84	20	13	4	15	200

FG % 1st Half: 19-36 52.8% 2nd half: 13-33 39.4% Game: 32-69 46.4% 3FG % 1st Half: 4-12 33.3% 2nd half: 4-13 30.8% Game: 8-25 32.0% FT % 1st Half: 6-7 85.7% 2nd half: 6-12 50.0% Game: 12-19 63.2%

Officials: Michael Scyphers, Tony Padilla, Mark Cook Technical fouls: Northern Arizona-None. BYU-None. Attendance: 17342

Score by periods	1st	2nd	Total
Northern Arizona	23	31	54
BYU	48	36	84

Last FG - NAU 2nd-04:56, BYU 2nd-05:51. Largest lead - NAU by 2 1st-16:46, BYU by 38 2nd-10:16. | In Off 2nd Fast | Points | Paint 17/0 | Chance Break | Bench | NAU 18 6 8 6 19 | BYU 40 18 11 15 28 |

Score tied - 1 time. Lead changed - 4 times. Official Basketball Box Score -- Game Totals -- Final Statistics Virginia Tech vs BYU 12/29/12 12:05 pm at Salt Lake City, Utah, EnergySolutions

Virginia Tech 71 • 9-3, 0-0

		Total	3-Ptr		Rel	ooun	ids							
##	Player	FG-FGA	FG-FGA	FT-FTA	Off	Def	Tot	PF	TP	Α	TO	Blk	Stl	Min
01	Robert Brown *	5-12	0-4	3-4	0	5	5	3	13	1	2	0	1	28
04	Cadarian Raines *	0-2	0-0	0-6	2	3	5	4	0	0	1	0	1	22
11	Erick Green *	4-17	0-5	4-6	0	1	1	0	12	6	2	0	1	31
31	Jarell Eddie *	5-12	1-4	6-6	2	5	7	2	17	2	2	2	0	30
42	C.J. Barksdale *	1-1	0-0	0-0	0	0	0	1	2	0	1	1	0	8
02	Joey van Zegeren	3-4	0-0	1-4	3	1	4	4	7	0	3	1	2	18
05	Marcus Patrick	0-1	0-0	0-2	0	1	1	1	0	0	0	0	0	2
10	Marquis Rankin	0-2	0-2	2-2	0	0	0	2	2	0	0	0	0	14
14	Greg Donlon	0-0	0-0	1-2	0	0	0	0	1	0	0	0	0	2
22	Christian Beyer	4-6	0-0	1-2	6	5	11	2	9	2	3	0	0	23
24	Joey Racer	1-1	0-0	0-0	0	0	0	0	2	0	0	0	0	6
25	Will Johnston	1-5	1-5	3-4	0	1	1	0	6	0	1	0	1	16
	Team				4	0	4							
	Totals	24-63	2-20	21-38	17	22	39	19	71	11	15	4	6	200
25	Team				4	_				_	15		6	2

FG % 1st Half: 10-33 30.3% 2nd half: 14-30 46.7% Game: 24-63 38.1% Deadball 3FG % 1st Half: 1-8 12.5% 2nd half: 1-12 8.3% Game: 2-20 10.0% Rebound: FT % 1st Half: 10-19 52.6% 2nd half: 11-19 57.9% Game: 21-38 55.3% 11

Rebounds

Total 3-Ptr

BYU 97 • 9-4, 0-0

#	≠ Player		FG-FGA	FG-FGA	FT-FTA	Off	Def	Tot	PF	TP	Α	TO	Blk	Stl	Min
00	DAVIES, Brandon	*	5-7	0-0	7-9	1	3	4	2	17	4	3	0	1	25
03	HAWS, Tyler	*	14-25	6-8	8-9	0	3	3	2	42	1	1	0	2	35
10	CARLINO, Matt	*	3-7	0-1	3-4	2	2	4	3	9	2	2	0	1	20
12	SHARP, Josh	*	3-5	0-1	4-5	1	2	3	2	10	1	0	0	0	24
13	ZYLSTRA, Brock	*	1-5	0-2	0-0	2	2	4	1	2	4	1	0	0	17
01	DELGADO, Raul		2-4	1-3	0-0	1	2	3	3	5	0	1	0	1	17
02	CUSICK, Craig		0-2	0-2	0-0	0	2	2	1	0	3	1	0	0	12
05	AMBROSINO, Agustin		0-2	0-1	0-0	1	0	1	1	0	0	1	0	0	5
20	WINDER, Anson		0-1	0-0	0-0	0	1	1	2	0	1	1	0	0	4
23	CALVERT, Cory		1-2	0-0	2-2	1	2	3	2	4	2	2	0	1	16
33	AUSTIN, Nate		3-7	0-1	0-0	3	5	8	5	6	0	1	0	0	17
42	HARWARD, Ian		1-4	0-0	0-0	2	3	5	1	2	0	3	0	0	8
	Team					6	1	7							
	Totals		33-71	7-19	24-29	20	28	48	25	97	18	17	0	6	200

FG % 1st Half: 18-30 60.0% 2nd half: 15-41 36.6% Game: 33-71 46.5% 3FG % 1st Half: 7-14 50.0% 2nd half: 0-5 0.0% Game: 7-19 36.8% FT% 1st Half: 13-16 81.3% 2nd half: 11-13 84.6% Game: 24-29 82.8%

Officials: Tommy Nunez, Jimmy Casas, Horace Shields Technical fouls: Virginia Tech-TEAM. BYU-None. Attendance: 15684

Score by periods	1st	2nd	Total
Virginia Tech	31	40	71
BYLL	56	41	97

Last FG - VT 2nd-00:06, BYU 2nd-02:00. Largest lead - VT None, BYU by 32 2nd-15:21. | In Off 2nd Fast | Points | Paint | T/O | Chance Break | Bench | VT | 30 | 10 | 10 | 6 | 27 | BYU | 40 | 14 | 18 | 7 | 17 |

Deadball Rebounds

Score tied - 0 times. Lead changed - 0 times.

Rehounds

Official Basketball Box Score -- Game Totals -- Final Statistics Loyola Marymount vs BYU 1/3/13 7:05 pm at Provo, Utah, Marriott Center

Loyola Marymount 51 • 7-7, 0-1 WCC

		Total	3-Ptr		Reb	oun	ds							
##	Player	FG-FGA	FG-FGA	FT-FTA	Off	Def	Tot	PF	TP	Α	TO	Blk	Stl	Min
03	IRELAND, Anthony *	4-13	1-4	0-0	2	1	3	4	9	2	3	0	1	32
05	HAMILTON, Ashley *	5-15	3-4	3-3	3	1	4	1	16	2	4	0	1	34
15	OSBORNE, Alex *	1-4	0-0	0-0	2	1	3	3	2	0	0	1	2	19
23	FLINT, Chase *	0-8	0-5	0-0	1	6	7	1	0	2	2	0	0	29
24	EGBEYEMI, Ayodeji *	2-7	1-4	0-0	0	6	6	2	5	3	0	3	0	30
00	WALKER, Taylor	1-1	0-0	1-1	0	0	0	1	3	0	0	0	0	3
01	ENGLISH, Bruce	3-9	1-4	1-2	1	0	1	2	8	0	4	0	0	15
11	STOVER, Nick	2-6	0-1	0-1	0	0	0	0	4	0	0	0	0	10
21	DREXLER, Adam	0-0	0-0	0-0	0	0	0	0	0	0	1	0	0	2
22	OKONJI, Godwin	2-2	0-0	0-0	0	1	1	1	4	1	1	0	0	24
42	MORNAR, Marin	0-0	0-0	0-0	0	1	1	0	0	0	1	0	0	2
	Team				1	1	2							
	Totals	20-65	6-22	5-7	10	18	28	15	51	10	16	4	4	200

FG % 1st Half: 8-34 23.5% 2nd half: 12-31 38.7% Game: 20-65 30.8% Rebour FT % 1st Half: 1-1 100.0 2nd half: 4-6 66.7% Game: 5-7 71.4% 0

Rehounds

Total 3-Ptr

BYU 92 • 11-4, 1-0 WCC

			Total	316		1100	Jour	ius							
##	Player		FG-FGA	FG-FGA	FT-FTA	Off	Def	Tot	PF	TP	Α	TO	Blk	Stl	Min
00	DAVIES, Brandon	*	4-6	0-0	4-6	0	9	9	1	12	3	1	1	0	30
03	TIAWS, Tylei	*	6-13	2-4	6-6	3	6	9	0	20	1	1	0	1	31
10	CARLINO, Matt	*	7-15	4-8	3-5	1	4	5	0	21	5	4	0	4	33
12	SHARP, Josh	*	3-5	0-0	1-2	8	4	12	1	7	2	2	0	2	27
13	ZYLSTRA, Brock	*	1-5	0-3	2-2	0	3	3	2	4	0	2	0	0	13
01	DELGADO, Raul		2-6	1-4	2-2	1	0	1	4	7	0	2	0	1	9
02	CUSICK, Craig		2-3	2-2	0-0	1	3	4	1	6	2	1	0	0	18
05	AMBROSINO, Agustin		2-3	1-1	0-0	1	3	4	1	5	1	1	0	1	9
20	WINDER, Anson		2-2	0-0	0-1	0	0	0	0	4	0	0	0	2	4
23	CALVERT, Cory		1-1	0-0	0-0	0	0	0	0	2	1	0	0	0	3
33	AUSTIN, Nate		1-4	0-1	0-0	3	4	7	1	2	1	0	0	0	17
42	HARWARD, Ian		0-0	0-0	0-0	0	0	0	2	0	0	0	0	1	4
44	KAUFUSI, Bronson		1-1	0-0	0-0	0	0	0	0	2	0	0	0	1	2
	Team					0	1	1							
	Totals		32-64	10-23	18-24	18	37	55	13	92	16	14	1	13	200

FG % 1st Half: 13-30 43.3% 2nd half: 19-34 55.9% Game: 32-64 50.0% 3FG % 1st Half: 5-13 38.5% 2nd half: 5-10 50.0% Game: 10-23 43.5% FT % 1st Half: 4-7 57.1% 2nd half: 14-17 82.4% Game: 18-24 75.0%

Rebound 2

Officials: Kevin Brill, Ken Ditty, Deldre Carr Technical fouls: Loyola Marymount-None. BYU-None. Attendance: 18160

Score by periods	1st	2nd	Total
Loyola Marymount	20	31	51
BYU	35	57	92

Last FG - LMU 2nd-00:02, BYU 2nd-00:06. Largest lead - LMU by 6 1st-13:54, BYU by 44 2nd-00:06. | In Off 2nd Fast | Points | Paint T/O | Chance Break Bench | LMU | 18 | 8 | 2 | 4 | 19 | BYU | 36 | 19 | 9 | 12 | 28 |

Score tied - 2 times. Lead changed - 3 times.

Official Basketball Box Score -- Game Totals -- Final Statistics BYU vs San Francisco Dons 01/05/13 7:05 pm at San Francisco, CA (Memorial Gymnasium)

Total 3-Ptr

BYU 80 • 12-4 (2-0)

			TOLAI	3=PU		Rei	Journ	us .							
##	Player		FG-FGA	FG-FGA	FT-FTA	Off	Def	Tot	PF	TP	Α	TO	Blk	Stl	Min
00	DAVIES, Brandon	*	2-8	0-1	2-3	1	1	2	5	6	3	3	0	0	17
03	HAWS, Tyler	*	9-20	1-2	3-6	0	4	4	1	22	1	1	0	0	37
10	CARLINO, Matt	*	8-15	2-6	4-6	1	6	7	2	22	4	1	0	5	38
12	SHARP, Josh	*	3-4	0-0	0-1	4	6	10	1	6	0	2	0	0	35
13	ZYLSTRA, Brock	*	6-8	3-4	1-2	1	6	7	2	16	1	1	1	2	34
01	DELGADO, Raul		0-1	0-1	0-0	0	0	0	0	0	1	0	0	0	6
02	CUSICK, Craig		1-3	1-3	1-2	0	4	4	1	4	0	0	0	0	17
20	WINDER, Anson		0-0	0-0	0-0	1	0	1	1	0	0	1	0	0	1
33	AUSTIN, Nate		1-3	0-1	0-0	1	1	2	1	2	0	0	0	0	10
42	HARWARD, Ian		0-0	0-0	0-0	0	0	0	2	0	0	0	0	0	1
44	KAUFUSI, Bronson		1-1	0-0	0-0	1	0	1	0	2	0	0	0	0	4
	Team					0	0	0							
	Totals		31-63	7-18	11-20	10	28	38	16	80	10	9	1	7	200

FG % 1st Half: 14-32 43.8% 2nd half: 17-31 54.8% Game: 31-63 49.2% Deadball 3FG % 1st Half: 5-11 45.5% 2nd half: 2-7 28.6% Game: 7-18 38.9% Rebounds FT % 1st Half: 4-6 66.7% 2nd half: 7-14 50.0% Game: 11-20 55.0% 2

San Francisco Dons 76 ● 8-7 (0-2)

		Total	J 1 CI			Journ	us .							
Player		FG-FGA	FG-FGA	FT-FTA	Off	Def	Tot	PF	TP	Α	TO	Blk	Stl	Min
ADAMS, Chris	*	3-6	3-6	0-0	0	1	1	1	9	0	0	0	0	29
XU, Tao	*	1-4	0-0	0-0	0	1	1	4	2	0	2	0	0	13
DICKERSON, Cole	*	8-13	3-4	3-6	3	6	9	3	22	2	3	0	1	36
DERKSEN, Tim	*	3-7	1-4	2-4	0	7	7	3	9	3	3	0	0	35
DOOLIN, Cody	*	8-13	2-4	4-5	0	4	4	2	22	10	4	0	1	38
CHRISTIANSEN, Matt		1-3	0-0	0-0	0	1	1	2	2	0	1	0	0	13
HOFFMANN, Gavin		0-0	0-0	0-0	0	0	0	1	0	0	0	0	0	1
HOLMES, Avry		1-4	1-2	0-0	1	2	3	2	3	0	1	0	1	17
TOLLEFSEN, Mark		3-6	1-4	0-0	0	5	5	1	7	0	0	0	0	18
ROGERS, Frank		0-0	0-0	0-0	0	0	0	0	0	0	0	0	0	0+
Team					0	3	3							
Totals		28-56	11-24	9-15	4	30	34	19	76	15	14	0	3	200
	ADÂMS, Chris XU, Tao DICKERSON, Cole DERKSEN, Tim DOOLIN, Cody CHRISTIANSEN, Matt HOFFMANN, Gavin HOLMES, Avry TOLLEFSEN, Mark ROGERS, Frank Team	ADAMS, Chris XU, Tao DICKERSON, Cole DERKSEN, Tim * DOOLIN, Cody CHRISTIANSEN, Matt HOFFMANN, Gavin HOLMES, Avry TOLLEFSEN, Mark ROGERS, Frank Team	Player FG-FGA ADAMS, Chris * 3-6 XU, Tao * 1-4 DICKERSON, Cole * 8-13 DERKSEN, Tim * 3-7 DOOLIN, Cody * 8-13 CHRISTIANSEN, Matt 1-3 HOLMES, Avry 1-4 TOLLEFSEN, Mark 3-6 ROGERS, Frank 0-0 Team 0-0	Player	Player	Player	Player	Player FG-FGA FG-FGA FT-FTA Off Def Tot ADAMS, Chris * 3-6 3-6 0-0 0 1 1 XU, Tao * 1-4 0-0 0-0 0 1 1 DICKERSON, Cole * 8-13 3-4 3-6 3 6 9 DERKSEN, Tim * 3-7 1-4 2-4 0 7 7 DOOLIN, Cody * 8-13 2-4 4-5 0 4 4 CHRISTIANSEN, Matt 1-3 0-0 0-0 0 0 1 1 HOLMES, Avry 1-4 1-2 0-0 1 2 3 TOLLEFSEN, Mark 3-6 1-4 0-0 0 5 5 ROGERS, Frank 0-0 0-0 0-0 0 0 0 0	Player	Player	Player	Player	Player	Player

FG % 1st Half: 16-26 61.5% 2nd half: 12-30 40.0% Game: 28-56 50.0% 3FG % 1st Half: 9-13 69.2% 2nd half: 2-11 18.2% Game: 11-24 45.8% FT % 1st Half: 5-7 71.4% 2nd half: 4-8 50.0% Game: 9-15 60.0%

Deadball Rebounds 1

Officials: Tony Padilla, Deron White, Horace Shields Technical fouls: BYU-None. San Francisco Dons-None. Attendance: 2123

1	Score by periods	1st	2nd	Total
ı	BYU	37	43	80
ı	San Francisco Dons	46	30	76

Last FG - BYU 2nd-01:51, USF 2nd-00:25. Largest lead - BYU by 6 2nd-01:51, USF by 14 1st-03:30. | In Off 2nd Fast | Points Paint T/O Chance Break Bench | BYU 34 19 12 2 8 | USF 28 13 3 0 12

Score tied - 0 times. Lead changed - 6 times.

Official Basketball Box Score -- Game Totals -- Final Statistics Pepperdine vs BYU

01/10/13 7:05 pm at Provo, Utah, Marriott Center

Pepperdine 51 • 9-7, 1-2

			Total	3-Ptr		Rel	boun	ıds ˌ							
##	Player		FG-FGA	FG-FGA	FT-FTA	Off	Def	Tot	PF	TP	Α	TO	Blk	Stl	Min
00	JACKSON, Lorne	*	3-8	1-5	1-2	0	0	0	2	8	0	3	0	0	21
01	BAKER, Jordan	*	7-12	2-3	4-4	1	4	5	2	20	3	6	0	0	33
05	DAVIS, Stacy	*	2-6	0-0	0-0	0	8	8	0	4	0	0	0	1	30
45	RAINES, Jett	*	1-3	0-0	0-0	0	4	4	2	2	0	3	0	0	24
55	MAEHLEN, Jan	*	1-1	0-0	0-0	2	2	4	3	2	0	0	0	0	13
11	RUSSELL, Atif		0-1	0-0	1-4	0	0	0	3	1	1	0	0	0	6
13	MILLS, Austin		1-7	1-5	1-2	0	1	1	1	4	2	1	0	0	25
31	SKOUEN, Nikolas		2-4	2-4	0-0	2	1	3	1	6	1	3	0	2	21
34	OCHENJE, Manny		1-2	0-0	0-0	0	0	0	2	2	0	0	0	0	5
50	DE FREITAS, Moriba		1-4	0-0	0-0	1	3	4	2	2	0	0	1	0	22
	Team					1	3	4							
	Totals		19-48	6-17	7-12	7	26	33	18	51	7	16	1	3	200

FG % 1st Half: 13-26 50.0% 2nd half: 6-22 27.3% Game: 19-48 39.6% 3FG % 1st Half: 5-9 55.6% 2nd half: 1-8 12.5% Game: 6-17 35.3% FT % 1st Half: 4-4 100.0 2nd half: 3-8 37.5% Game: 7-12 58.3% Deadball Rebounds

BYU 76 • 13-4, 3-0

			lotal	3-Ptr		Ret	ooun	ıds							
##	Player		FG-FGA	FG-FGA	FT-FTA	Off	Def	Tot	PF	TP	Α	TO	Blk	Stl	Min
00	DAVIES, Brandon	*	6-13	0-0	7-9	4	5	9	2	19	2	1	1	2	33
03	HAWS, Tyler	*	8-14	1-3	7-7	1	1	2	0	24	1	1	0	2	30
10	CARLINO, Matt	*	4-8	3-4	2-3	0	4	4	2	13	4	0	0	2	25
12	SHARP, Josh	*	0-3	0-0	0-0	4	1	5	0	0	0	0	0	0	19
13	ZYLSTRA, Brock	*	2-7	0-4	1-2	0	4	4	2	5	6	1	0	3	27
01	DELGADO, Raul		0-2	0-2	0-0	0	0	0	1	0	0	1	0	0	5
02	CUSICK, Craig		4-6	0-1	0-0	0	2	2	3	8	2	0	0	2	20
05	AMBROSINO, Agustin		1-3	1-1	0-0	2	3	5	0	3	0	1	0	0	10
20	WINDER, Anson		1-2	0-0	0-0	0	0	0	0	2	0	0	0	1	5
23	CALVERT, Cory		0-2	0-2	0-0	0	1	1	0	0	1	0	0	0	6
33	AUSTIN, Nate		1-3	0-0	0-1	2	4	6	3	2	2	1	0	0	15
44	KAUFUSI, Bronson		0-0	0-0	0-0	0	0	0	1	0	0	0	0	1	5
_	Team					1	0	1							
	Totals		27-63	5-17	17-22	14	25	39	14	76	18	6	1	13	200

FG % 1st Half: 9-32 28.1% 2nd half: 18-31 58.1% Game: 27-63 42.9% 3FG % 1st Half: 2-11 18.2% 2nd half: 3-6 50.0% Game: 5-17 29.4% FT% 1st Half: 10-12 83.3% 2nd half: 7-10 70.0% Game: 17-22 77.3%

Officials: Michael Eggers, Brett Nansel, Jimmy Casas Technical fouls: Pepperdine-None. BYU-None. Attendance: 14888

Score by periods	1st	2nd	Total
Pepperdine	35	16	51
BYU	30	46	76

Last FG - PEP 2nd-02:41, BYU 2nd-01:37. Largest lead - PEP by 9 1st-04:44, BYU by 25 2nd-01:37.

Off 2nd Fast T/O Chance Break Bench 2 10 0 15 23 14 16 15 Points Paint PEP 22 BYU 26

Score tied - 1 time. Lead changed - 5 times.

Official Basketball Box Score -- Game Totals -- Final Statistics BYU vs Santa Clara 01/12/13 1:30 pm at Santa Clara, Calif.

BYU 82 • 14-4, 4-0 WCC

			Total	3-Ptr		Ret	ooun	ids į							
##	Player		FG-FGA	FG-FGA	FT-FTA	Off	Def	Tot	PF	TP	Α	TO	Blk	Stl	Min
00	DAVIES, Brandon	f	4-8	0-0	5-8	0	8	8	2	13	2	7	1	2	33
12	SHARP, Josh	f	2-5	1-1	0-0	3	2	5	1	5	2	1	0	2	33
03	HAWS, Tyler	g	10-14	1-2	3-4	2	3	5	2	24	1	2	0	3	35
10	CARLINO, Matt	g	5-14	1-4	2-2	2	3	5	2	13	8	0	0	3	35
13	ZYLSTRA, Brock	g	6-8	3-4	0-0	0	2	2	4	15	3	0	0	0	23
01	DELGADO, Raul		0-0	0-0	0-0	0	0	0	0	0	0	0	0	0	0+
02	CUSICK, Craig		0-0	0-0	0-0	0	1	1	0	0	0	0	0	0	8
05	AMBROSINO, Agustin		0-0	0-0	0-0	0	0	0	1	0	0	1	0	0	5
20	WINDER, Anson		2-5	0-0	6-8	1	3	4	2	10	0	0	1	1	14
33	AUSTIN, Nate		1-2	0-1	0-0	1	3	4	1	2	2	0	0	1	13
42	HARWARD, Ian		0-0	0-0	0-0	0	0	0	0	0	0	0	0	0	0+
44	KAUFUSI, Bronson		0-0	0-0	0-0	0	0	0	0	0	0	0	0	0	1
	Team					3	0	3							
	Totals		30-56	6-12	16-22	12	25	37	15	82	18	11	2	12	200

FG % 1st Half: 17-32 53.1% 2nd half: 13-24 54.2% Game: 30-56 53.6% 3F6 % 1st Half: 4-8 50.0% 2nd half: 2-4 50.0% Game: 6-12 50.0% FT % 1st Half: 3-4 75.0% 2nd half: 13-18 72.2% Game: 16-22 72.7%

Santa Clara 64 • 12-6, 1-3 WCC

Ju	Santa ciara 64 6 12 6/ 15 Wee														
			Total	3-Ptr		Rel	oun	ds							
##	Player		FG-FGA	FG-FGA	FT-FTA	Off	Def	Tot	PF	TP	Α	TO	Blk	Stl	Min
15	TRASOLINI, Marc	f	8-12	0-1	1-1	6	8	14	3	17	0	3	1	1	32
42	COWELS, Raymond III	f	5-13	4-7	0-0	4	4	8	4	14	1	1	0	4	26
35	GARRETT, Robert	С	0-2	0-0	0-0	1	1	2	3	0	0	0	1	1	13
00	ROQUEMORE, Evan	g	1-10	0-4	1-4	0	0	0	2	3	8	4	1	0	33
21	FOSTER, Kevin	g	9-19	3-8	1-2	0	1	1	1	22	3	4	1	1	38
03	CLARK, Brandon		0-2	0-1	0-0	0	2	2	0	0	3	2	1	1	18
20	JOHNSON, Denzel		0-0	0-0	0-0	0	0	0	0	0	0	0	0	0	2
24	CLARKE, Julian		0-1	0-1	0-0	0	0	0	0	0	0	0	0	0	4
25	McARTHUR, John		0-0	0-0	0-0	3	0	3	4	0	0	0	1	0	8
31	HARRISON, Niyi		0-1	0-0	3-4	0	2	2	1	3	0	1	1	1	15
44	ATANGA, Yannick		2-5	0-0	1-4	3	1	4	2	5	0	0	0	0	11
	Team					2	0	2							
	Totals		25-65	7-22	7-15	19	19	38	20	64	15	15	7	q	200

FG % 1st Half: 12-29 41.4% 2nd half: 13-36 36.1% Game: 25-65 38.5% 3FG % 1st Half: 4-10 40.0% 2nd half: 3-12 25.0% Game: 7-22 31.8% FT % 1st Half: 4-6 6.7% 2nd half: 3-9 33.3% Game: 7-15 46.7% Deadball Rebounds 4,1

Officials: Frank Harvey, Glen Mayberry, Jeff Ketchu Technical fouls: BYU-None. Santa Clara-None. Attendance: 2853 Kevin Foster broke the WCC record for career threes made at 10:44, 1st H

Score by periods	1st	2nd	Total
BYU	41	41	82
Santa Clara	32	32	64

| In Off 2nd Fast | Points | Points | Points | Points | T/O | Chance Break | Bench | BYU | 36 | 18 | 14 | 4 | 12 | SCU | 26 | 10 | 9 | 0 | 8 |

Last FG - BYU 2nd-03:02, SCU 2nd-00:18. Largest lead - BYU by 21 2nd-00:47, SCU by 2 1st-18:37.

Official Basketball Box Score -- Game Totals -- Final Statistics Saint Mary's vs BYU 01/16/13 9:05 pm at Provo, Utah, Marriott Center

Saint Mary's 70 • 14-4, 3-1

			Total	3-Ptr		Reb	oun	ds							
##	Player		FG-FGA	FG-FGA	FT-FTA	Off	Def	Tot	PF	TP	Α	TO	Blk	Stl	Min
00	WALDOW, Brad	*	1-3	0-0	2-2	5	2	7	3	4	1	4	1	0	20
01	PAGE, Jorden	*	0-2	0-2	0-0	0	0	0	1	0	0	0	0	0	3
03	YOUNG, Mitchell	*	5-8	0-0	0-0	1	6	7	1	10	2	1	1	0	25
04	DELLAVEDOVA, Matthe	*	6-16	3-8	3-4	0	2	2	4	18	8	1	0	2	36
14	HOLT, Stephen	*	8-16	5-9	1-3	1	4	5	2	22	1	0	0	0	38
05	ROWLEY, Kyle		0-0	0-0	0-0	0	0	0	0	0	0	0	0	0	5
12	GIUSTI, Jordan		0-3	0-1	0-0	1	2	3	2	0	1	0	1	2	14
15	LEVESQUE, Beau		0-2	0-0	1-2	1	0	1	2	1	2	2	0	0	21
33	HODGSON, Matt		0-1	0-0	2-2	0	1	1	2	2	0	0	0	0	11
35	WALKER III, James		5-9	2-5	1-2	3	4	7	0	13	0	2	0	2	27
	Team					2	1	3							
	Totals		25-60	10-25	10-15	14	22	36	17	70	15	10	3	6	200

BYU 69 • 14-5, 4-1

ы	0 09 • 14-3, 4-1														
			Total	3-Ptr		Rel	ooun	ds							
##	Player		FG-FGA	FG-FGA	FT-FTA	Off	Def	Tot	PF	TP	Α	TO	Blk	Stl	Min
00	DAVIES, Brandon	*	6-14	0-1	0-0	0	0	0	5	12	2	2	1	0	24
03	HAWS, Tyler	*	8-16	0-2	7-8	1	6	7	2	23	1	1	0	1	38
10	CARLINO, Matt	*	6-12	2-4	2-3	0	4	4	2	16	5	6	0	0	34
12	SHARP, Josh	*	1-1	1-1	0-0	1	1	2	2	3	2	0	0	1	18
13	ZYLSTRA, Brock	*	2-2	2-2	0-0	0	4	4	0	6	3	2	1	0	33
02	CUSICK, Craig		0-0	0-0	0-0	0	1	1	0	0	3	0	0	0	11
05	AMBROSINO, Agustin		0-1	0-1	0-0	0	0	0	0	0	0	0	0	0	1
20	WINDER, Anson		1-1	1-1	0-0	0	4	4	1	3	1	0	0	0	14
33	AUSTIN, Nate		3-4	0-1	0-1	2	2	4	2	6	1	0	1	0	27
	Team					1	2	3							
	Totals		27-51	6-13	9-12	- 5	24	29	14	69	18	11	3	2	200

FG % 1st Half: 15-28 53.6% 2nd half: 12-23 52.2% Game: 27-51 52.9% 3FG % 1st Half: 3-7 42.9% 2nd half: 3-6 50.0% Game: 6-13 46.2% FT % 1st Half: 1-3 33.3% 2nd half: 8-9 88.9% Game: 9-12 75.0% Deadball Rebounds 0

Officials: Michael Irving, Richard Cartmell, Michael Scyphers Technical fouls: Saint Mary's-None. BYU-None. Attendance: 14857

27	43	70
34	35	69
3	!7 34	., 13

Last FG - SMC 2nd-00:00, BYU 2nd-00:02. Largest lead - SMC by 6 2nd-12:19, BYU by 16 1st-12:36.

Official Basketball Box Score -- Game Totals -- Final Statistics San Diego vs BYU 01/19/13 7:05 pm at Provo, Utah, Marriott Center

San Diego 57 • 11-9, 4-1

			Total	3-Ptr		Rel	ooun	ds							
##	Player		FG-FGA	FG-FGA	FT-FTA	Off	Def	Tot	PF	TP	Α	TO	Blk	Stl	Min
00	ANDERSON, Chris	*	3-4	0-0	7-12	0	4	4	2	13	7	2	0	2	32
01	DEE, Johnny	*	5-13	5-10	0-0	0	5	5	3	15	1	0	0	0	33
05	MANRESA, Chris	*	3-7	0-0	1-2	0	6	6	0	7	1	1	2	0	19
25	FAJEMISIN, Simi	*	1-2	0-0	3-4	2	2	4	3	5	1	3	0	0	18
32	RANCIFER, Ken	*	3-8	2-5	0-0	1	1	2	5	8	1	3	0	0	23
02	DAVIS, Mike		2-5	0-2	0-0	0	0	0	0	4	0	0	0	0	17
13	STACKHOUSE, Keith		0-0	0-0	0-0	0	0	0	0	0	0	1	0	0	4
20	MILES, Cameron		0-4	0-0	0-0	0	1	1	0	0	1	1	0	0	15
23	GUIDRY, Trey		0-1	0-0	0-0	0	0	0	0	0	0	0	0	0	3
31	SINIS, John		0-3	0-2	0-0	0	1	1	0	0	0	0	0	1	10
33	KOK, Jito		0-0	0-0	3-5	0	3	3	2	3	0	1	4	0	18
40	KRAMER, Dennis		1-2	0-1	0-0	0	1	1	3	2	0	1	0	0	8
	Team					0	2	2							
	Totals		18-49	7-20	14-23	3	26	29	18	57	12	13	6	3	200

FG % 1st Half: 9-25 36.0% 2nd half: 9-24 37.5% Game: 18-49 36.7% 3FG % 1st Half: 5-7 71.4% 2nd half: 2-13 15.4% Game: 7-20 35.0% FT % 1st Half: 8-11 72.7% 2nd half: 6-12 50.0% Game: 14-23 60.9%

Deadball Rebounds

Deadball Rebounds 1

BYU 74 • 15-5, 5-1

		Total	3-PLF		Rei	Jouri	us .							
##	Player	FG-FGA	FG-FGA	FT-FTA	Off	Def	Tot	PF	TP	Α	TO	Blk	Stl	Min
00	DAVIES, Brandon *	7-12	0-0	3-4	1	6	7	4	17	0	2	0	2	21
03	HAWS, Tyler *	8-20	0-3	9-9	1	1	2	0	25	1	2	0	0	34
10	CARLINO, Matt *	5-14	1-6	0-1	0	3	3	1	11	6	0	0	3	29
12	SHARP, Josh *	1-1	0-0	1-2	0	1	1	4	3	1	0	0	0	10
13	ZYLSTRA, Brock *	4-8	1-4	1-2	2	5	7	0	10	4	2	0	2	29
01	DELGADO, Raul	0-0	0-0	0-0	0	0	0	0	0	0	0	0	0	2
02	CUSICK, Craig	1-1	0-0	0-0	0	1	1	0	2	3	0	0	0	15
05	AMBROSINO, Agustin	0-0	0-0	0-0	0	2	2	1	0	0	0	0	0	6
20	WINDER, Anson	2-2	1-1	1-1	1	1	2	3	6	0	1	0	1	10
23	CALVERT, Cory	0-0	0-0	0-0	0	0	0	0	0	0	1	0	0	3
33	AUSTIN, Nate	0-2	0-0	0-0	2	7	9	4	0	1	1	2	1	32
42	HARWARD, Ian	0-1	0-0	0-0	0	0	0	1	0	0	0	0	0	2
44	KAUFUSI, Bronson	0-1	0-0	0-0	1	4	5	0	0	0	1	0	0	7
	Team				3	2	5							
	Totals	28-62	3-14	15-19	11	33	44	18	74	16	10	2	9	200

FG % 1st Half: 16-33 48.5% 2nd half: 12-29 41.4% Game: 28-62 45.2% 3FG % 1st Half: 1-7 14.3% 2nd half: 2-7 28.6% Game: 3-14 21.4% FT% 1st Half: 10-12 83.3% 2nd half: 5-7 71.4% Game: 15-19 78.9%

Officials: Dennis Flannery Jr., Sam Haddad, Klaus Endrissat Technical fouls: San Diego-RANCIFER, Ken; TEAM. BYU-None. Attendance: 17281

Score by periods	1st	2nd	Total
San Diego	31	26	57
BYU	43	31	74

Last FG - USD 2nd-02:21, BYU 2nd-02:54. Largest lead - USD by 5 1st-18:37, BYU by 19 1st-04:37.

Off 2nd Fast T/O Chance Break Bench 0 3 2 9 17 11 16 8 Score tied - 0 times. Lead changed - 1 time.

Official Basketball Box Score -- Game Totals -- Final Statistics BYU COUGARS vs GONZAGA BULLDOGS 01/24/13 8:00 pm at McCARTHEY ATHLEIC CENTER - SPOKANE, WA

BYU COUGARS 63 • 15-6; 5-2

			Total	3-Ptr		Rel	ooun	ıds į							
##	Player		FG-FGA	FG-FGA	FT-FTA	Off	Def	Tot	PF	TP	Α	TO	Blk	Stl	Min
00	DAVIES, Brandon	f	5-13	0-0	4-5	3	3	6	4	14	0	4	0	3	29
12	SHARP, Josh	f	5-6	0-1	4-6	0	1	1	4	14	0	0	0	0	18
03	HAWS, Tyler	g	0-9	0-1	1-2	1	3	4	2	1	0	2	0	1	33
10	CARLINO, Matt	g	4-11	1-7	2-2	0	1	1	2	11	4	4	0	4	32
13	ZYLSTRA, Brock	g	1-6	1-2	3-3	1	3	4	2	6	1	1	0	1	20
01	DELGADO, Raul		0-0	0-0	0-0	0	0	0	0	0	0	0	0	0	1
02	CUSICK, Craig		0-1	0-0	2-2	0	0	0	1	2	2	0	0	1	16
05	AMBROSINO, Agustin		0-0	0-0	0-0	0	0	0	0	0	0	0	0	0	1
20	WINDER, Anson		2-8	1-4	1-2	1	0	1	2	6	2	0	0	2	18
33	AUSTIN, Nate		4-5	1-2	0-0	5	0	5	3	9	0	2	3	2	27
44	KAUFUSI, Bronson		0-0	0-0	0-0	0	1	1	0	0	0	0	1	0	5
	Team					3	3	6				1			
	Totals		21-59	4-17	17-22	14	15	29	20	63	9	14	4	14	200

FG % 1st Half: 8-31 25.8% 2nd half: 13-28 46.4% Game: 21-59 35.6% 3FG % 1st Half: 1-10 10.0% 2nd half: 3-7 42.9% Game: 4-17 23.5% FT % 1st Half: 4-5 80.0% 2nd half: 13-17 75.5% Game: 17-22 73.5%

GONZAGA BULLDOGS 83 • 18-2; 5-0

-	NEAGA DOLEDOGS 05	-	, .	•											
			Total	3-Ptr		Reb	ooun	ds							
##	Player		FG-FGA	FG-FGA	FT-FTA	Off	Def	Tot	PF	TP	Α	TO	Blk	Stl	Min
13	OLYNYK, Kelly	f	9-9	0-0	8-8	1	8	9	0	26	5	3	1	1	31
20	HARRIS, Elias	f	8-11	0-1	9-13	4	6	10	2	25	1	1	2	1	33
04	PANGOS, Kevin	g	4-9	4-8	0-0	1	2	3	4	12	2	4	0	3	38
05	BELL JR., Gary	g	2-10	1-6	0-0	0	2	2	3	5	4	5	0	1	27
30	HART, Mike	g	2-2	1-1	0-0	0	3	3	2	5	2	1	0	0	18
03	DRANGINIS, Kyle		0-0	0-0	0-0	0	0	0	0	0	0	1	0	1	5
10	EDI, Guy Landry		1-1	0-0	0-0	1	0	1	1	2	0	1	0	0	3
11	STOCKTON, David		1-1	0-0	2-2	0	0	0	3	4	3	1	0	2	18
24	KARNOWSKI, Przemek		1-3	0-0	0-0	0	1	1	1	2	0	1	0	0	6
35	DOWER, Sam		0-2	0-0	0-0	2	1	3	2	0	0	1	2	0	10
43	BARHAM, Drew		1-3	0-2	0-0	0	1	1	0	2	0	0	0	0	11
	Team					1	3	4							
	Totals		29-51	6-18	19-23	10	27	37	18	83	17	19	5	9	200

FG % 1st Half: 15-29 51.7% 2nd half: 14-22 63.6% Game: 29-51 56.9% 3FG % 1st Half: 2-9 22.2% 2nd half: 4-9 44.4% Game: 6-18 33.3% FT % 1st Half: 8-10 80.0% 2nd half: 11-13 84.6% Game: 19-23 82.6%

Officials: Michael Reed, Michael Scyphers, Jimmy Casas Technical fouls: BYU COUGARS-SHARP, Josh. GONZAGA BULLDOGS-None. Attendance: 6000

Score by periods	1st	2nd	Total
BYU COUGARS	21	42	63
GONZAGA BULLDOGS	40	43	83

Last FG - BYU 2nd-02:59, GON 2nd-00:26. Largest lead - BYU None, GON by 23 2nd-19:36.

	In	Off	2nd	Fast	
Points	Paint	T/O	Chance	Break	Bench
BYU	28	19	13	6	17
GON	42	17	12	5	10

Score tied - 0 times. Lead changed - 0 times.

Official Basketball Box Score -- Game Totals -- Final Statistics BYU vs Portland 01/26/13 7:30 PM at Portland, Ore. (Chiles Center)

BYU 85 • 16-6, 6-2 WCC

			Total	3-Ptr		Rel	ooun	ıds							
##	Player		FG-FGA	FG-FGA	FT-FTA	Off	Def	Tot	PF	TP	Α	TO	Blk	Stl	Min
00	DAVIES, Brandon	f	7-14	0-0	6-11	3	8	11	3	20	1	3	1	2	34
12	SHARP, Josh	f	3-4	0-0	0-0	4	1	5	3	6	2	1	0	0	27
03	HAWS, Tyler	9	5-14	2-4	7-10	1	2	3	3	19	2	2	0	3	35
10	CARLINO, Matt	9	10-17	2-2	2-3	1	1	2	1	24	6	2	0	4	37
13	ZYLSTRA, Brock	9	2-6	1-4	0-0	0	3	3	5	5	3	2	0	2	24
02	CUSICK, Craig		1-1	1-1	0-0	0	1	1	2	3	1	0	0	0	12
05	AMBROSINO, Agustin		0-0	0-0	0-0	0	0	0	0	0	0	0	0	0	1
20	WINDER, Anson		2-3	0-1	2-3	1	2	3	2	6	1	1	0	1	15
33	AUSTIN, Nate		1-1	0-0	0-0	0	2	2	5	2	0	0	2	0	15
	Team					0	0	0							
	Totals		31-60	6-12	17-27	10	20	30	24	85	16	11	3	12	200

FG % 1st Half: 15-29 51.7% 2nd half: 16-31 51.6% Game: 31-60 51.7% 3FG % 1st Half: 1-5 20.0% 2nd half: 5-7 71.4% Game: 6-12 50.0% FT % 1st Half: 8-12 66.7% 2nd half: 9-15 60.0% Game: 17-27 63.0%

Portland 67 • 8-14, 1-6 WCC

			lotal	3-Ptr		Rei	ooun	as .							
##	Player		FG-FGA	FG-FGA	FT-FTA	Off	Def	Tot	PF	TP	Α	TO	Blk	Stl	Min
00	BAILEY, Kevin	f	5-9	0-1	2-3	1	0	1	5	12	0	3	0	1	21
12	VAN DER MARS, Thoma	f	3-6	0-0	1-2	1	3	4	2	7	1	1	1	0	20
32	NICHOLAS, Ryan	С	6-11	2-3	2-4	1	10	11	3	16	1	3	0	2	32
15	RODGERS, Derrick	g	2-2	0-0	2-2	0	0	0	0	6	4	5	0	0	28
45	REINFELDS, Oskars	g	1-5	1-3	3-7	1	5	6	2	6	4	2	0	0	28
01	PRESSLEY, Bryce		3-5	0-1	0-0	1	2	3	1	6	4	0	0	3	27
03	RILEY, Tanner		1-1	1-1	0-0	0	1	1	1	3	0	0	0	0	1
11	EHLERS, Jake		0-1	0-0	1-2	1	0	1	2	1	1	1	0	0	11
14	BARKER, Riley		1-5	0-1	2-4	1	3	4	2	4	0	2	2	1	17
21	THIELEKE, Korey		1-4	0-2	4-6	2	0	2	1	6	0	0	2	1	15
	Team					1	2	3							
	Totals		23-49	4-12	17-30	10	26	36	19	67	15	17	5	8	200

FG % 1st Half: 12-25 48.0% 2nd half: 11-24 45.8% Game: 23-49 46.9% 3F6 % 1st Half: 2-4 50.0% 2nd half: 2-8 25.0% Game: 4-12 33.3% FT% 1st Half: 3-8 37.5% 2nd half: 14-22 63.0% Game: 17-30 56.7%

Officials: Michael Greenstein, Milton Stowe, Scott Harris Technical fouls: BYU-None. Portland-RILEY, Tanner. Attendance: 3078 POR No. 3 Tanner Riley Ejected

Score by periods	1st	2nd	Total
BYU	39	46	85
Portland	29	38	67

Last FG - BYU 2nd-00:41, POR 2nd-03:14. Largest lead - BYU by 21 2nd-14:53, POR None.

Off 2nd Fast T/O Chance Break Bench 24 11 8 11 4 10 4 20

Score tied - 1 time. Lead changed - 0 times.

Official Basketball Box Score -- Game Totals -- Final Statistics Brigham Young vs Pepperdine 01/31/13 7:03 p.m. at Malibu, Calif. (Firestone Fieldhouse)

Brigham Young 63 • 17-6, 7-2 WCC

			Total	3-Ptr		. Kei	ooun	ias ,							
##	Player		FG-FGA	FG-FGA	FT-FTA	Off	Def	Tot	PF	TP	Α	TO	Blk	Stl	Min
00	DAVIES, Brandon	f	10-17	0-1	0-2	4	8	12	3	20	3	1	1	0	33
12	SHARP, Josh	f	0-1	0-0	0-0	0	2	2	1	0	0	0	0	0	10
03	HAWS, Tyler	g	9-18	3-6	0-2	0	2	2	1	21	3	3	0	0	36
10	CARLINO, Matt	g	3-11	1-3	5-5	2	3	5	1	12	4	3	0	3	31
13	ZYLSTRA, Brock	g	0-3	0-3	0-0	0	2	2	2	0	1	2	0	0	25
02	CUSICK, Craig		0-1	0-0	0-0	0	0	0	1	0	1	0	0	0	6
05	AMBROSINO, Agustin		0-0	0-0	0-0	0	0	0	0	0	0	0	0	0	2
20	WINDER, Anson		2-4	2-3	0-0	0	1	1	2	6	1	0	0	3	25
23	CALVERT, Cory		0-1	0-0	0-0	0	1	1	0	0	0	0	0	0	5
33	AUSTIN, Nate		1-3	0-0	2-2	3	3	6	4	4	0	1	0	1	22
44	KAUFUSI, Bronson		0-1	0-0	0-0	2	1	3	1	0	1	1	0	0	5
	Team					0	2	2							
	Totals		25-60	6-16	7-11	11	25	36	16	63	14	11	1	7	200

FG % 1st Half: 10-32 31.3% 2nd half: 15-28 53.6% Game: 25-60 41.7% 3FG % 1st Half: 0-9 0.0% 2nd half: 6-7 85.7% Game: 6-16 37.5% FT % 1st Half: 0-2 0.0% 2nd half: 7-9 77.8% Game: 7-11 63.6% Deadball Rebounds

Pepperdine 61 • 10-11, 2-6 WCC

		To	tal	3-Ptr		Reb	ooun	ds							
##	Player	FG-	FGA	FG-FGA	FT-FTA	Off	Def	Tot	PF	TP	Α	TO	Blk	Stl	Min
45	RAINES, Jett	4	-6	0-0	0-0	1	7	8	1	8	1	1	1	1	29
50	DE FREITAS, Moriba	0	-3	0-0	0-0	5	2	7	1	0	2	2	2	1	21
00	JACKSON, Lorne	3-	12	0-7	2-2	0	2	2	3	8	7	4	0	5	32
01	BAKER, Jordan	4-	10	2-4	2-5	0	2	2	2	12	2	2	0	1	24
31	SKOUEN, Nikolas	6	-9	4-7	0-0	0	3	3	3	16	0	2	0	0	38
05	DAVIS, Stacy	5	-9	0-0	7-8	1	6	7	1	17	2	1	0	0	32
11	RUSSELL, Atif	0	-2	0-1	0-0	0	0	0	2	0	1	1	0	0	14
13	MILLS, Austin	0	-1	0-1	0-0	0	0	0	0	0	0	0	0	0	4
55	MAEHLEN, Jan	0	-0	0-0	0-0	0	0	0	2	0	0	1	0	0	6
	Team					0	4	4							
	Totals	22	-52	6-20	11-15	7	26	33	15	61	15	14	3	8	200

FG % 1st Half: 11-28 39.3% 2nd half: 11-24 45.8% Game: 22-52 42.3% 3FG % 1st Half: 3-11 27.3% 2nd half: 3-9 33.3% Game: 6-20 30.0% FT % 1st Half: 6-6 10.00 2nd half: 5-9 55.6% Game: 11-15 73.3%

Officials: Richard Batsell, Daryl Gelinas, Deldre Carr Technical fouls: Brigham Young-None. Pepperdine-None. Attendance: 1824

Score by periods	1st	2nd	Total
Brigham Young	20	43	63
Pepperdine	31	30	61

Last FG - BYU 2nd-00:14, PEP 2nd-01:12. Largest lead - BYU by 4 2nd-04:36, PEP by 12 2nd-19:07.

	In	Off	2nd	Fast	
Points	Paint	T/O	Chance	Break	Bench
BYU	26	21	11	4	10
PEP	20	9	4	10	17

Score tied - 5 times. Lead changed - 5 times.

Official Basketball Box Score -- Game Totals -- Final Statistics Santa Clara vs BYU 02/02/13 7:05 p.m. at Marriott Center, Provo, Utah

Total 3-Ptr

Santa Clara 79 • 17-7, 6-3

		· · · · · · · ·				J								
##	Player	FG-FGA	FG-FGA	FT-FTA	Off	Def	Tot	PF	TP	Α	TO	Blk	Stl	Min
00	ROQUEMORE, Evan *	4-10	1-4	5-5	0	1	1	3	14	2	1	0	3	23
15	TRASOLINI, Marc *	5-10	0-0	5-6	4	4	8	1	15	0	0	0	0	32
21	FOSTER, Kevin *	6-18	3-9	3-4	0	4	4	4	18	9	4	0	1	36
42	COWELS, Raymond III *	3-9	3-8	4-4	0	3	3	2	13	0	1	0	2	31
44	ATANGA, Yannick *	1-3	0-0	0-3	4	5	9	3	2	0	2	0	0	18
03	CLARK, Brandon	4-9	1-2	2-3	0	2	2	1	11	2	1	0	0	23
04	PERRICONE, Kyle	0-0	0-0	0-0	0	0	0	0	0	0	0	0	0	1
20	JOHNSON, Denzel	0-0	0-0	2-2	0	1	1	0	2	0	0	0	0	1
24	CLARKE, Julian	1-2	1-1	0-0	1	0	1	1	3	1	0	0	0	7
25	McARTHUR, John	0-0	0-0	0-0	0	0	0	2	0	0	0	0	0	10
31	HARRISON, Niyi	0-1	0-0	1-2	2	0	2	3	1	0	2	0	0	13
35	GARRETT, Robert	0-1	0-0	0-0	0	0	0	3	0	0	0	1	0	5
	Team				1	1	2							
	Totals	24-63	9-24	22-29	12	21	33	23	79	14	11	1	6	200

Rebounds

FG % 1st Half: 15-34 44.1% 2nd half: 9-29 31.0% Game: 24-63 38.1% 3FG % 1st Half: 7-12 58.3% 2nd half: 2-12 16.7% Game: 9-24 37.5% FT% 1st Half: 9-9 10.00. 2nd half: 13-20 65.0% Game: 22-29 75.9%

Deadball Rebounds 3

BYU 96 • 18-6, 8-2

	•														
			Total	3-Ptr		Reb	ooun	ds .							
##	Player		FG-FGA	FG-FGA	FT-FTA	Off	Def	Tot	PF	TP	Α	TO	Blk	Stl	Min
00	DAVIES, Brandon	*	5-10	0-0	6-13	2	9	11	3	16	2	3	1	2	34
03	HAWS, Tyler	*	11-17	0-2	2-4	1	1	2	1	24	5	2	0	1	35
10	CARLINO, Matt	*	10-17	3-6	5-5	0	3	3	1	28	6	4	1	2	33
13	ZYLSTRA, Brock	*	3-4	1-1	1-2	0	8	8	1	8	3	0	0	2	32
20	WINDER, Anson	*	0-0	0-0	0-0	0	0	0	1	0	0	0	0	0	12
01	DELGADO, Raul		0-1	0-1	0-0	0	0	0	0	0	0	0	1	0	2
02	CUSICK, Craig		1-1	1-1	0-0	0	0	0	2	3	2	0	0	0	9
05	AMBROSINO, Agustin		0-1	0-0	2-2	0	0	0	1	2	0	0	0	0	3
12	SHARP, Josh		5-7	0-0	4-4	4	2	6	4	14	1	0	0	1	24
23	CALVERT, Cory		0-0	0-0	0-0	0	0	0	1	0	0	1	0	0	1
33	AUSTIN, Nate		0-1	0-0	1-2	1	4	5	3	1	0	0	0	0	10
42	HARWARD, Ian		0-1	0-0	0-0	0	0	0	1	0	0	0	0	0	1
44	KAUFUSI, Bronson		0-0	0-0	0-0	0	1	1	1	0	0	0	0	0	4
	Team					2	3	5							
	Totals		35-60	5-11	21-32	10	31	41	20	96	19	10	3	8	200

FG % 1st Half: 15-27 55.6% 2nd half: 20-33 60.6% Game: 35-60 58.3% 3FG % 1st Half: 2-5 40.0% 2nd half: 3-6 50.0% Game: 5-11 45.5% FT % 1st Half: 15-21 71.4% 2nd half: 6-11 54.5% Game: 21-32 65.6%

Officials: Tommy Nunez, Brett Nansel, Marc Beasley Technical fouls: Santa Clara-None. BYU-None. Attendance: 17228

Score by periods	1st	2nd	Total
Santa Clara	46	33	79
BYU	47	49	96

Last FG - SCU 2nd-00:32, BYU 2nd-02:00. Largest lead - SCU by 3 1st-17:21, BYU by 23 2nd-05:20.

 Off
 2nd
 Fast

 T/O
 Chance
 Break
 Bench

 11
 15
 4
 17

 17
 15
 20
 20
 Score tied - 10 times. Lead changed - 8 times.

Deadball Rebounds 5

Official Basketball Box Score -- Game Totals -- Final Statistics BYU vs San Diego 2/7/13 7:05 pm at San Diego, CA (Jenny Craig Pavilion)

BYU 68 • 18-7 (8-3 WCC)

			Total	3-Ptr		Re	boun	ds							
##	Player		FG-FGA	FG-FGA	FT-FTA	Off	Def	Tot	PF	TP	Α	TO	Blk	Stl	Min
00	DAVIES, Brandon	f	8-14	0-0	4-10	4	6	10	3	20	2	1	0	3	34
12	SHARP, Josh	f	0-0	0-0	0-0	0	0	0	2	0	2	0	0	0	9
03	HAWS, Tyler	g	10-17	2-2	5-7	2	1	3	2	27	0	3	0	3	40-
10	CARLINO, Matt	g	4-14	1-7	0-0	0	3	3	4	9	4	5	0	4	37
13	ZYLSTRA, Brock	g	0-7	0-4	0-0	2	4	6	4	0	2	2	0	0	28
02	CUSICK, Craig		1-1	1-1	0-0	0	1	1	1	3	0	2	0	1	13
05	AMBROSINO, Agustin		1-2	1-2	0-0	0	0	0	0	3	0	1	0	0	1
20	WINDER, Anson		1-3	0-1	0-0	0	1	1	3	2	0	0	0	0	13
33	AUSTIN, Nate		1-4	0-1	1-3	2	6	8	0	3	0	1	1	1	21
42	HARWARD, Ian		0-0	0-0	0-0	0	0	0	0	0	0	0	0	0	1
44	KAUFUSI, Bronson		0-0	0-0	1-2	1	0	1	0	1	0	0	0	0	3
	Team					1	0	1							
	Totals		26-62	5-18	11-22	12	22	34	19	68	10	15	1	12	200

FG % 1st Half: 15-29 51.7% 2nd half: 11-33 33.3% Game: 26-62 41.9% 3FG % 1st Half: 3-10 30.0% 2nd half: 2-8 25.0% Game: 5-18 27.8% FT % 1st Half: 3-7 42.9% 2nd half: 8-15 53.3% Game: 11-22 50.0%

San Diego 74 • 13-12 (6-4 WCC)

			Total	3-Ptr		Rel	ooun	ıds .							
##	Player		FG-FGA	FG-FGA	FT-FTA	Off	Def	Tot	PF	TP	Α	TO	Blk	StI	Min
05	MANRESA, Chris	f	5-11	0-0	0-0	3	7	10	1	10	1	2	0	0	28
32	RANCIFER, Ken	f	6-13	3-6	1-2	1	1	2	5	16	6	1	2	0	31
40	KRAMER, Dennis	f	4-7	0-1	0-2	2	8	10	4	8	2	3	1	0	19
00	ANDERSON, Chris	g	2-6	0-1	2-2	0	4	4	1	6	5	6	0	4	36
01	DEE, Johnny	g	6-10	3-6	4-5	1	1	2	2	19	0	3	0	0	36
13	STACKHOUSE, Keith		0-0	0-0	0-0	0	0	0	0	0	0	0	0	0	2
20	MILES, Cameron		1-2	0-1	2-2	0	4	4	0	4	0	3	0	0	15
25	FAJEMISIN, Simi		2-2	0-0	3-3	1	1	2	1	7	0	1	0	0	10
31	SINIS, John		0-2	0-2	0-0	1	1	2	1	0	2	1	0	0	11
33	KOK, Jito		2-3	0-0	0-0	0	2	2	2	4	0	0	2	0	12
	Team					0	3	3							
	Totals		28-56	6-17	12-16	9	32	41	17	74	16	20	5	4	200

FG % 1st Half: 16-33 48.5% 2nd half: 12-23 52.2% Game: 28-56 50.0% 3FG % 1st Half: 16- 16.7% 2nd half: 5:11 45.5% Game: 17-1 35.3% FT % 1st Half: 7-7 10.00 2nd half: 5-9 55.6% Game: 12-16 75.0%

Deadball Rebounds 1

Officials: Jimmy Casas, Kurt Walker, Ronald Brokenbrough Technical fouls: BYU-None. San Diego-None. Attendance: 3296

Score by periods	1st	2nd	Total
BYU	36	32	68
San Diego	40	34	74

Last FG - BYU 2nd-00:13, USD 2nd-03:02. Largest lead - BYU by 8 1st-13:50, USD by 11 2nd-13:56.

Official Basketball Box Score -- Game Totals -- Final Statistics San Francisco vs BYU 02/09/13 7:05 pm at Provo, Utah, Marriott Center

San Francisco 99 • 11-13, 4-7

			Total	3-Ptr		Re	boun	ds							
##	Player		FG-FGA	FG-FGA	FT-FTA	Off	Def	Tot	PF	TP	Α	TO	Blk	Stl	Min
10	ADAMS, Chris	*	6-8	5-6	0-2	0	3	3	3	17	3	1	0	2	28
25	DICKERSON, Cole	*	6-9	1-4	1-2	1	10	11	4	14	3	2	1	0	31
3	CHRISTIANSEN, Matt	*	1-2	0-0	1-2	0	3	3	5	3	0	2	0	0	12
32	DERKSEN, Tim	*	0-5	0-2	0-0	1	4	5	0	0	1	1	1	0	13
45	DOOLIN, Cody	*	6-8	2-3	2-4	0	3	3	1	16	8	1	0	1	28
12	HOLMES, Avry		3-7	3-5	8-10	0	1	1	2	17	1	1	0	1	28
15	XU, Tao		1-3	0-0	1-2	3	1	4	0	3	0	2	0	0	7
21	PARKER, De'End		8-11	3-3	4-6	1	2	3	2	23	4	1	0	0	30
23	TOLLEFSEN, Mark		0-0	0-0	2-2	0	1	1	0	2	1	0	0	0	7
31	ROGERS, Frank		1-3	0-0	2-4	1	1	2	5	4	0	1	0	0	16
	Team					1	1	2							
	Totals		32-56	14-23	21-34	8	30	38	22	99	21	12	2	4	200

FG % 1st Half: 14-31 45.2% 2nd half: 18-25 72.0% Game: 32-56 57.1% 3FG % 1st Half: 5-13 38.5% 2nd half: 9-10 90.0% Game: 14-23 60.9% FT % 1st Half: 6-13 46.2% 2nd half: 15-21 71.4% Game: 21-34 61.8%

Deadball Rebounds

BYU 87 • 18-8, 8-4

		lotai	3-Ptr		. Kei	ooun	as .							
##	Player	FG-FGA	FG-FGA	FT-FTA	Off	Def	Tot	PF	TP	Α	TO	Blk	Stl	Min
00	DAVIES, Brandon *	4-12	0-0	5-7	2	7	9	4	13	3	3	0	1	31
03	HAWS, Tyler *	4-16	0-4	8-8	1	3	4	4	16	4	1	0	0	38
10	CARLINO, Matt *	4-12	1-4	1-2	0	0	0	2	10	3	1	0	0	23
12	SHARP, Josh *	2-3	0-0	2-2	3	3	6	2	6	1	1	0	1	23
13	ZYLSTRA, Brock *	6-12	2-6	4-4	0	3	3	2	18	1	0	0	1	31
02	CUSICK, Craig	4-5	3-3	1-2	0	3	3	3	12	3	0	0	4	25
05	AMBROSINO, Agustin	0-0	0-0	0-0	0	0	0	0	0	0	0	0	0	0+
20	WINDER, Anson	0-0	0-0	2-2	0	0	0	1	2	0	0	0	0	6
23	CALVERT, Cory	1-3	0-2	1-1	0	0	0	1	3	1	0	0	0	8
33	AUSTIN, Nate	1-1	0-0	0-0	0	1	1	2	2	0	1	0	0	10
44	KAUFUSI, Bronson	2-2	0-0	1-1	1	0	1	2	5	0	0	0	1	5
	Team				3	0	3							
	Totals	28-66	6-19	25-29	10	20	30	23	87	16	7	0	8	200

FG % 1st Half: 17-35 48.6% 2nd half: 11-31 35.5% Game: 28-66 42.4% 3FG % 1st Half: 2-9 22.2% 2nd half: 4-10 40.0% Game: 6-19 31.6% FT% 1st Half: 12-12 10.00 2nd half: 13-17 76.5% Game: 25-29 86.2%

Deadball Rebounds 2

Officials: Michael Irving, Ken Ditty, Justin Van Duyne Technical fouls: San Francisco-None. BYU-HAWS, Tyler. Attendance: 15477

Score by periods	1st	2nd	Total
San Francisco	39	60	99
BYU	48	39	87

Last FG - USF 2nd-00:23, BYU 2nd-00:08. Largest lead - USF by 16 2nd-00:45, BYU by 15 2nd-18:13.

Score tied - 4 times. Lead changed - 3 times.

Official Basketball Box Score -- Game Totals -- Final Statistics Portland vs BYU 02/16/13 7:05 pm at Provo, Utah, Marriott Center

Total 3-Ptr

Portland 72 • 10-18, 3-10

			Total	J-F U		I/CI	Journ	ius .							
##	Player		FG-FGA	FG-FGA	FT-FTA	Off	Def	Tot	PF	TP	Α	TO	Blk	Stl	Min
00	BAILEY, Kevin	*	3-8	0-2	0-0	1	1	2	3	6	1	2	0	0	19
01	PRESSLEY, Bryce	*	1-4	0-3	0-0	0	3	3	0	2	8	1	0	4	34
12	VAN DER MARS, Thoma	*	7-10	0-0	5-7	1	3	4	3	19	2	2	0	1	22
15	RODGERS, Derrick	*	2-9	0-2	0-0	0	1	1	0	4	5	2	0	1	28
32	NICHOLAS, Ryan	*	3-7	1-1	0-0	0	3	3	3	7	0	1	0	0	26
03	RILEY, Tanner		5-8	4-6	1-2	0	1	1	0	15	2	1	0	0	19
11	EHLERS, Jake		3-4	2-3	0-0	1	3	4	0	8	1	1	0	1	18
14	BARKER, Riley		0-2	0-0	1-2	0	1	1	2	1	0	1	1	0	14
25	AHERN, David		0-0	0-0	0-1	0	0	0	0	0	0	0	0	0	0
45	REINFELDS, Oskars		4-8	2-5	0-2	2	1	3	2	10	3	1	0	0	20
	Team					5	1	6							
	Totals		28-60	9-22	7-14	10	18	28	13	72	22	12	1	7	200

Rehounds

FG % 1st Half: 10-30 33.3% 2nd half: 18-30 60.0% Game: 28-60 46.7% 3FG % 1st Half: 3-11 27.3% 2nd half: 6-11 54.5% Game: 9-22 40.9% FT % 1st Half: 2-5 40.0% 2nd half: 5-9 55.6% Game: 7-14 50.0%

BYU 86 • 19-8, 9-4

		lotai	3-Ptr		Kei	ooun	as .							
##	Player	FG-FGA	FG-FGA	FT-FTA	Off	Def	Tot	PF	TP	Α	TO	Blk	Stl	Min
00	DAVIES, Brandon *	8-12	0-0	7-8	1	3	4	1	23	5	3	3	0	29
02	CUSICK, Craig *	3-7	3-5	1-2	0	3	3	2	10	7	1	0	0	36
03	HAWS, Tyler *	13-19	1-2	1-2	2	6	8	0	28	3	0	0	2	35
10	CARLINO, Matt *	4-6	1-1	1-1	0	2	2	1	10	7	2	1	2	32
13	ZYLSTRA, Brock *	3-6	1-3	2-2	0	6	6	2	9	0	2	0	1	25
01	DELGADO, Raul	0-1	0-1	0-0	0	0	0	0	0	0	0	0	0	2
05	AMBROSINO, Agustin	0-0	0-0	0-0	0	0	0	3	0	0	0	0	0	1
12	SHARP, Josh	0-1	0-0	0-0	1	0	1	2	0	1	0	0	0	12
20	WINDER, Anson	1-2	0-1	0-0	0	0	0	0	2	3	0	0	0	10
23	CALVERT, Cory	0-1	0-0	0-0	0	0	0	1	0	0	0	0	0	2
33	AUSTIN, Nate	1-1	0-0	0-1	2	0	2	1	2	0	0	0	0	8
44	KAUFUSI, Bronson	1-1	0-0	0-0	1	0	1	1	2	0	0	0	0	8
	Team				0	4	4							
	Totals	34-57	6-13	12-16	7	24	31	14	86	26	8	4	5	200

FG % 1st Half: 17-28 60.7% 2nd half: 17-29 58.6% Game: 34-57 59.6% 3FG % 1st Half: 48-50.0% 2nd half: 2-5 40.0% Game: 34-57 59.6% FT % 1st Half: 8-11 72.7% 2nd half: 4-5 80.0% Game: 12-16 75.0%

Deadball Rebounds 2

Officials: Richard Cartmell, Richard Batsell, James Giron Technical fouls: Portland-None. BYU-None. Attendance: 17009

Score by periods	1st	2nd	Total
Portland	25	47	72
BYLL	46	40	86

Last FG - POR 2nd-00:43, BYU 2nd-02:40. Largest lead - POR None, BYU by 24 2nd-09:17.

Official Basketball Box Score -- Game Totals -- Final Statistics Utah State vs BYU 02/19/13 7:05 pm at Provo, Utah, Marriott Center

Utah State 68 • 18-7, 9-5 WAC

	0														
			Total	3-Ptr		Rel	ooun	ds .							
##	Player		FG-FGA	FG-FGA	FT-FTA	Off	Def	Tot	PF	TP	Α	TO	Blk	Stl	Min
00	Davis, Marcel	*	2-6	0-3	1-2	0	2	2	4	5	0	3	0	1	34
01	Clifford, Ben	*	2-3	0-0	0-0	0	2	2	4	4	2	2	1	0	27
05	Shaw, Jarred	*	6-11	0-0	1-4	0	8	8	5	13	0	4	2	1	28
15	Jean, Marvin	*	4-11	2-8	1-2	2	2	4	1	11	4	5	1	2	37
21	Butterfield, Spencer	*	6-16	2-8	7-8	4	10	14	4	21	5	3	0	1	36
04	Lopez, Matt		0-0	0-0	0-0	0	0	0	1	0	0	0	0	0	0+
20	Roland, TeNale		1-2	1-2	2-2	1	1	2	4	5	1	1	0	0	13
25	Stone, Jordan		2-3	0-0	5-9	3	0	3	1	9	2	0	4	0	25
	Team					3	1	4							
	Totals		23-52	5-21	17-27	13	26	39	24	68	14	18	8	5	200

FG % 1st Half: 11-25 44.0% 2nd half: 12-27 44.4% Game: 23-52 44.2% 3FG % 1st Half: 2-13 15.4% 2nd half: 3-18 37.5% Game: 5-21 23.8% FT % 1st Half: 8-15 53.3% 2nd half: 9-12 75.0% Game: 17-27 63.0%

BYU 70 • 20-8, 9-4 WCC

	•		Total	3-Ptr		Rel	oour	ıds							
##	Player		FG-FGA	FG-FGA	FT-FTA	Off	Def	Tot	PF	TP	Α	TO	Blk	Stl	Min
00	DAVIES, Brandon	*	2-5	0-0	6-6	0	4	4	4	10	1	3	0	3	24
02	CUSICK, Craig	*	1-7	0-4	2-2	3	2	5	3	4	2	2	0	3	27
03	HAWS, Tyler	*	7-19	1-5	12-14	1	1	2	2	27	0	1	0	3	36
10	CARLINO, Matt	*	3-12	1-7	2-2	0	3	3	3	9	5	2	0	1	32
13	ZYLSTRA, Brock	*	4-6	2-4	0-1	1	2	3	4	10	1	1	0	1	20
01	DELGADO, Raul		0-0	0-0	0-0	0	0	0	2	0	0	0	0	0	2
05	AMBROSINO, Agustin		0-0	0-0	0-0	0	0	0	0	0	0	0	0	0	1
12	SHARP, Josh		0-1	0-0	2-2	1	1	2	1	2	0	1	0	1	13
20	WINDER, Anson		0-0	0-0	4-6	1	3	4	0	4	0	0	0	0	11
23	CALVERT, Cory		1-3	0-1	0-0	0	0	0	1	2	1	1	0	1	8
33	AUSTIN, Nate		0-0	0-0	0-0	2	1	3	4	0	0	1	0	1	11
44	KAUFUSI, Bronson		1-1	0-0	0-0	1	2	3	3	2	0	0	2	0	15
	Team					2	2	4							
	Totals		19-54	4-21	28-33	12	21	33	27	70	10	12	2	14	200

FG % 1st Half: 11-24 45.8% 2nd half: 8-30 26.7% Game: 19-54 35.2% 3FG % 1st Half: 3-11 27.3% 2nd half: 1-10 10.0% Game: 4-21 19.0% FT % 1st Half: 16-20 80.0% 2nd half: 12-13 92.3% Game: 28-33 84.8%

Officials: Larry Spaulding, Eric Curry, Tom O'Neil Technical fouls: Utah State-None. BYU-None. Attendance: 16569

Score by periods	1st	2nd	Total
Utah State	32	36	68
BYU	41	29	70

Last FG - USU 2nd-01:33, BYU 2nd-00:01. Largest lead - USU by 2 1st-18:55, BYU by 11 2nd-19:04.

Off 2nd Fast T/O Chance Break Bench 14 15 6 14 18 12 5 10

Score tied - 3 times. Lead changed - 5 times.

Official Basketball Box Score -- Game Totals -- Final Statistics BYU vs Saint Mary's (CA) 2/21/13 8pm at Moraga, Calif.

BYU 57 • 20-9, 9-5 WCC

			Total	3-Ptr		Reb	oun	ds .							
##	Player		FG-FGA	FG-FGA	FT-FTA	Off	Def	Tot	PF	TP	Α	TO	Blk	Stl	Min
00	DAVIES, Brandon	f	10-16	0-1	5-7	2	7	9	4	25	4	3	0	1	38
02	CUSICK, Craig	g	1-4	1-2	0-0	0	1	1	5	3	0	0	0	0	16
03	HAWS, Tyler	g	4-10	0-0	4-4	0	6	6	4	12	1	2	0	1	36
10	CARLINO, Matt	g	1-5	0-3	0-2	0	1	1	2	2	2	5	0	0	35
13	ZYLSTRA, Brock	g	2-3	1-2	1-2	0	0	0	2	6	1	0	0	1	25
01	DELGADO, Raul		1-1	1-1	0-0	0	1	1	0	3	0	0	0	0	7
12	SHARP, Josh		0-0	0-0	0-0	0	0	0	1	0	0	1	0	0	1
20	WINDER, Anson		0-0	0-0	0-0	0	0	0	1	0	0	0	0	0	4
23	CALVERT, Cory		0-0	0-0	0-0	0	0	0	0	0	0	1	0	0	3
33	AUSTIN, Nate		2-2	0-0	2-2	1	1	2	3	6	1	2	1	1	25
44	KAUFUSI, Bronson		0-0	0-0	0-2	0	2	2	1	0	0	0	0	0	10
	Team					2	2	4							
	Totals		21-41	3-9	12-19	5	21	26	23	57	9	14	1	4	200

FG % 1st Half: 13-22 59.1% 2nd half: 8-19 42.1% Game: 21-41 51.2% 3FG % 1st Half: 2-5 40.0% 2nd half: 1-4 25.0% Game: 3-9 33.3% FT % 1st Half: 4-6 66.7% 2nd half: 8-13 61.5% Game: 12-19 63.2%

Deadball Rebounds 3

Saint Mary's (CA) 64 • 23-5, 12-2 WCC

			IULai	. J=PU		Rei	Journ	us .							
##	Player		FG-FGA	FG-FGA	FT-FTA	Off	Def	Tot	PF	TP	Α	TO	Blk	Stl	Min
00	WALDOW, Brad	f	3-5	0-0	2-4	4	2	6	4	8	1	0	0	1	25
03	YOUNG, Mitchell	f	1-4	0-0	3-4	1	1	2	1	5	0	0	0	0	13
01	PAGE, Jorden	g	0-2	0-2	0-0	0	1	1	0	0	0	0	0	1	10
04	DELLAVEDOVA, Matthe	g	6-14	3-9	5-6	1	3	4	0	20	4	3	0	1	40
14	HOLT, Stephen	g	2-9	0-6	3-3	2	2	4	2	7	2	1	0	2	38
05	ROWLEY, Kyle		0-1	0-0	0-0	0	1	1	0	0	0	0	0	0	5
12	GIUSTI, Jordan		1-4	0-2	2-2	1	2	3	2	4	2	0	0	2	27
15	LEVESQUE, Beau		4-8	2-3	7-7	1	7	8	4	17	0	2	0	1	30
33	HODGSON, Matt		0-0	0-0	0-0	1	0	1	2	0	0	0	2	0	7
35	WALKER III, James		1-3	1-2	0-0	1	1	2	0	3	0	0	0	0	5
	Team					1	0	1				4			
	Totals		18-50	6-24	22-26	13	20	33	15	64	9	10	2	8	200

FG % 1st Half: 9-26 34.6% 2nd half: 9-24 37.5% Game: 18-50 36.0% 3F6 % 1st Half: 4-14 28.6% 2nd half: 2-10 20.0% Game: 6-24 25.0% FT % 1st Half: 6-9 66.7% 2nd half: 16-17 94.1% Game: 22-26 84.6%

Officials: Michael Reed, Gregory Nixon, Tommy Nunez Technical fouls: BYU-DAVIES, Brandon. Saint Mary's (CA)-WALDOW, Brad; YOUNG, Mitchell.

Attendance: 3500

Score by periods	1st	2nd	Total
BYU	32	25	57
Saint Mary's (CA)	28	36	64

sst FG - BYU 2nd-02:07, SMC 2nd-02:22. argest lead - BYU by 7 1st-14:25, SMC by 7 2nd-00:03.

Points	In Paint	Off T/O	2nd Chance	Fast Break	Bench
BYU	33	9	4	3	9
SMC	16	12	9	0	24

Official Basketball Box Score -- Game Totals -- Final Statistics Gonzaga vs BYU 02/28/13 9:05 pm at Provo, Utah, Marriott Center

Gonzaga 70 • 28-2, 15-0

				Total	3-Ptr		Rel	ooun	ids							
#	##	Player		FG-FGA	FG-FGA	FT-FTA	Off	Def	Tot	PF	TP	Α	TO	Blk	Stl	Min
0)4	PANGOS, Kevin	*	2-13	1-12	2-2	1	2	3	3	7	1	0	0	1	35
C)5	BELL JR., Gary	*	5-10	4-8	1-2	1	1	2	3	15	2	1	0	0	33
1	13	OLYNYK, Kelly	*	7-10	0-1	5-9	1	2	3	3	19	2	2	2	0	35
2	20	HARRIS, Elias	*	3-6	0-1	5-8	1	8	9	2	11	4	2	0	1	26
3	30	HART, Mike	*	0-1	0-1	0-1	2	6	8	2	0	0	2	0	2	28
C	3	DRANGINIS, Kyle		1-1	1-1	0-2	0	0	0	0	3	0	0	0	0	4
1	10	EDI, Guy Landry		0-0	0-0	0-0	0	0	0	0	0	0	0	0	0	1
1	1	STOCKTON, David		1-5	0-3	2-3	0	4	4	2	4	4	0	0	1	16
2	24	KARNOWSKI, Przemek		0-1	0-0	0-2	0	0	0	0	0	0	0	0	0	3
3	35	DOWER, Sam		3-3	0-0	2-2	1	1	2	3	8	1	0	0	0	11
4	13	BARHAM, Drew		0-3	0-3	3-3	0	4	4	0	3	1	0	0	0	8
		Team					3	1	4							
		Totals		22-53	6-30	20-34	10	29	39	18	70	15	7	2	5	200

FG % 1st Half: 10-27 37.0% 2nd half: 12-26 46.2% Game: 22-53 41.5% 3F6 % 1st Half: 3-16 18.8% 2nd half: 3-14 21.4% Game: 62-30 20.0% FT % 1st Half: 12-18 66.7% 2nd half: 8-16 50.0% Game: 20-34 58.8%

BYU 65 • 20-10.9-6

ъ.	5.0 05 0 20 10,5 0														
		Total 3-Ptr Rebounds													
##	Player		FG-FGA	FG-FGA	FT-FTA	Off	Def	Tot	PF	TP	Α	TO	Blk	Stl	Min
00	DAVILS, DIANGON	*	4-11	0-0	4-4	2	9	11	4	12	3	2	0	0	29
02	CUSICK, Craig	*	2-6	2-4	4-6	0	4	4	2	10	3	1	0	0	30
03	HAWS, Tyler	*	8-18	0-0	3-5	1	5	6	1	19	0	0	0	0	37
10	CARLINO, Platt	*	3-11	1-3	0-0	1	3	4	1	7	2	2	0	1	23
13	ZILSIKA, DIUCK	*	3-8	3-5	1-2	2	3	5	1	10	2	2	0	0	34
01	DELGADO, Raul		0-1	0-1	0-0	0	2	2	2	0	0	0	0	0	3
05	AMBROSINO, Agustin		0-1	0-1	0-0	0	0	0	1	0	0	0	0	0	3
12	SHARP, Josh		0-0	0-0	0-0	0	0	0	0	0	0	0	0	0	1
20	WINDER, Anson		1-3	0-2	0-0	1	0	1	1	2	2	0	0	0	7
23	CALVERT, Cory		0-1	0-0	0-0	0	0	0	0	0	0	1	0	1	3
33	AUSTIN, Nate		1-2	0-1	0-1	3	0	3	5	2	0	0	0	1	18
42	HARWARD, Ian		0-0	0-0	0-0	1	0	1	0	0	0	0	0	0	2
44	KAUFUSI, Bronson		1-1	0-0	1-4	2	0	2	5	3	1	0	0	1	10
	Team					3	1	4							
	Totals		23-63	6-17	13-22	16	27	43	23	65	13	8	0	4	200

FG % 1st Half: 12-34 35.3% 2nd half: 11-29 37.9% Game: 23-63 36.5% 3FG % 1st Half: 2-9 22.2% 2nd half: 4-8 50.0% Game: 6-17 35.3% FT % 1st Half: 5-11 45.5% 2nd half: 8-11 72.7% Game: 13-22 59.1%

Official Basketball Box Score -- Game Totals -- Final Statistics

San Diego vs BYU 03/08/13 8:30 pm at Orleans Arena (Las Vegas, NV)

Deadball Rebounds

Officials: Michael Greenstein, Michael Irving, Kevin Brill Technical fouls: Gonzaga-None. BYU-None. Attendance: 19731

Score by periods	1st	2nd	Total
Gonzaga	35	35	70
BYU	31	34	65

Off 2nd Fast T/O Chance Break Bench 12 16 4 18 7 19 2 7

Last FG - GON 2nd-00:43, BYU 2nd-02:49. Largest lead - GON by 11 2nd-10:51, BYU None.

Score tied - 1 time. Lead changed - 0 times.

Official Basketball Box Score -- Game Totals -- Final Statistics BYU vs Loyola Marymount 03/02/13 8:00 p.m. at Los Angeles, CA (Gersten Pavilion)

BYU 73 • 21-10,10-6 WCC

		lotal	. 3-Ptr		Rel	boun	ıds							
##	Player	FG-FGA	FG-FGA	FT-FTA	Off	Def	Tot	PF	TP	Α	TO	Blk	Stl	Min
00	DAVIES, Brandon	4-6	0-0	3-5	2	6	8	4	11	0	2	0	3	21
02	CUSICK, Craig	1-3	1-1	0-0	2	3	5	2	3	1	1	0	0	28
03	HAWS, Tyler	4-12	2-4	14-14	1	5	6	1	24	0	3	0	0	32
10	CARLINO, Matt	4-6	2-3	1-3	0	3	3	3	11	7	9	0	0	28
13	ZYLSTRA, Brock	3-7	1-5	1-2	1	0	1	2	8	1	2	0	0	27
01	DELGADO, Raul	0-1	0-1	0-0	0	0	0	2	0	0	0	0	0	2
05	AMBROSINO, Agustin	1-2	0-1	1-2	0	3	3	1	3	0	0	0	0	8
12	SHARP, Josh	1-2	0-0	2-2	1	3	4	4	4	1	1	0	1	19
20	WINDER, Anson	0-0	0-0	0-0	0	0	0	1	0	0	1	0	0	2
23	CALVERT, Cory	1-4	0-1	2-2	2	0	2	0	4	0	0	0	0	10
33	AUSTIN, Nate	1-1	0-0	1-2	1	1	2	3	3	0	0	0	1	11
44	KAUFUSI, Bronson	1-3	0-0	0-2	3	3	6	1	2	0	0	0	1	12
	Team				1	2	3							
	Totals	21-47	6-16	25-34	14	29	43	24	73	10	19	0	6	200

FG % 1st Half: 14-31 45.2% 2nd half: 7-16 43.8% Game: 21-47 44.7% 3F6 % 1st Half: 2-9 22.2% 2nd half: 4-7 57.1% Game: 6-16 37.5% FT % 1st Half: 4-5 80.0% 2nd half: 21-29 72.4% Game: 25-34 73.5%

San Diego 72 • 16-17

Player

13

05

00 DAVIES, Brandon

HAWS, Tyler CARLINO, Matt

ZYLSTRA, Brock

DELGADO, Raul CUSICK, Craig AMBROSINO, Agustin

os AMBROSINO, AGUSTIN SHARP, Josh WINDER, Anson CALVERT, Cory KAUFUSI, Bronson

33 AUSTIN, Nate

			Total	3-Ptr		Re	bour	ıds							
##	Player		FG-FGA	FG-FGA	FT-FTA	Off	Def	Tot	PF	TP	Α	TO	Blk	Stl	Min
05	MANRESA, Chris	f	1-4	0-0	1-4	0	10	10	3	3	2	2	1	0	31
32	RANCIFER, Ken	f	5-9	3-5	2-4	1	2	3	2	15	3	1	0	1	32
40	KRAMER, Dennis	f	0-1	0-0	0-0	0	0	0	2	0	0	0	0	0	7
00	ANDERSON, Chris	9	5-11	2-4	4-4	0	3	3	0	16	6	2	1	2	33
01	DEE, Johnny	9	7-17	3-10	8-11	0	2	2	0	25	1	3	0	2	33
02	DAVIS, Mike		2-3	0-1	2-2	1	1	2	3	6	0	0	0	1	14
20	MILES, Cameron		0-2	0-1	0-0	0	1	1	0	0	2	1	0	1	7
25	FAJEMISIN, Simi		0-1	0-0	0-0	0	3	3	4	0	0	1	0	0	17
31	SINIS, John		0-1	0-0	0-1	1	1	2	1	0	0	1	0	0	7
33	KOK, Jito		3-4	0-0	1-2	4	1	5	3	7	0	1	2	0	19
	Team					1	3	4							
	Totals		23-53	8-21	18-28	8	27	35	18	72	14	12	4	7	200

FG-FGA FG-FGA FT-FTA Off Def Tot PF

5-9 2-2

5-6

0-0

0-0 0-0 0-0 0-0 0-0

Rebounds

9 29 38 21

Total 3-Ptr

7-15 2-6 7-13

5-11 2-5

0-0 2-3

0-0 1-1 0-2 0-1 0-1

0-1

1-2

2-5 0-2 1-2 0-0

0-0 0-0

0-0 0-0

0-0 0-0

0-0 26-58 4-11 13-19

29

34 28

1 19

4 5 7

TP A TO Blk Stl Min

69 12 13

BYU 69 • 21-11

Loyola Marymount 70 • 8-22, 1-15 WCC

		Total	3-Ptr		Rel	bour	ıds							
##	Player	FG-FGA	FG-FGA	FT-FTA	Off	Def	Tot	PF	TP	Α	TO	Blk	Stl	Min
05	HAMILTON, Ashley f	5-14	1-3	7-10	2	4	6	2	18	2	4	0	2	39
15	OSBORNE, Alex f	3-5	0-0	2-2	2	2	4	5	8	0	1	0	2	19
00	WALKER, Taylor g	1-4	1-3	0-0	0	0	0	5	3	0	0	0	0	12
03	IRELAND, Anthony g	9-22	4-10	2-3	0	2	2	2	24	5	2	0	0	38
23	FLINT, Chase g	1-7	0-5	0-0	0	3	3	2	2	5	0	0	4	33
01	ENGLISH, Bruce	0-3	0-1	0-0	0	1	1	0	0	0	1	0	0	12
11	STOVER, Nick	3-3	2-2	0-0	0	0	0	3	8	0	0	0	0	10
21	DREXLER, Adam	1-1	0-0	0-0	0	0	0	1	2	0	0	1	0	9
22	OKONJI, Godwin	0-0	0-0	2-4	4	3	7	5	2	0	0	3	2	15
42	MORNAR, Marin	1-3	1-1	0-0	2	0	2	1	3	0	1	3	0	13
	Team				1	1	2							
	Totals	24-62	9-25	13-19	11	16	27	26	70	12	9	7	10	200

FG % 1st Half: 11-31 35.5% 2nd half: 13-31 41.9% Game: 24-62 38.7% 3FG % 1st Half: 2-11 18.2% 2nd half: 7-14 50.0% Game: 9-25 36.0% FT % 1st Half: 4-8 50.0% 2nd half: 9-11 81.8% Game: 13-19 68.4% Deadball Rebounds 3,1

Officials: Tommy Nunez, Tom Spitznagel, Bruce Hicks Technical fouls: BYU-CUSICK, Craig. Loyola Marymount-HAMILTON, Ashley. Attendance: 1911

Score by periods	1st	2nd	Total
BYU	34	39	73
Loyola Marymount	28	42	70

Last FG - BYU 2nd-02:42, LMU 2nd-00:02. Largest lead - BYU by 15 2nd-05:49, LMU by 6 1st-14:08.

Score tied - 5 times. Lead changed - 2 times.

FG % 1st Half: 11-31 35.5% 2nd half: 15-27 55.6% Game: 26-58 44.8% 3FG % 1st Half: 1-6 16.7% 2nd half: 3-5 60.0% Game: 4-11 36.4% FT % 1st Half: 5-8 62.5% 2nd half: 8-11 72.7% Game: 13-19 68.4%

4 200

Officials: Tony Padilla, Richard Batsell, James Giron Technical fouls: San Diego-None. BYU-None. Attendance: 7896

Score by periods	1st	2nd	Total
San Diego	35	37	72
BYU	28	41	69
Last FG - USD 2nd-02:12, BYU 2nd Largest lead - USD by 11 1st-04:18			st-19:47.

Score tied - 7 times. Lead changed - 9 times.

Deadball Rebounds 1

Deadball Rebounds 0

Official Basketball Box Score -- Game Totals -- Final Statistics Washington vs BYU 03/19/13 7:40 pm at Provo, Utah, Marriott Center

Washington 79 • 18-16, 9-9

			Total	3-Ptr		Rel	ooun	ids į							
##	Player		FG-FGA	FG-FGA	FT-FTA	Off	Def	Tot	PF	TP	Α	TO	Blk	Stl	Min
00	Gaddy, Abdul	*	4-11	1-6	0-0	1	1	2	2	9	9	2	0	2	30
05	N'Diaye, Aziz	*	4-8	0-0	2-2	0	3	3	3	10	1	0	2	2	19
15	Suggs, Scott	*	1-9	1-4	2-2	1	4	5	3	5	0	2	0	2	29
23	Wilcox, C.J.	*	7-18	4-8	2-2	0	1	1	2	20	0	0	2	0	36
40	Kemp, Jr., Shawn	*	7-9	0-0	1-2	3	8	11	2	15	0	0	1	0	32
12	Andrews, Andrew		4-9	2-4	2-3	0	3	3	4	12	4	4	0	1	28
30	Simmons, Desmond		1-3	0-0	4-4	0	2	2	1	6	4	2	0	1	22
33	Jarreau, Jernard		0-0	0-0	2-2	1	0	1	1	2	0	0	0	0	4
	Team					3	3	6							
	Totals		28-67	8-22	15-17	9	25	34	18	79	18	10	5	8	200

FG % 1st Half: 12-32 37.5% 2nd half: 16-35 45.7% Game: 28-67 41.8% 3FG % 1st Half: 6-10 60.0% 2nd half: 2-12 16.7% Game: 8-22 36.4% FT% 1st Half: 5-6 83.3% 2nd half: 10-11 90.9% Game: 15-17 88.2%

Total 3-Ptr

BYU 90 • 22-11, 10-6

			Total	3-F U		IVEL	Jour	lus							
##	Player		FG-FGA	FG-FGA	FT-FTA	Off	Def	Tot	PF	TP	Α	TO	Blk	StI	Min
00	DAVIES, Brandon	*	8-16	1-1	5-7	2	7	9	3	22	0	1	2	0	34
03	HAWS, Tyler	*	15-24	1-3	6-6	3	3	6	2	37	3	2	0	1	38
10	CARLINO, Matt	*	5-11	4-8	6-6	1	6	7	2	20	9	5	0	2	28
13	ZYLSTRA, Brock	*	1-4	0-2	2-2	0	4	4	2	4	3	1	0	2	32
33	AUSTIN, Nate	*	1-1	0-0	0-0	0	5	5	4	2	2	0	3	2	33
02	CUSICK, Craig		0-2	0-1	0-0	0	1	1	1	0	1	1	0	0	10
05	AMBROSINO, Agustin		0-2	0-2	0-0	1	0	1	1	0	0	0	0	0	6
20	WINDER, Anson		0-0	0-0	0-0	0	0	0	0	0	0	1	0	0	3
23	CALVERT, Cory		1-6	1-5	2-2	0	4	4	1	5	3	1	0	1	15
44	KAUFUSI, Bronson		0-0	0-0	0-0	0	0	0	1	0	0	0	0	0	1
	Team					5	1	6							
	Totals		31-66	7-22	21-23	12	31	43	17	90	21	12	5	8	200

FG % 1st Half: 10-30 33.3% 2nd half: 21-36 58.3% Game: 31-66 47.0% 3FG % 1st Half: 2-12 16.7% 2nd half: 5-10 50.0% Game: 7-22 31.8% FT % 1st Half: 11-12 91.7% 2nd half: 10-11 90.9% Game: 21-23 91.3%

Officials: Rick Batsell, Jim Giron, Wilson Holland Technical fouls: Washington-None. BYU-None. Attendance: 7511 NIT First Round

Score by periods	1st	2nd	Total
Washington	35	44	79
BYU	33	57	90

Last FG - WASH 2nd-01:55, BYU 2nd-01:35. Largest lead - WASH by 3 1st-15:59, BYU by 11 2nd-11:07.

Points WASH BYU	In Paint 30 32	Off T/O 11 13	2nd Chance 9 7	Fast Break 2 12	Bench 20 5
DIU	32	13	/	12	

Score tied - 7 times. Lead changed - 8 times.

Official Basketball Box Score -- Game Totals -- Final Statistics Mercer vs BYU 03/25/13 7 pm MDT at Provo, Utah, Marriott Center

Mercer 71 • 24-12, 14-4

			Total	3-Ptr		Reb	ooun	ds							
##	Player		FG-FGA	FG-FGA	FT-FTA	Off	Def	Tot	PF	TP	Α	TO	Blk	StI	Min
02	SMITH, Travis	*	7-15	4-6	1-1	0	4	4	3	19	2	1	0	0	28
05	THOMAS, Bud	*	3-6	1-3	0-1	2	4	6	4	7	1	1	2	1	32
20	GOLLON, Jakob	*	3-12	0-4	3-4	0	6	6	1	9	9	2	0	0	32
21	HALL, Langston	*	5-10	4-7	1-1	0	1	1	3	15	5	2	0	0	38
52	COURSEY, Daniel	*	5-7	0-0	2-3	3	0	3	4	12	1	4	1	0	21
03	CANEVARI, Kevin		1-1	0-0	0-0	0	0	0	0	2	0	0	0	1	2
14	HALLICE, T.J.		0-0	0-0	0-0	0	2	2	0	0	0	0	0	0	10
15	WHITE, Anthony Jr.		0-2	0-1	0-0	0	0	0	0	0	1	1	1	0	11
22	MOTEN, Darious		0-0	0-0	0-0	0	0	0	0	0	0	0	0	1	1
23	SMITH, Chris		1-4	0-1	0-0	0	0	0	3	2	0	0	0	0	10
25	BROWN, Lawrence		0-0	0-0	0-0	0	0	0	1	0	0	0	0	0	1
45	BROWN, Monty		2-5	0-0	1-4	0	1	1	3	5	0	1	1	0	14
	Team					6	2	8							
	Totals		27-62	9-22	8-14	11	20	31	22	71	19	12	5	3	200

FG % 1st Half: 14-27 51.9% 2nd half: 13-35 37.1% Game: 27-62 43.5% 3FG % 1st Half: 5-8 62.5% 2nd half: 4-14 28.6% Game: 9-22 40.9% FT % 1st Half: 2-5 40.0% 2nd half: 6-9 66.7% Game: 8-14 57.1%

BYU 90 • 23-11, 10-6

			Total	3-Ptr		Ret	ooun	ds .							
##	Player		FG-FGA	FG-FGA	FT-FTA	Off	Def	Tot	PF	TP	Α	TO	Blk	Stl	Min
00	DAVIES, Brandon	*	8-16	0-0	10-11	5	5	10	4	26	3	1	0	2	33
03	HAWS, Tyler	*	8-17	1-3	7-7	0	2	2	1	24	2	1	1	0	37
10	CARLINO, Matt	*	6-13	5-10	1-2	1	5	6	0	18	9	3	0	2	34
13	ZYLSTRA, Brock	*	4-10	4-8	2-2	2	4	6	4	14	2	0	0	1	30
33	AUSTIN, Nate	*	2-2	0-0	0-0	5	2	7	2	4	1	1	1	0	24
01	DELGADO, Raul		0-0	0-0	0-0	0	0	0	0	0	0	0	0	0	1
02	CUSICK, Craig		0-2	0-1	0-0	0	1	1	2	0	3	1	0	0	17
05	AMBROSINO, Agustin		0-0	0-0	1-2	0	2	2	0	1	0	1	0	0	5
20	WINDER, Anson		0-0	0-0	1-2	0	1	1	0	1	0	0	0	0	3
23	CALVERT, Cory		0-2	0-2	0-3	0	1	1	0	0	1	0	0	0	7
42	HARWARD, Ian		0-0	0-0	0-0	0	0	0	0	0	0	0	0	0	1
44	KAUFUSI, Bronson		1-1	0-0	0-0	1	2	3	2	2	0	0	0	0	8
	Team					3	1	4							
	Totals		29-63	10-24	22-29	17	26	43	15	90	21	8	2	- 5	200

FG % 1st Half: 14-29 48.3% 2nd half: 15-34 44.1% Game: 29-63 46.0% 3FG % 1st Half: 6-10 60.8% 2nd half: 4-14 28.6% Game: 10-24 41.7% FT % 1st Half: 10-12 83.3% 2nd half: 12-17 70.6% Game: 22-29 75.9%

Deadball Rebounds 4

Officials: K.C. Ely, Shawn Lehigh, Daryl Gelinas Technical fouls: Mercer-None. BYU-None. Attendance: 12929 NIT second rouond

Score by periods	1st	2nd	Total		In	Off	2nd	Fast
Mercer	35	36	71	Points	Paint	T/O	Chance	Break
BYU	44	46	90	MER	30	10	13	4

Last FG - MER 2nd-00:29, BYU 2nd-02:20. Largest lead - MER by 3 1st-19:40, BYU by 21 2nd-00:45. Score tied - 1 time. Lead changed - 1 time.

2012-13 SEASON STATISTICS BYU Combined Team Statistics (as of Mar 25, 2013) All games

RECORD:	OVERALL	HOME	AWAY	NEUTRAL
ALL GAMES	23-11	15-3	6-5	2-3
CONFERENCE	10-6	5-3	5-3	0-0
NON-CONFERENCE	13-5	10-0	1-2	2-3

					Total		3-Poir	nt	F-Thro	w		Rebou	nds									
##	Player	gp-gs	min	avg	fg-fga	fg%	3fg-fga	3fg%	ft-fta	ft%	off	def	tot	avg	pf	dq	а	to	blk	stl	pts	avg
03	HAWS, Tyler	34-34	1158	34.1	256-534	.479	41-107	.383	177-202	.876	46	110	156	4.6	51	0	67	65	4	44	730	21.5
00	DAVIES, Brandon	34-34	993	29.2	220-415	.530	5-14	.357	167-243	.687	68	201	269	7.9	103	2	84	88	34	47	612	18.0
10	CARLINO, Matt	34-30	960	28.2	143-343	.417	47-142	.331	48-67	.716	22	94	116	3.4	53	0	157	93	2	63	381	11.2
13	ZYLSTRA, Brock	34-31	858	25.2	87-207	.420	41-117	.350	33-45	.733	20	112	132	3.9	75	2	67	37	4	33	248	7.3
12	SHARP, Josh	32-22	592	18.5	55-97	.567	2-6	.333	28-39	.718	60	64	124	3.9	68	0	21	21	7	13	140	4.4
02	CUSICK, Craig	34-12	672	19.8	45-118	.381	29-72	.403	18-27	.667	9	71	80	2.4	56	1	73	30	0	28	137	4.0
33	AUSTIN, Nate	34-5	567	16.7	47-101	.465	3-15	.200	21-37	.568	68	78	146	4.3	85	5	18	20	21	19	118	3.5
20	WINDER, Anson	30-1	248	8.3	19-50	.380	5-20	.250	21-33	.636	8	24	32	1.1	27	0	16	8	2	13	64	2.1
23	CALVERT, Cory	26-0	189	7.3	18-56	.321	5-25	.200	10-15	.667	4	18	22	0.8	16	0	16	14	0	5	51	2.0
01	DELGADO, Raul	26-0	171	6.6	18-52	.346	8-31	.258	4-5	.800	6	18	24	0.9	28	0	12	8	3	9	48	1.8
05	AMBROSINO, Agustin	31-1	191	6.2	20-52	.385	11-34	.324	5-10	.500	10	33	43	1.4	23	0	8	13	2	3	56	1.8
44	KAUFUSI, Bronson	18-0	112	6.2	9-14	.643	0-0	.000	3-11	.273	14	17	31	1.7	21	1	2	3	3	5	21	1.2
42	HARWARD, lan	22-0	89	4.0	8-24	.333	0-0	.000	6-9	.667	11	10	21	1.0	29	1	1	9	2	3	22	1.0
	Team										61	55	116					2				
	Total	34	6800		945-2063	.458	197-583	.338	541-743	.728	407	905	1312	38.6	635	12	542	411	84	285	2628	77.3
	Opponents	34	6800		825-1949	.423	233-698	.334	481-713	.675	343	842	1185	34.9	634	15	480	478	120	215	2364	69.5

TEAM STATISTICS	BYU	OPP		Date	Opponent		Score	Att.
SCORING	2628	2364	_	11/09/12	TENNESSEE STATE	W	81-66	16283
Points per game	77.3	69.5		11/13/12	GEORGIA STATE	W	80-62	13181
Scoring margin	+7.8	-		11/16/12	vs Florida State	L	70-88	6433
FIELD GOALS-ATT	945-2063	825-1949		11/17/12	vs Notre Dame	L	68-78	5502
Field goal pct	.458	.423		11/21/12	UTSA	W	81-62	16475
3 POINT FG-ATT	197-583	233-698		11/24/12	CAL STATE NORTHRIDGE	W	87-75	20900
3-point FG pct	.338	.334		11/28/12	vs Montana	W	85-60	12378
3-pt FG made per game	5.8	6.9		12/01/12	at Iowa State	L	62-83	13739
FREE THROWS-ATT	541-743	481-713		12/08/12	UTAH	W	61-58	16109
Free throw pct	.728	.675		12/15/12	at Weber State	W	78-68	8695
F-Throws made per game	15.9	14.1		12/18/12	EASTERN NEW MEXICO	W	95-62	15820
REBOUNDS	1312	1185		12/21/12	at Baylor	L	64-79	7239
Rebounds per game	38.6	34.9		12/27/12	NORTHERN ARIZONA	W	84-54	17342
Rebounding margin	+3.7	-		12/29/12	vs Virginia Tech	W	97-71	15684
ASSISTS	542	480	*	01/03/13	LOYOLA MARYMOUNT	W	92-51	18160
Assists per game	15.9	14.1	*	01/05/13	at San Francisco Dons	W	80-76	2123
TURNOVERS	411	478	*	01/10/13	PEPPERDINE	W	76-51	14888
Turnovers per game	12.1	14.1	*	01/12/13	at Santa Clara	W	82-64	2853
Turnover margin	+2.0	-	*	01/16/13	SAINT MARY'S	L	69-70	14857
Assist/turnover ratio	1.3	1.0	*	01/19/13	SAN DIEGO	W	74-57	17281
STEALS	285	215	*	01/24/13	at GONZAGA BULLDOGS	L	63-83	6000
Steals per game	8.4	6.3	*	01/26/13	at Portland	W	85-67	3078
BLOCKS	84	120	*	01/31/13	at Pepperdine	W	63-61	1824
Blocks per game	2.5	3.5	*	02/02/13	SANTA CLARA	W	96-79	17228
ATTENDANCE	287750	102151	*	02/07/13	at San Diego	L	68-74	3296
Home games-Avg/Game	18-15986	11-4933	*	02/09/13	SAN FRANCISCO	L	87-99	15477
Neutral site-Avg/Game	-	5-9579	*	02/16/13	PORTLAND	W	86-72	17009
-				02/19/13	UTAH STATE	W	70-68	16569
Score by Periods 1st	2nd Totals		*	2/21/13	at Saint Mary's (CA)	Ĺ	57-64	3500
BYU 1279	1349 2628		*	02/28/13	GONZAGA	Ĺ	65-70	19731
Opponents 1129	1235 2364		*	03/02/13	at Loyola Marymount	W	73-70	1911
				03/08/13	vs San Diego	Ĺ	69-72	7896
				03/19/13	WASHINGTON	W	90-79	7511
				03/25/13	MERCER	W	90-71	12929
				•				

^{* -} Conference game

2012-13 SEASON STATISTICS BYU Combined Team Statistics (as of Mar 02, 2013) Conference games

RECORD:	OVERALL	HOME	AWAY	NEUTRAL
ALL GAMES	10-6	5-3	5-3	0-0
CONFERENCE	10-6	5-3	5-3	0-0
NON-CONFERENCE	0-0	0-0	0-0	0-0

					Total		3-Poi	nt	F-Thro	w		Rebou	nds									
##	Player	gp-gs	min	avg	fg-fga	fg%	3fg-fga	3fg%	ft-fta	ft%	off	def	tot	avg	pf	dq	а	to	blk	stl	pts	avg
03	HAWS, Tyler	16-16	562	35.1	117-247	.474	15-41	.366	80-98	.816	18	55	73	4.6	24	0	24	26	0	18	329	20.6
00	DAVIES, Brandon	16-16	470	29.4	94-186	.505	0-4	.000	65-102	.637	31	95	126	7.9	52	2	35	41	10	21	253	15.8
10	CARLINO, Matt	16-16	505	31.6	82-188	.436	26-71	.366	30-43	.698	8	44	52	3.3	27	0	77	48	2	37	220	13.8
13	ZYLSTRA, Brock	16-16	430	26.9	44-100	.440	20-56	.357	18-25	.720	9	56	65	4.1	33	1	32	21	2	15	126	7.9
02	CUSICK, Craig	16-4	280	17.5	22-43	.512	16-24	.667	9-14	.643	3	28	31	1.9	26	1	30	6	0	8	69	4.3
12	SHARP, Josh	16-11	286	17.9	26-43	.605	2-3	.667	14-19	.737	33	27	60	3.8	32	0	15	9	0	8	68	4.3
20	WINDER, Anson	16-1	160	10.0	17-35	.486	5-14	.357	12-17	.706	6	12	18	1.1	21	0	10	4	1	11	51	3.2
33	AUSTIN, Nate	16-0	281	17.6	20-39	.513	1-8	.125	7-15	.467	29	39	68	4.3	41	2	8	9	10	9	48	3.0
44	KAUFUSI, Bronson	14-0	81	5.8	7-11	.636	0-0	.000	3-11	.273	12	12	24	1.7	13	1	2	2	1	5	17	1.2
05	AMBROSINO, Agustin	14-0	51	3.6	5-13	.385	3-7	.429	3-4	.750	3	11	14	1.0	9	0	1	4	0	1	16	1.1
01	DELGADO, Raul	11-0	39	3.5	3-14	.214	2-12	.167	2-2	1.000	1	3	4	0.4	9	0	1	3	1	1	10	0.9
23	CALVERT, Cory	10-0	44	4.4	3-13	.231	0-5	.000	3-3	1.000	2	2	4	0.4	3	0	3	4	0	1	9	0.9
42	HARWARD, lan	7-0	11	1.6	0-2	.000	0-0	.000	0-0	.000	1	0	1	0.1	6	0	0	0	0	1	0	0.0
	Team										23	22	45					1				
	Total	16	3200		440-934	.471	90-245	.367	246-353	.697	179	406	585	36.6	296	7	238	178	27	136	1216	76.0
	Opponents	16	3200		385-895	.430	122-345	.354	216-327	.661	157	386	543	33.9	293	8	230	215	54	97	1108	69.2

TEAM STATISTICS	BYU	OPP
SCORING	1216	1108
Points per game	76.0	69.2
Scoring margin	+6.8	-
FIELD GOALS-ATT	440-934	385-895
Field goal pct	.471	.430
3 POINT FG-ATT	90-245	122-345
3-point FG pct	.367	.354
3-pt FG made per game	5.6	7.6
FREE THROWS-ATT	246-353	216-327
Free throw pct	.697	.661
F-Throws made per game	15.4	13.5
REBOUNDS	585	543
Rebounds per game	36.6	33.9
Rebounding margin	+2.6	-
ASSISTS	238	230
Assists per game	14.9	14.4
TURNOVERS	178	215
Turnovers per game	11.1	13.4
Turnover margin	+2.3	-
Assist/turnover ratio	1.3	1.1
STEALS	136	97
Steals per game	8.5	6.1
BLOCKS	27	54
Blocks per game	1.7	3.4
ATTENDANCE	134631	24585
Home games-Avg/Game	8-16829	8-3073
Neutral site-Avg/Game	-	0-0

Score by Periods	1st	2nd	Totals
BYU	574	642	1216
Opponents	532	576	1108

_	Date	Opponent		Score	Att.
*	01/03/13	LOYOLA MARYMOUNT	W	92-51	18160
*	01/05/13	at San Francisco Dons	W	80-76	2123
*	01/10/13	PEPPERDINE	W	76-51	14888
*	01/12/13	at Santa Clara	W	82-64	2853
*	01/16/13	SAINT MARY'S	L	69-70	14857
*	01/19/13	SAN DIEGO	W	74-57	17281
*	01/24/13	at GONZAGA BULLDOGS	L	63-83	6000
*	01/26/13	at Portland	W	85-67	3078
*	01/31/13	at Pepperdine	W	63-61	1824
*	02/02/13	SANTA CLARA	W	96-79	17228
*	02/07/13	at San Diego	L	68-74	3296
*	02/09/13	SAN FRANCISCO	L	87-99	15477
*	02/16/13	PORTLAND	W	86-72	17009
*	2/21/13	at Saint Mary's (CA)	L	57-64	3500
*	02/28/13	GONZAGA	L	65-70	19731
*	03/02/13	at Loyola Marymount	W	73-70	1911

^{* -} Conference game

2013 NATIONAL INVITATION TOURNAMENT®

