# **OFOOTBALL**

Brett Pyne, BYU Athletic Communications | O: (801) 422-4912 | C: (801) 367-1631 | brett\_pyne@byu.edu | twitter: @byucougars, facebook.com/byufootball

	BYU 2013 SCHEDULE												
Date	Day	Opponent	Time/Result	TV									
8/31	Sat	at Virginia	L, 19-16	<b>ESPNU</b>									
9/7	Sat	Texas	W, 40-21	ESPN2									
9/21	Sat	Utah	L, 20-13	ESPN2									
9/27	Fri	Middle Tennessee	7 p.m.	<b>ESPNU</b>									
10/4	Fri	at Utah State	6 p.m.	CBSS									
10/12	Sat	Georgia Tech	TBA	TBA									
10/19	Sat	at Houston	TBA	TBA									
10/25	Fri	Boise State	6 p.m.	ESPN									
11/9	Sat	at Wisconsin	TBA	TBA									
11/16	Sat	Idaho State	1 p.m.	BYUtv									
11/23		at Notre Dame	3:30 p.m.	NBC									
11/30	Sat	at Nevada	12 p.m.	CBSS									
All time	es loc	al to site											

# WHAT THEY ARE SAYING...

"To focus too heavily on Texas' defensive woes, though, is an injustice to what BYU accomplished Saturday. Taysom Hill was incredible, rushing for 259 yards and three touchdowns on only 17 carries. Most of those runs came on zone-read keepers, over and over."

- Max Olson, ESPN.com

"If BYU keeps winning, they will be in some interesting conversations come November."

- Trevor Matich, ESPN analyst

"I have no doubt that as long as Mendenhall remains with the program, we'll see BYU competing for a spot at the national table."

- Paul Myerburg, USA Today

# **TEAM COMPARISON**

(averages as of 9/23)

BYU	CATEGORY	MTSU
23	Scoring Offense	31
20	Scoring Defense	28.5
26	First Downs	23
306.7	Rushing Off. (YPG)	196.3
123.3	Rushing Def. (YPG)	152.5
188	Passing Off. (YPG)	205.5
233.3	Passing Def. (YPG)	281.3
494.7	Total Offense	401.8
356.7	Total Defense	433.8
23.9	Kickoff Return	28
11.6	Punt Return	6.7
55.3	Penalties (YPG)	43.8
33.2	Net Punting	38.8
28:19	Time of Poss.	29:29
34%	3rd Down %	48%
43%	4th Down %	25%
5-33	Sacks-Yards	13-79
8-43	Sacks Allowed	9-52
86%	Blue Zone %	65%
36%	Opp. Blue Zone %	59%



# MIDDLE TENNESSEE (3-1) **BLUE RAIDERS**

Head Coach Rick Stockstil
Alma Mater Florida St., 1982
Career Record 46-45 (.505)
Record at MTSU Same
Record vs. BYU 0-0

# **GAME INFORMATION**

Kickoff. 7:02 p.m. MDT
TV. ESPNU
Eamon McAnaney (play-by-play), Anthony
Becht (analyst)
Radio Cougar IMG Sports Network
(KSL 1160 AM, 102.7 FM, KSL.com, BYUCougars.com, BYU Radio Sirius XM 143)
Greg Wrubell (play-by-play), Marc Lyons
(analyst), Nate Meikle (sideline)
Opp. Radio WPRT, 102.5 FM
Live Stats BYUcougars.com

# **SERIES INFORMATION**

Series is tied 0-0-0
Last Meeting
H/A/N 0-0,0-0, 0-0



# BYU (1-2) COUGARS

Head Coach Bronco Mendenhall
Alma Mater Oregon St., 1988
Career Record
Record at BYU Same
Record vs. MTSU

# **BYU STORYLINES**

- First meeting. BYU and Middle Tennessee will meet for the first time in Friday night's game.
- BYU is 42-13-1 against Conference USA opponents, with the last victory coming vs. Tulsa in the 2011 Armed Forces Bowl. BYU won 24-21.
- Quarterback Taysom Hill had a career-high 260 passing yards vs. Utah and had 99 rushing yards. His previous high was 235 vs. Utah State in 2012.
- Hoffman needs three touchdowns, 367 yds and nine receptions to become the BYU all-time record holder in each of those categories. He needs three more 100-yard receiving games to become the BYU leader in that category and 771 yards to become the BYU all-time all-purpose yards leader. Hoffman missed the UVa game due to a hamstring injury, but returned for the victory vs. Texas.
- BYU averages 306.7 rushing yards, while Middle Tennessee' averages 152.5 defensive rushing yards.
- The defense has allowed only eight rushing touchdowns over the last 15 games to tie for No. 3 nationally with Rutgers among all teams over that time period.
- BYU's defense has 12 players with double-digit tackles in 2013, led by Uani 'Unga's 25. Kyle Van Noy has 22 tackles and Alani Fua has 20. Seven players have 15 or more tackles.
- During the game, the BYU coaches will wear Coach to Cure MD shoulder patches on the sidelines to help raise awareness of the program.

# BYU PROJECTED DEPTH CHART

		OFFENSE						DEFENSE			
QB	4 15	Taysom Hill Ammon Olsen	6-2 6-3	221 209	So. So.	LE	90 48	Bronson Kaufusi Tomasi Laulile	6-7 6-3	282 270	So. Fr.
RB or	21 33	Jamaal Williams Paul Lasike	6-0 6-0	200 227	So. Jr.	NT	55 99	Eathyn Manumaleuna Marques Johnson	6-2 6-2	305 308	Sr. Jr.
HB	42 28	Michael Alisa Adam Hine	6-1 6-1	220 202	Sr. So.	RE	44 31	Remington Peck Sae Tautu	6-4 6-3	250 245	So. Fr.
SLOT	12 6	JD Falslev Eric Thornton	5-8 5-10	175 180	Sr. So.	SLB	5 43	Alani Fua Jherremya Leuta-Douyere	6-5 6-0	228 231	Jr. So.
WR	2 10	Cody Hoffman Mitch Mathews	6-4 6-6	210 206	Sr. So.	MLB	41 34	Uani 'Unga Austen Jorgensen	6-1 6-2	233 239	Sr. Sr.
WR	17 1	Skyler Ridley Ross Apo	6-0 6-3	182 207	Sr. Jr.	BLB	45 25	Tyler Beck Teu Kautai	6-1 6-1	220 220	Sr. So.
TE	82 19	Kaneakua Friel Brett Thompson	6-5 6-3	261 216	Sr. Jr.	WLB	3 22	Kyle Van Noy Manoa Pikula	6-3 6-1	245 235	Sr. So.
LT	77 57	Michael Yeck De'Ondre Wesley	6-8 6-7	292 330	Jr. Jr.	FC	4 32	Robertson Daniel Mike Hague	6-1 5-10	198 190	Jr. Sr.
LG	79 73	Manaaki Vaitai Solomone Kafu	6-3 6-2	317 315	Sr. Jr.	BC	7 11	Skye PoVey Dallin Leavitt	5-11 5-11	200 198	Sr. Fr.
С	70 50	Terrance Alletto Edward Fusi	6-3 6-0	292 317	So. Jr.	KAT	9 30	Daniel Sorensen Michael Wadsworth	6-2 6-1	208 205	Sr. So.
RG	72 55	Ryker Mathews Brayden Kearsley	6-6 6-4	309 295	So. Fr.	FS	20 27	Craig Bills Blake Morgan	6-1 5-11	205 195	Jr. Sr.
RT	74 57	Brock Stringham De'Ondre Wesley	6-6 6-7	292 330	Jr. Jr.						
K P DS H	37 26 96 26	SPECIAL TEAM Justin Sorensen Scott Arellano Kevin O'Mary Scott Arellano	6-1 6-1 6-4 6-1	243 190 240 190	Sr. Jr. Sr. Jr.	PR KR	12 28 33	SPECIAL TEAM JD Falslev Adam Hine Paul Lasike	5-8 6-1 6-0	175 202 227	Sr. So. Jr.

2013 BYU FOOTBALL MEDIA INFORMATION-2

# **FOOTBALL CONTACTS**

Football SID		Brett Pyne
Cell		801-367-1631
Email	k	orett_pyne@byu.edu
Assistant SID		Rachel Hawks
Cell		801-380-9668
Email		footballpr@byu.edu
Assistant SID		Aaron Sorenson
Cell		435-851-3879
		0 1 ,
		•
	ffice	
	nmunications	
		, ,
	Main Office	
	Fax	
	Stadium Press Box .	
		, ,
	@BYUcougar	, 0
	facebo	
Address	. 30 Smith Fieldhous	e, Provo, UT 84602

2013	3 QUICK FACTS
Location	Provo, Utah 84602
	4,553 feet
	October 15, 1875
	LDS Church
	Cougars
	Cosmo the Cougar
	Dark Blue and White
	LaVell Edwards Stadium
	Natural Grass
	Cecil O. Samuelson (Utah, 1970)
	Tom Holmoe (BYU, 1983)
Head Coach/DC .	Bronco Mendenhall (Oreg. St., '88)
Seasons	entering 9th yr.
Career Record	
Record at BYU	Same
Defensive Set	
Offensive Set	Multiple Formation
2012 Record	8-5
	king N/A
Offensive Starters I	Returning/Lost
	turners with Starting Exp 6
	Returning/Lost 5/7
	eturners with Starting Exp1
	rning/Lost
	ners Returning/Lost 26/12
	nners Returning/Lost 17/18
	inners Returning/Lost
	nships
	31
	r Mendenhall6-2 ance
	W, 23-6 vs. San Diego State
	same
-	Streak 8 (6-2 record)
	all1922
	ord
	ord
	cord
	nt Record 19-10 (.655)

# MEDIA AVAILABILITY AND POLICY

## WEEKLY GAME NOTES

Thank you for your coverage of BYU Football for the 2013 season. These game notes have been designed to provide local, regional and national media with useful information about the BYU football program, specific to this week's game. Additional information on BYU's history and tradition, along with much more in-depth team information can be found in your copy of the 2013 BYU Football Almanac. You can also find more information at byucougars.com. Should you need additional information such as photographs, video or additional almanacs, please contact the BYU Athletic Communications office at (801) 422-8948.

## BYUty PREGAME AND POSTGAME SHOWS

Watch the football pregame and postgame shows before every kickoff and after the game on BYUtv and BYUtvsports.com. Also tune into BYUtv and BYUtvsports.com for complete replays of every home game.

## BYUCOUGARS.COM

Please visit byucougars.com for press releases, updated player and coach bios, statistics, game notes, press conference transcripts and schedules. With one of the best video players of any collegiate athletics website in the country, numerous videos of highlights, interviews and features are posted daily. The 2013 BYU Football Almanac is also available online in PDF and HTML at www.byucougars.com/almanac/m-football/2013.

## PRACTICES AND MEDIA AVAILABILITY

Members of the media will be invited to conduct interviews at the conclusion of practice. Please give at least 24 hours notice with special requests. In addition to last week's (bye week) availability, players and coaches will be available for interviews following Monday's practice. (PLEASE NOTE THE CALENDAR BELOW FOR MEDIA AVAILABILITY FOR THE WEEK.)

# ATHLETIC STAFF INTERVIEWS

Interview requests for director of athletics Tom Holmoe or any other member of the athletic administration should be directed to associate director of athletics Duff Tittle. Duff can be contacted at duff\_tittle@byu.edu or at (801) 422-4910.

## **IN-GAME NOTES**

To follow the most up-to-date notes and milestones during games, follow @BYUgamenotes on Twitter.

### SOCIAL MEDIA

Bronco Mendenhall: @BYU\_Football BYU Athletics: @BYUcougars Instagram: BYUcougars Facebook: BYU Football

# POSTGAME MEDIA AVAILABILITY

A postgame press conference will be conducted in the LaVell Edwards Stadium press room, located on the southeast end of the stadium next to the BYU locker room. At the descretion of the visiting team, opponent interviews will be conducted in the Blue Zone, near the opponent's locker room located on northwest end of the stadium. Coach Mendenhall and select players will be available following the NCAA mandatory cooling off period. Members of the media are invited to move from the press box down to the field and to the press room four minutes prior to the ending of the game. A direct video feed will also be sent to the press box from the BYU postgame press conference. A basic transcript of Mendenhall's comments from the postgame press conference will be provided. For road games, BYU will conduct interviews outside the locker room or in a location designated by the host school.

# POLICY REMINDERS

Other than during the recognized interview time after practice sessions, press conferences and other organized media availability, interviews and information inquiries must be initiated and arranged through the Athletic Communications office prior to being conducted. Media members should not contact directly BYU players, coaches, support staff or other athletic department personnel for any reason. Some players may not be available at every practice depending on circumstances such as classes, exams or other obligations.

We support and maintain the philosophy that reports submitted via blog, Twitter or any other form of social media or mass communication should maintain the same standards of professional conduct, judgment and ethics as would any reports broadcast or published by your organization under the scrutiny of standard professional editorial guidelines and principles. We request your cooperation in our efforts to maintain a professional environment.

BYU MEDIA AVAILABILITY (subject to change)												
MON 9/23 7:10 p.m. Post-practice media availability - Bronco Mendenhall and players available. Meet in football lobby (2nd floor Student Athlete Building).	TUE 9/24 5:30 p.m. Post-practice media availability - Players and assistant coach- es available. Meet in football lobby (2nd floor Student Athlete Building).	WED 9/25 Cougar IMG Sports Network coach's show 7 p.m.	THU 9/26 No media availability	FRI 9/27 No media availability pregame 7 p.m. MDT Kickoff MTSU at BYU Postgame media availability with Bronco Mendenhall and select players	SAT 9/28 No media availability							

### BYU RALLY FALLS SHORTS VS. UTAH

PROVO, Utah – BYU football's second-half rally came up short as the Cougars fell 20-13 to the University of Utah Saturday in the Deseret First Duel at LaVell Edwards Stadium.

"I'm looking forward to working with my team again on Monday," head coach Bronco Mendenhall said. "Certainly they're disappointed, and we're disappointed. I'm anxious to see the resiliency and the resolve and to get back to work."

Utah (3-1) scored with 12:44 left in the fourth quarter to go up 20-6 before the BYU (1-2) defense held the Utes to a three-and-out on their final four drives of the game to set up the rally.

Senior Michael Alisa scored a touchdown to bring the Cougars within seven points at 20-13 with just over five minutes left in the final quarter. An incomplete pass on third down looked to end the drive, but Utah was called for unsportsmanlike conduct to keep the drive alive. Two straight completions to JD Falslev and Cody Hoffman put the ball on the 1-yard line to set up the scoring run by Alisa.

The BYU offense had two drives in the final three minutes of the game but was unable to score to tie the game.

Utah got on the board first, hitting a 36-yard field goal to go up 3-0 with 1:30 left in the first quarter. A 65-yard run helped put the Utes on the 25-yard line before the Cougar defense held tough to limit the scoring to a field goal.

Utah added a second field goal and a touchdown in the second quarter to go up 13-0 at halftime. The last time BYU was shut out in the first half was last season when the score was 0-0 against Boise State at halftime.

BYU received the opening kick of the second half and drove 68 yards on nine plays to set up Justin Sorensen with a 32-yard field goal to bring the score to 13-3. On the drive, Hill hit Mitch Mathews for an 18-yard gain before busting off a 41-yard run to set up Sorensen's kick.

After holding Utah to a three-and-out on its first drive of the second half, the Cougars put together a 13-play, 61-yard drive that culminated with a 31-yard field goal by Sorensen to narrow the margin 13-6.

# OPPONENT OUTLOOK

# MIDDLE TENNESSEE'S LAST GAME

BOCA RATON, Fla. - Middle Tennessee prevailed in a thrilling down-to-the-wire contest, defeating Florida Atlantic 42-35 in overtime to win their first game as a member of Conference USA on Saturday at FAU Stadium.

The contest saw five ties with the Blue Raiders (3-1, 1-0 C-USA) never trailing in the contest. Florida Atlantic (1-3, 0-2 C-USA) answered multiple times including a flurry of action during the final minutes of regulation.

Reggie Whatley's 64-yard rushing touchdown put MT up 35-28 with under two minutes remaining in the fourth quarter. After earning good field position, the Owls marched down 54 yards where quarterback Jaquez Johnson found Lucky Whitehead for a 21-yard TD to tie the game with just three ticks left.

In only the sixth overtime since MT joined the FBS ranks, senior signal caller Logan Kilgore found Kyle Griswould for the 19-yard game-winning touchdown. With FAU on its last leg on fourth down, Kevin Byard pick pocketed FAU's Johnson to seal the victory.

The Blue Raiders moved to 3-1 for the second consecutive season and the first time in back-to-back years since 1991-92.



Middle Tennessee ran 296 yards on the ground and threw for 150 for 446 total yards of offense. Florida Atlantic put together 503 total yards with 321 coming from the air. However, FAU committed a hampering five turnovers

Whatley and teammate Jordan Parker helped the Blue Raiders reach over 200 yards rushing for the second time this season. Whatley belted a personal-best 155 yards and three touchdowns on 10 carries. Meanwhile, Parker reached his seventh 100-yard game with 115 on 28 rushes.

The passing attack was led by Kilgore, who completed 13-of-23 for a touchdown and one interception. His one touchdown pass marked the 40th of his career, tying him for third all-time with Dwight Dasher.

Tavarres Jefferson became the go-to wide out, as he snagged a team-best five catches for 66 yards.

# MTSU PLAYERS TO WATCH

#6 | JORDAN PARKER | RB | 6-1 | 220 | SO. | LAWRENCEVILLE, GA. | COLLINS HS

GP	ATT	YDS	Y/A	LNG	TD	REC	YDS	Y/R	LNG	TD
4	86	435	5.1	65	4	6	13	2.2	7	0

# #10 | LOGAN KILGORE | QB | 6-3 | 206 | SR. | ROCKLIN, CALIF. | BAKERSFIELD COLLEGE

GP	EFFIC	COMP	ATT	YDS	Y/A	PCT	LNG	INT	TD	R ATT	YDS	Y/A	LNG	TD
4	118.25	68	112	729	6.5	60.7	42	5	4	14	-25	-1.8	17	0

# #3 | TAVARRES JEFFERSON | WR | 5-9 | 206 | SR. | NASHVILLE, TENN. | THE ENSWORTH SCHOOL

GP	REC	YDS	Y/R	LNG	TD
4	22	279	12.7	29	0

# #38 | T. T. BARBER | LB | 6-1 | 216 | SO. | COLQUITT, GA. | MILLER COUNTY HS

GP	SOLO	AST	TOT	TFL/Y	SACK	YDS	INT	YDS	FF	FR	FRYD	QBH	PBU	BLKD
4	27	17	44	3/7	1	2	1	16	1	0	0	1	1	0

# **NOTES FROM BYU'S LAST GAME**

- Taysom Hill went 18-for-48 for a career-high 260 yards with one interception and 99 yards rushing on 20 carries.
- Jamaal Williams rushed for 52 yards on 13 carries before leaving the game in the third quarter with an injury. He became the No. 26 all-time rusher at BYU with 1,153 total yards.
- Cody Hoffman had eight receptions for 108 yards receiving for his 15th career 100-yard receiving game for his career. He now has 2,889 career receiving yards, passing Margin Hooks to earn the No. 4 spot at BYU for all-time receiving yards.
- Hoffman has caught a pass in 34 consecutive games played dating back to Oct. 23, 2010.
- Mitch Mathews hauled in three passes for 54 yards, both career highs. His 26-yard reception in the third quarter was also a career best.
- With 10 tackles, Tyler Beck also set a career best—his previous high was six against Hawai'i in 2011. The senior tallied 2.0 tackles for loss, the first time he has registered a tackle for loss.
- Senior Mike Hague notched a personal-best six tackles, with all six coming as solo tackles.

# BYU VS. CONFERENCE USA

Charlotte
East Carolina
FIU0-0
Florida Atlantic
La. Tech
Marshall
MSTU0-0
North Texas
Old Dominion
Rice
Southern Miss
Tulane
Tulsa
UAB0-0
UTEP
UTSA
Total

# MTSU 2013 SCHEDULE

Date	Day	Opponent	Time/Result
8/29	Thu	Western Carolina	W, 45-24
9/7	Sat	at North Carolina	L, 40-20
9/14	Sat	Memphis	W, 17-15
9/21	Sat	at Florida Atlantic	W, 42-35
9/27	Fri	at BYU	7 p.m.
10/5	Sat	East Carolina	2:30 p.m.
10/12	Sat	at North Texas	TBA
10/24	Thu	Marshall	6:30 p.m.
11/2	Sat	at UAB	Noon
11/9	Sat	FIU	3 p.m.
11/23	Sat	at Southern Miss	2:30 p.m.
11/30	Sat	UTEP	TBA
12/7	Sat	C-USA Champs	TBA

# all times local to site

# 

,
Passing Offense
Passing Efficiency117.48 (92)
Rushing Offense
Scoring Offense
First Downs
Third Down Conversions 48% (T33)
Rushing Defense
Pass Defense
Pass Efficiency Defense
Total Defense
Scoring Defense
Net Punting
Kickoff Returns
Turnover Margin 0.8 (T29)
Sacks
Tackles for loss 6 (T56)
Sacks Allowed

2013 BYU FOOTBALL TEAM NOTES-4

# INDEPENDENCE: YEAR THREE

BYU's 2013 schedule may be the toughest in program history. The 12-game schedule with six road games and six home games includes fellow independent Notre Dame and teams from eight different conferences, including the Atlantic Coast, Big Ten, Big 12, Pac-12, American Athletic, Conference USA, Mountain West and Big Sky.

# **FLAG BEARERS**

BYU has a tradition of selecting a player before each game to run the team flag and alumni flag. The team selects a former Cougar to carry out the alumni flag, along with the chosen current player who runs out with the current team flag. The team flag has been signed by each member of the team, while the alumni flag has been signed by former BYU payers. In 2011, the team added a special teams flag, donned by a vintage BYU logo adopted by the special teams, following the same protocol as the team flag with an exemplary special teams player being chosen to carry it each week.

Game	Team Flag	Special Teams Flag	Alumni Flag
UVa	Manaaki Vaitai	Justin Sorensen	Peter Tuipolutu
Texas	Craig Bills	Jherremya Leuta-Douyere	Danny Frazier
Utah	Paul Lasike	Austen Jorgensen	Waymon Hamilton

## **TEAM CAPTAINS**

Selected by their peers, wide receiver Skyler Ridley, slot receiver JD Falslev, linebacker Uani 'Unga and safety Daniel Sorensen have been named team captains for the 2013 season. Three of the four captains started their BYU careers as walk-ons. In 2012, Ridley caught the first touchdown pass of the season and finished with 20 receptions for 206 yards and one touchdown. Falslev was second on the team with 37 receptions last season, while also returning punts and kickoffs. Sorensen is a three-year starter and led the team with three interceptions and was second on the team with 68 tackles. 'Unga recorded 28 tackles, three tackles for loss, one interception and one fumble recovery in his first year at BYU after transferring from Oregon State.

# LAVELL EDWARDS STADIUM

LaVell Edwards Stadium with its 63,470-seat capacity is home to BYU football. Originally Cougar Stadium, it was built in 1964 and seated 30,000. It was expanded in 1982 to seat 65,000 permanent seats before official capacity became 64,045 after refurbishing the middle of the east section. The capacity now sits at 63,470 due to accomodations for wheelchair access. For the 2012 season the stadium featured new video walls and LED ribbons on the north and south end zone stands. BYU's 2012 average attendance of 61,161 ranked No. 3 in the West behind only USC (87,945) and UCLA (68,481).

Stadium record: 217-67 (.764) 2013 stadium record: 1-1 (.500) Under Mendenhall: 42-9 (.824)

# **MISSIONS**

Brigham Young University is owned and operated by The Church of Jesus Christ of Latter-day Saints. The missionary emphasis of the Church is perhaps one of its most recognized characteristics.

Since the organization of the Church in 1830, over one million missionaries have served. The Church operates 405 missions around the world in 145 nations speaking 164 languages. More than 75,000 missionaries representing the Church are serving proselytizing missions in 330 missions around the world. Seventy-five percent of the Church's proselytizing missionaries are young men between the ages of 18 and 26. A substantial number of young women and older couples also serve proselytizing missions. Missionaries work long hours—seven days a week for two years or 18 months for women and couples—teaching the Gospel of Jesus Christ and participating in community service.

There are 73 returned missionaries on the 2013 team. There are 57 missionaries from the football team currently serving in 18 different countries. Members of the team cover five of the seven continents around the globe.

# **FIRESIDES**

The BYU football team will participate in hour-long devotionals prior or team service activities the night before each game this season. The team will conduct devotionals before eight games. These devotionals are referred to as "firesides" and are intended to help players, coaches and those who attend strengthen or gain a knowledge of our purpose here on earth. Firesides typically include a musical number from members of the team and talks from selected players, along with Bronco Mendenhall.

Date	Time	Game	Location
Fri, Aug. 30	7 p.m.	at Virginia	Charlottesville Wards Meeting House
Thur, Oct. 3	7 p.m.	at Utah State	Providence Stake Center
Fri, Oct. 11	7 p.m.	Georgia Tech	Provo Utah Wasatch Stake Center
Fri, Oct. 18	7 p.m.	at Houston	Houston Stake Center
Fri, Nov. 8	7 p.m.	at Wisconsin	Madison Stake Center
Fri, Nov. 22	7 p.m.	at Notre Dame	South Bend Stake Center
Fri, Nov. 29	7 p.m.	at Nevada	Reno Stake Center

<sup>\*</sup>All times local to site

# FRS INDEPENDENT PLAYER OF THE WEEK

IDOIM	PLPMDPMI LUVIPM OI	TIIL VVLL	
Week of	Offense	Defense	Special Teams
9/1	Notre Dame QB Tommy Rees	Army FS Geoffery Bacon	BYU P Scott Arellano
9/8	BYU QB Taysom Hill	BYU LB Alani Fua	BYU K Justin Sorensen
9/15	Notre Dame QB Tommy Rees	NMSU LB Clint Barnard	Army K Daniel Grochowski
9/22	Army RB Terry Baggett	NMSU S Davis Cazares	Army K Daniel Grochowski

# **WEEKLY NATIONAL RANKINGS**

Associa	ated Press T	op 25
1 Alabama (56)	3-0	1496
2 Oregon (4) 3 Clemson	3-0	1418
3 Clemson	3-0	1340
4 Ohio State	4-0	1320
5 Stanford 6 LSU	3-0	1270 1167
7 Louisville	4-0 4-0	1088
8 Florida State	3-0	1049
9 Georgia	2-1	1029
10 Texas A&M	3-1	1011
11 Oklahoma State	3-0	849
12 South Carolina	2-1	828
13 UCLA	3-0	798
14 Oklahoma	3-0	689
15 Miami (FL)	3-0	687
16 Washington	3-0	559
17 Northwestern 18 Michigan	4-0 4-0	477 450
19 Baylor	3-0	441
20 Florida	2-1	414
21 Ole Miss	3-0	342
22 Notre Dame	3-1	256
23 Wisconsin	3-1	130
24 Texas Tech	4-0	127
25 Fresno State	3-0	110

Dropped from rankings: Arizona State 23

Others receiving votes: Arizona State 41, Georgia Tech 30, Maryland 24, UCF 19, Nebraska 13, Northern Illinois 9, Arizona 8, Virginia Tech 4, Michigan State 3, Missouri 2, Navy 1, Rutgers 1

USA Today Coaches Poll						
1 Alabama (59)	3-0	1547				
2 Oregon (3) 3 Ohio State 4 Clemson 5 Stanford 6 LSU 7 Louisville	3-0	1480				
3 Ohio State	4-0	1399				
4 Clemson	3-0	1332				
5 Stanford	3-0	1312				
6 LSU 7 Louisville	4-0	1161				
8 Florida State	4-0 3-0	1140 1121				
9 Texas A&M	3-0	1044				
10 Georgia	2-1	1020				
11 Oklahoma State	3-0	909				
12 Oklahoma	3-0	863				
13 South Carolina	2-1	825				
14 UCLA	3-0	731				
15 Miami (FL)	3-0	613				
16 Northwestern	4-0	560				
17 Michigan	4-0	534				
18 Baylor	3-0	465				
19 Florida	2-1	449				
20 Washington 21 Ole Miss	3-0 3-0	427 331				
22 Notre Dame	3-0	317				
23 Fresno State	3-0	156				
24 Wisconsin	3-1	98				
25 Texas Tech	4-0	92				

Dropped from rankings: Arizona State 23, Michigan State 24

Others receiving votes: Georgia Tech 47, UCF 35, Nebraska 34, Arizona 33, Northern Illinois 21, Arizona State 19, Maryland 11, Michigan State 8, Rutgers 5, Texas 4, Virginia Tech 3, Missouri 2, Utah 1, Minnesota 1

# INDEPENDENTS SNAPSHOT

BYU is one of seven FBS I independents. Here is a look at how the Cougars and other independents finished last year.

Team	Record	Last Game	This Week
Notre Dame	3-1	W, 17-13	Oklahoma
Navy	2-0	W, 51-7	W. Kentucky
BYU	1-2	W, 20-13	MTSU
Army	1-3	L, 25-11	La. Tech
Idaho State	2-1	L, 56-0	UC Davis
N Mexico St	0-4	L, 59-13	SDSU

2013 BYU FOOTBALL ROSTER-5

	MERICAL ROSTER			PHABETICAL ROSTE	
No.	Name Apo, Ross	Pos. WR	<b>No.</b> 42	Name I Alisa, Michael	P
2	Hadley, Spencer	LB	70	Alletto, Terrance	C
2	Hoffman, Cody	WR WR	1	. 41	V
3	Pearson, Colby Van Noy, Kyle	LB	26 24		
4	Daniel, Robertson	DB	23	Bateman, Trevor	Г
4	Hill, Taysom	QB	45		L
5 6	Fua, Alani Thornton, Eric	LB WR	10 20		
7	Stewart, Christian	QB	38		k
7	PoVey, Skye	DB	24	Brown, Algernon	F
9	Sorensen, Daniel Mathews, Mitch	DB WR	66 26		C
10	Green, Billy	QB	53		L
10	Bell, Khalil	DB	68	Crawford, Andrew	C
11		DB	52		(
11 12	Munns, Jason Falslev, JD	QB WR	4 15		
13		WR	54	Dawe, Parker	Ē
15	Davis, Michael	DB	18		
15 16	Olsen, Ammon Hogan, Adam	QB DB	93	Doman, Michael	
17	Ridley, Skyler	WR	49	Duran, Tim Egbert, Jordan	
18	Doman, DJ	DB	12	Falsley .ID	۷
18	Wilson, Richard	TE	86		V
19 20	Thompson, Brett Bills, Craig	TE DB	5	Fua, Alani	L
21	Ziolkowski, Jake	DB	50		C
21	Williams, Jamaal	RB	46		L
22 23	Pikula, Manoa Bateman, Trevor	LB DB	10		C
23	Nacua, Kai	DB	32	Hague, Mike	
24	Brown, Algernon	RB	13	Henderson, Kurt	۷
24 25	Badger, Chris Kautai, Teu	DB LB	4 28		C
25	Nelson, Luke	WR	98		L
26	Arellano, Scott	P	2	Hoffman, Cody	۷
26 27	Carter, Nate Morgan, Blake	RB DB	16		
27	Samson, Trevor	K	88 89		T
28	Hine, Adam	RB	67		Ċ
29	Preator, Jordan	DB	99	Johnson, Marques	
30 31	Wadsworth, Mike Tautu, Sae	DB LB	65 34		C
32	Hague, Mike	DB	87		Ē
33	Lasike, Paul	RB	73	Kafu, Solomone	C
33 34	Lefrandt, Scott Moore, AJ	DB RB	90		E L
34	Jorgensen, Austen	LB	25 55	Kearsley, Brayden	C
35	Owens, Joey	LB	97	King, Theodore	Е
36	Reilly, Drew	DB	33		F
37 38	Sorensen, Justin Bingham, Vance	K K	48 61		
39	Pritchard, Iona	RB	11	Leavitt, Dallin	Ē
41 42	'Unga, Uani	LB	33		
43	Alisa, Michael Leuta-Douyere, Jherremya	RB DI	43 84	Leuta-Douyere, Jherremya Mahina, Devin	T
44	Peck, Remington	DL	56	Manumaleuga Utu, Kalolo	
45	Beck, Tyler	LB	55		
46 47		LB LB	80 10		V
48	Laulile, Tomasi	DL	72		Č
49	Egbert, Jordan	LB	88	Miller, Jordan	F
50 51	Relei, Matthew	OL DL	34 27		F
52	Crichton, Tui	OL	11		C
53	Cox, Tanner	LB	23	Nacua, Kai	Е
54 54	Dawe, Parker Taliauli, Merrill	OL DL	25	Nelson, Luke	V
55	Manumaleuna, Eathyn	DL	96 15		
55	Kearsley, Brayden	OL	35	Owens, Joey	L
56	Shoaf, Thomas	OL	3	Pearson, Colby	۷
56 57	Manumaleuga Utu, Kalolo Wesley, De'Ondre	OL	44 94		
61	Lawlor, Quinn	OL	22		L
65	Jones, Cole	OL	47	Pili, Trajan	L
66 67	Carter, Josh	OL OL	7	PoVey, Skye	
68	Johnson, Kyle Crawford, Andrew	OL OL	29 39		E
69	Duran, Tim	OL	71		$\frac{1}{C}$
70	Alletto, Terrance	OL	36	Reilly, Drew	
71 72	Pulsipher, Addison Mathews, Ryker	OL OL	51		V
73	Kafu, Solomone	OL	17 85		T
10	Stringham, Brock	OL	27	Samson, Trevor	k
74		OL	56	Shoaf, Thomas	C
74 75	Wilcox, Brad Yeck Michael			Coronoon Daniel	Г
74	Wilcox, Brad Yeck, Michael Vaitai, Manaaki	OL OL	9		C
74 75 77 79 80	Yeck, Michael Vaitai, Manaaki Mathews, Marcus	OL OL WR	9 37 7	Sorensen, Justin Stewart, Christian	k
74 75 77 79 80 82	Yeck, Michael Vaitai, Manaaki Mathews, Marcus Friel, Kaneakua	OL OL WR TE	9 37 7 74	Sorensen, Justin Stewart, Christian Stringham, Brock	k
74 75 77 79 80	Yeck, Michael Vaitai, Manaaki Mathews, Marcus Friel, Kaneakua Mahina, Devin	OL OL WR TE TE TE	9 37 7 74 95	Sorensen, Justin Stewart, Christian Stringham, Brock Taele, Logan	K C C
74 75 77 79 80 82 84 85 86	Yeck, Michael Vaitai, Manaaki Mathews, Marcus Friel, Kaneakua Mahina, Devin Sampson, Bryan Frey, Travis	OL OL WR TE TE TE WR	9 37 7 74	Sorensen, Justin Stewart, Christian Stringham, Brock Taele, Logan Taliauli, Merrill	k
74 75 77 79 80 82 84 85 86 87	Yeck, Michael Vaitai, Manaaki Mathews, Marcus Friel, Kaneakua Mahina, Devin Sampson, Bryan Frey, Travis Juergens, Mitchell	OL OL WR TE TE TE WR DB	9 37 7 74 95 54 31	Sorensen, Justin Stewart, Christian Stringham, Brock Taele, Logan Taliauli, Merrill Tautu, Sae Thompson, Brett	
74 75 77 79 80 82 84 85 86	Yeck, Michael Vaitai, Manaaki Mathews, Marcus Friel, Kaneakua Mahina, Devin Sampson, Bryan Frey, Travis	OL OL WR TE TE TE WR	9 37 7 74 95 54 31 19 6	Sorensen, Justin Stewart, Christian Stringham, Brock Taele, Logan Taliauli, Merrill Tautu, Sae Thompson, Brett Thornton, Eric	
74 75 77 79 80 82 84 85 86 87 88 88	Yeck, Michael Vaitai, Manaaki Mathews, Marcus Friel, Kaneakua Mahina, Devin Sampson, Bryan Frey, Travis Juergens, Mitchell Miller, Jordan Holt, Austin Houk, Terenn	OL OL WR TE TE TE WR DB P DL TE	9 37 7 74 95 54 31 19 6 41	Sorensen, Justin Stewart, Christian Stringham, Brock Taele, Logan Taliauli, Merrill Tautu, Sae Thompson, Brett Thornton, Eric 'Unga, Uani	
74 75 77 79 80 82 84 85 86 87 88 88 89 90	Yeck, Michael Vaitai, Manaaki Mathews, Marcus Friel, Kaneakua Mahina, Devin Sampson, Bryan Frey, Travis Juergens, Mitchell Miller, Jordan Holt, Austin Houk, Terenn Kaufusi, Bronson	OL OL WR TE TE TE WR DB P DL TE DL TE DL	9 37 7 74 95 54 31 19 6 41 79 3	Sorensen, Justin Stewart, Christian Stringham, Brock Taele, Logan Taliauli, Merrill Tautut, Sae Thompson, Brett Thornton, Eric 'Unga, Uani Valitai, Manaaki Van Noy, Kyle	
74 75 77 79 80 82 84 85 86 87 88 88	Yeck, Michael Vaitai, Manaaki Mathews, Marcus Friel, Kaneakua Mahina, Devin Sampson, Bryan Frey, Travis Juergens, Mitchell Miller, Jordan Holt, Austin Houk, Terenn	OL OL WR TE TE TE WR DB P DL TE	9 37 7 74 95 54 31 19 6 41 79 3	Sorensen, Justin Stewart, Christian Stringham, Brock Taele, Logan Tailauli, Merrill Tautu, Sae Thompson, Brett Thornton, Eric 'Unga, Uani Vaitai, Manaaki Van Noy, Kyle Wadsworth, Mike	
74 75 77 79 80 82 84 85 86 87 88 88 99 93 94 95	Yeck, Michael Vaitai, Manaaki Mathews, Marcus Friel, Kaneakua Mahina, Devin Sampson, Bryan Frey, Travis Juergens, Mitchell Miller, Jordan Holt, Austin Houk, Terenn Kaufusi, Bronson Doman, Michael Peoples, JonRyheem Taele, Logan	OL OL WR TE TE TE WR DB P DL TE DL DL DL	9 37 7 74 95 54 31 19 6 41 79 3 30 57	Sorensen, Justin Stewart, Christian Stringham, Brock Taele, Logan Taliauli, Merrill Tautu, Sae Thompson, Brett Thornton, Eric 'Unga, Uani Vaitai, Manaaki Van Noy, Kyle Wadsworth, Mike Wesley, De Ondre	
74 75 77 79 80 82 84 85 86 87 88 89 90 93 94 95 96	Yeck, Michael Vaitai, Manaaki Mathews, Marcus Friel, Kaneakua Mahina, Devin Sampson, Bryan Frey, Travis Juergens, Mitchell Miller, Jordan Holt, Austin Houk, Terenn Kaufusi, Bronson Doman, Michael Peoples, JonRyheem Taaele, Logan O'Many, Kevin	OL OL WR TE TE TE WR DB P DL TE DL DL DL DS	9 37 7 74 95 54 31 19 6 41 79 3	Sorensen, Justin Stewart, Christian Stringham, Brock Taele, Logan Tallauli, Merrill Tautu, Sae Thompson, Brett Thornton, Eric 'Unga, Uani Vaitai, Manaaki Van Noy, Kyle Wadsworth, Mike Wesley, De'Ondre Wilcox, Brad Williams, Jamaal	
74 75 77 79 80 82 84 85 86 87 88 89 90 93 94 95	Yeck, Michael Vaitai, Manaaki Mathews, Marcus Friel, Kaneakua Mahina, Devin Sampson, Bryan Frey, Travis Juergens, Mitchell Miller, Jordan Holt, Austin Houk, Terenn Kaufusi, Bronson Doman, Michael Peoples, JonRyheem Taele, Logan	OL OL WR TE TE TE WR DB P DL TE DL DL DL	9 37 7 74 95 54 31 19 6 41 79 3 30 57	Sorensen, Justin Stewart, Christian Stewart, Christian Stringham, Brock Taele, Logan Taliauli, Merrill Tautu, Sae Thompson, Brett Thornton, Eric 'Unga, Uani Vaitai, Manaaki Van Noy, Kyle Wadsworth, Mike Wesley, De Ondre Wilcox, Brad Williams, Jamaal Wilson, Richard	

Al F	ALPHABETICAL ROSTER								
No.	Name	Pos.	Ht.	Wt.	Yr.	Hometown/Last School			
42 70	Alisa, Michael Alletto, Terrance	RB OL	6-1	220 292	Sr. So.	Laie, HI / Timpview HS Parker, CO / Ponderosa HS			
1	Apo, Ross	WR	6-3	207	Jr.	Arlington, TX / The Oakridge School			
26 24	Arellano, Scott Badger, Chris	P DB	6-1	190 197	Jr. Fr.	Santa Ynez, CA / Foothill College Provo, UT / Notre Dame			
23	Bateman, Trevor	DB	5-9	179	So.	Palm Desert, CA / Palm Desert HS			
45	Beck, Tyler	LB	6-1	220	Sr.	Murrieta, CA / Vista Murrieta HS			
10 20	Bell, Khalil Bills, Craig	DB DB	5-8 6-1	190 205	Fr. Jr.	Marietta, GA / Kell HS Provo, UT / Timpview HS			
38	Bingham, Vance	K	5-10	170	Fr.	Sandy, UT / Alta HS			
24 66	Brown, Algernon	RB OL	6-1	219 296	Fr.	Magna, UT / Skyline HS			
26	Carter, Josh Carter, Nate	RB	6-5 5-9	185	Jr. So.	Tuscon, AZ / Eastern Arizona College St. George, UT / Dixie HS			
53	Cox, Tanner	LB	6-4	226	Jr.	Pleasant View, UT / Weber HS			
68 52	Crawford, Andrew Crichton, Tui	OL OL	6-5 6-3	292 343	So.	Fairfax, VA / Chantilly HS Orem, UT / Timpview HS			
4	Daniel, Robertson	DB	6-1	198	Jr.	San Jose, CA / De Anza CC			
15	Davis, Michael	DB	6-2	180	Fr.	Glendale, CA / Glendale HS			
54 18	Dawe, Parker Doman, DJ	DL DB	6-3 6-0	284 193	Fr.	Pleasant Grove, UT / Pleasant Grove HS Lindon, UT / Pleasant Grove HS			
93	Doman, Michael	DL	6-4	240	So.	Portland, OR / Canby HS			
69 49	Duran, Tim Egbert, Jordan	OL LB	6-3 6-3	301 225	Jr. Fr.	Puyallup, WA / Cabrillo College Orem, UT / Orem HS			
12	Falslev, JD	WR	5-8	175	Sr.	Smithfield, UT / Sky View HS			
86	Frey, Travis	WR	6-2	187	Fr.	Bountiful, UT/Viewmont HS			
82 5	Friel, Kaneakua Fua, Alani	TE LB	6-5 6-5	261 228	Sr. Jr.	Kaneohe, HI / Kamehameha HS Northridge, CA / Oaks Christian HS			
50	Fusi, Edward	OL	6-0	317	Jr.	Coronoa, CA / Mt. San Antonio CC			
46	Gautuvai, Rylee	LB	6-0	219	Fr.	Bountiful, UT / Bountiful HS			
10	Green, Billy Hadley, Spencer	QB LB	6-2 6-1	206 227	Fr. Sr.	Woodway, WA / King's HS Connell, WA / Connell HS			
32	Hague, Mike	DB	5-10	190	Sr.	Salt Lake City, UT / Brighton HS			
13	Henderson, Kurt	WR	6-1	180	So.	St. George, UT / Snow Canyon HS			
4 28	Hill, Taysom Hine, Adam	QB RB	6-2 6-1	221 202	So.	Pocatello, ID / Highland HS Santa Clara, UT / Snow Canyon HS			
98	Ho Ching, Toloa'i	LB	6-1	230	Fr.	Sandy, UT / Alta HS			
2	Hoffman, Cody	WR	6-4	210	Sr.	Crescent City, CA / Del Norte HS			
16 88	Hogan, Adam Holt, Austin	DB DL	5-11 6-5	180 262	Sr. Jr.	Los Angeles CA / LA Southwest College South Jordan, UT / Bingham HS			
89	Houk, Terenn	TE	6-4	214	So.	Enumclaw, WA / Enumclaw HS			
67	Johnson, Kyle	OL	6-4	295	Fr.	Sandy, UT / Jordan HS			
99 65	Johnson, Marques Jones, Cole	DL OL	6-2 6-6	308 282	Jr. Fr.	Los Angeles, CA / El Camino CC Centerville, UT / Viewmont HS			
34	Jorgensen, Austen	LB	6-2	239	Sr.	Mt. Pleasant, UT / North Sanpete HS			
87	Juergens, Mitchell	DB	5-10 6-2	180	Fr.	Houston, TX/Langham Creek HS			
73 90	Kafu, Solomone Kaufusi, Bronson	OL DL	6-7	315 282	Jr. So.	Rio Linda, CA / Rio Linda HS Provo, UT / Timpview HS			
25	Kautai, Teu	LB	6-1	220	So.	Arlington, TX / The Oakridge School			
55 97	Kearsley, Brayden	OL DL	6-4	295 252	Fr.	Aloha, OR / Aloha HS			
33	King, Theodore Lasike, Paul	RB	6-0	227	Jr.	San Jose, CA / Valley Christian School Auckland, NZ/ Church College of NZ			
48	Laulile, Tomasi	DL	6-3	270	Fr.	Westlake Village, CA / Westlake HS			
61	Lawlor, Quinn Leavitt, Dallin	OL DB	6-4 5-11	274 198	Jr. Fr.	Orem, UT / Orem HS Portland, OR / Central Catholic HS			
33	Lefrandt, Scott	DB	5-11	190	Sr.	Alpine, UT / Orange Coast College			
43	Leuta-Douyere, Jherremya		6-0	231	So.	Garden Grove, CA / Servite HS			
84 56	Mahina, Devin Manumaleuga Utu, Kalolo	TE	6-6 6-1	247 300	Jr. Jr.	Upland, CA / Upland HS Upolu, Samoa / Comopton CC			
55	Manumaleuna, Eathyn	DL	6-2	305	Sr.	Anchorage, AK / Timpview HS			
80	Mathews, Marcus	WR	6-4	200	Jr.	Beaverton, OR / Southridge HS			
10 72	Mathews, Mitch Mathews, Ryker	WR OL	6-6 6-6	206 309	So.	Beaverton, OR / Southridge HS American Fork, UT / American Fork HS			
88	Miller, Jordan	P	6-4	184	So.	Henderson, NV / Green Valley HS			
34	Moore, AJ	RB	5-9	195	Fr.	Murietta, CA / Murietta Valley HS			
27 11	Morgan, Blake Munns, Jason	DB QB	5-11 6-5	195 249	Sr. Sr.	Greeley, CO / Greeley West HS Kennewick, WA / Southridge HS			
23	Nacua, Kai	DB	6-1	205	Fr.	Henderson, NV / Green Valley HS			
25 96	Nelson, Luke	WR	6-1	190	Fr.	Shoreline, WA / Eastside Catholic HS San Diego, CA / Mira Mesa HS			
15	O'Mary, Kevin Olsen, Ammon	DS QB	6-4	240	Sr. So.	Draper, UT / Southern Utah			
35	Owens, Joey	LB	6-3	220	Fr.	Pleasant Grove, UT / Pleasant Grove HS			
3 44	Pearson, Colby Peck, Remington	WR DL	6-0 6-4	190 250	Fr. So.	Blackfoot, ID / Blackfoot HS South Jordan, UT / Bingham HS			
94	Peoples, JonRyheem	DL	6-4	339	Fr.	Rigby, ID / Rigby HS			
22	Pikula, Manoa	LB	6-1	235	So.	South Jordan, UT / Bingham HS			
47 7	Pili, Trajan PoVey, Skye	LB DB	6-1 5-11	225	Fr. Sr.	Las Vegas, NV / Centennial HS Ogden, UT / Snow College			
29	Preator, Jordan	DB	6-0	181	Fr.	Plain City, UT / Fremont HS			
39	Pritchard, Iona	RB	6-0	232	Jr.	South Jordan, UT / Bingham HS			
71 36	Pulsipher, Addison Reilly, Drew	OL DB	6-5 6-3	264 183	Fr. So.	Temecula, CA / Temecula Valley HS Valley Center, CA / Colorado State			
51	Relei, Matthew	LB	6-1	227	Fr.	Sonora, CA / Sonora HS			
17	Ridley, Skyler	WR	6-0	182	Sr.	Murrieta, CA / Vista Murrieta HS			
85 27	Sampson, Bryan Samson, Trevor	TE K	6-4 5-11	210 172	Fr. Jr.	Pleasant Grove, UT / Pleasant Grove HS Fresno, CA / Fresno City JC			
56	Shoaf, Thomas	OL	6-7	255	Fr.	Columbus, IN / Columbus North HS			
9	Sorensen, Daniel	DB	6-2	208	Sr.	Colton, CA / Colton HS			
37 7	Sorensen, Justin Stewart, Christian	K QB	6-1 6-2	243	Sr. Jr.	South Jordan, UT / Bingham HS Orem, UT / Snow College			
74	Stringham, Brock	OL	6-6	292	Jr.	Highlands Ranch, CO / Mountain Vista HS			
95 54	Taele, Logan	DL	6-2	251	So.	St. George, UT / Dixie HS			
31	Taliauli, Merrill Tautu, Sae	DL LB	6-2 6-3	312 245	Fr. Fr.	Salt Lake City, UT / East HS Alpine, UT / Lone Peak HS			
19	Thompson, Brett	TE	6-3	216	Jr.	El Dorado Hills, CA / Oakridge HS			
6	Thornton, Eric	WR	5-10	180	So.	Renton, WA / Meridian HS			
41 79	'Unga, Uani Vaitai, Manaaki	LB OL	6-1 6-3	233 317	Sr. Sr.	Rancho Cucamonga, CA / Oregon State Euless, TX / Trinity HS			
3	Van Noy, Kyle	LB	6-3	245	Sr.	Reno, NV / McQueen HS			
30	Wadsworth, Mike	DB	6-1	205	So.	Orem, UT / Hawai'i			
57 75	Wesley, De'Ondre Wilcox, Brad	OL OL	6-7 6-7	300	Jr. Fr.	Pleasant Hill, CA / Diablo Valley CC Edmond, OK / North HS			
21	Williams, Jamaal	RB	6-0	200	So.	Fontana CA / Summit HS			
18 77	Wilson, Richard	TE	6-3	245	Sr.	Spanish Fork, UT / Spanish Fork HS Keller, TX / Keller HS			
21	Yeck, Michael Ziolkowski, Jake	OL DB	6-8 6-0	292 190	Jr. Fr.	Island Lake, IL / Wauconda HS			
	, ,								

PRONUNCIATION	I GUIDE
Michael Alisa	
Ross Apo	AH-poh
Scott Arellano	Ar-LAHN-oh
Khalil Bell	Kah-LEEL
Tui Crichton	TOO-ee CRIGH-tuhn
JD Falslev	FAHLS-lehv
Kaneakua Friel	KAH-nay-ah-KOO-ah Freel
Alani Fua	Ah-LAH-nee FOO-ah
Edward Fusi	FOO-see
Rylee Gautuvai	NOW-tah-vigh
Mike Hague	Hayg
Taysom Hill	TAY-suhm
Adam Hine	HEE-nay
Toloa'i Ho Ching	Toe-loh-ah-ee
Terenn Houk	TAIR-ehn Howk
Margues Johnson	MAR-cuhs
Solomone KafuS	oh-loh-MOH-nay KAW-foo
Bronson KaufusiBF	RAWN-suhn Kaw-FOO-see
Teu Kautai	TAY-oo KOW-tigh
Paul Lasike	Law-SEE-kay
Tomasi Laulile	Toh-MAH-see Low-LEE-lay
Jherremya Leuta-Douyere.	Jeremiah Lay-oo-tah
	Doo-yair
Devin Mahina	Mah-HEE-nah
Eathyn Manumaleuna	EE-thin
	MAH-noo-MAH-lay-oo-nah
Kai Nacua	Kigh Nah-KOO-ah
Ammon Olsen	
JonRyheem Peoples	
Manoa Pikula N	/lah-NOH-ah Pee-KOO-lah
Trajan Pili Tray-JAHN	N (J as in Jacques) Pee-lee
Skye PoVey	
Iona Pritchard	
Matthew Relei	RAY-lay
Logan Taele	
Sae Tautu	
Merrill Taliauli	
Uani 'Unga	
Kalolo Utu	
Manaaki Vaitai	Mah-NAH-kee VIGH-tie
Jake Ziolkowski	Zihl-KOW-skee
Coaches	AL 11011
Robert Anae	
Mark Atuaia	Ah-too-igh-ah
Garett Tujague	100-jay



OFFENSIVE	<b>STARTERS</b>
-----------	-----------------

GAME	QB	WR	WR	WR/RB	RB	WR/TE	LT	LG	С	RG	RT
Virginia	Hill	M. Mathews	Ridley	Lasike	Williams	Thompson	R. Mathews	Kafu	Alletto	Stringham	Yeck
Texas	Hill	Hoffman	Ridley	Alisa	Williams	Friel	Yeck	Vaitai	Alletto	R. Mathews	Stringham
Utah	Hill	Hoffman	Ridlev	Lasike	Williams	Falslev	Yeck	Vaitai	Alletto	R. Mathews	Stringham

# **DEFENSIVE STARTERS**

GAME	LE	NT	RE	SLB	MLB	BLB	WLB	FC	BC	FS	KAT
Virginia	Kaufusi	Manumaleuna	Peck	Fua	'Unga	Hadley	Van Noy	Daniel	PoVey	Bills	D. Sorensen
Texas	Kaufusi	Manumaleuna	Peck	Fua	'Unga	Hadley	Van Noy	Daniel	PoVey	Bills	D. Sorensen
Utah	Kaufusi	Manumaleuna	Peck	Fua	'Unga	Beck	Van Noy	Daniel	PoVey	Bills	D. Sorensen

# 2013 BYU SCORING DRIVES

QTR 2nd 4th 4th 1st 1st 2nd 2nd 2nd 3rd 3rd 3rd 3rd	Virginia Virginia Virginia Texas	SCORING PLAY JD Falslev 4 Yd Pass From Taysom Hill (Justin Sorensen Kick) Taysom Hill 1 Yd Rush Justin Sorensen 36 Yd Kick Justin Sorensen 34 Yd Kick Taysom Hill 68 Yd Rush (Justin Sorensen Kick) Taysom Hill 20 Yd Rush (Justin Sorensen Kick) Paul Lasike 10 Yd Rush (Justin Sorensen Kick) Justin Sorensen 32 Yd Kick Taysom Hill 26 Yd Rush (Justin Sorensen Kick) Justin Sorensen 24 Yd Kick Justin Sorensen 24 Yd Kick	PLAYS-YDS-TOP 5-32-1:26 11-92-2:26 5-9-1:15 11-60-2:49 3-76-0:58 10-75-2:41 9-59-2:26 9-77-2:52 8-79-1:51 9-51-2:27 7-73-2:29 10-68-3:16
3rd 3rd	Utah Utah	Justin Sorensen 32 Yd Kick Justin Sorensen 31 Yd Kick	10-68-3:16 13-61-4:00
4th	Utah	Michael Alisa 1 Yd Rush (Justin Sorensen Kick)	6-44-1:49

# DID YOU KNOW?

• BYU currently has 39 players from Utah. The rest of

the roster breakdown looks like this:

California	27	Arizona	1
Washington	7	Georgia	1
Oregon	5	Illinois	1
Texas	5	Indiana	1
Nevada	4	Maryland	1
Colorado	3	New Zealand	1
Idaho	3	Oklahoma	1
Hawai'i	2	Samoa	1
Alaska	1	Virginia	1



**2013 BYU SUPERLATIVES** 



**OFFENSIVE NOTES-7** 2013 BYU FOOTBALL

## **BYU OFFENSE BY THE NUMBERS**

Cody Hoffman leads all active FBS receivers in career receiving touchdowns with 28. He also ranks third among active receivers in career receptions (213) and third in active career receiving yards (2,889).

Two players in the top 10 nationally for average rushing yards. Quarterback Taysom Hill ranks No. 8 in the nation in rushing yards per game. The sophomore averages 133.33 yards per game. Jamaal Williams ranks No. 10 nationally with 126 yards per game.

Cody Hoffman needs just three touchdown catches to pass Austin Collie and become the No. 1 all-time TD receptions leader at BYU. He currently has 28 receiving TDs for his career.

The Cougars rank No. 8 in the nation in rushing offense with 306.67 yards per game earned on the ground.

Hoffman has caught at least one pass in 34 consecutive games played, dating back to Oct. 23, 2010 in a 25-20 win over Wyoming, which is third nationally among active receivers.

# #4 | TAYSOM HILL | QB | 6-2 | 221 | SO. | POCATELLO, IDAHO | HIGHLAND HS



• Ran for three scores and 259 yards against Texas (career-highs)

• FBS Independent Offensive Player of the Week (9/9)

• Athlon Sports National Player of the Week (9/9)

CBSSports.com Offensive Player of the Week (9/9)
College Sports Madness Ind. Off. Player of the Week (9/9, 9/23)

• First pass of collegiate career went for an 18-yard touchdown

• 2012-Played in six games before knee injury, starting his last two Rushing TD								3, Texas (2013)							
2013 PAS	2013 PASSING STATS RUSHING STATS														
GP	EFFIC	COMP	ATT	YDS	Y/A	PCT	LNG	INT	TD	ATT	YDS	Y/A	LNG	TD	
3	74.28	40	114	564	4.9	35.1	52	3	1	48	400	8.3	68	4	

## #2 | CODY HOFFMAN | WR | 6-4 | 210 | SR. | CRESCENT CITY, CALIF. | DEL NORTE HS



• 2013 Preseason All-American and Biletnikoff Award watch list • 2012 SI.com All-America HM and All-Independent First Team

• His 100 catches and 1,248 yards are second in school history • Caught a pass in 34 straight games and 40 of 41 career games

• Had eight 100-yard receiving games in 2012, 15 for career

Set school record with 5 touchdowns vs. New Mexico State

# CAREER HIGHS

**CAREER HIGHS** 

260, Utah (2013) 48. Utah (2013)

2, Hawai'i (2012)

259. Texas (2013)

20. Utah (2013)

TD

0

33, @UVa (2013)

9, @NMSU (2012)

1, five times

27, two times

80, @Hawai'i (2011)

3, three times (2012) 53, Weber State (2012)

187, @NMSU (2012)

24, Utah State 2012

Passing Yards

Passing TD

Rush Att

Rush YDS

Comp

13, @San Jose St (2012) Receptions Receiving Yards 182, @NMSU (2012) Receiving TD 5 @NMSH (2012) Long Reception 64, @NMSU (2012) All-Purpose Yards 277. Utah (2011)

LNG

0

CAREER HIGHS

Rushing Attempts

ZUIS NECEIVI	ING STATS			NICK RETURN STATS							
GP	REC	YDS	Y/R	LNG	TD	KR	YDS	AVG			
2	10	171	17.1	32	0	0	0	0			

# #21 | JAMAAL WILLIAMS | RB | 6-0 | 200 | SO. | FONTANA, CALIF. | SUMMIT HS



2013 RUSHING STATS

ATT

25

2013 Doak Walker Award candidate

- Tallied 182 rushing yards (career high) against Texas
- CFPA Honorable Mention Running Back of the Week (9/9)
- 2012 Phil Steele All-Independent Second Team

Y/A

5.0

Set true freshman rushing records with 755 yards and 12 TDs (2012)

LNG

# RECEIVING STATS

YDS

YDS

87

REC

Rushing Yards 182 , Texas (2013) 49, Idaho (2012) Long Rush 3. @ Georgia Tech (2012) Rushina TD Receptions 7, @Notre Dame (2012) Receiving Yards 76. Oregon St. (2012) Receiving TD Long Reception 1 @Georgia Tech (2012) 39, @Georgia Tech (2012) All-purpose Yards 185, twice 3 Y/R LNG TD 9.3 0

0 #33 | PAUL LASIKE | RB | 6-0 | 227 | JR. | AUKLAND, NEW ZEALAND | CHURCH COLLEGE OF NEW ZEAL.

TD

TD



All-American rugby player for BYU

- Rushed for a career-high 87 yards and one touchdown versus
- Returned a kickoff against Texas for 24 vards
- Walked on to the team in spring camp of 2012

# CARFER HIGHS

Rushing Attempts 15, Texas (2013) 87, Texas (2013) 13, Texas (2013) 1, Texas (2013) Rushing Yards Long Rush Rushing TD Receptions Receiving Yards 1, Hawai'i (2012) 25, Hawai'i (2012)

2013 RUSHING STATS KICK RETURN STATS LNG

	TIGGGIVING TE	,			
	Long Recept		25, Hawai'i (2012		
	All-purpose \	Yards 185	5, Hawai'i (2012		
;	AVG	LNG	TD		
	21.8	25	0		

CAREER HIGHS

Receptions

Receiving Yards

Long Reception

Receiving TD

Rushing Att.

Rushing Yards

All-Purpose Yards

# #12 | JD FALSLEV | WR | 5-8 | 175 | SR. | SMITHFIELD, UTAH | SKYVIEW HS

Y/A

4.5



2013 Team captain

YDS

113

YDS

378

• CFPA Honorable Mention Punt Returner of the Week (9/23)

13

- Caught the only receiving TD for BYU against Virginia
- 2012 Phil Steele All-Independent First Team as return specialist
- Recorded 11 kick returns for 286 yards and 26 punt returns for 247 yards (2012)

2013 RECEIVING STATS					PUNI RETURN STATS						
	GP	ATT	YDS	Y/A	LNG	TD	PR	YDS	Y/R	LNG	TD
	3	7	84	12.0	24	1	11	128	11.6	58	0

# BYU OFFENSE IN THE NCAA

(As of 9/23)

## TEAM

Total Offense
Passing Offense
Pass Efficiency
Rushing Offense
Scoring Offense
First Downs
3rd Down Conversions
4th Down Conversions 42.86% (T-73)
Red Zone Conversions 50.0% (T-47)
Time of Possession
Sacks Allowed/game 2.67 (T-106)
Tackles for Loss Allowed 16.0 (T-36)

# INDIVIDUAL

INDIVIDUAL
Total Offense Taysom Hill, 321.3 (18)
Total Passing Yards Taysom Hill, 564 (T-87)
Passing Touchdowns Taysom Hill, 1
Passing Yards/Game Taysom Hill, 188.0 (75)
Pass EfficiencyTaysom Hill, 74.28
Receptions/Game Cody Hoffman, 5.0
Receiving Yards/Game Cody Hoffman, 85.5 (T-49)
Total Receiving Yards Cody Hoffman, 171
Receiving TouchdownsJD Falslev, 1
Rushing Yards Jamaal Williams, 326 (T-18)
Rushing Touchdowns Taysom Hill, 4 (T-31)
All-Purpose YardsJamaal Williams, 406 (T-66)
All-Purpose Yards/GameJamaal Williams, 135.3 (T-39)

# **MAGIC NUMBERS** RECORD UNDER MENDENHALL

Scores 24 points or more
Scores less than 24 points 9-23
Scores more than 30 50-3
Scores more than 40
Scores more than 50

# OTHER OFFENSIVE PLAYERS TO WATCH

# #17 Skyler Ridley, WR

A team captain this year, Ridley is a former walkon who has started all three games this year. He grabbed a team-high three catches against Virginia. His first career reception was a touchdown against Washington State in 2012.

# #82 Kankeakua Friel, TE

A 2013 Mackey Award and CFPA Tight End Trophy watch list senior, Friel was named to the Phil Steele All-Independent Second Team last year. The Hawai'i native tallied 308 yards and five TDs in 2012.

# #1 Ross Apo, WR

The 6-foot-3 receiver has caught three passes for 71 yards this season. Named to 2012 Phil Steele All-Independent Second Team.

# #42 Michael Alisa, RB

A back with good size and speed, the senior tallied one touchdown and 16 carries through the first three games. A 2013 Doak Walker Award candidate, Alisa started the first five games of 2012 before injuring his arm.

# #72 Ryker Mathews, OL

As a freshman, Mathews started all 13 games last season at left tackle. Mathews tied for the team lead in pancake blocks. He helped BYU average over 150 yards on the ground and almost 250 through the air.

# #10 Mitch Mathews, WR

The sophomore receiver subbed in for Cody Hoffman in Week 1 and made an athletic catch in the first half. The 6-foot-6, 213 pounder has caught five passes for 75 yards so far this year.

2013 BYU FOOTBALL OFFENSIVE NOTES-8

CHART TOPPERS
100-yard receiving games (Career)         1. Austin Collie       17         2. Cody Hoffman       15
Receiving Yards (Career)         1. Austin Collie       3,255         2. Eric Drage       3,065         3. Dennis Pitta       2,901         4. Cody Hoffman       2,889
Receptions (Career)         1. Dennis Pitta       221         2. Margin Hooks       215         3. Cody Hoffman       213
Receiving Touchdowns (Career)         1. Austin Collie       30         2. Eric Drage       29         3. Cody Hoffman       28
100-yard receiving games (Season)         1. Austin Collie (2008)
All-Purpose Yards (Career)         1. Curtis Brown       4,993         3. Harvey Unga.       4,540
4. Jamal Willis



# THE BYU OFFENSE

- Sophomore Jamaal Williams rushed for a career-high 182 rushing yards against Texas in Week 2. After a 52-yard output against Utah (the sophomore left the game after suffering a concussion), the sophomore ranks No. 26 at BYU for career rushing yards with 1,153 yards. He needs just eight yards to jump to the No. 24 ranking. A 114-yard effort will put him the in top-20 at BYU all-time.
- Quarterback Taysom Hill ranks No. 8 in the country in rushing yards per game with 133.33 per contest.
   His 259 yards against Texas are still the second-most rushing yards in one game this season. Williams ranks
   No. 10 nationally at 126 yards per game.
- Keep an eye out for The Hoff Show. Wideout Cody Hoffman has an opportunity to end his Cougar career as possibly the best receiver in BYU history. He enters this week needing just nine receptions, 367 yards and three touchdowns to take the top spot among the all-time leaders. As of now, Hoffman has amassed 213 receptions, 2,889 yards and 28 receiving touchdowns in his career, good for third, fourth and third, respectively, at BYU. Hoffman holds the record for receiving touchdowns in a game (5) and needs three 100-yard receiving games to have the most in program history.
- Offensive staff rehaul. BYU revamped the offensive coaching staff for the 2013 season. The new staff
  includes Robert Anae returning as the offensive coordinator for a second go-around with the Cougars after
  a two-year stint at Arizona. Joining Anae are offensive line coach Garett Tujague, running backs coach Mark
  Atuaia, receivers coach Guy Holliday and quarterbacks coach Jason Beck. The new staff brings a variety of
  backgrounds and experience.
- Go fast, go hard has been the mantra of coach Anae. With coach Anae leading the offense again, he's
  brought the credo of "Go fast, go hard" to the team. Players conditioning has been ramped up with the
  expectation of nothing less than 100 percent on every drill, every rep and every workout.`
- BYU has not been shutout for 116 consecutive games. The last time the Cougars failed to score was in 2003 in a 3-0 loss to Utah. That loss was the only other time BYU has not produced points since 1975. BYU has scored in the last 478 of 479 games since 1975.

OFFENSI	VE PLAYERS SEASON/C	AREER HIG	GHS IN A GAME		
	#1 ROSS APO WR	#	12 JD FALSLEV WR/PR	#2	28 ADAM HINE RB/KR
Rec.	2, @UVa/5, three times				2, @UVa/same
Rec. Yds			47, Utah/80, @Hawai'i		5, @UVa/same
Rec. TD	0/2, two times		'11	Rush TD	0/0
Long Rec.	52 @UVa/53, Idaho '12	Rec. TD	1, @UVa/1, five times	Long Rush	4, @UVa/same
		Long Rec.	24, @UVa/27, two times	K Ret.	3, @UVa/same
#2	CODY HOFFMAN WR	P Ret.	5, @UVa/same	K Ret. Yds	66, @UVa/same
Rec.	8, Utah/13, @SJSU '12	P Ret. Yds	84, Utah/same	K Ret. TD	0/same
Rec. Yds	108, Utah/182, @NMSU	Long P Re	t. 58, Utah/67,	Long K Ret.	41, TEX/same
	'12		@TCU '11		
	0/5, @NMSU '12	P Ret. TD	0/1, @TCU '11		#33 PAUL LASIKE RB
Long Rec.	32, twice/64, @NMSU			Rushes	15, TEX/same
	'12		17 SKYLER RIDLEY WR		89, TEX/same
		Rec.	3, @UVa/ 6, WSU '12		1, TEX/2, Hawai'i '12
_	#4 TAYSOM HILL QB		-, ,	0	13, TEX/same
Comp.	18, Utah/24, Utah State				1, Utah/1, twice
		Long Rec.	12, @UVa/24, @GT '12		3, Utah/25, Hawai'i '12
Attempts	48, Utah/same			Rec. TD	0/same
Pass Yds	260, Utah/same		RICHARD WILSON TE	Long Rec.	3, Utah/25, Hawai'i '12
Pass TD	1, @UVa/2, Hawai'i '12		0/3, SJSU '11		O MIOLIAEL ALIOA DD
Long Pass	52, @UVa/same		0/66, SJSU '11		2 MICHAEL ALISA RB
Rushes	20, Utah/same		0/1, SJSU '11	Rushes	8, TEX/20, @Oregon St. '11
Rush Yds	259, TEX/same	Long Rec.	0/35, SJSU '11	Rush Yds	23, TEX/99, Idaho '11
Rush TD	3, TEX/same		140 PRETT THOMPSON	Rush TD	1, Utah/1, five times
Long Rush	68, TEX/68, twice	Rec.	19 BRETT THOMPSON	0	8, @UVa/42, ISU '11
#10	MITCH MATHEWS WR		2, twice/2, four times 44, Utah/52, @UNLV '09		0/3, @Ole Miss '11 0/28, @Ole Miss '11
Rec.	3, Utah/same		0/0		0/28, @OEIVISS 11 0/1, @TCU '11
Rec. Yds	54, Utah/same				0/26, @Ole Miss '11
Rec. TD	0/same	Luriy rido.	00, 01a1140, @ 01NLV 09	Luigito.	U/2U, WUID IVIISS 11
Long Rec.	26, Utah/same	#91	JAMAAL WILLIAMS RB	#22	KANEAKUA FRIEL TE
Long Hec.	20, 0(a)/3a/16	π21	CANAL WILLIAMO ND	π02	O WOLL IL

33, @UVa/same Rec.

37, TEX/49, Idaho '12 Long Rec. 2, @UVa/7, @Notre

Dame '12

25, @UVa76, Oregon Rec.

Long Rec. 14, @UVa/39, @GT '12 Long Rec.

182, TEX/same Rec. Yds

0/3, @GT '12 Rec. TD

0/1, @GT '12 Rec. TD

St. '12 Rec. Yds

0/6, WSU, '12 0/101, WSU, '12

0/2, WSU/, '12

0/25, WSU, '12

0/2 four times

0/1, twice

**#84 DEVIN MAHINA TE** 

0/38, San Diego St. '12

0/38, San Diego St.'12

Rushes

Rush Yds

Rush TD

Rec.

Long Rush

Rec. Yards

Rec. TD

2013 BYU FOOTBALL **DEFENSIVE NOTES-9** 

# **BYU DEFENSE BY THE NUMBERS**

In the game against Utah, the defense held Utah's offense to 1-for-14 on third down conversions. For the season, the unit has allowed opposing offenses to convert on 12-of-51 third downs to rank No. 7 nationally at 23.53 percent.

Over the last 15 games, the defense has allowed only eight rushing touchdowns to rank T-No. 3 with Rutgers nationally among all teams over that time period. Notre Dame has given up six touchdowns to rank No. 1 and Michigan State has given up 7 to rank No. 2.

BYU's defense has 12 players with double-digit tackles in 2013, led by Uani 'Unga's 25. and Kyle Van Noy who has 22. Seven players have 15 or more tackles including Eathyn Manumaleuna, Alani Fua, Remington Peck, Daniel Sorensen and Robertson Daniel.

The BYU defense has recorded 20 three-and-outs from opposing offenses this season. At this point of the season last year, the defense had forced 16 three-and-outs. BYU forces an average of 6.33 three-and-outs per game.

2013 All-America candidate Kyle Van Noy has 23 career sacks, making him the NCAA FBS active career leader in sacks. The senior needs 11 sacks this season to tie the career sack record at BYU (33).

# **#3 | KYLE VAN NOY** | LB | 6-3 | 245 | SR. | RENO, NV | MCQUEEN HS



2013 All-America candidate

- 2013 candidate for Bednarik Award, Nagurski Trophy, Butkus Award, Lombardi Award, Lott Impact Trophy, Maxwell Award and Walter Camp Award
- 2012 All-American, also named College Performance Awards National Defensive Player of the Year and Linebacker of the Year
- Against Utah, had ten tackles, one QBH, 1.5 tackles for loss and one PBU

# CAREER HIGHS

10, two times 9, vs. Idaho (2011) Solo 4, two times 5, vs. Tulsa (2011) Assisted TFI Sacks 3, at New Mexico State (2012)

### 013 DEFENSIVE STATS

GP	SOLO	AST	TOT	TFL/YDS	SACK	YDS	INT	YDS	FF	FR	FRYD	QBH	PBU	BLKD
3	11	11	22	5/15	1	9	0	0	0	0	0	8	2	0

# **#9 | DANIEL SORENSEN** | DB | 6-2 | 208 | SR. | COLTON, CALIF. | COLTON HS



 2012 Phil Steele All-Independent First Team • Second on team with 68 tackles in 2012

- Led BYU with three interceptions in 2012
- · As a three-year starter, he has started 28 games in a row
- · Voted by peers as team captain
- · Recorded seven tackles and one pass break up against Utah
- Is fourth on the team with 19 tackles

# CAREER HIGHS

10, at Notre Dame 6, at San Jose St. (2012) Solo Assisted 6, two times 2. at Utah State (2012) TFL 1. six times

GP	SOLO	AST	TOT	TFL/Y	SACK	YDS	INT	YDS	FF	FR	FRYD	QBH	PBU	BLKD
3	10	10	20	2/8	0.0	0	0	0	0	0	0	0	5	0

INT

YDS

FF

FR

FRYD

0

# **#41 | Uani 'Unga | LB | 6-1 | 233 | SR. | RANCHO CUCAMONGA, CALIF. | OREGON STATE**



2013 DEFENSIVE STATS

SOLO AST

2013 Butkus Award candidate

- · Voted by peers as team captain Recorded 28 tackles, one sack, one interception and one forced fumble
- last season

### Was in on seven tackles, .5 TFL, one PBU and one QBH against Utah · Currently is first on the team in tackles with 25 and is second on the team with three tackles for loss

YDS

# CAREER HIGHS

Tackles 10. at UVa (2013) 3, Texas (2013) Solo Assisted 6. at Utah (2012) 1, four times 1 vs. Utah State (2012) Sacks

PBU

BLKD

0

### 2.5/5 0 **#7 | BRONSON KAUFUSI** | DL | 6-7 | 282 | SO. | PROVO, UTAH | TIMP<u>VIEW HS</u>



2013 Ted Hendricks Award candidate

• 2013 College Sports Madness Preseason All-Independent First Team

• Played in all 13 games as a true freshman recording 23 tackles, 5.5 tackles for loss and 4.5 sacks

Played on the 2012-13 BYU basketball team

TOT TFL/Y SACK

CAREER HIGHS	

QBH

5, at New Mexico St. (2012) 2, two times Solo Assisted 3, at New Mexico St. (2012) 2, at New Mexico St TFL (2012) 1,two times Sacks

Had two tackles to help hold Utah to under 130 yards rushing

2013 DEFI	013 DEFENSIVE STATS													
GP	SOLO	AST	TOT	TFL/Y	SACK	YDS	INT	YDS	FF	FR	FRYD	QBH	PBU	BLKD
3	3	5	8	1/2	0	0	0	0	1	0	0	0	2	0

# #47 | EATHYN MANUMALEUNA | DL | 6-2 | 305 | SR. | ANCHORAGE, AK | TIMPVIEW HS



2013 Outland Trophy candidate

• Has started at both nose guard and defensive end during his career

• Started first four games of 2012 before knee injury (received medical redshirt)

Has started 41 games in career as a four-year starter

Recorded six tackles and one tackle for loss in loss against Utah

# Tackles

CAREER HIGHS 10, at Virginia (2013) Solo 4, at Virginia (2013) 6, Nevada (2010) Assisted TFI 2.5. vs. Weber St. (2012) 1.5. two times Sacks

# BYU DEFENSE IN THE NCAA

(As of 9/23)

# TEAM

Total Defense
Passing Defense
Rushing Defense
Scoring Defense
First Downs Allowed
3rd Down Conversions 23.53% (7)
4th Down Conversions 0% (T-1)
Red Zone Conversions 100% (T-111)
Sacks/Game 1.67 (T-84)
Tackles for Loss/Game 7.0 (T-35)

### INDIVIDUAL

Interceptions	Craig Bills, 1 (T-55)
Int return yards	Craig BIlls, 0 (N/A)
Sacks	Alani Fua, 2 (T-56)
Tackles for loss	. Kyle Van Noy, 4.5 (T-53)
Pass Breakups	Daniel Sorensen, 5 (T-26)
Fumbles Forced	Two with 1 (T-47)

# **MAGIC NUMBERS** RECORD UNDER MENDENHALL

Allows 24 points or less . . . . . . . . . . . . 67-9 Allows more than 24 points . . . . . . . . . 8-21

## OTHER DEFENSIVE PLAYERS TO WATCH

## #20, Craig Bills, DB

Playing both free safety and the nickelback against Utah, Bills recorded five tackles and one pass breakup to help hold Utah to 273 yards passing.

### #5 Alani Fua, LB

In the loss against Utah, the junior recorded four tackles to help limit the Utes to 129 vards rushing for the game. Fua is third on the team with 20 total

## #4 Robertson Daniel, DB

Playing at the field position corner, Daniel had four solo tackles to help hold Utah to 273 yards passing

# #44 Remington Peck, DL

The sophomore had a career-high seven total tackles, one sack and one tackle for loss in the loss against rival Utah.

# #27 Blake Morgan, DB

Playing free safety in the nickel package, Morgan helped hold Utah to 1-for-14 on 3rd down and 273 yards passing. The senior recorded three or more tackles in consecutive games for the first time in his career.

# #32 Mike Hague, DB

In the loss against Utah, the sixth-year senior recorded a career-high six tackles while playing the boundary corner posistion. Hague was injured in the fourth game last season and received a medical redshirt to return this fall.

# #34 Austen Jorgensen, LB

The senior has seen significant playing time this season at both inside linebacker posistions. Against Utah, he recorded three tackles while also playing special teams.

# #45 Tyler Beck, LB

In first career start against Utah, the senior recorded a carerr-high 10 tackles and two tackles for loss while playing both inside linebacker positions.

- \* Chris Badger, a defensive back and Notre Dame transfer, has been cleared through the NCAA to play for BYU this season.
- \*\* Senior inside linebacker Spencer Hadley has been suspended for five games starting with the Sept. 21 Utah game due to violation of team rules.

2013 DEF	2013 DEFENSIVE STATS													
GP	S0L0	AST	TOT	TFL/Y	SACK	YDS	INT	YDS	FF	FR	FRYD	QBH	PBU	BLKD
3	9	10	19	3/6	0	0	0	0	0	0	0	1	0	0

2013 BYU FOOTBALL **DEFENSIVE NOTES-10** 

# THE BYU DEFENSE

• BYU finished the 2012 season ranked No. 3 in total defense. The unit returns five starters to a defense that arguably was the best in team history. BYU finished the season No. 3 in the nation in total defense, ranking behind only Alabama and Florida State. The Cougars held opponents to an average of 266.1 yards per game, the lowest since 1974 when the Cougars held offenses to an average of 261 yards. The powerhouse held seven top-10 defensive rankings, including six top-5 rankings highlighted by the No. 1-ranked 3rd down defense and the No. 2 red zone defense.

- One of everything, again. After being the only Division I player to record a statistic in each of the major defensive categories in 2011, senior linebacker Kyle Van Noy repeated the same feat in 2012. The 6-foot-3, 245 pounder needed only a fumble recovery to duplicate his 2011 feat, which he did in the Poinsettia Bowl, stripping the San Diego State quarterback in the end zone and recovering that same fumble for a touchdown. The 2013 All-America candidate, who is also on the Bednarik Award, Nagurski Trophy, Butkus Award, Lombardi Award, Lott Impact Trophy, Maxwell Award and Walter Camp Award watch lists, was No. 3 in the nation in sacks (13) and No. 4 in tackles for loss (22). Van Noy led the No. 3 defensive unit in four categories, including tackles for loss (22), sacks (13), quarterback hurries (8) and forced fumbles (6) - a school record.
- Making a name for themselves. A strong fall camp earned Alani Fua a starting role at outside linebacker and other circumstances have pushed senior Tyler Beck into the starting role at inside linebacker. Currently Fua is fifth on team in tackles with 19, tied for third on the with two tackles for loss and tied for first with two sacks. In his first career start, Beck recorded a career-high 10 tackles and a career-high two tackles for loss against Utah last week.
- A large defensive line will help anchor the defense. Eathyn Manumaleuna returns to the field after suffering a season-ending knee injury last year and receiving a medical redshirt. The fifth-year senior and Outland Trophy candidate has started 38 games over his four-year career at both defensive end and defensive tackle. True sophomore and Ted Hendricks candidate Bronson Kaufusi and redshirt sophomore Remington Peck join Manumaleuna on the line, as defensive ends. In the mix for extensive playing time is junior Marques Johnson who redshirted last season. Combined, the four average a commanding 6-foot-4 and 283 pounds, and will look to wreck havoc in opposing backfield's all year long.
- Behind enemy lines. In three games this season, the defense has recorded at least six tackles for loss in each contest for an average of 7.0 TFL per game, ranked T-No. 35 nationally. Overall, the unit has recorded 21 TFL this season to rank T-62 nationally. Since last season, the defense has recorded 5.0 TFL in 15-16 games. Eathyn Manumaleuna, Uani 'Unga, Alani Fua, Daniel Sorensen, Tyler Beck, Remington Peck and Kyle Van Noy each have recorded 2.0 TFL or more with Van Noy tallying 4.5 to rank T-No. 53 nationally.
- Injuries are part of the game. The defensive unit has been stung by the injury bug during the offseason and fall camp. JC transfer Trent Trammell, who was expected to fight for the starting job at boundary corner, tore his ACL during spring camp. Jordan Johnson, who started at all 13 games last season at field corner, tore his ACL during the first week of fall camp. Backup corner Adam Hogan tore three muscles in his quad during fall camp and will be out 3-4 weeks. The injuries have forced new players into the ever-important corner position, including true freshmen Michael Davis who began fall camp as a wideout and Dallin Leavitt.

# 4 ROBERTSON DANIEL DB

4, Utah/5, @ Hawai'i '11

6, Utah/same


2. Utah/same

0/same

Solo

Assisted **TFL** 


Sacks



	DEFENSIVE PLAYERS SEASON/CAREER HIGHS IN A GAME											
#2	SPENCER HADLEY LB		#7 SKYE POVEY DB	#34 A	USTEN JORGENSEN LB							
Tackles	7, @ UVa/12, @Texas '11	Tackles	9, Texas/same	Tackles	6, Texas/7, @ FSU '10							
Solo	3, @ UVa/7, @Texas '11	Solo	8, Texas/same	Solo	3, Texas/7, @ FSU '10							
Assisted	4, @ UVa/two times	Assisted	1/same	Assisted	3, Texas/6, @ AF '10							
TFL	0/2, two times	TFL	0/same	TFL	0/1, two times							
Sacks	0/2, Weber State	Sacks	0/same	Sacks	0/1, @ UNLV '10							
	#3 KYLE VAN NOY LB		#9 DANIEL SORENSEN S	#55 EAT	HYN MANUMALEUNA DL							
Tackles	8, two times/10, two	Tackles	8, Utah/10,@ Notre Dame	Tackles	10, @ UVa/same							
	times		'12	Solo	6, @ UVa/same							
Solo	5, Utah/9, Idaho '11	Solo	4, Utah/6, SJSU '12	Assisted	4, two times/same							
Assisted	5, Texas/same	Assisted	4, two times/6, two times	TFL	1, two times/2.5, Weber							
TFL	2.5, @ UVa/5, vs. Tulsa '11	TFL	1, Texas/2, @Utah St. '08		St. '12							
Sacks	1, Texas/3 @ NMSU '12	Sacks	0/1, @Utah St. '08	Sacks	0/1.5 two times							
	#4 UANI 'UNGA LB		#11 DALLIN LEAVITT DB	#90	BRONSON KAUFUSI DL							
Tackles	10, UVa/same	Tackles	6, @ UVa/same	Tackles	3, two times/5, @ NMSU							
Solo	4, Utah/4, two times	Solo	3, @ UVa/same		'12							
Assisted	7, @ UVa/same	Assisted	3, Texas/same	Solo	2, Texas/2, two times							
TFL	1, two times/same	TFL	0/same	Assisted	2, two times/3, @ NMSU							
Sacks	0/same	Sacks	0/same	TFL	1 Texas/2.0, @ NMSU							

@ NMSU @ NMSU 12

0/1.5. @ NMSU '12



"	DEITHOON DANNEL DD		"LO OI " "O DILLO O	Odorto	0/ 1.0, @ 1414100 12
Tackles	6, @ UVa/same	Tackles	6, @ UVa/10, @SJSU		
Solo	4, two times/same		'12	#44	REMINGTON PECK DL
Assisted	2, @ UVa/same	Solo	4, Utah/5, @ SJSU '12	Tackles	7, Utah/same
TFL	0/same	Assisted	3, @ UVa/5, @ SJSU '12	Solo	4, Utah /same
Sacks	0/same	TFL	0/same	Assisted	3, Utah/same
		Sacks	0/same	TFL	1, two times/same
	#5 ALANI FUA LB			Sacks	1, two times/same
Tackles	8, two times/same		#27 BLAKE MORGAN S		
Solo	6, Texas/same	Tackles	4, @ UVa/4, two times	#99 N	MARQUES JOHNSON DL
Assisted	6, @ UVa/same	Solo	3, Texas/same	Tackles	2, two times/same
TFL	2, Texas/same	Assisted	2/same	Solo	1, Utah/same
Sacks	2, Texas/same	TFL	0/same	Assisted	2 @ UVa/same
		Sacks	0/same	TFL	0/same
	#45 TYLER BECK LB			Sacks	0/same
Tackles	10, Utah/same				

#20 CRAIG BILLS S Sacks

**2013 BYU FOOTBALL SPECIAL TEAMS NOTES-11** 

# BYU SPECIAL TEAMS BY THE NUMBERS

Kicker Justin Sorensen has kicked seven field goals this season. He is tied for ninth in the country for field goals made.

Sorensen scored 16 points against Texas as he went a perfect 4 for 4 in both field goals and PATs. The last time a BYU player scored 16 points from kicks was Owen Pochman in 1999.

Cougar opponents are averaging just 18.3 yards on each kickoff return. 18.3

BYU sophomore Adam Hine averages 25.33 yards per kickoff, good for No. 29 nationally.

Senior JD Falslev returned four kicks for 84 yards against Utah. The 84 yards mark a career high for Falslev. His 128 return yards for the season rank him No. 10 nationally.

# #26 | SCOTT ARELLANO | P/H | 6-1 | 190 | JR. | SANTA YNEZ, CALIF. | FOOTHILL COLLEGE



- Arellano takes over punting duties in place of departed All-American Rilev Stephenson
- FBS Independent Special Teams Player of the Week (9/2)
- Recorded eight punts for an average of 43.1 yards against Utah
- Strong leg with good touch, notching two kicks over 50 yards in last week's game versus the Utes

# CAREER HIGHS

9. @UVa (2013) 368, @UVa (2013) Yards Punt Average 43.1, Utah (2013) 59, Utah (2013) Long Punt Punts inside 20 4. @UVa (2013) 2. Utah (2013) Punts 50+

### 2013 PUNTING STATS

PUNT	YDS	AVG	LNG	IN20	50+	FC	TB	BLK
22	920	41.8	59	7	3	7	2	1

# #37 | JUSTIN SORENSEN | K | 6-1 | 243 | SR. | SOUTH JORDAN, UTAH | BINGHAM HS



2013 KICKOFF STATS

- Three-year letter winner
- · Saw action in all 13 games last year, dealing with back issues
- Holds school consecutive PAT record (70)

FIFLD GOAL STATS

- Averaged 62.4 yards per kickoff and recorded 26 touchbacks
- Kicked a perfect game against Texas, going 4 for 4 in FGs and 4 for 4 in PATs

# CARFER HIGHS

9. three times Kickoffs Kickoff Yards 604, UCLA (2008) 70.0, three times Kickoff Average Touchbacks 6. @ New Mexico St. (2012) Field Goals Made 4. Texas (2013) Field Goals Att 4, twice Long Field Goal 46, Utah (2011)

# PAT STATS

GP	NO	YDS	AVG	TB	OB	0-19	20-29	30-39	40-49	50+	FGM	FGA	PCT	LNG	BLK	XPM	XPA	PCT	PTS
3	18	1143	63.5	7	1	0-0	1-1	6-7	0-0	0-0	7	8	87.5	36	0	6	6	100	6

# #28 | ADAM HINE | KR/RB | 6-1 | 202 | SO. | SANTA CLARA, UTAH | SNOW CANYON HS



- Earned letterman honors as a freshman
- Returned a kickoff for 41 yards against Texas
- Set high school record in high jump at 7'2"
- Competed in the high jump and long jump for the BYU track team as a freshman

# CAREER HIGHS

3, twice (2013) Kick Returns Kick Return Yards 66, @UVa (2013) 41.0, Texas (2013) Kick Return Avg Long Kick Return 41. Texas (2013)

013 PUNT RETURN RETURN STATS				RUSHING STATS					KICK RETURN STATS					
GP	ATT	YDS	Y/A	LNG	TD	ATT	YDS	Y/A	LNG	TD	KR	YDS	AV	

GP	ATT	YDS	Y/A	LNG	TD	ATT	YDS	Y/A	LNG	TD	KR	YDS	AVG	LONG	TD
3	0	0	N/A	N/A	0	3	7	2.3	4	0	6	152	25.3	41	0

# #12 | JD FALSLEV | PR/WR | 5-8 | 175 | SR. | SMITHFIELD, UTAH | SKYVIEW HS



ATT

11

128

11.6

58

0

GP

- 2012 Phil Steele All-Independent First Team (kick returner)
- In first game as primary kick returner vs. Georgia Tech posted three returns for 129 yards, including returns of 44, 43 and 42 yards
- Logged fours punt returns against Utah, good for 84 yards (career high)

84

# CARFER HIGHS

0

0

5, @UVa (2013) Punt Ret. Yards 84. Utah (2013) Punt Return Avg 34.5, @TCU (2011) 1, @TCU, (2011) Punt Return TD Long Punt Return 67, @TCU (2011)

N/A

N/A

TD

0

#### 2013 PUNT RETURN RETURN STATS KICK RETURN STATS RECEIVING STATS YDS YDS Y/A LNG TD REC YDS Y/R LNG TD KR AVG LONG 12.0

24

# BYU SP. TEAMS IN THE NCAA

(As of 9/23)

TEAM

rards/Puni Return
Yards/Kick Return
Punting Average
Net Punting
Kickoffs
Opponent Kick Returns
Opponent Punt Returns
Field Goal Percentage87.5% (T-32)
Field Goals Made
PAT Kicking

## **INDIVIDUAL**

Field Goals Made . . . . . Justin Sorensen, 7 (T-9) Punt Return Average . . . . . JD Falslev, 11.64 (25) Kick Return Average.... Adam Hine, 25.33 (29) Total Punt Return Yards . . . JD Falselv, 128 (T-10) Total Kick Return Yards. . . Adam Hine, 152 (T-56) Kick Return TD......0 Punt Return TD ......0

# OTHER SPECIAL TEAMERS

## #96 Kevin O'Mary

The senior takes over the long-snapping duties for Reed Hornung who graduated last season. O'Mary, who is 6-foot-4, 240 pounds will use his size and speed to lead the punt coverage team this season.

## #6 Eric Thornton, KR/WR

The walk-on speedster will provide depth at the kick return position. Thornton has made a name for himself in fall camp becoming a constant threat after spending the 2012 season on the scout team.

# #33 Paul Lasike, KR/RB

Running back Paul Lasike returned four kicks so far this season and will look to contribute more on kick returns in 2013.

# **SPECIAL TEAMS LOOK**

With an emphasis on special teams, the 2011 squad adopted an "old school" Cougar logo to represent the special teams. The Cougar head with the cap became the face of the team, donning special teamers practice gear along with the special teams flag carried out each game by a selected special teams player.



# **2013 BYU FOOTBALL**

# **HEAD COACH BRONCO MENDENHALL**

YEARS AT BYU

Entering 9th year as head coach, 11th at BYU

YEARS OVERALL Entering 25th year

In his first eight seasons as head coach at Brigham Young University, Bronco Mendenhall has restored tradition to the Cougars as one of the nation's top teams. Taking over a BYU program in 2005 that was coming off three losing seasons, Mendenhall has guided his teams to eight straight bowl invitations, two outright conference championships and regular national top-25 rankings. The Cougars finished the 2012 regular season 8-5, with a program-record fourth consecutive bowl victory, won four of their last five games and had the No. 3-ranked total defense in the nation.

Under his leadership, BYU has earned a 75-31 (.708) record to date to rank No. 12 in total wins among all teams in the nation since 2005. The Cougars have received eight straight bowl invitations for the first time since a string of 17 consecutive bowls invitations from 1978 through 1994. Mendenhall is the only coach in BYU football history that took his first eight teams to a bowl game and has the highest winning percentage of any coach in school history. He also has more wins in his first 100 contests at BYU than Hall of Fame coach LaVell Edwards.

Mendenhall has led BYU to bowl wins in six of the last seven seasons to become the first Cougar teams to ever win six bowls in a seven-vear span and win four in a row. Nationally, no one has won more bowl games over the past eight years and BYU is one of only seven programs to win six bowl games in the last eight seasons. The Cougars have won 10 or more games in five of Mendenhall's eight seasons overall.



MENDENHALL COACHING RECORD								
YEAR	RECORD	BOWL/RESULT						

YEAR	RECORD	BOWL/RESULT
2005	6-6	Las Vegas (L 35-28, Cal)
2006	11-2	Las Vegas (W, 38-8, Oregon)
2007	11-2	Las Vegas (W, 17-16, UCLA)
2008	10-3	Las Vegas (L, 31-21, Arizona)
2009	11-2	Las Vegas (W, 44-20, No. 18 Oregon State)
2010	7-6	New Mexico (W, 52-24, UTEP)
2011	10-3	Armed Forces (W, 24-21, Tulsa)
2012	8-5	Poinsettia Bowl (W, 23-6, San Diego)
2013	1-2	
TOTAL	75-31	6-2 bowl record, won four straight

BYU's success under Mendenhall is also evident in the national rankings and NCAA statistics. BYU has finished ranked in the top 25 in the various national statistical categories 127 times in his eight seasons (47 offense, 58 defense, 20 special teams, 2 misc.). The Cougars have achieved 78 top-15 statistical rankings, 58 top-10 rankings and 27 top-5 rankings in that span. The Cougars have also been ranked in the top-25 polls during seven of the past eight seasons and finished ranked in five seasons, including No. 12 following the 2009 season -- the program's highest final ranking since finishing No. 5 in 1996.

Another hallmark of Mendenhall's program has been the emphasis on balance and priorities in the many other facets of life outside of football. Reflecting that emphasis, BYU consistently received the most academic all-conference honorees each season as a conference member, while six Cougar student-athletes have earned seven Academic All-America citations under Mendenhall. Only three teams have had more Academic All-America citations during Mendenhall's tenure. BYU has led all FBS programs three of the last four years for the most selections to the NFF Hampshire Honor Society (3.2 GPA over college career.)

He began his coaching career as a graduate assistant at his alma mater, Oregon State. He later coached at Snow College, Northern Arizona, became the youngest defensive coordinator in the Pac-10 at Oregon State and went to Louisiana Tech and New Mexico before coming to BYU as a defensive coordinator in 2003.

Hailing from Alpine, Utah, Mendenhall is married to Holly Johnston of Missoula, Mont. They have three sons, Cutter, Breaker and Raeder,

# COACHING EXPERIENCE

Brigham Young (2003-present) Head coach (2005-present) Defensive Coordinator (2003-04)

New Mexico (1998-2002) Assistant Head Coach (2002) Defensive Coordinator; Secondary (1998-2002)

Louisiana Tech (1997) Secondary

Oregon State (1995-96) Defensive Coordinator; Secondary (1996) Defensive Line (1995)

Northern Arizona (1993-94) Co-Defensive Coordinator; Secondary (1994) Secondary (1993)

Snow College (1991-92) Defensive Coordinator; Secondary

Oregon State (1989-90) Graduate Assistant; Defensive Line

# PLAYING CAREER

Two-year starter at Oregon State (1986-87); Played safety and linebacker; Team Captain ('87); Leo Gribkoff Memorial Award ('87) given to the most inspirational player; played at Snow College JC (1984-85) and was a Gridwire All-American; Team Captain; NJCAA National Champions (11-0); played at American Fork H.S. (1980-83)

# **EDUCATION**

American Fork High School (1984) Oregon State (1988; B.S., Phys. Ed.) Oregon State (1990; Masters of Education, Exercise Physiology)

# **HOMETOWN**

Alpine, Utah

# PERSONAL/FAMILY

Married to Holly Johnston of Missoula, Mont. They have three sons, Cutter, Breaker and Raeder. His older brother, Mat, played football at BYU from 1975-79, before spending four years in the NFL with the Washington Redskins, Another brother, Marty, was a former Mr. Utah bodybuilder. Mendenhall's father, Paul, was a defensive end at BYU from 1953-54.

# **BYU OFFENSIVE STAFF**

Off. coord./Asst. HC Robert Anae (Field)

2013-present BYU offensive coordinator, assistant head coach, offensive line coach; 2011-12 Arizona offensive line coach and run game coordinator; 2005-10 BYU offensive coordinator, inside receivers coach; 2000-04 Texas Tech offensive line coach; 1997-98 UNLV offensive line and run game coordinator; 1996 Boise State offensive line coach; 1992-05 Ricks College offensive line coach; 1990-91 BYU offensive grad assistant; 1986-87 Hawai'i offensive grad assistant.

### Quarterbacks

Jason Beck (Booth)

2013-present BYU quarterbacks coach; 2012 - Simon Fraser offensive coordinator; 2009-11 Weber State quarterbacks coach; 2008 LSU offensive intern; 2007 BYU offensive intern.

## Running Backs

Mark Atuaia (Field)

2013-present BYU running backs coach.

**Garett Tujague (Field)** Offensive Line

2013-present BYU offensive line coach; 2007-12 College of the Canyons head coach; 1998-06 College of the Canyons assistant head coach, offensive line coach.

#### Receivers **Guy Holliday (Booth)**

2013-present BYU receivers coach; 2008-12 UTEP wide receivers coach and recruiting coordinator; 2007 Cornell wide receivers coach; 2003-06 Mississippi State wide receivers coach; 2000-02 Wide receivers and tight ends coach; 1995, 1998-99 Alabama State offensive coordinator and receivers state; 1995: Alabama State quarterbacks coach; 1992-94 Tuskegee offensive coordinator and running backs coach; 1991 Clark-Atlanta running backs coach

Grad. Asst. (Offense) Grad. Asst. (Offense)

Matt Edwards (Field) Andrew George (Field)

# **BYU DEFENSIVE STAFF**

Def. Coord./Secondary Nick Howell (Field)

2013- BYU defensive coordinator and secondary coach; 2011-2012 BYU secondary coach and special teams coach; 2010 BYU outside linebackers coach; 2008-09 BYU defensive graduate assistant; 2007 BYU defensive intern; 2004-06 Ben Lomond High (Ogden, UT) head coach; 2003 Weber High (North Ogden, UT) defensive coordinator; 2002 Sky View High (Smithfield, UT) defensive line coach.

# Steve Kaufusi (Field)

2002-present BYU defensive line coach: 1997-01 Utah defensive ends coach; 1995-96 Utah defensive line coach; 1994 Utah araduate assistant.

#### Inside Linebackers Paul Tidwell (Field)

2011-present BYU inside linebackers coach: 2005-10 BYU inside linebackers/recruiting coordinator; 2004 BYU special teams coordinator; 2002-03 BYU running backs/special teams coordinator; 2000-01 BYU running backs/recruiting coordinator; 1999-00 Louisiana Tech tight ends and special teams coach; 1998 Louisiana Tech defensive backs coach; 1995-97 Eastern Arizona Junior College head coach; 1988-94 Snow College head coach; 1984-87 Snow College defensive coordinator; 1979-83 North Sanpete (Mt. Pleasant, UT) head coach; 1978 Richfield High (Richfield, UT) head coach.

#### Out. LB /Sp. Teams Kelly Poppinga (Booth)

2013- BYU outside linebackers and special teams coach; 2011-2012 BYU outside linebackers coach; 2010 BYU defensive graduate assistant and interim outside linebacker coach; 2009 BYU defensive intern.

Grad. Asst. (Defense) Grad. Asst. (Defense)

Jason Walker (Booth) Shane Hunter (Booth) TEAM OFFENSE

SCORED 70 POINTS OR MORE:

BYU: 2001, Tulane (W, 70-35) Opp: 2001, Hawai'i (L, 72-45)

SCORED 60 POINTS OR MORE:

BYU: 2005, vs. Air Force (W, 62-41) Opp: 2001, Hawaii (L, 72-45)

SCORED 50 POINTS OR MORE:

BYU: 2012, at New Mexico State (W, 50-14) Opp: 2011, vs. Utah (L, 54-10)

SCORED DOUBLE-DIGITS EVERY QUARTER:

BYU: 2009, 10, 14, 21, 14 at UNLV (W, 59-21) Opp: 2007, 14, 17, 14, 10 at Tulsa (L, 47-55)

DID NOT SCORE A TOUCHDOWN:

BYU: 2010, at TCU (L, 3-31)

Opp: 2012, vs. San Diego State (W, 20-6)

**TOTAL OFFENSE 600 YARDS OR MORE:** BYU: 2013, 6679 vs. Texas (W, 40-21) Opp: 2001, 646 vs. Hawaîi (L, 72-45)

TOTAL OFFENSE 500 YARDS OR MORE:

BYU: 2012, 520 at New Mexico State (W, 50-14) Opp: 2009, 512 vs. Florida State (L, 28-54)

TOTAL OFFENSE 200 YARDS OR LESS:

BYU: 2012, 200 at Boise State (L, 7-6) Opp: 2012, 187 at New Mexico State (W, 50-14)

PASSING 500 YARDS OR MORE:

BYU: 2007, 537 at Tulsa (L, 47-55) Opp: 2001, 543 at Hawaii (L, 45-72)

PASSING 400 YARDS OR MORE:

BYU: 2008, 486 vs. Northern Iowa (W, 41-17) Opp: 2007, 490 at Tulsa (L, 47-55)

PASSING 300 YARDS OR MORE:

BYU: 2012, 384 at New Mexico State (W, 50-14) Opp: 2012, 305 at San Jose State (L, 20-14)

PASSING 100 YARDS OR LESS:

BYU: 2012, 61 at Boise State (L, 7-6) Opp: 2012, 40 at Georgia Tech (W, 41-17)

PASSING 50 YARDS OR LESS:

BYU: 2003, 41 vs. Utah (L, 3-0) Opp: 2012, 40 at Georgia Tech (W, 41-17)

PASSING 10 COMPLETIONS OR LESS:

BYU: 2012, 8 at Boise State (L, 7-6) Opp: 2012, 4 at Georgia Tech (W, 41-17)

PASSING 5 TOUCHDOWNS OR MORE:

BYU: 2012, 6 at New Mexico State (W, 50-14) Opp: 2008, 5 at Utah (L, 48-24)

**RUSHING 300 YARDS OR MORE:** 

BYU: 2012, 550 vs. Texas (W, 40-21) Opp: 2010, 409 at Air Force (L, 14-35)

RUSHING 200 YARDS OR MORE:

BYU: 2012, 252 vs. Idaho (W, 52-13) Opp: 2012, 270 at Notre Dame (L, 17-14)

RUSHING 100 YARDS OR LESS:

BYU: 2012, 52 vs San Diego State (N) (W, 23-6) Opp: 2012, 29 at New Mexico State (W, 50-14)

**RUSHING 50 YARDS OR LESS:**BYU: 2011, 11 vs. Utah (L, 54-10)
Opp: 2012, 29 at New Mexico State (W, 50-14)

RUSHING ZERO YARDS OR LESS:

Opp: 2012, minus-5 vs. WSU (W, 30-6)

**RUSHING 60 ATTEMPTS OR MORE:** 

BYU: 2010, 72 vs. Texas (W, 40-21) Opp: 2010, 65 at Air Force (L, 14-35)

RUSHING 50 ATTEMPTS OR MORE:

BYU: 2012, 54 vs. Hawaii (W, 47-0) Opp: 2010, 59 at Utah State (L, 16-31)

**RUSHING 4 TOUCHDOWNS OR MORE:** 

BYU: 2012, 4 vs. Texas (W, 40-21) Opp: 2010, 4 vs. Air Force (L, 14-35)

FIRST DOWNS 30 OR MORE:

BYU: 2012, 33 vs. Texas (W, 40-21) Opp: 2005, 51 vs. TCU (L, 50-51 OT)

FIRST DOWNS 10 OR LESS:

BYU: 2010, 10 at TCU (L, 3-31) Opp: 2012, 10 at New Mexico State (W, 50-14)

THIRD-DOWN CONVERSION 70% OR MORE:

BYU: 2011, 71% (10/14) vs. New Mexico St (W, 42-7) Opp: 2005, 78% (7/9) at Wyoming (W, 35-21)

THIRD-DOWN CONVERSION 75% OR MORE:

BYU: 2011, 79% (11/14) at Oregon State (W, 38-28) Opp: 2005, 78% (7/9) at Wyoming (W, 35-21)

THIRD-DOWN CONVERSION 80% OR MORE:

BYU: 2010, 92% (12/13) vs. Colorado State (W, 49-10)

THIRD-DOWN CONVERSION 90% OR MORE: BYU: 2010, 92% (12/13) vs. Colorado State (W, 49-10)

INDIVIDUAL OFFENSE

ALL-PURPOSE 200 YARDS OR MORE:

BYU: 2013, T. Hill 259 vs. Texas (W, 40-21) Opp: 2011, J. Poyer 222 at Oregon State (W, 38-28)

ALL-PURPOSE 300 YARDS OR MORE:

BYU: 2007, A. Collie 366 at Tulsa (L, 47-55)

ALL-PURPOSE 2 PLAYERS 100 YARDS OR MORE:

BYU: 2012, JD Falslev 187, C. Hoffman 182 at New Mexico State (W, 50-14)

Opp: 2012, Riddick 143, C. Wood 114 at Notre Dame (L, 17-14)

ALL-PURPOSE 3 PLAYERS 100 YARDS OR MORE:

BYU: 2013, T. Hill 130, C. Hoffman 108, J. Falslev 131vs. Utah (L, 20-13)

TOUCHDOWNS SCORED 4 OR MORE IN A QUARTER:

BYU: 1952, D. Felt (4 rushing) at San Jose State (L, 44-27) NCAA Record

TOUCHDOWNS SCORED 4 OR MORE IN A HALF:

BYU: 2010, L. Ashworth (4 receiving) at CSU (W, 49-10)\*

INDIVIDUAL PASSING

PASSING 600 YARDS OR MORE:

BYU: 1993, J. Walsh 619 at Utah State (L, 56-58) Opp: Never

PASSING 500 YARDS OR MORE:

BYU: 2007, M. Hall 537 yds at Tulsa (L, 55-47) Opp: 2001, N. Rolovich 543 Hawaîi (L, 72-45)

PASSING 400 YARDS OR MORE:

BYU: 2008, M. Hall 486 vs. Northern Iowa (W, 41-17) Opp: 2007, P. Smith 454 at Tulsa (L, 55-47)

PASSING NO TOUCHDOWNS:

BYU: 2013, T. Hill vs. Utah (L, 20-13)

Opp: 2012, A. Dingwell vs. San Diego State (N) (W, 23-6)

PASSING 25 COMPLETIONS OR MORE:

BYU: 2012, J. Lark 34 at New Mexico State (W, 50-14) Opp: 2012, D. Fales 25 at San Jose State (L, 20-14)

PASSING 30 COMPLETIONS OR MORE:

BYU: 2012, J. Lark 34 at New Mexico State (W, 50-14) Opp: 2012, J. Tuel 30 vs WSU (W, 30-6)

PASSING 40 COMPLETIONS OR MORE:

BYU: 2005, J. Beck 41 vs. Boston College (L, 3-20)

PASSING 50 ATTEMPTS OR MORE:

BYU: 2012, J. Lark 50 at New Mexico State (W, 50-14) Opp: 2009, G. Stucker 50 at Colorado State (W, 42-23)

PASSING 3 TOUCHDOWNS OR MORE:

BYU: 2012, J. Lark 6 at New Mexico State (W, 50-14) Opp: 2012, D. Fales 3 at San Jose State (L, 20-14)

PASSING 4 TOUCHDOWNS OR MORE:

BYU: 2012, J. Lark 6 at New Mexico State (W, 50-14) Opp: 2010, A. Dalton 4 at TCU (L, 3-31)

PASSING 5 TOUCHDOWNS OR MORE:

BYU: 2012, J. Lark 6 at New Mexico State (W, 50-14)

PASSING 6 TOUCHDOWNS OR MORE:

BYU: 2012, J. Lark 6 at New Mexico State (W, 50-14) PASSING 7 TOUCHDOWNS OR MORE:

BYU: 2008, M. Hall 7 vs. UCLA (W, 59-0)

INDIVIDUAL RECEIVING

RECEIVING 150 YARDS OR MORE: BYU: 2012, C. Hoffman 182 at New Mexico State (W,

50-14) Opp: 2012, B. Cooks 173 vs. Oregon State (L, 42-24)

RECEIVING 200 YARDS OR MORE:

BYU: 2008, D. Pitta 213 vs. Northern Iowa (W, 41-17)

RECEIVING 10 RECEPTIONS OR MORE:

BYU: 2012, C. Hoffman 10 vs. San Diego State (N) (W, 23-6)

Opp: 2011, R. Rumble 10 vs. Idaho State (W, 56-3)

RECEIVING 15 RECEPTIONS OR MORE: BYU: 1973, J. Miller 22 vs. New Mexico (W. 56-21)

10 RECEIVERS WITH AT LEAST 1 CATCH:

BYU: 2012, 10 vs. Idaho (W, 52-13) Opp: 2012, 11 at Utah (L, 24-21)

RECEIVING 3 TOUCHDOWNS OR MORE:

BYU: 2012, C. Hoffman 5 at New Mexico State (W, 50-14) Opp: 2007, C. Heinz 3 at Tulsa (L, 55-47)

RECEIVING 4 TOUCHDOWNS OR MORE: BYU: 2012, C. Hoffman 5 at New Mexico State (W, 50-14)

RECEIVING 50-YARD TOUCHDOWN OR MORE:

BYU: 2012, C. Hoffman 64 from J. Lark at New Mexico State (W, 50-14)

Opp: 2012, K. Bateman 67 from A. Manley at New Mexico State (W, 50-14)

RECEIVING 70-YARD TOUCHDOWN OR MORE:

BYU: 2009, M. Jacobson 79 at Wyoming (W, 52-0) Opp: 2011, T. Davis 79 at Hawaii (W, 41-20)

INDIVIDUAL RUSHING
RUSHING 20 CARRIES OR MORE:
BYU: 2013, T. Hill 20 vs. Utah (L, 20-13)
Opp: 2012, A. Muema 26 vs. San Diego State (N) (W,

RUSHING 30 CARRIES OR MORE:

BYU: 2013, J. Williams 30 vs. Texas (W, 40-21) Opp: 2012, D.J. Harper 31 at Boise State (L, 7-6)

**RUSHING 35 CARRIES OR MORE:** 

BYU: 1976, J. Blanc 36 vs. Wyoming (L, 29-34) Opp: 2003, J. Jones 35 at Notre Dame (L, 33-14)

**RUSHING 100-149 YARDS:**BYU: 2013, T. Hill 130 vs. Utah (L, 20-13)
Opp: 2012, A. Muema 111 vs. San Diego State (N) (W,

**RUSHING 150-199 YARDS:**BYU: 2013, J. Williams 183 vs. Texas (W, 40-21)
Opp: 2011, J. White 174 vs. Utah (L, 54-10)

RUSHING 200 YARDS OR MORE: BYU: 2013, T. Hill 259 vs. Texas (W, 40-21) Opp: 2001, H. Childs 237 vs. Colorado State (W, 56-34)

RUSHING TWO 100-YARD RUSHERS:

BYU: 2013, T. Hill 259, J. Williams 183 vs. Texas (W, 41-20) Opp: 2012, Riddick 143, C. Wood 114 at Notre Dame (L,

**RUSHING THREE 100-YARD RUSHERS:** 

BYU: 2001, L. Staley 142, B. Doman 116, B. McDonald 110; vs. Tulane (W, 70-35)

RUSHING 5 TOUCHDOWNS OR MORE:

BYU: 2001, L. Staley 5 vs. Colorado State (W, 56-34)

RUSHING 4 TOUCHDOWNS OR MORE:

BYU: 2005, C. Brown 4 vs. Air Force (W, 62-41) Opp: 2002, C. Harridge 4 Air Force (L, 52-9)

RUSHING 3 TOUCHDOWNS OR MORE:

BYU: 2013, T. Hill 3 vs. Texas (W, 40-21) Opp: 2011, J. White 3 vs. Utah (L, 54-10)

RUSHING 50-YARD TOUCHDOWN OR MORE:

BYU: 2013, T. Hill 68 yards vs. Texas (W, 40-21) Opp: 2011, P. McCarty 82 yards vs. Idaho (W, 42-7)

RUSHING 70-YARD TOUCHDOWN OR MORE:

BYU: 2006, M. Hague 87 yards vs. UNLV (W, 52-7) Opp: 2011, P. McCarty 82 yards vs. Idaho (W, 42-7)

# TEAM DEFENSE

TACKLES 90 OR MORE:

BYU: 2013, at Virginia 90 (L, 19-16) Opp: 2013, vs. Texas 98 (W, 40-21)

TACKLES 100 OR MORE:

BYU: 2009, vs. Air Force 110 (W, 38-21) Opp: 2010, vs. San Diego State 101 (W, 24-21)

TACKLES 3 WITH DOUBLE-DIGITS:

BYU: 2010, Hunter 13, Wagner 10, Uale 10 at Utah State (L, 16-31) Opp: 2012, Brady 14, Vigil 10, Fackrell 10 vs. Utah

Stsate (W, 6-3)

TACKLES 4 WITH DOUBLE-DIGITS:

BYU: 2009, Denney 13, Johnson 11, Doman 11, Jorgensen 10 vs. Air Force (W, 38-21) Opp: 2013, Canady 13, Romero 12, Harold 11, Coley 11, Harris 11 at Virginia (L, 19-16)

**SACKS 5 OR MORE:**BYU: 2012, 5 at New Mexico State (50-14)
Opp: 2013, 5 vs. Utah (L, 20-13)

TURNOVERS CAUSED 4 OR MORE:

BYU: 2012, 5 vs. San Diego State (N) (W, 23-6) Opp: 2012, 4 at San Jose State (L, 20-14)

TURNOVERS CAUSED 6 OR MORE:

BYU: 2008, 6 vs. Wyoming (W, 44-0) Opp: 2011, 7 vs. Utah (L, 54-10)

INTERCEPTIONS 4 OR MORE:

BYU: 2006, 4 vs. UNLV (W, 52-7) Opp: 2008, 5 at Utah (L, 24-48)

FUMBLES RECOVERED 3 OR MORE:

BYU: 2012, 3 vs. Idaho (W, 52-13) Opp: 2011, 6 vs. Utah (L, 54-10)

**FUMBLES RECOVERED 5 OR MORE:** 

Opp: 2011, 6 vs. Utah (L, 54-10)

FUMBLES FORCED 5 OR MORE:

BYU: 2008, 5 vs. Northern Iowa (W, 41-17) Opp: 2011, 7 vs. Utah (L, 54-10)

SAFETY WAS SCORED:

BYU: 2011, vs. San Jose State (W, 29-16) Opp: 2013, at Virginia (L, 19-16)

INDIVIDUAL DEFENSE

TACKLES 15 OR MORE: BYU: 2008, K. Fowler 15 vs. Arizona (L, 21-31) Opp: 2013, J. Hicks 15 vs. Texas (W, 40-21)

TACKLES FOR LOSS 4 OR MORE:

BYU: 2012, K. Van Noy 4.5 at Utah (L, 24-21) Opp: 2009, G. McCoy 4 vs. Oklahoma (W, 14-13)

SACKS 2 OR MORE:

BYU: 2013, A. Fua 2 vs. Texas (W, 40-21) Opp: 2013, J. Hale 2 vs. Utah (L, 20-13)

SACKS 3 OR MORE:

BYU: 2007, J. Jorgensen 3 vs. Colo. St. (W, 35-16) Opp: 2008, J. Hughes 4 at TCU (L, 7-32)

SACKS 4 OR MORE:

BYU: 1999, S. Gali 4 vs. New Mexico (W, 31-7) Opp: 2008, J. Hughes 4 vs. TCU (L, 32-7)

INTERCEPTION RETURNED FOR A TD:

BYU: 2012, K. Van Noy vs. San Diego State (N) (W,

Opp: 2012, I. Johnson at Georgia Tech (W, 41-17)

INTERCEPTIONS 2 OR MORE: BYU: 2010, A. Rich vs. UTEP (W, 52-24) Opp: 2008, J. Dale at Utah (L, 24-48)

INTERCEPTIONS 3 OR MORE:

BYU: 2000, T. Smith vs. Wyoming (W, 19-7)

FUMBLE WAS RETURNED FOR A TD:

BYU: 2012, K. Van Noy vs. San Diego State (N) (W, 23-6)

Opp: 2012, M. Lee at Utah (L, 24-21)

FUMBLE FORCED 2 OR MORE:

BYU: 2011, B. Ogletree 2 vs. Oregon St (W, 38-28) Opp: 2012, K. Smith 2 at San Jose State (L, 20-14)

FUMBLE RECOVERIES 3 OR MORE:

BYU: 2005, J. Luettgerodt at Wyoming (W, 35-21)

SPECIAL TEAMS

SCORED 15 OR MORE POINTS KICKING:

BYU: 2013, J. Sorensen 16 vs. Texas (W, 40-21) Opp: 2009, J. Phillips 15 vs. Utah (W, 26-23)

**FIELD GOAL 40 YARDS OR MORE:** BYU: 2011, J. Sorensen 44 vs. TCU (L, 38-28) Opp: 2012, C. Petersen 48 at Utah (L, 24-21)

FIELD GOAL 50 YARDS OR MORE:

BYU: 2006, J. McLaughlin 53 at Air Force (W, 33-14) Opp: 2013, I. Frye 53 at Virginia (L, 19-16)

FIELD GOAL WAS BLOCKED:

BYU: 2012, R. Tialavea at Utah (L, 24-21) Opp: 2012, P. Piukala vs. Utah State (W, 6-3)

FIELD GOAL BLOCKED FOR A TOUCHDOWN:

BYU: 2001, R. Denney at SDSU (W, 59-21)

FIELD GOALS 4 OR MORE CONVERTED:

BYU: 2013, J. Sorensen 4 vs. Texas (W, 40-21) Opp: 2009, J. Phillips 5 vs. Utah (W, 26-23)

FIELD GOAL GAME-WINNING: BYU: 2001, at Mississippi State (W, 41-38) Opp: 2006, at Arizona (L, 16-13)

PAT 10 OR MORE CONVERTED:

BYU: 2001, M. Payne 10 vs. Tulane (W, 70-35)

BLOCKED A PAT:

BYU: 2012, R. Tiavalea at San Jose State (L, 20-14) Opp: 2012, B. Yap vs. Hawaii (W, 47-0)

TWO-POINT PAT WAS CONVERTED:

BYU: 2011, R. Nelson vs. TCU (L, 38-28) Opp: 2009, D. Reed vs. Utah (W, 26-23)

KICKOFF RETURN TEAM 150 YARDS OR MORE:

BYU: 2011, 167 vs. TCU (L, 38-28) Opp: 2012, 182 at Georgia Tech (W, 41-17)

KICKOFF RETURN 100 TOTAL YARDS OR MORE: BYU: 2012, JD Falslev 129 at Georgia Tech (W, 41-17) Opp: 2012, J. Golden 174 at Georgia Tech (W, 41-17)

KICKOFF RETURN 50 YARDS OR MORE:

BYU: 2011, C. Hoffman 52 vs. TCU (L, 38-28) Opp: 2013, T. Mizzell 56 at Virginia (L, 19-16)

KICKOFF RETURN 100 YARDS:

BYU: 1996, J. Dye vs. UTEP (W, 40-18)

KICKOFF RETURN FOR A TOUCHDOWN:

BYU: 2011, C. Hoffman vs. UCF, 93 yards (W, 24-17) Opp: 2012, J. Golden at Georgia Tech, 97 yards (W, 41-17)

PUNT RETURN TEAM 100 YARDS OR MORE:

BYU: 2006, 108 vs. Wyoming (W, 55-7)

**PUNT RETURN FOR A TD:**BYU: 2011, J. Falslev vs. TCU (L, 38-28)
Opp: 2001, C. Owens at Hawaii (L, 72-45)

PUNT WAS BLOCKED:

BYU: 2012, by K. Van Noy at San Diego State (N) (W, 23-6)

Opp: 2013, by A. Harris at Virginia (L, 19-16)

PUNT BLOCKED FOR A TOUCHDOWN:

BYU: 2004, by G. Lovely at Air Force (W, 41-24) Opp: 2005, by C. Wells, TD by G. Rybak vs. Air Force (W, 62-41)

**PUNT 60 YARDS OR MORE:** 

BYU: 2012, R. Stephenson 60 at San Jose State (L, 20 - 14)

Opp: 2013, T. Hackett 61 vs. Utah (L, 20-13)

**PUNT 70 YARDS OR MORE:**BYU: 2007, C. Santiago 75 vs. New Mexico (W, 31-24)
Opp: 2011, T. Campbell 73 at Ole Miss (W, 14-13)

PUNT AVERAGE 50 OR MORE (min. 3):

BYU: 2012, R. Stephenson 50.0 at San Jose State (L, 20 - 14

Opp: 2011, T. Campbell 56.8 at Ole Miss (W, 14-13)

DID NOT PUNT DURING ENTIRE GAME: s. San Jose State (W, 29-16) GENERAL

**DEFEATED A RANKED OPPONENT:**BYU: 2013, vs. No. 15 Texas (W, 40-21)
Opp: 2012 at Utah (L, 24-21)

THE LAST TIME OVERTIME WAS PLAYED:

BYU: 2009, vs. Utah (W, 26-23)

TEAM WAS AHEAD AT HALF AND LOST:
BYU: 2013, at Virginia (ahead 7-3, lost 19-16)
Opp: 2012, vs. San Diego State (ahead 6-3, lost 23-6)

SHUTOUT BY OPPONENT IN FIRST HALF:

BYU: 2013, vs. Utah (L, 20-13) Opp: 2012, vs. Hawaii (W, 47-0)

SHUTOUT BY OPPONENT IN SECOND HALF: BYU: 2012, at Notre Dame (L, 17-14) Opp: 2012, vs. San Diego State (W, 23-6)

SHUTOUT BY OPPONENT:

BYU: 2003, vs. Utah (L, 3-0) Opp: 2012, vs. Hawaii (W, 47-0)

PENALTIES 10 OR MORE:

BYU: 2012, 12 at Utah (L, 24-21) Opp: 2012, 10 at Utah (L, 24-21)

PENALTY YARDS 100 OR MORE:

BYU: 2012, 10-112 vs. WSU (W, 30-6) Opp: 2012, 10-112 at Utah (L, 24-21)

**PENALTIES 1 OR LESS:**BYU: 2010, vs. Nevada (L, 13-27)
Opp: 2011, vs. Tulsa (W, 24-21)


NO TURNOVERS:

BYU: 2012 at New Mexico State (W, 50-14)

Opp: 2013 vs. Utah (W, 20-13)

TIME OF POSSESSION 40 MINUTES OR MORE:

BYU: 2010, 45:01 vs. San Diego State (W, 24-21)



# BYU Combined Team Statistics (as of Sep 24, 2013) All games

Date Opponent Aug 31, 201 at Virginia Sep 07, 201 TEXAS Sep 21, 201 UTAH	Score A L 16-19 533° W 40-21 6319 L 13-20 6347	10 All 97 Co	ecord: I games onference on-Conference	Overall 1-2 0-0 1-2	Home 1-1 0-0 1-1	<b>Away</b> 0-1 0-0 0-1	Neutral 0-0 0-0 0-0
LASIKE, Paul 3 25 117 4 ALISA, Mike 3 16 47 3 HINE, Adam 3 3 7 0 BROWN, Algernon 3 1 0 1 Team 2 3 0 21 Total 3 172 1000 80		3.3 FI 6.0 F 7.7 F 4.7 F 2.3 RI 0.3 F 0.5 A 6.7 A 3.3 T	eam Statistics IRST DOWNS Rushing Passing Penalty USHING YARD Rushing Attemp Average Per Ga TDS Rushing	ts sh me		78 44 28 6 920 172 5.3 06.7	OPP 53 16 33 4 370 114 3.2 123.3
Passing         gp         effic comp-att-in           HILL, Taysom         3 74.28 40-114-3           Team         2 0.00 0-1-0           Total         3 73.63 40-115-3           Opponents         3 125.50 66-111-1	35.1 564 1 52 0.0 0 0 0 34.8 564 1 52	g avg/g C 2188.0 A 0 0.0 A 2188.0 A 4233.3 T	ASSING YARDA Comp-Att-Int Average Per Pas Average Per Ga Average Per Ga TDs Passing OTAL OFFENSI	ss tch me		564 15-3 4.9 14.1 88.0 1	700 66-111-1 6.3 10.6 233.3 5
Receiving         gp         no.         yds         avg           HOFFMAN,Cody         2         10         171         17.1           FALSLEV,JD         3         7         84         12.0           THOMPSON,Brett         3         5         80         16.0           MATHEWS,Mitch         3         5         75         15.0           RIDLEY,Skyler         3         5         48         9.6           APO,Ross         3         3         71         23.7           WILLIAMS,Jamaa         3         3         28         9.3           BROWN,Algernon         3         1         4         4.0           LASIKE,Paul         3         1         3         3.0           Total         3         40         564         14.1           Opponents         3         66         700         10.6	td lg avg/g 0 32 85.5 1 24 28.0 0 30 26.7 0 26 25.0 0 12 16.0 0 52 23.7 0 14 9.3 0 4 1.3 0 3 1.0 1 52188.0 5 74233.3	A KI PI IN FI PI TI 3F	Average Per Pla Average Per Ga ICK RETURNS: UNT RETURNS: IT RETURNS: # UMBLES-LOST ENALTIES-Yard UNTS-AVG IME OF POSSE RD-DOWN Conv	y me #-Yards :: #-Yards -Yards ds SSION/G versions	4 10 11 22 24- 2	5.2 94.7 -239 -128 1-0 5-1 -166 39.8 8:19 -2/65 3/7	4.8 356.7 10-183 8-97 3-33 3-1 18-151 32-42.9 31:41 12/51 0/3
Field Goals         fg         pct. 01-19         20-           SORENSEN,Justi         7-8         87.5         0-0         1-		<b>Ig blk</b> Bll 36 0	terceptions LLS,Craig	1	yds avg 0 0.0	0 Ō	0050 blls
Scoring         td         fg         kick         respectively           SORENSEN,Justi         - 7-8         6-6           HILL,Taysom         4         -           LASIKE,Paul         1         -           FALSLEV,JD         1         -           ALISA,Mike         1         -           Total         7 7-8         6-6           Opponents         7 3-3         7-7	0-1  	AF pts Te - 27 HII - 24 - 6 Pu - 6 FA - 6 To - 69 Or 1 60	unting RELLANO,Scott eam ILL,Taysom unt Returns ALSLEV,JD otal pponents	22 92 1 1 3 <b>no.</b> 11 11 8	s avg lg 0 41.8 59 0 0.0 0 5 35.0 35 yds avg 128 11.6 128 11.6 97 12.1	2 7 0 0 1 0 <b>td lg</b> 0 58 0 58 0 35	7 3 1 0 0 0 0 0 0
Score by Quarters         1st         2nd         3rd           BYU         10         24         19           Opponents         10         20         16	4th OT <b>Total</b> 16 0 69 14 0 60	HII LA To	ck Returns INE,Adam ASIKE,Paul otal pponents	6 4 10	yds avg 152 25.3 87 21.8 239 23.9 183 18.3	td lg 0 41 0 25 0 41 0 25	
		WI HII FA LA HO To	I Purpose g ILLIAMS,Ja 3 ILL,Taysom 3 ALSLEV,JD 3 ASIKE,Paul 3 OFFMAN,C 2 otal 3 pponents 3	400 0 113 0 1 920 5	rev pr 28 0 0 0 84 128 3 0 8 71 0 64 128 23	0 0 0 0 0 0 87 0 0 0 39 0 1	total avg/g 406 135.3 400 133.3 212 70.7 203 67.7 171 85.5 851 617.0 383 461.0
		HII WI LA AL HII To	otal Offense ILL,Taysom ILLIAMS,Jamaa ASIKE,Paul LISA,Mike INE,Adam oponents	3 3 3 3 3 2	rush 62 400 76 378 25 113 16 44 3 7 87 920 25 370	0 37 0 11	4321.3 8126.0 3 37.7 4 14.7 7 2.3 4494.7
## Defending London	Tackles	Sacks	s Pass defe	nse	Fumble	es b	lkd

				16	ackies		Sacks	Pass	ierense		rumbies		DIKO	
##	Defensive Leaders	gp	ua	а	tot	tfl/yds	no-yds	int-yds	brup	qbh	rcv-yds	ff	kick	saf
41	'UNGA,Uani	3	8	17	25	2.5-5			1	1				
3	VAN NOY,Kyle	3	11	11	22	5.0-15	1.0-9		2	8				
5	FUA,Alani	3	10	10	20	2.0-14	2.0-14		1	1				
55	MANUMALEUNA,Ea	3	9	10	19	3.0-6				1				
9	SORENSEN, Danie	3	10	9	19	2.0-8			5					
	Total	3	126	116	242	21-67	5-33	1-0	17	11	1-0	2		
	Opponents	3	147	124	271	16-59	8-43	3-33	20	3	1-0	1	1	1

# BYU Game Results (as of Sep 24, 2013) All games

Date	Opponent		Score	Overall	Conference	Time	Attend
Aug 31, 2013	at Virginia	L	16-19	0-1	0-0	3:14	53310
Sep 07, 2013	TEXAS	W	40-21	1-1	0-0	3:27	63197
Sep 21, 2013	UTAH	L	13-20	1-2	0-0	3:26	63470

# BYU Overall Team Statistics (as of Sep 24, 2013) All games

Team Statistics	BYU	OPP
SCORING	69	60
Points Per Game	23.0	20.0
FIRST DOWNS	78	53
Rushing	44	16
Passing	28	33
Penalty	6	4
RUSHING YARDAGE	920	370
Yards gained rushing	1000	434
Yards lost rushing	80	64
Rushing Attempts	172	114
Average Per Rush	5.3	3.2
Average Per Game	306.7	123.3
TDs Rushing	6	2
PASSING YARDAGE	564	700
Comp-Att-Int	40-115-3	66-111-1
Average Per Pass	4.9	6.3
Average Per Catch	14.1	10.6
Average Per Game	188.0	233.3
TDs Passing	1	5
TOTAL OFFENSE	1484	1070
Total Plays	287	225
Average Per Play	5.2	4.8
Average Per Game	494.7	356.7
KICK RETURNS: #-Yards	10-239	10-183
PUNT RETURNS: #-Yards	11-128	8-97
NT RETURNS: #-Yards	1-0	3-33
KICK RETURN AVERAGE	23.9	18.3
PUNT RETURN AVERAGE	11.6	12.1
NT RETURN AVERAGE	0.0	11.0
FUMBLES-LOST	5-1	3-1
PENALTIES-Yards	22-166	18-151
Average Per Game	55.3	50.3
PUNTS-Yards	24-955	32-1373
Average Per Punt	39.8	42.9
Net punt average	33.2	38.3
KICKOFFS-Yards	18-1143	12-769
Average Per Kick	63.5	64.1
Net kick average	43.6	40.0
TIME OF POSSESSION/Game	28:19	31:41
3RD-DOWN Conversions	22/65	12/51
3rd-Down Pct	34%	24%
4TH-DOWN Conversions	3/7	0/3
4th-Down Pct	43%	0%
SACKS BY-Yards	5-33	8-43
MISC YARDS	0	0
TOUCHDOWNS SCORED	7	7
FIELD GOALS-ATTEMPTS	7-8	3-3
ON-SIDE KICKS	0-0	0-0
RED-ZONE SCORES	(12-14) 86%	(7-7) 100%
RED-ZONE TOUCHDOWNS	(5-14) 36%	(5-7) 71%
PAT-ATTEMPTS	(6-6) 100%	(7-7) 100%
ATTENDANCE	126667	53310
Games/Avg Per Game	2/63334	1/53310

Score by Quarters	1st	2nd	3rd	4th	ОТ	Total
BYU	10	24	19	16	0	69
Opponents	10	20	16	14	0	60

# BYU Overall Individual Statistics (as of Sep 24, 2013) All games

Rushing	g	att	gain	loss	net	avg	td	lg	avg/g		P	unt Returns	no.	yds	avg	td	lg
HILL,Taysom	3	48	446	46	400	8.3	4	68	133.3		F	ALSLEV,JD	11	128	11.6	0	58
WILLIAMS,Jamaa	3	76	383	5	378	5.0	0	37	126.0		T	otal	11	128	11.6	0	58
LASIKE,Paul	3	25	117	4	113	4.5	1	13	37.7		0	pponents	8	97	12.1	0	35
ALISA,Mike	3	16	47	3	44	2.8	1	8	14.7								
HINE,Adam	3	3	7	0	7	2.3	0	4	2.3		In	terceptions	no.	yds	avg	td	lg
BROWN, Algernon	3	1	0	1	-1 -	-1.0	0	0	-0.3		В	ILLS,Craig	1	0	0.0	0	0
Team	2	3	0	21	-21	-7.0	0	0	-10.5		T	otal	1	0	0.0	0	0
Total	3	172	1000	80	920	5.3	6	68	306.7		0	pponents	3	33	11.0	0	23
Opponents	3	114	434	64	370	3.2	2	65	123.3								
											K	ick Returns	no.	yds	avg	td	lg
Passing	g	eff	ic com	p-att-	in po	ct y	/ds	td	lg av	/g/g	Н	INE,Adam	6	152	25.3	0	41
HILL,Taysom	3	74.2	8 40	-114-	3 35.	1 5	64	1	5218	88.0	<u>L</u> /	ASIKE,Paul	4	87	21.8	0	25
Team	2	0.0	0 0	-1-0	0.	0	0	0	0	0.0	To	otal	10	239	23.9	0	41
Total	3	73.6	3 40	-115-	3 34.	8 5	64	1	5218	88.0	0	pponents	10	183	18.3	0	25
Opponents	31	25.5	0 66	-111-	1 59.	5 7	'00	5	7423	33.3							
											<u>F</u> t	umble Returns	no.	yds	avg	td	lg
Receiving	g	no.	yds	avg			avg				В	ILLS,Craig	1	0	0.0	0	0
HOFFMAN,Cody	2	10	171	17.1	0	32	85.	.5			T	otal	1	0	0.0	0	0
FALSLEV,JD	3	7	84	12.0	1	24	28.	.0			0	pponents	0	0	0.0	0	0
THOMPSON, Brett	3	5	80	16.0	0	30	26.	7									
MATHEWS, Mitch	3	5	75	15.0	0	26	25.	.0									
RIDLEY,Skyler	3	5	48	9.6	0	12	16.	.0									
APO,Ross	3	3	71	23.7	0	52	23.	.7									
WILLIAMS,Jamaa	3	3	28	9.3	0	14	9.	.3									
BROWN, Algernon	3	1	4	4.0	0	4	1.	.3									
LASIKE,Paul	3	1	3	3.0	0	3	1.	.0									
Total	3	40	564	14.1	1	52	188.	.0									
Opponents	3	66	700	10.6	5	742	233.	.3									

# BYU Overall Individual Statistics (as of Sep 24, 2013) All games

				PAT	Г			
Scoring	td	fg	kick	rush	rcv pass	dx s	saf	pts
SORENSEN, Justi	-	7-8	6-6	-		-	-	27
HILL,Taysom	4	-	-	-	- 0-1	-	-	24
FALSLEV,JD	1	-	-	-		-	-	6
LASIKE,Paul	1	-	-	-		-	-	6
ALISA,Mike	1	-	-	-		-	-	6
Total	7	7-8	6-6	-	- 0-1	-	-	69
Opponents	7	3-3	7-7	-		-	1	60

Total Offense	g	plays	rush	pass	total	avg/g
HILL, Taysom	3	162	400	564	964	321.3
WILLIAMS,Jamaa	3	76	378	0	378	126.0
LASIKE,Paul	3	25	113	0	113	37.7
ALISA,Mike	3	16	44	0	44	14.7
HINE,Adam	3	3	7	0	7	2.3
BROWN, Algernon	3	1	-1	0	-1	-0.3
Team	2	4	-21	0	-21	-10.5
Total	3	287	920	564	1484	494.7
Opponents	3	225	370	700	1070	356.7

Field Goals	fg	pct. 01-19	20-29	30-39	40-49	50-99	lg l	blk
SORENSEN, Justi	7-8	87.5 0-0	1-1	6-7	0-0	0-0	36	0

FG Sequence	BYU	Opponents	
Virginia	(36)	(53)	
Texas	(34),(32),(36),(24)	-	
UTAH	34,(32),(31)	(36),(32)	

Numbers in (parentheses) indicate field goal was made.

Punting	no.	yds avg	lg	tb	fc	i205	+0	blk
ARELLANO, Scott	22	92041.8	59	2	7	7	3	1
Team	1	0.0	0	0	0	0	0	0
HILL, Taysom	1	3535.0	35	1	0	0	0	0
Total	24	95539.8	59	3	7	7	3	1
Opponents	32	13742.9	61	1	13	11	6	0

Kickoffs	no. yds avg	tb	ob retn	net y	<u>/dln</u>
SORENSEN, Justi	18 11463.5	7	1		
Total	18 11463.5	7	118.34	3.6	21
Opponents	12 76964.1	2	023.94	0.0	25

# BYU Overall Individual Statistics (as of Sep 24, 2013) All games

All Purpose	g	rush	rcv	pr	kr	ir	total av	g/g
WILLIAMS,J	3	378	28	0	0	0	40613	5.3
HILL,Taysom	3	400	0	0	0	0	40013	3.3
FALSLEV,JD	3	0	84	128	0	0	212 7	0.7
LASIKE,Paul	3	113	3	0	87	0	203 6	7.7
HOFFMAN,C	2	0	171	0	0	0	171 8	5.5
HINE,Adam	3	7	0	0	152	0	159 5	3.0
THOMPSON,	3	0	80	0	0	0	80 2	6.7
MATHEWS,	3	0	75	0	0	0	75 2	5.0
APO,Ross	3	0	71	0	0	0	71 2	3.7
RIDLEY,Skyl	3	0	48	0	0	0	48 1	6.0
ALISA,Mike	3	44	0	0	0	0	44 1	4.7
BROWN,Alg	3	-1	4	0	0	0	3	1.0
Team	2	-21	0	0	0	0	-21 -1	0.5
Total	3	920	564	128	239	0 1	85161	7.0
Opponents	3	370	700	97	183	33 1	38346	1.0

# BYU Overall Defensive Statistics (as of Sep 24, 2013) All games

						Sacks	1			Fumbles	blkd			
##	Defensive Leaders	gp	ua	а	tot	tfl/yds	no-yds	int-yds	brup	qbh	rcv-yds	ff	kick	saf
41	'UNGA,Uani	3	8	17	25	2.5-5			1	1				
3	VAN NOY,Kyle	3	11	11	22	5.0-15	1.0-9		2	8				
5	FUA,Alani	3	10	10	20	2.0-14	2.0-14		1	1				
55	MANUMALEUNA,Ea	3	9	10	19	3.0-6				1				
9	SORENSEN, Danie	3	10	9	19	2.0-8			5					
44	PECK,Remington	3	10	5	15	2.0-10	2.0-10							
20	BILLS,Craig	3	9	5	14			1-0	2					
0E	DANIEL,Roberts	3	11	3	14				1					
45	BECK,Tyler	3	5	8	13	2.0-3								
0C	HADLEY,Spencer	2	5	7	12				2					
34	JORGENSEN, Aust	3	5	6	11							1		
7	POVEY,Skye	3	8	3	11				1					
11	LEAVITT,Dallin	3	4	5	9									
90	KAUFUSI,Bronso	3	3	5	8	1.0-2			2			1		
27	MORGAN,Blake	3	5	2	7						1-0			
32	HAGUE,Mike	1	6		6									
99	JOHNSON, Marque	3	1	4	5									
22	PIKULA,Manoa	3	2		2									
43	LEUTA-DOUYERE	3	1	1	2	1.5-4								
30	WADSWORTH, Mike	3		2	2									
11	DOMAN,DJ	1	1	1	2									
33	LASIKE,Paul	3	1		1									
28	HINE,Adam	3		1	1									
96	O'MARY,Kevin	3		1	1									
21	WILLIAMS,Jamaa	3	1		1									
	Total	3	126	116	242	21-67	5-33	1-0	17	11	1-0	2		
	Opponents	3	147	124	271	16-59	8-43	3-33	20	3	1-0	1	1	1

# BYU Team Game-by-Game (as of Sep 24, 2013) All games

# **TEAM STATISTICS**

			Rushir	ıg	R	eceivi	ng	Passing Kick Returns					ırns	Pui	tot		
Date	Opponent	no.	,			yds	td Ig	cmp-att-int	yds	td Ig	no. y	sk	td Ig	no.	yds	td lo	off off
Aug 31	at Virginia	53	187	1 21	13	175	1 52	13-40-1	175	1 52	3 6	6	0 27	5	34	0 17	362
Sep 07	TEXAS	72	550	4 68	9	129	0 32	9-27-1	129	0 32	2 6	35	0 41	2	10	0 6	679
Sep 21	UTAH	47	183	1 41	18	260	0 32	18-48-1	260	0 32	5 10	8(	0 25	4	84	0 58	3 443
		172	920	6 68	40	564	1 52	40-115-3	564	1 52	10 23	39	0 41	11	128	0 58	1484
Opponer	nts	114	370	2 65	66	700	5 74	66-111-1	700	5 74	10 18	33	0 25	8	97	0 35	1070

Games played: 3 Avg per rush: 5.3 Avg per catch: 14.1 Pass efficiency: 73.63 Kick ret avg: 23.9 Punt ret avg: 11.6 All purpose avg/game: 617.0 Total offense avg/gm: 494.7

	Tackles			Sacks	Fun	nble	Pass	Defens	e	Blkd	PAT Attempts					
Date Opponent	ua	а	total	tfl-yds	no-yds	ff	fr-yds	int-yds	qbh	brup	kick	kick r	ush	rcv	saf	pts
Aug 3 at Virginia	42	48	90	7.0-14	0.0-0	2	1-0	1-0	3	5	0	1-1	0	0	0	16
Sep 0 TEXAS	43	34	77	8.0-34	4.0-26	0	0-0	0-0	6	8	0	4-4	0	0	0	40
Sep 2 UTAH	41	34	75	6.0-19	1.0-7	0	0-0	0-0	2	4	0	1-1	0	0	0	13
	126	116	242	21.0-67	5.0-33	2	1-0	1-0	11	17	0	6-6	0	0	0	69
Opponents	147	124	271	16.0-59	8.0-43	1	1-0	3-33	3	20	1	7-7	0	0	1	60

				Pur	nting		- 1	Field	Goals	Kickoffs						
Date Opponent	no.	yds	avg	long	blkd	tb	fc	<b>50</b> +	i20	md-att	long blkd	no.	yds	avg	tb	ob
Aug 3 at Virginia	11	403	36.6	48	1	1	6	0	4	1-1	36 0	5	304	60.8	0	0
Sep 0 TEXAS	5	207	41.4	58	0	1	0	1	1	4-4	36 0	9	583	64.8	5	1
Sep 2 UTAH	8	345	43.1	59	0	1	1	2	2	2-3	32 0	4	256	64.0	2	0
•	24	955	39.8	59	1	3	7	3	7	7-8	36 0	18	1143	63.5	7	1
Opponents	32	1373	42.9	61	0	1	13	6	11	3-3	53 0	12	769	64.1	2	0

# BYU Opponent Game-by-Game (as of Sep 24, 2013) All games

# **OPPONENT STATISTICS**

		1	Rushin	ıg	Receiving			Pas		Kic	k Ret	urns	Pui	tot			
Date	Opponent	no.	yds	td Ig	no.	yds	td Ig	cmp-att-int	yds	td Ig	no.	yds	td Ig	no.	yds	td Ig	off
Aug 31	at Virginia	42	109	1 13	18	114	1 20	18-32-1	114	1 20	5	95	0 25	4	63	0 35	223
Sep 07	TEXAS	39	132	1 37	24	313	2 57	24-44-0	313	2 57	3	49	0 17	2	28	0 23	445
Sep 21	UTAH	33	129	0 65	24	273	2 74	24-35-0	273	2 74	2	39	0 25	2	6	0 5	402
		114	370	2 65	66	700	5 74	66-111-1	700	5 74	10	183	0 25	8	97	0 35	1070
BYU		172	920	6 68	40	564	1 52	40-115-3	564	1 52	10	239	0 41	11	128	0 58	1484

Games played: 3
Avg per rush: 3.2
Avg per catch: 10.6
Pass efficiency: 125.50
Kick ret avg: 18.3
Punt ret avg: 12.1
All purpose avg/game: 461.0
Total offense avg/gm: 356.7

		Ta	ckles		Sacks	Fun	nble	Passi	Defens	e	Blkd	PAT At	temp	ts		
Date Opponent	ua	а	total	tfl-yds	no-yds	ff	fr-yds	int-yds	qbh	brup	kick	kick r	ush	rcv	saf	pts
Aug 3 at Virginia	38	54	92	6.0-21	3.0-15	1	0-0	1-33	0	11	1	2-2	0	0	1	19
Sep 0 TEXAS	52	46	98	2.0-3	0.0-0	0	1-0	1-0	3	1	0	3-3	0	0	0	21
Sep 2 UTAH	57	24	81	8.0-35	5.0-28	0	0-0	1-0	0	8	0	2-2	0	0	0	20
	147	124	271	16.0-59	8.0-43	1	1-0	3-33	3	20	1	7-7	0	0	1	60
BYU	126	116	242	21.0-67	5.0-33	2	1-0	1-0	11	17	ol	6-6	0	ol	0	69

				Pur	nting				- 1	Field	Goals		Ki	ckoffs		
Date Opponent	no.	yds	avg	long	blkd	tb	fc	<b>50</b> +	i20	md-att	long blkd	no.	yds	avg	tb	ob
Aug 3 at Virginia	13	537	41.3	50	0	1	4	1	4	1-1	53 0	3	187	62.3	0	0
Sep 0 TEXAS	8	350	43.8	61	0	0	6	2	4	0-0	0 0	4	260	65.0	2	0
Sep 2 UTAH	11	486	44.2	61	0	0	3	3	3	2-2	36 0	5	322	64.4	0	0
	32	1373	42.9	61	0	1	13	6	11	3-3	53 0	12	769	64.1	2	0
BYU	24	955	39.8	59	1	3	7	3	7	7-8	36 0	18	1143	63.5	7	1

# INDIVIDUAL GAME HIGHS

Rushes	33	WILLIAMS, Jamaa at Virginia (Aug 31, 2013)
Yards Rushing	259	HILL, Taysom vs Texas (Sep 07, 2013)
TD Rushes	3	HILL, Taysom vs Texas (Sep 07, 2013)
Long Rush	68	HILL, Taysom vs Texas (Sep 07, 2013)
Pass attempts	48	HILL, Taysom vs UTAH (Sep 21, 2013)
Pass completions	18	HILL, Taysom vs UTAH (Sep 21, 2013)
Yards Passing	260	HILL, Taysom vs UTAH (Sep 21, 2013)
TD Passes	1	HILL, Taysom at Virginia (Aug 31, 2013)
Long Pass	52	HILL, Taysom at Virginia (Aug 31, 2013)
Receptions	8	HOFFMAN,Cody vs UTAH (Sep 21, 2013)
Yards Receiving	108	HOFFMAN,Cody vs UTAH (Sep 21, 2013)
TD Receptions	1	FALSLEV,JD at Virginia (Aug 31, 2013)
Long Reception	52	APO,Ross at Virginia (Aug 31, 2013)
Field Goals	4	SORENSEN, Justi vs Texas (Sep 07, 2013)
Long Field Goal	36	SORENSEN, Justi at Virginia (Aug 31, 2013)
	36	SORENSEN, Justi vs Texas (Sep 07, 2013)
Punts	9	ARELLANO, Scott at Virginia (Aug 31, 2013)
Punting Avg	43.1	ARELLANO, Scott vs UTAH (Sep 21, 2013)
Long Punt	59	ARELLANO, Scott vs UTAH (Sep 21, 2013)
Punts inside 20	4	ARELLANO, Scott at Virginia (Aug 31, 2013)
Long Punt Return	58	FALSLEV,JD vs UTAH (Sep 21, 2013)
Long Kickoff Return	41	HINE,Adam vs Texas (Sep 07, 2013)
Tackles	10	'UNGA,Uani at Virginia (Aug 31, 2013)
	10	MANUMALEUNA, Ea at Virginia (Aug 31, 2013)
	10	VAN NOY,Kyle vs UTAH (Sep 21, 2013)
	10	BECK,Tyler vs UTAH (Sep 21, 2013)
Sacks	2.0	FUA,Alani vs Texas (Sep 07, 2013)
Tackles For Loss	2.5	VAN NOY, Kyle at Virginia (Aug 31, 2013)
Interceptions	1	BILLS,Craig at Virginia (Aug 31, 2013)

# **TEAM GAME HIGHS**

	1	
Rushes	72	vs Texas (Sep 07, 2013)
Yards Rushing	550	vs Texas (Sep 07, 2013)
Yards Per Rush	7.6	vs Texas (Sep 07, 2013)
TD Rushes	4	vs Texas (Sep 07, 2013)
Pass attempts	48	vs UTAH (Sep 21, 2013)
Pass completions	18	vs UTAH (Sep 21, 2013)
Yards Passing	260	vs UTAH (Sep 21, 2013)
Yards Per Pass	5.4	vs UTAH (Sep 21, 2013)
TD Passes	1	at Virginia (Aug 31, 2013)
Total Plays	99	vs Texas (Sep 07, 2013)
Total Offense	679	vs Texas (Sep 07, 2013)
Yards Per Play	6.9	vs Texas (Sep 07, 2013)
Points	40	vs Texas (Sep 07, 2013)
Sacks By	4	vs Texas (Sep 07, 2013)
First Downs	33	vs Texas (Sep 07, 2013)
Penalties	8	vs Texas (Sep 07, 2013)
Penalty Yards	68	vs Texas (Sep 07, 2013)
Turnovers	2	vs Texas (Sep 07, 2013)
Interceptions By	1	at Virginia (Aug 31, 2013)
Punts	11	at Virginia (Aug 31, 2013)
Punting Avg	43.1	vs UTAH (Sep 21, 2013)
Long Punt	59	vs UTAH (Sep 21, 2013)
Punts inside 20	4	at Virginia (Aug 31, 2013)
Long Punt Return	58	vs UTAH (Sep 21, 2013)

# OPPONENT INDIVIDUAL GAME HIGHS

Rushes	20	Parks, K, at Virginia (Aug 31, 2013)
Yards Rushing	96	Poole, James, vs UTAH (Sep 21, 2013)
TD Rushes	1	Parks, K, at Virginia (Aug 31, 2013)
	1	Bergeron, Joe, vs Texas (Sep 07, 2013)
Long Rush	65	Poole, James, vs UTAH (Sep 21, 2013)
Pass attempts	35	Wilson, Travis, vs UTAH (Sep 21, 2013)
Pass completions	24	Wilson, Travis, vs UTAH (Sep 21, 2013)
Yards Passing	273	Wilson, Travis, vs UTAH (Sep 21, 2013)
TD Passes	2	Ash, David, vs Texas (Sep 07, 2013)
	2	Wilson, Travis, vs UTAH (Sep 21, 2013)
Long Pass	74	Wilson, Travis, vs UTAH (Sep 21, 2013)
Receptions	8	Davis, Mike, vs Texas (Sep 07, 2013)
	8	Shipley, Jaxon, vs Texas (Sep 07, 2013)
	8	Anderson, Dres, vs UTAH (Sep 21, 2013)
Yards Receiving	141	Anderson, Dres, vs UTAH (Sep 21, 2013)
TD Receptions	2	Davis, Mike, vs Texas (Sep 07, 2013)
Long Reception	74	Anderson, Dres, vs UTAH (Sep 21, 2013)
Field Goals	2	Phillips, Andy, vs UTAH (Sep 21, 2013)
Long Field Goal	53	Frye, I, at Virginia (Aug 31, 2013)
Punts	13	Vozenilek, A, at Virginia (Aug 31, 2013)
Punting Avg	44.2	Hackett, Tom, vs UTAH (Sep 21, 2013)
Long Punt	61	Fera, Anthony, vs Texas (Sep 07, 2013)
	61	Hackett, Tom, vs UTAH (Sep 21, 2013)
Punts inside 20	4	Vozenilek, A, at Virginia (Aug 31, 2013)
	4	Fera, Anthony, vs Texas (Sep 07, 2013)
Long Punt Return	35	Terrell, D, at Virginia (Aug 31, 2013)
Long Kickoff Return	25	Mizzell, T, at Virginia (Aug 31, 2013)
	25	McClellon, Del., vs UTAH (Sep 21, 2013)
Tackles	15	Hicks, Jordan, vs Texas (Sep 07, 2013)
Sacks	2.0	Harold, E, at Virginia (Aug 31, 2013)
	2.0	Hale, Jacoby, vs UTAH (Sep 21, 2013)
Tackles For Loss	3.5	Harold, E, at Virginia (Aug 31, 2013)
Interceptions	1	Harris, A, at Virginia (Aug 31, 2013)
	1	Thomas, Duke, vs Texas (Sep 07, 2013)
	1	Walker, Michael, vs UTAH (Sep 21, 2013)

# **OPPONENT TEAM GAME HIGHS**

Rushes	42	at Virginia (Aug 31, 2013)
Yards Rushing	132	vs Texas (Sep 07, 2013)
Yards Per Rush	3.9	vs UTAH (Sep 21, 2013)
TD Rushes	1	at Virginia (Aug 31, 2013)
	1	vs Texas (Sep 07, 2013)
Pass attempts	44	vs Texas (Sep 07, 2013)
Pass completions	24	vs Texas (Sep 07, 2013)
	24	vs UTAH (Sep 21, 2013)
Yards Passing	313	vs Texas (Sep 07, 2013)
Yards Per Pass	7.8	vs UTAH (Sep 21, 2013)
TD Passes	2	vs Texas (Sep 07, 2013)
	2	vs UTAH (Sep 21, 2013)
Total Plays	83	vs Texas (Sep 07, 2013)
Total Offense	445	vs Texas (Sep 07, 2013)
Yards Per Play	5.9	vs UTAH (Sep 21, 2013)
Points	21	vs Texas (Sep 07, 2013)
Sacks By	5	vs UTAH (Sep 21, 2013)
First Downs	23	vs Texas (Sep 07, 2013)
Penalties	8	vs UTAH (Sep 21, 2013)
Penalty Yards	65	vs UTAH (Sep 21, 2013)
Turnovers	2	at Virginia (Aug 31, 2013)
Interceptions By	1	at Virginia (Aug 31, 2013)
	1	vs Texas (Sep 07, 2013)
	1	vs UTAH (Sep 21, 2013)
Punts	13	at Virginia (Aug 31, 2013)
Punting Avg	44.2	vs UTAH (Sep 21, 2013)
Long Punt	61	vs Texas (Sep 07, 2013)
	61	vs UTAH (Sep 21, 2013)
Punts inside 20	4	at Virginia (Aug 31, 2013)
	4	vs Texas (Sep 07, 2013)
Long Punt Return	35	at Virginia (Aug 31, 2013)

# BYU Red-Zone Results (as of Sep 24, 2013) All games

# **BYU Inside Opponent Red-Zone**

			Times	Times	Total		Rush	Pass	FGs	F	Failed t	o sco	re insi	de RZ	
Date	Opponent	Score	In RZ	Score	Pts	TDs	TDs	TDs	Made	FGA [	Down	Int	Fum	Half	Gam
Aug 31, 201	at Virginia	L 16-19	3	3	16	2	1	1	1	0	0	0	0	0	0
Sep 07, 201	TEXAS	40-21	6	6	26	2	2	0	4	0	0	0	0	0	0
Sep 21, 201	UTAH	L 13-20	5	3	13	1	1	0	2	1	1	0	0	0	0
	Totals		14	12	55	5	4	1	7	1	1	0	0	0	0

12 of 14 (85.7%)

# Opponents Inside BYU Red-Zone

				Times	Times	Total		Rush	Pass	FGs	F	ailed t	o sco	re insi	de RZ	
Date	Opponent		Score	In RZ	Score	Pts	TDs	TDs	TDs	Made	FGA E	Oown	Int	Fum	Half	Gam
Aug 31, 201	at Virginia	L	16-19	2	2	14	2	1	1	0	0	0	0	0	0	0
Sep 07, 201	TEXAS		40-21	1	1	7	1	1	0	0	0	0	0	0	0	0
Sep 21, 201	UTAH	L	13-20	4	4	20	2	0	2	2	0	0	0	0	0	0
	Totals			7	7	41	5	2	3	2	0	0	0	0	0	0

7 of 7 (100.0%)

# BYU By-Quarter Statistics (as of Sep 24, 2013) All games

# **3rd-Down Conversions**

Date	Opponent		Score	Over	all	1st C	Qtr	2nd (	Qtr	3rd (	Qtr	4th C	Qtr	Overtir	ne
Aug 31, 201	at Virginia	L	16-19	7-23	30.4	3-6	50.0	1-4	25.0	1-6	16.7	2-7	28.6		
Sep 07, 201	TEXAS		40-21	10-21	47.6	3-7	42.9	4-7	57.1	2-4	50.0	1-3	33.3		
Sep 21, 201	UTAH	L	13-20	5-21	23.8	1-5	20.0	1-4	25.0	2-6	33.3	1-6	16.7		
	BYU			22-65	33.8	7-18	38.9	6-15	40.0	5-16	31.2	4-16	25.0	0-0	0.0
	Opponents			12-51	23.5	2-14	14.3	5-13	38.5	3-11	27.3	2-13	15.4	0-0	0.0

# 4th-Down Conversions

Date	Opponent	Score	Ove	rall	1st Q	tr	2nd	Qtr	3rd	Qtr	4th (	Qtr	Overtii	me
Aug 31, 201	at Virginia	L 16-19	1-2	50.0	0-0	0.0	0-0	0.0	0-0	0.0	1-2	50.0		
Sep 07, 201	TEXAS	40-21	1-1	100.0	0-0	0.0	1-1	100.0	0-0	0.0	0-0	0.0		
Sep 21, 201	UTAH	L 13-20	1-4	25.0	0-0	0.0	0-0	0.0	1-1	100.0	0-3	0.0		
	BYU		3-7	42.9	0-0	0.0	1-1	100.0	1-1	100.0	1-5	20.0	0-0	0.0
	Opponents		0-3	0.0	0-0	0.0	0-0	0.0	0-0	0.0	0-3	0.0	0-0	0.0

# Time of Possession

Date	Opponent		Score	Overall	1st Qtr	2nd Qtr	3rd Qtr	4th Qtr	Overtime
Aug 31, 201	at Virginia	L	16-19	25:51	5:17	4:43	6:48	9:03	
Sep 07, 201	TEXAS		40-21	31:01	7:16	9:13	7:01	7:31	
Sep 21, 201	UTAH	L	13-20	28:04	6:04	6:29	8:51	6:40	
	BYU		Total	84:56	18:37	20:25	22:40	23:14	0:00
			Avg.	28:18	6:12	6:48	7:33	7:44	0:00
	Opponents		Total	95:04	26:23	24:35	22:20	21:46	0:00
			Avg.	31:41	8:47	8:11	7:26	7:15	0:00