Kyle Chilton, BYU Athletic Communications | O: (801) 422-4909 | C: (801) 372-2080 | kyle_chilton@byu.edu | 30 Smith Fieldhouse • Provo, UT • 84602

BYU 2014-15 SCHEDULE 029 Wed Cougar Tipoff N1 Sat Colorado School of Mines (Exh)BYUtv W. 82-64 Sat Seattle Pacific (Exh) BYUtv W. 75-44 N8 N14 Fri Long Beach State BYUtv W, 95-90 Arkansas-Little Rock* BYUtv W. 91-62 N18 Tue N19 Wed Southern Virginia BYUtv W, 101-48 Mon vs. No. 15 San Diego State* ESPN2 L, 87-92 (20T) N24 N25 Tue vs. Chaminade* ESPN2 W, 121-85 N26 Wed vs. Purdue* ESPN2 L, 85-87 (OT) N29 Sat Eastern Kentucky BYUtv W. 90-76 D2 Tue at Utah State CBS SN W, 91-81 D6 Sat vs Hawai`i# **BYI Itv** W 90-70 D10 Wed No. 13 Utah **ESPNU** L, 61-65 at Weber State K.177 D13 Sat W. 76-60 Stanford ESPNU W, 79-77 D20 Sat HMass BYLltv W 77-71 (OT) D23 Tue D27 Sat No. 8 Gonzaga ESPN2 L, 80-87 D29 Mon Portland BYUtv W. 97-88 <u>J1</u> Thu at Santa Clara BYUtv W, 81-46 J3 Sat at San Francisco ROOT/CSN BA W. 99-68 Thu ESPNU L, 61-67 J8 Pepperdine J10 Sat Loyola Marymount BYUtv W, 85-72 ESPNU W, 93-80 J15 Thu at Pacific J17 Sat at Saint Mary's ESPN2 L, 77-82 TWC/Root L, 74-77 J24 Sat at San Diego J29 Thu San Francisco ESPNU W, 78-74 J31 Sat Santa Clara BYUtv W, 78-57 TWC/Root F5 Thu at Pepperdine L. 74-80 F7 Sat at Loyola Marymount TWC/Root W, 87-68 ESPN2 F12 Thu Saint Mary's W 82-60 F14 Sat Pacific BYUtv 7 p.m. **ESPNII** F19 San Diego Thu 8 p.m. F26 Thu at Portland Root 7 p.m. ESPN or ESPN 2 F28 Sat at Gonzaga TBA

^ Exhibition

* EA SPORTS Maui Invitational # at EnergySolutions Arena All times local to site

SOCIAL MEDIA



Website: www.BYUcougars.com Facebook: /BYUbasketball | /BYUcougars Twitter: @BYUbasketball | @BYUcougars Instagram: BYUcougars Vine: BYUcougars Hashtag: #BYUhoops

Follow @BYUgamenotes on Twitter for in-game Cougar achievements, milestones and notes.



Pacific (10-15, 2-11 WCC) TIGERS

Head Coach	. Ron Verlin
Alma Mater Sacramento	State, 1990
Career Record	28-31 (2nd)
Record at Pacific	Same

GAME INFORMATION

TVBYUtv
TV Talent Dave McCann (play-by-play)
Spencer Linton (courtside)
Live Video BYUtvSports.com
Radio Cougar IMG Sports Network
KSL 102.7 FM / 1160 AM
Radio Talent Greg Wrubell (play-by-play)
Live Stats BYUcougars.com

SERIES INFORMATION

	
Series Record	BYU leads 5-4
Last Meeting	BYU won 93-80, 1/15/15
H/A/N	2-1/2-2/1-1



BYU (19-8, 9-5 WCC) COUGARS

Head Coach Dave Rose
Alma Mater Houston, 1983
Division I Career Record 251-86 (10th)
Record at BYU Same

BYU STORYLINES

- BYU is 19-8 in Dave Rose's 10th season. Rose is BYU's all-time leader in winning percentage at 74.5 percent and second in career wins at 251. He has led the Cougars to nine-straight 20-win seasons and nine-straight postseason appearances (7 NCAA tournament appearances and 2 NITs).
- Tyler Haws has been named to the Wooden Award Late Season Top 20, the Naismith Trophy Midseason Top 30 and a finalist for the Senior CLASS Award. He is currently second nationally in scoring at 22.3 ppg.
- Kyle Collinsworth has set the NCAA record for triple-doubles in a season with five (against Hawai'i, Gonzaga, at San Francisco, at Pacific, at LMU). He also has 10 double-doubles on the year and has reach 1,000 career points.
- Skyler Halford is averaging 12.8 points and shooting .537 from the field and .476 from three over the last 9 games.

BYU'S PROJECTED STARTING LINEUP



Guard
6-6 | 210 | Jr.
Provo, Utah
Provo HS



#1 | Chase Fischer Guard 6-3 | 195 | Jr. Ripley, West Virginia Wake Forest



Guard 6-5 | 195 | Sr. Alpine, Utah Lone Peak HS #12 Llosh Shar

#3 | Tyler Haws



#12 | Josh Sharp Forward 6-7 | 190 | Sr. Highland, Utah



#44 | Corbin Kaufusi Center 6-10 | 245 | Fr. Provo, Utah Timpview HS

#5 | Kyle Collinsworth GP/GS MPG Pts Reb Ast Stl FG% 3PT% FT% Guard 25/25 30.4 13.2 8.5 5.6 2.0 .480 .263 .732 Last Game: Totaled 17 points, 9 rebounds, 3 assists and a steal vs. Saint Mary's

Notes: Three-time WCC Player of the Week (Dec. 8, Dec. 29, Feb. 9) ... has 10 double-doubles and an NCAA record five triple-doubles ... top 50 in the nation in rebounds, assists and steals

GP/GS	MPG	Pts	Reb	Ast	Stl	FG%	3PT%	FT%
26/25	27.3	13.5	2.2	2.3	0.8	.436	.415	.776

Last Game: Had 14 points, hit 4 threes and added 4 rebounds and 2 steals vs. Saint Mary's Notes: Has scored in double figures 17 times this season ... made a BYU record 10 3s against Chaminade ... leads the team with 80 made threes, 6th all-time at BYU in a single season

GP/GS	MPG	Pts	Reb	Ast	Stl	FG%	3PT%	FT%
27/27	31.7	22.3	4.4	2.4	0.9	.476	.371	.889

Last Game: Scored 15 points and added 4 rebounds and 2 assists vs. Saint Mary's **Notes:** First in the WCC, second in the nation in scoring ... has 3 30-point games this season ... has scored 20-plus points 19 times ... second all-time in scoring at BYU ... a candidate for the Wooden Award, Naismith Trophy and the Senior CLASS Award

GP/GS	MPG	Pts	Reb	Ast	Stl	FG%	3PT%	FT%
15/2	8.7	1.8	1.9	0.7	0.4	.588	.333	.750

Last Game: Posted a season-high 8 points, 6 rebounds, a career-best 5 assists, 1 block and 1 steal vs. Saint Mary's

Notes: Has started BYU's last two games ... averaging 5.0 points, 6.5 rebounds, 4.0 assist and 1.5 steals as a starter ... owns a career field goal percentage of 55.5 percent

GP/GS	MPG	Pts	Reb	Stl	Blk	FG%	3PT%	FT%
26/5	14.8	2.8	3.4	0.3	nα	512	nnn	560

Last Game: Had 5 boards and a career-high 4 blocks vs. Saint Mary's

Notes: Leads BYU in blocked shots ... has started the last five games for the Cougars ... originally came to BYU to play football ... has totaled 7 blocks in the last two games

O	FF THE BYU BE	ENCH							
No.	Name	Pos.	Ht.	Wt.	Yr.	Pts.	Reb.	Hometown (Previous School)	Notes
2	Jordan Ellis	G	6-1	180	Jr.	0.2	0.3	Medford, Ore. (Portland State)	Played 2 minutes vs. Saint Mary's
10	Ryan Andrus	F	6-11	215	Fr.	1.6	1.4	American Fork, Utah (American Fork HS)	Totaled 2 points, 1 rebound, 1 block and a career-best 2 steals vs. Saint Mary's
15	Jake Toolson	G	6-5	215	Fr.	2.6	1.5	Gilbert, Ariz. (Highland HS)	Played 6 minutes vs. Saint Mary's
20	Anson Winder	G	6-3	190	Sr.	14.0	3.7	Las Vegas, Nev. (Bishop Gorman HS)	Did not play vs. Saint Mary's due to a pulled groin
23	Skyler Halford	G	6-1	175	Sr.	7.8	1.7	Orem, Utah (SLCC)	Totaled 17 points, 5 assists and 2 steals vs. Saint Mary's
24	Frank Bartley IV	G	6-3	200	So.	2.2	1.6	Baton Rouge, La. (Future College Prep)	Scored a season-high 9 points, added 3 boards, 3 assists, a block vs. Saint Mary's
30	Dalton Nixon	F	6-7	215	Fr.	2.3	1.9	Orem, Utah (Orem HS)	Had 1 steal in 3 minutes vs. Saint Mary's
33	Nate Austin	F	6-11	230	Sr.	3.0	5.6	Alpine, Utah (Lone Peak HS)	Suffered a torn right hamstring on Dec. 10 out for the season
35	Isaac Neilson	С	6-11	225	Fr.	3.6	2.7	Mission Viejo, Calif. (Mission Viejo HS)	Played 2 minutes vs. Saint Mary's
41	Luke Worthington	F	6-10	235	So.	2.2	1.8	Mequon, Wis. (Homestead HS)	Played 7 minutes vs. Saint Mary's
	Lake Worthington		0 10	200			1.0	moquon, mo: (nomootoda no)	Tayou T Timatoo Vo. Game Wary 0

BYU BASKETBALL DAVE ROSE

CAREER HIGHLIGHTS

- · 251-86 overall record (second all-time at BYU in wins) for a BYU record .745 winning percentage
- · Currently 11th among active coaches in the NCAA in career winning percentage (as of Feb. 12, 2015)
- · Reached 200 career victories in his 259th game as a head coach, 15th fastest in NCAA history
- · With 232 victories through nine seasons is fifth all-time for best career starts by wins in NCAA history
- · With 209 victories through first eight seasons is fourth all-time for best career starts by wins in NCAA history
- · With 185 victories through first seven seasons is fourth all-time for best career starts by wins in NCAA history · With 159 victories through first six seasons is tied for third all-time for best career starts by wins in NCAA history
- · With 127 victories through five seasons is sixth all-time for best career starts by wins in NCAA history
- · Streak of nine-consecutive 20-win seasons is tied for 20th all-time in NCAA history and tied for the 10th longest current streak
- Four Mountain West Conference regular season titles, a BYU and MWC record
- Three-time MWC Coach of the Year (2006, 2007, 2011)
- Two-time USBWA District VIII Coach of the Year (2006, 2011)
- · Naismith Coach of the Year Finalist in 2011
- · Honorable Mention for National Coach of the Year by Scout.com (2006)
- · Seven trips to the NCAA tournament (a BYU record), including six-consecutive trips from 2007 to 2012 (a BYU record)
- Six-consecutive 25-win seasons (2006-11), and nine-consecutive 20-win seasons, both BYU records
- Holds top two spots for wins in a season in BYU history with 32 in 2010-11 and 30 in 2009-10
- Only BYU coach to win at least 20 games in each of his first nine seasons
- · Took BYU to the Sweet 16 in 2011 for the first time since 1981
- · Coached Jimmer Fredette, the 2011 Consensus National Player of the Year
- Inducted into the Dixie State Athletics Hall of Fame on Sept. 14, 2013

COACHING EXPERIENCE

- BYU Head Coach (2005-present)
- BYU Associate Head Coach (2000-2005)
- BYU Assistant Coach (1997-2000)
- Dixie State Head Coach (1990-1997)
- Dixie State Assistant Coach (1987-1990)
- · Assistant coach at Pine View High School (1986-87)
- · Head coach at Millard High School (1983-86)

SERVICE

- · A member of the National Coaches vs. Cancer Council
- · Assisting with the Hope Lodge, a facility to be constructed in Salt Lake City to house families of cancer patients
- NABC Game Pillar Award for Service in 2008
- · 63rd recipient of the Dale Rex Memorial Award
- Honorary Chair of the Children with Cancer Christmas Foundation
- · Was the first coach in the state of Utah to participate in the American Cancer Society's nationwide Coaches vs. Cancer campaign
- Lobbied before Congress for more funding for cancer research in September 2010

EDUCATION

• Houston (1983, B.A.)

PLAYING CAREER

- · Played baseball and basketball at Dixie State College
- Played for Houston from 1980-83 (played in 1980-81 and 82-83, redshirted in 1981-82)
- Co-Captain on the famous "Phi-Slamma Jamma" team that featured Hakeem (then Akeem) Olajuwon and Clyde Drexler
- Helped Houston achieve a No. 1 ranking and reach the national championship game in 1983


MISSION

• Manchester England (1977-79)

PERSONAL/FAMILY

- · Wife: Chervl
- · Children: Daughter Chanell and husband Brock Reichner, son Garrett and wife Brooke, daughter Taylor
- · Dave and Cheryl Rose have seven grandchildren

ROSE'	ROSE'S BYU COACHING LEDGER														
Season	Overall	Pct.	Home	Pct.	Away	Pct.	Neutral	Pct.	Conf.	Pct.	Tourney	NCAA/NIT			
05-06	20-9	.690	14-1	.933	5-7	.417	1-2	.500	12-4	.750	0-1	0-1 NIT][
06-07	25-9	.735	17-0	1.000	6-7	.462	2-2	.500	13-3	.813	2-1	0-1 NCAA			
07-08	27-8	.771	16-0	1.000	9-3	.615	3-3	.500	14-2	.875	2-1	0-1 NCAA][
08-09	25-8	.758	14-2	.875	8-5	.750	2-3	.400	12-4	.750	1-1	0-1 NCAA			
09-10	30-6	.833	15-1	.938	10-4	.714	5-1	.833	13-3	.813	1-1	1-1 NCAA			
10-11	32-5	.865	13-1	.929	10-1	.909	9-3	.750	14-2	.875	2-1	2-1 NCAA][
11-12	26-9	.743	13-3	.813	8-3	.727	5-3	.625	12-4	.750	1-1	1-1 NCAA][
12-13	24-12	.667	15-3	.833	7-5	.583	2-4	.333	10-6	.625	0-1	3-1 NIT			
13-14	23-12	.657	14-1	.933	5-8	.385	4-3	.571	13-5	.722	2-1	0-1 NCAA			
14-15	19-8	.704	11-3	.786	6-3	.667	2-2	.500	9-5	.643	0-0	0-0			
Totals	251-86	.745	142-15	.904	74-46	.617	35-25	.583	122-38	.763	11-9	7-9	ľ		



TOP CAREER START BASED ON CURRENT
NUMBER OF YEARS (THROUGH 2013-14)

•			•	
Coach, School	Yrs.	W	L	Pct.
Brad Underwood, Stephen F. Austin	1	32	3	.914
Kevin Ollie, UConn	2	52	18	.743
Steve Prohm, Murray State	3	75	23	.765
Fred Hoiberg, Iowa State	4	90	47	.657
Andy Toole, Robert Morris	4	90	50	.643
Shaka Smart, VCU	5	137	46	.749
John Groce, Illinois	6	128	84	.604
Buzz Williams, Virginia Tech	7	153	86	.640
Tim Cluess, Iona	8	190	68	.736
Dave Rose, BYU	9	232	78	.748
Sean Miller, Arizona	10	249	95	.724
Jamie Dixon, Pittsburgh	11	288	96	.750
Mike Anderson, Arkansas	12	259	137	.654
Randy Bennett, Saint Mary's	13	286	137	.676
Thad Matta, Ohio State	14	377	114	.768
Mark Few. Gonzaga	15	403	100	.801

BEST CAREER STARTS BY WINS, 9 SEASONS							
Coach, School	Date	W	L	Pct.			
Roy Williams, Kansas	1989-97	247	58	.810			
Everett Case, NC State	1947-55	241	56	.811			
Jamie Dixon, Pittsburgh	2004-12	238	77	.756			
Mark Few, Gonzaga	2000-08	236	60	.797			
Dave Rose, BYU	2006-14	232	78	.748			
Thad Matta, Butler, Xavier, OSU	2001-09	229	77	.748			
Denny Crum, Louisville	1972-80	219	55	.799			
Jerry Tarkanian, LBSU, UNLV	1969-76	218	33	.869			
Sean Miller, Xavier, Arizona	2005-13	216	90	.706			
Bruce Weber, S. III., Illinois	1999-07	215	82	.724			

RO	ROSE'S MILESTONE VICTORIES								
Win	Date	Opponent	Score	Record					
25	12/06/06	San Jose State	81-69	25-11 (.694)					
50	11/23/07	vs. No. 6 Louisville	78-76	50-18 (.735)					
75	75 11/20/08 North Florida		74-41	75-26 (.743)					
100	11/20/09	at Hawaii	83-65	100-34 (.746)					
125	03/06/10	at TCU	107-77	125-38 (.767)					
150	02/09/11	at Air Force	90-52	150-42 (.781)					
175	01/16/12	at San Diego	82-63	175-49 (.781)					
200	01/19/13	San Diego	74-57	200-59 (.772)					
225	02/06/14	Santa Clara	89-76	225-75 (.750)					
250	02/07/14	at Loyola Marymount	87-68	250-86 (.744)					

BYU BASKETBALL NOTES

BYU VS. PACIFIC

Overall Series Record: BYU leads 5-4

BYU Record in Provo: 2-1 BYU Record at Pacific: 2-2 BYU Record at Neutral Sites: 1-1 BYU Record Under Dave Rose: 2-1

Series vs. Pacific

12-22-61	Pacific	69-67	W
3-20-71	vs. Pacific*	81-84	L
12-4-75	at Pacific	66-71	L
12-6-75	at Pacific	89-62	W
12-1-84	vs. Pacific#	72-63	W
11-30-96	Pacific	58-80	L
1-30-14	Pacific	88-78	W
2-13-14	at Pacific	82-89	L
1-15-15	at Pacific	93-80	W
*NCAA Tou	urnament		
#Stanford	Invitational		

Pacific's projected starting lineup

No	. Name	Ht.	Pos.	Ppg	Rpg
2	T.J. Wallace	6-3	G	13.6	5.7
22	Ray Bowles	6-5	G	6.6	3.6
24	David Taylor	6-3	G	6.7	1.6
12	Eric Thompson	6-8	F	7.9	5.3
11	Gabriel Aguirre	6-10	F	7.7	3.7

Pacific's last game

L, 48-68 at San Diego, 2/12/15

BYU CATEGORY PACIFIC						
19-8, 9-5	W-L	10-15, 2-11				
6-4	Last 10	1-9				
4-1	Last 5	0-5				
84.8	PPG	64.3				
73.0	Opp PPG	67.4				
+11.9	Margin	-3.1				
.468	FG%	.423				
.432	FG% Def	.435				
.380	3FG%	.344				
8.7	3FG/Game	6.4				
.317	Opp 3FG%	.355				
.775	FT%	.639				
38.6	RPG	34.3				
33.8	Opp RPG	32.0				
+4.8	Margin	+2.3				
17.5	Assist/Game	12.0				
12.1	TO/Game	12.8				
13.8	Opp TO/Game	10.4				
+1.7	Margin	-2.4				
7.7	Steals/Game	4.1				
2.7	Blocks/Game	2.4				

BY THE NUMBERS

- 1 Kyle Collinsworth is the only player in the country in the top 100 in rebounds (47th), assists (24th) and steals (37th).
- The number of conference players of the year for BYU since Dave Rose became head coach in 2005. Keena Young (2007), Lee Cummard (2008) and Jimmer Fredette (2011) all earned Mountain West Conference Player of the Year honors. Tyler Haws became BYU's first West Coast Conference Player of the Year in 2014.
- The number of triple-doubles by Kyle Collinsworth this season, the most by a single player in a season in NCAA history. Collinsworth's triple-doubles have come against Hawai'i, Gonzaga, at San Francisco, at Pacific and at LMU. The previous record was held by four other players: Michael Anderson (Drexel, 1985-86), Brian Shaw (UC Santa Barbara, 1987-88), Jason Kidd (California, 1993-94) and Stephane Lasme (UMass, 2006-07).
- The number of career records held by Tyler Haws. He owns the BYU career marks in free throws made, free throw percentage, games started and most 20-point games. He also holds West Coast Conference record for free throws made as well as free throws made in conference games only.
- The number of times a player in the West Coast Conference has scored 35 points or more in a single game since BYU joined the league in 2011. Six of the eight instances have been achieved by Tyler Haws: 42 vs. Virginia Tech on 12/29/12, 37 vs. Washington on 3/19/13, 35 vs. Pepperdine on 1/9/14, 48 at Portland on 1/23/14, 38 vs. Pacific on 1/30/14 and 35 at Utah State on 12/2/14. The other two players to reach 35 are Stephen Holt of Saint Mary's (35 on 2/22/14) and Jared Brownridge of Santa Clara (38 on 3/1/14).
- The number of triple-doubles recorded in BYU history, with the last five belonging to Kyle Collinsworth. The last Cougar before Collinsworth to record a triple-double was Michael Smith on Feb. 13, 1988. Fred Roberts, Danny Ainge and Kresimir Cosic also recorded triple-doubles.
- The number of career games for Tyler Haws shooting 100 percent from the free throw line with a minimum of 10 attempts, a BYU record. He hit 10 of 10 at Wyoming on Feb. 20, 2010, 12 of 12 vs. Cal State Northridge on Nov. 24, 2012, 10 of 10 vs. Utah on Dec. 8, 2012, 10 of 10 at Weber State on Dec. 15, 2012, 14 of 14 at Loyola Marymount on March 2, 2013, 11 of 11 vs. Wichita State on Nov. 26, 2013, 14 of 14 vs. San Francisco on March 10, 2014, 11 of 11 vs. Gonzaga on March 11, 2014 and 10 of 10 vs. Hawaii on Dec. 6, 2014.
- **9** The number of consecutive seasons BYU has won at least 20 games and reached the postseason. Both streaks are program records.
- 17 The number of 3s BYU hit vs. Chaminade at the Maui Invitational on Nov. 25, a program record. The previous record was 15.
- The number of consecutive games Tyler Haws scored in double figures dating back to his sophomore season, a career-best streak and the 3rd-best streak in BYU history. The streak ended on Dec. 23, 2014, against LIMass
- **88.7** Tyler Haws' career free-throw percentage, first all-time in BYU history. He has hit 686 of 773 from the line in his career.
- Dave Rose (2005 to present) is second all-time in BYU basketball history with 251 career victories, behind only the great Stan Watts, who coached the Cougars to 371 wins from 1949 to 1972 and was inducted into the Naismith Memorial Basketball Hall of Fame in 1986. Rose and Watts are the only BYU coaches to coach at least 300 career games.
- 2,545 The number of points Tyler Haws has scored in his career, good for second all-time and 54 from tying Jimmer Fredette (2,599) for first. He is one of five Cougars all-time to reach 2,000 career points.

LAST TIME OUT - COUGARS RUN AWAY FROM SAINT MARY'S AT HOME

PROVO, Utah – Four Cougars scored in double figures as BYU surged past Saint Mary's 82-60 at the Marriott Center Thursday night.

"I thought that was a great effort from our guys," BYU basketball coach Dave Rose said. "I think we were dialed in on what we needed to do to be successful. That was a great crowd, and a good atmosphere, and I think our guys responded to it really well."

Kyle Collinsworth finished with a near double-double with 17 points, nine rebounds and three assists, while Skyler Halford added 17 points on 7 of 12 shooting, five assists and two steals on the night. Tyler Haws contributed 15 points and four rebounds with Chase Fischer following with 14 points, four rebounds and two steals.

Josh Sharp added eight points, six rebounds and a career-high five assists, and Frank Bartley IV finished with nine points, three rebounds, three assists and a block. Freshman Corbin Kaufusi recorded a career-high four blocks on the night.

Haws and Fischer opened the game with three 3-pointers followed by Collinsworth's jumper as the Cougars got out to an 11-4 start at the 16:40 mark. The Gaels cut their deficit to 11-8, but was answered by BYU's 9-2 run to extend as the lead grew to double figures at 20-10 with 13:02 left in the half. The run included Fischer's 3-pointer and two layups resulting from steals by Halford and Fischer.

A big 15-2 run over 5:42 included three buckets and a dunk by Collinsworth to push BYU's (19-8, 9-5 WCC) lead up 35-16 with under five minutes on the clock. With 3:14 remaining, Fischer connected on his fourth shot from beyond the arc for another 19-point lead.

The Gaels (18-6, 10-3 WCC) scored the last four points of the half, but BYU still held onto a 42-30 lead at the break. Collinsworth led all players with 14 points and five rebounds with Fischer adding 12 of his own, going 4 of 5 from deep.

Sharp ignited a 6-0 run to start the second half with a putback dunk while extending BYU's lead to 48-30. Haws scored the next seven Cougar points, which included a three-point play, to put them up 56-33. With 9:19 left on the clock, Halford's steal led to his own shot from deep and gave BYU the 70-41 lead.

Bartley connected on his second triple of the half for the Cougars' 30-point lead at 75-45 with 6:32 remaining in the game. BYU continued to maintain its lead to take the game 82-60.

BYU shot 50 percent from the field, outrebounded the Gaels 37-26 and scored 21 points off SMC's 15 turnovers.

The Cougars stay at home to host Pacific on Saturday at 7 p.m. MST. The game will be televised live on BYUtv and broadcast on the Cougar IMG Sports Network on KSL Newsradio 102.7 FM/1160 AM.

BYU BASKETBALL

QUICK FACTS

University Information

Location: Provo, Utah 84602 Elevation: 4,553 feet Enrollment: 33,336 (Daytime) Founded: October 15, 1875

Owned: The Church of Jesus Christ of Latter-day Saints

Nickname: Cougars Mascot: Cosmo Colors: Blue and White

Arena (capacity): Marriott Center (20,900)
Conference: West Coast Conference
President: Kevin J Worthen (BYU, 1979)
Athletic Director: Tom Holmoe (BYU, 1983)
Athletic Website: BYUcougars.com
Tickets: (801) 422-BYU1 or (800) 322-BYU1

2014-15 Preview

Lettermen Returning/Lost: 8/4

Newcomers: 6

Starters Returning/Lost: 4/1

Returning Scoring: 70.3% (2,061 of 2,931 pts)
Returning Rebounding: 67.9% (972 of 1,432 reb)
Returning Assists: 66.4% (361 of 544 ast)
Returning Blocks: 71.8% (74 of 103)
Returning Minutes: 74.6% (5,317 of 7,125)

2013-14 Review

Overall Record: 23-12 Conference Record/Finish: 13-5 (2nd) 2014 Postseason: (0-1 in the NCAA tournament) 2nd Round: Oregon – L, 68-87 2014 Final National Ranking: NR/NR

BYU Coaching Staff

Head Coach: Dave Rose
Alma Mater (year): Houston (1983)
Record at School (years): 251-86 (10th year)
Career Division I Record (years): same
Basketball Office Fax: (801) 422-5965
Assistant Coaches (Alma Mater, year)
Terry Nashif (BYU, 2005)
Tim LaComb (Utah, 2006)
Mark Pope (Kentucky, 1996)

Dir. of Basketball Operations: Cody Fueger (Utah, 2006)

BYU History

First Year of Basketball: 1903 All-Time Record: 1732-1046 (.623) Winning Seasons: 87 (last 2014)

Regular Season Conf. Championships: 29 (last 2011) Postseason Appearances (record): 39 (30-40) Total NCAA Appearances (record): 28 (15-31)

Last NCAA Appearance: 2014

Second Round: Lvs. No. 7 seed Oregon, 68-87 Total NIT Appearances (Record): 11 (15-9)

Last NIT Appearance: 2013 Result: Advanced to the semifinals

2014-15 BYU STARTING LINEUPS									
Opponent	(1)	(2)	(3)	(4)	(5)				
Long Beach State	Collinsworth	Fischer	Haws	Austin	Worthington				
Arkansas-Little Rock	Collinsworth	Fischer	Haws	Austin	Worthington				
Southern Virginia	Halford	Fischer	Haws	Austin	Worthington				
vs. San Diego State	Collinsworth	Fischer	Haws	Austin	Worthington				
vs. Chaminade	Collinsworth	Fischer	Haws	Austin	Worthington				
vs. Purdue	Collinsworth	Fischer	Haws	Austin	Worthington				
Eastern Kentucky	Collinsworth	Fischer	Haws	Austin	Neilson				
at Utah State	Collinsworth	Fischer	Haws	Austin	Worthington				
vs. Hawai'i	Collinsworth	Fischer	Haws	Austin	Worthington				
Utah	Collinsworth	Fischer	Haws	Austin	Worthington				
at Weber State	Collinsworth	Fischer	Haws	Neilson	Worthington				
Stanford	Collinsworth	Fischer	Haws	Neilson	Worthington				
UMass	Collinsworth	Fischer	Haws	Neilson	Worthington				
Gonzaga	Collinsworth	Fischer	Haws	Neilson	Worthington				
Portland	Collinsworth	Fischer	Haws	Winder	Worthington				
at Santa Clara	Collinsworth	Fischer	Haws	Winder	Worthington				
at San Francisco	Collinsworth	Fischer	Haws	Winder	Worthington				
Pepperdine	Collinsworth	Fischer	Haws	Winder	Worthington				
Loyola Marymount	Collinsworth	Fischer	Haws	Winder	Worthington				
at Pacific	Collinsworth	Fischer	Haws	Halford	Worthington				
at Saint Mary's	Collinsworth	Fischer	Haws	Halford	Worthington				
at San Diego	Collinsworth	Fischer	Haws	Winder	Worthington				
San Francisco	Collinsworth	Fischer	Haws	Winder	Kaufusi				
Santa Clara	Halford	Winder	Haws	Nixon	Kaufusi				
at Pepperdine	Collinsworth	Winder	Haws	Nixon	Kaufusi				
at Loyola Marymount	Collinsworth	Fischer	Haws	Sharp	Kaufusi				
Saint Mary's	Collinsworth	Fischer	Haws	Sharp	Kaufusi				
Pacific									
San Diego									
at Portland									
at Gonzaga									
Won-Loss Records	(1)	(2)	(3)	(4)	(5)				
5-3	Collinsworth	Fischer	Haws	Austin	Worthington				
1-0	Halford	Fischer	Haws	Austin	Worthington				
1-0	Collinsworth	Fischer	Haws	Austin	Neilson				
3-1	Collinsworth	Fischer	Haws	Neilson	Worthington				
4-2	Collinsworth	Fischer	Haws	Winder	Worthington				
1-1	Collinsworth	Fischer	Haws	Halford	Worthington				
1-0	Collinsworth	Fischer	Haws	Winder	Kaufusi				
1-0	Halford	Winder	Haws	Nixon	Kaufusi				
0-1	Collinsworth	Winder	Haws	Nixon	Kaufusi				
2-0	Collinsworth	Fischer	Haws	Sharp	Kaufusi				

GAMES PLAYED (RECORD)						
	2014-15	Career				
Tyler Haws	27 (19-8)	131 (94-37)				
Nate Austin	10 (7-3)	116 (80-36)				
Anson Winder	24 (17-7)	124 (87-37)				
Josh Sharp	15 (14-1)	107 (76-31)				
Kyle Collinsworth	25 (17-8)	95 (71-24)				
Skyler Halford	26 (19-7)	61 (42-19)				
Frank Bartley IV	25 (17-8)	59 (40-19)				
Luke Worthington	26 (19-7)	57 (40-17)				
Ryan Andrus	13 (11-2)	same				
Jordan Ellis	12 (11-1)	same				
Chase Fischer	26 (19-7)	same				
Corbin Kaufusi	26 (18-8)	same				
Isaac Neilson	27 (19-8)	same				
Dalton Nixon	24 (18-6)	same				
Jake Toolson	22 (17-5)	same				

2014 45 DVII STADTING LINEUDS

110110		Onarp	ridardor				
	GAMES STARTED (RECORD)						
		2014-15	Career				
	Tyler Haws	27 (19-8)	129 (92-37)				
	Kyle Collinsworth	25 (17-8)	86 (63-23)				
	Anson Winder	9 (6-3)	34 (26-8)				
	Nate Austin	10 (7-3)	53 (35-18)				
	Josh Sharp	2 (2-0)	27 (20-7)				
	Skyler Halford	4 (3-1)	17 (13-4)				
	Luke Worthington	21 (14-7)	24 (17-7)				
	Chase Fischer	25 (18-7)	same				
	Isaac Neilson	5 (4-1)	same				
	Corbin Kaufusi	5 (4-1)	same				
	Dalton Nixon	2 (1-1)	same				
	·						

STREAKS		
Streak	2014-15	Overall
Current won/loss streak	2 wins	same
At home	4 wins	same
On the road	1 win	same
On a neutral floor	1 win	same
At home vs. Nonconference	2 wins	same
At home vs. WCC	4 wins	same
On the road vs. Nonconference	2 wins	same
On the road vs. WCC	1 win	same
On a neutral floor vs. Nonconference	1 win	same
On a neutral floor vs. WCC	_	1 loss
At regular season tournament	1 loss	same
At WCC Tournament	_	1 loss
NCAA Tournament	_	2 losses
At NIT	_	1 loss
Games with a 3-point make	27 games	30 games
Vs. In-state teams	1 win	same
At home vs. in-state teams	1 loss	same
On the road vs. in-state teams	2 wins	same

LEADS AND DEFICIT	S, BYU'S BIGGEST
Halftime lead	28 (57-29 at San Francisco)
Halftime lead lost in defeat	13 (38-25 at Pepperdine)
Halftime deficit	10 (29-39 vs. Pepperdine)
Halftime deficit erased in victory	1 (46-47 vs. Long Beach State)
namime deficit erased in victory	1 (31-32 at Utah State)
Overall lead	56 (97-41 vs. SVU)
Margin of victory	53 (101-48 vs. SVU)
Margin of defeat	7 (80-87 vs. Gonzaga)
Lead lost in defeat	16 (38-22 at Pepperdine)
Overall deficit	16 (15-31 vs. Gonzaga)
Deficit overcome in victory	9 (17-26 vs. Hawaii)

BYU BASKETBALL NOTES

Collinsworth in good company

Junior guard Kyle Collinsworth has registered five triple-doubles this season, the most in a single season in NCAA history. The career record of six is held by Michael Anderson (Drexel, 1985-88) and Shaquille O'Neal (LSU, 1990-92). See the list below for the most triple-doubles in a single season:

Player, Team Kyle Collinsworth, BYU Michael Anderson, Drexel Brian Shaw, UC Santa Barbara Jason Kidd, California Stephane Lasme, UMass David Robinson, Navy	<i>Jr.</i> So.	Season 2014-15 1985-86 1987-88 1993-94 2006-07 1985-86	T-D 5 4 4 4 4 3
•			
*			
			4
David Robinson, Navy	Jr.	1985-86	3
Shaquille O'Neal, LSU	Jr.	1991-92	3
Gerald Lewis, SMU	Sr.	1992-93	3
Andre Iguodala, Arizona	So.	2003-04	3
Hassan Whiteside, Marshall	Fr.	2009-10	3

HONORS CANDIDATES

Tyler Haws • All-America Candidate

- Ranks second in the nation in scoring at 22.3 points per game and 15th in free throw percentage at 88.9
- Has three games with 30-plus points, including a season high of 35 points at Utah State
- Has scored 20-plus points 19 times, including a streak of 10-straight games
- Has season highs of 35 points, 5 threes, 8 rebounds, 6 assists, 3 steals and 3 blocks
- A finalist for the Senior CLASS Award
- Named to the Wooden Award Late Season Top 20
- Named to the Naismith Trophy Men's Midseason Top 30
- Named to the Wooden Award Midseason Top 25
- Named to the Wooden Award Preseason Top 50
- Named to the Naismith Trophy Men's 50 Watch List
 Named preseason All-America honorable mention by the Associated Press
- Selected to the preseason All-WCC team by the league's coaches
- Named All-America Honorable Mention, WCC Player of the Year, All-WCC First Team, USBWA All-District VIII First Team, WCC All-Tournament and the CollegeSportsMadness.com All-High Major First Team in 2013-14
- 2013-14 season averages of 23.2 ppg, 3.8 rpg, 1.5 apg and 1.0 spg and season shooting percentages of .463 from the field, .404 from three and .881 from the free throw line
- Scored in double figures in all 33 games played, 20-plus points 21 times, 30-plus points 7 times and 40-plus points once

Kyle Collinsworth • All-WCC, All-District Candidate

- Ranks 24th in the nation in assists, 37th in steals and 47th in rebounds
- Holds the NCAA record for triple-doubles in a season with five (against Hawai'i, Gonzaga, at San Francisco, at Pacific, at LMU)
- Has 10 double-doubles
- Has season highs of 23 points, 15 rebounds, 11 assists, 6 steals and 2 blocks
- Named preseason All-WCC
- Named All-WCC First Team in 2013-14
- 2013-14 season averages of 14.0 ppg, 8.1 rpg, 4.6 apg and 1.7 spg and season shooting percentages of .497 from the field and .364 from three
- Had season highs of 20 points, 13 rebounds, 9 assists, 3 blocks and 5 steals
- In all games was: 14th in the WCC in scoring, 2nd in rebounding, 13th in field goal percentage, 3rd in assists, 3rd in steals, 11th in assist/turnover ratio, 5th in offensive rebounds, 3rd in defensive rebounds and 6th in minutes played (as of 3/12/14)

2014-15 STORYLINES AND NOTES

Dave Rose

BYU head coach Dave Rose has led the Cougars to one of the most successful runs in program history since taking over in 2005. His career record of 251-86 ranks him second in BYU history in total victories and first in winning percentage (.745). Rose has been named conference coach of the year three times, district coach of the year twice, led the Cougars to four conference titles, seven NCAA tournament appearances, two NIT appearances, six 25-win seasons and nine 20-win seasons. In 2010, he led BYU to its first NCAA tournament win in 17 years and the Cougars won at least one postseason game in the next three seasons, including a spot in the Sweet 16 in 2011, a win in the 2012 NCAA tournament and a trip to the NIT semifinals in 2013.

Hot shooting from downtown

BYU is hitting threes at a record-setting pace in 2014-15. Through 27 games, the Cougars have made more threes than any of the last three seasons are on pace to break the records for threes per game set in 2010-11. See below for more data on BYU's 3-point shooting during the Dave Rose era.

Season	Games Played	Games w/10-plus 3s	Total 3s	3s/Game	Season	Games Played	Games w/10-plus 3s	Total 3s	3s/Game
2005-06	29	5	202	7.0	2010-11	37	11	312	8.4
2006-07	34	7	256	7.5	2011-12	35	8	233	6.7
2007-08	35	11	285	8.1	2012-13	36	4	213	5.9
2008-09	33	8	238	6.8	2013-14	35	3	177	5.1
2009-10	36	9	292	8.1	2014-15	27	10	235	8.7

Rose vs. the state

BYU basketball coach Dave Rose has compiled a record of 31-8 vs. in-state opponents since taking over in 2005-06. He has the best winning percentage (.795) of any coach vs. in-state teams during that time and is second in wins (Utah State's Stew Morrill is 32-11 vs. in-state teams since 2005-06, a .743 winning percentage). BYU won at Utah State 91-81 on Dec. 2, lost to Utah 65-61 on Dec. 10 and won at Weber State 76-60 on Dec. 13.

Opponent	W	L	Opponent	W	L
Utah	12	5	Weber State	10	0
Utah State	6	3	Southern Utah	3	0

Cougars leading the league

In each of BYU's three seasons in the WCC, the Cougars have had the leading scorer in all games (Noah Hartsock in 2011-12, Tyler Haws in 2012-13 and 2013-14) and in league games (Brandon Davies in 2011-12, Haws in 2012-13 and 2013-14). Only one other school (Loyola Marymount from 1988-89 to 1991-92) has had the league's leading scorer in at least three-straight seasons in all games. In league games, a school has had the league's leading scorer in at least three-straight seasons three other times. Haws could become the first player in league history to lead the league in scoring in three-straight seasons.

Rose among the nation's best

Dave Rose is 12th in career winning percentage among active NCAA Division I head coaches (as of Feb. 12, 2015).											
Rk	Coach	Yrs.	W	L	Pct.	Rk	Coach	Yrs.	W	L	Pct.
1	Mark Few, Gonzaga	16	428	101	.8091	7	Bill Self, Kansas	22	552	178	.7562
2	Roy Williams, UNC	27	742	196	.7910	8	Bruce Pearl, Auburn	20	473	158	.7496
3	John Calipari, Kentucky	23	579	175	.7679	9	Shaka Smart, VCU	6	155	52	.7488
4	Thad Matta, Ohio State	15	396	120	.7674	10	Jim Boeheim, Syracuse	39	964	328	.7461
5	Mike Krzyzewski, Duke	40	1004	309	.7647	11	Dave Rose, BYU	10	251	86	.7448
6	Bo Ryan, Wisconsin	31	726	226	.7626	12	Jamie Dixon, Pittsburgh	12	304	105	.7433

Number of games to...

See the table below for the number of games it has taken BYU's best scorers to reach various milestones.

		9			
1,500 Points	1,600 Points	1,700 Points	1,800 Points	1,900 Points	2,000 Points
Danny Ainge - 77	Danny Ainge - 82	Danny Ainge - 87	Danny Ainge - 91	Danny Ainge - 96	Danny Ainge - 99
Kresimir Cosic - 79	Tyler Haws - 90	Tyler Haws - 93	Tyler Haws - 97	Devin Durrant - 102	Devin Durrant - 106
Tyler Haws - 86	Devin Durrant - 93	Devin Durrant - 96	Devin Durrant - 99	Tyler Haws - 102	Tyler Haws - 108
Devin Durrant - 89	Michael Smith - 95	Michael Smith - 99	Michael Smith - 103	Michael Smith - 107	Michael Smith - 110
Michael Smith - 91	Fred Roberts - 103	Jimmer Fredette - 110	Jimmer Fredette - 114	Jimmer Fredette - 118	Jimmer Fredette - 120
Fred Roberts - 98	Jimmer Fredette - 105	Fred Roberts - 111	Fred Roberts - 118		
2,100 Points	2,200	2,300	2,400	2,500	
Danny Ainge - 102	Danny Ainge - 107	Danny Ainge - 112	Danny Ainge - 115	Tyler Haws - 129	
Devin Durrant - 111	Devin Durrant - 114	Tyler Haws - 121	Tyler Haws - 125	Jimmer Fredette - 136	
Tyler Haws - 112	Tyler Haws - 115	Michael Smith - 122	Jimmer Fredette - 134		
Michael Smith - 115	Michael Smith - 119	Jimmer Fredette - 131			
Jimmer Fredette - 123	Jimmer Fredette - 127				

ESPN's Seth Greenberg names Collinsworth a nightmare matchup

Seth Greenberg of ESPN.com named Kyle Collinsworth one of the top 10 matchup nightmares in college basketball in an article for ESPN.com Insider. See what he had to say below:

5. Kyle Collinsworth, BYU Cougars

2014-15 per game stats: 13.2 points, 8.5 rebounds, 5.9 assists

Collinsworth is one of the most complete players in college basketball; he has three triple-doubles already this season. A 6-6, 210-pound guard, he sees the floor, rebounds his position and attacks the basket while shooting 38.5 percent from 3-point range. Collinsworth is a hard cutter and a downhill driver who gets to the line more than five times per game. He's an alert defender on and off the ball, and plays with a reckless abandon. He and Tyler Haws form one of the most dynamic wing tandems in the nation.

		Free Throw Percentage*		Offensive Rebounds	
I. N V	Di-		FTA Pct	Rk Name, Years G Stl	Av
k Name, Years Jimmer Fredette, 2007-11	Pts 2,599	1 Tyler Haws, 2009-10, 12-present 686 2 Jimmer Fredette, 2007-11 627	773 .887 711 .882	1 Ken Roberts, 1990-91, 93-96 126 268 2 Brandon Davies, 2009-13 135 246	2.1
Tyler Haws, 2009-10, 12-present	2,545	3 Michael Smith, 1983-84, 86-89 431	491 .878	3 Russell Larson, 1991-95 129 245	1.9
Danny Ainge, 1977-81	2,467	4 Lee Cummard, 2005-09 294	349 .842	4 Nate Austin, 2011-present 116 235	2.0
Michael Smith, 1983-84, 86-89	2,319		407 .830	5 Trent Plaisted, 2004-08 103 231	2.2
Devin Durrant, 1978-80, 82-84	2,285	*Minimum 200 FT Made		6 Gary Trost, 1987-88, 90-93 114 210	1.8
Russell Larson, 1991-95 Fred Roberts, 1978-82	1,885 1,841	3-Point Field Goals Made		7 Lee Cummard, 2005-09 131 202 8 Keena Young, 2004-07 88 201	1.5
Jeff Chatman, 1984-88	1,824	3-Follit Fleid Goals Made		8 Keena Young, 2004-07 88 201 9 Kyle Collinsworth, 2010-11, 13-present 95 198	2.2
Mekeli Wesley, 1997-01	1,740	Rk Name, Years	3FG	10 Noah Hartsock, 2008-12 134 194	1.4
Mark Bigelow, 1998-99, 01-04	1,715	1 Jimmer Fredette, 2007-11	296	11 Mekeli Wesley, 1997-01 115 182	1.5
1 Brandon Davies, 2009-13	1,680	2 Jonathan Tavernari, 2006-10	265	12 Rafael Araujo, 2002-04 62 178	2.8
2 Ken Roberts, 1990-91, 93-96	1,652	3 Jackson Emery, 2005-06, 08-11	230	13 Charles Abouo, 2008-12 141 177	1.2
3 Lee Cummard, 2005-09	1,569	4 Mark Bigelow, 1998-99, 01-04	213	14 Justin Weidauer, 1991-92, 95-98 85 176	2.0
4 Jonathan Tavernari, 2006-10 5 Kresimir Cosic, 1970-73	1,519 1,513	5 Mike Rose, 2003-07 6 Matt Carlino, 2011-14	163 157	15 Nathan Cooper, 1995-96, 98-01 122 172	1.4
3 Joe Nelson, 1947-50	1,494	7 Lee Cummard, 2005-09	153	16 Tyler Haws, 2009-10, 12-present 131 168	1.2
7 Jay Cheesman, 1973-77	1,408	8 Tyler Haws, 09-10, 12-present	151	Most 20-Point Games	
Roland Minson, 1948-51	1,407	9 Andy Toolson, 1984-85, 87-90	141		
9 Andy Toolson, 1984-85, 87-90	1,388	10 Nick Sanderson, 1991-93	129	Rk Name, Years	
Trent Plaisted, 2004-08	1,372	11 Terrell Lyday, 1999-01	127	1 Tyler Haws, 2009-10, 12-present	6
1 Marty Haws, 1986-90	1,337	12 Mark Heslop, 1988-92	126	2 Michael Smith, 1983-84, 86-89	6
2 Dick Nemelka, 1963-66 3 Alan Taylor, 1976-80	1,299 1,284	13 Michael Smith, 1983-84, 86-89	116	3 Danny Ainge, 1977-81	6
4 Jackson Emery, 2005-06, 08-11	1,235	14 Randy Reid, 1992-96 15 Austin Ainge, 2003-07	114 113	4 Jimmer Fredette, 2007-11	6
5 Doug Richards, 1971-74	1,218	16 Nathan Call, 1986-88, 90-92	110	5 Devin Durrant, 1978-80, 82-84	5
Gary Trost, 1987-88, 90-93	1,205	17 Jimmy Balderson, 2001-02, 04-07	109	6 Kresimir Cosic, 1970-73 7 Jeff Chatman, 1984-88	3
7 Matt Carlino, 2011-14	1,201	18 Todd Christensen, 1995-96, 98-00	104	8 Russell Larson, 1991-95	3
B Eldon Brinley, 1927-31	1,195	19 Brock Zylstra, 2009-13	102	9 Fred Roberts, 1978-82	3
9 Noah Hartsock, 2008-12	1,191	20 Robbie Reid, 1993-95	96	10 Ken Roberts, 1990-91, 93-96	3
D Joe Richey, 1950-53 1 Randy Reid, 1992-96	1,177 1,170	21 Anson Winder, 2011-present	95		
2 Kari Liimo, 1966-69	1,156	041-		Consecutive 20-Point Games	
3 Elwood Romney, 1929-33	1,150	Steals		Di. Nama Vanna	D.
4 Doug Howard, 1967-70	1,143	Rk Name, Years G	Stl Avg	Rk Name, Years 1 Jimmer Fredette, 1/5/11 to 3/24/11	P 1
5 Mel Hutchins, 1947-48, 49-51	1,141		249 1.9	2 Danny Ainge, 12/19/80 to 1/24/81	<u>-</u>
5 Travis Hansen, 2000-03	1,137		195 1.7	Michael Smith, 12/17/88 to 2/2/89	1
7 Steve Schreiner, 1988-91	1,128	3 Marty Haws, 1986-90 123	182 1.5	4 Devin Durrant, 12/28/83 to 2/8/84	1
3 John Fairchild, 1963-65 9 Gary Earnest, 1958-61	1,109 1,108	4 Jimmer Fredette, 2007-11 139	167 1.2	Tyler Haws, 3/2/13 to 11/25/13	
7 Carry Lamest, 1936-01	1,105	5 Jonathan Tavernari, 2006-10 132	165 1.3	6 Michael Smith, 2/9/89 to 3/10/89	1
1 Mark Handy, 1973-77	1,098		161 1.7	Tyler Haws, 1/3/15 to 2/7/15	
Bruce Burton, 1960-63	1,089	7 Kyle Collinsworth, 2010-11, 12-present 95 8 Scott Sinek, 1981-85 115	146 1.5 140 1.2	8 Timo Saarelainen, 1/17/85 to 2/9/85	
Keena Young, 2004-07	1,068	9 Nathan Call, 1986-88, 90-92 129	138 1.1	Michael Smith, 3/11/88 to 12/9/88 10 Devin Durrant, 11/26/83 to 12/21/83	
4 Scott Runia, 1976-80	1,051	10 Brandon Davies, 2009-13 135	132 1.0	Devin Durrant, 2/25/84 to 3/17/84	
5 Bernie Fryer, 1970-72 6 Dave Eastis, 1958-61	1,030	11 Russell Larson, 1991-95 129	131 1.0	Jimmer Fredette, 3/11/10 to 11/20/10	
7 Kyle Collinsworth, 2010-11, 12-present	1,015 1,013	12 Tyler Haws, 2009-10, 12-present 131	130 1.0	Tyler Haws, 12/29/12 to 1/19/13	
Nyie dollinaworui, 2010-11, 12 present	1,010	13 Lee Cummard, 2005-09 131	129 1.0	Russell Larson, 12/6/94 to 12/30/94	
oints Per Game		14 Matt Montague, 1996-97, 99-02 122	124 1.0	15 Devin Durrant, 1/14/83 to 1/27/83	
			118 0.9 116 1.0	Jimmer Fredette, 12/8/10 to 12/30/10	
k Name, Years G Pts			116 1.0 104 0.8	<i>Tyler Haws, 11/9/12 to 11/24/12</i> Kenneth Roberts, 2/15/96 to 3/7/96	
John Fairchild, 1963-65 53 1,1				Refilled Hoberts, 2713/90 to 3/1/90	
	109 20.92	18 Justin Weidauer, 1991-92, 95-98 85	102 1.2		
Danny Ainge, 1977-81 118 2,4	167 20.91	18 Justin Weidauer, 1991-92, 95-98 85 19 Anson Winder, 2011-present 124	102 1.2 100 0.8	Most 30-Point Games	
Danny Ainge, 1977-81 118 2,4 Devin Durrant, 1978-80, 82-84 117 2,2	167 20.91 285 19.53	19 Anson Winder, 2011-present 124		Most 30-Point Games	
Danny Ainge, 1977-81 118 2,2 Devin Durrant, 1978-80, 82-84 117 2,2 Tyler Haws, 2009-10, 12-present 131 2,5	167 20.91 285 19.53 545 19.4	19 Anson Winder, 2011-present 124 20 Terrell Lyday, 1999-01 66	100 0.8	Most 30-Point Games Rk Name, Years	
Danny Ainge, 1977-81 118 2,4 Devin Durrant, 1978-80, 82-84 117 2,2 Tyler Haws, 2009-10, 12-present 131 2,5 Kresimir Cosic, 1970-73 79 1,5 Michael Smith, 1983-84, 86-89 122 2,3	467 20.91 285 19.53 545 19.4 513 19.2 319 19.0	19 Anson Winder, 2011-present 124 20 Terrell Lyday, 1999-01 66 21 Mekeli Wesley, 1997-01 115	100 0.8 99 1.5	Rk Name, Years 1 Jimmer Fredette, 2007-11	2
Danny Ainge, 1977-81 118 2,4 Devin Durrant, 1978-80, 82-84 117 2,2 Tyler Haws, 2009-10, 12-present 131 2,5 Kresimir Cosic, 1970-73 79 1,5 Michael Smith, 1983-84, 86-89 122 2,5 Bernie Fryer, 1970-72 55 1,6	467 20.91 285 19.53 545 19.4 513 19.2 319 19.0 030 18.73	19 Anson Winder, 2011-present 124 20 Terrell Lyday, 1999-01 66	100 0.8 99 1.5	Rk Name, Years Jimmer Fredette, 2007-11 Michael Smith, 1983-84, 86-89	2
Danny Ainge, 1977-81 118 2,4 Devin Durrant, 1978-80, 82-84 117 2,2 Tyler Haws, 2009-10, 12-present 131 2,5 Kresimir Cosic, 1970-73 79 1,5 Michael Smith, 1983-84, 86-89 122 2,5 Bernie Fryer, 1970-72 55 1,5 Jimmer Fredette, 2007-11 139 2,5	467 20.91 285 19.53 545 19.4 613 19.2 319 19.0 030 18.73 599 18.70	19 Anson Winder, 2011-present 124 20 Terrell Lyday, 1999-01 66 21 Mekeli Wesley, 1997-01 115 Steals Per Game	100 0.8 99 1.5 97 0.8	Rk Name, Years 1 Jimmer Fredette, 2007-11 2 Michael Smith, 1983-84, 86-89 Devin Durrant, 1978-80, 82-84	
Danny Ainge, 1977-81 118 2, Devin Durrant, 1978-80, 82-84 117 2, Tyler Haws, 2009-10, 12-present 131 2, Kresimir Cosic, 1970-73 79 1, Michael Smith, 1983-84, 86-89 122 2, Bernie Fryer, 1970-72 55 1, Jimmer Fredette, 2007-11 139 2, Terrell Lyday, 1999-01 66 1, 1	467 20.91 285 19.53 545 19.4 613 19.2 319 19.0 030 18.73 599 18.70 105 16.74	19 Anson Winder, 2011-present 124 20 Terrell Lyday, 1999-01 66 21 Mekeli Wesley, 1997-01 115 Steals Per Game Rk Name, Years G	100 0.8 99 1.5 97 0.8 Stl Avg	Rk Name, Years 1 Jimmer Fredette, 2007-11 2 Michael Smith, 1983-84, 86-89 Devin Durrant, 1978-80, 82-84 4 Tyler Haws, 2009-10, 12-present	
Danny Ainge, 1977-81 118 2, Devin Durrant, 1978-80, 82-84 117 2, Tyler Haws, 2009-10, 12-present 131 2, Kresimir Cosic, 1970-73 79 1, Michael Smith, 1983-84, 86-89 122 2, Bernie Fryer, 1970-72 55 1, Jimmer Fredette, 2007-11 139 2, Terrell Lyday, 1999-01 66 1, 1	467 20.91 285 19.53 545 19.4 613 19.2 319 19.0 030 18.73 599 18.70	19 Anson Winder, 2011-present 124 20 Terrell Lyday, 1999-01 66 21 Mekeli Wesley, 1997-01 115 Steals Per Game Rk Name, Years G 1 Jackson Emery, 2005-06, 08-11 133	100 0.8 99 1.5 97 0.8 Stl Avg 249 1.87	Rk Name, Years 1 Jimmer Fredette, 2007-11 2 Michael Smith, 1983-84, 86-89 Devin Durrant, 1978-80, 82-84 4 Tyler Haws, 2009-10, 12-present 5 Danny Ainge, 1977-81	
Danny Ainge, 1977-81 118 2,4 Devin Durrant, 1978-80, 82-84 117 2,2 Tyler Haws, 2009-10, 12-present 131 2,5 Kresimir Cosic, 1970-73 79 1,5 Michael Smith, 1983-84, 86-89 122 2,5 Bernie Fryer, 1970-72 55 1,0 Jimmer Fredette, 2007-11 139 2,5 Terrell Lyday, 1999-01 66 1,1 Dick Nemelka, 1963-66 78 1,2	467 20.91 285 19.53 545 19.4 613 19.2 319 19.0 030 18.73 599 18.70 105 16.74	19 Anson Winder, 2011-present 124 20 Terrell Lyday, 1999-01 66 21 Mekeli Wesley, 1997-01 115 Steals Per Game Rk Name, Years G 1 Jackson Emery, 2005-06, 08-11 133	100 0.8 99 1.5 97 0.8 Stl Avg	Rk Name, Years 1 Jimmer Fredette, 2007-11 2 Michael Smith, 1983-84, 86-89 Devin Durrant, 1978-80, 82-84 4 Tyler Haws, 2009-10, 12-present	-
Danny Ainge, 1977-81 118 2,4 Devin Durrant, 1978-80, 82-84 117 2,2 Tyler Haws, 2009-10, 12-present 131 2,5 Kresimir Cosic, 1970-73 79 1,5 Michael Smith, 1983-84, 86-89 122 2,5 Bernie Fryer, 1970-72 55 1,0 Jimmer Fredette, 2007-11 139 2,5 Terrell Lyday, 1999-01 66 1,1 Dick Nemelka, 1963-66 78 1,2	467 20.91 285 19.53 545 19.4 613 19.2 319 19.0 030 18.73 599 18.70 105 16.74	19 Anson Winder, 2011-present 124 20 Terrell Lyday, 1999-01 66 21 Mekeli Wesley, 1997-01 115 Steals Per Game Rk Name, Years G 1 Jackson Emery, 2005-06, 08-11 133 2 Matt Carlino, 2011-present 96 3 Danny Ainge, 1977-81 118 4 Kyle Collinsworth, 2010-11, 12-present 95	100 0.8 99 1.5 97 0.8 Stl Avg 249 1.87 161 1.677 195 1.652 146 1.54	Rk Name, Years 1 Jimmer Fredette, 2007-11 2 Michael Smith, 1983-84, 86-89	-
Danny Ainge, 1977-81 118 2.4 Devin Durrant, 1978-80, 82-84 117 2.5 Tyler Haws, 2009-10, 12-present 131 2.5 Kresimir Cosic, 1970-73 79 1.5 Michael Smitht, 1983-84, 86-89 122 2.5 Bernie Fryer, 1970-72 55 1.5 Jimmer Fredette, 2007-11 139 2.5 Terrell Lyday, 1999-01 66 1.1 Dick Nemelka, 1963-66 78 1.2 eld Goals Made	467 20.91 285 19.53 345 19.4 513 19.2 819 19.0 330 18.73 599 18.70 105 16.74 299 16.65	19 Anson Winder, 2011-present 124 20 Terrell Lyday, 1999-01 66 21 Mekeli Wesley, 1997-01 115 Steals Per Game Rk Name, Years G 1 Jackson Emery, 2005-06, 08-11 133 2 Matt Carlino, 2011-present 96 3 Danny Ainge, 1977-81 118 4 Kyle Collinsworth, 2010-11, 12-present 95 5 Terrell Lyday, 1999-01 66	100 0.8 99 1.5 97 0.8 Stl Avg 249 1.87 161 1.672 195 1.652 146 1.54 99 1.50	Rk Name, Years 1 Jimmer Fredette, 2007-11 2 Michael Smith, 1983-84, 86-89 Devin Durrant, 1978-80, 82-84 4 Tyler Haws, 2009-10, 12-present 5 Danny Ainge, 1977-81 6 Kresimir Cosic, 1970-73 7 Dick Nemelka, 1963-66 8 John Fairchild, 1963-65 9 Timo Saarelainen, 1980-85	
Danny Ainge, 1977-81 118 2,4 Devin Durrant, 1978-80, 82-84 117 2,2 Tyler Haws, 2009-10, 12-present 131 2,2 Kresimir Cosic, 1970-73 79 1,5 Michael Smith, 1983-84, 86-89 122 2,5 Bernie Fryer, 1970-72 55 1,6 Jimmer Fredette, 2007-11 139 2,5 Terrell Lyday, 1999-01 66 1,7 Dick Nemelka, 1963-66 78 1,2 eld Goals Made K Name, Years Danny Ainge, 1977-81	467 20.91 285 19.53 4545 19.4 513 19.2 319 19.0 330 18.73 399 18.70 105 16.74 299 16.65	19 Anson Winder, 2011-present 124 20 Terrell Lyday, 1999-01 66 21 Mekeli Wesley, 1997-01 115 Steals Per Game Rk Name, Years 1 Jackson Emery, 2005-06, 08-11 133 2 Matt Carlino, 2011-present 96 3 Danny Ainge, 1977-81 118 4 Kyle Collinsworth, 2010-11, 12-present 95 5 Terrell Lyday, 1999-01 66 6 Mike Hall, 2003-05 60	100 0.8 99 1.5 97 0.8 Stl Avg 249 1.87 161 1.677 195 1.652 499 1.50 89 1.48	Rk Name, Years 1 Jimmer Fredette, 2007-11 2 Michael Smith, 1983-84, 86-89 Devin Durrant, 1978-80, 82-84 4 Tyler Haws, 2009-10, 12-present 5 Danny Ainge, 1977-81 6 Kresimir Cosic, 1970-73 7 Dick Nemelka, 1963-66 8 John Fairchild, 1963-65 9 Timo Saarelainen, 1980-85 10 Russell Larson, 1991-95	-
Danny Ainge, 1977-81 118 2,2 Devin Durrant, 1978-80, 82-84 117 2,2 Tyler Haws, 2009-10, 12-present 131 2,4 Kresimir Cosic, 1970-73 79 1,5 Michael Smith, 1983-84, 86-89 122 2,3 Bernie Fryer, 1970-72 55 1,6 Jimmer Fredettle, 2007-11 139 2,5 Terrell Lyday, 1999-01 66 1,1 Dick Nemelka, 1963-66 78 1,2 eld Goals Made **Name, Years** Danny Ainge, 1977-81 Michael Smith, 1983-84, 86-89	467 20.91 285 19.53 545 19.4 113 19.2 119 19.0 030 18.73 199 18.70 105 16.74 299 16.65 FG 987 886	19 Anson Winder, 2011-present 124 20 Terrell Lyday, 1999-01 66 21 Mekeli Wesley, 1997-01 115 Steals Per Game Rk Name, Years G 1 Jackson Emery, 2005-06, 08-11 133 2 Matt Carlino, 2011-present 96 3 Danny Ainge, 1977-81 118 4 Kyle Collinsworth, 2010-11, 12-present 95 5 Terrell Lyday, 1999-01 66 6 Mike Hall, 2003-05 60 7 Marty Haws, 1986-90 123	100 0.8 99 1.5 97 0.8 Sti Avg 249 1.87 161 1.677 195 1.652 146 1.54 99 1.50 89 1.48 182 1.48	Rk Name, Years 1 Jimmer Fredette, 2007-11 2 Michael Smith, 1983-84, 86-89 Devin Durrant, 1978-80, 82-84 4 Tyler Haws, 2009-10, 12-present 5 Danny Ainge, 1977-81 6 Kresimir Cosic, 1970-73 7 Dick Nemelka, 1963-66 8 John Fairchild, 1963-65 9 Timo Saarelainen, 1980-85 10 Russell Larson, 1991-95 Ken Roberts, 1990-91, 93-96	-
Danny Ainge, 1977-81 118 2.4 Devin Durrant, 1978-80, 82-84 117 2.5 Tyler Haws, 2009-10, 12-present 13 2.5 Kresimir Cosic, 1970-73 79 1.5 Michael Smith, 1983-84, 86-89 122 2.5 Bernie Fryer, 1970-72 55 1.5 Jimmer Fredette, 2007-11 139 2.5 Terrell Lyday, 1999-01 66 1.1 Dick Nemelka, 1963-66 78 1.2 eld Goals Made I Name, Years Danny Ainge, 1977-81 Michael Smith, 1983-84, 86-89 Tyler Haws, 2009-10, 12-present	467 20.91 285 19.53 445 19.4 513 19.2 819 19.0 330 18.73 599 18.70 005 16.74 299 16.65 FG 987 886 854	19 Anson Winder, 2011-present 124 20 Terrell Lyday, 1999-01 66 21 Mekeli Wesley, 1997-01 115 Steals Per Game Rk Name, Years G 1 Jackson Emery, 2005-06, 08-11 133 2 Matt Carlino, 2011-present 96 3 Danny Ainge, 1977-81 118 4 Kyle Collinsworth, 2010-11, 12-present 95 5 Terrell Lyday, 1999-01 66 66 Mike Hall, 2003-05 60 7 Marty Haws, 1986-90 123 8 Robble Reid, 1993-95 64	100 0.8 99 1.5 97 0.8 Sti Avg 249 1.87 161 1.677 195 1.652 146 1.54 99 1.50 89 1.48 94 1.47	Rk Name, Years 1 Jimmer Fredette, 2007-11 2 Michael Smith, 1983-84, 86-89 Devin Durrant, 1978-80, 82-84 4 Tyler Haws, 2009-10, 12-present 5 Danny Ainge, 1977-81 6 Kresimir Cosic, 1970-73 7 Dick Nemelka, 1963-66 8 John Fairchild, 1963-65 9 Timo Saarelainen, 1980-85 10 Russell Larson, 1991-95 Ken Roberts, 1990-91, 93-96 Mekell Wesley, 1997-01	
Danny Ainge, 1977-81 118 2,4 Devin Durrant, 1978-80, 82-84 117 2,2 Tyler Haws, 2009-10, 12-present 13 2,5 Kresimir Cosic, 1970-73 79 1,5 Michael Smith, 1983-84, 86-89 122 2,5 Bernie Fryer, 1970-72 55 1,6 Jimmer Fredette, 2007-11 139 2,5 Terrell Lyday, 1999-01 66 1,1 Dick Nemelka, 1963-66 78 1,2 eld Goals Made I. Name, Years Danny Ainge, 1977-81 Michael Smith, 1983-84, 86-89 Tyler Haws, 2009-10, 12-present Jimmer Fredette, 2007-11	167 20.91 185 19.53 1945 19.4 131 19.0 130 19.0 130 18.73 139 19.0 130 18.73 130 18.74 140 18.74 150	19 Anson Winder, 2011-present 124 20 Terrell Lyday, 1999-01 66 21 Mekeli Wesley, 1997-01 115 Steals Per Game Rk Name, Years G 1 Jackson Emery, 2005-06, 08-11 133 2 Matt Carlino, 2011-present 96 3 Danny Ainge, 1977-81 118 4 Kyle Collinsworth, 2010-11, 12-present 95 5 Terrell Lyday, 1999-01 66 6 Mike Hall, 2003-05 60 7 Marty Haws, 1986-90 123 8 Robbie Reid, 1993-95 64 9 Rafael Araujo, 2002-04 62	100 0.8 99 1.5 97 0.8 Stl Avg 249 1.87 161 1.677 195 1.652 499 1.50 89 1.48 182 1.48 94 1.47 88 1.42	Rk Name, Years 1 Jimmer Fredette, 2007-11 2 Michael Smith, 1983-84, 86-89 Devin Durrant, 1978-80, 82-84 4 Tyler Haws, 2009-10, 12-present 5 Danny Ainge, 1977-81 6 Kresimir Cosic, 1970-73 7 Dick Nemelka, 1963-66 8 John Fairchild, 1963-65 9 Timo Saarelainen, 1980-85 10 Russell Larson, 1991-95 Ken Roberts, 1990-91, 93-96	
Danny Ainge, 1977-81 118 2,4 Devin Durrant, 1978-80, 82-84 117 2,2 Tyler Haws, 2009-10, 12-present 13 2,5 Kresimir Cosic, 1970-73 79 1,5 Michael Smith, 1983-84, 86-89 122 2,5 Bernie Fryer, 1970-72 55 1,6 Jimmer Fredette, 2007-11 139 2,5 Terrell Lyday, 1999-01 66 1,1 Dick Nemelka, 1963-66 78 1,2 eld Goals Made I. Name, Years Danny Ainge, 1977-81 Michael Smith, 1983-84, 86-89 Tyler Haws, 2009-10, 12-present Jimmer Fredette, 2007-11	467 20.91 285 19.53 445 19.4 513 19.2 819 19.0 330 18.73 599 18.70 005 16.74 299 16.65 FG 987 886 854	19 Anson Winder, 2011-present 124 20 Terrell Lyday, 1999-01 66 21 Mekeli Wesley, 1997-01 115 Steals Per Game Rk Name, Years G 1 Jackson Emery, 2005-06, 08-11 133 2 Matt Carlino, 2011-present 96 3 Danny Ainge, 1977-81 118 4 Kyle Collinsworth, 2010-11, 12-present 95 5 Terrell Lyday, 1999-01 66 6 Mike Hall, 2003-05 60 7 Marty Haws, 1986-90 123 8 Robbie Reid, 1993-95 64 9 Rafael Araujo, 2002-04 62 10 Jonathan Tavermari, 2006-10 132	100 0.8 99 1.5 97 0.8 Stl Avg 249 1.87 161 1.677 195 1.652 146 1.54 99 1.50 98 1.48 94 1.47 88 1.42 165 1.25	Rk Name, Years 1 Jimmer Fredette, 2007-11 2 Michael Smith, 1983-84, 86-89 Devin Durrant, 1978-80, 82-84 4 Tyler Haws, 2009-10, 12-present 5 Danny Ainge, 1977-81 6 Kresimir Cosic, 1970-73 7 Dick Nemelka, 1963-66 8 John Fairchild, 1963-65 9 Timo Saarelainen, 1980-85 10 Russell Larson, 1991-95 Ken Roberts, 1990-91, 93-96 Mekeli Wesley, 1997-01 Consecutive Games in Double Figures	
Danny Ainge, 1977-81 118 2.4 Devin Durrant, 1978-80, 82-84 117 2.5 If yler Haws, 2009-10, 12-present 13 2.5 Kresimir Cosic, 1970-73 79 1.5 Michael Smitht, 1983-84, 86-89 122 2.5 Bernie Fryer, 1970-72 55 1.5 Jimmer Fredette, 2007-11 139 2.5 Terrell Lyday, 1999-01 66 1.1 Dick Nemelka, 1963-66 78 1.2 eld Goals Made K Name, Years Danny Ainge, 1977-81 Michael Smitht, 1983-84, 86-89 Tyler Haws, 2009-10, 12-present Jimmer Fredette, 2007-11 Devin Durrant, 1978-80, 82-84	167 20.91 185 19.53 1945 19.4 131 19.0 130 19.0 130 18.73 139 19.0 130 18.73 130 18.74 140 18.74 150	19 Anson Winder, 2011-present 124 20 Terrell Lyday, 1999-01 66 21 Mekeli Wesley, 1997-01 115 Steals Per Game Rk Name, Years G 1 Jackson Emery, 2005-06, 08-11 133 2 Matt Carlino, 2011-present 96 3 Danny Ainge, 1977-81 118 4 Kyte Collinsworth, 2010-11, 12-present 95 5 Terrell Lyday, 1999-01 60 6 Mike Hall, 2003-05 60 7 Marty Haws, 1986-90 123 8 Robbie Reid, 1993-95 64 9 Rafael Araujo, 2002-04 62 10 Jonathan Tavermari, 2006-10 132	100 0.8 99 1.5 97 0.8 Stl Avg 249 1.87 161 1.677 195 1.652 146 1.54 99 1.50 98 1.48 94 1.47 88 1.42 165 1.25	Rk Name, Years 1 Jimmer Fredette, 2007-11 2 Michael Smith, 1983-84, 86-89 Devin Durrant, 1978-80, 82-84 4 Tyler Haws, 2009-10, 12-present 5 Danny Ainge, 1977-81 6 Kresimir Cosic, 1970-73 7 Dick Nemelka, 1963-66 8 John Fairchild, 1963-65 9 Timo Saarelainen, 1980-85 10 Russell Larson, 1991-95 Ken Roberts, 1990-91, 93-96 Mekell Wesley, 1997-01	P
Danny Ainge, 1977-81 118 2, 2 Devin Durrant, 1978-80, 82-84 117 2, 2 Fyler Haws, 2009-10, 12-present 131 2, 2 Kresimir Cosic, 1970-73 79 1, 2 Kresimir Cosic, 1970-73 79 1, 3 Michael Smith, 1983-84, 86-89 122 2, 3 Bernie Fryer, 1970-72 55 1, 4 Jimmer Fredette, 2007-11 139 2, 5 Terrell Lyday, 1999-01 66 1, 1 Dick Nemelka, 1963-66 78 1, 2 eld Goals Made K Name, Years Danny Ainge, 1977-81 Michael Smith, 1983-84, 86-89 Tyler Haws, 2009-10, 12-present Jimmer Fredette, 2007-11 Devin Durrant, 1978-80, 82-84	167 20.91 185 19.53 345 19.4 1613 19.2 1819 19.0 1930 18.73 199 18.70 105 16.74 199 16.65 FG 987 886 854 832	19 Anson Winder, 2011-present 124 20 Terrell Lyday, 1999-01 66 21 Mekeli Wesley, 1997-01 115 Steals Per Game Rk Name, Years G 1 Jackson Emery, 2005-06, 08-11 133 2 Matt Carlino, 2011-present 96 3 Danny Ainge, 1977-81 118 4 Kyle Collinsworth, 2010-11, 12-present 95 5 Terrell Lyday, 1999-01 66 6 Mike Hall, 2003-05 60 7 Marty Haws, 1986-90 123 8 Robbie Reid, 1993-95 64 9 Rafael Araujo, 2002-04 62 10 Jonathan Tavermari, 2006-10 132 11 Brett Applegate, 1982-84 60 12 Scott Sinek, 1981-85 115 3 Jimmer Fredettle, 2007-11 139	100 0.8 99 1.5 97 0.8 Stl Avg 249 1.87 161 1.677 195 1.652 146 1.54 99 1.50 98 1.48 142 1.47 165 1.25 74 1.23 140 1.22 167 1.20	Rk Name, Years 1 Jimmer Fredette, 2007-11 2 Michael Smith, 1983-84, 86-89 Devin Durrant, 1978-80, 82-84 4 Tyler Haws, 2009-10, 12-present 5 Danny Ainge, 1977-81 6 Kresimir Cosic, 1970-73 7 Dick Nemelka, 1963-66 8 John Fairchild, 1963-65 9 Timo Saarelainen, 1980-85 10 Russell Larson, 1991-95 Ken Roberts, 1990-91, 93-96 Mekeli Wesley, 1997-01 Consecutive Games in Double Figures Rk Name, Years 1 Danny Ainge, 12/13/77 to 3/21/81 2 Michael Smith, 1/10/87 to 3/10/89	P 1
Danny Ainge, 1977-81 118 2.4 Devin Durrant, 1978-80, 82-84 117 2.5 Tyler Haws, 2009-10, 12-present 13 2.5 Kresimir Cosic, 1970-73 79 1.5 Michael Smitht, 1983-84, 86-89 122 2.5 Bernie Fryer, 1970-72 55 1.5 Jimmer Fredette, 2007-11 139 2.5 Terrell Lyday, 1999-01 66 1.1 Dick Nemelka, 1963-66 78 1.2 eld Goals Made K Name, Years Danny Ainge, 1977-81 Michael Smitht, 1983-84, 86-89 Tyler Haws, 2009-10, 12-present Jimmer Fredette, 2007-11 Devin Durrant, 1978-80, 82-84 eld Goal Attempts K Name, Years	167 20.91 282 19.93 365 19.4 513 19.2 519 19.0 519 19.0 509 18.70 105 16.74 299 16.65 FG 886 886 838 832	19 Anson Winder, 2011-present 124	100 0.8 99 1.5 97 0.8 Stl Avg 249 1.87 161 1.677 195 1.652 146 1.54 99 1.50 89 1.48 94 1.47 88 1.42 165 1.25 74 1.23 140 1.22 167 1.20 102 1.20	Rk Name, Years 1 Jimmer Fredette, 2007-11 2 Michael Smith, 1983-84, 86-89 Devin Durrant, 1978-80, 82-84 4 Tyler Haws, 2009-10, 12-present 5 Danny Ainge, 1977-81 6 Kresimir Cosic, 1970-73 7 Dick Nemelka, 1963-66 8 John Fairchild, 1963-65 9 Timo Saarelainen, 1980-85 10 Russell Larson, 1991-95 Ken Roberts, 1990-91, 93-96 Mekeli Wesley, 1997-01 Consecutive Games in Double Figures Rk Name, Years 1 Danny Ainge, 12/13/77 to 3/10/89 3 Tyler Haws, 1/26/13 to 12/20/14	P 1
Danny Ainge, 1977-81 118 2,2 Devin Durrant, 1978-80, 82-84 117 2,2 Tyler Haws, 2009-10, 12-present 13 2,2 Kresimir Cosic, 1970-73 79 1,5 Michael Smith, 1983-84, 86-89 122 2,5 Bernie Fryer, 1970-72 55 1,0 Jimmer Fredette, 2007-11 139 2,5 Terrell Lyday, 1999-01 66 1,1 Dick Nemelka, 1963-66 78 1,2 eld Goals Made I Name, Years Danny Ainge, 1977-81 Jimmer Fredette, 2007-11 Devin Durrant, 1978-80, 82-84 eld Goal Attempts I Name, Years Danny Ainge, 1977-81	167 20.91 187 20.91 187 19.53 187 19.53 187 19.2 187 19.2 18	19 Anson Winder, 2011-present 124 20 Terrell Lyday, 1999-01 66 21 Mekeli Wesley, 1997-01 115 Steals Per Game Rk Name, Years G 1 Jackson Emery, 2005-06, 08-11 133 2 Matt Carlino, 2011-present 96 3 Danny Ainge, 1977-81 118 4 Kyle Collinsworth, 2010-11, 12-present 96 5 Terrell Lyday, 1999-01 66 6 Mike Hall, 2003-05 60 7 Marty Haws, 1986-90 123 8 Robbie Reid, 1993-95 64 9 Rafael Araujo, 2002-04 62 10 Jonathan Tavermari, 2006-10 132 11 Brett Applegate, 1982-84 60 12 Scott Sinek, 1981-85 115 13 Jimmer Fredette, 2007-11 139 14 Justin Weidauer, 1991-92, 95-98 85 15 Michael Vranes, 1996-97, 98-90 63	100 0.8 99 1.5 97 0.8 Stl Avg 249 1.87 161 1.677 195 1.652 146 1.54 99 1.50 89 1.48 182 1.48 94 1.47 78 1.25 74 1.23 167 1.20 107 1.20 71 1.13	Rk Name, Years 1	P 11
Danny Ainge, 1977-81 118 2,2 Devin Durrant, 1978-80, 82-84 117 2,2 Tyler Haws, 2009-10, 12-present 13 2,2 Kresimir Cosic, 1970-73 79 1,5 Michael Smith, 1983-84, 86-89 122 2,5 Bernie Fryer, 1970-72 55 1,6 Jimmer Fredette, 2007-11 139 2,5 Terrell Lyday, 1999-01 66 1,7 Dick Nemelka, 1963-66 78 1,2 eld Goals Made I Name, Years Danny Ainge, 1977-81 Michael Smith, 1983-84, 86-89 Tyler Haws, 2009-10, 12-present Jimmer Fredette, 2007-11 Devin Durrant, 1978-80, 82-84 eld Goal Attempts I Name, Years Danny Ainge, 1977-81 Jimmer Fredette, 2007-11 Jewin Durrant, 1978-80, 82-84	167 20.91 185 19.53 345 19.4 1613 19.2 1819 19.0 190 18.70 105 16.74 199 16.65 FG 987 886 854 838 832	19 Anson Winder, 2011-present 124 20 Terrell Lyday, 1999-01 66 21 Mekeli Wesley, 1997-01 115 Steals Per Game Rk Name, Years G 1 Jackson Emery, 2005-06, 08-11 133 2 Matt Carlino, 2011-present 96 3 Danny Ainge, 1977-81 118 4 Kyle Collinsworth, 2010-11, 12-present 95 5 Terrell Lyday, 1999-01 66 6 Mike Hall, 2003-05 60 7 Marty Haws, 1986-90 123 8 Robbie Reid, 1993-95 64 9 Rafael Araujo, 2002-04 62 10 Jonathan Tavermari, 2006-10 132 11 Brett Applegate, 1982-84 60 2 Scott Sinek, 1981-85 115 3 Jimmer Fredette, 2007-11 139 14 Justin Weidauer, 1991-92, 95-98 85 15 Michael Vranes, 1996-97, 98-00 63 16 Nathan Call, 1986-88, 90-92 129	100 0.8 99 1.5 97 0.8 Stl Avg 249 1.87 1.651 1.652 146 1.54 99 1.50 98 1.48 182 1.48 94 1.47 165 1.25 74 1.23 140 1.22 167 1.20 102 1.20 71 1.13 138 1.07	Rk Name, Years 1 Jimmer Fredette, 2007-11 2 Michael Smith, 1983-84, 86-89 Devin Durrant, 1978-80, 82-84 4 Tyler Haws, 2009-10, 12-present 5 Danny Ainge, 1977-81 6 Kresimir Cosic, 1970-73 7 Dick Nemelka, 1963-66 8 John Fairchild, 1963-65 9 Timo Saarelainen, 1980-85 10 Russell Larson, 1991-95 Ken Roberts, 1990-91, 93-96 Mekeli Wesley, 1997-01 Consecutive Games in Double Figures Rk Name, Years 1 Danny Ainge, 12/13/77 to 3/21/81 2 Michael Smith, 1/10/87 to 3/10/89 3 Tyler Haws, 1/26/13 to 12/20/14 4 Devin Durrant, 11/26/82 to 2/16/84 5 Jeff Chatman, 1/24/87 to 3/19/88	P 11
Danny Ainge, 1977-81 118 2.4 Devin Durrant, 1978-80, 82-84 117 2.5 Tyler Haws, 2009-10, 12-present 31 2.5 Kresimir Cosic, 1970-73 79 1.5 Michael Smith, 1983-84, 86-89 122 2.5 Bernie Fryer, 1970-72 55 1.6 Jimmer Fredette, 2007-11 139 2.5 Terrell Lyday, 1999-01 66 1.1 Dick Nemelka, 1963-66 78 1.2 eld Goals Made Name, Years Danny Ainge, 1977-81 Michael Smith, 1983-84, 86-89 Tyler Haws, 2009-10, 12-present Jimmer Fredette, 2007-11 Devin Durrant, 1978-80, 82-84 eld Goal Attempts Name, Years Danny Ainge, 1977-81 Jimmer Fredette, 2007-11 Tyler Haws, 2009-10, 12-present Jammer Fredette, 2007-11 Tyler Haws, 2009-10, 12-present	167 20.91 283 19.93 167 19.0 187	19 Anson Winder, 2011-present 124 20 Terrell Lyday, 1999-01 66 21 Mekeli Wesley, 1997-01 115 Steals Per Game Rk Name, Years G Jackson Emery, 2005-06, 08-11 133 2 Matt Carlino, 2011-present 96 3 Danny Ainge, 1977-81 118 4 Kyle Collinsworth, 2010-11, 12-present 95 5 Terrell Lyday, 1999-01 66 Mike Hall, 2003-05 60 Mirty Haws, 1986-90 123 8 Robbie Reid, 1993-95 64 9 Rafael Araujo, 2002-04 62 10 Jonathan Tavermari, 2006-10 132 11 Brett Applegate, 1982-84 60 12 Scott Sinek, 1981-85 115 3 Jimmer Fredette, 2007-11 139 14 Justin Weidauer, 1991-92, 95-98 85 15 Michael Vranes, 1996-87, 99-00 63 16 Nathan Call, 1986-88, 90-92 129 17 Kevin Woodberry, 2002-04 62	100 0.8 99 1.5 97 0.8 Stl Avg 249 1.87 161 1.677 195 1.652 146 1.54 99 1.50 89 1.48 94 1.47 88 1.42 165 1.25 74 1.23 140 1.22 102 1.20 71 1.13 138 1.07 65 1.05	Rk Name, Years 1 Jimmer Fredette, 2007-11 2 Michael Smith, 1983-84, 86-89 Devin Durrant, 1978-80, 82-84 4 Tyler Haws, 2009-10, 12-present 5 Danny Ainge, 1977-81 6 Kresimir Cosic, 1970-73 7 Dick Nemelka, 1963-66 8 John Fairchild, 1963-65 9 Timo Saarelainen, 1980-85 10 Russell Larson, 1991-95 Ken Roberts, 1990-91, 93-96 Mekeli Wesley, 1997-01 Consecutive Games in Double Figures Rk Name, Years 1 Danny Ainge, 12/13/77 to 3/21/81 2 Michael Smith, 1/10/87 to 3/10/89 3 Tyler Haws, 1/26/13 to 12/20/14 4 Devin Durrant, 11/26/82 to 2/16/84 5 Jeff Chatman, 1/24/87 to 3/19/88 Russell Larson, 12/10/93 to 11/9/95	P 1 1 1 1 1 1 1 1 1 1 1 1 1 1 1 1 1 1 1
Danny Ainge, 1977-81 118 2,2 Devin Durrant, 1978-80, 82-84 117 2,2 Tyler Haws, 2009-10, 12-present 31 2,2 Kresimir Cosic, 1970-73 79 1,5 Michael Smith, 1983-84, 86-89 122 2,5 Bernie Fryer, 1970-72 55 1,0 Jimmer Fredette, 2007-11 139 2,5 Terrell Lyday, 1999-01 66 1,1 Dick Nemelka, 1963-66 78 1,2 eld Goals Made I Name, Years Danny Ainge, 1977-81 Michael Smith, 1983-84, 86-89 Tyler Haws, 2009-10, 12-present Jimmer Fredette, 2007-11 Devin Durrant, 1978-80, 82-84 eld Goal Attempts I Name, Years Danny Ainge, 1977-81 Jimmer Fredette, 2007-11 Tyler Haws, 2009-10, 12-present Jimmer Fredette, 2007-11 Tyler Haws, 2009-10, 12-present Jimmer Fredette, 2007-11 Tyler Haws, 2009-10, 12-present Michael Smith, 1983-84, 86-89	167 20.91 285 19.53 285 19.4 286 19.4 287 19.2 287 19.2 288 19.2 289 18.70 299 16.65 FG 987 886 854 838 832 FG 1.875 1.883 1.788 1.749	19 Anson Winder, 2011-present 124 20 Terrell Lyday, 1999-01 66 21 Mekeli Wesley, 1997-01 115 Steals Per Game Rk Name, Years G 1 Jackson Emery, 2005-06, 08-11 133 2 Matt Carlino, 2011-present 96 3 Danny Ainge, 1977-81 118 4 Kyle Collinsworth, 2010-11, 12-present 95 5 Terrell Lyday, 1999-01 66 Mike Hall, 2003-05 60 6 Mike Hall, 2003-05 60 7 Marty Haws, 1986-90 123 8 Robbie Reid, 1993-95 64 9 Rafael Araujo, 2002-04 62 10 Jonathan Tavernari, 2006-10 132 11 Brett Applegate, 1982-84 60 12 Scott Sinek, 1981-85 115 3 Jimmer Fredette, 2007-11 139 14 Justin Weidauer, 1991-92, 95-98 85 15 Michael Vranes, 1996-87, 99-00 63 16 Rathan Call, 1986-88, 90-92 129 17 Kevin Woodberry, 2002-04 62	100 0.8 99 1.5 97 0.8 Sti Avg 249 1.87 161 1.677 195 1.652 146 1.54 99 1.50 89 1.48 94 1.47 88 1.42 165 1.25 74 1.23 140 1.22 102 1.20 71 1.13 138 1.07 65 1.05 61 1.034	Rk Name, Years 1 Jimmer Fredette, 2007-11 2 Michael Smith, 1983-84, 86-89 Devin Durrant, 1978-80, 82-84 4 Tyler Haws, 2009-10, 12-present 5 Danny Ainge, 1977-81 6 Kresimir Cosic, 1970-73 7 Dick Nemelka, 1963-66 8 John Fairchild, 1963-65 9 Timo Saarelainen, 1980-85 10 Russell Larson, 1991-95 Ken Roberts, 1990-91, 93-96 Mekeil Wesley, 1997-01 Consecutive Games in Double Figures Rk Name, Years 1 Danny Ainge, 12/13/77 to 3/21/81 2 Michael Smith, 1/10/87 to 3/10/89 3 Tyler Haws, 1/26/13 to 12/20/14 4 Devin Durrant, 11/26/82 to 2/16/84 5 Jeff Chatman, 1/24/87 to 3/19/88 Russell Larson, 12/10/93 to 1/9/95 7 Jimmer Fredette, 3/6/10 to 3/24/11	PP 11 1 1 1 1 1 1 1 1 1 1 1 1 1 1 1 1 1
Danny Ainge, 1977-81 118 2.4 Devin Durrant, 1978-80, 82-84 117 2.5 Tyler Haws, 2009-10, 12-present 31 2.5 Kresimir Cosic, 1970-73 79 1.5 Michael Smith, 1983-84, 86-89 122 2.5 Bernie Fryer, 1970-72 55 1.6 Jimmer Fredette, 2007-11 139 2.5 Terrell Lyday, 1999-01 66 1.1 Dick Nemelka, 1963-66 78 1.2 eld Goals Made I Name, Years Danny Ainge, 1977-81 Michael Smith, 1983-84, 86-89 Tyler Haws, 2009-10, 12-present Jimmer Fredette, 2007-11 Devin Durrant, 1978-80, 82-84 eld Goal Attempts I Name, Years Danny Ainge, 1977-81 Jimmer Fredette, 2007-11 Jimmer Fredette, 2007-11 Tyler Haws, 2009-10, 12-present	167 20.91 283 19.93 167 19.0 187	19 Anson Winder, 2011-present 124 20 Terrell Lyday, 1999-01 66 21 Mekeli Wesley, 1997-01 115 Steals Per Game Rk Name, Years G 1 Jackson Emery, 2005-06, 08-11 133 2 Matt Carlino, 2011-present 96 3 Danny Ainge, 1977-81 118 4 Kyle Collinsworth, 2010-11, 12-present 95 5 Terrell Lyday, 1999-01 66 Mike Hall, 2003-05 60 7 Marty Haws, 1986-90 123 8 Robble Reid, 1993-95 64 9 Rafael Araujo, 2002-04 62 10 Jonathan Tavermari, 2006-10 132 11 Brett Applegate, 1982-84 60 22 Soott Sinek, 1981-85 115 3 Jimmer Fredette, 2007-11 139 14 Justin Wickauer, 1991-92, 95-98 85 5 Michael Vranes, 1996-97, 98-00 63 16 Nathan Call, 1986-88, 90-92 129 17 Kevin Woodberry, 2002-04 62 18 Kevin Santiago, 1988-90 59 19 Matt Montague, 1996-97, 99-02 122	100 0.8 99 1.5 97 0.8 Stl Avg 249 1.87 1.61 1.677 195 1.652 146 1.54 99 1.50 89 1.48 182 1.48 94 1.47 165 1.25 74 1.23 140 1.22 167 1.20 102 1.20 71 1.13 138 1.07 65 1.054 61 1.034 124 1.0164	Rk Name, Years 1	PP 11 1 2 4 4 4 4 4 4 4 4 4 4 4 4 4 4 4 4
Danny Ainge, 1977-81 118 2.4 Devin Durrant, 1978-80, 82-84 117 2.5 Tyler Haws, 2009-10, 12-present 31 2.5 Kresimir Cosic, 1970-73 79 1.5 Michael Smith, 1983-84, 86-89 122 2.5 Bernie Fryer, 1970-72 55 1.6 Jimmer Fredette, 2007-11 139 2.5 Terrell Lyday, 1999-01 66 1.1 Dick Nemelka, 1963-66 78 1.2 eld Goals Made Name, Years Danny Ainge, 1977-81 Michael Smith, 1983-84, 86-89 Tyler Haws, 2009-10, 12-present Jimmer Fredette, 2007-11 Devin Durrant, 1978-80, 82-84 eld Goal Attempts Name, Years Danny Ainge, 1977-81 Jimmer Fredette, 2007-11 Tyler Haws, 2009-10, 12-present Jimmer Fredette, 2007-11 Tyler Haws, 2009-10, 12-present Michael Smith, 1983-84, 86-89 Devin Durrant, 1978-80, 82-84	167 20.91 285 19.53 285 19.4 286 19.4 287 19.2 287 19.2 288 19.2 289 18.70 299 16.65 FG 987 886 854 838 832 FG 1.875 1.883 1.788 1.749	19 Anson Winder, 2011-present 124 20 Terrell Lyday, 1999-01 66 21 Mekeli Wesley, 1997-01 115	100 0.8 99 1.5 97 0.8 Sti Avg 249 1.87 161 1.677 195 1.652 146 1.54 99 1.50 89 1.48 94 1.47 88 1.42 165 1.25 74 1.23 140 1.22 102 1.20 71 1.13 138 1.07 65 1.05 61 1.034	Rk Name, Years 1 Jimmer Fredette, 2007-11 2 Michael Smith, 1983-84, 86-89 Devin Durrant, 1978-80, 82-84 4 Tyler Haws, 2009-10, 12-present 5 Danny Ainge, 1977-81 6 Kresimir Cosic, 1970-73 7 Dick Nemelka, 1963-66 8 John Fairchild, 1963-65 9 Timo Saarelainen, 1980-85 10 Russell Larson, 1991-95 Ken Roberts, 1990-91, 93-96 Mekeil Wesley, 1997-01 Consecutive Games in Double Figures Rk Name, Years 1 Danny Ainge, 12/13/77 to 3/21/81 2 Michael Smith, 1/10/87 to 3/10/89 3 Tyler Haws, 1/26/13 to 12/20/14 4 Devin Durrant, 11/26/82 to 2/16/84 5 Jeff Chatman, 1/24/87 to 3/19/88 Russell Larson, 12/10/93 to 1/9/95 7 Jimmer Fredette, 3/6/10 to 3/24/11	PP 11
Danny Ainge, 1977-81 118 2,2 Devin Durrant, 1978-80, 82-84 117 2,2 Tyler Haws, 2009-10, 12-present 31 2,2 Kresimir Cosic, 1970-73 79 1,5 Michael Smith, 1983-84, 86-89 122 2,5 Bernie Fryer, 1970-72 55 1,6 Jimmer Fredette, 2007-11 139 2,5 Terrell Lyday, 1999-01 66 1,1 Dick Nemelka, 1963-66 78 1,2 eld Goals Made I. Name, Years Danny Ainge, 1977-81 Michael Smith, 1983-84, 86-89 Tyler Haws, 2009-10, 12-present Jimmer Fredette, 2007-11 Devin Durrant, 1978-80, 82-84 eld Goal Attempts I. Name, Years Danny Ainge, 1977-81 Jimmer Fredette, 2007-11 Tyler Haws, 2009-10, 12-present Michael Smith, 1983-84, 86-89 Devin Durrant, 1978-80, 82-84 eld Haws, 2009-10, 12-present Michael Smith, 1983-84, 86-89 Devin Durrant, 1978-80, 82-84	167 20.91 185 19.53 345 19.4 1613 19.2 1819 19.0 105 16.74 109 16.65 FG 987 886 836 838 832 FG 1.875 1,843 1,788 1,788 1,788 1,788	19 Anson Winder, 2011-present 124 20 Terrell Lyday, 1999-01 66 21 Mekeli Wesley, 1997-01 115 Steals Per Game Rk Name, Years G 1 Jackson Emery, 2005-06, 08-11 133 2 Matt Carlino, 2011-present 96 3 Danny Ainge, 1977-81 118 4 Kyle Collinsworth, 2010-11, 12-present 95 5 Terrell Lyday, 1999-01 66 6 Mike Hall, 2003-05 60 7 Marty Haws, 1986-90 123 8 Robble Reid, 1993-95 64 9 Rafael Araujo, 2002-04 62 10 Jonathan Tavermari, 2006-10 132 11 Brett Applegate, 1982-84 60 12 Soott Sinek, 1981-85 115 13 Jimmer Fredette, 2007-11 139 14 Justin Weidauer, 1991-92, 95-98 85 15 Michael Vranes, 1996-97, 98-00 63 16 Nathan Call, 1986-88, 90-92 129 17 Kevin Woodberry, 2002-04 62 18 Kevin Santiago, 1988-90 59 19 Matt Montaque, 1996-97, 99-02 122 20 Russell Larson, 1991-95 129 21 Tyler Haws, 2009-10, 12-present 131	100 0.8 99 1.5 97 0.8 Sti Avg 249 1.87 161 1.677 195 1.652 146 1.54 99 1.50 89 1.48 142 1.23 140 1.22 167 1.20 71 1.13 138 1.07 65 1.05 61 1.034 124 1.0164 131 1.0155	Rk Name, Years 1 Jimmer Fredette, 2007-11 2 Michael Smith, 1983-84, 86-89 Devin Durrant, 1978-80, 82-84 4 Tyler Haws, 2009-10, 12-present 5 Danny Ainge, 1977-81 6 Kresimir Cosic, 1970-73 7 Dick Nemelka, 1963-66 8 John Fairchild, 1963-65 9 Timo Saarelainen, 1980-85 10 Russell Larson, 1991-95 Ken Roberts, 1990-91, 93-96 Mekeli Wesley, 1997-01 Consecutive Games in Double Figures Rk Name, Years 1 Danny Ainge, 12/13/77 to 3/21/81 2 Michael Smith, 1/10/87 to 3/10/89 3 Tyler Haws, 1/26/13 to 12/20/14 4 Devin Durrant, 11/26/82 to 2/16/84 5 Jeff Chatman, 1/24/87 to 3/19/88 Russell Larson, 12/10/93 to 1/9/95 7 Jimmer Fredette, 3/6/10 to 3/24/11 8 Bernie Fryer, 12/4/70 to 12/22/71 9 John Fairchild, 2/22/64 to 3/14/65	P 1 1 2 4 4 4 4 4 4 4 4 4 4 4 4 4 4 4 4 4
Danny Ainge, 1977-81 118 2.4 Devin Durrant, 1978-80, 82-84 117 2.6 Tyler Haws, 2009-10, 12-present 131 2.5 Kresimir Cosic, 1970-73 79 1.5 Michael Smith, 1983-84, 86-89 122 2.5 Bernie Fryer, 1970-72 55 1.6 Jimmer Fredette, 2007-11 139 2.5 Terrell Lyday, 1999-01 66 1,1 Dick Nemelka, 1963-66 78 1.2 eld Goals Made I Name, Years Danny Ainge, 1977-81 Michael Smith, 1983-84, 86-89 Tyler Haws, 2009-10, 12-present Jimmer Fredette, 2007-11 Devin Durrant, 1978-80, 82-84 eld Goal Attempts I Name, Years Danny Ainge, 1977-81 Jimmer Fredette, 2007-11 Tyler Haws, 2009-10, 12-present Jimmer Fredette, 2007-11 Tyler Haws, 2009-10, 12-present Michael Smith, 1983-84, 86-89 Devin Durrant, 1978-80, 82-84 ee Throws Made	167 20.91 283 299 18.70 105 16.74 299 16.65 FG 987 886 854 838 832 FG 1,873 1,749 1,527	19 Anson Winder, 2011-present 124 20 Terrell Lyday, 1999-01 66 21 Mekeli Wesley, 1997-01 115 Steals Per Game Rk Name, Years G 1 Jackson Emery, 2005-06, 08-11 133 2 Matt Carlino, 2011-present 96 3 Danny Ainge, 1977-81 118 4 Kyle Collinsworth, 2010-11, 12-present 95 5 Terrell Lyday, 1999-01 66 Mike Hall, 2003-05 60 7 Marty Haws, 1986-90 123 8 Robbie Reid, 1993-95 64 9 Rafael Araujo, 2002-04 62 10 Jonathan Tavernari, 2006-10 132 11 Brett Applegate, 1982-84 60 12 Scott Sinek, 1981-85 115 3 Jimmer Fredettte, 2007-11 139 14 Justin Weidauer, 1991-92, 95-98 85 15 Michael Vranes, 1996-97, 98-00 63 16 Nathan Call, 1986-88, 90-92 129 17 Kevin Woodberry, 2002-04 62 18 Kevin Santiago, 1988-90 59 9 Matt Montague, 1996-97, 99-02 129 19 Matt Montague, 1996-97, 99-02 129 10 10 10 10 10 10 10 10 10	100 0.8 99 1.5 97 0.8 Sti Avg 249 1.87 161 1.677 195 1.652 146 1.54 99 1.50 89 1.48 142 1.23 140 1.22 167 1.20 71 1.13 138 1.07 65 1.05 61 1.034 124 1.0164 131 1.0155	Rk Name, Years 1 Jimmer Fredette, 2007-11 2 Michael Smith, 1983-84, 86-89 Devin Durrant, 1978-80, 82-84 4 Tyler Haws, 2009-10, 12-present 5 Danny Ainge, 1977-81 6 Kresimir Cosic, 1970-73 7 Dick Nemelka, 1963-66 8 John Fairchild, 1963-65 9 Timo Saarelainen, 1980-85 10 Russell Larson, 1991-95 Ken Roberts, 1990-91, 93-96 Mekeli Wesley, 1997-01 Consecutive Games in Double Figures Rk Name, Years 1 Danny Ainge, 12/13/77 to 3/21/81 2 Michael Smith, 1/10/87 to 3/10/89 3 Tyler Haws, 1/26/13 to 12/20/14 4 Devin Durrant, 11/26/82 to 2/16/84 5 Jeff Chaman, 1/24/87 to 3/19/88 Russell Larson, 12/10/93 to 1/9/95 7 Jimmer Fredette, 3/6/10 to 3/24/11 8 Bernie Fryer, 12/4/70 to 12/22/71 9 John Fairchild, 2/22/64 to 3/14/65 10 Dave Eastis, 12/4/59 to 12/20/60 11 Kresimir Cosic, 2/26/71 to 3/3/72	P 1 1 2 4 4 4 4 4 4 4 4 4 4 4 4 4 4 4 4 4
Danny Ainge, 1977-81 118 2.4 Devin Durrant, 1978-80, 82-84 117 2.2 Tyler Haws, 2009-10, 12-present 13 2.5 Kresimir Cosic, 1970-73 79 1.5 Michael Smith, 1983-84, 86-89 122 2.5 Bernie Fryer, 1970-72 55 1.5 Jimmer Fredette, 2007-11 139 2.5 Terrell Lyday, 1999-01 66 1.1 Dick Nemelka, 1963-66 78 1.2 eld Goals Made I Name, Years Danny Ainge, 1977-81 Michael Smith, 1983-84, 86-89 Tyler Haws, 2009-10, 12-present Jimmer Fredette, 2007-11 Devin Durrant, 1978-80, 82-84 eld Goal Attempts I Name, Years Danny Ainge, 1977-81 Jimmer Fredette, 2007-11 Tyler Haws, 2009-10, 12-present Michael Smith, 1983-84, 86-89 Devin Durrant, 1978-80, 82-84 ee Throws Made I Name, Years Tyler Haws, 2009-10, 12-present Michael Smith, 1983-84, 86-89 Devin Durrant, 1978-80, 82-84	167 20.91 283 19.53 285 19.54 286 19.54 287 19.60 288 19.60 288 19.60 289 16.65 289 16	19 Anson Winder, 2011-present 124 20 Terrell Lyday, 1999-01 66 21 Mekeli Wesley, 1997-01 115 Steals Per Game Rk Name, Years G 1 Jackson Emery, 2005-06, 08-11 133 2 Matt Carlino, 2011-present 96 3 Danny Ainge, 1977-81 118 4 Kyle Collinsworth, 2010-11, 12-present 95 5 Terrell Lyday, 1999-01 66 6 Mike Hall, 2003-05 60 7 Marty Haws, 1986-90 123 8 Robbie Reid, 1993-95 64 9 Rafael Araujo, 2002-04 62 10 Jonathan Tavermari, 2006-10 132 11 Brett Applegate, 1982-84 60 12 Scott Sinek, 1981-85 115 3 Jimmer Fredette, 2007-11 139 14 Justin Weidauer, 1991-92, 95-98 85 15 Michael Vranes, 1996-97, 99-00 63 16 Nathan Call, 1986-88, 90-92 129 17 Kevin Woodberry, 2002-04 62 18 Kevin Santiago, 1988-90 59 19 Matt Montague, 1996-97, 99-00 122 20 Russell Larson, 1991-97, 99-02 122 20 Russell Larson, 1991-97, 99-02 122 20 Russell Larson, 1991-97, 199-01 122 20 Russel Larson, 1991-97, 199-01 122 21 Tyler Haws, 2009-10, 12-present 131 Minutes Played	100 0.8 99 1.5 97 0.8 Stl Avg 249 1.87 161 1.672 195 1.652 146 1.54 99 1.50 89 1.48 94 1.47 88 1.42 165 1.25 74 1.23 140 1.20 102 1.20 71 1.13 138 1.07 61 1.034 124 1.0164 121 1.0155 130 0.99	Rk Name, Years 1 Jimmer Fredette, 2007-11 2 Michael Smith, 1983-84, 86-89 Devin Durrant, 1978-80, 82-84 4 Tyler Haws, 2009-10, 12-present 5 Danny Ainge, 1977-81 6 Kresimir Cosic, 1970-73 7 Dick Nemelka, 1963-66 8 John Fairchild, 1963-65 9 Timo Saarelainen, 1980-85 10 Russell Larson, 1991-95 Ken Roberts, 1990-91, 93-96 Mekeli Wesley, 1997-01 Consecutive Games in Double Figures Rk Name, Years 1 Danny Ainge, 12/13/77 to 3/21/81 2 Michael Smith, 1/10/87 to 3/10/89 3 Tyler Haws, 1/26/13 to 12/20/14 4 Devin Durrant, 11/26/82 to 2/16/84 5 Jeff Chatman, 1/24/87 to 3/19/88 Russell Larson, 12/10/93 to 1/9/95 7 Jimmer Fredette, 3/6/10 to 3/24/11 8 Bernie Fryer, 12/4/70 to 12/22/71 9 John Fairchild, 2/22/64 to 3/14/65 10 Dave Eastis, 12/4/59 to 12/20/60	P 1 1 2 4 4 4 4 4 4 4 4 4 4 4 4 4 4 4 4 4
Danny Ainge, 1977-81 118 2,4 Devin Durrant, 1978-80, 82-84 117 2,2 Tyler Haws, 2009-10, 12-present 31 2,5 Kresimir Cosic, 1970-73 79 1,5 Michael Smith, 1983-84, 86-89 122 2,5 Bernie Fryer, 1970-72 55 1,6 Jimmer Fredette, 2007-11 139 2,5 Terrell Lyday, 1999-01 66 1,1 Dick Nemelka, 1963-66 78 1,2 eld Goals Made (Name, Years Danny Ainge, 1977-81 Michael Smith, 1983-84, 86-89 Tyler Haws, 2009-10, 12-present Jimmer Fredette, 2007-11 Devin Durrant, 1978-80, 82-84 eld Goal Attempts (Name, Years Danny Ainge, 1977-81 Jimmer Fredette, 2007-11 Tyler Haws, 2009-10, 12-present Michael Smith, 1983-84, 86-89 Devin Durrant, 1978-80, 82-84 ee Throws Made (Name, Years Danny Ainge, 1977-81 Jimmer Fredette, 2007-11 Tyler Haws, 2009-10, 12-present Michael Smith, 1983-84, 86-89 Devin Durrant, 1978-80, 82-84	167 20.91 185 19.53 185 19.53 185 19.53 187 19.0 19.0 19.0 10.5 16.74 10.75 10.7	19 Anson Winder, 2011-present 124 20 Terrell Lyday, 1999-01 66 21 Mekeli Wesley, 1997-01 115 Steals Per Game Rk Name, Years G 1 Jackson Emery, 2005-06, 08-11 133 2 Matt Carlino, 2011-present 96 3 Danny Ainge, 1977-81 118 4 Kyle Collinsworth, 2010-11, 12-present 95 5 Terrell Lyday, 1999-01 66 6 Mike Hall, 2003-05 60 7 Marty Haws, 1986-90 123 8 Robbie Reid, 1993-95 64 9 Rafael Araujo, 2002-04 62 10 Jonathan Tavermari, 2006-10 132 11 Brett Applegate, 1982-84 60 12 Scott Sinek, 1981-85 115 3 Jimmer Fredettle, 2007-11 139 14 Justin Weldauer, 1991-92, 95-98 85 5 Michael Vranes, 1996-97, 98-00 63 16 Nathan Call, 1986-88, 90-92 129 17 Kevin Woodberry, 2002-04 62 28 Kevin Santiago, 1988-90 59 19 Matt Montague, 1996-97, 99-02 122 20 Russell Larson, 1991-95 129 21 Tyler Haws, 2009-10, 12-present 131 Minutes Played Rk Name, Years G	100 0.8 99 1.5 97 0.8 Sti Avg 249 1.87 161 1.677 195 1.652 146 1.54 99 1.50 89 1.48 182 1.48 94 1.47 165 1.25 74 1.23 140 1.22 167 1.20 107 1.03 138 1.07 65 1.05 1.0164 131 131 1.0155 130 0.99	Rk Name, Years 1	PP 11
Danny Ainge, 1977-81 118 2.4 Devin Durrant, 1978-80, 82-84 117 2.6 Tyler Haws, 2009-10, 12-present 131 2.6 Kresimir Cosic, 1970-73 79 1.5 Michael Smith, 1983-84, 86-89 122 2.5 Bernie Froer, 1970-72 55 1.6 Jimmer Fredette, 2007-11 139 2.5 Terrell Lyday, 1999-01 66 1,1 Dick Nemelka, 1963-66 78 1.2 eld Goals Made (Name, Years Danny Ainge, 1977-81 Michael Smith, 1983-84, 86-89 Tyler Haws, 2009-10, 12-present Jimmer Fredette, 2007-11 Devin Durrant, 1978-80, 82-84 Tyler Haws, 2009-10, 12-present Michael Smith, 1983-84, 86-89 Devin Durrant, 1978-80, 82-84 Tyler Haws, 2009-10, 12-present Michael Smith, 1983-84, 86-89 Devin Durrant, 1978-80, 82-84	167 20.91 283 29.91 29.9	19 Anson Winder, 2011-present 124 20 Terrell Lyday, 1999-01 66 21 Mekeli Wesley, 1997-01 115 Steals Per Game Rk Name, Years G 1 Jackson Emery, 2005-06, 08-11 133 2 Matt Carlino, 2011-present 96 3 Danny Ainge, 1977-81 118 4 Kyle Collinsworth, 2010-11, 12-present 95 5 Terrell Lyday, 1999-01 66 Mike Hall, 2003-05 60 7 Marty Haws, 1986-90 123 8 Robbie Reid, 1993-95 64 9 Rafale Araujo, 2002-04 62 10 Jonathan Tavermari, 2006-10 132 11 Brett Applegate, 1982-84 60 12 Scott Sinek, 1981-85 115 3 Jimmer Fredette, 2007-11 139 14 Justin Wickauer, 1991-92, 95-98 85 15 Michael Vranes, 1996-97, 98-00 63 16 Nathan Call, 1986-88, 90-92 129 17 Kevin Woodberry, 2002-04 62 18 Kevin Santiago, 1988-90 59 9 Matt Montaque, 1996-97, 99-02 122 20 Russell Larson, 1991-95 129 21 Tyler Haws, 2009-10, 12-present 131 Minutes Played Rk Name, Years G 1 Danny Ainge, 1977-81 118	100 0.8 99 1.5 97 0.8 Stl Avg 249 1.87 161 1.677 195 1.652 146 1.54 99 1.50 89 1.48 94 1.47 165 1.25 74 1.23 140 1.22 102 1.20 102 1.20 71 1.13 138 1.07 65 1.05 61 1.034 124 1.0164 131 1.0155 130 0.99 Stl Avg 4,259 36.1	Rk Name, Years 1 Jimmer Fredette, 2007-11 2 Michael Smith, 1983-84, 86-89 Devin Durrant, 1978-80, 82-84 4 Tyler Haws, 2009-10, 12-present 5 Danny Ainge, 1977-81 6 Kresimir Cosic, 1970-73 7 Dick Nemelka, 1963-66 8 John Fairchild, 1963-65 9 Timo Saarelainen, 1980-85 10 Russell Larson, 1991-95 Ken Roberts, 1990-91, 93-96 Mekeli Wesley, 1997-01 Consecutive Games in Double Figures Rk Name, Years 1 Danny Ainge, 12/13/77 to 3/21/81 2 Michael Smith, 1/10/87 to 3/10/89 3 Tyler Haws, 1/26/13 to 12/20/14 4 Devin Durrant, 11/26/82 to 2/16/84 5 Jeff Chatman, 1/24/87 to 3/19/88 Russell Larson, 12/10/93 to 1/9/95 7 Jimmer Fredette, 3/6/10 to 3/24/11 8 Bernie Fryer, 12/4/77 to 12/22/71 9 John Fairchild, 2/22/64 to 3/14/65 10 Dave Eastis, 12/4/59 to 12/20/60 11 Kresimir Cosic, 2/26/71 to 3/3/72 Double-Figure Scoring Games Rk Name, Years	P P 11 1 1 1 1 1 1 1 1 1 1 1 1 1 1 1 1
Danny Ainge, 1977-81 118 2.4 Devin Durrant, 1978-80, 82-84 117 2.6 Tyler Haws, 2009-10, 12-present 131 2.6 Kresimir Cosic, 1970-73 79 1.5 Michael Smith, 1983-84, 86-89 122 2.5 Bernie Froer, 1970-72 55 1.6 Jimmer Fredette, 2007-11 139 2.5 Terrell Lyday, 1999-01 66 1, 1 Dick Nemelka, 1963-66 78 1.2 eld Goals Made I Name, Years Danny Ainge, 1977-81 Michael Smith, 1983-84, 86-89 Tyler Haws, 2009-10, 12-present Jimmer Fredette, 2007-11 Devin Durrant, 1978-80, 82-84 ee Throws Made I Name, Years Danny Ainge, 1977-81 Michael Smith, 1983-84, 86-89 Devin Durrant, 1978-80, 82-84	167 20.91 185 19.53 185 19.53 185 19.53 187 19.0 19.0 19.0 10.5 16.74 10.75 10.7	19 Anson Winder, 2011-present 124 20 Terrell Lyday, 1999-01 66 21 Mekeli Wesley, 1997-01 115 Steals Per Game Rk Name, Years G 1 Jackson Emery, 2005-06, 08-11 133 2 Matt Carlino, 2011-present 96 3 Danny Ainge, 1977-81 118 4 Kyle Collinsworth, 2010-11, 12-present 95 5 Terrell Lyday, 1999-01 66 Mike Hall, 2003-05 60 6 Mike Hall, 2003-05 60 7 Marty Haws, 1986-90 123 8 Robbie Reid, 1993-95 64 9 Rafael Araujo, 2002-04 62 10 Jonathan Tavernari, 2006-10 132 11 Brett Applegate, 1982-84 60 12 Scott Sinek, 1981-85 115 3 Jimmer Fredette, 2007-11 139 14 Justin Weidauer, 1991-92, 95-98 85 15 Michael Vranes, 1996-97, 99-00 63 16 Rathan Call, 1986-88, 90-92 129 17 Kevin Woodberry, 2002-04 62 18 Kevin Santiago, 1988-90 59 9 Matt Montague, 1996-97, 99-02 122 20 Russell Larson, 1991-95 129 21 Tyler Haws, 2009-10, 12-present 131 Minutes Played Rk Name, Years G Danny Ainge, 1977-81 118 2 Tyler Haws, 2009-10, 12-present 131	100 0.8 99 1.5 97 0.8 Stl Avg 249 1.87 161 1.677 195 1.652 146 1.54 99 1.50 89 1.48 94 1.47 88 1.42 165 1.25 74 1.23 140 1.22 102 1.20 71 1.13 138 1.07 65 1.05 61 1.034 124 1.0164 131 1.0155 130 0.99 Stl Avg 4,259 36.1 4,159 31.7	Rk Name, Years 1 Jimmer Fredette, 2007-11 2 Michael Smith, 1983-84, 86-89 Devin Durrant, 1978-80, 82-84 4 Tyler Haws, 2009-10, 12-present 5 Danny Ainge, 1977-81 6 Kresimir Cosic, 1970-73 7 Dick Nemelka, 1963-66 8 John Fairchild, 1963-65 9 Timo Saarelainen, 1980-85 10 Russell Larson, 1991-95 Ken Roberts, 1990-91, 93-96 Mekeli Wesley, 1997-01 Consecutive Games in Double Figures Rk Name, Years 1 Danny Ainge, 12/13/77 to 3/21/81 2 Michael Smith, 1/10/87 to 3/10/89 3 Tyler Haws, 1/26/13 to 12/20/14 4 Devin Durrant, 11/26/82 to 2/16/84 5 Jeff Chatman, 1/24/87 to 3/19/88 Russell Larson, 12/10/93 to 11/9/95 7 Jimmer Fredette, 3/6/10 to 3/24/11 8 Bernie Fryer, 12/4/70 to 12/22/71 9 John Fairchild, 2/22/64 to 3/14/65 10 Dave Eastis, 12/4/59 to 12/20/60 11 Kresimir Cosic, 2/26/71 to 3/3/72 Double-Figure Scoring Games Rk Name, Years 1 Danny Ainge, 1977-81	P P 11
Danny Ainge, 1977-81 118 2,4 Devin Durrant, 1978-80, 82-84 117 2,2 Tyler Haws, 2009-10, 12-present 31 2,5 Kresimir Cosic, 1970-73 79 1,5 Michael Smith, 1983-84, 86-89 122 2,5 Bernie Fryer, 1970-72 55 1,6 Jimmer Fredette, 2007-11 139 2,5 Terrell Lyday, 1999-01 66 1,1 Dick Nemelka, 1963-66 78 1,2 eld Goals Made K Name, Years Danny Ainge, 1977-81 Michael Smith, 1983-84, 86-89 Tyler Haws, 2009-10, 12-present Jimmer Fredette, 2007-11 Devin Durrant, 1978-80, 82-84 eld Goal Attempts K Name, Years Danny Ainge, 1977-81 Jimmer Fredette, 2007-11 Tyler Haws, 2009-10, 12-present Michael Smith, 1983-84, 86-89 Devin Durrant, 1978-80, 82-84 ee Throws Made K Name, Years Danny Ainge, 1977-81 Jimmer Fredette, 2007-11 Tyler Haws, 2009-10, 12-present Jimmer Fredette, 2007-11 Tyler Haws, 2009-10, 12-present Jimmer Fredette, 2007-11 Devin Durrant, 1978-80, 82-84 Tee Throws Made K Name, Years Jimmer Fredette, 2007-11 Devin Durrant, 1978-80, 82-84 Russell Larson, 1991-95	167 20.91 283 29.91 29.9	19 Anson Winder, 2011-present 124 20 Terrell Lyday, 1999-01 66 21 Mekeli Wesley, 1997-01 115 Steals Per Game Rk Name, Years G 1 Jackson Emery, 2005-06, 08-11 133 2 Matt Carlino, 2011-present 96 3 Danny Ainge, 1977-81 118 4 Kyle Collinsworth, 2010-11, 12-present 95 5 Terrell Lyday, 1999-01 66 6 Mike Hall, 2003-05 60 7 Marty Haws, 1986-90 123 8 Robbie Reid, 1993-95 64 9 Rafael Araujo, 2002-04 62 10 Jonathan Tavermari, 2006-10 132 11 Brett Applegate, 1982-84 60 12 Scott Sinek, 1981-85 115 3 Jimmer Fredette, 2007-11 139 14 Justin Weldauer, 1991-92, 95-98 85 5 Michael Vranes, 1996-97, 98-00 63 16 Nathan Call, 1986-88, 90-92 129 17 Kevin Woodberry, 2002-04 62 20 Russell Larson, 1991-95 129 21 Tyler Haws, 2009-10, 12-present 131 Minutes Played Rk Name, Years G 2 Ziffer Hams, 2009-10, 12-present 131 2 Tyler Haws, 2009-10, 12-present 131 3 Jimmer Fredette, 2007-11 139	100 0.8 99 1.5 97 0.8 Sti Avg 249 1.87 161 1.677 195 1.652 146 1.54 99 1.50 89 1.48 94 1.47 165 1.25 74 1.23 140 1.22 167 1.20 102 1.07 65 1.05 1.01 1.01 131 1.015 130 0.99 Sti Avg 4.259 36.1 4,159 31.7 4,159 31.7 4,119 29.6	Rk Name, Years 1	PP 11 1 1 1 1 1 1 1 1 1 1 1 1 1 1 1 1 1
Danny Ainge, 1977-81 118 2,2 Devin Durrant, 1978-80, 82-84 117 2,2 Tyler Haws, 2009-10, 12-present 31 2,2 Kresimir Cosic, 1970-73 79 1,5 Michael Smith, 1983-84, 86-89 122 2,5 Bernie Fryer, 1970-72 55 1,0 Jimmer Fredette, 2007-11 139 2,5 Terrell Lyday, 1999-01 66 1,1 Dick Nemelka, 1963-66 78 1,2 eld Goals Made I Name, Years Danny Ainge, 1977-81 Michael Smith, 1983-84, 86-89 Tyler Haws, 2009-10, 12-present Jimmer Fredette, 2007-11 Devin Durrant, 1978-80, 82-84 eld Goal Attempts I Name, Years Danny Ainge, 1977-81 Jimmer Fredette, 2007-11 Tyler Haws, 2009-10, 12-present Michael Smith, 1983-84, 86-89 Devin Durrant, 1978-80, 82-84 ee Throws Made I Name, Years Danny Ainge, 1977-81 Jimmer Fredette, 2007-11 Tyler Haws, 2009-10, 12-present Jimmer Fredette, 2007-11 Tyler Haws, 2009-10, 12-present Jimmer Fredette, 2007-11 Devin Durrant, 1978-80, 82-84 ee Throws Made	167 20.91 283 29.91 29.9	19 Anson Winder, 2011-present 124 20 Terrell Lyday, 1999-01 66 21 Mekeli Wesley, 1997-01 115 Steals Per Game Rk Name, Years G 1 Jackson Emery, 2005-06, 08-11 133 2 Matt Carlino, 2011-present 96 3 Danny Ainge, 1977-81 118 4 Kyle Collinsworth, 2010-11, 12-present 95 5 Terrell Lyday, 1999-01 66 Mike Hall, 2003-05 60 6 Mike Hall, 2003-05 60 7 Marty Haws, 1986-90 123 8 Robbie Reid, 1993-95 64 9 Rafael Araujo, 2002-04 62 10 Jonathan Tavernari, 2006-10 132 11 Brett Applegate, 1982-84 60 12 Scott Sinek, 1981-85 115 3 Jimmer Fredette, 2007-11 139 14 Justin Weidauer, 1991-92, 95-98 85 15 Michael Vranes, 1996-97, 99-00 63 16 Rathan Call, 1986-88, 90-92 129 17 Kevin Woodberry, 2002-04 62 18 Kevin Santiago, 1988-90 59 9 Matt Montague, 1996-97, 99-02 122 20 Russell Larson, 1991-95 129 21 Tyler Haws, 2009-10, 12-present 131 Minutes Played Rk Name, Years G Danny Ainge, 1977-81 118 2 Tyler Haws, 2009-10, 12-present 131	100 0.8 99 1.5 97 0.8 Stl Avg 249 1.87 161 1.677 195 1.652 146 1.54 99 1.50 89 1.48 94 1.47 88 1.42 165 1.25 74 1.23 140 1.22 102 1.20 71 1.13 138 1.07 65 1.05 61 1.034 124 1.0164 131 1.0155 130 0.99 Stl Avg 4,259 36.1 4,159 31.7	Rk Name, Years 1 Jimmer Fredette, 2007-11 2 Michael Smith, 1983-84, 86-89 Devin Durrant, 1978-80, 82-84 4 Vyler Haws, 2009-10, 12-present 5 Danny Ainge, 1977-81 6 Kresimir Cosic, 1970-73 7 Dick Nemelka, 1963-66 8 John Fairchild, 1963-65 9 Timo Saarelainen, 1980-85 10 Russell Larson, 1991-95 Ken Roberts, 1990-91, 93-96 Mekeli Wesley, 1997-01 Consecutive Games in Double Figures Rk Name, Years 1 Danny Ainge, 12/13/77 to 3/21/81 2 Michael Smith, 1/10/87 to 3/10/89 3 Tyler Haws, 1/26/13 to 12/20/14 4 Devin Durrant, 11/26/82 to 2/16/84 5 Jeff Chatman, 1/24/87 to 3/19/88 Russell Larson, 12/10/93 to 1/9/95 7 Jimmer Fredette, 3/6/10 to 3/24/11 8 Bernie Fryer, 12/4/77 to 12/22/71 9 John Fairchild, 2/22/64 to 3/14/65 10 Dave Eastis, 12/4/59 to 12/20/60 11 Kresimir Cosic, 2/26/71 to 3/3/72 Double-Figure Scoring Games Rk Name, Years 1 Danny Ainge, 1977-81 2 Tyler Haws, 2009-10, 12-14 3 Jimmer Fredette, 2007-11	PP 11 1 1 1 1 1 1 1 1 1 1 1 1 1 1 1 1 1
Danny Ainge, 1977-81 118 2.4 Devin Durrant, 1978-80, 82-84 117 2.6 Tyler Haws, 2009-10, 12-present 31 2.6 Kresimir Cosic, 1970-73 79 1.5 Michael Smith, 1983-84, 86-89 122 2.5 Bernie Fryer, 1970-72 55 1.6 Jimmer Fredette, 2007-11 139 2.5 Terrell Lyday, 1999-01 66 1.1 Dick Nemelka, 1963-66 78 1.6 I Name, Years Danny Ainge, 1977-81 Michael Smith, 1983-84, 86-89 Tyler Haws, 2009-10, 12-present Jimmer Fredette, 2007-11 Devin Durrant, 1978-80, 82-84 Beld Goal Attempts I Name, Years Danny Ainge, 1977-81 Jimmer Fredette, 2007-11 Tyler Haws, 2009-10, 12-present Michael Smith, 1983-84, 86-89 Devin Durrant, 1978-80, 82-84 Bee Throws Made I Name, Years Danny Ainge, 1977-81 Jimmer Fredette, 2007-11 Tyler Haws, 2009-10, 12-present Jimmer Fredette, 2007-11 Devin Durrant, 1978-80, 82-84 Bee Throws Made I Name, Years Tyler Haws, 2009-10, 12-present Jimmer Fredette, 2007-11 Devin Durrant, 1978-80, 82-84 Bee Throw Made I Name, Years Tyler Haws, 2009-10, 12-present Jimmer Fredette, 2007-11 Devin Durrant, 1978-80, 82-84 Russell Larson, 1991-95 Bee Throw Attempts I Name, Years	167 20.91 185 19.53 185 19.53 185 19.53 186 19.64 181 19.2 119 19.0 105 16.74 1999 16.65 FG 987 886 838 832 FG 1.875 1.843 1.789 1.527 FT 686 627 621 541	19 Anson Winder, 2011-present 124 20 Terrell Lyday, 1999-01 66 21 Mekeli Wesley, 1997-01 115 Steals Per Game Rk Name, Years G 1 Jackson Emery, 2005-06, 08-11 133 2 Matt Carlino, 2011-present 96 3 Danny Ainge, 1977-81 118 4 Kyle Collinsworth, 2010-11, 12-present 95 5 Terrell Lyday, 1999-01 66 Mike Hall, 2003-05 60 7 Marty Haws, 1986-90 123 8 Robbie Reid, 1993-95 64 9 Rafael Araujo, 2002-04 62 10 Jonathan Tavermari, 2006-10 132 11 Brett Applegate, 1982-84 60 12 Scott Sinek, 1981-85 115 3 Jimmer Fredette, 2007-11 139 14 Justin Wickauer, 1991-92, 95-98 85 15 Michael Vranes, 1996-97, 98-00 63 16 Nathan Call, 1986-89, 09-92 129 17 Kevin Woodberry, 2002-04 62 18 Kevin Santiago, 1988-90 59 9 Matt Montaque, 1996-97, 99-02 122 20 Russell Larson, 1991-95 129 21 Tyler Haws, 2009-10, 12-present 131 Minutes Played Rk Name, Years G 1 Danny Ainge, 1977-81 118 2 Tyler Haws, 2009-10, 12-present 131 3 Jimmer Fredette, 2007-11 139 4 Fred Roberts, 1978-82 119	100 0.8 99 1.5 97 0.8 Stl Avg 249 1.87 1.651 1.652 146 1.54 99 1.50 89 1.48 182 1.48 94 1.47 165 1.25 74 1.23 102 1.20 102 1.20 102 1.20 102 1.01 12 1.03 61 1.03 124 1.0164 131 1.0155 130 0.99 Stl Avg 4,259 36.1 4,119 29.6 4,058 34.1	Rk Name, Years 1 Jimmer Fredette, 2007-11 2 Michael Smith, 1983-84, 86-89 Devin Durrant, 1978-80, 82-84 4 Tyler Haws, 2009-10, 12-present 5 Danny Ainge, 1977-81 6 Kresimir Cosic, 1970-73 7 Dick Nemelka, 1963-66 8 John Fairchild, 1963-65 9 Timo Saarelainen, 1980-85 10 Russell Larson, 1991-95 Ken Roberts, 1990-91, 93-96 Mekeli Wesley, 1997-01 Consecutive Games in Double Figures Rk Name, Years 1 Danny Ainge, 12/13/77 to 3/21/81 2 Michael Smith, 1/10/87 to 3/10/89 3 Tyler Haws, 1/26/13 to 12/20/14 4 Devin Durrant, 11/26/82 to 2/16/84 5 Jeff Chatman, 1/24/87 to 3/19/88 Russell Larson, 12/10/93 to 1/9/95 7 Jimmer Fredette, 3/6/10 to 3/24/11 8 Bernie Fryer, 12/4/70 to 12/22/71 9 John Fairchild, 2/22/64 to 3/14/65 10 Dave Eastis, 12/4/59 to 12/20/60 11 Kresimir Cosic, 2/26/71 to 3/3/72 Double-Figure Scoring Games Rk Name, Years 1 Danny Ainge, 1977-81 2 Tyler Haws, 2009-10, 12-14 3 Jimmer Fredette, 2007-11 Michael Smith, 1983-84, 86-89	PP 11 1 1 1 1 1 1 1 1 1 1 1 1 1 1 1 1 1
Danny Ainge, 1977-81 118 2.4 Devin Durrant, 1978-80, 82-84 117 2.6 Tyler Haws, 2009-10, 12-present 131 2.5 Kresimir Cosic, 1970-73 79 1.5 Michael Smith, 1983-84, 86-89 122 2.5 Bernie Froer, 1970-72 55 1.6 Jimmer Fredette, 2007-11 139 2.5 Terrell Lyday, 1999-01 66 1, 1 Dick Nemelka, 1963-66 78 1.2 eld Goals Made I Name, Years Danny Ainge, 1977-81 Michael Smith, 1983-84, 86-89 Tyler Haws, 2009-10, 12-present Jimmer Fredette, 2007-11 Devin Durrant, 1978-80, 82-84 eld Goal Attempts I Name, Years Danny Ainge, 1977-81 Jimmer Fredette, 2007-11 Tyler Haws, 2009-10, 12-present Michael Smith, 1983-84, 86-89 Devin Durrant, 1978-80, 82-84 ee Throws Made I Name, Years Tyler Haws, 2009-10, 12-present Jimmer Fredette, 2007-11 Tyler Haws, 2009-10, 12-present Michael Smith, 1983-84, 86-89 Devin Durrant, 1978-80, 82-84 Russell Larson, 1991-95 Tee Throw Attempts I Name, Years Devin Durrant, 1978-80, 82-84	167 20.91 283 20.91 284 5 19.4 29.91 29.91 29.91 20.91	19 Anson Winder, 2011-present 124 20 Terrell Lyday, 1999-01 66 21 Mekeli Wesley, 1997-01 115 Steals Per Game Rk Name, Years G 1 Jackson Emery, 2005-06, 08-11 133 2 Matt Carlino, 2011-present 96 3 Danny Ainge, 1977-81 118 4 Kyle Collinsworth, 2010-11, 12-present 95 5 Terrell Lyday, 1999-01 66 Mike Hall, 2003-05 60 7 Marty Haws, 1986-90 123 8 Robbie Reid, 1993-95 64 9 Rafael Araujo, 2002-04 62 10 Jonathan Tavermari, 2006-10 132 11 Brett Applegate, 1982-84 60 12 Scott Sinek, 1981-85 115 3 Jimmer Fredette, 2007-11 139 14 Justin Wickauer, 1991-92, 95-98 85 15 Michael Vranes, 1996-97, 98-00 63 16 Nathan Call, 1986-89, 09-92 129 17 Kevin Woodberry, 2002-04 62 18 Kevin Santiago, 1988-90 59 9 Matt Montaque, 1996-97, 99-02 122 20 Russell Larson, 1991-95 129 21 Tyler Haws, 2009-10, 12-present 131 Minutes Played Rk Name, Years G 1 Danny Ainge, 1977-81 118 2 Tyler Haws, 2009-10, 12-present 131 3 Jimmer Fredette, 2007-11 139 4 Fred Roberts, 1978-82 119	100 0.8 99 1.5 97 0.8 Stl Avg 249 1.87 1.651 1.652 146 1.54 99 1.50 89 1.48 182 1.48 94 1.47 165 1.25 74 1.23 102 1.20 102 1.20 102 1.20 102 1.01 12 1.03 61 1.03 124 1.0164 131 1.0155 130 0.99 Stl Avg 4,259 36.1 4,119 29.6 4,058 34.1	Rk Name, Years 1 Jimmer Fredette, 2007-11 2 Michael Smith, 1983-84, 86-89 Devin Durrant, 1978-80, 82-84 4 Tyler Haws, 2009-10, 12-present 5 Danny Ainge, 1977-81 6 Kresimir Cosic, 1970-73 7 Dick Nemelka, 1963-66 8 John Fairchild, 1963-65 9 Timo Saarelainen, 1980-85 10 Russell Larson, 1991-95 Ken Roberts, 1990-91, 93-96 Mekeli Wesley, 1997-01 Consecutive Games in Double Figures Rk Name, Years 1 Danny Ainge, 12/13/77 to 3/21/81 2 Michael Smith, 1/10/87 to 3/10/89 3 Tyler Haws, 1/26/13 to 12/20/14 4 Devin Durrant, 11/26/82 to 2/16/84 5 Jeff Chatman, 1/24/87 to 3/19/88 Russell Larson, 12/10/93 to 1/9/95 7 Jimmer Fredette, 3/6/10 to 3/24/11 8 Bernie Fryer, 12/4/70 to 12/22/71 9 John Fairchild, 2/22/64 to 3/14/65 10 Dave Eastis, 12/4/59 to 12/20/60 11 Kresimir Cosic, 2/26/71 to 3/3/72 Double-Figure Scoring Games Rk Name, Years 1 Danny Ainge, 1977-81 2 Tyler Haws, 2009-10, 12-14 3 Jimmer Fredette, 2007-11 Michael Smith, 1983-84, 86-89	P P 11
Danny Ainge, 1977-81 118 2.4 Devin Durrant, 1978-80, 82-84 117 2.2 Tyler Haws, 2009-10, 12-present 131 2.5 Kresimir Cosic, 1970-73 79 1.5 Michael Smitht, 1983-84, 86-89 122 2.5 Bernie Fryer, 1970-72 55 1.5 Jimmer Fredette, 2007-11 139 2.5 Terrell Lyday, 1999-01 66 1.1 Dick Nemelka, 1963-66 78 1.2 eld Goals Made (Name, Years Danny Ainge, 1977-81 Michael Smitht, 1983-84, 86-89 Tyler Haws, 2009-10, 12-present Jimmer Fredette, 2007-11 Devin Durrant, 1978-80, 82-84 Tyler Haws, 2009-10, 12-present Michael Smith, 1983-84, 86-89 Devin Durrant, 1978-80, 82-84 Tyler Haws, 2009-10, 12-present Jimmer Fredette, 2007-11 Tyler Haws, 2009-10, 12-present Michael Smith, 1983-84, 86-89 Devin Durrant, 1978-80, 82-84 Tyler Haws, 2009-10, 12-present Jimmer Fredette, 2007-11 Devin Durrant, 1978-80, 82-84 Tyler Haws, 2009-10, 12-present Jimmer Fredette, 2007-11 Devin Durrant, 1978-80, 82-84 Tyler Haws, 2009-10, 12-present Jimmer Fredette, 2007-11 Devin Durrant, 1978-80, 82-84 Russell Larson, 1991-95 Tee Throw Attempts (Name, Years Devin Durrant, 1978-80, 82-84 Tyler Haws, 2009-10, 12-present	167 20.91 187 20.91 187 20.91 187 19.32 187 19.33 187 19.34 187 19.30 187 19	19 Anson Winder, 2011-present 124 20 Terrell Lyday, 1999-01 66 21 Mekeli Wesley, 1997-01 115 Steals Per Game Rk Name, Years G 1 Jackson Emery, 2005-06, 08-11 133 2 Matt Carlino, 2011-present 96 3 Danny Ainge, 1977-81 118 4 Kyle Collinsworth, 2010-11, 12-present 95 5 Terrell Lyday, 1999-01 66 6 Mike Hall, 2003-05 60 7 Marty Haws, 1986-90 123 8 Robbie Reid, 1993-95 64 9 Rafael Araujo, 2002-04 62 10 Jonathan Tavemari, 2006-10 132 11 Brett Applegate, 1982-84 60 12 Scott Sinek, 1981-85 115 3 Jimmer Fredette, 2007-11 139 14 Justin Weidauer, 1991-92, 95-98 85 15 Michael Vranes, 1996-97, 98-00 63 16 Nathan Call, 1986-88, 90-92 129 17 Kevin Woodberry, 2002-04 62 18 Kevin Santiago, 1988-90 59 19 Matt Montaque, 1996-97, 99-02 122 20 Russell Larson, 1991-95 129 21 Tyler Haws, 2009-10, 12-present 131 Minutes Played Rk Name, Years G 1 Danny Ainge, 1977-81 118 2 Tyler Haws, 2009-10, 12-present 131 3 Jimmer Fredette, 2007-11 139 5 Devin Durrant, 1978-80, 82-84 117	100 0.8 99 1.5 97 0.8 Stl Avg 249 1.87 161 1.672 195 1.652 146 1.54 99 1.50 89 1.48 182 1.48 94 1.47 165 1.25 74 1.23 140 1.22 167 1.20 71 1.13 138 1.07 65 1.05 61 1.034 124 1.0164 131 1.0155 130 0.99 Stl Avg 4,259 36.1 4,159 31.7 4,195 34.7 4,195 34.1 3,949 33.8	Rk Name, Years 1 Jimmer Fredette, 2007-11 2 Michael Smith, 1983-84, 86-89 Devin Durrant, 1978-80, 82-84 4 Tyler Haws, 2009-10, 12-present 5 Danny Ainge, 1977-81 6 Kresimir Cosic, 1970-73 7 Dick Nemelka, 1963-66 8 John Fairchild, 1963-65 9 Timo Saarelainen, 1980-85 10 Russell Larson, 1991-95 Ken Roberts, 1990-91, 93-96 Mekeli Wesley, 1997-01 Consecutive Games in Double Figures Rk Name, Years 1 Danny Ainge, 12/13/77 to 3/21/81 2 Michael Smith, 1/10/87 to 3/10/89 3 Tyler Haws, 1/26/13 to 12/20/14 4 Devin Durrant, 11/26/82 to 2/16/84 5 Jeff Chatman, 1/24/87 to 3/19/88 Russell Larson, 12/10/93 to 1/9/95 7 Jimmer Fredette, 3/6/10 to 3/24/11 8 Bernie Fryer, 12/4/70 to 12/22/71 9 John Fairchild, 2/22/64 to 3/14/65 10 Dave Eastis, 12/4/99 to 12/20/60 11 Kresimir Cosic, 2/26/71 to 3/3/72 Double-Figure Scoring Games Rk Name, Years 1 Danny Ainge, 1977-81 2 Tyler Haws, 2009-10, 12-14 3 Jimmer Fredette, 2007-11 4 Michael Smith, 1983-84, 86-89 5 Devin Durrant, 1978-80, 82-84 Mark Bigelow, 1998-99, 01-04 7 Fred Roberts, 1978-82	PP 11: 1: 1: 1: 1: 1: 1: 1: 1: 1: 1: 1: 1:
Danny Ainge, 1977-81 118 2.4 Devin Durrant, 1978-80, 82-84 117 2.6 Tyler Haws, 2009-10, 12-present 131 2.5 Kresimir Cosic, 1970-73 79 1.5 Michael Smith, 1983-84, 86-89 122 2.5 Bernie Froer, 1970-72 55 1.6 Jimmer Fredette, 2007-11 139 2.5 Terrell Lyday, 1999-01 66 1, 1 Dick Nemelka, 1963-66 78 1.2 eld Goals Made I Name, Years Danny Ainge, 1977-81 Michael Smith, 1983-84, 86-89 Tyler Haws, 2009-10, 12-present Jimmer Fredette, 2007-11 Devin Durrant, 1978-80, 82-84 eld Goal Attempts I Name, Years Danny Ainge, 1977-81 Jimmer Fredette, 2007-11 Tyler Haws, 2009-10, 12-present Michael Smith, 1983-84, 86-89 Devin Durrant, 1978-80, 82-84 ee Throws Made I Name, Years Tyler Haws, 2009-10, 12-present Jimmer Fredette, 2007-11 Tyler Haws, 2009-10, 12-present Michael Smith, 1983-84, 86-89 Devin Durrant, 1978-80, 82-84 Russell Larson, 1991-95 Tee Throw Attempts I Name, Years Devin Durrant, 1978-80, 82-84	167 20.91 283 20.91 284 5 19.4 29.91 29.91 29.91 20.91	19 Anson Winder, 2011-present 124 20 Terrell Lyday, 1999-01 66 21 Mekeli Wesley, 1997-01 115 3 Steals Per Game 4 Rk Name, Years G 1 Jackson Emery, 2005-06, 08-11 133 2 Matt Carlino, 2011-present 96 3 Danny Ainge, 1977-81 118 4 Kyle Collinsworth, 2010-11, 12-present 95 5 Terrell Lyday, 1999-01 66 6 Mike Hall, 2003-05 60 7 Marty Haws, 1986-90 123 8 Robbie Reid, 1993-95 64 9 Rafael Araujo, 2002-04 62 10 Jonathan Tavermari, 2006-10 132 11 Brett Applegate, 1982-84 60 12 Scott Sinek, 1981-85 115 3 Jimmer Fredette, 2007-11 139 14 Justin Weidauer, 1991-92, 95-98 85 5 Michael Vranes, 1996-97, 98-00 63 16 Nathan Call, 1986-88, 90-92 129 17 Kevin Woodberry, 2002-04 62 20 Russell Larson, 1991-95 129 21 Tyler Haws, 2009-10, 12-present 131 Minutes Played Rk Name, Years G 2 Danny Ainge, 1977-81 118 2 Tyler Haws, 2009-10, 12-present 131 3 Jimmer Fredette, 2007-11 139 4 Fred Roberts, 1978-82 119 5 Devin Durrant, 1978-80, 82-84 117	100 0.8 99 1.5 97 0.8 Stl Avg 249 1.87 1.651 1.652 146 1.54 99 1.50 89 1.48 182 1.48 94 1.47 165 1.25 74 1.23 102 1.20 102 1.20 102 1.20 102 1.01 12 1.03 61 1.03 124 1.0164 131 1.0155 130 0.99 Stl Avg 4,259 36.1 4,119 29.6 4,058 34.1	Rk Name, Years 1 Jimmer Fredette, 2007-11 2 Michael Smith, 1983-84, 86-89 Devin Durrant, 1978-80, 82-84 4 Vyler Haws, 2009-10, 12-present 5 Danny Ainge, 1977-81 6 Kresimir Cosic, 1970-73 7 Dick Nemelka, 1963-66 8 John Fairchild, 1963-65 9 Timo Saarelainen, 1980-85 10 Russell Larson, 1991-95 Ken Roberts, 1990-91, 93-96 Mekeli Wesley, 1997-01 Consecutive Games in Double Figures Rk Name, Years 1 Danny Ainge, 12/13/77 to 3/21/81 2 Michael Smith, 1/10/87 to 3/10/89 3 Tyler Haws, 1/26/13 to 12/20/14 4 Devin Durrant, 11/26/82 to 2/16/84 5 Jeff Chatman, 1/24/87 to 3/19/88 Russell Larson, 12/10/93 to 1/9/95 7 Jimmer Fredette, 3/6/10 to 3/24/11 8 Bernie Fryer, 12/4/77 to 12/22/71 9 John Fairchild, 2/22/64 to 3/14/65 10 Dave Eastis, 12/4/59 to 12/20/60 11 Kresimir Cosic, 2/26/71 to 3/3/72 Double-Figure Scoring Games Rk Name, Years 1 Danny Ainge, 1977-81 2 Tyler Haws, 2009-10, 12-14 3 Jimmer Fredette, 2007-11 4 Michael Smith, 1983-84, 86-89 5 Devin Durrant, 1978-80, 82-84 Mark Bigelow, 1998-99, 01-04	PP 11 1 10 11 11 11 11 11 11 11 11 11 11 1

Assists

Rk	Name, Years	G	StI	Avg
1	Matt Montague, 1996-97, 99-02	122	570	4.7
2	Danny Ainge, 1977-81	118	539	4.6
3	Nathan Call, 1986-88, 90-92	129	528	4.1
4	Jimmer Fredette, 2007-11	139	515	3.7
5	Marty Haws, 1986-90	123	502	4.1
6	Randy Reid, 1992-96	125	458	3.7
7	Matt Carlino, 2011-13	96	437	4.6
8	Scott Runia, 1976-80	110	405	3.7
9	Lee Cummard, 2005-09	131	372	2.8
	Kyle Collinsworth, 2010-11, 12-preser	nt 95	372	3.9

Assists Per Game

Rk	Name, Years	G	Stl	Avg
1	Matt Montague, 1996-97, 99-02	122	570	4.67
2	Danny Ainge, 1977-81	118	539	4.57
3	Matt Carlino, 2011-14	96	437	4.55
4	Nathan Call, 1986-88, 90-92	129	528	4.09
5	Marty Haws, 1986-90	123	502	4.08
6	Kyle Collinsworth, 2010-11, 12-preser	nt 95	372	3.92
7	Jimmer Fredette, 2007-11	139	515	3.71
8	Scott Runia, 1976-80	110	405	3.68
9	Randy Reid, 1992-96	125	458	3.66
10	Robbie Reid, 1993-95	64	226	3.53

NCAA RECORDS

Career Points

Rk		Season		G	Pts
20	Reggie Lewis, Northeastern	1987	4	122	2,708
21	Daren Queenan, Lehigh	1988	4	118	2,703
22	Byron Larkin, Xavier	1988	4	121	2,696
23	Bo McCalebb, New Orleans	2008	5	128	2,679
24	David Robinson, Navy	1987	4	127	2,669
25	Wayman Tisdale, Oklahoma	1985	3	104	2,661
26	Stephen, Curry, Davidson	2009	3	104	2,635
27	Troy Bell, Boston College	2003	4	122	2,632
28	Michael Brooks, La Salle	1980	4	114	2,628
29	Calbert Cheaney, Indiana	1993	4	132	2,613
30	Mark Macon, Temple	1991	4	126	2,609
31	Don MacLean, UCLA	1992	4	127	2,608
32	Joe Dumars, McNeese State	1985	4	116	2,605
33	Henry Domercant, Eastern Illinoi	s 2003	4	120	2,602
34	Jimmer Fredette, BYU	2011	4	139	2,599
35	Terrance Bailey, Wagner	1987	4	110	2,591
36	Dicke Hemeric, Wake Forest	1955	4	104	2,587
37	Calvin Natt, LaMonroe	1979	4	108	2,581
38	Derrick Chievous, Missouri	1988	4	130	2,580
39	Skip Henderson, Marshall	1988	4	125	2,574
40	Andrew Goudelock, College of Charlesto	on 2011	4	140	2,571
41	Austin Carr, Notre Dames	1971	3	74	2,560
42	Reggie Williams, VMI	2008	4	112	2,556
43	Sean Elliott, Arizona	1989	4	133	2,555
44	Rodney Monroe, NC State	1991	4	124	2,551
45	Calvin Murphy, Niagara	1970	3	77	2,548
46	Tyler Haws, BYU	2015	4	131	2,545
47	Keith Van Horn, Utah	1997	4	122	2,542

Career Free Throw Percentage

Rk	Names, School Last Sc	eason	FT-FTA	Pct
1	Blake Ahearn, Missouri	2007	435-460	.9457
2	Derek Raivio, Gonzaga	2007	343-370	.9270
3	Gary Buchanan, Villanova	2003	324-355	.9127
4	Johnny Dee, San Diego*	2015	374-410	.9122
5	J.J. Redick, Duke	2006	662-726	.9118
6	Greg Starrick, Kentucky/ So. III.	1972	341-375	.9093
7	Jake Moore, Nebraska	1982	446-495	.9010
8	A.J. Graves, Butler	2008	362-402	.9005
9	Steve Henson, Kansas	1990	361-401	.9002
10	Steve Alford, Indiana	1987	535-596	.8977
11	Bob Lloyd, Rutgers	1967	543-605	.8975
12	Brian Barbour, Columbia	2013	401-447	.8971
13	Jake Sullivan, Iowa	2004	354-395	.8962
14	Jim Barton, Dartmouth	1989	394-440	.8955
15	Nik Cochran, Davidson	2013	358-401	.8928
16	Tommy Boyer, Arkansas	1963	315-353	.8924
17	Donald Sims, Appalachian State	2011	545-611	.8920
18	David Kool, Western Michigan	2010	605-680	.8897
19	Gerry McNamara, Syracuse	2006	435-490	.8878
20	Brent Jolly, Tennessee Tech	2003	347-391	.8875
21	Tyler Haws, BYU*	2015	686-773	.8875
22	Marcus Wilson, Evansville	1999	455-513	.8869
23	Robby Ptaceki, Central Connecticut	2012	392-442	.8869
24	Ron Perry, Holy Cross	1980	680-768	.8854
25	Joe Crispin, Penn State	2001	448-506	.8854
26	Joseph Young, Oregon*	2015	415-469	.8849
26	Mike Joseph, Bucknell	1990	397-449	.8842
*CL	ırrent Student-Athlete			

INDIVIDUAL SEASON RECORDS Points Per Game*

Rk	Name, Years	G	Pts	Avg
1	Jimmer Fredette, 2010-11	37	1,068	28.9
2	Devin Durrant, 1983-84	31	866	27.9
3	Michael Smith, 1988-89	29	765	26.4
4	Danny Ainge, 1980-81	32	782	24.4
5	Dick Nemelka, 1965-66	25	599	24.0
6	Tyler Haws, 2013-14	33	767	23.2
7	Devin Durrant, 1982-83	29	662	22.8
8	Kresimir Cosic, 1971-72	26	581	22.4
9	Tyler Haws, 2014-15	27	601	22.3
10	Jimmer Fredette, 2009-10	34	751	22.1
11	Timo Saarelainen, 1984-85	29	639	22.0
12	Tyler Haws, 2012-13	36	780	21.7
13	John Fairchild, 1964-65	28	602	21.5
14	Michael Smith, 1987-88	32	679	21.2
15	Danny Ainge, 1977-78	30	632	21.1
16	John Fairchild, 1963-64	25	507	20.28
17	Doug Richards, 1973-74	26	527	20.27
18	Kresimir Cosic, 1972-73	26	525	20.19
19	Dave Eastis, 1959-60	24	483	20.13
20	Michael Smith, 1986-87	32	643	20.09
*M	inimum 20 Games Played			

3-Point Field Goals

Rk	Name, Years	3FG
1	Jimmer Fredette, 2010-11	124
2	Jackson Emery, 2010-11	92
3	Jonathan Tavernari, 2007-08	88
4	Jackson Emery, 2009-10	85
	Jonathan Tavernari, 2008-09	85
6	Chase Fischer, 2014-15	80
7	Jimmer Fredette, 2009-10	77
8	Andy Toolson, 1989-90	74
9	Nick Sanderson, 1992-93	73
10	Danny Bower, 1997-98	68
11	Terrell Lyday, 1999-00	67
12	Mark Bigelow, 2001-02	65
13	Mark Bigelow, 2002-03	63
	Jonathan Tavernari, 2009-10	63
15	Mike Rose, 2006-07	61
	Robbie Reid, 1994-95	61
17	Lee Cummard, 2007-08	60
	Bob Capener, 1986-87	60
	Matt Carlino, 2013-14	60
	Terrell Lyday, 2000-01	60

3-Point Field Goal Percentage*

Rk	Name, Years	3FG	3FGA	Pct
1	Nathan Call, 1991-92	45	85	.529
2	Andy Toolson, 1989-90	74	151	.490
3	Brock Reichner, 2005-06	53	110	.482
4	Austin Ainge, 2006-07	56	117	.479
5	Lee Cummard, 2007-08	60	127	.472
6	Mike Rose, 2006-07	61	131	.466
7	Mark Heslop, 1991-92	58	127	.457
8	Jimmer Fredette, 2009-10	77	175	.440
9	Skyler Halford, 2014-15	34	78	.436
10	Lee Cummard, 2006-07	40	92	.435
11	Michael Smith, 1987-88	49	113	.434
12	Jackson Emery, 2009-10	85	197	.431
13	Sam Burgess, 2007-08	56	132	.4242
14	Luiz Lemes, 2003-04	36	85	.4235
15	Mark Bigelow, 2001-02	65	154	.4220
16	Travis Hansen, 2001-02	35	83	.4216
17	Todd Christensen, 1999-00	39	93	.419
18	Mark Bigelow, 2002-03	63	151	.4172
19	Michael Vranes, 1998-99	40	96	.4166
20	Chase Fischer, 2014-15	80	193	.415
21	Mike Rose, 2004-05	56	138	.406
*M	inimum 35 3FG Made			

3-Point Field Goals Per Game*

Rk	Name, Years	G	3FGA	Pct
1	Jimmer Fredette, 2010-11	37	124	3.4
2	Chase Fischer, 2014-15	26	80	3.1
3	Jonathan Tavernari, 2008-09	33	85	2.6
4	Jonathan Tavernari, 2007-08	35	88	2.51
5	Jackson Emery, 2010-11	37	92	2.49
6	Andy Toolson, 1989-90	30	74	2.47
7	Jackson Emery, 2009-10	35	85	2.43
8	Danny Bower, 1997-98	30	68	2.267
9	Jimmer Fredette, 2009-10	34	77	2.265
10	Mark Bigelow, 2001-02	30	65	2.167
11	Nick Sanderson, 1992-93	34	73	2.147
12	Trent Whiting, 2001-02	26	55	2.115
13	Terrell Lyday, 1999-00	33	67	2.03
14	Mark Bigelow, 2002-03	32	63	1.97
15	Robbie Reid, 1994-95	32	61	1.91
	Mike Rose, 2006-07	32	61	1.91
17	Bob Capener, 1986-87	32	60	1.88
18	Mike Rose, 2004-05	30	56	1.87
19	Brock Reichner, 2005-06	29	53	1.83
20	Terrell Lyday, 2000-01	33	60	1.82

Minimum 20 Games Played Free Throw Percentage

Rk Name, Years	FT	FTA	Pct
1 Michael Smith, 1988-89	160	173	.925
2 Tyler Haws, 2009-10	110	120	.917
3 Michael Smith, 1986-87	103	114	.904
4 Bob Quinney, 1964-65	55	61	.902
Chris Nikchevich, 1983-84	55	61	.902
6 Jimmer Fredette, 2010-11	252	282	.894
7 Jimmer Fredette, 2009-10	224	251	.892
8 Tyler Haws, 2014-15	168	189	.889
9 Tyler Haws, 2013-14	223	253	.881
10 Scott Runia, 1978-79	50	57	.8772
11 Tyler Haws, 2012-13	185	211	.8770
*Minimum 50 FT Made			

Assists Per Game*

Rk	Name, Year	G	Ast	Avg
1	Matt Montague, 2001-02	30	217	7.2
2	Nathan Call, 1991-92	32	204	6.4
3	Kyle Collinsworth, 2014-15	25	141	5.6
4	Danny Ainge, 1977-78	30	158	5.3
5	Marty Haws, 1988-89	29	149	5.14
6	Randy Reid, 1995-96	28	142	5.07
7	Matt Montague, 1996-97	26	131	5.0
8	Robbie Reid, 1994-95	32	157	4.9
9	Scott Runia, 1977-78	30	145	4.83
10	Nathan Call, 1990-91	34	164	4.82
*M	linimum 20 Games Plaved			

Steals Per Game*

Rk	Name, Year	G	StI	Avg
1	Jackson Emery, 2010-11	37	101	2.7
2	Jackson Emery, 2009-10	35	91	2.6
3	Marty Haws, 1989-90	30	66	2.2
4	Kyle Collinsworth, 2014-15	25	50	2.00
	Danny Ainge, 1977-78	30	60	2.00
6	Robbie Reid, 1994-95	32	61	1.906
7	Terrell Lyday, 1999-00	33	62	1.879
8	Matt Carlino, 2012-13	36	64	1.8
9	Matt Carlino, 2013-14	35	61	1.743
10	Danny Ainge, 1978-79	27	46	1.704
*N	linimum 20 Games Played			

Most 10 Assist Games

Rk	Name, Years
1	Matt Montague, 2000-01
2	Nathan Call, 1991-92
	Kyle Collinsworth, 2010-11, 12-present
4	Mike May, 1976-77
5	Randy Reid, 1992-93
6	Kresimir Cosic, 1972-73
	Danny Ainge, 1979-80
	Danny Ainge, 1977-78
	Marty Haws, 1988-89
	Scott Runia, 1977-78
	Randy Reid, 1995-96
	Robbie Reid, 1994-95
	Matt Montague, 1996-97
	Averian Parrish, 1985-86

Triple-Doubles

Rk Name, Years	T-D
1 Kyle Collinsworth, 2010-11, 12-present	5
2 Danny Ainge	1
Fred Roberts	1
Kresimir Cosic	1
Michael Smith	1
*NCAA single-season record	

Most 5 3-Pointers Games

Rk 1	Name, Years Jimmer Fredette, 2010-11	G
2	Jackson Emery, 2010-11	6
	Chase Fischer, 2014-15	ϵ
4	Jackson Emery, 2009-10	5
	Jonathan Tavernari, 2007-08	5
6	Jonathan Tavernari, 2008-09	4

Consecutive Games with a Three

Rk	Name, Years	G
1	Jimmer Fredette, 2010-11	28
2	Jonathan Tavernari, 2008-09	22
3	Terrell Lyday, 1999-00	21
4	Chase Fischer, 2014-15	18
5	Andy Toolson, 1989-90	16
	Jonathan Tavernari, 2007-08	16
7	Mark Bigelow, 2001-02	15
	Jackson Emery, 2009-10	15

FRESHMAN SEASON RECORDS

Rk	Name, Years	G	Blk	Avg
1	Shawn Bradley, 1990-91	34	177	5.2
2	Russell Larson, 1991-92	32	41	1.3
3	Alan Pollard, 1984-85	29	30	1.0
4	Chris Miles, 2004-05	28	30	1.1
5	Trent Plaisted, 2005-06	29	27	0.9
6	Eric Mika, 2013-14	33	24	0.7
7	Fred Roberts, 1978-79	28	23	0.8
	Corbin Kaufusi, 2014-15	26	23	0.9
9	Mekeli Wesley, 1997-98	30	21	0.7
10	Eric Nielsen, 1996-97	26	19	0.7

Blocks Per Game³

Rk	Name, Years	G	Blk	Avg
1	Shawn Bradley, 1990-91	34	177	5.2
2	Russell Larson, 1991-92	32	41	1.3
3	Chris Miles, 2004-05	28	30	1.1
4	Alan Pollard, 1984-85	29	30	1.0
5	Trent Plaisted, 2005-06	29	27	0.93
6	Corbin Kaufusi, 2014-15	26	23	0.88
7	Fred Roberts, 1978-79	28	23	0.82
8	Eric Nielsen, 1996-97	26	19	0.731
9	Eric Mika, 2013-14	33	24	0.727
10	Mekeli Wesley, 1997-98	30	21	0.7
*M	inimum 20 Games Played			

INDIVIDUAL SINGLE GAME 3-Point Field Goals

Rk	Name, Years	3FG
1	Chase Fischer (Jr.) vs. Chaminade, 11/25/2014*	10
2	Jimmer Fredette (Jr.) at Arizona, 12/28/2009	9
3	Mike Rose (Sr.) vs. UNLV, 02/03/2007	8
	Matt Carlino (Jr.) vs. Portland, 02/22/2014	8
	Mike Rose (Fr.) vs. Southern Utah, 11/21/2003	8
6	Nick Sanderson (Sr.) at Utah State, 12/04/1992	7
	Jimmer Fredette (Sr.) vs. New Mexico, 03/11/201	1 7
	Jimmer Fredette (Sr.) vs. Gonzaga, 03/19/2011	7
	Jimmer Fredette (Sr.) at UNLV, 01/05/2011	7
	Danny Bower (Jr.) vs. Ohio State, 12/30/1997	7
	so set the BYU records for most threes in a half (9) most made threes without a miss (8)	and

3-Point Field Goal Percentage (Freshman)*

Rk	Name, Years	FG	FGA	Pct
1	Jonathan Tavernari vs. TCU, 01/10/2007	6	7	.857
	Anson Winder vs. Buffalo, 12/20/2011	6	7	.857
3	Jimmer Fredette vs. Hartford, 11/20/2007	4	5	.800
	Tyler Haws vs. Wyoming, 01/20/2010	4	5	.800
	Mike Rose vs. Western Oregon, 12/10/2003	4	5	.800
	Isaac Neilson at Weber State, 12/13/2014	4	5	.800
6	Michael Vranes vs. TCU, 03/02/1999	5	7	.714
7	Michael Vranes at UC-Irvine, 12/22/1998	6	9	.667
	Mark Bigelow vs. UTEP, 02/27/1999	4	6	.667
	Robbie Reid at Utah, 01/08/1994	4	6	.667
*M	inimum 5 3-Point FG Attempts			

TEAM SINGLE GAME

Most Points

Rk	Name, Years	Pts
1	vs. Sacramento State, 02/25/1993	128
2	at Americas, 12/10/1965	123
	at San Diego State, 01/24/1980	123
4	vs. Utah State, 12/19/1987	121
	vs. Chaminade, 11/25/2014	121
6	vs. Oral Roberts, 12/23/1978	120
7	vs. Hofstra, 11/30/1983	119
8	at Utah State, 02/01/1968	118
9	vs. Xavier , 12/30/1964	115
	vs. Utah State, 01/22/1966	115
	vs. Utah, 03/05/1966	115

Most Points, 1st Half

Rk	Name, Years	Pts
1	vs. Hofstra, 11/30/1983	66
	vs. Chaminade, 11/25/2014	66
3	vs. Utah, 03/05/1966	64
4	vs. Sacramento State, 02/25/1993	62
	vs. Arizona State, 02/27/1965	62
6	vs. Utah State, 12/19/1987	61
7	vs. Loyola, 12/20/1966	60
	vs. Santa Clara, 12/19/1964	60
	vs. Central Connecticut, 01/02/1988	60
	vs. Chicago State, 11/20/2010	60
	at Utah, 02/20/1965	60

3-Point Field Goals

	3FG
1 vs. Chaminade, 11/25/2014*	17
2 at Air Force, 02/09/2011	15
vs. UNLV, 02/03/2007	15
vs. Longwood, 11/18/2011	15
vs. Eastern Kentucky, 11/29/2014	15
at San Francisco, 01/03/2015**	15
vs. Santa Clara, 01/31/15	15
4 7 times	14
*Also set the BYU record for most threes in a half (14)	

**Made the second-most threes in a half in BYU history (11)

WCC RECORDS - ALL GAMES^ Scoring

Rk	Name, School	Pts
1	Hank Gathers, LMU, 1988-90	2,490
2	Kevin Foster, Santa Clara, 2008-13	2,423
3	Terrell Lowery, LMU, 1988-92	2,201
4	Anthony Ireland, LMU, 2010-14	2,169
5	Tyler Haws, BYU, 2009-10, 12-present	2,148
6	Bill Cartwright, San Francisco, 1975-79	2,116

Free Throws Made

Rk	Name, School	FT
1	Tyler Haws, BYU, 2009-10, 12-present	576
2	Mike Yoest, LMU, 1984-88	561

Free Throw Percentage*

Rk	Name, Years	FT	FTA	Pct	
1	Derek Raivio, Gonzaga	343	370	92.7	
2	Johnny Dee, San Diego	331	367	90.1	
3	Tyler Haws, BYU	576	653	88.2	
4	T.J. Campbell, Portland	152	173	87.9	
5	Rick Ragsdale, LMU	204	233	87.6	
*M	*Minimum 150 Free Throws Made				

WCC RECORDS - CONFERENCE GAMES^ Scoring

Rk Name, School	Pts
1 Hank Gathers, LMU, 1988-90	1,190
2 Anthony Ireland, LMU, 2010-14	1,080
3 Bill Cartwright, San Francisco, 1975-79	1,065
4 Tyler Haws, BYU, 2009-10, 12-present	1,063
5 Jose Slaughter, Portland, 1977-81	1,050
6 Jim McPhee, Gonzaga, 1985-90	1,031
7 Terrell Lowery, LMU, 1989-92	1,002
8 Rick Raivio, Portland, 1976-80	1,001
9 Bo Kimble, LMU, 1988-90	992
Clint Richardson, Seattle, 1974-79	992
11 Forrest McKenzie, LMU, 1981-86	986
12 David Vann, Saint Mary's, 1977-82	983
13 Frank Oleynick, Seattle, 1972-75	975
14 Quintin Dailey, San Francisco, 1978-81	955
15 Darrell Tucker, San Francisco, 1999-03	937
16 Edgar Jones, Nevada, 1975-79	921
17 William Averitt, Pepperdine, 1971-73	919
18 Jim Haderlein, LMU, 1968-71	907
19 Luther Philyaw, LMU, 1972-76	898
20 Kurt Rambis, Santa Clara, 1976-80	897
21 Bob Florence, UNLV, 1973-75	894

Free Throws Made

Rk	Name, School	FT
1	Tyler Haws, BYU, 2009-10, 12-present	284
2	Rick Adelman, Loyola Marymount, 1965-68	261
	Steve Ebey, Pepperdine, 1965-68	261

Free Throw Percentage*

Rk Name, Years	FT	FTA	Pct
1 Derek Raivio, Gonzaga	158	167	94.6
2 Johnny Dee, San Diego	158	172	91.8
3 Mitch Burley, Santa Clara	95	106	89.6
4 Dan Dickau, Gonzaga	156	175	89.1
5 Jim McPhee, Gonzaga	219	248	88.3
6 Rick Ragsdale, LMU	128	145	88.3
7 Haywood Eaddy, LMU	92	105	87.6
8 Steve Nash, Santa Clara	199	229	86.9
9 Tyler Haws, BYU	284	329	86.3
10 Darren Cooper, Portland	158	184	85.9

*Minimum 70 Free Throws Made

^Only include seasons in which student-athlete competed in the West Coast Conference

BYU BASKETBALL

BYU'S RECORD WHEN	l				
Venue	14-15	Н	Α	N	Under Rose
Overall	19-8	11-3	6-3	2-2	251-86
Home	11-3	_	_	_	142-15
Away	6-3	_	_	_	74-46
Neutral	2-2	_	_	_	35-25
Lead at the half/end of game	14-15	Н	Α	N	Under Rose
BYU leads at the half	17-3	10-1	5-2	2-0	209-26
Opponent leads at the half	2-4	1-1	1-1	0-2	36-55
Score tied at the half	0-1	0-1	0-0	0-0	6-5
BYU leads w/5 min left	18-1	10-0	6-1	2-0	237-9
Opponent leads w/5 min left	0-6	0-3	0-2	0-1	11-75
Score tied w/5 min left	1-1	1-0	0-0	0-1	3-2
BYU leads w/1 min left	19-1	11-0	6-0	2-1	245-2
Opponent leads w/1 min left	0-6	0-3	0-3	0-0	3-79
Score tied w/1 min left	0-1	0-0	0-0	0-1	3-5
Game goes into overtime	1-2	1-0	0-0	0-2	8-7
BYU scores	14-15	Н	Α	N	Under Rose
100-plus points	2-0	1-0	0-0	1-0	14-1
90-99 points	8-0	4-0	3-0	1-0	47-2
80-89 points	4-3	2-1	2-0	0-2	83-12
70-79 points	5-3	4-0	1-3	0-0	83-26
60-69 points	0-2	0-2	0-0	0-0	20-39
60 or less points	0-0	0-0	0-0	0-0	4-6
Opponent scores	14-15	Н	Α	N	Under Rose
100-plus points	0-0	0-0	0-0	0-0	2-3
90-99 points	1-1	1-0	0-0	0-1	3-8
80-89 points	4-4	1-1	2-2	1-1	15-32
70-79 points	6-1	5-0	0-1	1-0	57-35
60-69 points	5-2	3-2	2-0	0-0	103-8
50-59 points	1-0	1-0	0-0	0-0	51-0
50 or less points	2-0	0-0	1-0	0-0	20-0
BYU double figure scorers	14-15	Н	Α	N	Under Rose
One player in double figures	0-0	0-0	0-0	0-0	1-4
Two players in double figures	4-2	3-1	1-0	0-1	30-21
Three players in double figures	3-3	0-2	3-1	0-0	88-37
Four players in double figures	8-2	5-0	1-2	2-0	88-19
Five players in double figures	3-1	2-0	1-0	0-1	33-5
Six players in double figures	0-0	0-0	0-0	0-0	10-0
Seven players in double figures Shooting, rebounding and TOs	1-0	1-0	0-0	0-0	1-0
BYU shoots 50% or better	14-15	7-0	A 3-0	1-0	Under Rose 112-9
Opponent shoots 50% or better	1-0	1-0	0-0	0-0	15-31
BYU outshoots opponent	14-1	7-0	5-1	2-0	204-16
Opponent outshoots BYU	5-7	4-3	1-2	0-2	46-68
Teams shoot equal FG%	0-0	0-0	0-0	0-2	1-2
BYU outrebounds opponent	16-0	8-0	6-0	2-0	192-23
Opponent outrebounds BYU	3-5	3-2	0-0	0-2	48-57
BYU, opponent tie in rebounds	0-3	0-1	0-2	0-0	11-6
BYU has a positive TO margin	11-4	9-1	2-1	0-2	159-34
BYU has a negative TO margin	6-2	2-2	3-0	1-0	67-43
BYU, opponent tie in TOs	2-2	0-0	1-2	1-0	25-9
Wins, losses and rest	14-15	Н	A	N	Under Rose
Coming off a win	11-7	6-3	4-2	1-2	182-68
Coming off a loss	8-1	5-0	2-1	1-0	69-18
Two-plus days between games	10-6	5-3	4-2	1-1	204-66
One day between games	6-1	4-0	2-1	0-0	34-7
Playing the next day	2-1	1-0	0-0	1-1	12-13
Days	14-15	Н	Α	N	Under Rose
Monday	0-1	0-0	0-0	0-1	6-2
Tuesday	4-0	2-0	1-0	1-0	37-6
Wednesday	1-2	1-1	0-0	0-1	50-14
Thursday	4-2	2-1	2-1	0-0	30-20
Friday	1-0	1-0	0-0	0-0	24-7
Saturday	9-3	5-1	3-2	1-0	104-37
DUNKS					
DOINKS					

DUNKS		
	2014-15	Career
Nate Austin	0	16
Tyler Haws	4	18
Josh Sharp	2	14
Anson Winder	1	3
Kyle Collinsworth	17	45
Frank Bartley IV	0	2
Luke Worthington	3	3
Dalton Nixon	4	4
Corbin Kaufusi	7	7
Ryan Andrus	1	1
Isaac Neilson	2	2
BYU	41	
Opponents	22	

BYU'S RECORD WHEN	١				
On television	14-15	Н	Α	N	Under Rose
All games on TV	19-8	11-3	6-3	2-2	214-80
On BYUtv	10-0	8-0	1-0	1-0	73-6
On ESPN	0-0	0-0	0-0	0-0	1-2
On ESPN2	2-4	1-1	0-1	1-2	9-17
On ESPNU	3-2	2-2	1-0	0-0	15-6
On ESPNEWS	0-0	0-0	0-0	0-0	1-0
On TWC/ROOT Sports	2-2	0-0	2-2	0-0	6-6
On truTV	0-0	0-0	0-0	0-0	1-3
On CBS	0-0	0-0	0-0	0-0	4-5
On CBS Sports Network	1-0	0-0	1-0	0-0	15-7
On Pac-12 Network	0-0	0-0	0-0	0-0	0-2
On KJZZ	1-0	0-0	1-0	0-0	1-0
Top 25	14-15	Н	Α	N	Under Rose
vs. a top 25 opponent	0-3	0-2	0-0	0-1	9-27
as a top 25 team	0-0	0-0	0-0	0-0	57-16
Months	14-15	Н	Α	N	Under Rose
November	5-2	4-0	0-0	1-2	49-12
December	6-2	3-2	2-0	1-0	57-20
January	6-3	3-1	3-2	0-0	61-22
February	2-1	1-0	1-1	0-0	53-13
March	0-0	0-0	0-0	0-0	31-18
April	0-0	0-0	0-0	0-0	0-1
Margin of victory/defeat	14-15	Н	Α	N	Under Rose
1-4 points	2-3	2-1	0-1	0-1	26-20
5-9 points	3-5	3-2	0-2	0-1	44-25
10-15 points	4-0	2-0	2-0	0-0	62-24
16-19 points	2-0	0-0	2-0	0-0	30-12
20-29 points	4-0	3-0	0-0	1-0	52-5
30-39 points	3-0	0-0	2-0	1-0	24-0
40-49 points	0-0	0-0	0-0	0-0	8-0
50+ points	1-0	1-0	0-0	0-0	5-0

FREE THROW STREAKS				
Haws	31	3/8/14 - 11/14/14		
Halford	25	2/13/14 - 12/29/14		
Haws	24	12/2/14 - 12/10/14		
Haws	16	12/27/14 - 12/29/14		
Haws	15	1/29/15 - 2/5/15		
Haws	14	11/26/14 - 12/2/14		
Haws	14	1/15/15 - 1/17/15		
Nixon	13	11/19/14 - present		
Collinsworth	12	11/29/14 - 12/6/14		
Fischer	12	12/27/14 - 1/15/15		
Halford	12	1/15/15 - 1/29/15		
Haws	12	1/24/15 - 1/29/15		
Winder	10	12/23/14 - 12/27/14		
Bartley	10	12/6/14 - 1/3/15		
Haws	10	1/8/15 - 1/15/15		

LATE GAME FREE THROWS, 5:00-2:00						
Player	Season	Career				
Nate Austin	2-2 (1.000)	5-10 (.500)				
Kyle Collinsworth	13-16 (.813)	29-46 (.630)				
Tyler Haws	23-25 (.920)	86-95 (.905)				
Josh Sharp	3-4 (.750)	7-12 (.583)				
Anson Winder	6-6 (1.000)	15-19 (.789)				
Skyler Halford	4-4 (1.000)	11-12 (.917)				
Frank Bartley IV	5-6 (.833)	6-8 (.750)				
Luke Worthington	0-0 (.000)	1-2 (.500)				
Isaac Neilson	3-6 (.500)	3-6 (.500)				
Corbin Kaufusi	3-5 (.600)	3-5 (.600)				
Chase Fischer	4-6 (.667)	4-6 (.667)				
Jake Toolson	2-2 (1.000)	2-2 (1.000)				
Totals	68-82 (.829)					
Under Rose	633-863 (.733)					

LATE GAME FREE THROWS, 2:00-0:00						
Player	Season	Career				
Nate Austin	1-2 (.500)	13-20 (.650)				
Kyle Collinsworth	14-16 (.875)	29-48 (.630)				
Tyler Haws	19-20 (.950)	90-97 (.928)				
Josh Sharp	0-0 (.000)	8-12 (.667)				
Anson Winder	21-29 (.704)	40-58 (.690)				
Luke Worthington	0-0 (.000)	2-4 (.500)				
Frank Bartley IV	4-7 (.571)	5-14 (.357)				
Skyler Halford	20-22 (.909)	32-34 (.941)				
Chase Fischer	3-4 (.750)	3-4 (.750)				
Isaac Neilson	1-3 (.333)	1-3 (.333)				
Dalton Nixon	3-3 (1.000)	3-3 (1.000)				
Corbin Kaufusi	2-3 (.667)	2-3 (.667)				
Jordan Ellis	0-2 (.000)	0-2 (.000)				
Totals	88-111 (.793)					
Under Rose	818-1090 (.750)					

BYU BASKETBALL

2014-15 SCORING BY HALF (BYU-OPPONENT)												
Opponent	1st half	Margin	FG %	2nd half	Margin	FG %	OT	Margin	FG %	Final	Margin	FG %
Long Beach State	46-47	-1	53.8-50.0	49-43	+6	50.0-58.6	_		_	95-90	+5	51.9-54.1
Arkansas-Little Rock	37-28	+9	46.7-25.8	54-34	+20	59.0-43.3	_	_	_	91-62	+29	53.6-34.4
Southern Virginia	49-22	+27	47.2-28.6	52-26	+26	62.5-29.6	_	_	_	101-48	+53	54.4-29.0
vs. San Diego State	33-41	-8	39.9-48.5	34-26	+8	43.3-47.6	20 -25	-5	30.0-50.0	87-92	-5	38.5-48.5
vs. Chaminade	66 -43	+23	62.2-38.9	55-42	+13	48.6-36.1	_	_	_	121 -85	+36	55.4-37.5
vs. Purdue	35-40	-5	37.9-50.0	46-41	+5	53.6-41.7	4-6	-2	20.0-42.9	85-87	-2	43.5-45.8
Eastern Kentucky	32-30	+2	50.0-52.4	58-46	+12	64.5 -46.4	_	_	_	90-76	+14	58.2-49.0
at Utah State	31-32	-1	33.3-46.4	60 -49	+11	45.5-44.8	_	_	_	91-81	+10	39.4-45.6
vs. Hawai'i	37-30	+7	41.2-37.5	53-40	+13	57.7-38.2	_	_	_	90-70	+20	48.3-37.9
Utah	31-30	+1	42.9-40.7	30-35	-5	32.4-52.4	_	_	_	61-65	-4	36.9-45.8
at Weber State	39-25	+14	57.1-36.0	37-35	+2	54.3-37.3	_	_	_	76-60	+16	54.3-37.3
Stanford	36-35	+1	43.8-48.5	43-42	+1	41.4-48.5	_	_	_	79-77	+2	42.6-48.5
UMass	32-30	+2	38.2-37.0	30-32	-2	36.4-63.6	15-9	+6	66.7 -30.0	77-71	+6	39.0-45.8
Gonzaga	43-43	0	46.7-50.0	37-44	-7	32.1-48.4		_	_	80-87	-7	39.7-49.2
Portland	43-37	+6	45.2-40.7	54-51	+3	55.9-52.8	_	_	_	97-88	+9	50.8-47.6
at Santa Clara	41-22	+19	53.6-28.6	40-24	+16	40.0-32.1	_	_	_	81-46	+35	47.2-30.4
at San Francisco	57-29	+28	74.1 -38.5	42-39	+3	46.4-43.8	_		_	99-68	+31	60.0 -41.4
Pepperdine	29-39	-10	36.4-46.7	32-28	+4	40.0-37.5	_	_	_	61-67	-6	38.1-42.6
Loyola Marymount	47-36	+11	50.0-43.8	38-36	+2	52.0-46.4	_	_	_	85-72	+13	50.9-45.0
at Pacific	43-34	+9	53.3-50.0	50-46	+4	54.5-41.9	_	_	_	93-80	+13	53.8-45.8
at Saint Mary's	37-45	-8	44.0-45.5	40-37	+3	46.7-50.0	_	_	_	77-82	-5	45.5-47.5
at San Diego	38-33	+5	53.3-36.7	36-44	-8	36.4-50.0	_	_	_	74-77	-3	44.4-43.3
San Francisco	34-30	+4	37.5-44.0	44-44	0	42.4-51.6	_	_	_	78-74	+4	40.0-48.2
Santa Clara	35-29	+6	34.6-34.4	43-28	+15	46.4-34.5	_	_	_	78-57	+21	40.7-34.4
at Pepperdine	38-25	+13	56.0-34.6	36-55	-19	39.3-64.0	_	_	_	74-80	-6	47.2-49.0
at Loyola Marymount	40-30	+10	51.9-35.5	47-38	+9	40.6-54.2		_	_	87-68	+19	45.8-43.6
Saint Mary's	42-30	+12	53.3-42.3	40-30	+10	46.4-39.1	_	_	_	82-60	+22	50.0-40.8
Pacific												
San Diego												
at Portland												
at Gonzaga												
Season Totals	39.7-33.1	+6.5	47.2-41.1	43.7-38.3	+5.4	46.9-45.5	13.0-13.3	-0.3	32.1-41.4	84.8-73.0	+11.9	46.8-43.2

^{*} Superlatives in bold

Opponent	Points	/Paint	Points	Off TO	2nd Char	nce Points	Fastbre	ak Points	Bench	Points	Big Run	Big Lead
Long Beach State	24	34	19	15	4	13	9	7	43	26	9-0/6-0	10/5
Arkansas-Little Rock	52	20	24	7	10	13	14	0	34	21	14-0/8-0	31/3
Southern Virginia	54	16	35	8	20	12	24	2	66	26	16-0/7-0	56/-
vs. San Diego State	28	40	15	13	15	22	4	8	29	30	8-0/11-0	5/11
vs. Chaminade	34	32	27	8	17	17	11	9	50	29	16-0/8-0	36/-
vs. Purdue	28	38	17	9	16	7	14	2	27	20	7-0/11-0	4/8
Eastern Kentucky	30	26	22	17	12	5	10	2	33	15	9-0/6-0	25/3
at Utah State	26	26	18	4	18	8	11	2	24	4	12-0/6-0	14/5
vs. Hawai'i	34	38	12	22	14	11	16	4	21	7	13-0/13-0	24/9
Utah	26	32	24	13	10	7	8	6	16	27	14-0/10-0	4/13
at Weber State	14	30	21	15	7	7	0	0	25	10	10-0/7-0	20/-
Stanford	30	28	22	13	25	13	9	5	13	12	8-0/11-0	13/2
UMass	28	32	18	15	14	14	6	10	41	17	10-0/12-0	7/7
Gonzaga	24	36	11	13	9	13	6	6	40	15	9-0/12-0	6/16
Portland	44	22	22	6	12	6	16	0	14	14	13-0/9-0	22/5
at Santa Clara	22	16	20	5	6	0	6	2	33	7	17-0/6-0	38/-
at San Francisco	28	26	11	10	18	4	2	2	28	10	11-0/6-0	35/3
Pepperdine	30	22	9	9	16	8	6	4	6	31	7-0/6-0	-/14
Loyola Marymount	20	26	27	11	10	19	9	2	12	17	13-0/8-0	17/-
at Pacific	26	40	17	20	12	7	7	8	17	37	10-0/5-0	16/-
at Saint Mary's	26	42	18	17	6	12	0	6	8	15	11-0/10-0	6/11
at San Diego	14	20	15	11	16	16	0	0	22	46	7-0/8-0	9/7
San Francisco	34	34	27	8	12	7	10	4	20	23	8-0/5-0	8/4
Santa Clara	8	20	9	9	14	15	2	0	31	11	18-0 /5-0	27/6
at Pepperdine	36	30	11	11	19	11	4	8	19	30	14-0/8-0	16/9
at Loyola Marymount	30	22	11	9	19	8	4	2	31	30	9-0/10-0	20/5
Saint Mary's	28	32	21	12	21	11	10	2	28	17	13-0/5-0	31/-
Pacific												
San Diego												
at Portland												
at Gonzaga												
Season Totals	778	780	503	310	372	286	218	103	731	547		
Times Led, Record (W/L/T)	9-2/8	-6/2-0	16-5/2	2-1/1-2	12-4/4	1-3/3-1	15-3/2	2-3/2-2	15-2/3	3-6/1-0		
Under Rose (W/L/T)	159-30/7	6-54/16-2	198-33/4	15-48/8-5	159-36/7	6-46/16-4	182-44/43	3-28/26-14	145-34/9	98-49/7-3		

^{*} Superlatives in bold



2014-15 WCC Standings (as of 2/12/15)

(Overall	Pct	WCC	Pct
Gonzaga	25-1	.962	13-0	1.000
Saint Mary's	18-6	.750	10-3	.769
BYU	19-8	.704	9-5	.643
Pepperdine	15-10	.600	8-6	.571
San Diego	14-12	.538	7-7	.500
Portland	15-10	.600	6-7	.462
Santa Clara	11-15	.423	5-9	.357
San Francisco	10-16	.385	4-10	.286
Loyola Marymount	8-18	.308	4-10	.286
Pacific	10-15	.400	2-11	.154

2014-15 WCC Players of the Week

Nov. 17	Brandon Clark, Santa Clara
Nov. 24	Brad Waldow, Saint Mary's
Dec. 1	Kevin Pangos, Gonzaga
Dec. 8	Kyle Collinsworth, BYU
Dec. 15	Kyle Wiltjer, Gonzaga
Dec. 22	Dulani Robinson, Pacific
Dec. 29	Kyle Collinsworth, BYU
Jan. 5	Przemek Karnowski, Gonzaga
Jan. 12	Stacy Davis, Pepperdine
Jan. 19	Brad Waldow, Saint Mary's
Jan. 26	Brandon Clark, Santa Clara
Feb. 2	Domantas Sabonis, Gonzaga
Feb. 9	Kyle Collinsworth, BYU

2014-15 Preseason All-WCC Team

Player	School	Yr.	Pos.
Jared Brownridge	Santa Clara	So.	G
Kyle Collinsworth	BYU	Jr.	G
Stacy Davis	Pepperdine	Jr.	F
Johnny Dee	San Diego	Sr.	G
Tyler Haws	BYU	Sr.	G
Przemek Karnowski	Gonzaga	Jr.	С
Kevin Pangos	Gonzaga	Sr.	G
Kruize Pinkins	San Francisco	Sr.	F
Thomas van der Mars	Portland	Sr.	С
Brad Waldow	Saint Mary's	Sr.	С

2014-15 WCC Preseason Poll

Team (First Place Votes)	Points
1. Gonzaga (9)	81
2. BYU (1)	69
3. Saint Mary's	62
4. San Francisco	59
5. San Diego	47
6. Portland	45
7. Pepperdine	29
7. Santa Clara	29
9. Loyola Marymount	19
10. Pacific	10

TEAM WCC Stats (as of 2/12/15)	All	Conf
Scoring Offense	1	1
Scoring Defense	10	9
Scoring Margin	2	2
FT Percentage	1	1
FG Percentage	2	2
FG Percentage Defense	7	6
3FG Percentage	3	5
3FG Percentage Defense	3	1
3-Point FG Made/Game	1	1
Rebounding Offense	1	2
Rebounding Defense	8	5
Rebounding Margin	4	2
Blocked Shots	6	6
Assists	1	1
Steals	1	2
	1	2
Turnover Margin Assist/Turnover Ratio	2	2
Offensive Rebounds	2	4
Defensive Rebounds	2	2
Defensive Reb Pct	3	3
Offensive Reb Pct	5	
NCAA Stats (as of 2/12/15)	Rank	Actual
Won-Lost Percentage	64	70.4
Scoring Offense	1	84.8
Scoring Defense	317	73.0
Scoring Margin	21	11.9
Field-Goal Percentage	43	46.8
Field-Goal Pct Defense	199	43.2
3-Point Field Goals/Game	21	8.7
3-Point Field-Goal Pct	45	38.0
3-Point FG Defense	73	31.7
Free-Throw Percentage	4	77.5
Rebound Margin	43	4.8
Assists Per Game	3	17.5
Assist Turnover Ratio	12	1.45
Blocked Shots Per Game	249	2.7
Steals Per Game	44	7.7
Turnovers Per Game	102	12.1
Turnover Margin	64	1.7
Personal Fouls Per Game	291	20.2
Total Blocks	212	74
Total Assists	1	473
Total Rebounds	1	1042
Free Throw Attempts	1	688
riee illiow Allempis	1	533
Free Throws Made		040
<u>'</u>	9	619
Free Throws Made	9 7	235
Free Throws Made 3-Point Field Attempts	_	
Free Throws Made 3-Point Field Attempts Total 3-Point FGs Made	7	235
Free Throws Made 3-Point Field Attempts Total 3-Point FGs Made Total Steals	7	235 209
Free Throws Made 3-Point Field Attempts Total 3-Point FGs Made Total Steals Few Turnovers	7 17 234	235 209 326
Free Throws Made 3-Point Field Attempts Total 3-Point FGs Made Total Steals Few Turnovers Fewest Fouls	7 17 234 337	235 209 326 546

INDIVIDUAL				
WCC (as of 2/12/15)	Top BYU player - All	Rank	Top BYU player - Conf	Rank
Scoring	Tyler Haws	1	Tyler Haws	1
Rebounding	Kyle Collinsworth	2	Kyle Collinsworth	1
FG Percentage	Anson Winder	13	Skyler Halford	8
Assists	Kyle Collinsworth	3	Kyle Collinsworth	1
FT Percentage	Tyler Haws	2	Tyler Haws	3
Steals	Kyle Collinsworth	1	Kyle Collinsworth	3
3FG Percentage	Skyler Halford	4	Skyler Halford	5
3FG Made/Game	Chase Fischer	1	Chase Fischer	1
Blocked Shots	Corbin Kaufusi	Т9	Corbin Kaufusi	6
Assist/TO Ratio	Kyle Collinsworth	8	Kyle Collinsworth	3
Offensive Rebounds	Kyle Collinsworth	7	Kyle Collinsworth	T7
Defensive Rebounds	Kyle Collinsworth	2	Kyle Collinsworth	1
Minutes Played	Tyler Haws	7	Tyler Haws	8
NCAA Stats (as of 2/12/15)	RYLI Player	Rank	Actual	

Minutes Played	Tyler Haws	7	Tyler Ha	l۷
NCAA Stats (as of 2/12/15)	BYU Player	Rank	Actual	1
Points Per Game	Tyler Haws	2	22.3	ı
Field Goal Percentage	Tyler Haws	107	47.6	ı
3-Point FGs Per Game	Chase Fischer	19	3.08	ı
3-Point FG Percentage	Chase Fischer	34	41.5	ı
Free-Throw Percentage	Tyler Haws	15	88.9	ı
Rebounds Per Game	Kyle Collinsworth	47	8.5	ı
Assists Per Game	Kyle Collinsworth	24	5.6	ı
Steals Per Game	Kyle Collinsworth	37	2.0	ı
Total Points	Tyler Haws	1	601	ı
Total Rebounds	Kyle Collinsworth	42	212	ı
Double-Doubles	Kyle Collinsworth	28	10	ı
Triple-Doubles	Kyle Collinsworth	1	5	ı
Total Assists	Kyle Collinsworth	17	141	ı
Total Field Goals Made	Tyler Haws	1	195	ı
Total Minutes	Tyler Haws	75	857	ı
Total 3-Point FG Attempts	Chase Fischer	11	193	ı
Total 3-Point FGs Made	Chase Fischer	7	80	ı
Total Steals	Kyle Collinsworth	30	50	
Total FG Attempts	Tyler Haws	1	410	
Free Throws Made	Tyler Haws	2	168	
Free Throw Attempts	Tyler Haws	5	189	1
Defensive Rebounds/Game	Kyle Collinsworth	35	6.16	1

В	YU BASKETBALL						ROST	ER AND CAREER HIGHS
No	. Name	Pos.	Ht.	Wt.	Yr.	Hometown (Previous School)	Pronunciations	
1	Chase Fischer	G	6-3	195	Jr.	Ripley, W.Va. (Wake Forest)		
2	Jordan Ellis	G	6-1	185	Jr.	Medford, Ore. (North Medford HS)	JAMAL AYTES	BOB MEDINA
3	Tyler Haws	G	6-5	200	Sr.	Alpine, Utah (Lone Peak HS)	ATE-s or 8's	meh-DEE-nuh
5	Kyle Collinsworth	G	6-6	215	Jr.	Provo, Utah (Provo HS)	- SKYLER HALFORD	TERRY NASHIF
10	Ryan Andrus	G	6-10	220	Fr.	American Fork, Utah (American Fork HS)	- HAL-ford	NASH-if
12	Josh Sharp	F	6-7	185	Sr.	Highland, Utah (Utah)	-	
15	Jake Toolson	G	6-5	210	Fr.	Gilbert, Ariz. (Highland HS)	CORBIN KAUFUSI	ROBERT RAMOS
20	Anson Winder	G	6-3	195	Sr.	Las Vegas, Nev. (Bishop Gorman HS)	KAW-foo-see	RAY-mus
21	Kyle Davis*	F	6-7	225	Jr.	Draper, Utah (Utah State)	_	
23	Skyler Halford	G	6-1	180	Sr.	Orem, Utah (SLCC)	ANSON WINDER	
24	Frank Bartley IV	G	6-3	200	So.	Baton Rouge, La. (Future College Prep)	AN-sun WINE-der	
25	Jordan Chatman	G	6-4	195	Fr.	Vancouver, Wash. (Union HS)	_	
30	Dalton Nixon	F	6-8	230	Fr.	Orem, Utah (Orem HS)	_	
33	Nate Austin	F	7-0	230	Sr.	Alpine, Utah (Lone Peak HS)	_	
35	Isaac Neilson	С	6-10	230	Fr.	Mission Viejo, Calif. (Mission Viejo HS)	_	
40	Jamal Aytes	F	6-6	230	So.	San Diego, Calif. (JSerra Catholic HS)	_	
41	Luke Worthington	F	6-10	245	So.	Mequon, Wis. (Homestead HS)	_	
44	Corbin Kaufusi	С	6-10	260	Fr.	Provo, Utah (Timpview HS)	_	

Head Coach: Dave Rose, 10th year (Houston, 1983)

Assistant Coaches: Terry Nashif (BYU, 2005); Tim LaComb (Utah, 2006); Mark Pope (Kentucky, 1996)

Director of Basketball Operations: Cody Fueger (Utah, 2006) Coordinator of Player Development: Garrett Faucette (BYU, 2008)

Team Trainer: Robert Ramos (BYU, 1995)

Strength and Conditioning Coach: Bob Medina (UNLV, 1988)

201	4-15 SEASON AN	D CARE	ER HIGHS		
#	Player		Points	Rebounds	Assists
1	Chase Fischer	Season	30 vs. Chaminade	5 vs. Hawaii, at Saint Mary's	5, twice, last vs. Hawai'i
		Career	same	same	same
2	Jordan Ellis	Season	2 vs. SVU	2 vs. Chaminade	1, twice, last vs. Hawai'i
		Career	same	same	same
3	Tyler Haws	Season	35 at Utah State	8 vs. Utah	6 vs. Portland
		Career	48 at Portland (13-14)	13 vs. Weber State (13-14)	6 vs. Idaho State (09-10), vs. Portland (14-15)
5	Kyle Collinsworth	Season	23 at Loyola Marymount	15 vs. UMass, at Santa Clara	11 at Pacific
		Career	23 vs. LMU (13-14), at LMU (14-15)	16 vs. Loyola Marymount (13-14)	same
10	Ryan Andrus	Season	5, twice, last vs. Santa Clara	8 vs. Santa Clara	1 vs. SVU, at Pepperdine
		Career	same	same	same
12	Josh Sharp	Season	8 vs. Saint Mary's	7 at LMU	5 vs. Saint Mary's
		Career	14 at Gonzaga (12-13), vs. SCU (12-13)	12 vs. LMU (12-13)	same
15	Jake Toolson	Season	15 vs. Southern Virginia	7 vs. Southern Virginia	4 vs. Southern Virginia
		Career	same	same	same
20	Anson Winder	Season	25 vs. UMass	8 vs. Chaminade	6 vs. Hawai'i
		Career	same	same	9 vs. Northern Arizona (11-12)
23	Skyler Halford	Season	18 vs. Long Beach State	5 vs. Portland	7 vs. Long Beach State, vs. Santa Clara
		Career	28 vs. San Diego (13-14)	6, twice, last vs. Santa Clara (13-14)	same
24	Frank Bartley IV	Season	9 vs. Saint Mary's	6 vs. Southern Virginia	7 vs. Southern Virginia
		Career	16 vs. Mount St. Mary's (13-14)	7 vs. Mount St. Mary's, at LMU (13-14)	same
30	Dalton Nixon	Season	10 vs. Southern Virginia	4, 4 times, last at Saint Mary's	4 at San Francisco
		Career	same	same	same
33	Nate Austin	Season	8 vs. Arkansas-Little Rock	11 vs. Arkansas-Little Rock	3 vs. Long Beach State, vs. Chaminade
		Career	15 vs. Weber State (11-12)	16 vs. San Francisco (13-14)	4 vs. ENMU (12-13), vs. PVAMU (13-14)
35	Isaac Neilson	Season	15 at Weber State	9 vs. Santa Clara	2 vs. Southern Virginia
		Career	same	same	same
41	Luke Worthington	Season	12 vs. Southern Virginia	6 at Utah State	1, 5 times, last vs. Pacific
		Career	same	same	1, 9 times, last vs. Pacific
44	Corbin Kaufusi	Season	8 vs. Chaminade	6 vs. Chaminade, at Santa Clara	1, twice, last vs. Portland
		Career	same	same	same

GEOGRAPHIC BREAKDOWN	
Arizona	Jake Toolson
California	Jamal Aytes, Isaac Neilson
Louisiana	Frank Bartley IV
Nevada	Anson Winder
Oregon	Jordan Ellis
Utah	Ryan Andrus, Nate Austin, Kyle Collinsworth, Kyle Davis, Skyler Halford, Tyler Haws, Corbin Kaufusi, Dalton Nixon, Josh Sharp
Washington	Jordan Chatman
West Virginia	Chase Fischer
Wisconsin	Luke Worthington

CLASS BREAKD	OWN		
Seniors	Juniors	Sophomores	Freshmen
Nate Austin Skyler Halford Tyler Haws Josh Sharp Anson Winder	Kyle Collinsworth Kyle Davis* Jordan Ellis Chase Fischer	Jamal Aytes Frank Bartley IV Luke Worthington	Ryan Andrus Jake Toolson Jordan Chatman Dalton Nixon Isaac Neilson Corbin Kaufusi
	*Sitting out in 2014-15 d	ue to NCAA transfer rules	3

BYU BASKETBALL **CHASE FISCHER**

#1 • CHASE FISCHER 6-3 • 195 • JR • GUARD



RIPLEY, WEST VIRGINIA WAKE FOREST

2014 15 SEASON LICUS

2014	- 15 SEASON FIGHS
PTS	30 vs. Chaminade – 11/25/14
1st H	27 vs. Chaminade – 11/25/14
2nd H	12 vs. Hawai'i – 12/6/14
REB	5, twice, last at Saint Mary's - 1/17/15
AST	5, twice, last vs. Hawai'i - 12/6/14
STL	3 vs. Hawai'i – 12/6/14
BLK	1, twice, last vs. LMU - 1/10/15
FGM	10 vs. Chaminade – 11/25/14
FGA	14, twice, last vs. Stanford – 12/20/14
3PM	10 vs. Chaminade – 11/25/14
3PA	13 vs. Chaminade – 11/25/14
FTM	5 vs. LBSU - 11/14/14
FTA	5. twice, last vs. Hawai'i - 12/6/14

MISCELLANEOUS

	14-15	Career
Double-Figure Points	17 (15-2)	same
20-plus Points	4 (4-0)	same
Double-Figure Reb	0 (0-0)	same
Double-Doubles	0 (0-0)	same
3-plus Steals	2 (2-0)	same
3-plus Blocks	0 (0-0)	same
3-plus 3-point FG	13 (11-2)	same
Scoring Leader	3 (3-0)	same
Rebound Leader	0 (0-0)	same
Assist Leader	0 (0-0)	same

2014-15 SEASON - PPG: 13.5 RPG: 2.2 APG: 2.3 SPG: 0.8 BPG: 0.1 FG%: .436 3FG%: .415 FT%: .776

Last Time Out

• Finished with 14 points, 4 rebounds, 2 steals and 1 assist and was 4 of 8 from 3-point range against Saint Mary's

In 2014-15 • Junior

- · A team captain
- Set a BYU record with 10 threes vs. Chaminade for a career-high 30 points
- Scored 17 points on 4 of 8 3-point shooting and 5 of 5 from the free throw line \dots also had 5 assists, 3 rebounds and 1 steal vs. Long Beach State
- Totaled 19 points on 7 of 12 shooting, 4 of 7 from three, vs. UALR
- Had 20 points, hit 4 of 8 threes, added 3 rebounds and 2 assists vs. EKU
- Totaled 20 points, 5 boards, 5 assists and 3 steals vs. Hawai'i
- Totaled 16 points, 3 rebounds, 2 assists and 2 steals vs. Portland
- Had 20 points and was 6 of 9 from 3-point range ... added 2 assists, 1 steal and 1 rebound at San Francisco
- Had 19 points and was 5 of 8 from 3-point range plus 4 assists, 3 rebounds, 1 block and 1 steal against LMU
- Hit 5 of 9 from three and 18 points and added 2 boards and 1 assist at Pacific
- Totaled 18 points on 5 of 9 from 3 and added 2 rebounds and 1 assist against Santa Clara

Before BYU

• Played in 62 games and started six times for the Wake Forest Demon Deacons in 2011-12 and 2012-13

- A team captain as a sophomore in 2012-13
- As a sophomore averaged 4.5 points and 1.1 rebounds in 14.2 minutes per game while shooting .395 from the field, .422 from three and .600 from the free-throw line
- Scored a career-high 15 points while hitting a career-best 5 of 8 from three vs. High Point on Dec. 5, 2012
- Scored in double figures five times and hit two-plus threes 10 times
- As a freshman in 2011-12 averaged 6.3 points, 2.2 rebounds and 1.5 assists in 26.1 minutes per game and shot .350 from the field, .320 from three and .821 from the free-throw line
- Scored in double figures nine times and hit two-plus threes 12 times
- · Prepped at Ripley High School
- A 2011 first-team Parade All-American
- 2011 Gatorade Boys Basketball Player of the Year for the state of
- West Virginia and a McDonald's All-America nominee
- Two-time first team all-state selection in 2009-10 and 2010-11
- Received the 2011 Bill Evans Award, which goes to the state's player of the year (was second in the voting as a junior)

- Parents are John and Robin Fischer
- Older brother Noah played college basketball at Marshall and University of Charleston
- · Before committing to Wake Forest was also recruited by Marshall, Ohio, UCF and VCU

DCacons in 2011	12 0110 20	12 10																						
2014-15 GAM	E-BY-G/	ME																						
Opponent	Date	GS	Min	FG	FGA	Pct	3FG	FGA	Pct	FT	FTA	Pct	Off	Def	TR	Avg	PF	F0	Α	TO	Blk	Stl	Pts	Avg
Long Beach State	11/14/14	*	31	4	9	.444	4	8	.500	5	5	1.000	0	3	3	3.0	3	0	5	2	0	1	17	17.0
Arkansas-Little Rock	11/18/14	*	28	7	12	.583	4	7	.571	1	1	1.000	0	2	2	2.5	1	0	1	2	0	1	19	18.0
Southern Virginia	11/19/14	*	16	4	9	.444	0	4	.000	2	4	.500	0	3	3	2.7	1	0	3	2	0	0	10	15.3
vs. San Diego State	11/24/14	*	42	4	13	.308	3	9	.333	0	0	.000	0	1	1	2.3	2	0	2	3	1	1	11	14.3
vs. Chaminade	11/25/14	*	23	10	14	.714	10	13	.769	0	0	.000	0	0	0	1.8	2	0	3	0	0	1	30	17.4
vs. Purdue	11/26/14	*	38	2	11	.182	2	11	.182	1	2	.500	0	3	3	2.0	1	0	2	3	0	1	7	15.7
Eastern Kentucky	11/29/14	*	27	7	12	.583	4	8	.500	2	3	.667	0	3	3	2.1	2	0	2	3	0	0	20	16.3
at Utah State	12/02/14	*	17	1	9	.111	1	5	.200	0	0	.000	1	2	3	2.3	1	0	1	0	0	1	3	14.6
vs. Hawai'i	12/06/14	*	32	6	11	.545	4	9	.444	4	5	.800	1	4	5	2.6	2	0	5	3	0	3	20	15.2
Utah	12/10/14	*	22	1	5	.200	1	5	.200	0	0	.000	0	0	0	2.3	4	0	1	1	0	0	3	14.0
at Weber State	12/13/14	*	33	4	8	.500	4	7	.571	1	2	.500	0	0	0	2.1	3	0	4	1	0	0	13	13.9
Stanford	12/20/14	*	31	6	14	.429	2	6	.333	2	2	1.000	1	0	1	2.0	1	0	3	3	0	2	16	14.1
UMass	12/23/14	*	35	3	12	.250	2	8	.250	0	0	.000	0	1	1	1.9	1	0	2	1	0	2	8	13.6
Gonzaga	12/27/14	*	19	2	7	.286	1	6	.167	3	4	.750	1	1	2	1.9	2	0	1	2	0	0	8	13.2
Portland	12/29/14	*	27	5	7	.714	2	3	.667	4	4	1.000	1	2	3	2.0	2	0	2	2	0	2	16	13.4
at Santa Clara	01/01/15	*	27	4	9	.444	2	5	.400	4	4	1.000	0	3	3	2.1	1	0	3	3	0	0	14	13.4
at San Francisco	01/03/15	*	23	7	12	.583	6	9	.667	0	0	.000	0	1	1	2.0	0	0	2	0	0	1	20	13.8
Pepperdine	01/08/15	*	29	3	9	.333	2	6	.333	0	0	.000	0	1	1	1.9	2	0	2	1	0	0	8	13.5
Loyola Marymount	01/10/15	*	30	6	9	.667	5	8	.625	2	2	1.000	1	2	3	2.0	2	0	4	0	1	1	19	13.8
at Pacific	01/15/15	*	23	6	11	.545	5	9	.556	1	2	.500	0	2	2	2.0	3	0	1	2	0	0	18	14.0
at Saint Mary's	01/17/15	*	31	6	15	.400	5	12	.417	2	3	.667	1	4	5	2.1	2	0	2	1	0	0	19	14.2
at San Diego	01/24/15	*	25	3	8	.375	0	3	.000	0	0	.000	0	1	1	2.1	2	0	1	2	0	1	6	13.9
San Francisco	01/29/15	*	26	2	10	.200	1	8	.125	1	1	1.000	0	2	2	2.1	1	0	3	1	0	1	6	13.5
Santa Clara	01/31/15		24	6	12	.500	5	9	.556	1	1	1.000	0	2	2	2.1	1	0	1	2	0	0	18	13.7
at Pepperdine	02/05/15											DN	IΡ											
at Loyola Marymount	02/07/15	*	22	3	9	.333	1	7	.143	0	0	.000	0	2	2	2.1	0	0	1	1	0	0	7	13.4
Saint Mary's	02/12/15	*	30	4	9	.444	4	8	.500	2	4	.500	2	2	4	2.2	0	0	1	1	0	2	14	13.5
Pacific	02/14/15																							
San Diego	02/19/15																							
at Portland	02/26/15																							
at Gonzaga	02/28/15																							
Totals		25	711	116	266	.436	80	193	.415	38	49	.776	9	47	56	2.2	42	0	59	42	2	21	350	13.5

CAREE	KSIA	(11511	ICS (F	ALL G	AME	5)																			
Year	GP	GS	Min	Avg	FG	FGA	Pct	3FG	FGA	Pct	FT	FTA	Pct	Off	Def	TR	Avg	PF	FO	Α	TO	Blk	Stl	Pts	Avg
2014-15	26	25	711	27.3	116	266	.436	80	193	.415	38	49	.776	9	47	56	2.2	42	0	59	42	2	21	350	13.5
TOTAL	26	25	711	27.3	116	266	.436	80	193	.415	38	49	.776	9	47	56	2.2	42	0	59	42	2	21	350	13.5
CAREE	R STA	TIST	CS (C	ONF	EREN	ICE G	AME	S)																	
Year	GP	GS	Min	Avg	FG	FGA	Pct	3FG	FGA	Pct	FT	FTA	Pct	Off	Def	TR	Avg	PF	FO	Α	TO	Blk	Stl	Pts	Avg
2014-15	13	12	336	25.8	57	127	.449	39	93	.419	20	25	.800	6	25	31	2.4	18	0	25	18	1	8	173	13.3
TOTAL	13	12	336	25.8	57	127	.449	39	93	.419	20	25	.800	6	25	31	2.4	18	0	25	18	1	8	173	13.3

BYU BASKETBALL JORDAN ELLIS

#2 • JORDAN ELLIS 6-1 • 180 • JR • GUARD



MEDFORD, OREGON PORTLAND STATE

2014-

2014-15 SEASON - PPG: 0.2 RPG: 0.3 APG: 0.3 SPG: 0.1 BPG: 0.0 FG%: .500 3FG%: .000 FT%: .000

Last Time Out

• Played 2 minutes against Saint Mary's

In 2014-15 • Junior

• Scored 2 points in 16 minutes during his BYU debut against SVU

Before BYU

- A three-time letterwinner at North Medford High School
- A three-time first-team all-conference honoree
- North Medford's all-time leading scorer
- Lettered in football and track
- Also attended Grayson County College in Texas and Portland State prior to BYU

Personal

- Parents are Jerry and Dee Ellis
- · Has two brothers and one sister
- Served a two-year mission for The Church of Jesus Christ of Latterday Saints in Boston, Massachusetts

2014-15 SEASON HIGHS 2 vs. SVU - 11/19/14 1st H 2 vs. SVU - 11/19/14 REB 2 vs. Chaminade - 11/25/14 AST 1, 3 times, last at Santa Clara - 1/1/15 1 at Santa Clara - 1/1/15 BLK FGM 1 vs. SVU - 11/19/14 FGA 1, twice, last at San Francisco - 1/3/15 3PM 3PA FTM FTA

MISCELLANE	OUS	
	14-15	Career
Double-Figure Points	0 (0-0)	same
20-plus Points	0 (0-0)	same
Double-Figure Reb	0 (0-0)	same
Double-Doubles	0 (0-0)	same
3-plus Steals	0 (0-0)	same
3-plus Blocks	0 (0-0)	same
3-plus 3-point FG	0 (0-0)	same
Scoring Leader	0 (0-0)	same
Rebound Leader	0 (0-0)	same
Assist Leader	0 (0-0)	same

2014-15 GAME	E-BY-GA	ME																						
Opponent	Date	GS	Min	FG	FGA	Pct	3FG	FGA	Pct	FT	FTA	Pct	Off	Def	TR	Avg	PF	F0	Α	TO	Blk	Stl	Pts	Avg
Long Beach State	11/14/14											D١												
Arkansas-Little Rock	11/18/14											D۱	IΡ											
Southern Virginia	11/19/14		16	1	1	1.000	0	0	.000	0	0	.000	0	0	0	0.0	1	0	0	0	0	0	2	2.0
vs. San Diego State	11/24/14											DN	IP.											
vs. Chaminade	11/25/14		5	0	0	.000	0	0	.000	0	0	.000	0	2	2	1.0	0	0	1	0	0	0	0	1.0
vs. Purdue	11/26/14											DN	IP.											
Eastern Kentucky	11/29/14		0+	0	0	.000	0	0	.000	0	0	.000	0	0	0	0.7	0	0	0	0	0	0	0	0.7
at Utah State	12/02/14											DN	IP.											
vs. Hawai'i	12/06/14		1	0	0	.000	0	0	.000	0	0	.000	0	0	0	0.5	0	0	1	1	0	0	0	0.5
Utah	12/10/14											DN	••											
at Weber State	12/13/14											DN												
Stanford	12/20/14											DN	_											
UMass	12/23/14		0+	0	0	.000	0	0	.000	0	0	.000	0	0	0	0.4	0	0	0	0	0	0	0	0.4
Gonzaga	12/27/14											DN	••											
Portland	12/29/14											DN	_											
at Santa Clara	01/01/15		4	0	0	.000	0	0	.000	0	0	.000	0	0	0	0.3	0	0	1	0	0	1	0	0.3
at San Francisco	01/03/15		3	0	1	.000	0	0	.000	0	0	.000	0	0	0	0.3	1	0	0	0	0	0	0	0.3
Pepperdine	01/08/15											D١	••											
Loyola Marymount	01/10/15											DN	IP.											
at Pacific	01/15/15		1	0	0	.000	0	0	.000	0	2	.000	0	1	1	0.4	0	0	0	0	0	0	0	0.3
at Saint Mary's	01/17/15											DN												
at San Diego	01/24/15											DN	••											
San Francisco	01/29/15											DN	_											
Santa Clara	01/31/15		4	0	0	.000	0	0	.000	0	0	.000	0	0	0	0.3	1	0	0	0	0	0	0	0.2
at Pepperdine	02/05/15		0+	0	0	.000	0	0	.000	0	0	.000	0	0	0	0.3	0	0	0	0	0	0	0	0.2
at Loyola Marymount	02/07/15		1	0	0	.000	0	0	.000	0	0	.000	0	1	1	0.4	1	0	0	0	0	0	0	0.2
Saint Mary's	02/12/15		2	0	0	.000	0	0	.000	0	0	.000	0	0	0	0.3	0	0	0	0	0	0	0	0.2
Pacific	02/14/15																							
San Diego	02/19/15																							
at Portland	02/26/15																							
at Gonzaga	02/28/15																							
Totals		0	37	1	2	.500	0	0	.000	0	2	.000	0	4	4	0.3	4	0	3	1	0	1	2	0.2

CAREE	KSIA	IIISII	CS (A	ALL G	AME:	S)																			
Year	GP	GS	Min	Avg	FG	FGA	Pct	3FG	FGA	Pct	FT	FTA	Pct	Off	Def	TR	Avg	PF	FO	Α	TO	Blk	Stl	Pts	Avg
2014-15	12	0	37	3.1	1	2	.500	0	0	.000	0	2	.000	0	4	4	0.3	4	0	3	1	0	1	2	0.2
TOTAL	12	0	37	3.1	1	2	.500	0	0	.000	0	2	.000	0	4	4	0.3	4	0	3	1	0	1	2	0.2
CAREE	R STA	TIST	ره ار	ONE	EDEN	ICE G	AME	5)																	
			<i>9</i>	ONE	-11-1	IOL G	AIVIL.	رد																	
Year	GP	GS	Min	Avg	FG	FGA	Pct	3FG	FGA	Pct	FT	FTA	Pct	Off	Def	TR	Avg	PF	FO	А	ТО	Blk	Stl	Pts	Avg
			<u> </u>						FGA 0	Pct .000	FT 0	FTA 2	Pct .000	Off 0	Def 2	TR 2	Avg 0.3	PF 3	FO 0	A 1	TO 0	Blk 0	Stl 1	Pts 0	Avg 0.0

BYU BASKETBALL

#3 • TYLER HAWS 6-5 • 195 • SR • GUARD



ALPINE, UTAH LONE PEAK HS

2014	-15 SEASON HIGHS
PTS	35 at Utah State - 12/2/14
1st H	17 vs. LMU - 1/10/14
2nd H	26 at Utah State - 12/2/14
REB	8 vs. Utah - 12/10/14
AST	6 vs. Portland – 12/29/14
STL	3, twice, last vs. USF - 1/29/15
BLK	3 vs. Purdue - 11/26/14
FGM	11 vs. Pepperdine – 1/8/15
FGA	24 vs. SDSU - 11/24/14
3PM	5 vs. SDSU - 11/24/14
3PA	9 vs. SDSU - 11/24/14
FTM	13 vs. Purdue – 11/26/14
FTA	14 vs. Purdue – 11/26/14
	·

CAR	EER HIGHS
PTS	48 at Portland - 1/23/14
1st H	29, vs. Virginia Tech – 12/29/12
2nd H	32 at Portland – 1/23/14 (includes OT)
REB	13 vs. Weber State - 11/08/13
AST	6, twice, last vs. Portland - 12/29/14
STL	4 vs. Air Force – 2/13/10
BLK	3 vs. Purdue - 11/26/14
FGM	17 at Portland – 1/23/14
FGA	34 at Portland - 1/23/14
3РМ	6 vs. Virginia Tech – 12/29/12
3PA	9 vs. San Diego State - 11/24/14
FTM	14, twice, last vs. USF - 3/10/14
FTA	14, 5 times, last vs. Purdue - 11/26/14

MISCELLANE	ous	
	14-15	Career
Double-Figure Points	26 (18-8)	114 (82-32)
20-plus Points	19 (12-7)	70 (48-22)
Double-Figure Reb	0 (0-0)	3 (3-0)
Double-Doubles	0 (0-0)	3 (3-0)
3-plus Steals	1 (1-0)	12 (10-2)
3-plus Blocks	1 (0-1)	1 (0-1)
3-plus 3-point FG	6 (4-2)	18 (14-4)
Scoring Leader	21 (13-8)	70 (46-24)
Rebound Leader	3 (1-2)	16 (11-5)
Assist Leader	3 (2-1)	15 (9-6)

2014-15 SEASON - PPG: 22.3 RPG: 4.4 APG: 2.4 SPG: 0.9 BPG: 0.3 FG%: .476 3FG%: .371 FT%: .889

Last Time Out

Totaled 15 points, 4 rebounds and 2 assists against Saint Mary's

In 2014-15 • Senior

- A team captainNamed Preseason All-WCC as voted on by the league's coaches
- Scored a season-high 32 points, hit 13 of 14 from the free throw line and added a career-best 3 blocks against Purdue
- Scored a season-high 35 points on 10 of 19 shooting from the field, 12 of 13 from the free throw line vs. Utah State ... added 6 rebounds, 2 assists
- Totaled 22 points, 7 rebounds and 1 steal at San Francisco ... broke the 2.300 point mark
- Scored 26 points and added 4 rebounds, 3 assists and 1 steal against LMU ... set BYU career record for free throws made with 628
- Scored 26 points and added 5 boards, 3 assists and 2 steals at Pacific
- Had a streak of 60-consecutive games scoring in double figures
 Scored 21 points and added 4 assists, 3 rebounds and 1 steal vs. Santa Clara ... passed Danny Ainge for second BYU's career scoring list

In 2013-14 • Junior

- Named an Honorable Mention All-American by the Associated Press Named WCC Player of the Year, to the All-WCC Team and the WCC All-Tournament Team
- Named to the USBWA All-District VIII First Team, the NABC All-District 9 First Team and the Basketball Times All-District Team (Rockies)
- Named to the All-High Major First Team, the WCC Player of the Year and to the All-WCC First Team by CollegeSportsMadness.com
- Two-time WCC Player of the Week (Jan. 13, Feb. 1)

Ranked 6th in the nation in points per game at 23.2 (6th all-time at BYU for a single season). 5th in total points, 6th in field goal attempts and field goals made, 5th in free throws made, 27th in attempts and 19th in free throw

In 2012-13 • Sophomore

- Named to All-West Coast Conference Team, USBWA All-District VIII First Team and NABC All-District 9 First Team
- Ranked 7th in the NCAA in scoring (the only BYU sophomore to finish in the top 10 and only the fifth Cougar to do so), 102nd in field goal percentage and 17th in free throw percentage

- In 2011-12 Freshman
 Named to All-MWC Third Team, Academic All-MWC and the HoopTV Las Vegas Classic All-Tournament Team
- Averaged 11.3 points and 4.2 rebounds and shot .498 from the field, .368 from three and .917 from the free throw line

Before BYU

- · Played for Quincy Lewis at Lone Peak High School
- Named Deseret News Mr. Basketball as a junior and senior
- Led Lone Peak to state titles as a sophomore and junior
- Participated in the NBA Top 100 camp in Charlottesville, Va., and the Reebok All-America camp in Philadelphia in summer of 2008

- · Parents are Marty and Tiffanie Haws
- Served a mission for The Church of Jesus Christ of Latter-day Saints in the Philippines
- Was born in Belgium


2014-15 GAM	E-BY-GA	ME																						
Opponent	Date	GS	Min	FG	FGA	Pct	3FG	FGA	Pct	FT	FTA	Pct	Off	Def	TR	Avg	PF	F0	Α	TO	Blk	Stl	Pts	Avg
Long Beach State	11/14/14	*	33	7	13	.538	2	5	.400	5	6	.833	0	3	3	3.0	3	0	1	4	1	3	21	21.0
Arkansas-Little Rock	11/18/14	*	30	6	11	.545	1	4	.250	5	6	.833	0	4	4	3.5	0	0	5	1	0	2	18	19.5
Southern Virginia	11/19/14	*	17	3	10	.300	0	2	.000	7	7	1.000	1	2	3	3.3	2	0	1	2	0	0	13	17.3
vs. San Diego State	11/24/14	*	48	9	24	.375	5	9	.556	3	4	.750	2	0	2	3.0	1	0	1	4	0	1	26	19.5
vs. Chaminade	11/25/14	*	16	6	7	.857	1	2	.500	6	6	1.000	1	0	1	2.6	2	0	3	0	0	0	19	19.4
vs. Purdue	11/26/14	*	40	9	19	.474	1	3	.333	13	14	.929	0	5	5	3.0	0	0	2	2	3	0	32	21.5
Eastern Kentucky	11/29/14	*	31	10	15	.667	4	8	.500	2	2	1.000	2	2	4	3.1	1	0	4	2	0	0	26	22.1
at Utah State	12/02/14	*	32	10	19	.526	3	8	.375	12	13	.923	2	4	6	3.5	3	0	2	2	0	1	35	23.8
vs. Hawai'i	12/06/14	*	34	9	17	.529	2	5	.400	10	10	1.000	2	5	7	3.9	2	0	1	1	0	1	30	24.4
Utah	12/10/14	*	39	9	22	.409	3	5	.600	2	3	.667	2	6	8	4.3	3	0	1	2	1	0	23	24.3
at Weber State	12/13/14	*	31	5	10	.500	1	2	.500	8	10	.800	2	5	7	4.5	1	0	5	4	0	1	19	23.8
Stanford	12/20/14	*	33	8	15	.533	3	7	.429	5	7	.714	1	2	3	4.4	1	0	4	0	0	0	24	23.8
UMass	12/23/14	*	27	2	9	.222	0	3	.000	0	1	.000	0	3	3	4.3	0	0	2	0	0	0	4	22.3
Gonzaga	12/27/14	*	33	4	12	.333	0	3	.000	9	9	1.000	0	4	4	4.3	1	0	1	0	0	0	17	21.9
Portland	12/29/14	*	35	8	20	.400	1	5	.200	7	8	.875	1	4	5	4.3	2	0	6	1	0	2	24	22.1
at Santa Clara	01/01/15	*	24	5	9	.556	0	2	.000	4	5	.800	1	2	3	4.3	0	0	3	1	0	1	14	21.6
at San Francisco	01/03/15	*	28	8	12	.667	3	4	.750	3	4	.750	3	4	7	4.4	1	0	0	0	0	1	22	21.6
Pepperdine	01/08/15	*	38	11	22	.500	2	5	.400	2	2	1.000	2	4	6	4.5	0	0	1	1	2	1	26	21.8
Loyola Marymount	01/10/15	*	31	9	16	.563	1	4	.250	7	7	1.000	2	2	4	4.5	0	0	3	3	0	1	26	22.1
at Pacific	01/15/15	*	35	8	16	.500	1	1	1.000	9	10	.900	1	4	5	4.5	2	0	3	2	0	2	26	22.3
at Saint Mary's	01/17/15	*	36	9	19	.474	1	4	.250	9	11	.818	4	2	6	4.6	2	0	3	3	0	2	28	22.5
at San Diego	01/24/15	*	34	5	13	.385	0	2	.000	10	11	.909	0	2	2	4.5	2	0	3	2	0	0	20	22.4
San Francisco	01/29/15	*	36	9	20	.450	1	5	.200	9	10	.900	0	4	4	4.4	0	0	1	2	0	3	28	22.7
Santa Clara	01/31/15	*	29	6	15	.400	2	4	.500	7	7	1.000	1	2	3	4.4	1	0	4	1	0	1	21	22.6
at Pepperdine	02/05/15	*	36	7	16	.438	1	5	.200	7	9	.778	2	2	4	4.4	1	0	0	4	0	1	22	22.6
at Loyola Marymount	02/07/15	*	32	7	16	.438	2	5	.400	6	6	1.000	4	2	6	4.4	1	0	3	2	0	1	22	22.5
Saint Mary's	02/12/15	*	19	6	13	.462	2	4	.500	1	1	1.000	1	3	4	4.4	4	0	2	0	0	0	15	22.3
Pacific	02/14/15																							
San Diego	02/19/15																						\perp	
at Portland	02/26/15																							
at Gonzaga	02/28/15					.=.															_			
Totals		27	857	195	410	.476	43	116	.371	168	189	.889	37	82	119	4.4	36	0	65	46	7	25	601	22.3

CAREE	R STA	ITSTI	ICS (A	ALL G	AMES	S)																			
Year	GP	GS	Min	Avg	FG	FGA	Pct	3FG	FGA	Pct	FT	FTA	Pct	Off	Def	TR	Avg	PF	FO	Α	TO	Blk	Stl	Pts	Avg
2009-10	35	33	924	26.4	131	263	.498	25	68	.368	110	120	.917	49	97	146	4.2	53	0	54	41	5	26	397	11.3
2012-13	36	36	1235	34.3	276	571	.483	43	113	.381	185	211	.877	49	116	165	4.6	54	0	71	71	5	45	780	21.7
2013-14	33	33	1143	34.6	252	544	.463	40	99	.404	223	253	.881	33	93	126	3.8	75	1	49	63	9	34	767	23.2
2014-15	27	27	857	31.7	195	410	.476	43	116	.371	168	189	.889	37	82	119	4.4	36	0	65	46	7	25	601	22.3
TOTAL	131	129	4159	31.7	854	1788	.478	151	396	.381	686	773	.887	168	388	556	4.2	218	1	239	221	26	130	2545	19.4
CAREE	R STA	TIST	CS (C	CONF	FREN	ICF G	AME	S)																	

CAREE	R STA	TIST	ics (c	ONF	EREN	ICE G	AME	S)																	
Year	GP	GS	Min	Avg	FG	FGA	Pct	3FG	FGA	Pct	FT	FTA	Pct	Off	Def	TR	Avg	PF	FO	Α	TO	Blk	Stl	Pts	Avg
2009-10	16	16	424	26.5	57	129	.442	14	37	.378	51	55	.927	24	40	64	4.0	18	0	28	18	2	13	179	11.2
2012-13	16	16	562	35.1	117	247	.474	15	41	.366	80	98	.816	18	55	73	4.6	24	0	24	26	0	18	329	20.6
2013-14	18	18	617	34.3	143	298	.480	23	50	.460	114	131	.870	13	40	53	2.9	40	1	29	34	7	19	423	23.5
2014-15	14	14	446	31.9	102	219	.466	17	53	.321	90	100	.900	22	41	63	4.5	17	0	33	22	2	16	311	22.2
TOTAL	64	64	2049	32.0	419	893	.469	69	181	.381	335	384	.872	77	176	253	4.0	99	1	114	100	11	66	1242	19.4

BYU BASKETBALL KYLE COLLINSWORTH

#5 • KYLE COLLINSWORTH 6-6 • 210 • JR • GUARD



PROVO, UTAH PROVO HS

2014-15 SEASON HIGHS

	10 011 10011
PTS	23 at LMU - 2/7/15
1st H	14, twice, last vs. Saint Mary's - 2/12/15
2nd H	16, twice, last vs. Portland - 12/29/14
REB	15, twice, last at Santa Clara - 1/1/15
AST	11 at Pacific - 1/15/15
STL	6 vs. Purdue – 11/26/14
BLK	2, twice, last vs. Portland - 12/29/14
FGM	8 vs. Hawai'i - 12/6/14
FGA	15 vs. Utah - 12/10/14
3PM	1, 5 times, last vs. Gonzaga – 12/27/14
3PA	2, 5 times, last vs. Gonzaga - 12/27/14
FTM	10 at Utah State - 12/2/14
FTA	13 vs. Portland – 12/29/14

CAREER HIGHS 23, twice, last at LMU - 2/7/15 1st H 16 vs. LMU - 3/8/14 16 vs. SDSU - 11/24/14 2nd H 16 vs. LMU - 3/8/14 RFB AST 11 at Pacific - 1/15/15 6 vs. Purdue - 11/26/14 BI K 3, twice, last vs. LMU - 1/11/14 FGM 10 vs. LMU - 3/8/14 FGA 16 vs. San Francisco - 3/10/14 3PM 2, twice, last at UMass - 1/1/11 3PA 5 vs. Fresno Pacific - 1/1/11 FTM 10 at Utah State - 12/2/14 FTA 13 vs. Portland - 12/29/14

MICCELLANICOLI

MISCELLANE	008	
	14-15	Career
Double-Figure Points	19 (12-7)	59 (42-17)
20-plus Points	4 (3-1)	7 (6-1)
Double-Figure Reb	11 (9-2)	24 (19-5)
Double-Doubles	10 (8-2)	18 (14-4)
3-plus Steals	10 (8-2)	23 (19-4)
3-plus Blocks	0 (0-0)	1 (1-0)
3-plus 3-point FG	0 (0-0)	0 (0-0)
Scoring Leader	2 (2-0)	8 (7-1)
Rebound Leader	19 (13-6)	44 (33-11)
Assist Leader	18 (13-5)	40 (27-13)

2014-15 SEASON - PPG: 13.0 RPG: 8.5 APG: 5.8 SPG: 2.0 BPG: 0.3 FG%: .478 3FG%: .263 FT%: .731

Last Time Out

 Had 17 points, 9 rebounds, 2 assists and 1 steal against Saint Mary's ... reached 1,000 points in his career

<u>In 2014-15 • Junior</u>

- Set the NCAA single-season record with 5 triple-doubles
- · A team captain
- Posted a season-high 21 points and added 7 rebounds, 6 assists and 3 steals vs. San Diego State
- Posted a double-double with 20 points and 10 rebounds to go with 4 assists, 1 block and 3 steals vs. Utah State ... hit a career-best 10 of 10 from the free throw line
- Recorded BYU's first triple-double since 1988 with 19 points, 12 rebounds and 10 assists vs. Hawai'i
- Recorded a double-double against UMass with 18 points, 15 rebounds, 4 assists and 3 steals
- Recorded his third triple-double of the season with 12 points, 12 rebounds and 10 assists ... added 1 steal against San Francisco
 Recorded his NCAA single-season record-tying fourth triple-double at
- Pacific with 17 points, 11 rebounds, 11 assists, 1 block and 3 steals
 Set the NCAA single season record for triple-doubles with his fifth of the year ... recorded 23 points, 12 rebounds, 10 assists at LMU

In 2013-14 • Sophomore

- A team captain
- Named to the All-WCC Team and the WCC All-Tournament Team
 Ranked 83rd in the nation in assists per game, 89th in steals, 86th in
- Hanked 83rd in the nation in assists per game, 89th in steals, 8 rebounds, 60th in total assists and 58th in total rebounds

- Ranked 2nd in the WCC in rebounding, 3rd in steals, 3rd in assists 3rd in defensive rebounds, 5th in offensive rebounds
- One of four players in the NCAA ranked in the top 100 in rebounds and assists

In 2010-11 • Freshman

 Averaged 5.8 points, 5.1 rebounds, 2.1 assists and 1.1 steals while shooting .481 from the field

Before BYU

- Played for Craig Drury and helped Provo High to state titles as a freshman and sophomore, a second-place state finish as a junior and a trip to the state semifinals as a senior
- trip to the state semifinals as a senior
 Participated in the NBA Players' Association Top 100 camp in Virginia in the summer of 2009
- Named Deseret News Mr. Basketball, Salt Lake Tribune Male Athlete
 of the Year and Utah Gatorade Player of the Year as a senior and
 earned first-team all-state honors from the Deseret News and the Salt
 Lake Tribune and was the Daily Herald's All-Valley Player of the Year

- Parents are Jeff and Alisa
- Has two sisters and two brothers
- Brother is Chris Collinsworth, a former forward for the Cougars
- Served a mission for The Church of Jesus Christ of Latter-day Saints in Russia

Opponent	Date																							
	Date	GS	Min	FG	FGA	Pct	3FG	FGA	Pct	FT	FTA	Pct	Off	Def	TR	Avg	PF	F0	Α	T0	Blk	Stl	Pts	Avg
Long Beach State	11/14/14	*	13	3	6	.500	0	1	.000	0	0	.000	1	1	2	2.0	3	0	1	5	0	1	6	6.0
Arkansas-Little Rock	11/18/14	*	17	2	5	.400	0	0	.000	1	4	.250	3	5	8	5.0	3	0	6	4	0	1	5	5.5
Southern Virginia	11/19/14											D١	IΡ											
vs. San Diego State	11/24/14	*	45	7	14	.500	1	2	.500	6	8	.750	1	6	7	5.7	4	0	6	2	0	3	21	10.7
vs. Chaminade	11/25/14	*	21	4	10	.400	0	0	.000	6	7	.857	3	5	8	6.3	1	0	6	3	0	3	14	11.5
vs. Purdue	11/26/14	*	40	3	10	.300	0	1	.000	3	4	.750	1	3	4	5.8	4	0	8	4	1	6	9	11.0
Eastern Kentucky	11/29/14	*	23	3	5	.600	1	1	1.000	4	5	.800	1	3	4	5.5	2	0	5	4	0	3	11	11.0
at Utah State	12/02/14	*	33	5	12	.417	0	2	.000	10	10	1.000	4	6	10	6.1	1	0	4	2	1	3	20	12.3
vs. Hawai'i	12/06/14	*	35	8	14	.571	1	2	.500	2	4	.500	2	10	12	6.9	1	0	10	6	2	1	19	13.1
Utah	12/10/14	*	38	7	15	.467	1	2	.500	2	5	.400	1	8	9	7.1	2	0	5	2	1	1	17	13.6
at Weber State	12/13/14	*	19	1	2	.500	0	0	.000	0	0	.000	0	2	2	6.6	4	0	2	4	0	1	2	12.4
Stanford	12/20/14	*	34	6	12	.500	0	0	.000	3	4	.750	3	7	10	6.9	3	0	7	5	0	2	15	12.6
UMass	12/23/14	*	39	5	12	.417	0	0	.000	8	11	.727	5	10	15	7.6	2	0	4	3	0	3	18	13.1
Gonzaga	12/27/14	*	31	5	11	.455	1	2	.500	2	3	.667	2	8	10	7.8	1	0	10	4	0	1	13	13.1
Portland	12/29/14	*	32	6	8	.750	0	0	.000	9	13	.692	4	4	8	7.8	2	0	4	2	2	2	21	13.6
at Santa Clara	01/01/15	*	29	3	9	.333	0	0	.000	2	2	1.000	4	11	15	8.3	1	0	6	2	0	3	8	13.3
at San Francisco	01/03/15	*	27	5	7	.714	0	0	.000	2	2	1.000	0	12	12	8.5	2	0	10	2	0	1	12	13.2
Pepperdine	01/08/15	*	25	1	8	.125	0	3	.000	2	2	1.000	1	2	3	8.2	3	0	2	3	0	2	4	12.6
Loyola Marymount	01/10/15	*	30	4	5	.800	0	0	.000	5	8	.625	4	6	10	8.3	2	0	8	2	0	4	13	12.7
at Pacific	01/15/15	*	38	6	10	.600	0	1	.000	5	6	.833	3	8	11	8.4	1	0	11	2	1	3	17	12.9
at Saint Mary's	01/17/15	*	28	3	7	.429	0	0	.000	4	4	1.000	0	6	6	8.3	4	0	3	1	0	0	10	12.8
at San Diego	01/24/15	*	29	6	14	.429	0	1	.000	1	2	.500	1	8	9	8.3	1	0	3	2	0	0	13	12.8
San Francisco	01/29/15	*	33	4	11	.364	0	0	.000	0	1	.000	2	4	6	8.2	2	0	6	1	0	2	8	12.5
Santa Clara	01/31/15											DN	IP.											
at Pepperdine	02/05/15	*	32	6	9	.667	0	1	.000	1	3	.333	4	6	10	8.3	3	0	2	4	0	0	13	12.6
at Loyola Marymount	02/07/15	*	36	7	14	.500	0	0	.000	9	11	.818	6	6	12	8.5	2	0	10	1	0	3	23	13.0
Saint Mary's	02/12/15	*	32	7	14	.500	0	0	.000	3	4	.750	2	7	9	8.5	0	0	3	2	0	1	17	13.2
Pacific	02/14/15																							
San Diego	02/19/15																							
at Portland	02/26/15																							
at Gonzaga	02/28/15																							
Totals		25	759	117	244	.480	5	19	.263	90	123	.732	58	154	212	8.5	54	0	141	72	8	50	329	13.2

CAREE	R STA	36 27 926 25.7 78 162 .481 7 27 .259 46 81 .568 55 12 34 34 1136 33.4 175 352 .497 8 22 .364 117 203 .576 85 19 25 25 759 30.4 117 244 .480 5 19 .263 90 123 .732 58 15																							
Year	GP	GS	Min	Avg	FG	FGA	Pct	3FG	FGA	Pct	FT	FTA	Pct	Off	Def	TR	Avg	PF	FO	Α	TO	Blk	Stl	Pts	Avg
2010-11	36	27	926	25.7	78	162	.481	7	27	.259	46	81	.568	55	128	183	5.1	73	1	75	56	16	39	209	5.8
2013-14	34	34	1136	33.4	175	352	.497	8	22	.364	117	203	.576	85	190	275	8.1	82	1	156	89	15	57	475	14.0
2014-15	25	25	759	30.4	117	244	.480	5	19	.263	90	123	.732	58	154	212	8.5	54	0	141	72	8	50	329	13.2
TOTAL	95	86	2821	29.7	370	758	.488	20	68	.294	253	407	.622	198	472	670	7.1	209	2	372	217	39	146	1013	10.7
CAREE	R STA	TIST	CS (C	ONF	EREN	ICE G	AMES	S)																	
Year	GP	GS	Min	Avg	FG	FGA	Pct	3FG	FGA	Pct	FT	FTA	Pct	Off	Def	TR	Avg	PF	FO	Α	TO	Blk	Stl	Pts	Avg
2010-11	15	10	365	24.3	26	57	.456	3	8	.375	23	31	.742	20	59	79	5.3	31	1	32	26	8	10	78	5.2
2013-14	18	18	583	32.4	93	181	.514	3	8	.375	65	112	.580	51	86	137	7.6	43	1	82	48	6	37	254	14.1
2014-15	13	13	402	30.9	63	127	.496	1	8	.125	45	61	.738	33	88	121	9.3	24	0	77	28	3	22	172	13.2
TOTAL	46	41	1350	29.3	182	365	.499	7	24	.292	133	204	.652	104	233	337	7.3	98	2	191	102	17	69	504	11.0

BYU BASKETBALL RYAN ANDRUS

#10 • RYAN ANDRUS 6-11 • 215 • FR • FORWARD



AMERICAN FORK, UTAH AMERICAN FORK HS

2014-15 SEASON HIGHS

	10 011 10011
PTS	5, twice, last vs. Santa Clara - 1/31/15
1st H	5, twice, last vs. Santa Clara - 1/31/15
2nd H	2, twice, last at Santa Clara - 1/1/15
REB	8 vs. Santa Clara - 1/31/15
AST	1, twice, last at Pepperdine - 2/5/15
STL	2 vs. Saint Mary's - 2/12/15
BLK	1, twice, last vs. Saint Mary's- 2/12/15
FGM	2 at Pacific - 1/15/15
FGA	2, 4 times, last vs. Saint Mary's - 2/12/15
3PM	1 at Pacific - 1/15/15
3PA	1, 5 times, last vs. Saint Mary's – 2/12/15
FTM	5 vs. Santa Clara - 1/31/15
FTA	6 vs. Santa Clara - 1/31/15

MISCELLANEOUS 14-15 Double-Figure Points 0 (0-0) same 20-plus Points 0 (0-0) same Double-Figure Reb 0 (0-0)same Double-Doubles 0 (0-0) same 3-plus Steals 0(0-0)same 3-plus Blocks 0 (0-0) same 3-plus 3-point FG 0(0-0)same Scoring Leader 0 (0-0) Rebound Leader 0 (0-0) same Assist Leader 0 (0-0) same

CAREER STATISTICS (ALL GAMES)

2014-15 SEASON - PPG: 1.6 RPG: 1.4 APG: 0.2 SPG: 0.2 BPG: 0.2 FG%: .500 3FG%: .200 FT%: .750

Last Time Out

• Finished with 2 points, 2 steals, 1 block and 1 rebound against Saint Mary's

<u>In 2014-15</u>

- Scored 3 points, grabbed 3 rebounds and had an assist in 16 minutes against Southern Virginia
- Scored a career-best 5 points and hit his first career three at Pacific
- Tied a season high with 5 points and set a season high with 8 rebounds against Santa Clara
- Totaled 2 points, 3 rebounds, 1 assist and 1 block at Pepperdine

Before BYU

- A four-year letterman playing for Doug Meacham at American Fork High School
- As a senior averaged 14.9 points, 7.7 rebounds and 1.7 assists as American Fork finished 17-9 overall and 8-4 in region play and advanced to the 5A state semifinals
- Named first-team all-state by the Deseret News and the Salt Lake
- As a junior averaged 19.4 points, 6.5 rebounds, 1.5 assists and 1.1 steals as American Fork finished 17-9 overall and 7-3 in region play
- Named first-team all-state by the Deseret News, second-team all-
- As a sophomore averaged 5.8 points and 3.8 rebounds as American

and advanced to the 5A state semifinals

state by the Salt Lake Tribune, All-Valley by the Daily Herald

Fork finished 19-3 overall and 9-1 in region play

• Played for DreamVision during the AAU season

- Parents are David and Yvonne Andrus
- · Has two brothers and one sister
- Also recruited by Utah and Utah State

2014-15 GAM	E-BY-GA	ME																						
Opponent	Date	GS	Min	FG	FGA	Pct	3FG	FGA	Pct	FT	FTA	Pct	Off	Def	TR	Avg	PF	F0	Α	TO	Blk	Stl	Pts	Avg
Long Beach State	11/14/14											D۱	IΡ											
Arkansas-Little Rock	11/18/14		1	0	0	.000	0	0	.000	0	0	.000	0	0	0	0.0	0	0	0	0	0	0	0	0.0
Southern Virginia	11/19/14		16	1	2	.500	0	1	.000	1	2	.500	1	2	3	1.5	1	0	1	0	0	0	3	1.5
vs. San Diego State	11/24/14											D۱	IΡ											
vs. Chaminade	11/25/14		3	0	0	.000	0	0	.000	0	0	.000	0	1	1	1.3	0	0	0	1	0	0	0	1.0
vs. Purdue	11/26/14											D۱	IΡ											
Eastern Kentucky	11/29/14											D۱	IΡ											
at Utah State	12/02/14											D١	IΡ											
vs. Hawai'i	12/06/14		1	0	1	.000	0	0	.000	0	0	.000	1	0	1	1.3	0	0	0	0	0	0	0	0.8
Utah	12/10/14											D١	IΡ											
at Weber State	12/13/14											D١	IΡ											
Stanford	12/20/14											D۱	IΡ											
UMass	12/23/14											D١	IΡ											
Gonzaga	12/27/14											D١	IΡ											
Portland	12/29/14											D١	IΡ											
at Santa Clara	01/01/15		3	1	2	.500	0	0	.000	0	0	.000	0	0	0	1.0	0	0	0	0	0	0	2	1.0
at San Francisco	01/03/15		3	0	0	.000	0	0	.000	0	0	.000	0	0	0	0.8	0	0	0	0	0	0	0	0.8
Pepperdine	01/08/15											D١	IP.											
Loyola Marymount	01/10/15											D١	IP.											
at Pacific	01/15/15		7	2	2	1.000	1	1	1.000	0	0	.000	0	0	0	0.7	1	0	0	0	0	0	5	1.4
at Saint Mary's	01/17/15		1	0	1	.000	0	1	.000	0	0	.000	0	0	0	0.6	0	0	0	0	0	0	0	1.3
at San Diego	01/24/15											D١	IΡ											
San Francisco	01/29/15		5	1	1	1.000	0	0	.000	0	0	.000	1	0	1	0.7	2	0	0	0	0	0	2	1.3
Santa Clara	01/31/15		12	0	1	.000	0	0	.000	5	6	.833	5	3	8	1.4	1	0	0	2	0	0	5	1.7
at Pepperdine	02/05/15		13	1	2	.500	0	1	.000	0	0	.000	1	2	3	1.5	3	0	1	0	1	0	2	1.7
at Loyola Marymount	02/07/15		1	0	0	.000	0	0	.000	0	0	.000	0	0	0	1.4	0	0	0	0	0	0	0	1.6
Saint Mary's	02/12/15		14	1	2	.500	0	1	.000	0	0	.000	0	1	1	1.4	3	0	0	0	1	2	2	1.6
Pacific	02/14/15																							
San Diego	02/19/15																							
at Portland	02/26/15																							
at Gonzaga	02/28/15																							
Totals		0	80	7	14	.500	1	5	.200	6	8	.750	9	9	18	1.4	11	0	2	3	2	2	21	1.6

Year	GP	GS	Min	Avg	FG	FGA	Pct	3FG	FGA	Pct	FT	FTA	Pct	Off	Def	TR	Avg	PF	FO	Α	TO	Blk	Stl	Pts	Avg
2014-15	13	0	80	6.2	7	14	.500	1	5	.200	6	8	.750	9	9	18	1.4	11	0	2	3	2	2	21	1.6
TOTAL	13	0	80	6.2	7	14	.500	1	5	.200	6	8	.750	9	9	18	1.4	11	0	2	3	2	2	21	1.6
CAREE	R STA	TIST	CS (C	ONF	EREN	ICE G	AME	S)																	
Year	GP	GS	Min	Avg	FG	FGA	Pct	3FG	FGA	Pct	FT	FTA	Pct	Off	Def	TR	Avg	PF	FO	Α	TO	Blk	Stl	Pts	Avg
2014-15	9	0	59	6.6	6	11	.545	1	4	.250	5	6	.833	7	6	13	1.4	10	0	1	2	2	2	18	2.0
TOTAL	9	0	59	6.6	6	11	.545	1	4	.250	5	6	.833	7	6	13	1.4	10	0	1	2	2	2	18	2.0

BYU BASKETBALL JOSH SHARP

2014-15 SEASON - PPG: 1.8 RPG: 1.9 APG: 0.7 SPG: 0.4 BPG: 0.3 FG%: .588 3FG%: .333 FT%: .750

#12 • JOSH SHARP 6-7 • 190 • SR • FORWARD



HIGHLAND, UTAH **UTAH**

8 vs. Saint Mary's - 2/12/15

6 vs. Saint Marv's - 2/12/15

5 vs. Saint Mary's - 2/12/15

2, twice, last at LMU - 2/7/15

1 vs. Santa Clara - 1/31/15

2 vs. Santa Clara - 1/31/15

4 vs. Saint Mary's - 2/12/15

4 vs. Saint Mary's - 2/12/15

10 at Gonzaga - 1/24/13

8 vs. Virginia Tech - 12/29/12 12 vs. LMU - 1/3/13

5 vs. Saint Mary's - 2/12/15 2. 4 times, last at USD - 3/01/14

6 vs. Montana – 11/28/12

8 vs. Montana - 11/28/12 1, 3 times, last vs. SMC - 1/16/13

6 at Gonzaga - 1/24/13 **MISCELLANEOUS**

2, twice, last vs. CSUN - 11/24/12

1, 13 times, last at Pepperdine - 12/30/13

0 (0-0)

0(0-0)

0(0-0)

0(0-0)

0 (0-0)

0 (0-0)

0 (0-0)

0(0-0)

0(0-0)

1 (1-0)

5 (4-1)

0 (0-0)

3 (2-1) 0 (0-0)

0 (0-0)

0 (0-0)

0(0-0)

1 (0-1)

4 (3-1)

2 (2-0)

4, 4 times, last vs. LMU - 1/11/14

CAREER HIGHS

1, 3 times, last at Pacific - 1/15/15 2, twice, last vs. Saint Mary's - 2/12/15

3, twice, last vs. Saint Mary's - 2/12/15

14 at Gonzaga – 1/24/13, SCU – 2/2/13

2, 3 times, last vs. Saint Mary's - 2/12/15

2014-15 SEASON HIGHS

7 at LMU - 2/7/15

1st H

2nd H

REB

AST

BLK

FGM FGA

3PM

3PA

FTM

FTA

PTS

1st H

2nd H

REB AST

BLK

FGM

FGA

3PM 3PA

FTM

FTA

Double-Figure Points

20-plus Points

Double-Doubles

3-plus Steals

3-plus Blocks 3-plus 3-point FG

Scoring Leader

Rebound Leade

Assist Leade

Double-Figure Reb

• Totaled 8 points, 6 rebounds, a career-high 5 assists, 1 block and 1 steal against Saint Mary's

In 2014-15 • Senior

- · Scored 3 points and grabbed 1 rebound against Arkansas-Little Rock
- Scored 4 points, grabbed 4 rebounds and added an assist, a steal and a block against Southern Virginia
- Posted 2 points, 2 boards and 1 block at Pacific
- Started his first game of the season and finished with 7 rebounds, 3 assists, 2 points and 2 steals at LMU

In 2013-14 • Junior

- Posted season highs of 10 points (Loyola Marymount), 7 rebounds (Pacific), 3 assists (San Diego), 2 steals (at San Diego), 3 field goals made (Loyola Marymount), 4 free throws made (Loyola Marymount)
- Scored 10 points and grabbed four rebounds against Loyola Marymount on Jan. 11
- Averaged 1.4 points and 2.4 rebounds and shot .630 from the field and .579 from the free throw line

In 2012-13 • Sophomore

- Was 15th in the WCC in all games in offensive rebounds and 9th in the WCC in conference games
- Played in 32 games, started 22, recorded double-figure points 4 times, double-figure rebounds 3 times ... did not play in the last four games of the season due to a strained Achilles
- Had 3 or more offensive rebounds 11 times

- Tied for second all-time at BYU with 9 offensive rebounds against Loyola Marymount in Provo
- Led team in scoring once against No. 10 Gonzaga and in rebounding
- Posted season highs of 14 points (at Gonzaga, vs. Santa Clara), 12 rebounds (vs. LMU), 2 assists (5 times), 2 steals (three times) and 2 blocks (twice)
- Averaged 4.4 points, 3.9 rebounds, 0.7 assists and 0.4 steals, shot .567 from the field and .718 from the free throw line

In 2011-12 • Freshman

- Received Bronze Honors on the WCC Commissioner's Honor Roll
- Posted season highs of 5 points, 6 rebounds, 3 assists, 1 block and 1 steal

Before BYU

- · Played for Quincy Lewis
- Helped the Knights to back-to-back state titles in 2007-08
- Named first-team all-state by the Deseret News and Salt Lake Tribune
- A team captain as a senior and averaged 13.5 points and 6.3 rebounds as a senior

Personal

- Parents are Joe and Debbie Sharp
- · Wife's name is Jordan and they have a daughter, Jaycee
- Served a mission for The Church of Jesus Christ of Latter-day Saints in Houston

2014-15 GAME	E-BY-GA	ME																						
Opponent	Date	GS	Min	FG	FGA	Pct	3FG	FGA	Pct	FT	FTA	Pct	Off	Def	TR	Avg	PF	F0	Α	TO	Blk	Stl	Pts	Avg
Long Beach State	11/14/14		4	0	0	.000	0	0	.000	0	0	.000	0	0	0	0.0	0	0	0	0	0	0	0	0.0
Arkansas-Little Rock	11/18/14		5	1	1	1.000	0	0	.000	1	2	.500	1	0	1	0.5	3	0	0	0	0	0	3	1.5
Southern Virginia	11/19/14		10	2	2	1.000	0	0	.000	0	0	.000	3	1	4	1.7	0	0	1	0	1	1	4	2.3
vs. San Diego State	11/24/14											DN	IP.											
vs. Chaminade	11/25/14		7	0	0	.000	0	0	.000	1	2	.500	1	1	2	1.8	2	0	0	0	0	2	1	2.0
vs. Purdue	11/26/14											DN	IP.											
Eastern Kentucky	11/29/14		11	0	0	.000	0	0	.000	0	0	.000	0	2	2	1.8	1	0	1	1	0	0	0	1.6
at Utah State	12/02/14		9	1	2	.500	0	0	.000	0	0	.000	1	0	1	1.7	0	0	0	0	0	0	2	1.7
vs. Hawai'i	12/06/14		2	1	1	1.000	0	0	.000	0	0	.000	0	0	0	1.4	1	0	0	0	0	0	2	1.7
Utah	12/10/14		7	0	1	.000	0	0	.000	0	0	.000	0	0	0	1.3	2	0	0	0	1	0	0	1.5
at Weber State	12/13/14											DN	IP.											
Stanford	12/20/14		DNP DNP																					
UMass	12/23/14		DNP																					
Gonzaga	12/27/14		DNP																					
Portland	12/29/14											DN	IP.											
at Santa Clara	01/01/15		6	0	1	.000	0	0	.000	0	0	.000	0	2	2	1.3	1	0	1	0	0	0	0	1.3
at San Francisco	01/03/15		6	0	0	.000	0	0	.000	0	0	.000	0	1	1	1.3	1	0	0	1	0	0	0	1.2
Pepperdine	01/08/15											DN	IP.											
Loyola Marymount	01/10/15		5	0	0	.000	0	0	.000	0	0	.000	0	1	1	1.3	0	0	0	0	0	0	0	1.1
at Pacific	01/15/15		2	1	1	1.000	0	0	.000	0	0	.000	1	1	2	1.3	0	0	0	0	1	0	2	1.2
at Saint Mary's	01/17/15											DN	IP.											
at San Diego	01/24/15											DN	IP.											
San Francisco	01/29/15											DN	IP.											
Santa Clara	01/31/15		3	1	2	.500	1	2	.500	0	0	.000	0	0	0	1.2	1	0	0	0	0	0	3	1.3
at Pepperdine	02/05/15											DN	IΡ											
at Loyola Marymount	02/07/15	*	28	1	3	.333	0	1	.000	0	0	.000	4	3	7	1.6	1	0	3	2	0	2	2	1.4
Saint Mary's	02/12/15	*	25	2	3	.667	0	0	.000	4	4	1.000	5	1	6	1.9	4	0	5	0	1	1	8	1.8
Pacific	02/14/15																							
San Diego	02/19/15																							
at Portland	02/26/15																							
at Gonzaga	02/28/15																							
Totals		2	130	10	17	.588	1	3	.333	6	8	.750	16	13	29	1.9	17	0	11	4	4	6	27	1.8

CAREER STATISTICS (ALL GAMES) Avg Min Avg Pct 3FG FGA Pct FT FTA Pct Off Def TR PF FO Α TO Blk Stl Pts Avg 2011-12 28 0 197 7.0 9 23 .391 5 .200 14 23 .609 16 22 38 1.4 21 0 12 12 3 4 33 1.2 2012-13 32 22 592 18.5 55 97 .567 2 6 333 28 39 .718 60 64 124 3.9 68 0 21 21 13 140 4.4 0 .579 26 52 2013-14 32 3 352 11.0 17 27 .630 .000 19 2.4 0 6 8 45 1.4 51 77 14 5 11 2014-15 15 2 130 8.7 10 17 .588 3 333 8 750 16 13 29 1.9 17 0 11 4 4 6 27 1.8 6 27 1271 .250 59 268 2.5 0 43 22 28 245 2.3 TOTAL 107 119 91 164 4 16 89 663 118 150 158 58

CAREE	R STA	TIST	CS (C	CONF	EREN	ICE G	AME	S)																	
Year	GP	GS	Min	Avg	FG	FGA	Pct	3FG	FGA	Pct	FT	FTA	Pct	Off	Def	TR	Avg	PF	FO	Α	TO	Blk	Stl	Pts	Avg
2011-12	13	0	63	4.8	0	4	.000	0	1	.000	10	14	.714	6	4	10	0.8	7	0	3	2	3	2	10	0.8
2012-13	16	11	286	17.9	26	43	.605	2	3	.667	14	19	.737	33	27	60	3.8	32	0	15	9	0	8	68	4.3
2013-14	18	3	244	13.6	12	17	.706	0	1	.000	9	16	.563	15	31	46	2.6	38	0	9	2	4	5	33	1.8
2014-15	7	2	75	10.7	5	10	.500	1	3	.333	4	4	1.000	10	9	19	2.7	8	0	9	3	2	3	15	2.1
TOTAL	54	16	668	12.4	43	74	.581	3	8	.375	37	53	.698	64	71	135	2.5	85	0	36	16	9	18	126	2.3

BYU BASKETBALL JAKE TOOLSON

#15 • JAKE TOOLSON 6-5 • 215 • FR • GUARD



GILBERT, ARIZONA HIGHLAND HS

2014-15 SEASON HIGHS

- 13 OLAGOIT IIIGIIG
15 vs. SVU - 11/19/14
9, twice, last at San Francisco – 1/3/15
8 vs. Chaminade - 11/25/14
7 vs. SVU - 11/19/14
4 vs. SVU - 11/19/14
4 vs. SVU - 11/19/14
_
5 vs. SVU - 11/19/14
9 vs. SVU - 11/19/14
5 vs. SVU - 11/19/14
8 vs. SVU - 11/19/14
2 vs. Santa Clara - 1/31/15
2 vs. Santa Clara - 1/31/15

MISCELLANE	MISCELLANEOUS												
	14-15	Career											
Double-Figure Points	2 (2-0)	same											
20-plus Points	0 (0-0)	same											
Double-Figure Reb	0 (0-0)	same											
Double-Doubles	0 (0-0)	same											
3-plus Steals	1 (1-0)	same											
3-plus Blocks	0 (0-0)	same											
3-plus 3-point FG	2 (2-0)	same											
Scoring Leader	1 (1-0)	same											
Rebound Leader	1 (1-0)	same											
Assist Leader	0 (0-0)	same											

CAREER STATISTICS (ALL GAMES)

2014-15 SEASON - PPG: 2.6 RPG: 1.5 APG: 0.5 SPG: 0.3 BPG: 0.0 FG%: .408 3FG%: .400 FT%: 1.000

Last Time Out

Played 6 minutes at LMU

In 2014-15 • Freshman

- Scored 3 points, grabbed 3 rebounds and added an assist and a steal in 10 minutes of playing time against Arkansas-Little Rock
- Led the team with 15 points, also set a team season high with 5
 3-pointers against SVU ... added 7 boards, 4 assists and 4 steals
- Had 8 points, hit 2 threes and added 2 rebounds and an assist vs. Chaminade
- Scored 8 points, hit 2 threes and had 2 assists at Santa Clara
- Scored 11 points on 3 of 4 3-point shooting ... added 3 rebounds and 1 assist at San Francisco

Before BYU

- A four-year letterman and two-time first-team all-state honoree playing for Derrick Donaldson at Highland High School
- Scored 2,007 career points at Highland and averaged 19.1 points per game
- As a senior averaged 27.3 points, 12.1 rebounds, 3.5 assists and 1.6 steals per game and hit 59 threes
- Shot .522 from the field, .380 from three and .838 from the free-throw line
- Named first-team Division I All-Arizona by AZcentral.com and firstteam All-Tribune by the East Valley Tribune
- As a junior averaged 18.9 points, 8.0 rebounds, 4.0 assists, 1.6 steals and 1.0 blocks and hit 34 threes while Highland finish 18-10 overall and 11-6 in league play

- Named first-team Division I All-Arizona by AZcentral.com and first-team All-Tribune by the East Valley Tribune
- As a sophomore averaged 18.4 points, 6.3 rebounds, 1.6 assists and 1.5 steals and hit 49 threes
- Named All-Tribune honorable mention by the East Valley Tribune
- As a freshman averaged 10.2 points, 7.2 rebounds, 1.7 assists and 1.4 steals and hit 47 threes
- Played for Nevada Select during the AAU season
- Played for the Arizona Power during the AAU season

- Parents are Troy and Sheila Toolson
- · Has one brother and two sisters
- Also recruited by Arizona State, Boston College, Utah State and Saint Mary's
- Nephew of former BYU great Danny Ainge

2014-15 GAME	E-BY-GA	ME																						
Opponent	Date	GS	Min	FG	FGA	Pct	3FG	FGA	Pct	FT	FTA	Pct	Off	Def	TR	Avg	PF	F0	Α	TO	Blk	Stl	Pts	Avg
Long Beach State	11/14/14		4	0	0	.000	0	0	.000	0	0	.000	0	2	2	2.0	0	0	0	0	0	0	0	0.0
Arkansas-Little Rock	11/18/14		10	1	1	1.000	1	1	1.000	0	0	.000	1	2	3	2.5	0	0	1	1	0	1	3	1.5
Southern Virginia	11/19/14		25	5	9	.556	5	8	.625	0	0	.000	0	7	7	4.0	2	0	4	1	0	4	15	6.0
vs. San Diego State	11/24/14		1	0	0	.000	0	0	.000	0	0	.000	0	0	0	3.0	1	0	0	0	0	0	0	4.5
vs. Chaminade	11/25/14		12	3	9	.333	2	5	.400	0	0	.000	0	2	2	2.8	0	0	1	0	0	0	8	5.2
vs. Purdue	11/26/14											DN	IP.											
Eastern Kentucky	11/29/14		6	0	1	.000	0	1	.000	0	0	.000	0	1	1	2.5	1	0	1	0	0	0	0	4.3
at Utah State	12/02/14											D١	I P											
vs. Hawai'i	12/06/14		7	0	0	.000	0	0	.000	0	0	.000	1	1	2	2.4	0	0	0	0	0	0	0	3.7
Utah	12/10/14											D١	I P											
at Weber State	12/13/14											D١	IΡ											
Stanford	12/20/14		3	0	0	.000	0	0	.000	0	0	.000	0	0	0	2.1	1	0	0	0	0	0	0	3.3
UMass	12/23/14		2	0	0	.000	0	0	.000	0	0	.000	0	0	0	1.9	0	0	0	0	0	0	0	2.9
Gonzaga	12/27/14		15	1	3	.333	1	3	.333	0	0	.000	0	3	3	2.0	1	0	0	0	0	1	3	2.9
Portland	12/29/14		9	0	2	.000	0	2	.000	0	0	.000	0	2	2	2.0	0	0	0	0	0	0	0	2.6
at Santa Clara	01/01/15		16	3	5	.600	2	4	.500	0	0	.000	0	1	1	1.9	2	0	2	0	0	1	8	3.1
at San Francisco	01/03/15		17	4	6	.667	3	4	.750	0	0	.000	1	2	3	2.0	2	0	1	0	0	0	11	3.7
Pepperdine	01/08/15		11	0	2	.000	0	2	.000	0	0	.000	0	2	2	2.0	0	0	0	0	0	0	0	3.4
Loyola Marymount	01/10/15		6	1	2	.500	1	2	.500	0	0	.000	0	1	1	1.9	1	0	0	1	0	0	3	3.4
at Pacific	01/15/15		11	0	2	.000	0	2	.000	0	0	.000	0	1	1	1.9	1	0	1	1	0	0	0	3.2
at Saint Mary's	01/17/15		8	1	2	.500	1	2	.500	0	0	.000	0	1	1	1.8	2	0	0	0	0	0	3	3.2
at San Diego	01/24/15											D١	IP.											
San Francisco	01/29/15		6	1	3	.333	0	2	.000	0	0	.000	0	2	2	1.8	2	0	0	0	0	0	2	3.1
Santa Clara	01/31/15		10	0	2	.000	0	2	.000	2	2	1.000	0	1	1	1.8	0	0	0	1	0	0	2	3.1
at Pepperdine	02/05/15		2	0	0	.000	0	0	.000	0	0	.000	0	0	0	1.7	0	0	1	0	0	0	0	2.9
at Loyola Marymount	02/07/15		1	0	0	.000	0	0	.000	0	0	.000	0	0	0	1.6	0	0	0	0	0	0	0	2.8
Saint Mary's	02/12/15		6	0	0	.000	0	0	.000	0	0	.000	0	0	0	1.5	0	0	0	1	0	0	0	2.6
Pacific	02/14/15																							
San Diego	02/19/15																							
at Portland	02/26/15																							
at Gonzaga	02/28/15																							
Totals		0	188	20	49	.408	16	40	.400	2	2	1.000	3	31	34	1.5	16	0	12	6	0	7	58	2.6

Year	GP	GS	Min	Avg	FG	FGA	Pct	3FG	FGA	Pct	FT	FTA	Pct	Off	Def	TR	Avg	PF	FO	Α	TO	Blk	Stl	Pts	Avg
2014-15	22	0	188	8.5	20	49	.408	16	40	.400	2	2	1.000	3	31	34	1.5	16	0	12	6	0	7	58	2.6
TOTAL	22	0	188	8.5	20	49	.408	16	40	.400	2	2	1.000	3	31	34	1.5	16	0	12	6	0	7	58	2.6
CAREE	CAREER STATISTICS (CONFERENCE GAMES)																								
Year	GP	GS	Min	Avg	FG	FGA	Pct	3FG	FGA	Pct	FT	FTA	Pct	Off	Def	TR	Avg	PF	FO	Α	TO	Blk	Stl	Pts	Avg
2014-15	13	0	118	9.1	11	29	.379	8	25	.320	2	2	1.000	1	16	17	1.3	11	0	5	4	0	2	32	2.5
TOTAL	13	0	118	9.1	11	29	.379	8	25	.320	2	2	1.000	1	16	17	1.3	11	0	5	4	0	2	32	2.5

BYU BASKETBALL ANSON WINDER

#20 • ANSON WINDER 6-3 • 190 • SR • GUARD



LAS VEGAS, NEVADA BISHOP GORMAN

2014-15 SEASON HIGHS

TO OLAGOIT IIIGITO
25 vs. UMass - 12/23/14
17 at San Francisco – 1/3/15
18 vs. UMass - 12/23/14 (includes 0T)
8 vs. Chaminade – 11/25/14
6 vs. Hawai'i – 12/6/14
2, 8 times, last vs. LMU - 1/10/15
2 vs. SVU - 11/19/14
10 vs. Portland – 12/29/14
15 vs. Pepperdine – 1/8/15
3, 4 times, last at San Francisco – 1/3/15
9 vs. LMU – 1/10/15
11 at Pepperdine - 02/05/14
13 at Pepperdine – 02/05/14

CAREER HIGHS 25 vs. UMass - 12/23/14 1st H 17 at San Francisco - 1/3/15 18 vs. UMass - 12/23/14 (includes OT) RFB 8 vs. Chaminade - 11/25/14 AST 9 vs. Northern Arizona – 11/30/11 6 vs. LMU - 3/8/14 2, twice, last vs. SVU - 11/19/14 BI K FGM 10 vs. Portland - 12/29/14 FGA 15 vs. Pepperdine - 1/8/15 3PM 6 vs. Buffalo - 12/20/11 3PA 9 vs. LMU - 1/10/15 FTM 11 at Pepperdine - 02/05/14

13 at Pepperdine - 02/05/14

FTA

MISCELLANEOUS												
	14-15	Career										
Double-Figure Points	19 (13-6)	35 (29-6)										
20-plus Points	3 (2-1)	5 (4-1)										
Double-Figure Reb	0 (0-0)	0 (0-0)										
Double-Doubles	0 (0-0)	0 (0-0)										
3-plus Steals	0 (0-0)	9 (7-2)										
3-plus Blocks	0 (0-0)	0 (0-0)										
3-plus 3-point FG	6 (5-1)	9 (8-1)										
Scoring Leader	2 (1-1)	4 (3-1)										
Rebound Leader	2 (2-0)	3 (3-0)										
Assist Leader	1 (0-1)	9 (8-1)										

CAREER STATISTICS (ALL GAMES)

2014-15 SEASON - PPG: 14.0 RPG: 3.7 APG: 1.9 SPG: 1.3 BPG: 0.3 FG%: .485 3FG%: .370 FT%: .730

Last Time Out

· Did not play against Saint Mary's

In 2014-15 • Senior

- Had 18 points, a career-high 8 rebounds, 3 assists, 1 block and 2 steals vs. Chaminade
- Scored 18 points on 7 of 9 shooting from the field and 3 of 3 from downtown vs. Purdue
- Totaled 19 points, 5 boards, 1 assist, 2 steals vs. EKU
- Scored 17 points and added 3 boards, 3 assists and 2 steals vs. Utah State
- Scored a career-high 25 points against UMass ... added 5 rebounds and a steal
- Scored 22 points and added 2 rebounds, 3 assists and 2 steals in his first start of the season against Portland
- Had 15 points, 5 assists, 3 rebounds, 2 steals and 1 block vs. LMU

In 2013-14 • Junior

- Posted season highs of 22 points (Mount St. Mary's), 6 rebounds (Santa Clara), 6 assists (Mount St. Mary's), 6 steals (Loyola Marymount), 9 field goals made (Mount St. Mary's), 3 3-pointers made (Prairie View A&M), 10 free throws made (Gonzaga)
- Scored in double figures in five consecutive games from Feb. 20 until March 10
- In the WCC tournament, scored 16 points, hit 8 of 8 from the free throw line and added a career-best 6 steals vs. Loyola Marymount
- Scored in double figures 10 times, had 20-plus points once, led the team in scoring twice and assists once

In 2012-13 • Sophomore

 Averaged 2.1 points, 1.9 rebounds, 0.5 assists and shot .380 from the field

In 2011-12 • Freshman

- Started 15 times and played in 34 games
- Posted season highs of 20 points, 4 rebounds, 9 assists, 4 steals and 2 blocks
- Hit 7 of 8 from the field and 6 of 7 from downtown for a then careerbest 20 points vs. Buffalo
- Averaged 4.3 points, 1.7 assists, 1.6 rebounds and 1.0 steals

Before BYU

- Coached by Grant Rice at Bishop Gorman High School
- Helped lead Bishop Gorman to back-to-back Nevada 4A state titles
- Averaged 17 points and 7 boards as a senior and led Bishop Gorman to a 30-2 record
- Earned first-team All-Southwest League and first-team All-Sunset Division honors

- Parents are Chuck Winder and Teresa Williams
- · Has one sister
- Also recruited by Nevada, SMU, Portland, UC Riverside and Idaho

Dopponent	2014-15 GAM	E-BY-GA	ME																						
Arkansas-Little Rock	Opponent	Date	GS	Min	FG	FGA	Pct	3FG	FGA	Pct	FT	FTA	Pct	Off	Def	TR	Avg	PF	F0	Α	TO	Blk	Stl	Pts	Avg
Southern Virginia 11/19/14	Long Beach State	11/14/14		24	4	7	.571	2	4	.500	2	3	.667	0	6	6	6.0	1	0	2	0	0	1	12	12.0
vs. San Diego State	Arkansas-Little Rock	11/18/14		18	4	9	.444	1	4	.250	0	0	.000	0	5	5	5.5	2	0	2	0	0	1	9	10.5
vs. Chaminade 11/25/14	Southern Virginia	11/19/14		15	4	7	.571	0	2	.000	2	2	1.000	0	0	0	3.7	2	0	1	1	2	2	10	10.3
vs. Purdue 11/26/14 34 7 9 7.78 3 3 1.000 1 2 2.500 0 1 1 1 4.2 3 0 0 0 0 0 0 1 8 13.5 Eastern Kentucky 11/29/14 20 7 11 6.36 3 4 .750 2 2 1.000 2 3 5 4.3 3 0 0 1 3 3 0 2 19 14.3 at Utah State 12/02/14 29 6 10 .600 1 4 .250 4 4 1.000 0 3 3 5 4.3 4 0 3 0 1 3 0 2 19 14.3 at Utah State 12/06/14 31 4 10 .400 2 6 .333 1 2 .500 1 4 5 4.2 3 0 6 6 2 1 2 1 1 14.2 Utah 12/10/14 32 4 8 .500 2 5 .400 0 0 0 .000 2 2 4 4 .2 3 0 6 2 1 2 1 0 1 1 9 13.4 at Weber State 12/13/14 25 4 7 .571 1 3 .333 0 1 1 .000 0 5 5 5 4.3 2 0 2 1 1 0 1 9 13.4 Stanford 12/20/14 27 3 8 .375 1 5 2.00 6 10 .600 0 4 4 4.3 0 0 2 2 0 2 1 0 1 9 13.8 Stanford 12/20/14 27 3 8 .375 1 5 2.00 6 10 .600 0 4 4 4.3 0 0 2 2 0 0 1 1 0 1 9 13.4 Stanford 12/20/14 27 3 8 .375 1 5 2.00 6 10 .600 0 4 4 4.3 0 0 0 2 2 0 0 1 1 0 1 25 14.2 Gonzaga 12/23/14 31 7 13 .538 3 7 4.29 8 10 .800 1 4 5 4.3 2 0 0 0 1 0 1 1 25 14.2 Gonzaga 12/27/14 34 5 14 .357 0 4 .000 7 8 .875 0 3 3 4.2 2 0 0 0 1 0 1 0 1 25 14.2 Gonzaga 12/29/14 30 1 0 14 .714 2 4 .500 0 0 0 .000 0 2 2 2 4.1 2 0 0 2 2 0 1 1 7 14.4 Portland 12/29/14 30 10 14 .714 2 4 .500 0 0 0 .000 0 2 2 2 4.1 2 0 0 2 2 0 1 1 7 14.4 Portland 12/29/14 30 0 10 14 .714 2 4 .500 0 0 0 .000 0 2 2 2 4.1 2 0 0 2 2 0 1 1 7 14.4 Portland 12/29/14 3 3 0 10 14 .714 2 4 .500 0 0 0 .000 0 2 2 2 4.1 2 0 0 2 2 0 1 1 7 14.4 Portland 12/29/14 3 3 0 10 14 .714 2 4 .500 0 0 0 .000 0 3 3 3 4.0 2 0 0 2 0 0 2 0 1 1 7 14.4 Portland 12/29/14 3 3 0 10 14 .714 2 4 .500 0 0 0 .000 1 3 3 3 .3 9 3 0 4 2 2 0 1 1 7 14.4 Portland 12/29/14 3 3 0 10 14 .714 2 4 .500 0 0 0 .000 1 3 3 3 .3 9 3 0 0 2 2 0 2 2 2 14.9 At San Francisco 0 11/08/15 3 6 6 15 .400 2 8 .255 3 6 .500 4 5 .800 0 3 3 3 .9 3 0 0 2 2 0 1 1 7 1 4.4 Portland 12/29/15 3 6 6 0 2 .000 0 1 .000 0 3 3 3 .3 9 1 0 0 5 1 1 1 2 15 14.7 At Portline 01/08/15 3 6 6 15 .400 2 8 .255 3 6 .500 0 0 .000 1 3 3 3 .9 3 0 0 1 0 5 1 1 2 2 15 14.7 At Portline 01/08/15 3 3 8 .375 0 2 2 .000 0 5 8 .625 0 4 4 4 4 0 1 0 0 0 0 0 0 0 0 2 2 11 1 14.3 At Portline 01/29/15 3 3 4 8 .500 3 4 .750 2 5 .400 0 0 0 0 0 3 3 3 .9 1 0 0 5	vs. San Diego State	11/24/14		37	5	12	.417	2	3	.667	2	4	.500	2	3	5	4.0	3	0	1	0	0	0	14	11.3
Eastern Kentucky 11/29/14 20 7 11 6.36 3 4 7.50 2 2 1.000 2 3 5 4.3 3 0 1 3 0 2 19 14.3 at UHah State 12/02/14 29 6 10 600 1 4 250 4 4 1.000 0 3 3 4 1.1 4 0 3 2 0 2 17 14.6 vs. Hawai'i 12/06/14 31 4 10 .400 2 6 .333 1 2 .500 1 4 5 4.2 3 0 6 2 1 2 11 14.2 Utah 12/10/14 32 4 8 .500 2 5 .400 0 0 .000 2 2 4 4 4.2 3 0 6 2 1 0 1 14 12.2 Utah 12/10/14 25 4 7 .571 1 3 .333 0 1 1 .000 0 5 5 5 4.3 2 0 2 1 0 0 2 10 13.8 at Weber State 12/13/14 25 4 7 .571 1 3 .333 0 1 1 .000 0 5 5 5 4.3 2 0 2 1 0 0 1 9 13.4 Stanford 12/20/14 27 3 8 .375 1 5 .200 6 10 .600 0 4 4 4 3.3 0 0 2 2 2 0 0 0 13 13.3 UMass 12/27/14 31 7 13 .538 3 7 .429 8 10 .800 1 4 5 4.3 2 0 0 2 2 0 0 0 13 13.3 UMass 12/27/14 31 7 13 .538 3 7 .429 8 10 .800 1 4 5 4.3 2 0 0 0 1 1 0 1 2 5 14.2 Portland 12/29/14 30 1 7 13 .538 3 7 .429 8 10 .800 1 4 5 4.3 2 0 0 0 1 1 0 1 2 5 14.2 Portland 12/29/14 30 1 7 13 .538 3 7 .429 8 10 .800 1 4 5 4.3 2 0 0 0 1 1 0 1 2 5 14.2 Portland 12/29/14 30 1 7 13 .538 3 7 .429 8 10 .800 1 0 .000 0 2 2 4 .1 2 0 3 2 0 0 2 1 1 7 14.4 Portland 12/29/14 30 1 7 13 .538 3 7 .429 8 10 .800 1 0 .000 0 2 2 4 .1 2 0 3 2 0 0 2 1 1 7 14.4 Portland 12/29/14 30 1 7 13 .538 3 .7 .429 8 10 .800 1 0 .000 0 2 2 4 .1 2 0 3 2 0 0 2 1 1 7 1 4.4 Portland 12/29/14 30 1 0 1 4 .714 2 4 .500 0 0 0 .000 0 2 2 4 .1 2 0 3 2 0 0 2 0 1 1 7 1 4.4 Portland 12/29/14 30 10 1 4 .714 2 4 .500 0 0 .000 0 3 3 3 4.0 2 0 0 2 0 0 1 1 7 1 4.4 Portland 12/29/14 3 3 6 6 15 .400 2 8 .250 2 2 1.000 1 3 3 4 4 .0 3 0 1 1 1 0 2 2 0 1 1 17 14.4 Loyola Marymount 01/10/15 3 36 6 15 .400 2 8 .250 2 2 1.000 1 3 3 4 4 .0 3 0 1 1 0 5 1 1 1 2 15 14.7 at Portland 01/10/15 3 36 6 15 .400 2 8 .250 2 2 1.000 1 3 3 4 4 .0 3 0 1 1 0 5 1 1 1 2 15 14.7 at Portland 01/29/15 3 36 6 15 .400 2 8 .250 2 2 1.000 1 3 3 4 .00 1 1 0 0 0 0 0 0 2 1 1 1 1 3 .3 at Sant Mary's 01/17/15 at Sant Mary's 01/17/15 4 2 3 4 8 .500 3 4 .750 2 5 .400 0 4 4 4 .0 0 0 0 1 0 0 0 0 0 0 2 1 1 1 4 .3 at Portland 02/25/15 4 2 2 0 0 02/19/15 4 2 2 0 00 0 1 1 .000 0 2 2 1.000 0 0 0 0 0 0 0 0 0 0 0 0 0 0 0 0 0	vs. Chaminade	11/25/14		24	7	11	.636	2	3	.667	2	3	.667	1	7	8	4.8	3	0	3	2	1	2	18	12.6
at Utah State	vs. Purdue	11/26/14		34	7	9	.778	3	3	1.000	1	2	.500	0	1	1	4.2	3	0	0	0	0	0	18	13.5
vs. Hawai'i 12/06/14 31 4 10 .400 2 6 .333 1 2 .500 1 4 5 4.2 3 0 6 2 1 2 11 14.2 Utah 12/10/14 32 4 8 .500 2 5 .400 0 0 .000 2 2 4 4.2 3 0 2 0 0 2 1 0 13.8 at Weber State 12/13/14 25 4 7 .571 1 3 .333 0 1 .00 0 0 .000 2 2 4 4.2 3 0 2 0 0 1 2 10 13.8 at Weber State 12/20/14 27 3 8 .375 1 5 .200 6 10 .600 0 4 4 4.3 0 0 2 2 0 0 0 1 3 13.3 UMass 12/23/14 31 7 13 .538 3 7 .429 8 10 .800 1 4 5 4.3 2 0 0 1 1 0 1 25 14.2 Gonzaga 12/27/14 34 5 14 .357 0 4 .000 7 8 .875 0 3 3 4.2 2 0 0 1 1 0 1 25 14.2 Gonzaga 12/27/14 3 3 5 14 .357 0 4 .000 7 8 .875 0 3 3 4.2 2 0 0 0 1 0 1 17 14.4 Portland 12/29/14 3 0 10 14 .714 2 4 .500 0 0 0 .000 0 2 2 4 .1 2 0 3 2 0 2 2 2 14.9 at Santa Clara 01/01/15 17 3 8 .375 2 7 .286 0 1 .000 0 3 3 4.0 2 0 0 2 0 0 1 17 14.4 Pepperdine 01/08/15 3 6 6 15 .400 2 8 .250 2 2 1.000 1 4 5 4.0 3 0 5 3 0 2 16 14.7 Loyola Marymount 01/10/15 3 7 5 14 .357 3 9 .333 2 2 1.000 0 3 3 3 .9 3 0 4 2 0 1 1 1 2 15 14.7 at Pacific 01/15/15 at San Diego 01/24/15 28 3 8 .375 0 2 .000 5 8 .625 0 4 4 .40 0 0 1 0 0 0 0 0 2 2 11 1 1 1 0 2 9 14.5 San Francisco 01/37/15 3 1 4 12 .333 1 4 .250 0 0 0 .000 1 3 3 4 4.0 3 0 1 1 0 0 0 0 2 2 11 1 1 1 4.3 Santa Clara 01/31/15 2 2 8 3 8 .375 0 2 .000 5 8 .625 0 4 4 4 4.0 1 0 0 0 0 0 2 2 11 1 1 1 4.3 Santa Clara 01/31/15 3 1 4 12 .333 1 6 .167 11 13 .846 1 1 2 .3.9 4 0 1 1 0 0 2 2 14.0 Sant Clara 01/37/15 3 1 4 12 .333 1 6 .167 11 13 .846 1 1 2 .3.9 4 0 1 1 0 0 2 2 14.0 Sant Clara 01/37/15 6 0 2 .000 0 1 .000 0 2 1.000 0 0 0 0 0 0 0 0 0 0 0 0 0 0 1 2 14.0 Sant Mary's 01/37/15 5 1 1 1 2 .333 1 6 .167 11 13 .846 1 1 2 .3.9 4 0 1 1 0 0 2 2 14.0 Sant Mary's 02/12/15 Pacific 02/14/15 5 1 1 4 12 .333 1 6 .167 11 13 .846 1 1 1 2 .3.9 4 0 1 1 0 0 2 2 0 14.5 San Diego 02/19/15 6 0 2 .000 0 1 .000 0 0 0 0 0 0 0 0 0 0 0 0 0	Eastern Kentucky	11/29/14		20	7	11	.636	3	4	.750	2	2	1.000	2	3	5	4.3	3	0	1	3	0	2	19	14.3
Utah	at Utah State	12/02/14		29	6	10	.600	1	4	.250	4	4	1.000	0	3	3	4.1	4	0	3	2	0	2	17	14.6
at Weber State	vs. Hawai'i	12/06/14		31	4	10	.400	2	6	.333	1	2	.500	1	4	5	4.2	3	0	6	2	1	2	11	14.2
Stanford 12/20/14 27 3 8 .375 1 5 .200 6 10 .600 0 4 4 4 4.3 0 0 2 2 2 0 0 13 13.3 UMass 12/23/14 31 7 13 .538 3 7 .429 8 10 .800 1 4 5 4.3 2 0 0 1 1 0 1 25 14.2 Gonzaga 12/27/14 34 5 14 .357 0 4 .000 7 8 .875 0 3 3 4.2 2 0 0 2 0 1 17 14.4 Portland 12/29/14 30 10 14 .714 2 4 .500 0 0 .000 0 2 2 4.1 2 0 3 2 0 2 22 14.9 at Santa Clara 01/01/15 * 17 3 8 .375 2 7 .286 0 1 .000 0 3 3 4.0 2 0 0 2 0 0 8 14.5 at Santa Clara 01/03/15 * 20 5 8 .625 3 6 .500 4 5 .800 0 3 3 3 .9 3 0 4 2 0 1 1 17 14.4 Pepperdine 01/08/15 * 36 6 15 .400 2 8 .250 2 2 1.000 1 4 5 .400 3 0 5 3 0 2 16 14.7 Loyola Marymount 01/10/15 * 37 5 14 .357 3 9 .333 2 2 1.000 0 3 3 3 .9 1 0 5 1 1 2 15 14.7 at Pacific 01/15/15 at San Francisco 01/29/15 * 28 3 8 .375 0 2 .000 5 8 .625 0 4 4 4.0 1 0 0 0 0 2 2 9 14.5 Santa Clara 01/31/15 * 23 4 8 .500 3 4 .750 2 5 .400 0 4 4 4.0 1 0 0 0 1 0 2 9 14.5 Santa Clara 01/31/15 * 23 4 8 .500 3 4 .750 2 5 .400 0 4 4 4.0 0 0 1 1 0 0 2 2 1 14.0 Santa Clara 01/31/15 * 23 4 8 .500 3 4 .750 2 5 .400 0 4 4 4.0 0 0 1 1 0 0 2 2 2 14.0 at Pepperdine 02/05/15 * 31 4 12 .333 1 6 .167 11 13 .846 1 1 2 3.9 4 0 1 1 1 0 2 2 0 14.5 at Loyola Marymount 02/07/15 6 0 2 .000 0 1 .000 2 2 1.000 0 0 0 0 0 0 0 0 0 0 0 0 0 0 0 0 0	Utah	12/10/14		32	4	8	.500	2	5	.400	0	0	.000	2	2	4	4.2	3	0	2	0	0	2	10	13.8
UMass 12/23/14 31 7 13 .538 3 7 .429 8 10 .800 1 4 5 4.3 2 0 0 1 0 1 0 1 25 14.2 Gonzaga 12/27/14 34 5 14 .357 0 4 .000 7 8 .875 0 3 3 4.2 2 0 0 0 2 0 1 17 14.4 Portland 12/29/14 30 10 14 .714 2 4 .500 0 0 .000 0 2 2 4 .1 2 0 3 2 0 2 22 14.9 at Santa Clara 01/01/15 17 3 8 .375 2 7 .286 0 1 .000 0 3 3 4 .0 2 0 0 2 0 0 8 14.5 at San Francisco 01/03/15 2 0 5 8 .625 3 6 .500 4 5 .800 0 3 3 3 .0 4 2 0 1 17 14 .6 Pepperdine 01/08/15 3 36 6 15 .400 2 8 .250 2 2 1.000 1 4 5 4.0 3 0 5 3 0 2 16 14.7 Loyola Marymount 01/10/15 3 37 5 14 .357 3 9 .333 2 2 1.000 0 3 3 3 .9 1 0 5 1 1 2 15 14.7 at Pacific 01/15/15 at San Francisco 01/24/15 3 5 4 12 .333 1 4 .250 0 0 0 .000 1 3 4 4.0 1 0 0 0 0 2 9 14.5 Santa Clara 01/31/15 2 28 3 8 .375 0 2 .000 5 8 .625 0 4 4 4.0 1 0 0 0 0 2 9 14.5 Santa Clara 01/31/15 3 2 3 4 8 .500 3 4 .750 2 5 .400 0 4 4 .40 0 0 1 1 0 1 2 13 14.2 at Pepperdine 02/05/15 3 1 4 12 .333 1 6 .167 11 13 .846 1 1 2 3.9 4 0 1 1 0 0 2 2 14.0 Saint Mary's 02/12/15 Pacific 02/14/15 San Diego 02/14/15 at Gonzaga 02/28/15	at Weber State	12/13/14		25	4	7	.571	1	3	.333	0	1	.000	0	5	5	4.3	2	0	2	1	0	1	9	13.4
Gonzaga 12/27/14 34 5 14 .357 0 4 .000 7 8 .875 0 3 3 4.2 2 0 0 2 0 1 17 14.4 Portland 12/29/14 * 30 10 14 .714 2 4 .500 0 0 .000 0 2 2 4.1 2 0 3 2 0 2 22 14.9 at Santa Clara 01/01/15 * 17 3 8 .375 2 7 .286 0 1 .000 0 3 3 3 4.0 2 0 0 2 0 0 8 14.5 at San Francisco 01/03/15 * 20 5 8 .625 3 6 .500 4 5 .800 0 3 3 3 .9 3 0 4 2 0 0 1 17 14.4 Pepperdine 01/08/15 * 36 6 15 .400 2 8 .250 2 2 1.000 1 4 5 .400 3 0 5 3 0 2 16 14.7 Loyola Marymount 01/10/15 * 37 5 14 .357 3 9 .333 2 2 1.000 0 3 3 3 .9 1 0 5 1 1 2 15 14.7 at San Francisco 01/24/15 * 35 4 12 .333 1 4 .250 0 0 .000 1 3 4 4.0 3 0 1 1 0 2 9 14.5 San Francisco 01/29/15 * 28 3 8 .375 0 2 .000 5 8 .625 0 4 4 4 .40 1 0 0 0 0 2 2 11 14.3 Santa Clara 01/31/15 * 23 4 8 .500 3 4 .750 2 5 .400 0 4 4 4 .40 0 0 0 1 0 1 2 13 14.2 at Pepperdine 02/26/15 * 31 4 12 .333 1 6 .167 11 13 .846 1 1 2 .39 4 0 1 1 1 0 2 20 14.5 San Trancisco 02/14/15 * 31 4 12 .333 1 6 .167 11 13 .846 1 1 2 .39 4 0 1 1 1 0 2 20 14.5 San Diego 02/14/15 5 0 0 0 0 0 1 .000 2 2 .000 0 0 0 0 0 0 0 0 0 0 0 0 0	Stanford	12/20/14		27	3	8	.375	1	5	.200	6	10	.600	0	4	4	4.3	0	0	2	2	0	0	13	13.3
Portland 12/29/14 * 30 10 14 .714 2 4 .500 0 0 .000 0 2 2 4.1 2 0 3 2 0 2 22 14.9 at Santa Clara 01/01/15 * 17 3 8 .375 2 7 .286 0 1 .000 0 3 3 3 4.0 2 0 0 2 0 0 8 14.5 at San Francisco 01/03/15 * 20 5 8 .625 3 6 .500 4 5 .800 0 3 3 3 4.0 2 0 0 2 0 1 17 14.6 Pepperdine 01/08/15 * 36 6 15 .400 2 8 .250 2 2 1.000 1 4 5 .40 3 0 5 3 0 2 16 14.7 Loyola Marymount 01/10/15 * 37 5 14 .357 3 9 .333 2 2 1.000 0 3 3 3 3.9 1 0 5 1 1 2 15 14.7 at Pacific 01/15/15 at San Francisco 01/29/15 * 28 3 8 .375 0 2 .000 5 8 .625 0 4 4 4 4.0 3 0 1 1 0 0 2 9 14.5 San Francisco 01/29/15 * 28 3 8 .375 0 2 .000 5 8 .625 0 4 4 4 4.0 1 0 0 0 0 2 2 11 14.3 Santa Clara 01/31/15 * 23 4 8 .500 3 4 .750 2 5 .400 0 4 4 4 4.0 0 0 0 1 0 1 0 1 2 13 14.2 at Pepperdine 02/05/15 * 31 4 12 .333 1 6 .167 11 13 .846 1 1 2 .39 4 0 1 1 1 0 2 20 14.5 Sant Mary's 02/12/15 Sant Mary's 02/12/15 San Diego 02/14/15 * 31 4 12 .333 1 6 .167 11 13 .846 1 1 2 .39 4 0 1 1 1 0 2 20 14.5 Sant Mary's 02/12/15 San Diego 02/14/15 * 31 4 12 .333 1 6 .167 11 13 .846 1 1 2 .39 4 0 1 1 1 0 2 20 14.5 Sant Mary's 02/12/15 San Diego 02/14/15 * 31 4 12 .333 1 6 .167 11 13 .846 1 1 2 .39 4 0 1 1 1 0 2 20 14.5 Sant Diego 02/14/15 * 31 4 12 .333 1 6 .167 11 13 .846 1 1 2 .39 4 0 1 1 1 0 2 2 20 14.5 Sant Diego 02/14/15 * 31 4 12 .333 1 6 .167 11 13 .846 1 1 2 .39 4 0 1 1 1 0 2 2 20 14.5 Sant Diego 02/14/15 * 31 4 12 .333 1 6 .167 11 13 .846 1 1 2 .39 4 0 1 1 1 0 2 2 20 14.5 Sant Diego 02/14/15 * 31 4 12 .333 1 6 .167 11 13 .846 1 1 2 .39 4 0 1 1 1 0 2 2 20 14.5 Sant Diego 02/14/15 * 31 4 12 .333 1 6 .167 11 13 .846 1 1 2 .39 4 0 1 1 1 0 0 2 20 14.5 Sant Diego 02/14/15 * 31 4 12 .333 1 6 .367 14 .300	UMass	12/23/14		31	7	13	.538	3	7	.429	8	10	.800	1	4	5	4.3	2	0	0	1	0	1	25	14.2
at Santa Clara	Gonzaga	12/27/14		34	5	14	.357	0	4	.000	7	8	.875	0	3	3	4.2	2	0	0	2	0	1	17	14.4
at San Francisco 01/03/15 * 20 5 8 .625 3 6 .500 4 5 .800 0 3 3 3 .9 3 0 4 2 0 1 17 14.6 Pepperdine 01/08/15 * 36 6 15 .400 2 8 .250 2 1 .000 1 4 5 .40 3 0 5 3 0 2 16 14.7 Loyola Marymount 01/10/15 * 37 5 14 .357 3 9 .333 2 2 1.000 0 3 3 3 .9 1 0 5 1 1 2 15 14.7 at Pacific 01/15/15 at Saint Mary's 01/17/15 San Tancisco 01/29/15 * 28 3 8 .375 0 2 .000 5 8 .625 0 4 4 4 .0 1 0 0 0 0 2 11 14.3 Santa Clara 01/31/15 * 23 4 8 .500 3 4 .750 2 5 .400 0 4 4 4 .0 1 0 0 0 1 0 1 2 13 14.2 at Pepperdine 02/05/15 * 31 4 12 .333 1 6 .167 11 13 .846 1 1 2 3.9 4 0 1 1 1 0 2 20 14.5 Saint Mary's 02/12/15 San Diego 02/14/15 San Diego 02/14/15 San Diego 02/14/15	Portland	12/29/14	*	30	10	14	.714	2	4	.500	0	0	.000	0		2	4.1	2	0	3	2	0	2	22	14.9
Pepperdine 01/08/15 * 36 6 15 .400 2 8 .250 2 2 1.000 1 4 5 4.0 3 0 5 3 0 2 16 14.7 Loyola Marymount 01/10/15 * 37 5 14 .357 3 9 .333 2 2 1.000 0 3 3 3 3.9 1 0 5 1 1 2 15 14.7 at Pacific 01/15/15 at San Diego 01/24/15 * 35 4 12 .333 1 4 .250 0 0 .000 1 3 4 4.0 3 0 1 1 0 0 2 9 14.5 San Erancisco 01/29/15 * 28 3 8 .375 0 2 .000 5 8 .625 0 4 4 4.0 1 0 0 0 0 0 2 11 1 4.3 Santa Clara 01/31/15 * 23 4 8 .500 3 4 .750 2 5 .400 0 4 4 4.0 0 0 1 0 1 0 1 2 13 14.2 at Pepperdine 02/05/15 * 31 4 12 .333 1 6 .167 11 13 .846 1 1 2 3.9 4 0 1 1 0 0 2 20 14.5 at Loyola Marymount 02/07/15 6 0 2 .000 0 1 .000 2 2 1.000 0 0 0 3.7 0 0 0 0 0 0 2 14.0 Saint Mary's 02/12/15	at Santa Clara	01/01/15	*	17	3	-	.375	2	7	.286	0		.000	0		3	_	2	0	0	2	0	0	8	_
Loyola Marymount 01/10/15 * 37 5 14 .357 3 9 .333 2 2 1.000 0 3 3 3 9.9 1 0 5 1 1 2 15 14.7 at Pacific 01/15/15 at Saint Mary's 01/17/15 at Sain t Mary's 01/24/15 * 35 4 12 .333 1 4 .250 0 0 .000 1 3 4 4.0 3 0 1 1 0 0 2 9 14.5 at San Francisco 01/29/15 * 28 3 8 .375 0 2 .000 5 8 .625 0 4 4 4.0 1 0 0 0 0 0 2 11 14.3 santa Clara 01/31/15 * 23 4 8 .500 3 4 .750 2 5 .400 0 4 4 4.0 0 0 1 1 0 1 2 13 14.2 at Pepperdine 02/05/15 * 31 4 12 .333 1 6 .167 11 13 .846 1 1 2 3.9 4 0 1 1 0 0 2 20 14.5 at Loyola Marymount 02/07/15 6 0 2 .000 0 1 .000 2 2 1.000 0 0 0 3.7 0 0 0 0 0 0 2 2 14.0 Saint Mary's 02/12/15 Sain Tanackara 01/31/15 The stream of the strea	at San Francisco	01/03/15	*		5		.625	3	_		4	_		0	_	_	3.9	_	0		_	0	_		_
at Pacific 01/15/15 DNP DNP at Saint Mary's 01/17/15 University Universit	Pepperdine		*		6	15		2	8		2	2	1.000	1		5	_	3	0		3	0	2	-	14.7
at Saint Mary's 01/17/15 DNP at San Diego 01/24/15 * 35 4 12 .333 1 4 .250 0 0 0 .000 1 3 4 4.0 3 0 1 1 0 0 2 9 14.5 San Francisco 01/29/15 * 28 3 8 .375 0 2 .000 5 8 .625 0 4 4 4 4.0 1 0 0 0 0 0 2 11 14.3 Santa Clara 01/31/15 * 23 4 8 .500 3 4 .750 2 5 .400 0 4 4 4.0 0 0 1 1 0 1 2 13 14.2 at Pepperdine 02/05/15 * 31 4 12 .333 1 6 .167 11 13 .846 1 1 2 .3.9 4 0 1 1 0 0 2 20 14.5 at Loyola Marymount 02/07/15 6 0 2 .000 0 1 .000 2 2 1.000 0 0 0 3.7 0 0 0 0 0 0 2 14.0 Saint Mary's 02/12/15 DNP Pacific 02/14/15 DNP Pacific 02/14/15 DNP Pacific 02/14/15 DNP	.,		*	37	5	14	.357	3	9	.333	2	2			3	3	3.9	1	0	5	1	1	2	15	14.7
at San Diego 01/24/15 * 35 4 12 .333 1 4 .250 0 0 .000 1 3 4 4.0 3 0 1 1 0 0 2 9 14.5 San Francisco 01/29/15 * 28 3 8 .375 0 2 .000 5 8 .625 0 4 4 4 4.0 1 0 0 0 0 0 2 11 14.3 Santa Clara 01/31/15 * 23 4 8 .500 3 4 .750 2 5 .400 0 4 4 4.0 0 0 1 1 0 1 2 13 14.2 at Pepperdine 02/05/15 * 31 4 12 .333 1 6 .167 11 13 .846 1 1 2 .3.9 4 0 1 1 1 0 2 20 14.5 at Loyola Marymount 02/07/15 6 0 2 .000 0 1 .000 2 2 1.000 0 0 0 3.7 0 0 0 0 0 0 2 14.0 Saint Mary's 02/12/15 San Diego 02/14/15		01/15/15																							
San Francisco 01/29/15 * 28 3 8 .375 0 2 .000 5 8 .625 0 4 4 4 4.0 1 0 0 0 0 2 11 14.3 Santa Clara 01/31/15 * 23 4 8 .500 3 4 .750 2 5 .400 0 4 4 4.0 0 0 1 0 1 0 1 2 13 14.2 at Pepperdine 02/05/15 * 31 4 12 .333 1 6 .167 11 13 .846 1 1 2 .3.9 4 0 1 1 1 0 2 2 0 14.5 at Loyola Marymount 02/07/15 6 0 2 .000 0 1 .000 2 2 1.000 0 0 0 3.7 0 0 0 0 0 0 2 14.0 Saint Mary's 02/12/15 San Diego 02/14/15 San Diego 02/19/15	at Saint Mary's	01/17/15											DN	IP											
Santa Clara 01/31/15 * 23 4 8 .500 3 4 .750 2 5 .400 0 4 4 4.0 0 0 1 0 1 2 13 14.2 at Pepperdine 02/05/15 * 31 4 12 .333 1 6 .167 11 13 .846 1 1 2 3.9 4 0 1 1 1 0 2 20 14.5 at Loyola Marymount 02/07/15 6 0 2 .000 0 1 .000 2 2 1.000 0 0 0 3.7 0 0 0 0 0 0 2 14.0 Saint Mary's 02/12/15 Pacific 02/14/15 San Diego 02/14/15 at Portland 02/26/15 at Gonzaga 02/28/15		01/24/15	*	35	4	12		1	-	.250	0	0		1	3	4		3	0	1	1	0	2	-	
at Pepperdine 02/05/15 * 31 4 12 .333 1 6 .167 11 13 .846 1 1 2 3.9 4 0 1 1 1 0 2 20 14.5 at Loyola Marymount 02/07/15 6 0 2 .000 0 1 .000 2 2 1.000 0 0 0 3.7 0 0 0 0 0 0 2 14.0 Saint Mary's 02/12/15		01/29/15	*		3	8	.375	0	2		5		.625	0	4	4	4.0	1	0	0	0	0	2		
at Loyola Marymount	Santa Clara	01/31/15	*	23	4	-		3	4	.750	2		.400	0	4	4		0	0	1	0	1		13	
Saint Mary's 02/12/15 DNP Pacific 02/14/15			*	31	4	12	.333	1	6		11	13		1	1	2		4	0	1	1	0	2	20	
Pacific 02/14/15 San Diego 02/19/15 at Portland 02/26/15 at Gonzaga 02/28/15	,			6	0	2	.000	0	1	.000	2	2	1.000	0	0	0	3.7	0	0	0	0	0	0	2	14.0
San Diego 02/19/15 at Portland 02/26/15 at Gonzaga 02/28/15		02/12/15											DN	IP											
at Portland 02/26/15 at Gonzaga 02/28/15																									
at Gonzaga 02/28/15	San Diego	02/19/15																							
	at Portland	02/26/15																							
Totals 9 644 115 237 .485 40 108 .370 65 89 .730 12 77 89 3.7 52 0 45 28 6 32 335 14.0	at Gonzaga	02/28/15																							
	Totals		9	644	115	237	.485	40	108	.370	65	89	.730	12	77	89	3.7	52	0	45	28	6	32	335	14.0

rear	GP	GS	IVIIN	Avg	FG	FGA	PCt	3FG	FGA	PCI	FI	FIA	PCt	OII	Det	IK	Avg	PF	FO	A	10	BIK	Sti	Pts	Avg
2011-12	34	15	551	16.2	48	131	.366	25	84	.298	26	41	.634	3	50	53	1.6	40	0	57	32	3	35	147	4.3
2012-13	31	1	250	8.1	19	50	.380	5	20	.250	21	33	.636	8	24	32	1.0	28	0	16	9	2	13	64	2.1
2013-14	35	9	586	16.7	76	141	.539	25	62	.403	51	69	.739	6	56	62	1.8	55	0	45	19	2	20	228	6.5
2014-15	24	9	644	26.8	115	237	.485	40	108	.370	65	89	.730	12	77	89	3.7	52	0	45	28	6	32	335	14.0
TOTAL	124	34	2031	16.4	258	559	.462	95	274	.347	163	232	.703	29	207	236	1.9	175	0	163	88	13	100	774	6.2
CAREER STATISTICS (CONFERENCE GAMES)																									
Year	GP	GS	Min	Avg	FG	FGA	Pct	3FG	FGA	Pct	FT	FTA	Pct	Off	Def	TR	Avg	PF	FO	Α	TO	Blk	Stl	Pts	Avg
2011-12	16	7	238	14.9	23	62	.371	10	36	.278	11	14	.786	1	26	27	1.7	26	0	19	11	0	20	67	4.2
2012-13	16	1	160	10.0	17	35	.486	5	14	.357	12	17	.706	6	12	18	1.1	21	0	10	4	1	11	51	3.2
2013-14	18	3	280	15.6	35	63	.556	12	27	.444	29	41	.707	3	26	29	1.6	24	0	17	13	1	4	111	6.2
2014-15	11	9	297	27.0	49	115	.426	17	55	.309	35	46	.761	3	30	33	3.0	21	0	20	14	2	16	150	13.6
TOTAL	61	20	975	16.0	124	275	.451		132	.333	87	118	.737	13	94	107	1.8	92		66	42		51	379	6.2

BYU BASKETBALL SKYLER HALFORD

#23 • SKYLER HALFORD 6-1 • 175 • SR. • GUARD



OREM, UTAH SALT LAKE CC

2014-15 SEASON HIGHS

PTS	18 vs. LBSU - 11/14/14
1st H	8, twice, last vs. Saint Mary's - 2/12/15
2nd H	13 at LMU - 2/7/15
REB	5, twice, last vs. Portland - 12/29/14
AST	7, twice, last vs. Santa Clara - 1/31/15
STL	3 vs. Utah - 12/10/14
BLK	_
FGM	7 vs. Saint Mary's - 2/12/15
FGA	12 vs. Saint Mary's - 2/2/15
3PM	3, 5 times, last vs. Santa Clara – 1/31/15
3PA	6, 4 times, last at Pacific - 1/15/15
FTM	6, 3 times, last at Pacific - 1/15/15
FTA	6, 3 times, last at Pacific - 1/15/15

CAREER HIGHS

PTS	28 vs. San Diego - 1/04/14
1st H	15 vs. San Diego – 1/04/14
2nd H	14 at USF - 1/16/14
REB	6, twice, last vs. Santa Clara – 2/6/14
AST	7, twice, last vs. Santa Clara - 1/31/15
STL	3, twice, last vs. Utah – 12/10/14
BLK	1 at Pacific - 2/13/14
FGM	11 vs. San Diego – 1/04/14
FGA	16 vs. San Diego – 1/04/14
3PM	4 vs. San Diego – 1/04/14
3PA	9 vs. Pacific – 1/30/14
FTM	11 at USF - 1/16/14
FTA	12 at USF - 1/16/14

MISCELLANE	MISCELLANEOUS													
	14-15	Career												
Double-Figure Points	9 (6-3)	22 (15-7)												
20-plus Points	0 (0-0)	1 (1-0)												
Double-Figure Reb	0 (0-0)	0 (0-0)												
Double-Doubles	0 (0-0)	0 (0-0)												
3-plus Steals	1 (0-1)	2 (1-1)												
3-plus Blocks	0 (0-0)	0 (0-0)												
3-plus 3-point FG	6 (5-1)	9 (8-1)												
Scoring Leader	1 (1-0)	2 (2-0)												
Rebound Leader	0 (0-0)	0 (0-0)												
Assist Leader	6 (4-2)	8 (6-2)												

2014-15 SEASON - PPG: 7.8 RPG: 1.7 APG: 2.5 SPG: 0.8 BPG: 0.0 FG%: .457 3FG%: .436 FT%: .877

Last Time Out

 Scored 17 points and added 5 assists and 2 steals against Saint Mary's

In 2014-15 • Senior

- Scored 18 points coming off the bench and led the team with a career-best 7 assists vs. Long Beach State
- · Scored 9 points on 3 threes and added 4 assists vs. EKU
- Totaled 8 points, a rebound and an assist against UMass ... hit 6 of 6 from the free throw line
- Scored 12 points and added 6 assists, 5 rebounds and a steal against Portland
- Hit 3 of 6 from three and 6 of 6 from the free throw line for 15 points at Pacific ... added 4 boards and 2 assists
- Totaled 13 points, tied a career-high 7 assists and added 5 rebounds and 1 steal against Santa Clara

In 2013-14 • Junior

- Named WCC Player of the Week Jan. 6 for scoring 28 points on 11 of 16 shooting against San Diego while adding 3 assists, 2 rebounds and 1 steal
- Posted season highs of 28 points (San Diego), 6 rebounds (twice), 4 assists (Santa Clara), 3 steals (at San Francisco), 11 field goals made (San Diego), 4 made threes (San Diego) and 11 free throws made (at San Francisco)
- Scored 28 points and had 3 assists against San Diego on Jan. 4
- Scored 18 points against Pepperdine and grabbed 6 rebounds on Jan. 9

- Scored 12 points, grabbed 6 rebounds and had 4 assists against Santa Clara on Feb. 6
- Scored in double figures 13 times, had 20-plus points once and 3-plus threes 3 times

Before BYU

- Named an NJCAA All-America First Team honoree as a sophomore at Salt Lake CC
- Region 18 MVP and Scenic West Athletic Conference Player of the Year
- Led SLCC to a record of 29-5 overall and 14-1 in the SWAC
- Led SLCC to the SWAC and Region 18 titles and to the round of 16 in the NJCAA Tournament
- Averaged 17.4 points, 4.5 rebounds, 4.0 assists and 1.6 steals
- Shot .461 from the field, .393 from three and .908 from the free throw line
- Averaged 10.6 points, 3.1 rebounds, 1.8 assists and 1.1 steals as a freshman
- Earned second-team all-region honors
- Led SLCC to a record of 22-9 overall and 9-6 in the SWAC
- As a senior at Timpanogos High School was second in 5A in scoring at 23.6 points per game

- Parents are Rod and Jill
- · Has four siblings
- Served a mission for The Church of Jesus Christ of Latter-day Saints in Brazil

2014-15 GAMI																								
Opponent	Date	GS	Min	FG	FGA	Pct	3FG	FGA	Pct	FT	FTA	Pct	Off	Def	TR	Avg	PF	F0	Α	TO	Blk	Stl	Pts	Avg
Long Beach State	11/14/14		24	5	7	.714	2	3	.667	6	6	1.00	0	0	0	0.0	3	0	7	2	0	0	18	18.0
Arkansas-Little Rock	11/18/14		16	2	6	.333	0	3	.000	0	0	.000	0	0	0	0.0	0	0	3	2	0	0	4	11.0
Southern Virginia	11/19/14	*	2	0	1	.000	0	1	.000	0	0	.000	0	0	0	0.0	0	0	1	1	0	0	0	7.3
vs. San Diego State	11/24/14											DN	IP											
vs. Chaminade	11/25/14		10	1	4	.250	1	2	.500	0	0	.000	1	0	1	0.3	2	0	4	3	0	2	3	6.3
vs. Purdue	11/26/14		2	0	1	.000	0	1	.000	0	0	.000	0	0	0	0.2	1	0	0	1	0	0	0	5.0
Eastern Kentucky	11/29/14		19	3	8	.375	3	6	.500	0	0	.000	0	2	2	0.5	1	0	4	3	0	0	9	5.7
at Utah State	12/02/14		20	0	2	.000	0	2	.000	4	4	1.000	1	3	4	1.0	4	0	2	0	0	1	4	5.4
vs. Hawai'i	12/06/14		10	0	2	.000	0	1	.000	2	2	1.000	0	2	2	1.1	3	0	0	1	0	0	2	5.0
Utah	12/10/14		12	1	4	.250	0	1	.000	0	0	.000	0	2	2	1.2	0	0	2	0	0	3	2	4.7
at Weber State	12/13/14		20	2	3	.667	1	1	1.000	0	0	.000	2	3	5	1.6	2	0	3	1	0	1	5	4.7
Stanford	12/20/14		10	0	3	.000	0	1	.000	0	0	.000	0	0	0	1.5	0	0	0	0	0	0	0	4.3
UMass	12/23/14		11	1	2	.500	0	0	.000	6	6	1.000	0	1	1	1.4	1	0	1	2	0	0	8	4.6
Gonzaga	12/27/14		12	3	4	.750	3	4	.750	0	0	.000	0	1	1	1.4	0	0	0	1	0	0	9	4.9
Portland	12/29/14		23	3	10	.300	2	6	.333	4	5	.800	1	4	5	1.6	4	0	6	1	0	1	12	5.4
at Santa Clara	01/01/15		12	2	3	.667	2	3	.667	2	2	1.000	0	0	0	1.5	0	0	1	1	0	0	8	5.6
at San Francisco	01/03/15		13	0	0	.000	0	0	.000	3	4	.750	0	0	0	1.4	1	0	0	3	0	2	3	5.4
Pepperdine	01/08/15		9	0	2	.000	0	1	.000	0	0	.000	0	2	2	1.5	1	0	2	0	0	0	0	5.1
Loyola Marymount	01/10/15		19	3	6	.500	3	6	.500	0	0	.000	0	1	1	1.4	1	0	4	1	0	2	9	5.3
at Pacific	01/15/15	*	28	3	7	.429	3	6	.500	6	6	1.000	2	2	4	1.6	3	0	2	3	0	0	15	5.8
at Saint Mary's	01/17/15	*	25	4	7	.571	2	4	.500	2	2	1.000	0	2	2	1.6	3	0	1	3	0	1	12	6.2
at San Diego	01/24/15		29	4	7	.571	2	5	.400	2	2	1.000	1	2	3	1.7	1	0	4	3	0	2	12	6.4
San Francisco	01/29/15		15	2	7	.286	1	3	.333	3	4	.750	0	1	1	1.6	3	0	2	1	0	0	8	6.5
Santa Clara	01/31/15	*	29	4	8	.500	3	5	.600	2	5	.400	0	5	5	1.8	3	0	7	2	0	1	13	6.8
at Pepperdine	02/05/15		23	4	5	.800	2	3	.667	1	2	.500	0	1	1	1.8	2	0	3	1	0	1	11	7.0
at Loyola Marymount	02/07/15		25	5	8	.625	3	6	.500	5	5	1.000	0	1	1	1.7	3	0	2	2	0	1	18	7.4
Saint Mary's	02/12/15		25	7	12	.583	1	4	.250	2	2	1.000	0	0	0	1.7	1	0	5	2	0	2	17	7.8
Pacific	02/14/15																							
San Diego	02/19/15																							
at Portland	02/26/15																							
at Gonzaga	02/28/15																							
Totals		4	443	59	129	.457	34	78	.436	50	57	.877	8	35	43	1.7	43	0	66	40	0	20	202	7.8

CAREE	R STA	TIST	ICS (A	ALL G.	AMES	S)																			
Year	GP	GS	Min	Avg	FG	FGA	Pct	3FG	FGA	Pct	FT	FTA	Pct	Off	Def	TR	Avg	PF	FO	Α	TO	Blk	Stl	Pts	Avg
2013-14	35	13	528	15.1	84	195	.431	29	93	.312	49	58	.845	6	44	50	1.4	49	0	35	29	1	15	246	7.0
2014-15	26	4	443	17.0	59	129	.457	34	78	.436	50	57	.877	8	35	43	1.7	43	0	66	40	0	20	202	7.8
TOTAL	61	17	971	15.9	143	324	.441	63	171	.368	99	115	.861	14	79	93	1.5	92	0	101	69	1	35	448	7.3

CAREE	KSIA	111211	105 (C	ONF	EKEN	NCE G	AWE	>)																	
Year	GP	GS	Min	Avg	FG	FGA	Pct	3FG	FGA	Pct	FT	FTA	Pct	Off	Def	TR	Avg	PF	FO	Α	TO	Blk	Stl	Pts	Avg
2013-14	18	13	346	19.2	52	130	.400	19	64	.297	35	40	.875	5	32	37	2.1	25	0	23	21	1	7	158	8.8
2014-15	14	3	287	20.5	44	86	.512	27	56	.482	32	39	.821	4	22	26	1.9	26	0	39	24	0	13	147	10.5
TOTAL	32	16	633	19.8	96	216	.444	46	120	.383	67	79	.848	9	54	63	2.0	51	0	62	45	1	20	305	9.5

BYU BASKETBALL FRANK BARTLEY IV

#24 • FRANK BARTLEY IV 6-3 • 200 • SO • GUARD



BATON ROUGE, LOUISIANA FUTURE COLLEGE PREP

2014-15 SEASON HIGHS

PTS	9 vs. Saint Mary's - 2/12/15
1st H	4, twice, last vs. EKU - 11/29/14
2nd H	9 vs. Saint Mary's - 2/12/15
REB	6 vs. SVU - 11/19/14
AST	7 vs. SVU - 11/19/14
STL	4 vs. SVU - 11/19/14
BLK	2 vs. SVU - 11/19/14
FGM	2, 3 times, last vs. Saint Mary's - 2/12/15
FGA	4 vs. Saint Mary's - 2/12/15
3PM	2 vs. Saint Mary's - 2/12/15
3PA	2, 3 times, last vs. Saint Mary's - 2/12/15
FTM	3, 3 times, last vs. Saint Mary's- 2/12/15
FTA	5 at LMU - 2/7/15

CAREER HIGHS PTS 16 vs. Mount St. Ma

PTS	16 vs. Mount St. Mary's – 11/15/13
1st H	10 vs. Mount St. Mary's - 11/15/13
2nd H	11 vs. Utah State – 11/30/13
REB	7, twice, last vs. LMU - 12/28/13
AST	7 vs. SVU – 11/19/14
STL	2, twice, last vs. North Texas - 12/3/13
BLK	1, 6 times, last vs. Portland – 2/24/14
FGM	6 vs. Mount St. Mary's – 11/15/13
FGA	11 vs. Utah State – 11/30/13
3PM	3 vs. Texas - 11/25/13
3PA	5 vs. Wichita State - 11/26/13
FTM	6, twice, last at UMass - 12/7/13
FTA	8, twice, last at UMass - 12/7/13

MISCELLANE	OUS	
	14-15	Career
Double-Figure Points	0 (0-0)	6 (4-2)
20-plus Points	0 (0-0)	0 (0-0)
Double-Figure Reb	0 (0-0)	0 (0-0)
Double-Doubles	0 (0-0)	0 (0-0)
3-plus Steals	0 (0-0)	0 (0-0)
3-plus Blocks	0 (0-0)	0 (0-0)
3-plus 3-point FG	0 (0-0)	1 (1-0)
Scoring Leader	0 (0-0)	0 (0-0)
Rebound Leader	0 (0-0)	0 (0-0)
Assist Leader	1 (1-0)	2 (1-1)

2014-15 SEASON - PPG: 2.2 RPG: 1.6 APG: 1.1 SPG: 0.3 BPG: 0.2 FG%: .500 3FG%: .308 FT%: .655

Last Time Out

 Totaled a season-high 9 points, 3 rebounds, 3 assists and 1 block vs. Saint Mary's

In 2014-15 • Sophomore

- Totaled 6 points, 3 boards and 1 assist vs. Gonzaga
- Scored 3 points and grabbed 1 rebound in 4 minutes vs. Long Beach State
- Set career high with 7 assists and added 6 rebounds, 4 points, 4 steals and a career-high 2 blocks against Southern Virginia
- Had 4 points, 3 rebounds, 4 assists and 1 steal vs. EKU
- Had 3 points, 3 rebounds, 1 block and 1 steal in a season-high 17 minutes against Santa Clara

In 2013-14 • Freshman

- Posted season highs of 16 points (Mount St. Mary's), 7 rebounds (twice), 6 assists (Prairie View A&M), 2 steals (twice), 6 field goals made (Mount St. Mary's), 3 3-pointers made (Texas), 6 free throws made (twice)
- Scored 14 points and grabbed five rebounds against Utah State on Nov. 30
- Scored 5 points and had 6 assists to go along with 4 rebounds against Prairie View A&M on Dec. 11
- against Prairie View A&M on Dec. 11
 Scored 6 points, grabbed 7 rebounds and had 4 assists against Loyola Marymount on Dec. 28
- Scored in double figures 5 times, hit 3 threes once and led the team in assists twice

 Averaged 3.9 points and 2.1 rebounds and totaled 25 assists and 13 steals

Before BYU

- Played in 2012-13 at Future College Prep for Les Bean
- Led Future College Prep to a record of 52-13 and the West Coast Prep title
- Averaged 19.7 points, 8.5 rebounds, 6.7 assists, 3.3 steals and 1.0 blocks
- Played three years of high school basketball at Christian Life Academy
- As a senior led Christian Life to a 26-7 overall record and the 1A state title
- Was named LSWA Class 1A MVP, first-team all-state and District 7-1A co-MVP while averaging 14.2 points, 6.2 rebounds and 3.3 assists
- As a junior earned District 7-1A MVP honors and was named all-state and all-metro
- Was a member of the state championship team as a sophomore
- Played football at Christian Life, earned all-district honors and recorded 800-plus receiving yards as a senior

- Parents are Frank Bartley III and Janice
- Has three sisters
- Also recruited by Auburn, Fordham, George Mason, Marquette, San Diego State and Utah

2014-15 GAME	E-BY-GA	ME																						
Opponent	Date	GS	Min	FG	FGA	Pct	3FG	FGA	Pct	FT	FTA	Pct	Off	Def	TR	Avg	PF	F0	Α	TO	Blk	Stl	Pts	Avg
Long Beach State	11/14/14		4	1	2	.500	0	1	.000	1	2	.500	0	1	1	1.0	0	0	0	1	0	0	3	3.0
Arkansas-Little Rock	11/18/14		4	1	1	1.000	0	0	.000	0	1	.000	0	1	1	1.0	0	0	2	0	0	0	2	2.5
Southern Virginia	11/19/14		16	2	3	.667	0	0	.000	0	0	.000	0	6	6	2.7	0	0	7	3	2	4	4	3.0
vs. San Diego State	11/24/14		0	0	0	.000	0	0	.000	0	0	.000	0	0	0	2.0	0	0	0	0	0	0	0	2.3
vs. Chaminade	11/25/14		11	0	1	.000	0	1	.000	0	0	.000	0	2	2	2.0	2	0	3	1	0	0	0	1.8
vs. Purdue	11/26/14		0	0	0	.000	0	0	.000	0	0	.000	0	0	0	1.7	0	0	0	0	0	0	0	1.5
Eastern Kentucky	11/29/14		14	2	2	1.000	0	0	.000	0	1	.000	2	1	3	1.9	1	0	4	0	0	1	4	1.9
at Utah State	12/02/14		2	0	1	.000	0	1	.000	1	2	.500	0	0	0	1.6	0	0	0	0	0	0	1	1.8
vs. Hawai'i	12/06/14		6	0	1	.000	0	1	.000	2	2	1.000	0	1	1	1.6	1	0	0	1	0	0	2	1.8
Utah	12/10/14		10	1	3	.333	0	1	.000	0	0	.000	1	0	1	1.5	1	0	0	1	0	0	2	1.8
at Weber State	12/13/14		1	0	0	.000	0	0	.000	0	0	.000	0	0	0	1.4	0	0	0	0	0	0	0	1.6
Stanford	12/20/14											DN	IP											
UMass	12/23/14		13	0	0	.000	0	0	.000	2	2	1.000	1	2	3	1.5	0	0	1	1	0	0	2	1.7
Gonzaga	12/27/14		11	1	2	.500	1	2	.500	3	3	1.000	1	2	3	1.6	1	0	1	1	0	0	6	2.0
Portland	12/29/14		0+	0	0	.000	0	0	.000	0	0	.000	0	0	0	1.5	0	0	0	0	0	0	0	1.9
at Santa Clara	01/01/15		6	2	2	1.000	0	0	.000	2	2	1.000	0	1	1	1.5	0	0	0	0	1	0	6	2.1
at San Francisco	01/03/15		8	0	2	.000	0	2	.000	1	2	.500	0	3	3	1.6	0	0	1	0	0	0	1	2.1
Pepperdine	01/08/15		9	1	1	1.000	0	0	.000	0	0	.000	0	2	2	1.6	1	0	0	2	0	0	2	2.1
Loyola Marymount	01/10/15											DN	IP.											
at Pacific	01/15/15		1	0	0	.000	0	0	.000	0	0	.000	0	0	0	1.5	0	0	0	0	0	0	0	1.9
at Saint Mary's	01/17/15		1	0	0	.000	0	0	.000	0	0	.000	0	0	0	1.4	0	0	0	0	0	0	0	1.8
at San Diego	01/24/15		1	0	0	.000	0	0	.000	0	0	.000	0	1	1	1.4	2	0	0	0	0	0	0	1.8
San Francisco	01/29/15		3	1	1	1.000	0	0	.000	1	2	.500	0	3	3	1.5	2	0	0	0	0	0	3	1.8
Santa Clara	01/31/15		17	1	2	.500	1	2	.500	0	1	.000	0	3	3	1.5	1	0	3	1	1	1	3	1.9
at Pepperdine	02/05/15		13	1	3	.333	0	0	.000	0	0	.000	0	1	1	1.5	0	0	1	2	0	2	2	1.9
at Loyola Marymount	02/07/15		7	0	1	.000	0	0	.000	3	5	.600	0	1	1	1.5	1	0	1	1	0	0	3	1.9
Saint Mary's	02/12/15		16	2	4	.500	2	2	1.000	3	4	.750	0	3	3	1.6	0	0	3	1	1	0	9	2.2
Pacific	02/14/15																							
San Diego	02/19/15																							
at Portland	02/26/15																							
at Gonzaga	02/28/15																							
Totals		0	174	16	32	.500	4	13	.308	19	29	.655	5	34	39	1.6	13	0	27	16	5	8	55	2.2

CAREE	R STA	TIST	CS (A	LL G	AME	S)																			
Year	GP	GS	Min	Avg	FG	FGA	Pct	3FG	FGA	Pct	FT	FTA	Pct	Off	Def	TR	Avg	PF	FO	Α	TO	Blk	Stl	Pts	Avg
2013-14	34	0	370	10.9	44	119	.370	12	36	.333	32	62	.516	21	51	72	2.1	26	0	25	15	6	13	132	3.9
2014-15	25	0	174	7.0	16	32	.500	4	13	.308	19	29	.655	5	34	39	1.6	13	0	27	16	5	8	55	2.2
TOTAL	59	0	544	9.2	60	151	.397	16	49	.327	51	91	.560	26	85	111	1.9	39	0	52	31	11	21	187	3.2
CAREE	3 OT4	TIOT	00.10	ONE	EDE.	105.0	AVI	2/																	

CAREE	K 31#	(11911	100 (C	ONE	EREN	ICE G	AIVIE	(د																	
Year	GP	GS	Min	Avg	FG	FGA	Pct	3FG	FGA	Pct	FT	FTA	Pct	Off	Def	TR	Avg	PF	FO	Α	TO	Blk	Stl	Pts	Avg
2013-14	17	0	99	5.8	8	33	.242	0	7	.000	2	13	.154	8	13	21	1.2	3	0	11	2	1	3	18	1.1
2014-15	13	0	93	7.2	9	18	.500	4	8	.500	13	19	.684	1	20	21	1.6	8	0	10	8	3	3	35	2.7
TOTAL	30	0	192	6.4	17	51	.333	4	15	.267	15	32	.469	9	33	42	1.4	11	0	21	10	4	6	53	1.8

BYU BASKETBALL DALTON NIXON

#30 • DALTON NIXON 6-7 • 215 • FR • FORWARD



OREM, UTAH OREM HS

2014-15 SEASON HIGHS

2017	- 10 OLAGOIT HIGH
PTS	10 vs. SVU - 11/19/14
1st H	6 at San Diego - 1/24/15
2nd H	6 vs. SVU - 11/19/14
REB	4, 4 times, last at Saint Mary's – 1/17/15
AST	4 at San Francisco – 1/3/15
STL	1, 3 times, last vs. Saint Mary's - 2/12/15
BLK	2 vs. Santa Clara - 1/31/15
FGM	4, twice, last at San Diego - 1/24/15
FGA	9 vs. SVU - 11/19/14
3PM	1, twice, last at Weber State - 12/13/14
3PA	2, 3 times, last at San Francisco - 1/3/15
FTM	4 at Santa Clara – 1/1/15
FTA	4 at Santa Clara - 1/1/15

MISCELLANE	OUS	
	14-15	Career
Double-Figure Points	1 (1-0)	same
20-plus Points	0 (0-0)	same
Double-Figure Reb	0 (0-0)	same
Double-Doubles	0 (0-0)	same
3-plus Steals	0 (0-0)	same
3-plus Blocks	0 (0-0)	same
3-plus 3-point FG	0 (0-0)	same
Scoring Leader	0 (0-0)	same
Rebound Leader	0 (0-0)	same
Assist Leader	0 (0-0)	same

2014-15 SEASON - PPG: 2.3 RPG: 1.9 APG: 0.9 SPG: 0.2 BPG: 0.2 FG%: .422 3FG%: .176 FT%: 1.000

Last Time Out

• Had 1 steal in 3 minutes against Saint Mary's

In 2014-15 • Freshman

- Had 4 points, the first points of his BYU career, against UALR
- Scored 10 points, grabbed 3 boards, 2 assists and a steal vs. SVU
 Had 7 points, 3 rebounds, 1 assist and 1 block vs. Chaminade
- Hit first career 3-pointer against Purdue
- Posted 4 points, 3 rebounds and 1 block at Pacific
- Posted 3 rebounds and 2 blocks in his first career start against Santa Clara

Before BYU

- A four-year letterman playing for Golden Holt at Orem High School
 Orem's all time leading appear with 1,267 points and a three time.
- Orem's all-time leading scorer with 1,367 points and a three-time first-team all-state honoree
- As a senior averaged 20.2 points, 8.9 rebounds, 1.7 assists and 1.1 steals as Orem finished 18-9 overall, 10-2 in region play and advanced to the 4A state championship game
- Named first-team all-state by the Deseret News and the Salt Lake Tribune
- As a junior averaged 17.5 points, 8.2 rebounds, 1.7 assists and 1.3 steals and hit 21 threes as Orem finished 20-4 overall and 13-1 in region play
- Named first-team all-state by the Deseret News and the Salt Lake Tribune, All-Valley by the Daily Herald

- As a sophomore averaged 12.5 points and 5.5 rebounds and hit 33 threes as Orem finished 24-1 overall, 14-0 in region play and won the 4A Utah state title
- Named first-team all-state by the Deseret News and the Salt Lake Tribune and All-Valley by the Daily Herald
- Named the 4A Tournament MVP as a sophomore
- National position recruiting rankings: 51st by ESPN
- Played for the Utah Prospects during the AAU season


- Parents are Kevin and Stephanie Nixon
- · Has two sisters
- His father Kevin Nixon played at BYU from 1991-93
- Also recruited by Arizona State, Creighton, Hawai'i, San Diego, San Francisco, Utah, Utah State and Weber State

2014-15 GAME	E-BY-GA	ME																						
Opponent	Date	GS	Min	FG	FGA	Pct	3FG	FGA	Pct	FT	FTA	Pct	Off	Def	TR	Avg	PF	F0	Α	TO	Blk	Stl	Pts	Avg
Long Beach State	11/14/14		7	0	1	.000	0	1	.000	0	0	.000	0	1	1	1.0	2	0	0	0	0	0	0	0.0
Arkansas-Little Rock	11/18/14		7	2	3	.667	0	0	.000	0	0	.000	0	0	0	0.5	1	0	1	0	0	0	4	2.0
Southern Virginia	11/19/14		17	4	9	.444	0	2	.000	2	2	1.000	1	2	3	1.3	0	0	2	1	0	1	10	4.7
vs. San Diego State	11/24/14		6	0	0	.000	0	0	.000	0	0	.000	1	2	3	1.8	0	0	2	0	0	0	0	3.5
vs. Chaminade	11/25/14		16	3	5	.600	0	2	.000	1	1	1.000	0	3	3	2.0	3	0	1	1	1	0	7	4.2
vs. Purdue	11/26/14		6	1	2	.500	1	1	1.000	0	0	.000	1	0	1	1.8	3	0	0	0	0	0	3	4.0
Eastern Kentucky	11/29/14		2	0	0	.000	0	0	.000	0	0	.000	0	0	0	1.6	1	0	1	0	0	0	0	3.4
at Utah State	12/02/14											D۱	IP.											
vs. Hawai'i	12/06/14		2	0	1	.000	0	0	.000	0	0	.000	0	1	1	1.5	1	0	0	0	0	0	0	3.0
Utah	12/10/14											D۱	IP.											
at Weber State	12/13/14		13	2	2	1.000	1	1	1.000	0	0	.000	1	3	4	1.8	1	0	0	0	0	0	5	3.2
Stanford	12/20/14		8	0	3	.000	0	1	.000	0	0	.000	3	1	4	2.0	0	0	1	0	0	0	0	2.9
UMass	12/23/14		8	0	2	.000	0	1	.000	0	0	.000	0	1	1	1.9	1	0	1	1	0	1	0	2.6
Gonzaga	12/27/14											D۱	IP.											
Portland	12/29/14		4	0	1	.000	0	1	.000	0	0	.000	0	0	0	1.8	2	0	0	0	0	0	0	2.4
at Santa Clara	01/01/15		18	0	1	.000	0	1	.000	4	4	1.000	0	4	4	1.9	0	0	1	0	0	0	4	2.5
at San Francisco	01/03/15		15	1	3	.333	0	2	.000	2	2	1.000	1	1	2	1.9	1	0	4	0	0	0	4	2.6
Pepperdine	01/08/15		6	0	1	.000	0	1	.000	0	0	.000	0	0	0	1.8	0	0	0	0	0	0	0	2.5
Loyola Marymount	01/10/15		2	0	0	.000	0	0	.000	0	0	.000	0	1	1	1.8	1	0	0	0	0	0	0	2.3
at Pacific	01/15/15		21	1	2	.500	0	0	.000	2	2	1.000	1	2	3	1.8	3	0	0	1	1	0	4	2.4
at Saint Mary's	01/17/15		31	1	1	1.000	1	1	1.000	0	0	.000	0	4	4	1.9	1	0	2	4	0	0	3	2.4
at San Diego	01/24/15		13	4	4	1.000	0	0	.000	0	0	.000	0	3	3	2.0	5	1	0	1	0	1	8	2.7
San Francisco	01/29/15		11	0	1	.000	0	0	.000	0	0	.000	2	1	3	2.1	0	0	2	1	0	0	0	2.6
Santa Clara	01/31/15	*	21	0	1	.000	0	1	.000	0	0	.000	1	2	3	2.1	3	0	1	0	2	0	0	2.5
at Pepperdine	02/05/15	*	20	0	2	.000	0	1	.000	0	0	.000	0	1	1	2.0	2	0	2	0	0	0	0	2.4
at Loyola Marymount	02/07/15		1	0	0	.000	0	0	.000	2	2	1.000	0	0	0	2.0	0	0	0	0	0	0	2	2.3
Saint Mary's	02/12/15		3	0	0	.000	0	0	.000	0	0	.000	0	0	0	1.9	0	0	0	1	0	1	0	2.3
Pacific	02/14/15																							
San Diego	02/19/15																							
at Portland	02/26/15																							
at Gonzaga	02/28/15																							
Totals		2	258	19	45	.422	3	17	.176	13	13	1.000	12	33	45	1.9	31	1	21	11	4	4	54	2.3

CAREER STATISTICS (ALL GAMES)																									
CAREE	R STA	TIST	ICS (A	ALL G	AME:	S)																			
Year	GP	GS	Min	Avg	FG	FGA	Pct	3FG	FGA	Pct	FT	FTA	Pct	Off	Def	TR	Avg	PF	FO	Α	TO	Blk	Stl	Pts	Avg
2014-15	24	2	258	10.8	19	45	.422	3	17	.176	13	13	1.000	12	33	45	1.9	31	1	21	11	4	4	54	2.3
TOTAL	24	2	258	10.8	19	45	.422	3	17	.176	13	13	1.000	12	33	45	1.9	31	1	21	11	4	4	54	2.3
CAREER STATISTICS (CONFERENCE GAMES)																									
Year	GP	GS	Min	Avg	FG	FGA	Pct	3FG	FGA	Pct	FT	FTA	Pct	Off	Def	TR	Avg	PF	FO	Α	TO	Blk	Stl	Pts	Avg
2014-15	13	2	166	12.8	7	17	.412	1	8	.125	10	10	1.000	5	19	24	1.8	18	1	12	8	3	2	25	1.9
TOTAL	13	2	166	12.8	7	17	.412	1	8	.125	10	10	1.000	5	19	24	1.8	18	1	12	8	3	2	25	1.9

BYU BASKETBALL NATE AUSTIN

#33 • NATE AUSTIN 6-11 • 230 • SR • FORWARD



ALPINE, UTAH LONE PEAK HS

2014-15 SEASON HIGHS

PTS	8 vs. UALR - 11/18/14
1st H	2, 4 times, last at Utah State 12/2/14
2nd H	6 vs. UALR - 11/18/14
REB	11 vs. UALR - 11/18/14
AST	3, twice, last vs. Chaminade – 11/25/14
STL	2 vs. UALR - 11/18/14
BLK	2 vs. LBSU - 11/14/14
FGM	4 vs. UALR - 11/18/14
FGA	4, twice, last vs. SDSU - 11/24/14
3PM	1 vs. LBSU - 11/14/14
3PA	2, twice, last at Utah State 12/2/14
FTM	3, 3 times, last at Utah State 12/2/14
FTA	4, 3 times, last at Utah State 12/2/14

PTS 15 vs. Weber State – 12/07/11 1st H 9, twice, last vs. Baylor – 4/2/13 2nd H 13 vs. Weber State – 12/7/11 REB 16 vs. San Francisco – 2/08/14 AST 4, twice, last vs. PVAMU – 12/11/13 STL 4 vs. Prairie View A&M – 12/11/13 BLK 3, 3 times, last vs. North Texas – 12/3/13

CAREER HIGHS

FGM	7 vs. Weber State – 12/07/11
FGA	8 vs. Weber State - 12/07/11
3PM	1, 13 times, last vs. LBSU - 11/14/14
3PA	2, 15 times, last at Utah State - 12/2/14
FTM	5, 3 times, last at San Diego - 3/1/14
FTA	6, 3 times, last vs. Saint Mary's - 2/1/14

MISCELLANE	OUS	
	14-15	Career
Double-Figure Points	0 (0-0)	4 (4-0)
20-plus Points	0 (0-0)	0 (0-0)
Double-Figure Reb	1 (1-0)	13 (7-6)
Double-Doubles	0 (0-0)	1 (1-0)
3-plus Steals	0 (0-0)	2 (1-1)
3-plus Blocks	0 (0-0)	3 (2-1)
3-plus 3-point FG	0 (0-0)	0 (0-0)
Scoring Leader	0 (0-0)	0 (0-0)
Rebound Leader	3 (2-1)	27 (19-8)
Assist Leader	0 (0-0)	1 (1-0)

CAREER STATISTICS (ALL GAMES)

TOTAL

19 1016 20.3 72 133 .541

2014-15 SEASON - PPG: 3.0 RPG: 5.6 APG: 0.9 SPG: 0.7 BPG: 0.2 FG%: .500 3FG%: .200 FT%: .786

In 2014-15 • Senior

- Suffered a torn right hamstring against Utah out for the season
- Scored 6 points, grabbed 9 rebounds, had 3 assists and 2 blocks against Long Beach State
- Had 8 points and 11 boards vs. UALR
- Against Purdue had 7 points, 6 rebounds, 1 assist and 1 steal

In 2013-14 • Junior

- Ranked 53rd in the nation in total rebounds and 97th in rebounds per game
- Ranked 4th in the WCC in rebounding, 4th in offensive rebounds, 4th in defensive rebounds and 9th in blocks
- In the BYU record book, totaled the 3rd most offensive rebounds in a season, 2nd most personal fouls in a season and 5th most games started in a season
- Posted season highs of 12 points (at Stanford), 16 rebounds (San Francisco), 4 assists (Prairie View A&M), 4 steals (Prairie View A&M), 3 blocks (North Texas), 5 field goals made (at Stanford) and 5 free throws made (at Portland)

In 2012-13 • Sophomore

- Was 17th in the WCC in rebounding, 13th in blocked shots, 9th in offensive rebounds
- Played in all 36 games and started 7, including the last 5-straight
- Posted season highs of 9 points (at Gonzaga, vs. Baylor), 11 rebounds (vs. Baylor), 4 assists (vs. Eastern New Mexico), 3 steals (at lowa State) and 3 blocks (twice)

In 2011-12 • Freshman

- Played in every game this season and started 1 game
- Posted season highs of 15 points, 10 rebounds, 3 assists and 2 blocks
- Tied for 10th in the WCC in offensive rebounds in league games
- · Career-high 15 points came on 7 of 8 shooting vs. Weber State

Before BYU

- Helped Lone Peak to a 22-3 record as a senior
- · Earned first-team all-state honors as a senior
- Averaged 11.5 points while helping the Knights to a trip to the state title game in 2009
- Helped Lone Peak win the 2008 state title
- Played with fellow Cougars Tyler Haws and Josh Sharp at Lone Peak
- Coached by Quincy Lewis
- Played for Salt Lake Metro club team directed by Dave Hammer and coached by Marty Haws

Personal

- Parents are Randy and Leslie Austin
- Served a mission for The Church of Jesus Christ of Latter-day Saints in McAllen, Texas
- · Also recruited by Boise State and Utah State

2014-15 GAM	E-BY-G <i>F</i>	ME																						
Opponent	Date	GS	Min	FG	FGA	Pct	3FG	FGA	Pct	FT	FTA	Pct	Off	Def	TR	Avg	PF	F0	Α	TO	Blk	Stl	Pts	Avg
Long Beach State	11/14/14	*	26	1	3	.333	1	1	1.00	3	4	.750	3	6	9	9.0	2	0	3	1	2	0	6	6.0
Arkansas-Little Rock	11/18/14	*	30	4	4	1.000	0	0	.000	0	0	.000	2	9	11	10.0	2	0	0	0	0	2	8	7.0
Southern Virginia	11/19/14	*	11	0	0	.000	0	0	.000	0	0	.000	0	3	3	7.7	2	0	0	0	0	1	0	4.7
vs. San Diego State	11/24/14	*	26	0	4	.000	0	2	.000	0	0	.000	3	2	5	7.0	5	1	0	0	0	1	0	3.5
vs. Chaminade	11/25/14	*	17	1	1	1.000	0	0	.000	2	2	1.000	1	6	7	7.0	1	0	3	0	0	0	4	3.6
vs. Purdue	11/26/14	*	23	2	2	1.000	0	0	.000	3	4	.750	3	3	6	6.8	5	1	1	0	0	1	7	4.2
Eastern Kentucky	11/29/14	*	23	0	0	.000	0	0	.000	0	0	.000	0	2	2	6.1	2	0	1	2	0	1	0	3.6
at Utah State	12/02/14	*	31	1	4	.250	0	2	.000	3	4	.750	3	6	9	6.5	2	0	1	0	0	1	5	3.8
vs. Hawai'i	12/06/14	*	10	0	0	.000	0	0	.000	0	0	.000	0	4	4	6.2	1	0	0	0	0	0	0	3.3
Utah	12/10/14	*	0+	0	0	.000	0	0	.000	0	0	.000	0	0	0	5.6	0	0	0	0	0	0	0	3.0
at Weber State	12/13/14											D١	ΙP											
Stanford	12/20/14											DN	IP.											
UMass	12/23/14											DN	IP.											
Gonzaga	12/27/14											DN	IP.											
Portland	12/29/14											DN	IP.											
at Santa Clara	01/01/15											DN	IP.											
at San Francisco	01/03/15											DN	IP.											
Pepperdine	01/08/15											DN												
Loyola Marymount	01/10/15											DN												
at Pacific	01/15/15											DN												
at Saint Mary's	01/17/15											DN												
at San Diego	01/24/15											DN												
San Francisco	01/29/15											DN												
Santa Clara	01/31/15											DN												
at Pepperdine	02/05/15											DN												
at Loyola Marymount	02/07/15											DN	IP.											
Saint Mary's	02/12/15											DN	IP.											
Pacific	02/14/15																							
San Diego	02/19/15																							
at Portland	02/26/15																							
at Gonzaga	02/28/15																							
Totals		10	197	9	18	.500	1	5	.200	11	14	.786	15	41	56	5.6	22	2	9	3	2	7	30	3.0

			, v	~		-,																			
Year	GP	GS	Min	Avg	FG	FGA	Pct	3FG	FGA	Pct	FT	FTA	Pct	Off	Def	TR	Avg	PF	FO	А	TO	Blk	Stl	Pts	Avg
2011-12	35	1	450	12.9	58	107	.542	7	23	.304	20	39	.513	53	79	132	3.8	95	6	19	20	15	9	143	4.1
2012-13	36	7	631	17.5	52	109	.477	3	15	.200	24	41	.585	77	88	165	4.6	92	5	20	21	23	21	131	3.6
2013-14	35	35	934	26.7	48	88	.545	2	4	.500	34	52	.654	90	188	278	7.9	119	6	32	38	31	26	132	3.8
2014-15	10	10	197	19.7	9	18	.500	1	5	.200	11	14	.786	15	41	56	5.6	22	2	9	3	2	7	30	3.0
TOTAL	116	53	2212	19.1	167	322	.519	13	47	.277	89	146	.610	235	396	631	5.4	328	19	80	82	71	63	436	3.8
CAREE	R STA	TIST	ICS (C	CONF	EREN	ICE G	AME	S)																	
Year	GP	GS	Min	Avg	FG	FGA	Pct	3FG	FGA	Pct	FT	FTA	Pct	Off	Def	TR	Avg	PF	FO	Α	TO	Blk	Stl	Pts	Avg
2011-12	16	1	230	14.4	28	52	.538	2	10	.200	12	22	.545	33	36	69	4.3	48	4	9	8	5	5	70	4.4
2012-13	16	0	281	17.6	20	39	.513	1	8	.125	7	15	.467	29	39	68	4.3	41	2	8	9	10	9	48	3.0
2013-14	18	18	505	28.1	24	42	.571	0	0	.000	21	32	.656	50	94	144	8.0	59	3	13	21	15	9	69	3.8
001415																									

18 .167 40 69 .580 112 169 281 5.6 148

BYU BASKETBALL ISAAC NEILSON

#35 • ISAAC NEILSON 6-11 • 225 • FR • FORWARD



MISSION VIEJO, CALIFORNIA MISSION VIEJO HS

2014-15 SEASON HIGHS

2017	TO OLAGOIT IIIGITO
PTS	15 at Weber State - 12/13/14
1st H	8 vs. LBSU - 11/14/14
2nd H	11 vs. SVU - 11/19/14
REB	9 vs. Santa Clara – 1/31/15
AST	2 vs. SVU - 11/19/14
STL	4 vs. SVU - 11/19/14
BLK	2, 3 times, last vs. Stanford – 12/20/14
FGM	5, twice, last at Weber State - 12/13/14
FGA	9 at Weber State - 12/13/14
3PM	4 at Weber State - 12/13/14
3PA	5, twice, last at Weber State - 12/13/14
FTM	6 vs. LBSU - 11/14/14
FTA	7 vs. LBSU - 11/14/14

MISCELLANE	OUS	
	14-15	Career
Double-Figure Points	4 (3-1)	same
20-plus Points	0 (0-0)	same
Double-Figure Reb	0 (0-0)	same
Double-Doubles	0 (0-0)	same
3-plus Steals	0 (0-0)	same
3-plus Blocks	0 (0-0)	same
3-plus 3-point FG	1 (1-0)	same
Scoring Leader	0 (0-0)	same
Rebound Leader	2 (2-0)	same
Assist Leader	0 (0-0)	same

CAREER STATISTICS (ALL GAMES)

2014-15 SEASON - PPG: 3.6 RPG: 2.7 APG: 0.2 SPG: 0.4 BPG: 0.4 FG%: .467 3FG%: .318 FT%: .679

Last Time Out

• Played 2 minutes against Saint Mary's

In 2014-15 • Freshman

- Became the first freshman since 2005 to score in double digits in the season opener with 10 points, also grabbed 1 rebound vs. Long Beach State
- Scored 13 points and added 7 rebounds, 2 assists and 4 steals against Southern Virginia
- Totaled 12 points, hit 2 threes and added 4 rebounds, 1 assist and 2 blocks vs. San Diego State
- Posted a career-high 9 rebounds and 1 steal against Santa Clara

Before BYU

- Played for Troy Roelen at Mission Viejo
- As a senior averaged 15.3 points, 11.3 rebounds and 5.0 blocks while Mission Viejo finished 29-3 overall and 7-1 in league play
- Posted season highs of 29 points, 25 rebounds and 11 blocks
- Named MaxPreps All-State Division II Second Team, All-CIF Southern Section Team Division 2AA, Orange County Register All-County Team
- Named MVP of the 2010 Diablo Inferno Tournament where he averaged 14 points, 12 rebounds and 8 blocks
- As a junior averaged 9.0 points, 9.0 rebounds and 4.5 blocks
- Named first-team All-South Coast Conference

- Served a two-year mission for The Church of Jesus Christ of Latterday Saints in Alabama
- Parents are Jim and Janice
- Has three brothers and two sisters

2014-15 GAME	E-BY-GA	ME																						
Opponent	Date	GS	Min	FG	FGA	Pct	3FG	FGA	Pct	FT	FTA	Pct	Off	Def	TR	Avg	PF	F0	Α	TO	Blk	Stl	Pts	Avq
Long Beach State	11/14/14		11	2	3	.667	0	0	.000	6	7	.857	1	0	1	1.0	0	0	0	0	0	0	10	10.0
Arkansas-Little Rock	11/18/14		6	2	5	.400	0	1	.000	0	1	.000	1	1	2	1.5	2	0	1	0	0	0	4	7.0
Southern Virginia	11/19/14		16	5	8	.625	0	1	.000	3	6	.500	5	2	7	3.3	4	0	2	1	0	4	13	9.0
vs. San Diego State	11/24/14		22	4	7	.571	2	5	.400	2	2	1.000	1	3	4	3.5	1	0	1	0	2	0	12	9.8
vs. Chaminade	11/25/14		15	2	5	.400	1	1	1.000	0	0	.000	2	3	5	3.8	2	0	0	0	0	0	5	8.8
vs. Purdue	11/26/14		13	2	5	.400	0	1	.000	0	0	.000	1	2	3	3.7	4	0	0	0	2	0	4	8.0
Eastern Kentucky	11/29/14	*	8	0	1	.000	0	0	.000	0	0	.000	2	1	3	3.6	1	0	0	1	0	0	0	6.9
at Utah State	12/02/14		1	0	1	.000	0	1	.000	0	0	.000	0	0	0	3.1	0	0	0	0	0	0	0	6.0
vs. Hawai'i	12/06/14		1	0	0	.000	0	0	.000	0	0	.000	2	0	2	3.0	0	0	0	2	0	0	0	5.3
Utah	12/10/14		10	0	3	.000	0	1	.000	0	0	.000	0	0	0	2.7	1	0	0	0	0	0	0	4.8
at Weber State	12/13/14	*	26	5	9	.556	4	5	.800	1	2	.500	1	5	6	3.0	4	0	0	0	1	2	15	5.7
Stanford	12/20/14	*	23	2	5	.400	0	1	.000	2	2	1.000	2	4	6	3.3	3	0	0	1	2	0	6	5.8
UMass	12/23/14	*	14	2	4	.500	0	2	.000	0	0	.000	2	3	5	3.4	1	0	0	2	1	1	4	5.6
GONZAGA	12/27/14	*	8	0	1	.000	0	1	.000	0	0	.000	0	1	1	3.2	1	0	0	1	0	0	0	5.2
Portland	12/29/14		2	0	0	.000	0	0	.000	0	0	.000	0	0	0	3.0	0	0	0	0	0	0	0	4.9
at Santa Clara	01/01/15		8	0	1	.000	0	0	.000	1	2	.500	1	1	2	2.9	2	0	0	0	0	0	1	4.6
at San Francisco	01/03/15		9	2	3	.667	0	1	.000	0	1	.000	0	2	2	2.9	1	0	0	1	0	0	4	4.6
Pepperdine	01/08/15		2	1	2	.500	0	0	.000	0	0	.000	1	0	1	2.8	0	0	0	0	0	0	2	4.4
Loyola Marymount	01/10/15		3	0	0	.000	0	0	.000	0	0	.000	0	0	0	2.6	2	0	0	1	0	0	0	4.2
at Pacific	01/15/15		17	1	1	1.000	0	0	.000	2	2	1.000	0	3	3	2.7	4	0	0	1	1	0	4	4.2
at Saint Mary's	01/17/15		5	0	1	.000	0	1	.000	0	0	.000	1	0	1	2.6	3	0	0	0	0	2	0	4.0
at San Diego	01/24/15		5	0	1	.000	0	0	.000	0	0	.000	1	1	2	2.5	1	0	0	0	0	0	0	3.8
San Francisco	01/29/15		6	1	1	1.000	0	0	.000	2	2	1.000	1	1	2	2.5	2	0	0	0	0	0	4	3.8
Santa Clara	01/31/15		12	0	2	.000	0	0	.000	0	1	.000	3	6	9	2.8	4	0	0	1	0	1	0	3.7
at Pepperdine	02/05/15		20	2	3	.667	0	0	.000	0	0	.000	3	0	3	2.8	2	0	1	0	1	0	4	3.7
at Loyola Marymount	02/07/15		8	2	2	1.000	0	0	.000	0	0	.000	2	1	3	2.8	1	0	0	0	0	0	4	3.7
Saint Mary's	02/12/15		2	0	1	.000	0	0	.000	0	0	.000	0	0	0	2.7	0	0	0	1	0	0	0	3.6
Pacific	02/14/15																							
San Diego	02/19/15																							
at Portland	02/26/15																							
at Gonzaga	02/28/15																							
Totals		5	273	35	75	.467	7	22	.318	19	28	.679	33	40	73	2.7	46	0	5	13	10	10	96	3.6

Year	GP	GS	Min	Avg	FG	FGA	Pct	3FG	FGA	Pct	FT	FTA	Pct	Off	Def	TR	Avg	PF	FO	Α	TO	Blk	Stl	Pts	Avg
2014-15	27	5	273	10.1	35	75	.467	7	22	.318	19	28	.679	33	40	73	2.7	46	0	5	13	10	10	96	3.6
TOTAL	27	5	273	10.1	35	75	.467	7	22	.318	19	28	.679	33	40	73	2.7	46	0	5	13	10	10	96	3.6
CAREER STATISTICS (CONFERENCE GAMES)																									
Year	GP	GS	Min	Avg	FG	FGA	Pct	3FG	FGA	Pct	FT	FTA	Pct	Off	Def	TR	Avg	PF	FO	Α	TO	Blk	Stl	Pts	Avg
2014-15	14	1	107	7.6	9	19	.474	0	3	.000	5	8	.625	13	16	29	2.1	23	0	1	6	2	3	23	1.6
TOTAL	14	1	107	7.6	9	19	.474	0	3	.000	5	8	.625	13	16	29	2.1	23	0	1	6	2	3	23	1.6

BYU BASKETBALL LUKE WORTHINGTON

#41 • LUKE WORTHINGTON 6-10 • 235 • SO • FORWARD



MEQUON, WISCONSIN HOMESTEAD HS

4, twice, last at Utah State - 12/2/14

1, 5 times, last at Pacific - 1/15/15 2 vs. SVU - 11/19/14

MISCELLANEOUS

Double-Figure Points

Double-Figure Reb

20-plus Points

2014-15 SEASON HIGHS

12 vs. SVU - 11/19/14

6 at Utah State - 12/2/14

CAREER HIGHS 12 vs. SVU - 11/19/14 8 vs. SVU - 11/19/14

8 vs. SVU - 11/19/14

1st H

RFB

AST

STL BI K

FGM

FGA 3PM 3PA FTM

FTA

1st H

RFB AST

BLK

FGM

FGA

3PM 3PA FTM

FTA

2014-15 SEASON - PPG: 2.2 RPG: 1.8 APG: 0.2 SPG: 0.3 BPG: 0.0 FG%: .455 3FG%: .000 FT%: .667 Last Time Out

· Fouled out against Saint Mary's

In 2014-15 • Sophomore

- Had 7 points, 4 rebounds and a steal vs. UALR
- Set a career-high in points with 12 and steals with 2, while tying a career-high with 4 rebounds against Southern Virginia
- · Totaled 4 points and 6 rebounds at Utah State

In 2013-14 • Freshman

- Posted season highs of 7 points (Santa Clara), 4 rebounds (at Saint Mary's), 2 field goals made (twice), 3 free throws made (Santa Clara).
- Hit 2 of 3 from the field and 3 of 4 from the free throw line to score 7 points against Santa Clara on Feb. 6
- Grabbed 4 rebounds, including 3 on the offensive end, and scored a point against Saint Mary's on Feb. 15
- Started in games against Portland, San Diego and Loyola Marymount from Feb. 22 until March 8
- Scored 5 points against Portland on Feb. 22
- Scored 4 points against Mount St. Marv's
- Averaged 1.0 points and 0.9 rebounds and shot .462 from the field

Before BYU

- Played for Kevin McKenna at Homestead High School
- · Ranked the No. 7 prospect in the class of 2013 in the state of Wisconsin and No. 43 among power forwards nationally by ESPN.

- One of seven Wisconsin players nominated for the McDonald's All-America Game
- As a senior was a team captain and averaged 13.6 points and 10.0 rebounds per game
- Led Homestead to a record of 13-7 overall and 8-4 in league play
- Named Wisconsin Basketball Coaches Association Division I All-State Honorable Mention
- Named third-team All-Area by the Milwaukee Wisconsin Journal Sentinel
- Named first-team All-North Shore Conference
- · As a junior, averaged 12 points, 9 rebounds and 2 blocks
- Led Homestead to a record of 15-5 overall and 10-3 in league play
- Named first-team All-North Shore Conference
- Played for Wisconsin Playground Elite coached by Duane "Ike" Wilson
- Played football at Homestead, was a team captain and helped lead team to the 2012 Wisconsin state title
- Received all-conference, all-region and all-state honors in football
- · Recruited by BYU and Wisconsin to play football
- · Maintained a GPA above 4.0 and was a member of the National Honor Society

Personal

- Parents are John and Kris Worthington
- Has one brother and two sisters
- Also recruited by Butler, Princeton, Penn, Davidson, Yale, DePaul, Lehigh, Bucknell, Utah State and Saint Louis

2 vs. SVU – 1			2014-15 GAMI	E-BY-GA	ME																						
1 vs. UMass -			Opponent	Date	GS	Min	FG	FGA	Pct	3FG	FGA	Pct	FT	FTA	Pct	Off	Def	TR	Avg	PF	F0	Α	TO	Blk	Stl	Pts	Avg
6 vs. SVU – 1	1/19/14		Long Beach State	11/14/14	*	13	1	2	.500	0	0	.000	0	0	.000	1	1	2	2.0	2	0	0	1	0	0	2	2.0
7, twice, last v	/s. SVU – 11/	19/14	Arkansas-Little Rock	11/18/14	*	16	3	7	.429	0	0	.000	1	2	.500	1	3	4	3.0	2	0	0	0	0	1	7	4.5
_			Southern Virginia	11/19/14	*	13	6	7	.857	0	0	.000	0	1	.000	4	0	4	3.3	2	0	0	3	0	2	12	7.0
_			vs. San Diego State	11/24/14	*	8	0	1	.000	0	0	.000	0	0	.000	0	1	1	2.8	3	0	0	1	0	0	0	5.3
3, twice, last v	/s. Stanford –	12/20/14	vs. Chaminade	11/25/14	*	8	2	3	.667	0	0	.000	0	0	.000	1	0	1	2.4	1	0	0	1	0	0	4	5.0
4, twice, last v	/s. Stanford –	12/20/14	vs. Purdue	11/26/14	*	20	0	1	.000	0	0	.000	3	4	.750	1	2	3	2.5	5	1	1	1	0	1	3	4.7
REER HIGI	ue .		Eastern Kentucky	11/29/14		16	0	0	.000	0	0	.000	1	2	.500	1	1	2	2.4	3	0	0	0	0	1	1	4.1
_			at Utah State	12/02/14	*	25	2	6	.333	0	0	.000	0	2	.000	3	3	6	2.9	4	0	0	0	0	0	4	4.1
12 vs. SVU –			vs. Hawai'i	12/06/14	*	12	0	1	.000	0	0	.000	0	0	.000	0	1	1	2.7	3	0	0	0	0	0	0	3.7
8 vs. SVU – 1		10/0/11	Utah	12/10/14	*	12	0	1	.000	0	0	.000	2	2	1.000	1	1	2	2.6	2	0	1	1	0	1	2	3.5
4, twice, last a		- 12/2/14	at Weber State	12/13/14	*	18	0	2	.000	0	0	.000	2	2	1.000	0	1	1	2.5	4	0	0	1	0	1	2	3.4
6 at Utah Stat			Stanford	12/20/14	*	23	1	1	1.000	0	0	.000	3	4	.750	1	1	2	2.4	3	0	0	1	0	0	5	3.5
1, 9 times, las		1/15/15	UMass	12/23/14	*	24	1	3	.333	0	0	.000	0	0	.000	1	1	2	2.4	2	0	1	1	1	0	2	3.4
2 vs. SVU – 1			Gonzaga	12/27/14	*	15	0	1	.000	0	0	.000	2	2	1.000	1	1	2	2.4	5	1	0	0	0	1	2	3.3
1, 3 times, las		12/23/14	Portland	12/29/14	*	20	0	2	.000	0	0	.000	0	0	.000	0	2	2	2.3	3	0	0	0	0	0	0	3.1
6 vs. SVU – 1			at Santa Clara	01/01/15	*	16	2	3	.667	0	0	.000	0	0	.000	1	2	3	2.4	3	0	0	0	0	0	4	3.1
7, twice, last v	/s. SVU – 11/	19/14	at San Francisco	01/03/15	*	13	0	0	.000	0	0	.000	0	0	.000	0	0	0	2.2	3	0	0	0	0	0	0	2.9
			Pepperdine	01/08/15	*	17	0	0	.000	0	0	.000	1	2	.500	1	0	1	2.2	3	0	0	1	0	0	1	2.8
_			Loyola Marymount	01/10/15	*	16	0	0	.000	0	0	.000	0	0	.000	1	1	2	2.2	3	0	1	2	0	0	0	2.7
3, 3 times, las	st vs. Stanford	- 12/20/14	at Pacific	01/15/15	*	9	0	0	.000	0	0	.000	0	0	.000	0	1	1	2.1	4	0	1	0	0	1	0	2.6
4, 3 times, las	st vs. Stanford	- 12/20/14	at Saint Mary's	01/17/15	*	17	0	1	.000	0	0	.000	0	0	.000	0	0	0	2.0	3	0	0	0	0	0	0	2.4
CELLANE	OUS		at San Diego	01/24/15	*	14	1	1	1.000	0	0	.000	2	2	1.000	0	2	2	2.0	4	0	0	0	0	0	4	2.5
OLLLAND	14-15	Career	San Francisco	01/29/15		9	0	0	.000	0	0	.000	1	2	.500	1	1	2	2.0	2	0	0	0	0	0	1	2.4
e-Figure Points	1 (1-0)		Santa Clara	01/31/15		1	0	0	.000	0	0	.000	0	0	.000	0	0	0	1.9	1	0	0	0	0	0	0	2.3
	. ,	1 (1-0)	at Pepperdine	02/05/15											DN	IP											
us Points	0 (0-0)	0 (0-0)	at Loyola Marymount	02/07/15		3	1	1	1.000	0	0	.000	0	0	.000	0	0	0	1.8	0	0	0	0	0	0	2	2.3
e-Figure Reb	0 (0-0)	0 (0-0)	Saint Mary's	02/12/15		7	0	0	.000	0	0	.000	0	0	.000	0	0	0	1.8	5	1	0	0	0	0	0	2.2
e-Doubles	0 (0-0)	0 (0-0)	Pacific	02/14/15																							
s Steals	0 (0-0)	0 (0-0)	San Diego	02/19/15																							ш
s Blocks	0 (0-0)	0 (0-0)	at Portland	02/26/15																							
s 3-point FG	0 (0-0)	0 (0-0)	at Gonzaga	02/28/15						\Box																\square	ш
ng Leader	0 (0-0)	0 (0-0)	Totals		21	365	20	44	.455	0	0	.000	18	27	.667	20	26	46	1.8	75	3	5	14	1	9	58	2.2
ind Loador	0 (0 0)	0 (0 0)																									

Double-Doubles 0 (0-0) 0 (0-0) 3-plus Steals 0 (0-0) 0 (0-0) 3-plus Blocks 0(0-0)0 (0-0) 3-plus 3-point FG 0 (0-0) 0 (0-0) Scoring Leader 0 (0-0) 0(0-0)Rebound Leader 0 (0-0) 0 (0-0) Assist Leader 0 (0-0) 0 (0-0)

2013-14 31 3 251 8.1 12 26 .462 0 0 .000 8 20 .400 13 16 29 0.9 56 2 4 14 2 4 32 1.0																									
Year	GP	GS	Min	Avg	FG	FGA	Pct	3FG	FGA	Pct	FT	FTA	Pct	Off	Def	TR	Avg	PF	FO	Α	TO	Blk	Stl	Pts	Avg
2013-14	31	3	251	8.1	12	26	.462	0	0	.000	8	20	.400	13	16	29	0.9	56	2	4	14	2	4	32	1.0
2014-15	26	21	365	14.0	20	44	.455	0	0	.000	18	27	.667	20	26	46	1.8	75	3	5	14	1	9	58	2.2
TOTAL	57	24	616	10.8	32	70	.457	0	0	.000	26	47	.553	33	42	75	1.3	131	5	9	28	3	13	90	1.6

CAREE	KSIA	MIST	CS (C	ONF	EKEN	ICE G	AME	S)																	
Year	GP	GS	Min	Avg	FG	FGA	Pct	3FG	FGA	Pct	FT	FTA	Pct	Off	Def	TR	Avg	PF	FO	Α	TO	Blk	Stl	Pts	Avg
2013-14	16	2	147	9.2	5	10	.500	0	0	.000	7	12	.583	11	8	19	1.2	33	2	2	7	2	4	17	1.1
2014-15	13	9	157	12.1	4	9	.444	0	0	.000	6	8	.750	5	10	15	1.2	39	2	2	3	0	2	14	1.1
TOTAL	29	11	304	10.5	9	19	.474	0	0	.000	13	20	.650	16	18	34	1.2	72	4	4	10	2	6	31	1.1

BYU BASKETBALL **CORBIN KAUFUSI**

#44 • CORBIN KAUFUSI 6-10 • 245 • FR • CENTER



PROVO, UTAH TIMPVIEW HS

2014-15 SEASON HIGHS

8 vs. Chaminade - 11/25/14
3, twice, last vs. SDSU - 11/24/14
8 vs. Chaminade - 11/25/14
6, twice, last at Santa Clara - 1/1/15
1, twice, last vs. Portland - 12/29/14
2 vs. UMass - 12/23/14
4 vs. Saint Mary's - 2/12/15
2, 6 times, last vs. USF - 12/29/15
4 vs. Chaminade - 11/25/14
_
_
5 vs. SVU - 11/19/14
9 vs. SVU - 11/19/14

MISCELLANE	OUS	
	14-15	Career
Double-Figure Points	0 (0-0)	same
20-plus Points	0 (0-0)	same
Double-Figure Reb	0 (0-0)	same
Double-Doubles	0 (0-0)	same
3-plus Steals	0 (0-0)	same
3-plus Blocks	2 (2-0)	same
3-plus 3-point FG	0 (0-0)	same
Scoring Leader	0 (0-0)	same
Rebound Leader	0 (0-0)	same
Assist Leader	0 (0-0)	same

CAREER STATISTICS (ALL GAMES)

5

384

14.8 22 43 .512

GP

2014-15

26

2014-15 SEASON - PPG: 2.8 RPG: 3.4 APG: 0.1 SPG: 0.3 BPG: 0.9 FG%: .512 3FG%: .000 FT%: .560

Last Time Out

• Had 5 rebounds and a season-high 4 blocks against Saint Mary's

In 2014-15 • Freshman

- Had 5 points and 4 boards vs. UALR
- Tied his season-high with 5 points, 4 rebounds and 1 assist vs. SVU
- Had career-bests of 8 points, 6 rebounds and 2 blocks vs. Chaminade
- · Had 4 points, 4 boards and 1 steal vs. Hawai'i
- Had 6 points on 2 of 2 shooting from the field and 2 of 2 from the free throw line and added 1 block and 2 steals against UMass
- Totaled 5 points and 3 rebounds at San Francisco

Before BYU

- Coached by Perry Wildeboer at Timpview High School
- As a junior averaged 11.6 points while helping Timpview to a record
- · As a sophomore helped Timpview win the 4A state title and finish with a record of 19-7
- Played in the 2011 All-Valley Basketball All-Star Classic
- Played football and helped Timpview win state titles in 2008 and 2009
- Second-team all-state in football in 2011
- A member of the National Honors Society and a four-year academic honoree
- Also recruited by Stanford to play football

- · Parents are Steve (an assistant coach on the BYU football team) and Michelle and has four siblings
- Brother Bronson plays football at BYU and played basketball for the Cougars in 2012-13
- Served a two-year mission for The Church of Jesus Christ of Latterday Saints in South Korea
- An Eagle Scout

2014-15 GAME	E-BY-GA	ME																						
Opponent	Date	GS	Min	FG	FGA	Pct	3FG	FGA	Pct	FT	FTA	Pct	Off	Def	TR	Avg	PF	F0	Α	TO	Blk	StI	Pts	Avg
Long Beach State	11/14/14		6	0	1	.000	0	0	.000	0	0	.000	1	0	1	1.0	3	0	0	1	0	0	0	0.0
Arkansas-Little Rock	11/18/14		12	2	4	.500	0	0	.000	1	3	.333	3	1	4	2.5	2	0	0	1	0	0	5	2.5
Southern Virginia	11/19/14		10	0	0	.000	0	0	.000	5	9	.556	0	4	4	3.0	1	0	1	2	0	0	5	3.3
vs. San Diego State	11/24/14		15	1	3	.333	0	0	.000	1	4	.250	2	2	4	3.3	4	0	0	0	1	0	3	3.3
vs. Chaminade	11/25/14		12	2	4	.500	0	0	.000	4	5	.800	4	2	6	3.8	2	0	0	3	2	0	8	4.2
vs. Purdue	11/26/14		9	1	2	.500	0	0	.000	0	2	.000	1	3	4	3.8	4	0	0	0	1	0	2	3.8
Eastern Kentucky	11/29/14											DN	IP.											
at Utah State	12/02/14		1	0	0	.000	0	0	.000	0	0	.000	0	0	0	3.3	0	0	0	0	0	0	0	3.3
vs. Hawai'i	12/06/14		16	1	1	1.000	0	0	.000	2	2	1.000	2	2	4	3.4	3	0	0	2	0	1	4	3.4
Utah	12/10/14		18	1	3	.333	0	0	.000	0	0	.000	1	0	1	3.1	3	0	0	0	0	1	2	3.2
at Weber State	12/13/14		14	2	3	.667	0	0	.000	2	2	1.000	2	2	4	3.2	4	0	0	4	0	1	6	3.5
Stanford	12/20/14		8	0	0	.000	0	0	.000	0	0	.000	0	2	2	3.1	2	0	0	0	1	0	0	3.2
UMass	12/23/14		21	2	2	1.000	0	0	.000	2	2	1.000	1	0	1	2.9	3	0	0	0	1	2	6	3.4
Gonzaga	12/27/14		22	2	3	.667	0	0	.000	1	2	.500	3	2	5	3.1	4	0	0	1	0	0	5	3.5
Portland	12/29/14		18	1	1	1.000	0	0	.000	0	1	.000	2	3	5	3.2	4	0	1	0	0	0	2	3.4
at Santa Clara	01/01/15		14	0	0	.000	0	0	.000	4	6	.667	1	5	6	3.4	5	1	0	1	2	1	4	3.5
at San Francisco	01/03/15		15	1	1	1.000	0	0	.000	3	5	.600	3	0	3	3.4	3	0	0	0	0	0	5	3.6
Pepperdine	01/08/15		18	1	1	1.000	0	0	.000	0	0	.000	2	2	4	3.4	4	0	0	0	1	0	2	3.5
Loyola Marymount	01/10/15		21	0	3	.000	0	0	.000	0	2	.000	2	2	4	3.4	3	0	0	2	1	0	0	3.3
at Pacific	01/15/15		7	0	0	.000	0	0	.000	2	2	1.000	0	1	1	3.3	4	0	0	2	0	0	2	3.2
at Saint Mary's	01/17/15		17	1	1	1.000	0	0	.000	0	0	.000	1	0	1	3.2	4	0	0	0	1	1	2	3.2
at San Diego	01/24/15		15	1	3	.333	0	0	.000	0	0	.000	2	2	4	3.2	3	0	0	0	2	0	2	3.1
San Francisco	01/29/15	*	22	2	2	1.000	0	0	.000	1	3	.333	2	3	5	3.3	5	1	0	2	2	0	5	3.2
Santa Clara	01/31/15	*	15	0	1	.000	0	0	.000	0	0	.000	0	2	2	3.3	3	0	0	1	1	0	0	3.0
at Pepperdine	02/05/15	*	10	0	1	.000	0	0	.000	0	0	.000	1	1	2	3.2	4	0	0	0	0	0	0	2.9
at Loyola Marymount	02/07/15	*	29	1	3	.333	0	0	.000	0	0	.000	0	6	6	3.3	4	0	0	1	3	0	2	2.9
Saint Mary's	02/12/15	*	19	0	0	.000	0	0	.000	0	0	.000	0	5	5	3.4	2	0	0	1	4	0	0	2.8
Pacific	02/14/15																							
San Diego	02/19/15																							
at Portland	02/26/15																							
at Gonzaga	02/28/15																							
Totals		5	384	22	43	.512	0	0	.000	28	50	.560	36	52	88	3.4	83	2	2	24	23	7	72	2.8

Arkansas-Little Rock	11/18/14		12	2	4	.500	0	0	.000	1	3	.333	3	1	4	2.5	2	0	0	1	0	0	5	2.5
Southern Virginia	11/19/14		10	0	0	.000	0	0	.000	5	9	.556	0	4	4	3.0	1	0	1	2	0	0	5	3.3
vs. San Diego State	11/24/14		15	1	3	.333	0	0	.000	1	4	.250	2	2	4	3.3	4	0	0	0	1	0	3	3.3
vs. Chaminade	11/25/14		12	2	4	.500	0	0	.000	4	5	.800	4	2	6	3.8	2	0	0	3	2	0	8	4.2
vs. Purdue	11/26/14		9	1	2	.500	0	0	.000	0	2	.000	1	3	4	3.8	4	0	0	0	1	0	2	3.8
Eastern Kentucky	11/29/14											DN	IP.											
at Utah State	12/02/14		1	0	0	.000	0	0	.000	0	0	.000	0	0	0	3.3	0	0	0	0	0	0	0	3.3
vs. Hawai'i	12/06/14		16	1	1	1.000	0	0	.000	2	2	1.000	2	2	4	3.4	3	0	0	2	0	1	4	3.4
Utah	12/10/14		18	1	3	.333	0	0	.000	0	0	.000	1	0	1	3.1	3	0	0	0	0	1	2	3.2
at Weber State	12/13/14		14	2	3	.667	0	0	.000	2	2	1.000	2	2	4	3.2	4	0	0	4	0	1	6	3.5
Stanford	12/20/14		8	0	0	.000	0	0	.000	0	0	.000	0	2	2	3.1	2	0	0	0	1	0	0	3.2
UMass	12/23/14		21	2	2	1.000	0	0	.000	2	2	1.000	1	0	1	2.9	3	0	0	0	1	2	6	3.4
Gonzaga	12/27/14		22	2	3	.667	0	0	.000	1	2	.500	3	2	5	3.1	4	0	0	1	0	0	5	3.5
Portland	12/29/14		18	1	1	1.000	0	0	.000	0	1	.000	2	3	5	3.2	4	0	1	0	0	0	2	3.4
at Santa Clara	01/01/15		14	0	0	.000	0	0	.000	4	6	.667	1	5	6	3.4	5	1	0	1	2	1	4	3.5
at San Francisco	01/03/15		15	1	1	1.000	0	0	.000	3	5	.600	3	0	3	3.4	3	0	0	0	0	0	5	3.6
Pepperdine	01/08/15		18	1	1	1.000	0	0	.000	0	0	.000	2	2	4	3.4	4	0	0	0	1	0	2	3.5
Loyola Marymount	01/10/15		21	0	3	.000	0	0	.000	0	2	.000	2	2	4	3.4	3	0	0	2	1	0	0	3.3
at Pacific	01/15/15		7	0	0	.000	0	0	.000	2	2	1.000	0	1	1	3.3	4	0	0	2	0	0	2	3.2
at Saint Mary's	01/17/15		17	1	1	1.000	0	0	.000	0	0	.000	1	0	1	3.2	4	0	0	0	1	1	2	3.2
at San Diego	01/24/15		15	1	3	.333	0	0	.000	0	0	.000	2	2	4	3.2	3	0	0	0	2	0	2	3.1
San Francisco	01/29/15	*	22	2	2	1.000	0	0	.000	1	3	.333	2	3	5	3.3	5	1	0	2	2	0	5	3.2
Santa Clara	01/31/15	*	15	0	1	.000	0	0	.000	0	0	.000	0	2	2	3.3	3	0	0	1	1	0	0	3.0
at Pepperdine	02/05/15	*	10	0	1	.000	0	0	.000	0	0	.000	1	1	2	3.2	4	0	0	0	0	0	0	2.9
at Loyola Marymount	02/07/15	*	29	1	3	.333	0	0	.000	0	0	.000	0	6	6	3.3	4	0	0	1	3	0	2	2.9
Saint Mary's	02/12/15	*	19	0	0	.000	0	0	.000	0	0	.000	0	5	5	3.4	2	0	0	1	4	0	0	2.8
Pacific	02/14/15																							
San Diego	02/19/15																							
at Portland	02/26/15																							
at Cannaga	00/00/45																							

FO

2

83

3.4

Α

24

23

2

TO Blk Stl Pts Avg

72 2.8

TOTAL	26	5	384	14.8	22	43	.512	0	0	.000	28	50	.560	36	52	88	3.4	83	2	2	24	23	- /	72	2.8
CAREE	R STA	TIST	CS (C	ONF	EREN	ICE G	AME	S)																	
Year	GP	GS	Min	Avg	FG	FGA	Pct	3FG	FGA	Pct	FT	FTA	Pct	Off	Def	TR	Avg	PF	FO	Α	TO	Blk	Stl	Pts	Avg
2014-15	14	5	242	17.3	10	20	.500	0	0	.000	11	21	.524	19	34	53	3.8	52	2	1	11	17	2	31	2.2
TOTAL	14	5	242	17.3	10	20	.500	0	0	.000	11	21	.524	19	34	53	3.8	52	2	1	11	17	2	31	2.2

50 .560

28

36

52

88

GS Min Avg FG FGA Pct 3FG FGA Pct FT FTA Pct Off Def TR Avg PF

0 .000

0

BYU BASKETBALL THE LAST TIME

5 players scored in double figures

at San Francisco, Haws 22, Fischer 20, Winder 17, Collinsworth 12, Toolson 11

6 players scored in double figures 1/19/14 vs. SVU, Toolson 15, Nei vs. SVU, Toolson 15, Neilson 13, Haws 13, Fischer 10, Winder 10, Nixon 10

No players scored in double figures

at Air Force, 39-70 L

One player recorded a double-double

at Pepperdine Kyle Collinsworth, 13 points, 10 rebounds

Two players recorded a double-double

vs. San Francisco Kyle Collinsworth, 18 points, 12 rebounds Eric Mika, 11 points, 10 rebounds

One player recorded a triple-double

at I MU

Kyle Collinsworth, 23 points, 12 rebounds, 10 assists

Two double-digit rebounders
3/10/14 vs. San Francisco
Collinsworth and Mika - 12 and 10 rebounds

Six players had 5 or more rebounds

vs. Fresno Pacific, C. Collinsworth-8, Rogers-5, Emery-5, Hartsock-5, Abouo-5, Davies-5

Five players had 6 or more rebounds

vs. Chicago State, Abouo-8, K. Collinsworth-7, Rogers-7, Anderson-6, C. Collinsworth-6, Davies-6

Four players had 9 or more rebounds 12/30/06 vs. Seton Hall, Cummard-12, Plaisted-9 Young-9, Ainge-9

Two players fouled out

vs. Purdue Nate Austin, Luke Worthington

Three or more players fouled out
1/3/09 vs. Wake Forest
Chris Miles, Gavin MacGregor, Charles Abouo

A BYU player received a technical foul 1/3/15 at San Francisco, Anson Wind

at San Francisco, Anson Winder

An opponent player received a technical foul at San Francisco, Derrell Robertson

BYU coach received a technical foul

at Pepperdine, Dave Rose

An opponent coach received a technical foul 1/29/15 vs. San Francisco Rev Wolfers

A BYU player ejected from a game 12/14/13 at Utah, Eric Mika (flaoran

at Utah, Eric Mika (flagrant 2 foul)

An opponent player ejected from a game 2/1/14 vs. Saint Mary's, Garrett Jackson (flagrant 2 foul)

A coach ejected from the game

vs. Lamar (at Delta Center) Lamar coach Billy Tubbs (2 technical fouls)

AT LEAST two players scored 20+ points 2/7/15 at LMU, Collinsworth 23, Haws 22

Three players scored 20+ points
12/29/14 vs. Portland, Haws 24, Winder 22, Collinsworth 21

Four players scored 20+ points
1/13/79 vs. New Mexico, D. Ainge-27, Scott Runia-25,
Devin Durrant-20, Alan Taylor-20

Jimmer Fredette 37, Michael Loyd, Jr. 26

Two players scored 25+ points 3/18/10 vs. Florida-NCAA 1st Round

A player scored 30+ points 12/6/14 vs. Hawai'i, Tyler Haws 30

A player scored 40+ points 1/23/14 at Portland, Tyler Haws 48

A player attempted 20 or more field goals 1/8/14 vs. Pepperdine, Tyler Haws 22

A player with 5 or more steals 11/26/14 vs. Purdue, Kyle Collinsworth 6

A player had double-digit assists 2/7/15 at LMU, Kyle Collinsworth 10

A player made double-digit free throws 2/5/15 at Pepperdine, Anson Winder (11-13)

A player shot 100% at the free throw line (min. 8 atts) 12/27/14 vs. Gonzaga, Tyler Haws (9-9)

A player shot 100% from the floor (min. 5 atts) 1/7/12 vs. San Francisco, Brock Zylstra (8-8)

A player shot 100% on threes (min. 3 atts) 12/11/13 vs. Prairie View A&M, Anson Winder (3-3)

Did not make a three 3/8/14 vs. Loyola Marymount (0-12)

Last time opponent did not make a three

at Wyoming (0-15

BYU had six or fewer turnovers at Utah State, 6

BYU committed 25-plus turnovers

vs. Pepperdine, 86-67 W (29)

BYU committed 11 or less team fouls in a game 1/21/12 at Pepperdine, 11

BYU scored 90 points 1/15/15 at Pacific, 9

BYU scored 100 points 11/25/14 vs. Chaminade, 121

BYU scored 110 points 11/25/14 vs. Chaminade, 121

BYU scored less than 50 points in a game 1/15/08 at UNLV 41-70 L

Held opponent to less than 50 points in a game 11/19/14 vs. SVU 101-48 W

BYU scored less than 40 points in a game 2/21/05 at Air Force 39-70 L

Held opponent to less than 40 points in a game 11/23/10 vs. Mississippi Valley State 83-36 W

Shot 60% from the field 1/3/15 at San Francisco (.600) 33-55

Opponent shot 60% from the field

Shot 70% from the field in a half 1/3/15 at San Francisco (.741) 20-27

Did not miss a 2-point FG attempt in a half

vs. Air Force, 13-13 inside the arc, (14-17, .824 overall)

Shot less than 30% from the field 2/21/05 at Air Force, (.280), 14-50

Shot 100% from the free throw line vs. Wisconsin (11-11)

Shot 90% from the free throw line (at least 10 attempts) 3/19/13 vs. Washington, (.913), 21-23

Shot less than 50% from the free throw line

Shot 60% on 3-pointers 12/13/14 at Weber State (.632), 12-19

Shot 70% on 3-pointers 12/11/13 vs. Prairie View A&M (.714), 10-14

Opponent scored less than 20 points in the 1st half 12/10/11 at Utah, 17 (25-17, 61-42 W)

Opponent scored less than 20 points in the 2nd half 1/10/13 vs. Pepperdine, 16 (46-16, 76-51 W)

BYU scored less than 20 points in the 1st half

BYU scored less than 20 points in the 2nd half 1/15/00 vs. Utah, 19

Opponent scored 50 or more points in a half 2/5/15 at Pepperdine, 55 (2nd half)

BYU scored 50 or more points in the first half

at San Francisco, 57 BYU scored 50 or more points in the second half 1/15/15 at Pacific, 50

BYU scored 60 or more points in the first half 11/25/14 vs. Chaminade, 66

BYU scored 60 or more points in the second half 12/2/14 at Utah State, 60

Won by 60 or more points (largest margin ever) 12/22/06 vs. W. Oregon (62) 102-40

Won by 50 or more points

11/19/14 vs. SVU (53) 101-48

Won by 40 or more points 11/19/14 vs. SVU (53) 101-48

Won by 30 or more points

at San Francisco (31) 99-68

Won by 25 or more points 1/1/15 at Santa Clara (35) 81-46

Lost by 35-plus points 11/22/04 vs. North Carolina (36) 86-50

Lost by 30-plus points

at Air Force (31) 39-70

Lost by 25-plus points

at UNI V (29) 70-41

Played an overtime game 12/23/14 vs. UMass, 77-71 W (OT)

Won in single overtime vs. UMass, 77-71 W (OT) 12/23/14

Lost in overtime 11/26/14 vs. Purdue, 85-87 L (OT)

Played a double OT game 11/24/14 vs. San Diego State, 87-92 L (2OT)

Played a triple OT game 1/23/14 at Portland, 114-110 L (3OT)

Won 15-straight games

2009-10 (15)

Won 10-straight games

2010-11 (10)

Lost 3-straight games 2013-14 @ Oregon, @ LMU, @ Pepperdine

Lost 4-straight games 2013-14 @ Utah, @ Oregon, @ LMU, @ Pepperdine

Lost 5-straight games 2004-05 @ UNM, @ AFA, @ Utah, UNLV, vs. UNM (at MWC)

Lost 9-straight games

Lost 10-straight games 1996-97 (21) - school record

Played an NCAA tournament game 3/20/14 vs. Oregon-NCAA 2nd Round, 68-87

Won an NCAA Tournament game 3/13/12 vs. lona-NCAA 1st Round, 78-72

Won two NCAA Tournament games
1980-81 Princeton 60-51, UCLA 78-55, Notre Dame
51-50, then lost to Virginia 60-74

2010-11 Wofford 74-66, Gonzaga 89-67

Won three NCAA Tournament games
1980-81 Princeton 60-51, UCLA 78-55, Notre Dame
51-50, then lost to Virginia 60-74

Played in the NIT 4/2/13 vs. Baylor, 76-70 L

Won an NIT game 3/27/13 at Southern Miss 79-62 W

Won two NIT games Washington, 90-79, Mercer 90-79, Southern Miss 2012-13

79-62

Won three NIT games 2012-13 Advanced to NIT semifinals 1965-66 NIT CHAMPIONS

1950-51 NIT CHAMPIONS

Won a conference tournament

Won a regular season conference title

Won a conference regular season outright 2007-08

Defeated a ranked team vs. Gonzaga (25/22), 73-65

Defeated a ranked team at home 2/20/14 vs. Gonzaga (25/22), 73-65

Defeated a ranked team on the road 2/26/11 at SDSU (6/4), 80-67

Was ranked in the top 25 AP Poll

Was ranked in the top 25 Coaches Poll

Finished season ranked in the top 25 polls 10th (AP), 13th (Coaches)

Official Basketball Box Score -- Game Totals -- Final Statistics Long Beach State vs BYU 11/14/14 5:05 pm at Provo, Utah, Marriott Center

Long Beach State 90 • 0-1

			Total	3-Ptr		Rel	boun	ids							
##	Player		FG-FGA	FG-FGA	FT-FTA	Off	Def	Tot	PF	TP	Α	TO	Blk	Stl	Min
05	Caffey, Mike	*	10-16	4-5	2-3	3	2	5	3	26	6	7	0	5	33
11	Samuels, David	*	4-7	0-0	0-0	2	1	3	2	8	0	2	1	0	18
14	Jones, Branford	*	2-5	0-1	0-1	0	3	3	3	4	2	2	0	1	25
31	LaSalle, McKay	*	5-8	5-8	1-2	0	1	1	2	16	1	0	0	1	32
35	Williams, Jack	*	4-7	2-4	0-0	1	1	2	3	10	1	1	0	1	20
04	Yussuf, Temidayo		0-1	0-0	4-8	1	2	3	5	4	0	1	1	0	13
12	McKnight, Eric		2-4	0-0	0-0	1	2	3	3	4	0	1	1	0	19
13	North, Deontae		5-12	2-4	4-6	1	3	4	3	16	2	3	0	2	30
21	Bibbins, Justin		1-1	0-0	0-0	0	0	0	1	2	3	1	0	0	10
	Team					2	3	5							
	Totals	Ī	33-61	13-22	11-20	11	18	29	25	90	15	18	3	10	200

FG % 1st Half: 16-32 50.0% 2nd half: 17-29 58.6% Game: 33-61 54.1% 3FG % 1st Half: 7-12 58.3% 2nd half: 6-10 60.0% Game: 13-22 59.1% FT % 1st Half: 8-15 53.3% 2nd half: 3-5 60.0% Game: 11-20 55.1%

Deadball Rebounds

BYU 95 • 1-0

			lotal	3-Ptr		Rei	ooun	ıds .							
##	Player		FG-FGA	FG-FGA	FT-FTA	Off	Def	Tot	PF	TP	Α	TO	Blk	Stl	Min
01	FISCHER, Chase	*	4-9	4-8	5-5	0	3	3	3	17	5	2	0	1	31
03	HAWS, Tyler	*	7-13	2-5	5-6	0	3	3	3	21	1	4	1	3	33
05	COLLINSWORTH, Kyle	*	3-6	0-1	0-0	1	1	2	3	6	1	5	0	1	13
33	AUSTIN, Nate	*	1-3	1-1	3-4	3	6	9	2	6	3	1	2	0	26
41	WORTHINGTON, Luke	*	1-2	0-0	0-0	1	1	2	2	2	0	1	0	0	13
12	SHARP, Josh		0-0	0-0	0-0	0	0	0	0	0	0	0	0	0	4
15	TOOLSON, Jake		0-0	0-0	0-0	0	2	2	0	0	0	0	0	0	4
20	WINDER, Anson		4-7	2-4	2-3	0	6	6	1	12	2	0	0	1	24
23	HALFORD, Skyler		5-7	2-3	6-6	0	0	0	3	18	7	2	0	0	24
24	BARTLEY IV, Frank		1-2	0-1	1-2	0	1	1	0	3	0	1	0	0	4
30	NIXON, Dalton		0-1	0-1	0-0	0	1	1	2	0	0	0	0	0	7
35	NEILSON, Isaac		2-3	0-0	6-7	1	0	1	0	10	0	0	0	0	11
44	KAUFUSI, Corbin		0-1	0-0	0-0	1	0	1	3	0	0	1	0	0	6
	Team					2	0	2							
	Totals		28-54	11-24	28-33	9	24	33	22	95	19	17	3	6	200

FG % 1st Half: 14-26 53.8% 2nd half: 14-28 50.0% Game: 28-54 51.9% 3FG % 1st Half: 5-12 41.7% 2nd half: 6-12 50.0% Game: 11-24 45.8% FT % 1st Half: 13-15 86.7% 2nd half: 15-18 83.3% Game: 28-33 84.8%

Officials: Brady Chelette, Martin Cichocki, Ryan McCarty Technical fouls: Long Beach State-None. BYU-None. Attendance: 16778

Score by periods	1st	2nd	Total
Long Beach State	47	43	90
BYU	46	49	95

Last FG - LBSU 2nd-00:00, BYU 2nd-00:54. Largest lead - LBSU by 5 1st-06:48, BYU by 10 2nd-04:57. LBSU led for 05:51. BYU led for 30:38. Game was tied for 03:24.

Off 2nd Fast T/O Chance Break 15 13 7 19 4 9

Official Basketball Box Score -- Game Totals -- Final Statistics Arkansas-Little Rock vs BYU 11/18/14 7:35 pm at Provo, Utah, Marriott Center

Arkansas-Little Rock 62 • 1-1

			Total	3-Ptr		Rel	bour	ıds							
##	Player		FG-FGA	FG-FGA	FT-FTA	Off	Def	Tot	PF	TP	Α	то	Blk	Stl	Min
00	Woods, Roger	*	6-11	2-3	5-7	2	7	9	0	19	0	2	1	1	19
14	Thomas, J.T.	*	1-7	0-2	0-0	0	0	0	1	2	6	1	0	1	22
22	Reid, James	*	4-7	2-4	0-0	0	3	3	3	10	0	1	0	0	29
24	Dillard, Ben	*	0-4	0-3	4-4	0	0	0	2	4	3	2	0	0	23
33	White, James	*	3-9	0-0	0-0	1	8	9	2	6	0	4	2	0	27
01	Brown, Andre		0-0	0-0	0-0	0	0	0	0	0	0	0	0	0	3
02	Washington, Jerron		1-1	0-0	1-2	0	0	0	1	3	0	1	0	0	3
03	Hagins, Josh		2-9	1-3	0-0	0	1	1	1	5	1	0	0	0	21
10	Hill, Maurius		2-4	1-1	1-2	3	1	4	2	6	0	2	0	1	16
11	Smith, DeVonte		0-2	0-0	0-0	0	1	1	1	0	0	0	0	0	18
21	Isom, Mareik		1-5	0-2	3-4	1	0	1	2	5	0	1	0	0	13
55	Leeper, Gus		1-2	0-0	0-0	0	0	0	3	2	0	0	1	0	6
	Team					2	3	5	1						
	Totals		21-61	6-18	14-19	9	24	33	19	62	10	14	4	3	200

FG % 1st Half: 8-31 25.8% 2nd half: 13-30 43.3% Game: 21-61 34.4% 3FG % 1st Half: 2-9 22.2% 2nd half: 4-9 44.4% Game: 6-18 33.3% FT % 1st Half: 10-12 83.3% 2nd half: 4-7 57.1% Game 14-19 73.4%

BYU 91 • 2-0

		Total	3-Ptr		Rel	oour	ıds							
##	Player	FG-FGA	FG-FGA	FT-FTA	Off	Def	Tot	PF	TP	Α	TO	Blk	Stl	Min
01	FISCHER, Chase	7-12	4-7	1-1	0	2	2	1	19	1	2	0	1	28
03	HAWS, Tyler	6-11	1-4	5-6	0	4	4	0	18	5	1	0	2	30
05	COLLINSWORTH, Kyle	2-5	0-0	1-4	3	5	8	3	5	6	4	0	1	17
33	AUSTIN, Nate	4-4	0-0	0-0	2	9	11	2	8	0	0	0	2	30
41	WORTHINGTON, Luke	3-7	0-0	1-2	1	3	4	2	7	0	0	0	1	16
10	ANDRUS, Ryan	0-0	0-0	0-0	0	0	0	0	0	0	0	0	0	1
12	SHARP, Josh	1-1	0-0	1-2	1	0	1	3	3	0	0	0	0	5
15	TOOLSON, Jake	1-1	1-1	0-0	1	2	3	0	3	1	1	0	1	10
20	WINDER, Anson	4-9	1-4	0-0	0	5	5	2	9	2	0	0	1	18
23	HALFORD, Skyler	2-6	0-3	0-0	0	0	0	0	4	3	2	0	0	16
24	BARTLEY IV, Frank	1-1	0-0	0-1	0	1	1	0	2	2	0	0	0	4
30	NIXON, Dalton	2-3	0-0	0-0	0	0	0	1	4	1	0	0	0	7
35	NEILSON, Isaac	2-5	0-1	0-1	1	1	2	2	4	1	0	0	0	6
44	KAUFUSI, Corbin	2-4	0-0	1-3	3	1	4	2	5	0	1	0	0	12
	Team				1	1	2							
	Totals	37-69	7-20	10-20	13	34	47	18	91	22	11	0	9	200

FG % 1st Half: 14-30 46.7% 2nd half: 23-39 59.0% Game: 37-69 53.6% 3FG % 1st Half: 26- 33.3% 2nd half: 5-14 35.7% Game: 7-20 35.0% FT % 1st Half: 7-14 50.0% Cand half: 3-6 50.0% Game: 10-20 50.0%

Officials: Michael Irving, Sam Haddad, Kevin Brill Technical fouls: Arkansas-Little Rock-TEAM 2. BYU-None. Attendance: 12469

Score by periods	1st	2nd	Total
Arkansas-Little Rock	28	34	62
BYU	37	54	91

Last FG - UALR 2nd-00:05, BYU 2nd-00:30. Largest lead - UALR by 3 1st-19:37, BYU by 31 2nd-00:30. UALR led for 01:31. BYU led for 35:27. Game was tied for 03:02.

Score tied - 5 times. Lead changed - 1 time.

Official Basketball Box Score -- Game Totals -- Final Statistics Southern Virginia vs BYU

11/19/14 7:05 pm at Provo, Utah, Marriott Center

Southern Virginia 48 • 1-1, 0-0

			Total	3-Ptr			oun								
##	Player		FG-FGA	FG-FGA	FT-FTA	Off	Def	Tot	PF	TP	Α	TO	Blk	Stl	Min
01	Preston Eaton	*	2-11	0-3	7-8	2	3	5	2	11	3	1	0	0	24
04	Wesley Evans	*	1-4	1-3	0-0	0	0	0	3	3	0	0	0	3	20
21	Kaleio Manuela	*	1-4	0-1	0-0	1	3	4	4	2	0	0	0	0	19
30	Kevin Walker	*	1-5	0-1	0-1	2	0	2	2	2	1	10	0	2	20
45	Justin Langford	*	2-2	0-0	0-0	1	1	2	2	4	0	1	0	0	11
02	Cody Hosier		0-3	0-2	0-0	1	0	1	1	0	0	1	0	1	8
05	Kyle Dragnich		0-3	0-0	0-0	0	2	2	1	0	0	0	0	0	8
11	David Baety		3-13	1-6	0-0	0	2	2	2	7	1	5	0	1	18
12	Emmitt Mosely		0-3	0-1	0-0	0	0	0	0	0	1	3	0	0	14
20	Austin Wood		1-3	0-1	0-0	0	0	0	0	2	1	0	0	0	8
23	Joseph Ojelade		0-0	0-0	0-0	0	1	1	1	0	0	0	0	0	2
32	Taylor Larson		2-3	0-1	0-0	2	3	5	2	4	0	1	1	1	17
33	Aarun Rumbaugh		2-3	1-1	0-0	0	0	0	2	5	0	0	0	0	6
44	Ben Canevari		3-5	0-1	0-0	1	0	1	2	6	0	2	0	1	13
50	Michael Neufville		0-0	0-0	2-2	0	3	3	1	2	1	0	0	0	7
55	Cale Thornton		0-0	0-0	0-0	0	1	1	1	0	0	2	0	0	5
	Team					3	1	4							
	Totals		18-62	3-21	9-11	13	20	33	26	48	8	26	1	9	200

FG % 1st Half: 10-35 28.6% 2nd half: 8-27 29.6% Game: 18-62 29.0% 3FG % 1st Half: 2-13 15.4% 2nd half: 1-8 12.5% Game: 3-21 14.3% FT % 1st Half: 0-0 0.0% 2nd half: 9-11 81.8% Game: 9-11 81.8%

BYU 101 • 3-0, 0-0

BY	U 101 • 3-0, 0-0														
	•		Total	3-Ptr		Reb	oun	ds .							
##	Player		FG-FGA	FG-FGA	FT-FTA	Off	Def	Tot	PF	TP	Α	TO	Blk	Stl	Min
01	FISCHER, Chase	*	4-9	0-4	2-4	0	3	3	1	10	3	2	0	0	16
03	HAWS, Tyler	*	3-10	0-2	7-7	1	2	3	2	13	1	2	0	0	17
23	HALFORD, Skyler	*	0-1	0-1	0-0	0	0	0	0	0	1	1	0	0	2
33	AUSTIN, Nate	*	0-0	0-0	0-0	0	3	3	2	0	0	0	0	1	11
41	WORTHINGTON, Luke	*	6-7	0-0	0-1	4	0	4	2	12	0	3	0	2	13
02	ELLIS, Jordan		1-1	0-0	0-0	0	0	0	1	2	0	0	0	0	16
10	ANDRUS, Ryan		1-2	0-1	1-2	1	2	3	1	3	1	0	0	0	16
12	SHARP, Josh		2-2	0-0	0-0	3	1	4	0	4	1	0	1	1	10
15	TOOLSON, Jake		5-9	5-8	0-0	0	7	7	2	15	4	1	0	4	25
20	WINDER, Anson		4-7	0-2	2-2	0	0	0	2	10	1	1	2	2	15
24	BARTLEY IV, Frank		2-3	0-0	0-0	0	6	6	0	4	7	3	2	4	16
30	NIXON, Dalton		4-9	0-2	2-2	1	2	3	0	10	2	1	0	1	17
35	NEILSON, Isaac		5-8	0-1	3-6	5	2	7	4	13	2	1	0	4	16
44	KAUFUSI, Corbin		0-0	0-0	5-9	0	4	4	1	5	1	2	0	0	10
	Team					3	1	4							
	Totals		37-68	5-21	22-33	18	33	51	18	101	24	17	5	19	200

FG % 1st Half: 17-36 47.2% 2nd half: 20-32 62.5% Game: 37-68 54.4% 3FG % 1st Half: 3-12 25.0% 2nd half: 2-9 22.2% Game: 5-21 23.8% FT % 1st Half: 12-16 75.0% 2nd half: 10-17 58.8% Game: 22-33 66.7%

Officials: Glen Mayberry, Nate Harris, Scott Brown Technical fouls: Southern Virginia-None. BYU-None. Attendance: 13099

Score by periods			Total
Southern Virginia			48
BYU	49	52	101

Last FG - SVU 2nd-00:17, BYU 2nd-00:02. Largest lead - SVU None, BYU by 56 2nd-02:08. SVU led for 00:00. BYU led for 39:50. Game was tied for 00:10.

Official Basketball Box Score -- Game Totals -- Final Statistics BYU vs SAN DIEGO STATE 11-24-14 6:30 p.m. at Lahaina Civic Center, Maui, Hawaii

BYU 87 • 3-1

ъ.	00, 00 1														
			Total	3-Ptr		Rel	ooun	ds							
##	Player		FG-FGA	FG-FGA	FT-FTA	Off	Def	Tot	PF	TP	Α	TO	Blk	Stl	Min
33	AUSTIN, Nate	f	0-4	0-2	0-0	3	2	5	5	0	0	0	0	1	26
41	WORTHINGTON, Luke	f	0-1	0-0	0-0	0	1	1	3	0	0	1	0	0	8
01	FISCHER, Chase	g	4-13	3-9	0-0	0	1	1	2	11	2	3	1	1	42
03	HAWS, Tyler	g	9-24	5-9	3-4	2	0	2	1	26	1	4	0	1	48
05	COLLINSWORTH, Kyle	g	7-14	1-2	6-8	1	6	7	4	21	6	2	0	3	45
15	TOOLSON, Jake		0-0	0-0	0-0	0	0	0	1	0	0	0	0	0	1
20	WINDER, Anson		5-12	2-3	2-4	2	3	5	3	14	1	0	0	0	37
24	BARTLEY IV, Frank		0-0	0-0	0-0	0	0	0	0	0	0	0	0	0	0+
30	NIXON, Dalton		0-0	0-0	0-0	1	2	3	0	0	2	0	0	0	6
35	NEILSON, Isaac		4-7	2-5	2-2	1	3	4	1	12	1	0	2	0	22
44	KAUFUSI, Corbin		1-3	0-0	1-4	2	2	4	4	3	0	0	1	0	15
	Team					5	1	6				1			
	Totals		30-78	13-30	14-22	17	21	38	24	87	13	11	4	6	250

FG % 1st Half: 11-28 39.3% 2nd half: 13-30 43.3% OT: 6-20 30.0% Game: 30-78 38.5% Deadball 3FG % 1st Half: 6-9 66.7% 2nd half: 5-12 41.7% OT: 2-9 22.2% Game: 13-30 43.3% Rebounds FT % 1st Half: 5-7 71.4% 2nd half: 3-9 33.8% OT: 6-6 100.0 Game: 14-22 63.6% 4.2

Total 2 Dtr

SAN DIEGO STATE 92 • 4-0

		iotai	3=PU		Rei	Journ	ius							
##	Player	FG-FGA	FG-FGA	FT-FTA	Off	Def	Tot	PF	TP	Α	TO	Blk	Stl	Min
00	SPENCER, Skylar f	3-4	0-0	2-6	4	5	9	3	8	1	1	5	0	37
05	POLEE II, Dwayne f	3-9	1-5	2-6	1	2	3	2	9	3	2	0	2	29
13	SHEPARD, Winston f	6-10	1-2	5-6	3	5	8	3	18	3	3	1	0	40-
20	O'BRIEN, JJ f	6-11	1-2	0-0	4	5	9	2	13	6	2	1	1	48
12	KELL, Trey	3-7	0-1	8-10	0	4	4	1	14	2	1	0	1	24
02	ZABO, Kevin	2-6	0-2	0-0	0	2	2	2	4	2	3	0	1	18
03	CHOL, Angelo	1-1	0-0	2-2	0	3	3	3	4	0	2	2	1	12
04	ALLEN, Dakarai	0-0	0-0	0-0	0	0	0	0	0	0	0	0	0	4
10	QUINN, Ageel	8-18	6-15	0-1	1	4	5	1	22	0	1	0	0	38
	Team				2	3	5				1			
	Totals	32-66	9-27	19-31	15	33	48	17	92	17	16	9	6	250

FG % 1st Half: 16-33 48.5% 2nd half: 10-21 47.6% OT: 6-12 50.0% Game: 32-66 48.5% Deadba 3FG % 1st Half: 4-14 28.6% 2nd half: 2-7 28.6% OT: 3-6 50.0% Game: 9-27 33.3% Rebount FT % 1st Half: 5-7 71.4% 2nd half: 4-8 50.0% OT: 10-16 62.5% Game: 19-31 61.3% 8,2

Officials: Randy McCall, Mike Sanzere, Wally Rutecki Technical fouls: BYU-None. SAN DIEGO STATE-None. Attendance: 2400

Score by periods	1st	2nd	ОТ	OT2	Total
BYU	33	34	9	11	87
SAN DIEGO STATE	41	26	9	16	92

Official Basketball Box Score -- Game Totals -- Final Statistics BYU vs Chaminade

11-25-14 11:30 a.m. at Lahaina Civic Center, Maui, Hawaii

		Total	. 3-Ptr			oun								
##	Player	FG-FGA	FG-FGA	FT-FTA	Off	Def	Tot	PF	TP	Α	TO	Blk	Stl	Min
33	AUSTIN, Nate f	1-1	0-0	2-2	1	6	7	1	4	3	0	0	0	17
41	WORTHINGTON, Luke f	2-3	0-0	0-0	1	0	1	1	4	0	1	0	0	8
01	FISCHER, Chase g	10-14	10-13	0-0	0	0	0	2	30	3	0	0	1	23
03	HAWS, Tyler g	6-7	1-2	6-6	1	0	1	2	19	3	0	0	0	16
05	COLLINSWORTH, Kyle g	4-10	0-0	6-7	3	5	8	1	14	6	3	0	3	21
02	ELLIS, Jordan	0-0	0-0	0-0	0	2	2	0	0	1	0	0	0	5
10	ANDRUS, Ryan	0-0	0-0	0-0	0	1	1	0	0	0	1	0	0	3
12	SHARP, Josh	0-0	0-0	1-2	1	1	2	2	1	0	0	0	2	7
15	TOOLSON, Jake	3-9	2-5	0-0	0	2	2	0	8	1	0	0	0	12
20	WINDER, Anson	7-11	2-3	2-3	1	7	8	3	18	3	2	1	2	24
23	HALFORD, Skyler	1-4	1-2	0-0	1	0	1	2	3	4	3	0	2	10
24	BARTLEY IV, Frank	0-1	0-1	0-0	0	2	2	2	0	3	1	0	0	11
30	NIXON, Dalton	3-5	0-2	1-1	0	3	3	3	7	1	1	1	0	16
35	NEILSON, Isaac	2-5	1-1	0-0	2	3	5	2	5	0	0	0	0	15
44	KAUFUSI, Corbin	2-4	0-0	4-5	4	2	6	2	8	0	3	2	0	12
	Team				0	1	1							
	Totals	41-74	17-29	22-26	15	35	50	23	121	28	15	4	10	200

Deadball Rebounds 0 FG % 1st Half: 23-37 62.2% 2nd half: 18-37 48.6% Game: 41-74 55.4% 3FG % 1st Half: 41-8 77.8% 2nd half: 3-11 27.3% Game: 17-29 58.6% FT % 1st Half: 6-8 75.0% 2nd half: 16-18 88.9% Game: 22-26 84.6%

Chaminade 85 • 2-2

		. 106				Journ								
##	Player	FG-F	GA FG-FGA	FT-FTA	Off	Def	Tot	PF	TP	Α	TO	Blk	Stl	Min
25	Eteuati, Frankie	3-8	3 0-1	2-4	1	4	5	2	8	1	0	2	0	19
05	Bailey, Lee			5-6	0	4	4	2	10	2	5	0	2	25
14	Kuany, Kuany	5-1		3-4	1	3	4	3	14	2	2	1	0	29
23	Hu, Kevin	2-5	5 1-2	3-5	0	0	0	4	8	0	2	0	1	14
33	Shastri, Kiran			5-6	0	2	2	1	16	1	2	1	2	26
01	Boyd, De'Von	1-3		2-2	0	0	0	0	4	0	0	1	0	6
02	Pu`ulei-Auld, Kahanu	2-5		0-0	1	1	2	2	4	1	1	0	2	11
03	Harper, James	2-6		1-3	2	2	4	1	6	1	1	0	0	15
10	Mathew, AJ	0-1		0-0	0	0	0	0	0	1	0	0	1	8
11	Ware, David	6-7		0-0	1	1	2	3	15	1	1	0	1	18
12	Rosen, Amu	0-0		0-0	0	1	1	2	0	0	0	0	0	4
15	Sakazaki, Michael	0-2		0-0	0	1	1	1	0	0	0	0	0	4
22	Louder, Michael	0-2		0-0	2	0	2	3	0	0	1	1	0	16
24	Pedroso, Oscar	0-3	3 0-2	0-0	0	0	0	0	0	0	0	0	1	5
	Team				8	3	11							
	Totals	27-7	72 10-25	21-30	16	22	38	24	85	10	15	- 6	10	200

FG % 1st Half: 14-36 88.9% 2nd half: 13-36 36.1% Game: 27-72 37.5% 3FG % 1st Half: 7-13 53.8% 2nd half: 3-12 25.0% Game: 10-25 40.0% FT % 1st Half: 8-16 50.0% 2nd half: 13-14 92.9% Game: 21-30 70.0%

Officials: Dick Cartnell, Wally Rutecki, Sean Hull Technical fouls: BYU-None. Chaminade-None. Attendance: 2400 Chase Fischer's 10 3 pointers ties EA Sports Maui Invitational record, tying Notre Dame's Kyle McAlarney (2008) and Chaminade's Christophe Varidel (2013) Fischer's 10 3 pointers also breaks BYU school record of 9 (Jimmer Fredette)

Score by periods	1st	2nd	Total
BYU	66	55	121
Chaminade	143	42	85

Official Basketball Box Score -- Game Totals -- Final Statistics PURDUE vs BYU 11-26-14 12 p.m. at Lahaina Civic Center, Maui, Hawaii

PURDUE 87 • 5-1

			Total	3-Ptr		Rel	boun	ds							
##	Player		FG-FGA	FG-FGA	FT-FTA	Off	Def	Tot	PF	TP	Α	TO	Blk	Stl	Min
12	Edwards, Vince	f	7-9	3-5	8-9	3	6	9	3	25	2	2	0	0	41
20	Hammons, A.J.	С	5-10	0-1	2-4	2	2	4	4	12	1	3	4	0	20
00	Octeus, Jon	g	4-10	0-2	0-0	2	2	4	4	8	3	2	2	1	34
21	Stephens, Kendall	g	1-9	1-5	1-2	1	4	5	1	4	1	2	1	1	32
35	Davis, Rapheal	g	4-10	0-1	10-11	0	4	4	3	18	1	4	0	2	35
01	Scott, Bryson		0-1	0-0	2-2	0	0	0	0	2	2	0	0	1	6
03	Thompson, P.J.		1-3	1-2	1-2	0	1	1	1	4	1	1	0	1	16
05	Smotherman, Basil		0-0	0-0	0-0	0	0	0	0	0	2	0	0	0	8
31	Mathias, Dakota		1-2	0-1	0-0	0	2	2	3	2	1	0	0	0	11
44	Haas, Isaac		4-5	0-0	4-6	1	1	2	4	12	0	2	1	0	22
	Team					3	4	7				1			
	Totals		27-59	5-17	28-36	12	26	38	23	87	14	17	8	6	225

FG % 1st Half: 14-28 50.0% 2nd half: 10-24 41.7% OT: 3.7 42.9% Game: 27-59 45.8% Deadball 3FG % 1st Half: 3-7 42.9% 2nd half: 29-9 22.2% OT: 0-1 0.0% Game: 5-17 29.4% Rebounds FT% 1st Half: 9-10 90.0% 2nd half: 19-26 73.1% OT: 0-0 0.0% Game: 28-36 77.8% 4.1

-..

RVII 85 • 4-2

Deadball

Rebounds 3

			Total	3-Ptr		Rel	ooun	ds .							
##	Player		FG-FGA	FG-FGA	FT-FTA	Off	Def	Tot	PF	TP	Α	TO	Blk	StI	Min
33	AUSTIN, Nate	f	2-2	0-0	3-4	3	3	6	5	7	1	0	0	1	23
41	WORTHINGTON, Luke	f	0-1	0-0	3-4	1	2	3	5	3	1	1	0	1	20
01	FISCHER, Chase	g	2-11	2-11	1-2	0	3	3	1	7	2	3	0	1	38
03	HAWS, Tyler	g	9-19	1-3	13-14	0	5	5	0	32	2	2	3	0	40-
05	COLLINSWORTH, Kyle	g	3-10	0-1	3-4	1	3	4	4	9	8	4	1	6	40
20	WINDER, Anson		7-9	3-3	1-2	0	1	1	3	18	0	0	0	0	34
23	HALFORD, Skyler		0-1	0-1	0-0	0	0	0	1	0	0	1	0	0	2
24	BARTLEY IV, Frank		0-0	0-0	0-0	0	0	0	0	0	0	0	0	0	0+
30	NIXON, Dalton		1-2	1-1	0-0	1	0	1	3	3	0	0	0	0	6
35	NEILSON, Isaac		2-5	0-1	0-0	1	2	3	4	4	0	0	2	0	13
44	KAUFUSI, Corbin		1-2	0-0	0-2	1	3	4	4	2	0	0	1	0	9
	Team					3	0	3							
	Totals		27-62	7-21	24-32	11	22	33	30	85	14	11	7	9	225

FG % 1st Half: 11-29 37.9% 2nd half: 15-28 53.6% OT: 1-5 20.0% Game: 27-62 43.5% Deadball 3FG % 1st Half: 3-10 30.0% 2nd half: 4-10 40.0% OT: 0-1 0.0% Game: 7-21 33.3% Rebounds FT% 1st Half: 10-16 6.5% 2nd half: 12-14 85.7% OT: 2-2 100.0 Game: 24-32 75.0% 5,2

Officials: Dick Cartnell, Wally Rutecki, Ryan Wells Technical fouls: PURDUE-None. BYU-None. Attendance: 2400

Score by periods	1st	2nd	ОТ	Total
PURDUE	40	41	6	87
BYU	35	46	4	85

Official Basketball Box Score -- Game Totals -- Final Statistics Eastern Kentucky vs BYU 11/29/14 7:35 pm at Provo, Utah, Marriott Center

Eastern Kentucky 76 • 4-1, 0-0 Total 3-Ptr

														- 1	
##	Player		FG-FGA	FG-FGA	FT-FTA	Off	Def	Tot	PF	TP	Α	TO	Blk	Stl	Min
02	WALDEN, Corey	*	3-9	0-4	9-10	2	0	2	4	15	7	5	0	2	36
05	McGLONE, Isaac	*	1-2	1-2	0-0	0	1	1	4	3	2	1	0	1	24
22	KNIPP, Timmy	*	4-6	2-4	0-0	1	4	5	0	10	1	2	1	1	27
32	POWELL, Ja'Mill	*	7-13	3-5	6-9	1	2	3	4	23	0	2	0	1	28
42	STUTZ, Eric	*	4-5	0-0	2-2	0	1	1	3	10	1	3	0	1	25
03	RICHARDSON, Denzel		1-4	0-1	0-0	1	2	3	0	2	0	2	0	0	17
04	MATTHEWS, Tommy		0-0	0-0	0-0	0	0	0	0	0	0	0	0	0	1
11	BABB-HARRISON, Jayle		2-5	1-3	0-0	0	2	2	2	5	1	2	0	0	14
13	NORL, Daniel		0-0	0-0	0-0	0	0	0	1	0	1	0	0	0	5
23	HOOD, Jonathan		1-4	1-4	0-0	0	0	0	0	3	0	0	0	0	11
33	MUFF, Deverin		1-1	1-1	2-2	0	2	2	2	5	0	0	3	2	12
	Team					0	2	2							
	Totals		24-49	9-24	19-23	5	16	21	20	76	13	17	4	8	200

Rebounds

FG % 1st Half: 11-21 52.4% 2nd half: 13-28 46.4% Game: 24-49 49.0% 3FG % 1st Half: 4-12 33.3% 2nd half: 5-12 41.7% Game: 9-24 37.5% FT % 1st Half: 4-4 10.00. 2nd half: 15-19 78.9% Game: 19-23 82.5% Deadball Rebounds 2

Total 3-Ptr

BYU 90 • 5-2, 0-0

Player	FG-FGA	FG-FGA	FT-FTA	Off	Def	Tot	PF	TP	Α	TO	Blk	Stl	Min
FISCHER, Chase	7-12	4-8	2-3	0	3	3	2	20	2	3	0	0	27
HAWS, Tyler	10-15	4-8	2-2	2	2	4	1	26	4	2	0	0	31
COLLINGWORTH, Ryle	3-5	1-1	4-5	1	3	4	2	11	5	4	0	3	23
AUSTIN, Nate	0-0	0-0	0-0	0	2	2	2	0	1	2	0	1	23
NEILSON, Isaac	0-1	0-0	0-0	2	1	3	1	0	0	1	0	0	8
ELLIS, Jordan	0-0	0-0	0-0	0	0	0	0	0	0	0	0	0	0+
SHARP, Josh	0-0	0-0	0-0	0	2	2	1	0	1	1	0	0	11
TOOLSON, Jake	0-1	0-1	0-0	0	1	1	1	0	1	0	0	0	6
WINDER, Anson	7-11	3-4	2-2	2	3	5	3	19	1	3	0	2	20
HALFORD, Skyler	3-8	3-6	0-0	0	2	2	1	9	4	3	0	0	19
BARTLEY IV, Frank	2-2	0-0	0-1	2	1	3	1	4	4	0	0	1	14
NIXON, Dalton	0-0	0-0	0-0	0	0	0	1	0	1	0	0	0	2
WORTHINGTON, Luke	0-0	0-0	1-2	1	1	2	3	1	0	0	0	1	16
Team				0	1	1							
Totals	32-55	15-28	11-15	10	22	32	19	90	24	19	0	8	200
	FISCHER, Chase HAWS, Tyler COLLINSWORTH, Kyle AUSTIN, Nate NEILSON, Isaac ELLIS, Jordan SHARP, Josh TOOLSON, Jake WINDER, Anson HALFORD, Skyler BARTLEY IV, Frank NIXON, Dalton WORTHINGTON, Luke Team	FISCHER, Chase											

FG % 1st Half: 12-24 50.0% 2nd half: 20-31 64.5% Game: 32-55 58.2% 3FG % 1st Half: 5-13 38.5% 2nd half: 10-15 66.7% Game: 15-28 53.6% FT % 1st Half: 3-5 66.0% 2nd half: 8-10 80.0% Game: 11-15 73.3% Deadball Rebounds

Officials: Richard Batsell, Marc Beasley, Casey McClellan Technical fouls: Eastern Kentucky-None. BYU-None. Attendance: 16770

Score by periods	1st	2nd	Total
Eastern Kentucky	30	46	76
BYU	32	58	90

Last FG - EKU 2nd-00:23, BYU 2nd-00:54. Largest lead - EKU by 3 1st-17:36, BYU by 25 2nd-10:45. EKU led for 04:11. BYU led for 31:18. Game was tied for 04:29.

Points EKU BYU	In Paint 26 30	Off T/O 17 22	2nd Chance 5 12	Fast Break 2 10	Bench 15 33
----------------------	-------------------------	------------------------	--------------------------	--------------------------	-------------------

Score tied - 6 times. Lead changed - 4 times.

Official Basketball Box Score -- Game Totals -- Final Statistics BYU vs Utah State

12/02/14 7:00 pm at Logan, Utah (Dee Glen Smith Spectrum)

BYU 91 • 6-2, 0-0 WCC

			Total	3-Ptr		Rel	oour	ıds ˌ							
##	Player		FG-FGA	FG-FGA	FT-FTA	Off	Def	Tot	PF	TP	Α	TO	Blk	Stl	Min
33	AUSTIN, Nate	f	1-4	0-2	3-4	3	6	9	2	5	1	0	0	1	31
41	WORTHINGTON, Luke	f	2-6	0-0	0-2	3	3	6	4	4	0	0	0	0	25
01	FISCHER, Chase	g	1-9	1-5	0-0	1	2	3	1	3	1	0	0	1	17
03	HAWS, Tyler	g	10-19	3-8	12-13	2	4	6	3	35	2	2	0	1	32
05	COLLINSWORTH, Kyle	g	5-12	0-2	10-10	4	6	10	1	20	4	2	1	3	33
12	SHARP, Josh		1-2	0-0	0-0	1	0	1	0	2	0	0	0	0	9
20	WINDER, Anson		6-10	1-4	4-4	0	3	3	4	17	3	2	0	2	29
23	HALFORD, Skyler		0-2	0-2	4-4	1	3	4	4	4	2	0	0	1	20
24	BARTLEY IV, Frank		0-1	0-1	1-2	0	0	0	0	1	0	0	0	0	2
35	NEILSON, Isaac		0-1	0-1	0-0	0	0	0	0	0	0	0	0	0	1
44	KAUFUSI, Corbin		0-0	0-0	0-0	0	0	0	0	0	0	0	0	0	1
	Team					2	2	4							
	Totals		26-66	5-25	34-39	17	29	46	19	91	13	6	1	9	200

FG % 1st Half: 11-33 33.3% 2nd half: 15-33 45.5% Game: 26-66 39.4% 3FG % 1st Half: 2-9 22.2% 2nd half: 3-16 18.8% Game: 5-25 20.0% FT % 1st Half: 7-9 77.8% 2nd half: 27-30 90.0% Game: 34-39 87.2%

Utah State 81 • 3-3, 0-0 MW

			Total	3-Ptr		Reb	our	ıds							
##	Player		FG-FGA	FG-FGA	FT-FTA	Off	Def	Tot	PF	TP	Α	TO	Blk	Stl	Min
13	COLLETTE, David	f	4-6	0-0	4-8	2	3	5	5	12	0	2	0	0	16
14	MOORE, Jalen	f	4-13	1-2	6-8	4	7	11	1	15	0	0	1	1	36
02	PERKINS, Darius	g	8-12	3-6	2-3	0	2	2	4	21	3	5	0	2	27
24	McGLASTON, Jojo	g	1-9	1-3	1-2	0	5	5	5	4	1	2	0	0	28
34	SMITH, Chris	g	7-10	3-5	8-9	0	3	3	3	25	4	1	0	1	37
01	NOMA'AEA, Viko		0-0	0-0	0-0	0	0	0	0	0	0	0	0	0	1
03	ORCHARD, Sam		0-1	0-0	0-0	0	1	1	0	0	0	0	0	0	4
05			0-3	0-0	0-0	0	0	0	1	0	1	2	0	0	11
20	BOLTON, Henry		0-0	0-0	0-0	0	1	1	2	0	2	0	0	0	11
30	HARRIS, Sean		2-3	0-0	0-0	1	1	2	3	4	1	1	1	0	22
50	JONES, Elston		0-0	0-0	0-0	0	1	1	2	0	1	0	0	0	7
	Team					0	2	2				2			
	Totals		26-57	8-16	21-30	7	26	33	26	81	13	15	2	4	200

FG % 1st Half: 13-28 46.4% 2nd half: 13-29 44.8% Game: 26-57 45.6% 3FG % 1st Half: 4-8 50.0% 2nd half: 4-8 50.0% Game: 8-16 50.0% FT% 1st Half: 2-4 50.0% 2nd half: 19-26 73.1% Game: 21-30 70.0%

Officials: R - Mike Reid, U1 - Daron White, U2 - Brett Nansel Technical fouls: BYU-HAWS, Tyler. Utah State-McGLASTON, Jojo. Attendance: 10270

 Score by periods
 1st
 2nd
 Total

 BYU
 31
 60
 91

 Utah State
 32
 49
 81

Last FG - BYU 2nd-03:17, USU 2nd-00:25. Largest lead - BYU by 14 2nd-03:17, USU by 5 2nd-19:09. BYU led for 22:42. USU led for 12:05. Game was tied for 05:13.

Off 2nd Fast T/O Chance Break 18 18 11 4 8 2

Score tied - 6 times. Lead changed - 11 times.

Official Basketball Box Score -- Game Totals -- Final Statistics

12/06/14 4:05 pm at Salt Lake City, EnergySolutions Arena

Hawaii 70 • 7-3, 0-0

			Total	3-Ptr		Rel	bour	ıds							
##	Player		FG-FGA	FG-FGA	FT-FTA	Off	Def	Tot	PF	TP	Α	TO	Blk	Stl	Min
01	Nevels, Garrett	*	4-11	2-6	2-2	0	3	3	2	12	1	1	0	0	29
05	Bobbitt, Roderick	*	5-12	0-3	5-7	2	2	4	4	15	7	4	0	5	33
11	Smith, Quincy	*	1-5	0-0	2-2	1	2	3	1	4	1	1	0	1	26
23	Valdes, Aaron	*	8-14	2-2	6-8	3	4	7	4	24	2	2	0	1	33
25	Thomas, Mike	*	4-9	0-0	0-0	2	3	5	4	8	1	0	1	4	26
00	Fleming, Isaac		3-10	1-4	0-0	0	2	2	1	7	3	3	0	1	24
02	Filipovich, Niko		0-1	0-1	0-0	0	1	1	1	0	0	0	0	0	4
03	Jawato, Brandon		0-2	0-2	0-0	0	0	0	1	0	0	0	0	0	7
15	Jovanovic, Stefan		0-2	0-0	0-1	0	2	2	2	0	1	1	1	1	18
	Team					1	2	3							
	Totals		25-66	5-18	15-20	9	21	30	20	70	16	12	2	13	200

FG % 1st Half: 12-32 37.5% 2nd half: 13-34 38.2% Game: 25-66 37.9% 3F6 % 1st Half: 4-10 40.0% 2nd half: 1-8 12.5% Game: 5-18 27.8% FT% 1st Half: 2-4 50.0% 2nd half: 13-16 81.3% Game: 15-20 75.0%

BYU 90 • 7-2, 0-0

	Total 3-Ptr Rebounds														
##	Player		FG-FGA	FG-FGA	FT-FTA	Off	Def	Tot	PF	TP	Α	TO	Blk	Stl	Min
01	FISCHER, Chase	*	6-11	4-9	4-5	1	4	5	2	20	5	3	0	3	32
03	HAWS, Tyler	*	9-17	2-5	10-10	2	5	7	2	30	1	1	0	1	34
05	COLLINSWORTH, Kyle	*	8-14	1-2	2-4	2	10	12	1	19	10	6	2	1	35
33	AUSTIN, Nate	*	0-0	0-0	0-0	0	4	4	1	0	0	0	0	0	10
41	WORTHINGTON, Luke	*	0-1	0-0	0-0	0	1	1	3	0	0	0	0	0	12
02	ELLIS, Jordan		0-0	0-0	0-0	0	0	0	0	0	1	1	0	0	1
10	ANDRUS, Ryan		0-1	0-0	0-0	1	0	1	0	0	0	0	0	0	1
12	SHARP, Josh		1-1	0-0	0-0	0	0	0	1	2	0	0	0	0	2
15	TOOLSON, Jake		0-0	0-0	0-0	1	1	2	0	0	0	0	0	0	7
20	WINDER, Anson		4-10	2-6	1-2	1	4	5	3	11	6	2	1	2	31
23	HALFORD, Skyler		0-2	0-1	2-2	0	2	2	3	2	0	1	0	0	10
24	BARTLEY IV, Frank		0-1	0-1	2-2	0	1	1	1	2	0	1	0	0	6
30	NIXON, Dalton		0-1	0-0	0-0	0	1	1	1	0	0	0	0	0	2
35	NEILSON, Isaac		0-0	0-0	0-0	2	0	2	0	0	0	2	0	0	1
44	KAUFUSI, Corbin		1-1	0-0	2-2	2	2	4	3	4	0	2	0	1	16
	Team					1	1	2							
	Totals		29-60	9-24	23-27	13	36	49	21	90	23	19	3	8	200

FG % 1st Half: 14-34 41.2% 2nd half: 15-26 57.7% Game: 29-60 48.3% 3FG % 1st Half: 4-14 28.6% 2nd half: 5-10 50.0% Game: 9-24 37.5% FT % 1st Half: 5-6 83.3% 2nd half: 18-21 85.7% Game: 23-27 85.2%

Officials: Frank Harvey, Nate Harris, Scott Brown Technical fouls: Hawaii-None. BYU-None. Attendance: 13623

Score by periods	1st	2nd	Total
Hawaii	30	40	70
BYLL	37	53	90

Last FG - UH 2nd-00:26, BYU 2nd-00:21. Largest lead - UH by 9 1st-06:23, BYU by 24 2nd-01:44. UH led for 10:24. BYU led for 27:30. Game was tied for 02:06.

Off 2nd Fast T/O Chance Break Bench 22 11 4 7 12 14 16 21

Official Basketball Box Score -- Game Totals -- Final Statistics 12/10/14 7:05 pm at Provo, Utah, Marriott Center

Utah 65 • 7-1, 0-0

		Total	3-Ptr		Rel	oour	ıds							
##	Player	FG-FGA	FG-FGA	FT-FTA	Off	Def	Tot	PF	TP	Α	TO	Blk	Stl	Min
11	TAYLOR, Brandon *	1-7	1-6	0-2	0	2	2	1	3	2	1	0	1	28
20	REYES, Chris *	2-2	0-0	0-0	0	1	1	0	4	0	0	1	0	13
25	OGBE, Kenneth *	2-5	0-0	3-3	1	3	4	1	7	1	1	0	0	22
42	POELTL, Jakob *	3-5	0-0	0-3	1	6	7	1	6	0	4	2	0	27
55	WRIGHT, Delon *	6-10	0-3	6-7	2	9	11	1	18	3	4	2	2	37
00	CHAPMAN, Brekkott	3-5	0-0	2-2	2	2	4	4	8	0	0	0	2	13
01	WRIGHT, Isaiah	1-2	0-1	0-0	0	0	0	1	2	1	1	0	0	8
14	TUCKER, Dakarai	1-6	1-4	2-4	0	6	6	1	5	1	2	1	0	27
31	BACHYNSKI, Dallin	0-1	0-0	5-6	1	1	2	1	5	0	1	0	0	16
35	KUZMA, Kyle	3-5	0-0	1-3	0	1	1	3	7	1	1	0	0	9
	Team				2	3	5							
	Totals	22-48	2-14	19-30	9	34	43	14	65	9	15	6	5	200

FG % 1st Half: 11-27 40.7% 2nd half: 11-21 52.4% Game: 22-48 45.8% 3FG % 1st Half: 0-8 0.0% 2nd half: 2-6 33.3% Game: 2-14 14.3% FT% 1st Half: 8-10 80.0% 2nd half: 11-20 55.0% Game: 19-30 63.1%

Total 3-Ptr

BYU 61 • 7-3, 0-0

-	##	Player		FG-FGA	FG-FGA	FT-FTA	Off	Def	Tot	PF	TP	Α	TO	Blk	StI	Min
()1	FISCHER, Chase	*	1-5	1-5	0-0	0	0	0	4	3	1	1	0	0	22
(03	HAWS, Tyler	*	9-22	3-5	2-3	2	6	8	3	23	1	2	1	0	39
()5	COLLINSWORTH, Kyle	*	7-15	1-2	2-5	1	8	9	2	17	5	2	1	1	38
1	33	AUSTIN, Nate	*	0-0	0-0	0-0	0	0	0	0	0	0	0	0	0	0+
4	11	WORTHINGTON, Luke	*	0-1	0-0	2-2	1	1	2	2	2	1	1	0	1	12
	12	SHARP, Josh		0-1	0-0	0-0	0	0	0	2	0	0	0	1	0	7
- 2	20	WINDER, Anson		4-8	2-5	0-0	2	2	4	3	10	2	0	0	2	32
- 2	23	HALFORD, Skyler		1-4	0-1	0-0	0	2	2	0	2	2	0	0	3	12
- 2	24	BARTLEY IV, Frank		1-3	0-1	0-0	1	0	1	1	2	0	1	0	0	10
1	35	NEILSON, Isaac		0-3	0-1	0-0	0	0	0	1	0	0	0	0	0	10
4	14	KAUFUSI, Corbin		1-3	0-0	0-0	1	0	1	3	2	0	0	0	1	18
		Team					2	2	4							
		Totals		24-65	7-20	6-10	10	21	31	21	61	12	7	3	8	200

Rebounds

FG % 1st Half: 12-28 42.9% 2nd half: 12-37 32.4% Game: 24-65 36.9% 3FG % 1st Half: 3-8 37.5% 2nd half: 4-12 33.3% Game: 7-20 35.0% FT% 1st Half: 4-6 66.7% 2nd half: 2-4 50.0% Game 6-10 60.0%

Officials: Michael Reed, Michael Irving, Rick Batsell Technical fouls: Utah-None. BYU-None. Attendance: 20900

Score by periods	1st	2nd	Total
Utah	30	35	65
BYU	31	30	61

Last FG - UTAH 2nd-03:42, BYU 2nd-00:18. Largest lead - UTAH by 13 1st-10:18, BYU by 4 2nd-18:04. UTAH led for 33:50. BYU led for 04:00. Game was tied for 01:57.

Score tied - 2 times. Lead changed - 3 times.

Official Basketball Box Score -- Game Totals -- Final Statistics BYU vs Weber State 12/13/14 7:05 p.m. at Ogden, Utah (Dee Events Center)

Total 3-Ptr

BYU 76 • 8-3

			. I Utai	J-F LI		. IVE	Jour	ius .							
##	Player		FG-FGA	FG-FGA	FT-FTA	Off	Def	Tot	PF	TP	Α	TO	Blk	Stl	Min
03	HAWS, Tyler	f	5-10	1-2	8-10	2	5	7	1	19	5	4	0	1	31
35	NEILSON, Isaac	f	5-9	4-5	1-2	1	5	6	4	15	0	0	1	2	26
41	WORTHINGTON, Luke	С	0-2	0-0	2-2	0	1	1	4	2	0	1	0	1	18
01	FISCHER, Chase	g	4-8	4-7	1-2	0	0	0	3	13	4	1	0	0	33
05	COLLINSWORTH, Kyle	g	1-2	0-0	0-0	0	2	2	4	2	2	4	0	1	19
20	WINDER, Anson		4-7	1-3	0-1	0	5	5	2	9	2	1	0	1	25
23	HALFORD, Skyler		2-3	1-1	0-0	2	3	5	2	5	3	1	0	1	20
24	BARTLEY IV, Frank		0-0	0-0	0-0	0	0	0	0	0	0	0	0	0	1
30	NIXON, Dalton		2-2	1-1	0-0	1	3	4	1	5	0	0	0	0	13
44	KAUFUSI, Corbin		2-3	0-0	2-2	2	2	4	4	6	0	4	0	1	14
	Team					0	0	0							
	Totals		25-46	12-19	14-19	8	26	34	25	76	16	16	1	8	200

Rehounds

FG % 1st Half: 12-21 57.1% 2nd half: 13-25 52.0% Game: 25-46 54.3% 3FG % 1st Half: 8-10 80.0% 2nd half: 4-9 44.4% Game: 12-19 63.2% FT % 1st Half: 7-9 77.8% 2nd half: 7-10 70.0% Game: 14-19 73.2%

Deadball Rebounds 2

Deadball Rebounds 2

Weber State 60 • 3-5

			Total	3-Ptr		Rel	ooun	ıds							
##	Player		FG-FGA	FG-FGA	FT-FTA	Off	Def	Tot	PF	TP	Α	TO	Blk	Stl	Min
21	BOLOMBOY, Joel	f	2-6	0-1	5-6	3	4	7	0	9	1	1	1	0	31
35	HILL, Kyndahl	f	2-3	2-2	2-2	0	3	3	4	8	1	3	1	2	22
45	HAJEK, James	С	5-7	0-0	1-2	2	2	4	4	11	0	0	0	0	24
23	GITTENS, Richaud	g	3-9	0-1	0-0	0	3	3	2	6	1	3	0	1	31
30	SENGLIN, Jeremy	g	4-9	1-5	7-10	1	2	3	2	16	5	2	0	2	38
02	JOHNSON-COSTON, J.		2-8	0-0	0-0	2	0	2	2	4	0	1	0	1	19
03	HUNTER, Hayden		0-2	0-0	0-0	0	1	1	0	0	1	0	0	0	11
11	GOLDEN, Chris		1-7	0-3	4-4	0	1	1	3	6	2	0	0	0	21
22	RICHARDSON, Ryan		0-0	0-0	0-0	0	0	0	0	0	0	0	0	0	3
	Team					1	0	1							
	Totals		19-51	3-12	19-24	9	16	25	17	60	11	10	2	6	200

FG % 1st Half: 9-25 36.0% 2nd half: 10-26 38.5% Game: 19-51 37.3% 3FG % 1st Half: 1-6 16.7% 2nd half: 2-6 33.3% Game: 3-12 25.0% FT % 1st Half: 6-10 6.0% 2nd half: 13-14 92.9% Game: 19-24 79.2%

Officials: Brett Nansel, Wilson Holland, Michael Rapp Technical fouls: BYU-None. Weber State-None. Attendance: 10122

Score by periods	1st	2nd	Total
BYU	39	37	76
Weber State	25	35	60
•			

Last FG - BYU 2nd-00:38, WSU 2nd-00:19. Largest lead - BYU by 20 2nd-03:59, WSU None. BYU led for 38:56. WSU led for 00:00. Game was tied for 01:04.

In Off 2nd Fast	Bench 25 10
-----------------	-------------------

Score tied - 0 times. Lead changed - 0 times.

Official Basketball Box Score -- Game Totals -- Final Statistics

12/20/14 9:05 pm at Provo, Utah, Marriott Center

Stanford 77 • 6-3, 0-0

			Total	3-Ptr		Reb	ooun	ıds							
##	Player		FG-FGA	FG-FGA	FT-FTA	Off	Def	Tot	PF	TP	Α	TO	Blk	Stl	Min
04	Nastic, Stefan	*	8-14	0-0	4-4	3	6	9	4	20	1	3	0	0	33
05	Randle, Chasson	*	9-23	4-7	2-3	1	4	5	3	24	5	1	0	2	39
11	Pickens, Dorian	*	0-1	0-0	0-0	1	0	1	1	0	1	0	0	0	10
21	Brown, Anthony	*	3-7	0-3	0-0	0	6	6	3	6	2	5	0	1	30
22	Travis, Reid	*	7-11	0-0	1-2	4	2	6	2	15	2	3	1	2	26
01	Sanders, Christian		2-3	1-2	0-1	0	0	0	2	5	2	0	0	0	10
02	Cartwright, Robert		0-1	0-1	0-0	1	1	2	3	0	3	1	0	0	20
10	Humphrey, Michael		0-0	0-0	0-0	0	1	1	2	0	0	0	0	0	1
15	Allen, Marcus		0-0	0-0	0-0	0	1	1	2	0	0	0	0	0	4
25	Allen, Rosco		3-6	1-2	0-0	1	3	4	2	7	3	1	1	0	25
30	Verhoeven, Grant		0-0	0-0	0-0	0	0	0	0	0	1	0	0	0	2
	Team					0	1	1							
	Totals		32-66	6-15	7-10	11	25	36	24	77	20	14	2	5	200

FG % 1st Half: 16-33 48.5% 2nd half: 16-33 48.5% Game: 32-66 48.5% 3f-6 % 1st Half: 1-4 25.0% 2nd half: 5-11 45.5% Game: 6.15 40.0% FT% 1st Half: 2-2 100.0 2nd half: 5-8 62.5% Game: 7-10 70.0%

BYU 79 • 9-3, 0-0

			Total	3-Ptr		Rel	ooun	ds .							
##	Player		FG-FGA	FG-FGA	FT-FTA	Off	Def	Tot	PF	TP	Α	TO	Blk	Stl	Min
01	FISCHER, Chase	*	6-14	2-6	2-2	1	0	1	1	16	3	3	0	2	31
03	HAWS, Tyler	*	8-15	3-7	5-7	1	2	3	1	24	4	0	0	0	33
05	COLLINSWORTH, Kyle	*	6-12	0-0	3-4	3	7	10	3	15	7	5	0	2	34
35	NEILSON, Isaac	*	2-5	0-1	2-2	2	4	6	3	6	0	1	2	0	23
41	WORTHINGTON, Luke	*	1-1	0-0	3-4	1	1	2	3	5	0	1	0	0	23
15	TOOLSON, Jake		0-0	0-0	0-0	0	0	0	1	0	0	0	0	0	3
20	WINDER, Anson		3-8	1-5	6-10	0	4	4	0	13	2	2	0	0	27
23	HALFORD, Skyler		0-3	0-1	0-0	0	0	0	0	0	0	0	0	0	10
30	NIXON, Dalton		0-3	0-1	0-0	3	1	4	0	0	1	0	0	0	8
44	KAUFUSI, Corbin		0-0	0-0	0-0	0	2	2	2	0	0	0	1	0	8
	Team					4	3	7							
	Totals		26-61	6-21	21-29	15	24	39	14	79	17	12	3	4	200

FG % 1st Half: 14-32 43.8% 2nd half: 12-29 41.4% Game: 26-61 42.6% 3FG % 1st Half: 4-13 30.8% 2nd half: 2-8 25.0% Game: 6-21 28.6% FT % 1st Half: 4-5 80.0% 2nd half: 17-24 70.8% Game: 21-29 72.4%

Officials: Michael Irving, Gregory Nixon, Tom Nally Technical fouls: Stanford-None. BYU-None. Attendance: 13247

Score by periods	1st	2nd	Total
Stanford	35	42	77
BYU	36	43	79

Last FG - STAN 2nd-00:53, BYU 2nd-03:41. Largest lead - STAN by 2 2nd-16:51, BYU by 13 2nd-04:54. STAN led for 01:23. BYU led for 37:24. Game was tied for 01:09.

Off 2nd Fast T/O Chance Break Bench 13 13 5 12 22 25 9 13

Score tied - 4 times. Lead changed - 8 times.

Official Basketball Box Score -- Game Totals -- Final Statistics 12/23/14 12:05 pm at Provo, Utah, Marriott Center

UMass 71 • 6-6, 0-0

			Total	3-Ptr		Rel	oun	ıds							
##	Player		FG-FGA	FG-FGA	FT-FTA	Off	Def	Tot	PF	TP	Α	TO	Blk	Stl	Min
01	ESHO, Maxie	*	5-7	0-0	6-8	3	6	9	5	16	0	2	0	0	28
02	GORDON, Derrick	*	3-8	0-1	1-3	0	5	5	4	7	3	2	0	1	40
04	HINDS, Jabarie	*	4-8	1-3	0-0	0	1	1	4	9	4	3	0	1	23
12	DAVIS, Trey	*	4-14	3-10	0-0	0	4	4	3	11	3	2	1	3	39
25	LALANNE, Cady	*	4-7	0-1	3-4	5	5	10	2	11	0	3	2	0	39
00	CLARK, Donte		6-12	0-4	2-2	0	3	3	3	14	3	2	0	2	29
11	BERGANTINO, Tyler		0-0	0-0	0-0	0	0	0	1	0	0	0	0	0	6
13	COLEMAN, Zach		0-2	0-2	0-0	0	1	1	0	0	0	0	0	0	8
23	ANDERSON, C.J.		1-1	1-1	0-0	0	2	2	3	3	1	1	0	1	13
	Team					0	1	1							
	Totals	1	27-59	5-22	12-17	8	28	36	25	71	14	15	3	8	225

FG % 1st Half: 10-27 37.0% 2nd half: 14-22 63.6% OT: 3.10 30.0% Game: 27-59 45.8% Deadball 3FG % 1st Half: 3-14 21.4% 2nd half: 0-2 0.0% OT: 2-6 33.3% Game: 5-22 22.7% Rebounds FT% 1st Half: 7-8 87-5% 2nd half: 4-7 57.1% OT: 1-2 50.0% Game: 12-17 0.0% 0-2 50.0%

BYU 77 • 10-3.0-0

			Total	3-Ptr		Ret	ooun	ıds ˌ							
##	Player		FG-FGA	FG-FGA	FT-FTA	Off	Def	Tot	PF	TP	Α	TO	Blk	Stl	Min
01	FISCHER, Chase	*	3-12	2-8	0-0	0	1	1	1	8	2	1	0	2	35
03	HAWS, Tyler	*	2-9	0-3	0-1	0	3	3	0	4	2	0	0	0	27
05	COLLINSWORTH, Kyle	*	5-12	0-0	8-11	5	10	15	2	18	4	3	0	3	39
35	NEILSON, Isaac	*	2-4	0-2	0-0	2	3	5	1	4	0	2	1	1	14
41	WORTHINGTON, Luke	*	1-3	0-0	0-0	1	1	2	2	2	1	1	1	0	24
02	ELLIS, Jordan		0-0	0-0	0-0	0	0	0	0	0	0	0	0	0	0+
15	TOOLSON, Jake		0-0	0-0	0-0	0	0	0	0	0	0	0	0	0	2
20	WINDER, Anson		7-13	3-7	8-10	1	4	5	2	25	0	1	0	1	31
23	HALFORD, Skyler		1-2	0-0	6-6	0	1	1	1	8	1	2	0	0	11
24	BARTLEY IV, Frank		0-0	0-0	2-2	1	2	3	0	2	1	1	0	0	13
30	NIXON, Dalton		0-2	0-1	0-0	0	1	1	1	0	1	1	0	1	8
44	KAUFUSI, Corbin		2-2	0-0	2-2	1	0	1	3	6	0	0	1	2	21
	Team					2	1	3							
	Totals		23-59	5-21	26-32	13	27	40	13	77	12	12	3	10	225

FG % 1st Half: 13-34 38.2% 2nd half: 8-22 36.4% OT: 2-3 66.7% Game: 23-59 39.0% Deadball 3FG % 1st Half: 2-1 18.2% 2nd half: 3-9 33.3% OT: 0-1 0.0% Game: 5-21 23.8% Rebounds FT% 1st Half: 4-4 10.00 2nd half: 11-16 68.8% OT: 11-12 91.7% Game: 26-32 81.3% 1

Officials: Frank Harvey, Glen Mayberry, Klaus Endrissat Technical fouls: UMass-None. BYU-None. Attendance: 15789 Overtime

Score by periods	1st	2nd	ОТ	Total
UMass	30	32	9	71
BYU	32	30	15	77

Last FG - UMASS OT-00:05, BYU OT-00:56. Largest lead - UMASS by 7 1st-12:32, BYU by 7 OT-00:12. UMASS led for 19:14. BYU led for 18:00. Game was tied for 07:42.

Off 2nd Fast T/O Chance Break Bench 15 14 10 17 18 14 6 41

Score tied - 14 times. Lead changed - 18 times.

Official Basketball Box Score -- Game Totals -- Final Statistics Gonzaga vs BYU 12/27/14 4:05 pm at Provo, Utah, Marriott Center

Gonzaga 87 • 12-1, 1-0

			Total	3-Ptr		Rel	oour	ds .							
##	Player		FG-FGA	FG-FGA	FT-FTA	Off	Def	Tot	PF	TP	Α	TO	Blk	Stl	Min
04	PANGOS, Kevin	*	6-11	5-8	4-6	1	1	2	5	21	7	1	0	2	38
05	BELL JR., Gary	*	1-5	1-3	0-1	0	7	7	3	3	3	2	1	1	23
22	WESLEY, Byron	*	5-12	0-1	5-6	2	8	10	3	15	3	0	0	2	29
24	KARNOWSKI, Przemek	*	4-6	0-0	1-2	2	8	10	4	9	3	2	1	0	33
33	WILTJER, Kyle	*	11-23	2-5	0-0	4	1	5	1	24	2	0	1	0	31
00	MELSON, Silas		3-5	0-1	0-0	0	1	1	2	6	0	1	0	1	8
03	DRANGINIS, Kyle		1-2	0-1	5-5	0	3	3	0	7	4	2	0	1	24
11	SABONIS, Domantas		1-1	0-0	0-1	0	0	0	3	2	0	2	0	0	14
	Team					1	1	2							
	Totals		32-65	8-19	15-21	10	30	40	21	87	22	10	3	7	200

FG % 1st Half: 17-34 50.0% 2nd half: 15-31 48.4% Game: 32-65 49.2% 3F6 % 1st Half: 2-9 22.2% 2nd half: 6-10 60.0% Game: 8-19 42.1% FT% 1st Half: 7-10 70.0% 2nd half: 8-11 72.7% Game: 15-21 71.4%

Total 3-Ptr

BYU 80 • 10-4, 0-1

			· IOCUI				Jour	us .							
##	Player		FG-FGA	FG-FGA	FT-FTA	Off	Def	Tot	PF	TP	Α	TO	Blk	StI	Min
01	FISCHER, Chase	*	2-7	1-6	3-4	1	1	2	2	8	1	2	0	0	19
03	HAWS, Tyler	*	4-12	0-3	9-9	0	4	4	1	17	1	0	0	0	33
05	COLLINSWORTH, Kyle	*	5-11	1-2	2-3	2	8	10	1	13	10	4	0	1	31
35	NEILSON, Isaac	*	0-1	0-1	0-0	0	1	1	1	0	0	1	0	0	8
41	WORTHINGTON, Luke	*	0-1	0-0	2-2	1	1	2	5	2	0	0	0	1	15
15	TOOLSON, Jake		1-3	1-3	0-0	0	3	3	1	3	0	0	0	1	15
20	WINDER, Anson		5-14	0-4	7-8	0	3	3	2	17	0	2	0	1	34
23	HALFORD, Skyler		3-4	3-4	0-0	0	1	1	0	9	0	1	0	0	12
24	BARTLEY IV, Frank		1-2	1-2	3-3	1	2	3	1	6	1	1	0	0	11
44	KAUFUSI, Corbin		2-3	0-0	1-2	3	2	5	4	5	0	1	0	0	22
	Team					0	1	1							
	Totals		23-58	7-25	27-31	8	27	35	18	80	13	12	0	4	200

Rehounds

FG % 1st Half: 14-30 46.7% 2nd half: 9-28 32.1% Game: 23-58 39.7% 3FG % 1st Half: 5-12 41.7% 2nd half: 2-13 15.4% Game: 7-25 28.0% FT % 1st Half: 10-10 100.0 2nd half: 17-21 81.0% Game: 27-31 87.1%

Officials: Michael Greenstein, Tommy Nunez, Deldre Carr Technical fouls: Gonzaga-None. BYU-None. Attendance: 20900 Marriott Center sold out.

Score by periods	1st	2nd	Total
Gonzaga	43	44	87
BYU	43	37	80

Last FG - GON 2nd-01:04, BYU 2nd-00:18. Largest lead - GON by 16 1st-09:06, BYU by 6 2nd-15:28. GON led for 30:28. BYU led for 06:45. Game was tied for 02:47.

Off 2nd Fast T/O Chance Break 13 13 6 11 9 6 Points GON BYU

Score tied - 6 times. Lead changed - 6 times.

Official Basketball Box Score -- Game Totals -- Final Statistics Portland vs BYU

12/29/14 7:05 pm at Provo, Utah, Marriott Center

Portland 88 • 10-4, 1-1

			Total	3-Ptr		Rel	boun	ds							
##	Player		FG-FGA	FG-FGA	FT-FTA	Off	Def	Tot	PF	TP	Α	TO	Blk	Stl	Min
01	PRESSLEY, Bryce	*	4-10	2-4	0-0	1	3	4	3	10	5	1	0	0	29
02	WINTERING, Alec	*	6-12	3-3	15-17	0	3	3	2	30	3	4	0	1	35
12	VAN DER MARS, Thoma	*	4-6	0-0	2-2	0	4	4	1	10	0	1	1	0	25
14	BARKER, Riley	*	5-6	0-0	0-0	3	5	8	5	10	1	0	3	2	24
52	GERUN, Volodymyr	*	6-10	0-0	2-2	2	3	5	4	14	1	3	0	0	27
05	TYSON, D'Marques		0-5	0-5	0-0	0	0	0	2	0	1	1	0	0	8
10	TODD, Jason		2-5	1-3	0-0	1	4	5	2	5	7	2	0	1	25
11	SHARP, Bobby		3-9	3-8	0-0	0	2	2	5	9	1	1	0	0	24
15	HARTWICH, Philipp		0-0	0-0	0-0	0	0	0	0	0	0	0	0	0	0+
24	TAYLOR, Gabe		0-0	0-0	0-0	0	0	0	1	0	0	0	0	0	3
	Team					3	2	5							
	Totals		30-63	9-23	19-21	10	26	36	25	88	19	13	4	4	200

FG % 1st Half: 11-27 40.7% 2nd half: 19-36 52.8% Game: 30-63 47.6% 3FG % 1st Half: 2-9 22.2% 2nd half: 7-14 50.0% Game: 9-23 39.1% FT % 1st Half: 13-14 92.9% 2nd half: 6-7 85.7% Game: 19-21 90.5% Deadball Rebounds

BYU 97 • 11-4, 1-1

ВΙ	0 9/ 4 11-4, 1-1														
			Total	3-Ptr		Rel	ooun	ds							
##	Player		FG-FGA	FG-FGA	FT-FTA	Off	Def	Tot	PF	TP	Α	TO	Blk	Stl	Min
01	FISCHER, Chase	*	5-7	2-3	4-4	1	2	3	2	16	2	2	0	2	27
03	HAWS, Tyler	*	8-20	1-5	7-8	1	4	5	2	24	6	1	0	2	35
05	COLLINSWORTH, Kyle	*	6-8	0-0	9-13	4	4	8	2	21	4	2	2	2	32
20	WINDER, Anson	*	10-14	2-4	0-0	0	2	2	2	22	3	2	0	2	30
41	WORTHINGTON, Luke	*	0-2	0-0	0-0	0	2	2	3	0	0	0	0	0	20
15	TOOLSON, Jake		0-2	0-2	0-0	0	2	2	0	0	0	0	0	0	9
23	HALFORD, Skyler		3-10	2-6	4-5	1	4	5	4	12	6	1	0	1	23
24	BARTLEY IV, Frank		0-0	0-0	0-0	0	0	0	0	0	0	0	0	0	0+
30	NIXON, Dalton		0-1	0-1	0-0	0	0	0	2	0	0	0	0	0	4
35	NEILSON, Isaac		0-0	0-0	0-0	0	0	0	0	0	0	0	0	0	2
44	KAUFUSI, Corbin		1-1	0-0	0-1	2	3	5	4	2	1	0	0	0	18
	Team					2	1	3							
	Totals		33-65	7-21	24-31	11	24	35	21	97	22	8	2	9	200

FG % 1st Half: 14-31 45.2% 2nd half: 19-34 55.9% Game: 33-65 50.8% 3FG % 1st Half: 4-14 28.6% 2nd half: 3-7 42.9% Game: 7-21 33.3% FT % 1st Half: 11-14 78.6% 2nd half: 13-17 76.5% Game: 24-31 77.4%

Deadball Rebounds 2

Officials: Michael Irving, Richard Batsell, Brett Nansel Technical fouls: Portland-None. BYU-None. Attendance: 17452

Score by periods	1st	2nd	Total
Portland	37	51	88
BYU	43	54	97

Last FG - POR 2nd-00:06, BYU 2nd-00:46. Largest lead - POR by 5 1st-13:26, BYU by 22 2nd-10:10. POR led for 03:11. BYU led for 36:05. Game was tied for 00:28.

Off 2nd Fast T/O Chance Break Bench 6 6 0 14 22 12 16 14

Score tied - 0 times. Lead changed - 2 times.

Official Basketball Box Score -- Game Totals -- Final Statistics BYU vs Santa Clara

Total 3-Ptr

01/01/15 2 pm at Leavey Center, Santa Clara, Calif.

BYU 81 • 12-4, 2-1 WCC

		. I Otal	. J-FU		I.C.	Journ	ius .							
##	Player	FG-FGA	FG-FGA	FT-FTA	Off	Def	Tot	PF	TP	Α	TO	Blk	Stl	Min
41	WORTHINGTON, Luke f	2-3	0-0	0-0	1	2	3	3	4	0	0	0	0	16
01	FISCHER, Chase g	4-9	2-5	4-4	0	3	3	1	14	3	3	0	0	27
03	HAWS, Tyler g	5-9	0-2	4-5	1	2	3	0	14	3	1	0	1	24
05	COLLINSWORTH, Kyle g	3-9	0-0	2-2	4	11	15	1	8	6	2	0	3	29
20	WINDER, Anson g	3-8	2-7	0-1	0	3	3	2	8	0	2	0	0	17
02	ELLIS, Jordan	0-0	0-0	0-0	0	0	0	0	0	1	0	0	1	4
10	ANDRUS, Ryan	1-2	0-0	0-0	0	0	0	0	2	0	0	0	0	3
12	SHARP, Josh	0-1	0-0	0-0	0	2	2	1	0	1	0	0	0	6
15	TOOLSON, Jake	3-5	2-4	0-0	0	1	1	2	8	2	0	0	1	16
23	HALFORD, Skyler	2-3	2-3	2-2	0	0	0	0	8	1	1	0	0	12
24	BARTLEY IV, Frank	2-2	0-0	2-2	0	1	1	0	6	0	0	1	0	6
30	NIXON, Dalton	0-1	0-1	4-4	0	4	4	0	4	1	0	0	0	18
35	NEILSON, Isaac	0-1	0-0	1-2	1	1	2	2	1	0	0	0	0	8
44	KAUFUSI, Corbin	0-0	0-0	4-6	1	5	6	5	4	0	1	2	1	14
	Team				1	1	2							
	Totals	25-53	8-22	23-28	9	36	45	17	81	18	10	3	7	200

Rehounds

FG % 1st Half: 15-28 53.6% 2nd half: 10-25 40.0% Game: 25-53 47.2% 3FG % 1st Half: 2-8 25.0% 2nd half: 6-14 42.9% Game: 8-22 36.4% FT% 1st Half: 9-12 75.0% 2nd half: 14-16 87.5% Game: 23-28 82.1% Deadball Rebounds

Santa Clara 46 • 6-8, 1-2 WCC

			Total	3-Ptr		Reb	oun	ds							
##	Player		FG-FGA	FG-FGA	FT-FTA	Off	Def	Tot	PF	TP	Α	TO	Blk	StI	Min
22	HUBBARD, Matt	f	4-11	0-3	1-4	1	2	3	2	9	0	2	0	0	23
43	KRATCH, Nate	f	0-1	0-0	1-3	2	2	4	4	1	1	1	0	1	25
03	CLARK, Brandon	g	4-14	2-9	2-2	0	3	3	2	12	1	2	0	1	22
20	JOHNSON, Denzel	g	3-12	1-4	0-0	0	2	2	1	7	3	0	0	2	30
23	BROWNRIDGE, Jared	g	4-10	2-5	0-0	1	3	4	1	10	6	2	0	1	29
00	EDWARDS, Stephen		0-3	0-0	0-0	0	1	1	0	0	1	0	0	0	12
01	WARDLOW, Evan		1-1	0-0	0-0	0	1	1	1	2	1	0	0	0	14
04	PUGH, Jarvis		0-0	0-0	0-0	0	1	1	1	0	0	0	0	0	6
05	RICHARD, Jalen		0-1	0-0	1-2	1	3	4	2	1	0	1	0	1	15
10	HEALY, Kai		1-2	1-2	0-0	0	0	0	1	3	0	1	0	0	13
42	ROMEO, Dominic		0-0	0-0	1-2	0	0	0	0	1	0	0	0	0	2
50	NDUMANYA, Emmanuel		0-1	0-0	0-2	1	3	4	4	0	0	2	0	0	9
_	Team					1	0	1				1			
	Totals		17-56	6-23	6-15	7	21	28	19	46	13	12	0	6	200

FG % 1st Half: 8-28 28.6% 2nd half: 9-28 32.1% Game: 17-56 30.4% 3FG % 1st Half: 2-9 22.2% 2nd half: 4-14 28.6% Game: 6-23 26.1% FT % 1st Half: 4-9 44.4% 2nd half: 2-6 33.3% Game: 6-15 40.0%

Officials: Deidre Carr, Ken Ditty, Daryl Gelinas Technical fouls: BYU-None. Santa Clara-None. Attendance: 2375

Score by periods	1st	2nd	Total
BYU	41	40	81
Santa Clara	22	24	46

Last FG - BYU 2nd-00:55, SCU 2nd-02:44. Largest lead - BYU by 38 2nd-10:15, SCU None. BYU led for 38:58. SCU led for 00:00. Game was tied for 00:20. Score tied - 0 times

Lead changed - 0 times.

Official Basketball Box Score -- Game Totals -- Final Statistics BYU vs University of San Francisco 01/03/15 8:00 p.m. at San Francisco, CA (Memorial Gymnasium)

BYU 99 • 13-4 (3-1)

			Total	3-Ptr		Rel	ooun	ds							
#	Player		FG-FGA	FG-FGA	FT-FTA	Off	Def	Tot	PF	TP	Α	то	Blk	Stl	Mir
1	FISCHER, Chase	*	7-12	6-9	0-0	0	1	1	0	20	2	0	0	1	2
3	HAWS, Tyler	*	8-12	3-4	3-4	3	4	7	1	22	0	0	0	1	2
5	COLLINSWORTH, Kyle	*	5-7	0-0	2-2	0	12	12	2	12	10	2	0	1	2
0	WINDER, Anson	*	5-8	3-6	4-5	0	3	3	3	17	4	2	0	1	2
1	WORTHINGTON, Luke	*	0-0	0-0	0-0	0	0	0	3	0	0	0	0	0	1
2	ELLIS, Jordan		0-1	0-0	0-0	0	0	0	1	0	0	0	0	0	
0	ANDRUS, Ryan		0-0	0-0	0-0	0	0	0	0	0	0	0	0	0	
2	SHARP, Josh		0-0	0-0	0-0	0	1	1	1	0	0	1	0	0	- (
5	TOOLSON, Jake		4-6	3-4	0-0	1	2	3	2	11	1	0	0	0	1
3	HALFORD, Skyler		0-0	0-0	3-4	0	0	0	1	3	0	3	0	2	1
4	BARTLEY IV, Frank		0-2	0-2	1-2	0	3	3	0	1	1	0	0	0	
0	NIXON, Dalton		1-3	0-2	2-2	1	1	2	1	4	4	0	0	0	1
85	NEILSON, Isaac		2-3	0-1	0-1	0	2	2	1	4	0	1	0	0	9
14	KAUFUSI, Corbin		1-1	0-0	3-5	3	0	3	3	5	0	0	0	0	1
	Team					2	1	3				1			
	Totals		33-55	15-28	18-25	10	30	40	19	99	22	10	0	6	20

FG % 1st Half: 20-27 74.1% 2nd half: 13-28 46.4% Game: 33-55 60.0% 3FG % 1st Half: 11-15 73.3% 2nd half: 4-13 30.8% Game: 15-28 53.6% FT % 1st Half: 6-7 85.7% 2nd half: 12-18 66.7% Game: 18-25 72.0%

University of San Francisco 68 • 7-9 (1-3)

		Total	3-Ptr		Ret	oour	ıas							
##	Player	FG-FGA	FG-FGA	FT-FTA	Off	Def	Tot	PF	TP	Α	TO	Blk	Stl	Min
05	GLOVER, Matt	2-4	1-2	2-3	3	2	5	3	7	2	1	0	1	23
15	PINKINS, Kruize *	6-12	2-5	1-1	2	1	3	1	15	2	3	0	0	25
21	WATSON, Devin	4-11	2-5	3-5	2	2	4	2	13	4	1	0	1	27
23	TOLLEFSEN, Mark *	5-8	0-1	2-2	1	1	2	3	12	1	2	0	0	28
32	DERKSEN, Tim	4-11	1-4	2-3	1	5	6	2	11	3	1	0	2	28
00	CLEMONS, Montray	0-0	0-0	0-0	0	0	0	0	0	1	0	0	0	3
01	HILLIARD, Corey	0-0	0-0	0-0	0	0	0	0	0	0	1	0	0	3
02	OFOEGBU, Uche	1-1	1-1	1-2	0	1	1	0	4	0	0	0	0	6
03	CHRISTIANSEN, Matt	1-2	0-0	0-0	0	0	0	2	2	0	0	0	0	9
10	ADAMS, Chris	0-2	0-2	0-0	0	0	0	1	0	1	0	0	1	9
11	HOFFMANN, Gavin	0-0	0-0	0-0	0	0	0	0	0	0	0	0	0	2
13	FERRARI, Frankie	0-2	0-1	2-2	0	3	3	2	2	2	0	0	0	16
22	FOSTER, Chase	0-3	0-3	0-2	0	2	2	3	0	0	0	0	0	10
25	ROBERTSON, Derrell	1-2	0-0	0-1	0	0	0	3	2	1	0	1	0	11
	Team				1	1	2							
	Totals	24-58	7-24	13-21	10	18	28	22	68	17	9	1	5	200

FG % 1st Half: 10-26 38.5% 2nd half: 14-32 43.8% Game: 24-58 41.4% 3FG % 1st Half: 3-12 25.0% 2nd half: 4-12 33.3% Game: 7-24 29.2% FT% 1st Half: 6-8 75.0% 2nd half: 7-13 53.8% Game: 13-21 61.9%

Officials: Frank Harvey, Sam Haddad, Horace Shields Technical fouls: BYU-WINDER, Anson. University of San Francisco-ROBERTSON, Derrell. Attendance: 2585 Time of Game: 1:50

Score by periods	1st	2nd	Total
BYU	57	42	99
University of San Francisco	29	39	68

Last FG - BYU 2nd-03:13, USF 2nd-00:49. Largest lead - BYU by 35 2nd-15:46, USF by 3 1st-19:47. BYU led for 37:44. USF led for 00:23. Game was tied for 00:58.

In Off 2nd Fast
Paint T/O Chance Break Bench
28 11 18 2 28
26 10 4 2 10

Official Basketball Box Score -- Game Totals -- Final Statistics Pepperdine vs BYU 01/08/15 9:05 pm at Provo, Utah, Marriott Center

Pepperdine 67 • 10-5, 3-1

## Player Total 3-Ptr Rebounds FG-FGA FG-FGA FT-FTA Off Def Tot PF TP A TO	0	Stl 2	Min 26
03 MAJOR, Jeremy * 3-9 2-5 6-7 1 2 3 4 14 3 3 11 RUSSELL, Atif * 2-7 0-3 0-0 1 1 2 2 4 2 1	0	2	26
11 RUSSELL, Atif * 2-7 0-3 0-0 1 1 2 2 4 2 1	0	2	
		0	20
			29
21 OLDEN, Shawn * 2-7 0-3 2-4 2 2 4 0 6 2 1	0	2	34
25 JOHN, A.J. * 1-2 0-0 0-0 0 7 7 0 2 0 1	2	0	18
45 RAINES, Jett * 4-6 0-1 2-2 1 3 4 1 10 1 0	0	0	26
00 UDENYI, Amadi 2-4 2-2 0-0 2 1 3 1 6 6 1	0	0	19
01 BIYENDOLO, Marley 1-2 0-0 0-0 0 0 0 2 2 1 0	0	1	11
os DAVIS, Stacy 8-17 2-5 5-7 2 6 8 3 23 2 3	2	2	32
12 JESPERSON, David 0-0 0-0 0-0 0 2 2 0 0 0 0	0	0	5
Team 3 1 4			
Totals 23-54 6-19 15-20 12 25 37 13 67 17 10	4	7	200

FG % 1st Half: 14-30 46.7% 2nd half: 9-24 37.5% Game: 23-54 42.6% 3FG % 1st Half: 6-13 46.2% 2nd half: 0-6 0.0% Game: 6-19 31.6% FT % 1st Half: 5-7 17.4% 2nd half: 10-13 76.9% Game: 15-20 75.6%

Total 2 Dtv

BYU 61 • 13-5, 3-2

			lotai	3-Ptr		. Kei	ooun	as .							
#:	≠ Player		FG-FGA	FG-FGA	FT-FTA	Off	Def	Tot	PF	TP	Α	TO	Blk	Stl	Min
0:	FISCHER, Chase	*	3-9	2-6	0-0	0	1	1	2	8	2	1	0	0	29
03	HAWS, Tyler	*	11-22	2-5	2-2	2	4	6	0	26	1	1	2	1	38
05	COLLINSWORTH, Kyle	*	1-8	0-3	2-2	1	2	3	3	4	2	3	0	2	25
20	WINDER, Anson	*	6-15	2-8	2-2	1	4	5	3	16	5	3	0	2	36
41	WORTHINGTON, Luke	*	0-0	0-0	1-2	1	0	1	3	1	0	1	0	0	17
15	TOOLSON, Jake		0-2	0-2	0-0	0	2	2	0	0	0	0	0	0	11
23	HALFORD, Skyler		0-2	0-1	0-0	0	2	2	1	0	2	0	0	0	9
24	BARTLEY IV, Frank		1-1	0-0	0-0	0	2	2	1	2	0	2	0	0	9
30	NIXON, Dalton		0-1	0-1	0-0	0	0	0	0	0	0	0	0	0	6
35	NEILSON, Isaac		1-2	0-0	0-0	1	0	1	0	2	0	0	0	0	2
44	KAUFUSI, Corbin		1-1	0-0	0-0	2	2	4	4	2	0	0	1	0	18
	Team					7	3	10							
	Totals		24-63	6-26	7-8	15	22	37	17	61	12	11	3	5	200

Officials: Ken Ditty, Ronald Brokenbrough, Donald McAllister Technical fouls: Pepperdine-None. BYU-None. Attendance: 15852

Score by periods	1st	2nd	Total
Pepperdine	39	28	67
BYU	29	32	61

Last FG - PEP 2nd-00:11, BYU 2nd-00:04. Largest lead - PEP by 14 1st-06:03, BYU None. PEP led for 39:10. BYU led for 00:00. Game was tied for 00:40.

In Points Paint

Off 2nd Fast T/O Chance Break Bench 9 8 4 31 9 16 6 6 Score tied - 0 times. Lead changed - 0 times.

Official Basketball Box Score -- Game Totals -- Final Statistics Loyola Marymount vs BYU

01/10/15 7:05 pm at Provo, Utah, Marriott Center

Loyola Marymount 72 ● 4-13, 0-5

		Total	3-Ptr		Rel	boun	ids							
##	Player	FG-FGA	FG-FGA	FT-FTA	Off	Def	Tot	PF	TP	Α	TO	Blk	Stl	Min
22	OKONJI, Godwin *	4-6	0-0	6-9	4	1	5	3	14	2	1	0	1	21
23	FLINT, Chase *	1-3	0-1	0-0	1	1	2	3	2	8	1	0	1	27
24	EGBEYEMI, Ayodeji *	5-13	1-2	0-0	0	4	4	3	11	2	3	0	0	38
42	MORNAR, Marin *	5-12	1-2	5-5	5	3	8	3	16	1	4	0	0	33
45	HUMPHRIES, David *	5-10	2-5	0-0	0	3	3	1	12	3	3	0	2	38
03	NORRIS, Casey	0-1	0-1	0-0	0	0	0	1	0	1	2	1	2	4
10	HAYES, Matt	4-5	3-3	0-0	0	0	0	2	11	0	0	0	0	13
11	HERMAN, Petr	0-1	0-0	0-0	0	0	0	0	0	0	0	0	0	4
14	SIAME, Patson	3-9	0-0	0-1	1	3	4	2	6	1	2	0	0	22
	Team				4	3	7							
	Totals	27-60	7-14	11-15	15	18	33	18	72	18	16	1	6	200

FG % 1st Half: 14-32 43.8% 2nd half: 13-28 46.4% Game: 27-60 45.0% 3FG % 1st Half: 3-6 50.0% 2nd half: 4-8 50.0% Game: 7-14 50.0% FT% 1st Half: 5-8 62.5% 2nd half: 6-7 85.7% Game: 11-15 73.3%

BYU 85 • 14-5, 4-2

			lotai	3-Ptr		Kei	boun	ıas							
##	Player		FG-FGA	FG-FGA	FT-FTA	Off	Def	Tot	PF	TP	Α	то	Blk	Stl	Min
01	FISCHER, Chase	*	6-9	5-8	2-2	1	2	3	2	19	4	0	1	1	30
03	HAWS, Tyler	*	9-16	1-4	7-7	2	2	4	0	26	3	3	0	1	31
05	COLLINSWORTH, Kyle	*	4-5	0-0	5-8	4	6	10	2	13	8	2	0	4	30
20	WINDER, Anson	*	5-14	3-9	2-2	0	3	3	1	15	5	1	1	2	37
41	WORTHINGTON, Luke	*	0-0	0-0	0-0	1	1	2	3	0	1	2	0	0	16
12	SHARP, Josh		0-0	0-0	0-0	0	1	1	0	0	0	0	0	0	5
15	TOOLSON, Jake		1-2	1-2	0-0	0	1	1	1	3	0	1	0	0	6
23	HALFORD, Skyler		3-6	3-6	0-0	0	1	1	1	9	4	1	0	2	19
30	NIXON, Dalton		0-0	0-0	0-0	0	1	1	1	0	0	0	0	0	2
35	NEILSON, Isaac		0-0	0-0	0-0	0	0	0	2	0	0	1	0	0	3
44	KAUFUSI, Corbin		0-3	0-0	0-2	2	2	4	3	0	0	2	1	0	21
	Team					1	1	2							
	Totals		28-55	13-29	16-21	11	21	32	16	85	25	13	3	10	200

FG % 1st Half: 15-30 50.0% 2nd half: 13-25 52.0% Game: 28-55 50.9% 3FG % 1st Half: 9-20 45.0% 2nd half: 4-9 44.4% Game: 13-29 44.8% FT % 1st Half: 8-10 80.0% 2nd half: 8-11 72.7% Game: 16-21 76.2%

Officials: Tom Spitznagel, LaDonte King, Tim Marion Technical fouls: Loyola Marymount-EGBEYEMI, Ayodeji. BYU-FISCHER, Chase. Attendance: 16912

Score by periods	1st	2nd	Total
Loyola Marymount	36	36	72
BYLL	47	38	85

Last FG - LMU 2nd-01:13, BYU 2nd-01:50. Largest lead - LMU None, BYU by 17 2nd-09:46. LMU led for 00:00. BYU led for 38:50. Game was tied for 01:10.

Score tied - 0 times. Lead changed - 0 times.

Official Basketball Box Score -- Game Totals -- Final Statistics

01/15/15 8:08 pm at Stockton, Calif. (Alex G. Spanos Center)

BYU 93 • 15-5, 5-2 WCC

		lotal	. 3-Ptr		. Ret	ooun	ds .							
##	Player	FG-FGA	FG-FGA	FT-FTA	Off	Def	Tot	PF	TP	Α	TO	Blk	Stl	Min
01	FISCHER, Chase	6-11	5-9	1-2	0	2	2	3	18	1	2	0	0	23
02	ELLIS, Jordan	0-0	0-0	0-2	0	1	1	0	0	0	0	0	0	1
03	HAWS, Tyler	8-16	1-1	9-10	1	4	5	2	26	3	2	0	2	35
05	COLLINSWORTH, Kyle	6-10	0-1	5-6	3	8	11	1	17	11	2	1	3	38
10	ANDRUS, Ryan	2-2	1-1	0-0	0	0	0	1	5	0	0	0	0	7
12	SHARP, Josh	1-1	0-0	0-0	1	1	2	0	2	0	0	1	0	2
15	TOOLSON, Jake	0-2	0-2	0-0	0	1	1	1	0	1	1	0	0	11
23	HALFORD, Skyler	3-7	3-6	6-6	2	2	4	3	15	2	3	0	0	28
24	BARTLEY IV, Frank	0-0	0-0	0-0	0	0	0	0	0	0	0	0	0	1
30	NIXON, Dalton	1-2	0-0	2-2	1	2	3	3	4	0	1	1	0	21
35	NEILSON, Isaac	1-1	0-0	2-2	0	3	3	4	4	0	1	1	0	17
41	WORTHINGTON, Luke	0-0	0-0	0-0	0	1	1	4	0	1	0	0	1	9
44	KAUFUSI, Corbin	0-0	0-0	2-2	0	1	1	4	2	0	2	0	0	7
	Team				1	0	1				1			
	Totals	28-52	10-20	27-32	9	26	35	26	93	19	15	4	6	200

FG % 1st Half: 16-30 53.3% 2nd half: 12-22 54.5% Game: 28-52 53.8% 3FG % 1st Half: 6-11 54.5% 2nd half: 4-9 44.4% Game: 10-20 50.0% FT % 1st Half: 5-6 83.3% 2nd half: 22-26 84.6% Game: 27-32 84.4%

Total 3-Ptr

Deadball Rebounds

Pacific 80 • 9-9, 1-5 WCC

			1 Ocui	314			Jour	ius ,							
##	Player		FG-FGA	FG-FGA	FT-FTA	Off	Def	Tot	PF	TP	Α	TO	Blk	Stl	Min
02	WALLACE, T.J.	9	7-14	1-5	3-4	0	2	2	4	18	3	3	0	1	30
03	KOBRE, Alec		2-4	1-3	1-1	0	1	1	3	6	0	0	0	0	19
04	HENDRICKS, Aaron		0-0	0-0	0-0	0	0	0	0	0	0	0	0	0	1
05	ROBINSON, Dulani		3-12	2-6	4-4	0	4	4	2	12	4	0	0	2	29
11	AGUIRRE, Gabriel		3-6	0-0	9-10	2	2	4	4	15	2	1	0	0	19
12	THOMPSON, Eric	f	6-9	0-0	1-4	3	3	6	4	13	1	2	1	0	23
21	LAMPKIN, Jacob		1-1	0-0	2-2	0	2	2	3	4	0	0	0	0	9
22	BOWLES, Ray	f	3-8	0-2	0-0	3	1	4	5	6	1	4	0	3	29
24	TAYLOR, David	9	2-5	0-2	2-2	1	0	1	1	6	1	0	0	1	25
25	WARNER, Kaleb		0-0	0-0	0-0	0	0	0	0	0	0	0	0	0	1
30	PETERS, Thomas		0-0	0-0	0-0	0	0	0	0	0	0	0	0	0	1
33	THEODOROU, Ilias		0-0	0-0	0-0	0	0	0	0	0	0	0	0	0	1
35	ELERAKY, Sami	2	0-0	0-0	0-0	0	2	2	1	0	0	2	1	0	13
	Team					1	0	1				1			
	Totals	П	27-59	4-18	22-27	10	17	27	27	80	12	13	2	7	200

Rehounds

FG % 1st Half: 14-28 50.0% 2nd half: 13-31 41.9% Game: 27-59 45.8% 3FG % 1st Half: 0-9 0.0% 2nd half: 4-9 44.4% Game: 4-18 22.2% FT % 1st Half: 6-8 75.0% 2nd half: 16-19 84.2% Game: 22-27 81.5%

Officials: Tommy Nunez, Glen Mayberry, Wilson Holland Technical fouls: BYU-None. Pacific-None. Attendance: 3626

Score by periods	1st	2nd	Total
BYU	43	50	93
Pacific	34	46	80

Last FG - BYU 2nd-03:32, PAC 2nd-01:09. Largest lead - BYU by 16 2nd-05:59, PAC None. BYU led for 38:59. PAC led for 00:00. Game $\,$ was tied for 00:30.

Score tied - 0 times. Lead changed - 0 times.

Official Basketball Box Score -- Game Totals -- Final Statistics BYU vs Saint Mary's (CA) 01/17/15 8:00 PM at Moraga, Calif. (McKeon Pavilion)

BYU 77 • 15-6, 5-3 WCC

			Total	3-Ptr		Rel	oour	nds							
##	Player		FG-FGA	FG-FGA	FT-FTA	Off	Def	Tot	PF	TP	Α	TO	Blk	Stl	Min
41	WORTHINGTON, Luke	f	0-1	0-0	0-0	0	0	0	3	0	0	0	0	0	17
01	FISCHER, Chase	g	6-15	5-12	2-3	1	4	5	2	19	2	1	0	0	31
03	HAWS, Tyler	g	9-19	1-4	9-11	4	2	6	2	28	3	3	0	2	36
05	COLLINSWORTH, Kyle	g	3-7	0-0	4-4	0	6	6	4	10	3	1	0	0	28
23	HALFORD, Skyler	g	4-7	2-4	2-2	0	2	2	3	12	1	3	0	1	25
10	ANDRUS, Ryan		0-1	0-1	0-0	0	0	0	0	0	0	0	0	0	1
15	TOOLSON, Jake		1-2	1-2	0-0	0	1	1	2	3	0	0	0	0	8
24	BARTLEY IV, Frank		0-0	0-0	0-0	0	0	0	0	0	0	0	0	0	1
30	NIXON, Dalton		1-1	1-1	0-0	0	4	4	1	3	2	4	0	0	31
35	NEILSON, Isaac		0-1	0-1	0-0	1	0	1	3	0	0	0	0	2	5
44	KAUFUSI, Corbin		1-1	0-0	0-0	1	0	1	4	2	0	0	1	1	17
	Team					0	2	2							
	Totals		25-55	10-25	17-20	7	21	28	24	77	11	12	1	6	200

FG % 1st Half: 11-25 44.0% 2nd half: 14-30 46.7% Game: 25-55 45.5% 3FG % 1st Half: 4-10 40.0% 2nd half: 6-15 40.0% Game: 10-25 40.0% FT % 1st Half: 11-12 91.7% 2nd half: 6-8 75.0% Game: 17-20 85.0%

Deadball Rebounds

Saint Mary's (CA) 82 ● 15-3, 7-0 WCC

			Total	3-Ptr		Rel	oour	ıds							
##	Player		FG-FGA	FG-FGA	FT-FTA	Off	Def	Tot	PF	TP	Α	TO	Blk	Stl	Min
00	Waldow,Brad	f	10-15	0-0	4-7	7	7	14	2	24	3	2	2	1	37
22	Jackson, Garrett	f	7-10	3-3	3-5	4	5	9	2	20	1	2	0	2	33
30	Simmons, Desmond	f	3-10	0-1	0-0	4	2	6	4	6	2	2	0	0	35
03	Carter, Kerry	9	3-12	1-8	3-4	2	3	5	3	10	2	2	1	4	30
20	Bright, Aaron	9	1-7	1-6	4-4	0	2	2	3	7	1	1	0	0	22
11	Pineau,Dane		1-2	0-0	0-0	0	0	0	1	2	0	0	0	0	5
13	Landale, Jock		1-1	0-0	0-0	0	0	0	1	2	0	0	0	0	3
24	Hermanson, Calvin		0-0	0-0	1-3	0	0	0	2	1	0	0	0	0	9
25	Duffy,Treaven		0-0	0-0	0-0	0	0	0	0	0	0	0	0	0	0+
41	Naar,Emmett		3-4	2-3	2-3	0	3	3	2	10	7	3	0	0	26
	Team					0	2	2							
	Totals		29-61	7-21	17-26	17	24	41	20	82	16	12	3	7	200
11 13 24 25	Pineau,Dane Landale,Jock Hermanson,Calvin Duffy,Treaven Naar,Emmett Team	9	1-2 1-1 0-0 0-0 3-4	0-0 0-0 0-0 0-0 2-3	0-0 0-0 1-3 0-0 2-3	0 0 0 0	0 0 0 0 0 3 2	0 0 0 0 3 2	1 1 2 0 2	2 1 0 10	0 0 0 7	0 0 0 3	0 0 0 0	0	0-

FG % 1st Half: 15-33 45.5% 2nd half: 14-28 50.0% Game: 29-61 47.5% 3FG % 1st Half: 5-13 38.5% 2nd half: 2-8 25.0% Game: 7-21 33.3% FT % 1st Half: 10-12 83.3% 2nd half: 7-14 50.0% Game: 17-26 65.4%

Deadball Rebounds 3

Officials: Klaus Endrissat, Horace Shields, Jimmy Casas Technical fouls: BYU-None. Saint Mary's (CA)-None. Attendance: 3500

Score by periods	1st	2nd	Total
BYU	37	40	77
Saint Mary's (CA)	45	37	82

Last FG - BYU 2nd-00:46, SMC 2nd-01:26. Largest lead - BYU by 6 1st-05:40, SMC by 11 2nd-12:31. BYU led for 06:51. SMC led for 28:08. Game was tied for 05:01.

	In	Off	2nd	Fast	
Points	Paint	T/O	Chance	Break	Bench
BYU	26	18	6	0	8
SMC	42	17	12	6	15

Score tied - 5 times.

Official Basketball Box Score -- Game Totals -- Final Statistics BYU vs San Diego 01/24/15 1:00 pm at Jenny Craig Pavilion

BYU 74 • 15-7, 5-4

			Total	3-Ptr		Rel	bour	ds							
##	Player		FG-FGA	FG-FGA	FT-FTA	Off	Def	Tot	PF	TP	Α	TO	Blk	Stl	Min
41	WORTHINGTON, Luke	f	1-1	0-0	2-2	0	2	2	4	4	0	0	0	0	14
01	FISCHER, Chase	g	3-8	0-3	0-0	0	1	1	2	6	1	2	0	1	25
03	HAWS, Tyler	g	5-13	0-2	10-11	0	2	2	2	20	3	2	0	0	34
05	COLLINSWORTH, Kyle	g	6-14	0-1	1-2	1	8	9	1	13	3	2	0	0	29
20	WINDER, Anson	g	4-12	1-4	0-0	1	3	4	3	9	1	1	0	2	35
23	HALFORD, Skyler		4-7	2-5	2-2	1	2	3	1	12	4	3	0	2	29
24	BARTLEY IV, Frank		0-0	0-0	0-0	0	1	1	2	0	0	0	0	0	1
30	NIXON, Dalton		4-4	0-0	0-0	0	3	3	5	8	0	1	0	1	13
35	NEILSON, Isaac		0-1	0-0	0-0	1	1	2	1	0	0	0	0	0	5
44	KAUFUSI, Corbin		1-3	0-0	0-0	2	2	4	3	2	0	0	2	0	15
	Team					4	4	8							
	Totals		28-63	3-15	15-17	10	29	39	24	74	12	11	2	6	200

FG % 1st Half: 16-30 53.3% 2nd half: 12-33 36.4% Game: 28-63 44.4% 3FG % 1st Half: 3-9 33.3% 2nd half: 0-6 0.0% Game: 3-15 20.0% FT % 1st Half: 3-3 10.00 2nd half: 12-14 85.7% Game: 15-17 88.2%

Deadball Rebounds

San Diego 77 • 10-11, 3-6

		local	J=PU		. Rei	Douil	ius .							
##	Player	FG-FGA	FG-FGA	FT-FTA	Off	Def	Tot	PF	TP	Α	TO	Blk	Stl	Min
32	BAILEY, Brett f	0-1	0-0	1-2	0	3	3	0	1	1	3	0	0	11
25	FAJEMISIN, Simi c	1-1	0-0	1-3	0	2	2	2	3	0	0	1	0	14
00	ANDERSON, Chris g	1-6	0-3	3-4	1	2	3	5	5	7	3	1	2	24
01	DEE, Johnny g	7-16	4-8	0-0	0	4	4	1	18	0	2	0	2	34
10	SANADZE, Duda g	2-9	0-4	0-0	1	2	3	1	4	0	1	0	1	19
02	PERRY, Brandon	3-5	0-0	2-3	3	2	5	1	8	1	0	1	0	13
05	SARBAUGH, Chris	2-6	0-1	1-2	0	1	1	4	5	1	0	0	0	17
11	HARRIS, Marcus	0-0	0-0	2-2	0	0	0	0	2	1	0	0	0	8
13	PUSICA, Vasa	3-4	1-1	2-3	0	0	0	2	9	2	1	0	1	21
15	JACOBS, Thomas	6-10	0-1	7-11	6	7	13	0	19	1	0	0	0	25
33	KOK, Jito	1-2	0-0	1-2	0	2	2	1	3	0	0	3	1	14
	Team				2	1	3				2			
	Totals	26-60	5-18	20-32	13	26	39	17	77	14	12	6	7	200

FG % 1st Half: 11-30 36.7% 2nd half: 15-30 50.0% Game: 26-60 43.3% 3FG % 1st Half: 3-8 37.5% 2nd half: 2-10 20.0% Game: 5-18 27.8% FT % 1st Half: 8-14 57.1% 2nd half: 12-18 66.7% Game: 20-32 62.5%

Deadball Rebounds

Officials: Glen Mayberry, Dennis Flannery, Scott Harris Technical fouls: BYU-None. San Diego-None. Attendance: 2463

Score by periods	1st	2nd	Total
BYU	38	36	74
San Diego	33	44	77

| In Off | 2nd | Fast | Points | Paint | T/O | Chance | Break | Bench | BYU | 14 | 15 | 16 | 0 | 22 | USD | 20 | 11 | 16 | 0 | 46 |

Score tied - 5 times. Lead changed - 8 times.

Official Basketball Box Score -- Game Totals -- Final Statistics San Francisco vs BYU 01/29/15 9:05 pm at Provo, Utah, Marriott Center

San Francisco 74 • 9-13, 3-7

			Total	3-Ptr		Rel	boun	nds							
##	Player		FG-FGA	FG-FGA	FT-FTA	Off	Def	Tot	PF	TP	Α	TO	Blk	Stl	Min
05	GLOVER, Matt	*	1-3	0-2	0-0	0	10	10	5	2	7	4	0	1	33
15	PINKINS, Kruize	*	1-6	0-0	6-8	0	1	1	2	8	1	2	1	0	28
21	WATSON, Devin	*	4-8	2-4	0-1	1	1	2	5	10	1	3	0	0	18
23	TOLLEFSEN, Mark	*	10-14	1-3	1-2	3	4	7	3	22	0	1	0	0	32
32	DERKSEN, Tim	*	2-7	0-4	5-7	0	8	8	4	9	5	3	0	2	27
02	OFOEGBU, Uche		0-0	0-0	0-0	0	0	0	3	0	0	0	0	0	6
03	CHRISTIANSEN, Matt		6-8	0-0	1-4	2	2	4	2	13	0	2	1	0	22
10	ADAMS, Chris		3-10	2-8	2-2	0	3	3	4	10	1	2	0	0	28
13	FERRARI, Frankie		0-0	0-0	0-0	0	0	0	0	0	0	0	0	0	1
22	FOSTER, Chase		0-0	0-0	0-0	0	1	1	0	0	0	0	0	0	5
	Team					1	4	5							1
	Totals		27-56	5-21	15-24	7	34	41	28	74	15	17	2	3	200

FG % 1st Half: 11-25 44.0% 2nd half: 16-31 51.6% Game: 27-56 48.2% 3FG % 1st Half: 1-9 11.1% 2nd half: 4-12 33.3% Game: 5-21 23.8% FT % 1st Half: 7-9 77.8% 2nd half: 8-15 53.3% Game: 15-24 62.5%

Deadball Rebounds

BYU 78 • 16-7, 6-4

			Total	3-Ptr		Rel	boun	ıds							
##	Player		FG-FGA	FG-FGA	FT-FTA	Off	Def	Tot	PF	TP	Α	TO	Blk	Stl	Min
01	FISCHER, Chase	*	2-10	1-8	1-1	0	2	2	1	6	4	1	0	1	26
03	HAWS, Tyler	*	9-20	1-5	9-10	0	4	4	0	28	1	2	0	3	36
05	COLLINSWORTH, Kyle	*	4-11	0-0	0-1	2	4	6	2	8	5	1	0	2	33
20	WINDER, Anson	*	3-8	0-2	5-8	0	4	4	1	11	0	0	0	2	28
44	KAUFUSI, Corbin	*	2-2	0-0	1-3	2	3	5	5	5	0	2	2	0	22
10	ANDRUS, Ryan		1-1	0-0	0-0	1	0	1	2	2	0	0	0	0	5
15	TOOLSON, Jake		1-3	0-2	0-0	0	2	2	2	2	0	0	0	0	6
23	HALFORD, Skyler		2-7	1-3	3-4	0	1	1	3	8	2	1	0	0	15
24	BARTLEY IV, Frank		1-1	0-0	1-2	0	3	3	2	3	0	0	0	0	3
30	NIXON, Dalton		0-1	0-0	0-0	2	1	3	0	0	2	1	0	0	11
35	NEILSON, Isaac		1-1	0-0	2-2	1	1	2	2	4	0	0	0	0	6
41	WORTHINGTON, Luke		0-0	0-0	1-2	1	1	2	2	1	0	0	0	0	9
	Team					2	1	3							
	Totals		26-65	3-20	23-33	11	27	38	22	78	14	8	2	8	200

FG % 1st Half: 12-32 37.5% 2nd half: 14-33 42.4% Game: 26-65 40.0% 3FG % 1st Half: 3-13 23.1% 2nd half: 0-7 0.0% Game: 3-20 15.0% FT % 1st Half: 7-12 58.3% 2nd half: 16-21 76.2% Game: 23-33 69.7%

Deadball Rebounds 4

Officials: Michael Greenstein, Coban Lopez, LaDonte King Technical fouls: San Francisco-TEAM. BYU-None. Attendance: 12452

Score by periods	1st	2nd	Total
San Francisco	30	44	74
BYU	34	44	78

Last FG - USF 2nd-00:03, BYU 2nd-00:34. Largest lead - USF by 4 1st-17:13, BYU by 8 1st-01:18. USF led for 03:27. BYU led for 33:12. Game was tied for 03:18. | In Off | 2nd Fast | Points | Paint | T/O | Chance Break | Bench | USF | 34 | 8 | 7 | 4 | 23 | BYU | 34 | 27 | 12 | 10 | 20 |

Score tied - 4 times.

Official Basketball Box Score -- Game Totals -- Final Statistics Santa Clara vs BYU

01/31/15 7:05 pm at Provo, Utah, Marriott Center

Santa Clara 57 ● 11-12, 5-6 Total 3-Ptr

			lotal	3-Ptr		. Ret	ooun	ıds .							
##	Player		FG-FGA	FG-FGA	FT-FTA	Off	Def	Tot	PF	TP	Α	TO	Blk	Stl	Min
03	CLARK, Brandon	*	4-16	1-8	2-3	0	3	3	3	11	0	2	0	1	30
20	JOHNSON, Denzel	*	2-5	1-2	0-0	1	2	3	1	5	3	0	1	0	24
22	HUBBARD, Matt	*	2-9	1-5	0-1	0	2	2	1	5	3	1	0	0	23
23	BROWNRIDGE, Jared	*	5-11	1-4	5-7	0	5	5	3	16	3	2	0	0	26
43	KRATCH, Nate	*	4-7	0-0	1-1	2	1	3	3	9	1	0	1	1	25
00	EDWARDS, Stephen		0-1	0-1	1-2	0	0	0	0	1	0	0	0	0	4
01	WARDLOW, Evan		1-3	0-0	0-0	0	0	0	0	2	2	1	0	1	11
04	PUGH, Jarvis		0-0	0-0	0-0	1	0	1	2	0	0	0	0	0	10
05	RICHARD, Jalen		0-2	0-0	0-0	1	2	3	2	0	0	0	1	1	17
10	HEALY, Kai		0-1	0-1	2-2	0	2	2	2	2	0	0	0	0	9
30	PAPENFUS, Andrew		0-2	0-1	0-0	0	1	1	1	0	0	0	0	1	4
42	ROMEO, Dominic		0-0	0-0	0-0	0	0	0	1	0	0	0	0	0	2
50	NDUMANYA, Emmanuel		3-4	0-0	0-0	2	4	6	3	6	0	2	0	0	15
	Team					6	2	8							
	Totals		21-61	4-22	11-16	13	24	37	22	57	12	8	3	5	200

FG % 1st Half: 11-32 34.4% 2nd half: 10-29 34.5% Game: 21-61 34.4% 3FG % 1st Half: 3-12 25.0% 2nd half: 1-10 10.0% Game: 4-22 18.2% FT % 1st Half: 4-6 66.7% 2nd half: 7-10 70.0% Game: 11-16 68.8%

Deadball Rebounds

BYU 78 • 17-7, 7-4

			Total	3-Ptr		Rel	ooun	ds .							
##	Player		FG-FGA	FG-FGA	FT-FTA	Off	Def	Tot	PF	TP	Α	TO	Blk	Stl	Min
03	HAWS, Tyler	*	6-15	2-4	7-7	1	2	3	1	21	4	1	0	1	29
20	WINDER, Anson	*	4-8	3-4	2-5	0	4	4	0	13	1	0	1	2	23
23	HALFORD, Skyler	*	4-8	3-5	2-5	0	5	5	3	13	7	2	0	1	29
30	NIXON, Dalton	*	0-1	0-1	0-0	1	2	3	3	0	1	0	2	0	21
44	KAOI 031, COIDIII	*	0-1	0-0	0-0	0	2	2	3	0	0	1	1	0	15
01	FISCHER, Chase		6-12	5-9	1-1	0	2	2	1	18	1	2	0	0	24
02	ELLIS, Jordan		0-0	0-0	0-0	0	0	0	1	0	0	0	0	0	4
10	ANDRUS, Ryan		0-1	0-0	5-6	5	3	8	1	5	0	2	0	0	12
12	SHARP, Josh		1-2	1-2	0-0	0	0	0	1	3	0	0	0	0	3
15	TOOLSON, Jake		0-2	0-2	2-2	0	1	1	0	2	0	1	0	0	10
24	BARTLEY IV, Frank		1-2	1-2	0-1	0	3	3	1	3	3	1	1	1	17
35	NEILSON, Isaac		0-2	0-0	0-1	3	6	9	4	0	0	1	0	1	12
41	WORTHINGTON, Luke		0-0	0-0	0-0	0	0	0	1	0	0	0	0	0	1
	Team					4	1	5							
	Totals		22-54	15-29	19-28	14	31	45	20	78	17	11	5	6	200

FG % 1st Half: 9-26 34.6% 2nd half: 13-28 46.4% Game: 22-54 40.7% 3FG % 1st Half: 5-9 55.6% 2nd half: 10-20 50.0% Game: 15-29 51.7% FT % 1st Half: 12-20 60.0% 2nd half: 7-8 87.5% Game: 19-28 67.9%

Deadball Rebounds 3

Officials: Dennis Flannery, Nate Harris, Sam Haddad Technical fouls: Santa Clara-None. BYU-None. Attendance: 17771

Score by periods	1st	2nd	Total
Santa Clara	29	28	57
BYU	35	43	78

Last FG - SCU 2nd-04:17, BYU 2nd-01:16. Largest lead - SCU by 6 1st-15:59, BYU by 27 2nd-06:50. SCU led for 04:19. BYU led for 33:55. Game was tied for 01:46. Points Paint T/O Chance Break Bench SCU 20 9 15 0 11 BYU 8 9 14 2 31

Score tied - 2 times. Lead changed - 1 time.

Official Basketball Box Score -- Game Totals -- Final Statistics BYU vs Pepperdine 02/05/15 8:03 p.m. at Malibu, Calif. (Firestone Fieldhouse)

BYU 74 • 17-8, 7-5 WCC

			Total	3-Ptr		Rel	ooun	ıds							
##	Player		FG-FGA	FG-FGA	FT-FTA	Off	Def	Tot	PF	TP	Α	TO	Blk	Stl	Min
30	NIXON, Dalton	f	0-2	0-1	0-0	0	1	1	2	0	2	0	0	0	20
44	KAUFUSI, Corbin	С	0-1	0-0	0-0	1	1	2	4	0	0	0	0	0	10
03	HAWS, Tyler	g	7-16	1-5	7-9	2	2	4	1	22	0	4	0	1	36
05	COLLINSWORTH, Kyle	g	6-9	0-1	1-3	4	6	10	3	13	2	4	0	0	32
20	WINDER, Anson	g	4-12	1-6	11-13	1	1	2	4	20	1	1	0	2	31
02	ELLIS, Jordan		0-0	0-0	0-0	0	0	0	0	0	0	0	0	0	0+
10	ANDRUS, Ryan		1-2	0-1	0-0	1	2	3	3	2	1	0	1	0	13
15	TOOLSON, Jake		0-0	0-0	0-0	0	0	0	0	0	1	0	0	0	2
23	HALFORD, Skyler		4-5	2-3	1-2	0	1	1	2	11	3	1	0	1	23
24	BARTLEY IV, Frank		1-3	0-0	0-0	0	1	1	0	2	1	2	0	2	13
35	NEILSON, Isaac		2-3	0-0	0-0	3	0	3	2	4	1	0	1	0	20
	Team					0	4	4	1						
	Totals		25-53	4-17	20-27	12	19	31	22	74	12	12	2	6	200

FG % 1st Half: 14-25 56.0% 2nd half: 11-28 39.3% Game: 25-53 47.2% 3FG % 1st Half: 2-8 25.0% 2nd half: 2-9 22.2% Game: 4-17 23.5% FT % 1st Half: 8-11 72.7% 2nd half: 12-16 75.0% Game: 20-27 74.1%

Pepperdine 80 • 15-8, 8-4 WCC

			Total	3-Ptr		Rel	boun	ıds							
##	Player		FG-FGA	FG-FGA	FT-FTA	Off	Def	Tot	PF	TP	Α	TO	Blk	Stl	Min
05	DAVIS, Stacy	f	5-7	0-0	12-16	5	2	7	4	22	0	3	3	2	24
45	RAINES, Jett	f	3-4	0-1	8-8	0	4	4	4	14	0	1	1	0	32
00	UDENYI, Amadi	g	3-6	1-3	1-2	0	3	3	1	8	9	3	0	1	29
20	LAPRAY, A.J.	g	0-4	0-4	0-0	0	0	0	3	0	1	0	0	1	14
21	OLDEN, Shawn	g	2-8	2-5	0-0	1	2	3	3	6	0	3	0	2	27
03	MAJOR, Jeremy		2-5	2-4	2-2	1	1	2	3	8	3	1	1	3	23
11	RUSSELL, Atif		0-1	0-1	0-0	0	0	0	1	0	0	0	0	0	3
12	JESPERSON, David		2-3	0-0	0-0	1	1	2	1	4	1	0	1	0	17
30	MURRAY JR., Lamond		8-13	0-2	2-3	2	5	7	2	18	1	1	0	1	31
	Team					0	3	3							
	Totals		25-51	5-20	25-31	10	21	31	22	80	15	12	6	10	200

FG % 1st Half: 9-26 34.6% 2nd half: 16-25 64.0% Game: 25-51 49.0% 3FG % 1st Half: 3-11 27.3% 2nd half: 2-9 21.2% Game: 5-20 25.0% FT % 1st Half: 4-6 66.7% 2nd half: 21-25 84.0% Game: 25-31 80.6%

Officials: Ken Ditty, Ronald Brokenbrough, Donald McAllister Technical fouls: BYU-TEAM. Pepperdine-None. Attendance: 2630

Score by periods	1st	2nd	Total
BYU	38	36	74
Pepperdine	25	55	80

Last FG - BYU 2nd-00:11, PEP 2nd-01:52. Largest lead - BYU by 16 1st-00:31, PEP by 9 2nd-01:52. BYU led for 30:43. PEP led for 07:55. Game was tied for 01:22.

Points	In Paint	Off T/O	2nd Chance	Fast Break	Bench
PUILLS	raiiit	1/0	Chance	break	bench
BYU	36	11	19	4	19
PEP	30	11	11	8	30

Score tied - 3 times. Lead changed - 10 times.

Official Basketball Box Score -- Game Totals -- Final Statistics BYU vs Loyola Marymount 02/07/15 1:00 pm at Los Angeles, CA (Gersten Pavilion)

BYU 87 • 18-8, 8-5 WCC

			Total	3-Ptr	1 1 1										
#	# Player		FG-FGA	FG-FGA	FT-FTA	Off	Def	Tot	PF	TP	Α	то	Blk	Stl	Min
13	SHARP, Josh	f	1-3	0-1	0-0	4	3	7	1	2	3	2	0	2	28
4	KAUFUSI, Corbin	С	1-3	0-0	0-0	0	6	6	4	2	0	1	3	0	29
0	FISCHER, Chase	g	3-9	1-7	0-0	0	2	2	0	7	1	1	0	0	22
0	HAWS, Tyler	g	7-16	2-5	6-6	4	2	6	1	22	3	2	0	1	32
0		g	7-14	0-0	9-11	6	6	12	2	23	10	1	0	3	36
0	ELLIS, Jordan		0-0	0-0	0-0	0	1	1	1	0	0	0	0	0	1
10	ANDRUS, Ryan		0-0	0-0	0-0	0	0	0	0	0	0	0	0	0	1
15	TOOLSON, Jake		0-0	0-0	0-0	0	0	0	0	0	0	0	0	0	1
20	WINDER, Anson		0-2	0-1	2-2	0	0	0	0	2	0	0	0	0	6
2	HALFORD, Skyler		5-8	3-6	5-5	0	1	1	3	18	2	2	0	1	25
24	BARTLEY IV, Frank		0-1	0-0	3-5	0	1	1	1	3	1	1	0	0	7
30	NIXON, Dalton		0-0	0-0	2-2	0	0	0	0	2	0	0	0	0	1
3			2-2	0-0	0-0	2	1	3	1	4	0	0	0	0	8
4	WORTHINGTON, Luke		1-1	0-0	0-0	0	0	0	0	2	0	0	0	0	3
	Team					1	2	3							
	Totals		27-59	6-20	27-31	17	25	42	14	87	20	10	3	7	200

FG % 1st Half: 14-27 51.9% 2nd half: 13-32 40.6% Game: 27-59 45.8% 3FG % 1st Half: 3-8 37.5% 2nd half: 3-12 25.0% Game: 6-20 30.0% FT% 1st Half: 9-11 81.8% 2nd half: 18-20 90.0% Game: 27-31 87.1%

Loyola Marymount 68 • 8-17, 4-9 WCC

		Total	3-Ptr											
##	Player	FG-FGA	FG-FGA	FT-FTA	Off	Def	Tot	PF	TP	Α	TO	Blk	StI	Min
22	OKONJI, Godwin f	3-6	0-0	2-4	2	2	4	3	8	0	1	3	1	31
42	MORNAR, Marin f	7-13	2-3	1-1	3	2	5	3	17	1	3	1	0	34
10	HAYES, Matt g	0-3	0-2	0-0	1	0	1	0	0	2	0	0	1	14
23	FLINT, Chase g	1-3	1-1	0-0	0	1	1	4	3	2	1	0	1	18
45	HUMPHRIES, David g	3-6	2-4	2-2	0	9	9	0	10	4	2	0	0	37
01	PAYNE, Evan	5-12	0-3	5-6	0	1	1	3	15	4	1	0	2	30
02	SPIERS, Joshua	2-3	1-2	3-6	0	1	1	1	8	1	0	0	0	11
03	NORRIS, Casey	0-2	0-2	0-0	0	0	0	4	0	2	1	0	1	11
11	HERMAN, Petr	1-2	1-1	0-0	0	0	0	0	3	0	0	0	0	4
14	SIAME, Patson	2-4	0-0	0-0	1	1	2	5	4	0	1	1	0	10
20	WYATT, Devin	0-1	0-1	0-0	0	0	0	0	0	0	0	0	0	0+
	Team				1	0	1							
	Totals	24-55	7-19	13-19	8	17	25	23	68	16	10	5	6	200

FG % 1st Half: 11-31 35.5% 2nd half: 13-24 54.2% Game: 24-55 43.6% 3FG % 1st Half: 4-11 36.4% 2nd half: 3-8 37.5% Game: 7-19 36.8% FT% 1st Half: 4-4 10.00. 2nd half: 9-15 60.0% Game: 13-19 68.4%

Deadball Rebounds

Officials: Klaus Endrissat, Rob Rorke, Mark Cook Technical fouls: BYU-None. Loyola Marymount-None. Attendance: 2322 BYU - #5 Collinsworth sets NCAA record with 5th triple-double of season

Score by periods	1st	2nd	Total
BYU	40	47	87
Loyola Marymount	30	38	68

Last FG - BYU 2nd-02:45, LMU 2nd-00:35. Largest lead - BYU by 20 2nd-03:36, LMU by 5 1st-10:12. BYU led for 34:31. LMU led for 02:04. Game was tied for 03:25.

Off 2nd Fast T/O Chance Break 11 19 4 9 8 2 Points

Score tied - 6 times. Lead changed - 4 times.

Official Basketball Box Score -- Game Totals -- Final Statistics Saint Mary's vs BYU 02/12/15 7:05 pm at Provo, Utah, Marriott Center

Saint Mary's 60 • 18-6, 10-3 Total 3-Ptr

		· Iocai	. J-FU		Reboullus									
##	Player	FG-FGA	FG-FGA	FT-FTA	Off	Def	Tot	PF	TP	Α	TO	Blk	Stl	Min
00	Waldow,Brad *	6-12	0-0	5-10	2	3	5	3	17	3	3	1	0	28
03	Carter, Kerry *	4-12	1-5	2-2	0	1	1	2	11	1	4	0	0	31
22	Jackson, Garrett *	3-9	0-2	7-8	1	1	2	2	13	0	1	0	1	34
30	Simmons,Desmond *	0-2	0-0	0-0	2	3	5	3	0	0	0	0	0	22
41	Naar,Emmett *	1-3	0-1	0-0	0	1	1	1	2	1	2	0	0	24
05	Biebel,Jack	0-0	0-0	0-0	0	0	0	0	0	0	0	0	0	2
11	Pineau,Dane	2-2	0-0	0-0	3	5	8	1	4	1	0	1	2	23
13	Landale,Jock	1-1	0-0	3-3	0	1	1	1	5	0	3	0	0	8
20	Bright, Aaron	2-5	1-1	1-1	1	1	2	2	6	1	1	0	0	18
24	Hermanson, Calvin	0-2	0-2	0-0	0	0	0	4	0	0	0	0	1	7
25	Duffy,Treaven	1-1	0-0	0-0	0	0	0	1	2	0	1	0	2	3
	Team				0	1	1							
	Totals	20-49	2-11	18-24	9	17	26	20	60	7	15	2	6	200

Rehounds

FG % 1st Half: 11-26 42.3% 2nd half: 9-23 39.1% Game: 20-49 40.8% 3FG % 1st Half: 2-7 28.6% 2nd half: 0-4 0.0% Game: 2-11 18.2% FT% 1st Half: 6-7 85.7% 2nd half: 12-17 70.6% Game: 18-24 75.6%

Deadball Rebounds 2

BYU 82 • 19-8, 9-5

			Total	3-Ptr		Rel	oour	ıds							
##	Player		FG-FGA	GA FG-FGA FT-FTA		Off	Def	Tot	PF	TP	Α	TO	Blk	Stl	Min
01	FISCHER, Chase	*	4-9	4-8	2-4	2	2	4	0	14	1	1	0	2	30
03	HAWS, Tyler	*	6-13	2-4	1-1	1	3	4	4	15	2	0	0	0	19
05	COLLINSWORTH, Kyle	*	7-14	0-0	3-4	2	7	9	0	17	3	2	0	1	32
12	SHARP, Josh	*	2-3	0-0	4-4	5	1	6	4	8	5	0	1	1	25
44	KAUFUSI, Corbin	*	0-0	0-0	0-0	0	5	5	2	0	0	1	4	0	19
02	ELLIS, Jordan		0-0	0-0	0-0	0	0	0	0	0	0	0	0	0	2
10	ANDRUS, Ryan		1-2	0-1	0-0	0	1	1	3	2	0	0	1	2	14
15	TOOLSON, Jake		0-0	0-0	0-0	0	0	0	0	0	0	1	0	0	6
23	HALFORD, Skyler		7-12	1-4	2-2	0	0	0	1	17	5	2	0	2	25
24	BARTLEY IV, Frank		2-4	2-2	3-4	0	3	3	0	9	3	1	1	0	16
30	NIXON, Dalton		0-0	0-0	0-0	0	0	0	0	0	0	1	0	1	3
35	NEILSON, Isaac		0-1	0-0	0-0	0	0	0	0	0	0	1	0	0	2
41	WORTHINGTON, Luke		0-0	0-0	0-0	0	0	0	5	0	0	0	0	0	7
	Team					3	2	5							
	Totals		29-58	9-19	15-19	13	24	37	19	82	19	10	7	9	200

FG % 1st Half: 16-30 53.3% 2nd half: 13-28 46.4% Game: 29-58 50.0% 3FG % 1st Half: 6-10 60.0% 2nd half: 3-9 33.3% Game: 9-19 47.4% FT % 1st Half: 4-4 10.00 2nd half: 11-15 73.3% Game: 15-19 78.2%

Officials: Michael Reed, Michael Irving, Tommy Nunez Technical fouls: Saint Mary's-None. BYU-None. Attendance: 14317

Score by periods	1st	2nd	Total
Saint Mary's	30	30	60
BYU	42	40	82

Last FG - SMC 2nd-00:00, BYU 2nd-03:41. Largest lead - SMC None, BYU by 31 2nd-08:43. SMC led for 00:00. BYU led for 39:11. Game was tied for 00:46.

Off 2nd Fast T/O Chance Break Bench 12 11 2 17 21 21 10 28

Score tied - 1 time. Lead changed - 0 times.

BYU BASKETBALL SEASON STATS

THE STAT CREW SYSTEM BYU Combined Team Statistics (as of Feb 12, 2015) All games

RECORD:	OVERALL	HOME	AWAY	NEUTRAL
ALL GAMES	19-8	11-3	6-3	2-2
CONFERENCE	9-5	5-2	4-3	0-0
NON-CONFERENCE	10-3	6-1	2-0	2-2

					Total		3-Poir	nt	F-Thro	w		Rebou	ınds									
##	Player	gp-gs	min	avg	fg-fga	fg%	3fg-fga	3fg%	ft-fta	ft%	off	def	tot	avg	pf	dq	а	to	blk	stl	pts	avg
03	HAWS, Tyler	27-27	857	31.7	195-410	.476	43-116	.371	168-189	.889	37	82	119	4.4	36	0	65	46	7	25	601	22.3
20	WINDER, Anson	24-9	644	26.8	115-237	.485	40-108	.370	65-89	.730	12	77	89	3.7	52	0	45	28	6	32	335	14.0
01	FISCHER, Chase	26-25	711	27.3	116-266	.436	80-193	.415	38-49	.776	9	47	56	2.2	42	0	59	42	2	21	350	13.5
05	COLLINSWORTH, Kyl	25-25	759	30.4	117-244	.480	5-19	.263	90-123	.732	58	154	212	8.5	54	0	141	72	8	50	329	13.2
23	HALFORD, Skyler	26-4	443	17.0	59-129	.457	34-78	.436	50-57	.877	8	35	43	1.7	43	0	66	40	0	20	202	7.8
35	NEILSON, Isaac	27-5	273	10.1	35-75	.467	7-22	.318	19-28	.679	33	40	73	2.7	46	0	5	13	10	10	96	3.6
33	AUSTIN, Nate	10-10	197	19.7	9-18	.500	1-5	.200	11-14	.786	15	41	56	5.6	22	2	9	3	2	7	30	3.0
44	KAUFUSI, Corbin	26-5	384	14.8	22-43	.512	0-0	.000	28-50	.560	36	52	88	3.4	83	2	2	24	23	7	72	2.8
15	TOOLSON, Jake	22-0	188	8.5	20-49	.408	16-40	.400	2-2	1.000	3	31	34	1.5	16	0	12	6	0	7	58	2.6
30	NIXON, Dalton	24-2	258	10.8	19-45	.422	3-17	.176	13-13	1.000	12	33	45	1.9	31	1	21	11	4	4	54	2.3
41	WORTHINGTON, Luke	26-21	365	14.0	20-44	.455	0-0	.000	18-27	.667	20	26	46	1.8	75	3	5	14	1	9	58	2.2
24	BARTLEY IV, Frank	25-0	174	7.0	16-32	.500	4-13	.308	19-29	.655	5	34	39	1.6	13	0	27	16	5	8	55	2.2
12	SHARP, Josh	15-2	130	8.7	10-17	.588	1-3	.333	6-8	.750	16	13	29	1.9	17	0	11	4	4	6	27	1.8
10	ANDRUS, Ryan	13-0	80	6.2	7-14	.500	1-5	.200	6-8	.750	9	9	18	1.4	11	0	2	3	2	2	21	1.6
02	ELLIS, Jordan	12-0	37	3.1	1-2	.500	0-0	.000	0-2	.000	0	4	4	0.3	4	0	3	1	0	1	2	0.2
	Team										53	38	91		1			3				
	Total	27	5500		761-1625	.468	235-619	.380	533-688	.775	326	716	1042	38.6	546	8	473	326	74	209	2290	84.8
	Opponents	27	5500		685-1585	.432	166-523	.317	434-613	.708	285	627	912	33.8	577	12	383	373	94	179	1970	73.0

TEAM STATISTICS	BYU	OPP		Date	Opponent		Score	Att.
SCORING	2290	1970		11/14/14	LONG BEACH STATE	W	95-90	16778
Points per game	84.8	73.0		11/18/14	ARKANSAS-LITTLE ROCK	W	91-62	12469
Scoring margin	+11.9	-		11/19/14	SOUTHERN VIRGINIA	W	101-48	13099
FIELD GOALS-ATT	761-1625	685-1585		11-24-14	vs SAN DIEGO STATE	Lo2	87-92	2400
Field goal pct	.468	.432		11-25-14	vs Chaminade	W	121-85	2400
3 POINT FG-ATT	235-619	166-523		11-26-14	vs PURDUE	Lot	85-87	2400
3-point FG pct	.380	.317		11/29/14	EASTERN KENTUCKY	W	90-76	16770
3-pt FG made per game	8.7	6.1		12/02/14	at Utah State	W	91-81	10270
FREE THROWS-ATT	533-688	434-613		12/06/14	vs Hawaii	W	90-70	13623
Free throw pct	.775	.708		12/10/14	UTAH	L	61-65	20900
F-Throws made per game	19.7	16.1		12/13/14	at Weber State	W	76-60	10122
REBOUNDS	1042	912		12/20/14	STANFORD	W	79-77	13247
Rebounds per game	38.6	33.8		12/23/14	UMASS	Wot	77-71	15789
Rebounding margin	+4.8	-	*	12/27/14	GONZAGA	L	80-87	20900
ASSISTS	473	383	*	12/29/14	PORTLAND	W	97-88	17452
Assists per game	17.5	14.2	*	01/01/15	at Santa Clara	W	81-46	2375
TURNOVERS	326	373	*	01/03/15	at University of San Francisco	W	99-68	2585
Turnovers per game	12.1	13.8	*	01/08/15	PEPPERDINE	L	61-67	15852
Turnover margin	+1.7	-	*	01/10/15	LOYOLA MARYMOUNT	W	85-72	16912
Assist/turnover ratio	1.5	1.0	*	01/15/15	at Pacific	W	93-80	3626
STEALS	209	179	*	01/17/15	at Saint Mary's (CA)	L	77-82	3500
Steals per game	7.7	6.6	*	01/24/15	at San Diego	L	74-77	2463
BLOCKS	74	94	*	01/29/15	SAN FRANCISCO	W	78-74	12452
Blocks per game	2.7	3.5	*	01/31/15	SANTA CLARA	W	78-57	17771
ATTENDANCE	224708	61626	*	02/05/15	at Pepperdine	L	74-80	2630
Home games-Avg/Game	14-16051	9-4534	*	02/07/15	at Loyola Marymount	W	87-68	3232
Neutral site-Avg/Game	-	4-5206	*	02/12/15	SAINT MARY'S	W	82-60	14317

Score by Periods	1st	2nd	ОТ	OT2	Totals
BYU	1071 1	180	28	11	2290
Opponents	895 1	035	24	16	1970

^{* -} Conference game

BYU BASKETBALL CONFERENCE STATS

THE STAT CREW SYSTEM BYU Combined Team Statistics (as of Feb 12, 2015) Conference games

RECORD:	OVERALL	HOME	AWAY	NEUTRAL
ALL GAMES	9-5	5-2	4-3	0-0
CONFERENCE	9-5	5-2	4-3	0-0
NON-CONFERENCE	0-0	0-0	0-0	0-0

					Total		3-Point		3-Point F-Throw		Rebounds											
##	Player	gp-gs	min	avg	fg-fga	fg%	3fg-fga	3fg%	ft-fta	ft%	off	def	tot	avg	pf	dq	а	to	blk	stl	pts	avg
03	HAWS, Tyler	14-14	446	31.9	102-219	.466	17-53	.321	90-100	.900	22	41	63	4.5	17	0	33	22	2	16	311	22.2
20	WINDER, Anson	11-9	297	27.0	49-115	.426	17-55	.309	35-46	.761	3	30	33	3.0	21	0	20	14	2	16	150	13.6
01	FISCHER, Chase	13-12	336	25.8	57-127	.449	39-93	.419	20-25	.800	6	25	31	2.4	18	0	25	18	1	8	173	13.3
05	COLLINSWORTH, Kyl	13-13	402	30.9	63-127	.496	1-8	.125	45-61	.738	33	88	121	9.3	24	0	77	28	3	22	172	13.2
23	HALFORD, Skyler	14-3	287	20.5	44-86	.512	27-56	.482	32-39	.821	4	22	26	1.9	26	0	39	24	0	13	147	10.5
24	BARTLEY IV, Frank	13-0	93	7.2	9-18	.500	4-8	.500	13-19	.684	1	20	21	1.6	8	0	10	8	3	3	35	2.7
15	TOOLSON, Jake	13-0	118	9.1	11-29	.379	8-25	.320	2-2	1.000	1	16	17	1.3	11	0	5	4	0	2	32	2.5
44	KAUFUSI, Corbin	14-5	242	17.3	10-20	.500	0-0	.000	11-21	.524	19	34	53	3.8	52	2	1	11	17	2	31	2.2
12	SHARP, Josh	7-2	75	10.7	5-10	.500	1-3	.333	4-4	1.000	10	9	19	2.7	8	0	9	3	2	3	15	2.1
10	ANDRUS, Ryan	9-0	59	6.6	6-11	.545	1-4	.250	5-6	.833	7	6	13	1.4	10	0	1	2	2	2	18	2.0
30	NIXON, Dalton	13-2	166	12.8	7-17	.412	1-8	.125	10-10	1.000	5	19	24	1.8	18	1	12	8	3	2	25	1.9
35	NEILSON, Isaac	14-1	107	7.6	9-19	.474	0-3	.000	5-8	.625	13	16	29	2.1	23	0	1	6	2	3	23	1.6
41	WORTHINGTON, Luke	13-9	157	12.1	4-9	.444	0-0	.000	6-8	.750	5	10	15	1.2	39	2	2	3	0	2	14	1.1
02	ELLIS, Jordan	7-0	15	2.1	0-1	.000	0-0	.000	0-2	.000	0	2	2	0.3	3	0	1	0	0	1	0	0.0
	Team										28	24	52		1			2				
	Total	14	2800		376-808	.465	116-316	.367	278-351	.792	157	362	519	37.1	279	5	236	153	37	95	1146	81.9
	Opponents	14	2800		352-808	.436	82-272	.301	220-312	.705	151	318	469	33.5	297	8	213	169	42	86	1006	71.9

TEAM STATISTICS	BYU	OPP
SCORING	1146	1006
Points per game	81.9	71.9
Scoring margin	+10.0	-
FIELD GOALS-ATT	376-808	352-808
Field goal pct	.465	.436
3 POINT FG-ATT	116-316	82-272
3-point FG pct	.367	.301
3-pt FG made per game	8.3	5.9
FREE THROWS-ATT	278-351	220-312
Free throw pct	.792	.705
F-Throws made per game	19.9	15.7
REBOUNDS	519	469
Rebounds per game	37.1	33.5
Rebounding margin	+3.6	-
ASSISTS	236	213
Assists per game	16.9	15.2
TURNOVERS	153	169
Turnovers per game	10.9	12.1
Turnover margin	+1.1	-
Assist/turnover ratio	1.5	1.3
STEALS	95	86
Steals per game	6.8	6.1
BLOCKS	37	42
Blocks per game	2.6	3.0
ATTENDANCE	115656	20411
Home games-Avg/Game	7-16522	7-2916
Neutral site-Avg/Game	-	0-0

Score by Periods	1st	2nd	Totals
BYU	567	579	1146
Opponents	462	544	1006

	Date	Opponent		Score	Att.
*	12/27/14	GONZAGA	L	80-87	20900
*	12/29/14	PORTLAND	W	97-88	17452
*	01/01/15	at Santa Clara	W	81-46	2375
*	01/03/15	at University of San Francisco	W	99-68	2585
*	01/08/15	PEPPERDINE	L	61-67	15852
*	01/10/15	LOYOLA MARYMOUNT	W	85-72	16912
*	01/15/15	at Pacific	W	93-80	3626
*	01/17/15	at Saint Mary's (CA)	L	77-82	3500
*	01/24/15	at San Diego	L	74-77	2463
*	01/29/15	SAN FRANCISCO	W	78-74	12452
*	01/31/15	SANTA CLARA	W	78-57	17771
*	02/05/15	at Pepperdine	L	74-80	2630
*	02/07/15	at Loyola Marymount	W	87-68	3232
*	02/12/15	SAINT MARY'S	W	82-60	14317

^{* -} Conference game

BYU BASKETBALL CAREER STATS VS. PACIFIC

Individual Career History vs Pacific

Season gp-gs min/avg fg-fga pct fg-fga pct ft-fta pct off def tot avg pf fo ast to blk stl pts 2014-15 1-0 7/7.0 2-2 1.000 1-1 1.000 0-0 .000 0	5 5.0 5 5.0 oring
2014-15	5 5.0 bring s avg 9 4.5 9 4.5 bring s avg 1 0.5
TOTAL 1-0 7/7.0 2-2 1.000 1-1 1.000 0-0 0.00 0 0 0 0 0 0 0 0	5 5.0 pring s avg 9 4.5 9 4.5 pring s avg 1 0.5
Total 3-Point F-Throws Rebounds Rebounds Season gp-gs min/avg fg-fga pct fg-fga pct ft-fta pct off def tot avg pf fo ast to blk stl pts 2013-14 2-2 54/27.0 3-4 .750 0-0 .000 3-4 .750 6 9 15 7.5 8 0 1 2 3 2 3 2 54/27.0 3-4 .750 0-0 .000 3-4 .750 6 9 15 7.5 8 0 1 2 3 2 3 2 3 3 3 3 3	oring s avg 9 4.5 9 4.5 oring s avg 1 0.5
Season gp-gs min/avg fg-fga pct fg-fga pct fft-fta pct off def tot avg pf fo ast to blk stl pts 2013-14 2-2 54/27.0 3-4 .750 0-0 .000 3-4 .750 6 9 15 7.5 8 0 1 2 3 2 9 TOTAL 2-2 54/27.0 3-4 .750 0-0 .000 3-4 .750 6 9 15 7.5 8 0 1 2 3 2 9 TOTAL 2-2 54/27.0 3-4 .750 0-0 .000 3-4 .750 6 9 15 7.5 8 0 1 2 3 2 9	s avg 9 4.5 9 4.5 oring s avg 1 0.5
Season gp-gs min/avg fg-fga pct fg-fga pct ft-fta pct off def tot avg pf fo ast to blk stl pts 2013-14 2-2 54/27.0 3-4 .750 0-0 .000 3-4 .750 6 9 15 7.5 8 0 1 2 3 2 9 TOTAL 2-2 54/27.0 3-4 .750 0-0 .000 3-4 .750 6 9 15 7.5 8 0 1 2 3 2 9	s avg 9 4.5 9 4.5 oring s avg 1 0.5
2013-14 2-2 54/27.0	9 4.5 9 4.5 oring s avg 1 0.5
TOTAL 2-2 54/27.0 3-4 .750 0-0 .000 3-4 .750 6 9 15 7.5 8 0 1 2 3 2 9	9 4.5 oring s avg 1 0.5
	oring s avg 1 0.5
BARTLEY IV. Frank	s avg 1 0.5
	s avg 1 0.5
Total 3-Point F-Throws Rebounds Sco	1 0.5
	U.U
	1 0.3
COLLINSWORTH, Kyle	
	oring
	s avg 0 10.0
2013-14 2-2 64/32.0 7-17 .412 0-0 .000 6-10 .600 3 10 13 6.5 5 0 10 4 0 5 2014-15 1-1 38/38.0 6-10 .600 0-1 .000 5-6 .833 3 8 11 11.0 1 0 11 2 1 3 17	
	7 12.3
ELLIS, Jordan	
Total 3-Point F-Throws Rebounds Sco	oring
Season gp-gs min/avg fg-fga pct fg-fga pct ft-fta pct off def tot avg pf fo ast to blk stl pt:	_
	0.0
TOTAL 1-0 1/1.0 0-0 .000 0-0 .000 0-2 .000 0 1 1 1.0 0 0 0 0 0 0 0	0.0
FISCHER, Chase	
Total 3-Point F-Throws Rebounds Sco	oring
Season gp-gs min/avg fg-fga pct fg-fga pct ft-fta pct off def tot avg pf fo ast to blk stl pt	
2014-15 1-1 23/23.0 6-11 .545 5-9 .556 1-2 .500 0 2 2 2.0 3 0 1 2 0 0 18 TOTAL	8 18.0 8 18.0
HALFORD, Skyler	
Included the second sec	
Total 3-Point F-Throws Rebounds Sco	oring
	s avg
	4 12.0
	5 15.0 9 13.0
	, 10.0
HAWS, Tyler	
	oring
	s avg
	8 29.0 6 26.0
	4 28.0

BYU BASKETBALL CAREER STATS VS. PACIFIC

Individual Career History vs Pacific

	KAUFUSI, Corbin																			
		1	Total		3-Point		F-Throws	F-Throws Rebounds		1							Scoring			
Season	gp-gs	min/avg	fg-fga	pct	fg-fga	pct	ft-fta	pct	off	def	tot	avg	pf	fo	ast	to	blk	stl	pts	avg
2014-15 TOTAL	1-0 1-0	7/7.0 7/7.0	0-0 0-0	.000	0-0 0-0	.000		1.000 1.000	0	1 1	1 1	1.0 1.0	4 4	0	0	2 2	0	0	2 2	2.0 2.0
		NEILSON, Isaac																		
		1	Total	ĺ	3-Point	- 1	F-Throws			Rebo	unds	ĺ							Scorii	ng
Season	gp-gs	min/avg	fg-fga	pct	fg-fga	pct	ft-fta	pct	off	def	tot	avg	pf	fo	ast	to	blk	stl	pts	avg
2014-15	1-0	17/17.0	1-1	1.000	0-0	.000		1.000	0	3	3	3.0	4	0	0	1	1	0	4	4.0
TOTAL	1-0	17/17.0	1-1	1.000	0-0	.000	2-2	1.000	0	3	3	3.0	4	0	0	1	1	0	4 4.0	
NIXON, Dalton																				
			Total		3-Point		F-Throws	s		Rebo	unds								Scori	ng
Season	gp-gs	min/avg	fg-fga	pct	fg-fga	pct	ft-fta	pct	off	def	tot	avg	pf	fo	ast	to	blk	stl	pts	avg
2014-15 TOTAL	1-0 1-0	21/21.0 21/21.0	1-2 1-2	.500 .500	0-0 0-0	.000		1.000 1.000	1	2 2	3 3	3.0 3.0	3 3	0 0	0 0	1 1	1	0	4 4	4.0 4.0
SHARP, Josh																				
		1	Total	1	3-Point	1	F-Throws	s		Rebo	unds								Scorii	ng
Season	gp-gs	min/avg	fg-fga	pct	fg-fga	pct	ft-fta	pct	off	def	tot	avg	pf	fo	ast	to	blk	stl	pts	avg
2013-14	2-0	28/14.0	0-0	.000	0-0	.000	0-1	.000	5	2	7	3.5	3	0	2	0	0	1	0	0.0
2014-15	1-0	2/2.0	1-1	1.000	0-0	.000	0-0	.000	1	1	2	2.0	0	0	0	0	1	0	2	2.0
TOTAL	3-0 30/10.0 1-1 1.000 0-0 .000 0-1 .000 6 3					9	3.0	3	0	2	0	1	1	2	0.7					
							TOOLSON	l, Jake												
		.,	Total		3-Point		F-Throws	Rebounds				_						Scori	-	
Season	gp-gs	min/avg	fg-fga	pct	fg-fga	pct	ft-fta	pct	off	def	tot	avg	pf 1	fo	ast	to_	blk	stl	pts	avg
2014-15 TOTAL	1-0 1-0	11/11.0 11/11.0	0-2 0-2	.000	0-2 0-2	.000	0-0 0-0	.000	0	1 1	1 1	1.0 1.0	1 1	0	1 1	1 1	0	0	0	0.0
						1	WINDER,	Anson												
			Total		3-Point		F-Throws	s	Rebounds										Scori	ng
Season	gp-gs	min/avg	fg-fga	pct	fg-fga	pct	ft-fta	pct	off	def	tot	avg	pf	fo	ast	to	blk	stl	pts	avg
2013-14	2-0	15/7.5	1-2	.500	0-0	.000	1-2	.500	0	3	3	1.5	1	0	1	2	0	0	3	1.5
TOTAL	2-0	15/7.5	1-2	.500	0-0	.000		.500	0	3	3	1.5	1	0	1	2	0	0	3	1.5
WORTHINGTON, Luke																				
Saacan	an an	min/ava	Total	nat	3-Point	nat		F-Throws		Rebounds		27.40	p.f	fa	204	t a	ЫĿ	641	Scori	-
Season 2013-14	gp-gs 2-0	min/avg 16/8.0	fg-fga 0-1	.000	fg-fga 0-0	.000	ft-fta 0-2	.000	off 1	def 2	<u>tot</u> 3	avg 1.5	pf 6	fo 0	ast 0	to 1	blk 0	stl 1	pts 0	avg 0.0
2013-14	2-0 1-1	9/9.0	0-0	.000	0-0	.000	0-2	.000	0	1	3 1	1.0	4	0	1	0	0	1	0	0.0
TOTAL	3-1	25/8.3	0-1	.000	0-0	.000	0-2	.000	1	3	4	1.3	10	0	1	1	0	2	0	0.0