Kyle Chilton, BYU Athletic Communications | O: (801) 422-4909 | C: (801) 372-2080 | kyle\_chilton@byu.edu | 30 Smith Fieldhouse • Provo, UT • 84602

#### BYU 2014-15 SCHEDULE 029 Wed Cougar Tipoff N1 Sat Colorado School of Mines (Exh)BYUtv W. 82-64 Sat Seattle Pacific (Exh) BYUtv W. 75-44 N8 N14 Fri Long Beach State BYUtv W, 95-90 BYUtv W. 91-62 N18 Tue Arkansas-Little Rock\* N19 Wed Southern Virginia BYUtv W, 101-48 Mon vs. No. 15 San Diego State\* ESPN2 L, 87-92 (20T) N24 N25 Tue vs. Chaminade\* ESPN2 W, 121-85 N26 Wed vs. Purdue\* ESPN2 L, 85-87 (OT) N29 Sat BYUtv W. 90-76 Eastern Kentucky D2 Tue at Utah State CBS SN W, 91-81 D6 Sat vs Hawai`i# **BYI Itv** W 90-70 D10 Wed No. 13 Utah **ESPNU** L, 61-65 at Weber State K.177 D13 Sat W 76-60 Stanford ESPNU W, 79-77 D20 Sat HMass BYLltv W 77-71 (OT) D23 Tue D27 Sat No. 8 Gonzaga ESPN2 L, 80-87 D29 Mon Portland BYUtv W, 97-88 <u>J1</u> Thu at Santa Clara BYUtv 2 p.m. J3 Sat at San Francisco CSN Bay Area 8 p.m. **ESPNU** J8 Thu Pepperdine 9 p.m. J10 Sat Loyola Marymount BYUtv 7 p.m. J15 Thu at Pacific **ESPNII** 8 p.m. J17 Sat at Saint Mary's ESPN2 8 p.m. J24 Sat at San Diego TWC/Root/CSN CA 1 p.m. J29 Thu San Francisco **ESPNU** 9 n.m. J31 Sat Santa Clara **BYUtv** 7 p.m. TWC F5 at Pepperdine 8 p.m. Thu F7 Sat at Loyola Marymount TWC/Root/CSN CA 1 p.m. ESPN or ESPN2 7 p.m. F12 Thu Saint Mary's F14 Sat Pacific **BYUtv** 7 p.m. F19 **ESPNU** Thu San Diego 8 p.m. F26 Thu at Portland Root 7 p.m. ESPN or ESPN 2 F28 Sat at Gonzaga TBA

^ Exhibition

\* EA SPORTS Maui Invitational # at EnergySolutions Arena All times local to site

#### **SOCIAL MEDIA**



Website: www.BYUcougars.com Facebook: /BYUbasketball | /BYUcougars Twitter: @BYUbasketball | @BYUcougars Instagram: BYUcougars Vine: BYUcougars Hashtag: #BYUhoops



# Santa Clara (6-7, 1-1 WCC) BRONCOS

Head CoachKerry Keating
Alma Mater Seton Hall, 1993
Division I Career Record 120-128 (8th)
Record at Santa Clara Same

#### GAME INFORMATION

TVBYUtv	
TV Talent Dave McCann (play-by-play)	
Blaine Fowler (analyst)	
Live Video BYUtvSports.com	
RadioCougar IMG Sports Network	
KSL 102.7 FM / 1160 AM	
Radio Talent Greg Wrubell (play-by-play)	
Live Stats BYUcougars.com	

#### SERIES INFORMATION

Series Record	BYU leads 21-5
Last Meeting	BYU won 89-76, 2/6/14
H/A/N	12-2/8-3/1-0



# BYU (11-4, 1-1 WCC) **COUGARS**

Head Coach
Alma Mater Houston, 1983
Division I Career Record 243-82 (10th)
Record at BYU Same

#### **BYU STORYLINES**

- BYU is 11-4 in Dave Rose's 10th season. Rose is BYU's all-time leader in winning percentage at 74.8 percent and second in career wins at 243. He has led the Cougars to nine-straight 20-win seasons and nine-straight postseason appearances (7 NCAA tournament appearances and 2 NITs).
- Tyler Haws, the 2013-14 West Coast Conference Player of the Year, has been named preseason All-WCC and to the Wooden Award and Naismith Trophy preseason Top 50. He was sixth in the nation and led the league in scoring last season and is currently first in the WCC and seventh nationally in scoring at 22.1 ppg.
- Kyle Collinsworth has become a double-double machine in December, posting five double-doubles in seven games. Two of those double-doubles have been triple-doubles against Hawai'i and Gonzaga.

# BYU'S PROJECTED STARTING LINEUP (BASED NO PREVIOUS GAME)



#5 | Kyle Collinsworth
Guard
6-6 | 210 | Jr.
Provo, Utah
Provo HS

GP/GS MPG Pts
14/14 30.0 13.6

Last Game: Tied his season assists, 2 blocks and 2 steals
Notes: Preseason All-WCC ...
doubles, two triple-doubles or



#1 | Chase Fischer Guard 6-3 | 195 | Jr. Ripley, West Virginia Wake Forest



Guard 6-5 | 195 | Sr. Alpine, Utah Lone Peak HS #20 | Anson Winder

#3 | Tyler Haws



Guard 6-3 | 190 | Sr. Las Vegas, Nevada Bishop Gorman HS



Bishop Gorman HS
#41 | Luke Worthington
Forward

6-10 | 235 | So. Mequon, Wisconsin Homestead HS 
 GP/GS
 MPG
 Pts
 Reb
 Ast
 Stl
 FG%
 3PT%
 FT%

 14/14
 30.0
 13.6
 7.8
 5.6
 2.2
 .478
 .385
 .718

 Last Game: Tied his season high with 21 points against Portland and added 8 boards, 4

assists, 2 blocks and 2 steals

Notes: Preseason All-WCC ... named WCC Player of the Week on Dec. 8 ... has five double-doubles, two triple-doubles on the season ... top 40 in the nation in steals and assists

doubled, two diplo doubled on the boddon top to in the hadon in blodde and double									
GP/GS	MPG	Pts	Reb	Ast	Stl	FG%	3PT%	FT%	
15/15	28.1	13.4	2.0	2.5	1.0	.431	.404	.781	

 $\textbf{Last Game:} \ \text{Hit 5 of 7 from the field, 2 of 3 from three and 4 of 4 from the free throw line for 16 points and added 3 rebounds, 2 assists and 2 steals vs. Portland$ 

**Notes:** Has scored in double figures 10 times this season ... hit 15 threes in Maui, including a BYU record 10 against Chaminade ... leads the team with 44 made threes

GP/GS	MPG	Pts	Reb	Ast	Stl	FG%	3PT%	FT%
15/15	31.9	22.1	4.3	2.6	0.7	.471	.380	.887

Last Game: Scored 24 points, tied his career high with 6 assists and added 5 rebounds and 2 steals vs. Portland

**Notes:** First in the WCC, seventh in the nation in scoring ... has 3 30-point games this season ... has scored 20-plus points nine times

GP/GS	MPG	Pts	Reb	Ast	Stl	FG%	3PT%	FT%
15/1	27.4	14.9	4.1	1.9	1.3	.540	.410	.725

**Last Game:** In his first start of the season, hit 10 of 14 from the field and 2 of 4 from three for 22 points against Portland ... also had 2 boards, 3 assists and 2 steals

**Notes:** Has scored in double figures 13 times and reached 20 points twice ... second on the team in scoring and steals

GP/GS	MPG	Pts	Reb	Ast	Stl	FG%	3PT%	FT%
15/14	16.2	3.1	2.3	0.2	0.5	.421	.000	.667

Last Game: Had 2 rebounds vs. Portland

**Notes:** Has started 14 of BYU's 15 games this season after starting three games in 2013-14  $\dots$  has hit 9 of his last 10 from the free throw line

O	HE THE BAN RE	NCH							
No.	Name	Pos.	Ht.	Wt.	Yr.	Pts.	Reb.	Hometown (Previous School)	Notes
2	Jordan Ellis	G	6-1	180	Jr.	0.4	0.4	Medford, Ore. (Portland State)	Did not play vs. Portland
10	Ryan Andrus	F	6-11	215	Fr.	0.8	1.3	American Fork, Utah (American Fork HS)	Did not play vs. Portland
12	Josh Sharp	F	6-7	190	Sr.	1.5	1.3	Highland, Utah (Utah)	Did not play vs. Portland
15	Jake Toolson	G	6-5	215	Fr.	2.6	2.0	Gilbert, Ariz. (Highland HS)	Had 2 rebounds vs. Portland
23	Skyler Halford	G	6-1	175	Sr.	5.4	2.4 (apg)	Orem, Utah (SLCC)	Totaled 12 points, 5 boards, 6 assists and 1 steal vs. Portland
24	Frank Bartley IV	G	6-3	200	So.	1.9	1.5	Baton Rouge, La. (Future College Prep)	Saw limited action vs. Portland
30	Dalton Nixon	F	6-7	215	Fr.	2.4	1.8	Orem, Utah (Orem HS)	Played 4 minutes vs. Portland
33	Nate Austin	F	6-11	230	Sr.	3.0	5.6	Alpine, Utah (Lone Peak HS)	Out with a torn right hamstring
35	Isaac Neilson	С	6-11	225	Fr.	4.9	3.0	Mission Viejo, Calif. (Mission Viejo HS)	Played 2 minutes vs. Portland
44	Corbin Kaufusi	С	6-10	245	Fr.	3.4	3.2	Provo, Utah (Timpview HS)	Had 2 points, 5 boards and 1 assist vs. Portland
15 23 24 30 33 35	Jake Toolson Skyler Halford Frank Bartley IV Dalton Nixon Nate Austin Isaac Neilson	G G F F	6-5 6-1 6-3 6-7 6-11 6-11	215 175 200 215 230 225	Fr. Sr. So. Fr. Sr. Fr.	2.6 5.4 1.9 2.4 3.0 4.9	2.0 2.4 (apg) 1.5 1.8 5.6 3.0	Gilbert, Ariz. (Highland HS) Orem, Utah (SLCC) Baton Rouge, La. (Future College Prep) Orem, Utah (Orem HS) Alpine, Utah (Lone Peak HS) Mission Viejo, Calif. (Mission Viejo HS)	Had 2 rebounds vs. Portland Totaled 12 points, 5 boards, 6 assists and 1 steal vs. Portland Saw limited action vs. Portland Played 4 minutes vs. Portland Out with a torn right hamstring Played 2 minutes vs. Portland

BYU BASKETBALL DAVE ROSE

#### **CAREER HIGHLIGHTS**

- 243-82 overall record (second all-time at BYU in wins) for a BYU record .748 winning percentage
- · Currently 10th among active coaches in the NCAA in career winning percentage (as of Dec. 21, 2014)
- · Reached 200 career victories in his 259th game as a head coach, 15th fastest in NCAA history
- · With 232 victories through nine seasons is fifth all-time for best career starts by wins in NCAA history
- · With 209 victories through first eight seasons is fourth all-time for best career starts by wins in NCAA history
- With 185 victories through first seven seasons is fourth all-time for best career starts by wins in NCAA history
  With 159 victories through first six seasons is tied for third all-time for best career starts by wins in NCAA history
- With 139 victories through first six seasons is sized for third all-time for best career starts by wins in NCAA history
   With 127 victories through five seasons is sixth all-time for best career starts by wins in NCAA history
- Streak of nine-consecutive 20-win seasons is tied for 20th all-time in NCAA history and tied for the 10th
- Streak of nine-consecutive 20-win seasons is fied for 20th all-time in NCAA history and fied for the 10th longest current streak
- · Four Mountain West Conference regular season titles, a BYU and MWC record
- Three-time MWC Coach of the Year (2006, 2007, 2011)
- Two-time USBWA District VIII Coach of the Year (2006, 2011)
- · Naismith Coach of the Year Finalist in 2011
- · Honorable Mention for National Coach of the Year by Scout.com (2006)
- Seven trips to the NCAA tournament (a BYU record), including six-consecutive trips from 2007 to 2012 (a BYU record)
- Six-consecutive 25-win seasons (2006-11), and nine-consecutive 20-win seasons, both BYU records
- Holds top two spots for wins in a season in BYU history with 32 in 2010-11 and 30 in 2009-10
- · Only BYU coach to win at least 20 games in each of his first nine seasons
- · Took BYU to the Sweet 16 in 2011 for the first time since 1981
- · Coached Jimmer Fredette, the 2011 Consensus National Player of the Year
- Inducted into the Dixie State Athletics Hall of Fame on Sept. 14, 2013

#### **COACHING EXPERIENCE**

- BYU Head Coach (2005-present)
- BYU Associate Head Coach (2000-2005)
- BYU Assistant Coach (1997-2000)
- Dixie State Head Coach (1990-1997)
- Dixie State Assistant Coach (1987-1990)
- Assistant coach at Pine View High School (1986-87)
- · Head coach at Millard High School (1983-86)

#### **SERVICE**

- · A member of the National Coaches vs. Cancer Council
- · Assisting with the Hope Lodge, a facility to be constructed in Salt Lake City to house families of cancer patients
- NABC Game Pillar Award for Service in 2008
- 63rd recipient of the Dale Rex Memorial Award
- Honorary Chair of the Children with Cancer Christmas Foundation
- Was the first coach in the state of Utah to participate in the American Cancer Society's nationwide Coaches vs. Cancer campaign
- Lobbied before Congress for more funding for cancer research in September 2010

# **EDUCATION**

• Houston (1983, B.A.)

#### **PLAYING CAREER**

- Played baseball and basketball at Dixie State College
- Played for Houston from 1980-83 (played in 1980-81 and 82-83, redshirted in 1981-82)
- Co-Captain on the famous "Phi-Slamma Jamma" team that featured Hakeem (then Akeem) Olajuwon and Clyde Drexler
- Helped Houston achieve a No. 1 ranking and reach the national championship game in 1983


# **MISSION**

• Manchester England (1977-79)

#### PERSONAL/FAMILY

- · Wife: Chervl
- · Children: Daughter Chanell and husband Brock Reichner, son Garrett and wife Brooke, daughter Taylor
- · Dave and Cheryl Rose have seven grandchildren

ROSE'	ROSE'S BYU COACHING LEDGER											
Season	Overall	Pct.	Home	Pct.	Away	Pct.	Neutral	Pct.	Conf.	Pct.	Tourney	NCAA/NIT
05-06	20-9	.690	14-1	.933	5-7	.417	1-2	.500	12-4	.750	0-1	0-1 NIT
06-07	25-9	.735	17-0	1.000	6-7	.462	2-2	.500	13-3	.813	2-1	0-1 NCAA
07-08	27-8	.771	16-0	1.000	9-3	.615	3-3	.500	14-2	.875	2-1	0-1 NCAA
08-09	25-8	.758	14-2	.875	8-5	.750	2-3	.400	12-4	.750	1-1	0-1 NCAA
09-10	30-6	.833	15-1	.938	10-4	.714	5-1	.833	13-3	.813	1-1	1-1 NCAA
10-11	32-5	.865	13-1	.929	10-1	.909	9-3	.750	14-2	.875	2-1	2-1 NCAA
11-12	26-9	.743	13-3	.813	8-3	.727	5-3	.625	12-4	.750	1-1	1-1 NCAA
12-13	24-12	.667	15-3	.833	7-5	.583	2-4	.333	10-6	.625	0-1	3-1 NIT
13-14	23-12	.657	14-1	.933	5-8	.385	4-3	.571	13-5	.722	2-1	0-1 NCAA
14-15	11-4	.733	7-2	.778	2-0	1.000	2-2	.500	1-1	.500	0-0	0-0
Totals	243-82	.748	138-14	.908	70-43	.619	35-25	.583	114-34	.770	11-9	7-9



# TOP CAREER START BASED ON CURRENT NUMBER OF YEARS (THROUGH 2013-14)

			,	
Coach, School	Yrs.	W	L	Pct.
Brad Underwood, Stephen F. Austin	1	32	3	.914
Kevin Ollie, UConn	2	52	18	.743
Steve Prohm, Murray State	3	75	23	.765
Fred Hoiberg, Iowa State	4	90	47	.657
Andy Toole, Robert Morris	4	90	50	.643
Shaka Smart, VCU	5	137	46	.749
John Groce, Illinois	6	128	84	.604
Buzz Williams, Virginia Tech	7	153	86	.640
Tim Cluess, Iona	8	190	68	.736
Dave Rose, BYU	9	232	78	.748
Sean Miller, Arizona	10	249	95	.724
Jamie Dixon, Pittsburgh	11	288	96	.750
Mike Anderson, Arkansas	12	259	137	.654
Randy Bennett, Saint Mary's	13	286	137	.676
Thad Matta, Ohio State	14	377	114	.768
Mark Few, Gonzaga	15	403	100	.801

BEST CAREER STA	ARTS BY WI	NS, 9	SEAS	ONS
Coach, School	Date	W	L	Pct.
Roy Williams, Kansas	1989-97	247	58	.810
Everett Case, NC State	1947-55	241	56	.811
Jamie Dixon, Pittsburgh	2004-12	238	77	.756
Mark Few, Gonzaga	2000-08	236	60	.797
Dave Rose, BYU	2006-14	232	78	.748
Thad Matta, Butler, Xavier, OSU	2001-09	229	77	.748
Denny Crum, Louisville	1972-80	219	55	.799
Jerry Tarkanian, LBSU, UNLV	1969-76	218	33	.869
Sean Miller, Xavier, Arizona	2005-13	216	90	.706
Bruce Weber, S. III., Illinois	1999-07	215	82	.724

RO	SE'S MIL	ESTONE VICTO	DRIES	
Win	Date	Opponent	Score	Record
25	12/06/06	San Jose State	81-69	25-11 (.694)
50	11/23/07	vs. No. 6 Louisville	78-76	50-18 (.735)
75	11/20/08	North Florida	74-41	75-26 (.743)
100	11/20/09	at Hawaii	83-65	100-34 (.746)
125	03/06/10	at TCU	107-77	125-38 (.767)
150	02/09/11	at Air Force	90-52	150-42 (.781)
175	01/16/12	at San Diego	82-63	175-49 (.781)
200	01/19/13	San Diego	74-57	200-59 (.772)
225	02/06/14	Santa Clara	89-76	225-75 (.750)

BYU BASKETBALL NOTES

#### **BYU VS. SANTA CLARA**

Overall Series Record: BYU leads 21-5

BYU Record in Provo: 12-2 BYU Record at Santa Clara: 8-3 BYU Record at Neutral Sites: 1-0 BYU Record Under Dave Rose: 6-0

#### Last 10 games vs. Santa Clara

12-30-86	at Santa Clara	77-66	W
12-30-94	vs. Santa Clara	76-55	W
12-30-03	at Santa Clara	68-66	W
12-31-04	Santa Clara	87-74	W
1-14-12	Santa Clara	95-78	W
2-18-12	at Santa Clara	82-67	W
1-12-13	at Santa Clara	82-64	W
2-2-13	Santa Clara	96-79	W
1-18-14	at Santa Clara	91-81	W
2-6-14	Santa Clara	89-76	W

#### Santa Clara's projected starting lineup

No.	Name	Ht.	Pos.	Ppg	Rpg
22	Matt Hubbard	6-9	F	7.8	5.1
43	Nate Kratch	6-6	F	3.8	3.9
3	Brandon Clark	6-0	G	16.2	3.8
20	Denzel Johnson	6-4	G	8.2	3.4
23	Jared Brownridge	6-2	G	15.2	3.3

#### Santa Clara's last game

W, 57-40 at Pacific, 12/29/14

BYU	CATEGORY	SCU
11-4, 1-1	W-L	6-7, 1-1
7-3	Last 10	4-6
4-1	Last 5	2-3
88.1	PPG	72.2
75.9	Opp PPG	63.3
+12.1	Margin	+8.8
.469	FG%	.452
.436	FG% Def	.408
.381	3FG%	.386
8.9	3FG/Game	7.0
.345	Opp 3FG%	.292
.767	FT%	.743
39.5	RPG	38.3
34.6	Opp RPG	30.2
+4.9	Margin	+8.1
18.1	Assist/Game	15.3
12.9	TO/Game	12.8
15.1	Opp TO/Game	12.3
+2.3	Margin	-0.5
8.5	Steals/Game	6.7
2.6	Blocks/Game	4.3

#### BY THE NUMBERS

- **1** Kyle Collinsworth is the only player in the country in the top 100 in rebounds (88th), assists (31st) and steals (40th).
- Tyler Haws is the only player in BYU history to surpass 1,700, 1,800 or 1,900 career points during his junior season. The previous record holder for points through a junior season by a Cougar was Danny Ainge, who scored 1,685 in his first three years at BYU. Haws and Ainge are the only Cougars to reach 1,000 career points as sophomores.
- The number of triple-doubles by Kyle Collinsworth this season, the most by a single player in BYU history and the most by anyone in the country this season. He had 19 points, 12 boards and 10 assists against Hawai'i and 13 points, 10 boards and 10 assists vs. Gonzaga. Collinsworth is the first player in the NCAA since the 2010-11 season with two triple-doubles. Three players had two triple-doubles that season.
- The number of conference players of the year for BYU since Dave Rose became head coach in 2005. Keena Young (2007), Lee Cummard (2008) and Jimmer Fredette (2011) all earned Mountain West Conference Player of the Year honors. Tyler Haws became BYU's first West Coast Conference Player of the Year in 2014.
- The number of triple-doubles recorded in BYU history, with the last two belonging to Kyle Collinsworth. The last Cougar before Collinsworth to record a triple-double was Michael Smith on Feb. 13, 1988. Fred Roberts, Danny Ainge and Kresimir Cosic also recorded triple-doubles.
- The number of players who scored in double figures vs. Southern Virginia on Nov. 19, a 101-48 BYU win. Jake Toolson led the way with 15 points, Tyler Haws and Isaac Neilson added 13 apiece, Luke Worthington had 12 and Chase Fischer, Anson Winder and Dalton Nixon each had 10. It was the first time since Jan. 25, 1975 and only the second time in program history that seven players reached double digits. That night, Grig Clawson (16), Jay Cheesman (13), Mark Handy (12), Troy Jones (12), Brian Frishman (10), Greg Snow (10) and Veryl Law (10) led the Cougars to a 96-78 win at New Mexico.
- The number of times a player in the West Coast Conference has scored 35 points or more in a single game since BYU joined the league in 2011. Six of the eight instances have been achieved by Tyler Haws: 42 vs. Virginia Tech on 12/29/12, 37 vs. Washington on 3/19/13, 35 vs. Pepperdine on 1/9/14, 48 at Portland on 1/23/14, 38 vs. Pacific on 1/30/14 and 35 at Utah State on 12/2/14. The other two players to reach 35 are Stephen Holt of Saint Mary's (35 on 2/22/14) and Jared Brownridge of Santa Clara (38 on 3/1/14).
- The number of career games for Tyler Haws shooting 100 percent from the free throw line with a minimum of 10 attempts, a BYU record. He hit 10 of 10 at Wyoming on Feb. 20, 2010, 12 of 12 vs. Cal State Northridge on Nov. 24, 2012, 10 of 10 vs. Utah on Dec. 8, 2012, 10 of 10 at Weber State on Dec. 15, 2012, 14 of 14 at Loyola Marymount on March 2, 2013, 11 of 11 vs. Wichita State on Nov. 26, 2013, 14 of 14 vs. San Francisco on March 10, 2014, 11 of 11 vs. Gonzaga on March 11, 2014 and 10 of 10 vs. Hawaii on Dec. 6, 2014
- **9** The number of consecutive seasons BYU has won at least 20 games and reached the postseason. Both streaks are program records.
- 17 The number of 3s BYU hit vs. Chaminade at the Maui Invitational on Nov. 25, a program record. The previous record was 15.
- The number of consecutive games Tyler Haws scored in double figures dating back to his sophomore season, a career-best streak and the 3rd-best streak in BYU history. The streak ended on Dec. 23, 2014, against UMass.
- 7 Tyler Haws' career free-throw percentage, first all-time in BYU history. He has hit 612 of 690 from the line in his career
- Dave Rose (2005 to present) is second all-time in BYU basketball history with 243 career victories, behind only the great Stan Watts, who coached the Cougars to 371 wins from 1949 to 1972 and was inducted into the Naismith Memorial Basketball Hall of Fame in 1986. Rose and Watts are the only BYU coaches to coach at least 300 career games.
- 2,275 The number of points Tyler Haws has scored in his career, good for 5th all-time and 10 from tying Devin Durrant for 4th. He is one of five Cougars all-time to reach 2,000 career points.

# LAST TIME OUT - HAWS, WINDER AND COLLINSWORTH GO FOR 20 IN BYU'S FIRST CONFERENCE WIN

PROVO, Utah – Tyler Haws, Anson Winder and Kyle Collinsworth each scored more than 20 points as BYU beat Portland 97-88 Monday night at the Marriott Center for the Cougars' first conference win this season.

"We played quite a few games here in a short period of time," BYU coach Dave Rose said. "It's a really good win for us, our first conference win. One thing I was impressed with the entire game was how we shared the ball. The ball moved from one side to the other."

Haws, Winder and Collinsworth finished with 24, 22 and 21 points, respectively. Winder made his first start of the season and shot 10 of 14 from the field. Haws added a season-high six assists to go with his 24 points and Collinsworth led BYU with eight rebounds.

Chase Fischer and Skyler Halford both scored in double digits, adding 16 and 12 points.

With the win, BYU (11-4, 1-1) improved to 11-1 all-time against West Coast Conference foe Portland (10-4, 1-1).

A 9-0 run gave the Pilots an early 15-10 lead before the Cougars clawed back with a 10-0 run. Fischer, Winder and Haws scored on three-consecutive possessions to cap the run and give the Cougars a 20-15 lead.

Portland, led by Alec Wintering's 18 first half points, cut BYU's advantage to one point multiple times, but the Cougars never gave up their first half lead since going up 16-15.

Scoring sprees from Haws and Fischer helped BYU extend its first half lead, as the Cougars entered the locker room leading 43-37. Fischer scored BYU's last eight points of the half, including two 3-pointers. He finished the half with 12 points, while Haws had 16.

Winder's first start of the season sparked the Cougars early, as the senior scored seven first half points, all of which came in the game's first 10 minutes.

Seven minutes into the second half, BYU used a 13-0 run to go ahead 67-50. Collinsworth contributed on consecutive possessions, driving and dishing to Corbin Kaufusi for a lay-in, and then putting back a missed shot at the rim.

Halford knocked down a three from the right wing to extend BYU's lead to 17, and after Bryce Pressley put in a jumper for the Pilots, Halford knocked down a three from the left wing to put BYU up 70-52.

A late surge by Portland brought the Pilots within seven points of BYU with two minutes left in the game. Free throws made by Halford and Collinsworth assured that Portland didn't get any closer, as the Cougars pulled away for a 97-88 win.

# BYU BASKETBALL

# **QUICK FACTS**

University Information

Location: Provo, Utah 84602 Elevation: 4,553 feet Enrollment: 33,336 (Daytime) Founded: October 15, 1875

Owned: The Church of Jesus Christ of Latter-day Saints

Nickname: Cougars Mascot: Cosmo Colors: Blue and White

Arena (capacity): Marriott Center (20,900) Conference: West Coast Conference President: Kevin J Worthen (BYU, 1979) Athletic Director: Tom Holmoe (BYU, 1983) Athletic Website: BYUcougars.com Tickets: (801) 422-BYU1 or (800) 322-BYU1

#### 2014-15 Preview

Lettermen Returning/Lost: 8/4

Newcomers: 6

Starters Returning/Lost: 4/1

Returning Scoring: 70.3% (2,061 of 2,931 pts) Returning Rebounding: 67.9% (972 of 1,432 reb) Returning Assists: 66.4% (361 of 544 ast) Returning Blocks: 71.8% (74 of 103) Returning Minutes: 74.6% (5,317 of 7,125)

#### 2013-14 Review

Overall Record: 23-12 Conference Record/Finish: 13-5 (2nd) 2014 Postseason: (0-1 in the NCAA tournament) 2nd Round: Oregon - L, 68-87 2014 Final National Ranking: NR/NR

# **BYU Coaching Staff**

Head Coach: Dave Rose Alma Mater (year): Houston (1983) Record at School (years): 243-82 (10th year) Career Division I Record (years): same Basketball Office Fax: (801) 422-5965 Assistant Coaches (Alma Mater, year) Terry Nashif (BYU, 2005) Tim LaComb (Utah, 2006)

Mark Pope (Kentucky, 1996) Dir. of Basketball Operations: Cody Fueger (Utah, 2006)

**BYU History** 

First Year of Basketball: 1903 All-Time Record: 1724-1042 (.623) Winning Seasons: 87 (last 2014)

Regular Season Conf. Championships: 29 (last 2011) Postseason Appearances (record): 39 (30-40) Total NCAA Appearances (record): 28 (15-31)

Last NCAA Appearance: 2014

Second Round: Lvs. No. 7 seed Oregon, 68-87 Total NIT Appearances (Record): 11 (15-9)

Last NIT Appearance: 2013 Result: Advanced to the semifinals

2014-15 BYU STARTIN	NG LINEUPS				
Opponent	(1)	(2)	(3)	(4)	(5)
Long Beach State	Collinsworth	Fischer	Haws	Austin	Worthington
Arkansas-Little Rock	Collinsworth	Fischer	Haws	Austin	Worthington
Southern Virginia	Halford	Fischer	Haws	Austin	Worthington
vs. San Diego State	Collinsworth	Fischer	Haws	Austin	Worthington
vs. Chaminade	Collinsworth	Fischer	Haws	Austin	Worthington
vs. Purdue	Collinsworth	Fischer	Haws	Austin	Worthington
Eastern Kentucky	Collinsworth	Fischer	Haws	Austin	Neilson
at Utah State	Collinsworth	Fischer	Haws	Austin	Worthington
vs. Hawai'i	Collinsworth	Fischer	Haws	Austin	Worthington
Utah	Collinsworth	Fischer	Haws	Austin	Worthington
at Weber State	Collinsworth	Fischer	Haws	Neilson	Worthington
Stanford	Collinsworth	Fischer	Haws	Neilson	Worthington
UMass	Collinsworth	Fischer	Haws	Neilson	Worthington
Gonzaga	Collinsworth	Fischer	Haws	Neilson	Worthington
Portland	Collinsworth	Fischer	Haws	Winder	Worthington
at Santa Clara					
at San Francisco					
Pepperdine					
Loyola Marymount					
at Pacific					
at Saint Mary's					
at San Diego					
San Francisco					
Santa Clara					
at Pepperdine					
at Loyola Marymount					
Saint Mary's					
Pacific					
San Diego					
at Portland					
at Gonzaga					
Won-Loss Records	(1)	(2)	(3)	(4)	(5)
5-3	Collinsworth	Fischer	Haws	Austin	Worthington
1-0	Halford	Fischer	Haws	Austin	Worthington
1-0	Collinsworth	Fischer	Haws	Austin	Neilson
3-1	Collinsworth	Fischer	Haws	Neilson	Worthington
1-0	Collinsworth	Fischer	Haws	Winder	Worthington

<b>GAMES PLAYED</b>	(RECORD)		GAMES STARTED	(RECORD)
	2014-15	Career		2014-15
Tyler Haws	15 (11-4)	119 (86-33)	Tyler Haws	15 (11-4)
Nate Austin	10 (7-3)	116 (80-36)	Kyle Collinsworth	14 (10-4)
Anson Winder	15 (11-4)	115 (81-34)	Anson Winder	1 (1-0)
Josh Sharp	8 (7-1)	100 (69-31)	Nate Austin	10 (7-3)
Kyle Collinsworth	14 (10-4)	84 (64-20)	Josh Sharp	0 (0-0)
Skyler Halford	14 (11-3)	49 (34-15)	Skyler Halford	1 (1-0)
Frank Bartley IV	14 (10-4)	48 (33-15)	Luke Worthington	14 (10-4)
Luke Worthington	15 (11-4)	46 (32-14)	Chase Fischer	15 (11-4)
Ryan Andrus	4 (4-0)	same	Isaac Neilson	5 (4-1)
Jordan Ellis	5 (5-0)	same		
Chase Fischer	15 (11-4)	same		
Corbin Kaufusi	14 (10-4)	same		
Isaac Neilson	15 (11-4)	same		
Dalton Nixon	12 (10-2)	same		
Jake Toolson	11 (9-2)	same		

AMEGILATED	(11200112)		GAINES CIAITIE	(11200112)	
	2014-15	Career		2014-15	
er Haws	15 (11-4)	119 (86-33)	Tyler Haws	15 (11-4)	
te Austin	10 (7-3)	116 (80-36)	Kyle Collinsworth	14 (10-4)	
son Winder	15 (11-4)	115 (81-34)	Anson Winder	1 (1-0)	
sh Sharp	8 (7-1)	100 (69-31)	Nate Austin	10 (7-3)	
le Collinsworth	14 (10-4)	84 (64-20)	Josh Sharp	0 (0-0)	
yler Halford	14 (11-3)	49 (34-15)	Skyler Halford	1 (1-0)	
ank Bartley IV	14 (10-4)	48 (33-15)	Luke Worthington	14 (10-4)	
ke Worthington	15 (11-4)	46 (32-14)	Chase Fischer	15 (11-4)	
an Andrus	4 (4-0)	same	Isaac Neilson	5 (4-1)	
rdan Ellis	5 (5-0)	same			
ase Fischer	15 (11-4)	same			
rbin Kaufusi	14 (10-4)	same			
ac Neilson	15 (11-4)	same			

STREAKS			
Streak	2014-15	Overall	ŀ
Current won/loss streak	1 win	same	ŀ
At home	1 win	same	ŀ
On the road	2 wins	4 wins	1
On a neutral floor	1 win	same	][
At home vs. Nonconference	2 wins	same	(
At home vs. WCC	1 win	same	1
On the road vs. Nonconference	2 wins	same	1
On the road vs. WCC	_	2 wins	Ī
On a neutral floor vs. Nonconference	1 win	same	]
On a neutral floor vs. WCC	_	1 loss	][
At regular season tournament	1 loss	same	ľ
At WCC Tournament	_	1 loss	
NCAA Tournament	_	2 losses	1
At NIT	_	1 loss	
Games with a 3-point make	15 games	18 games	
Vs. In-state teams	1 win	same	
At home vs. in-state teams	1 loss	same	1
On the road vs. in-state teams	2 wins	same	

LEADS AND DEFICIT	S, BYU'S BIGGEST
Halftime lead	27 (49-22 vs. SVU)
Halftime lead lost in defeat	1 (31-30 vs. Utah)
Halftime deficit	8 (33-41 vs. San Diego State)
Halftime deficit erased in victory	1 (46-47 vs. Long Beach State)
Hamiline deficit erased in victory	1 (31-32 at Utah State)
Overall lead	56 (97-41 vs. SVU)
Margin of victory	53 (101-48 vs. SVU)
Margin of defeat	5 (87-92 vs. San Diego State)
Lead lost in defeat	5 (76-71 vs. San Diego State)
Overall deficit	16 (15-31 vs. Gonzaga)
Deficit overcome in victory	9 (17-26 vs. Hawaii)

Career

117 (84-33)

75 (56-19)

26 (21-5)

53 (35-18) 25 (18-7)

14 (11-3) 17 (13-4)

> same same

BYU BASKETBALL NOTES

# **HONORS CANDIDATES**

#### Tyler Haws • All-America Candidate

- Ranks seventh in the nation in scoring at 22.1 points per game and 26th in free throw percentage at 88.7
- Has three games with 30-plus points, including a season high of 35 points at Utah State
- Named to the Wooden Award Preseason Top 50
- Named to the Naismith Trophy Men's 50 Watch List
- Named preseason All-America honorable mention by the Associated Press
- Selected to the preseason All-WCC team by the league's coaches
- Named All-America Honorable Mention, WCC Player of the Year, All-WCC First Team, USBWA All-District VIII First Team, WCC All-Tournament and the CollegeSportsMadness.com All-High Major First Team in 2013-14
- 2013-14 season averages of 23.2 ppg, 3.8 rpg, 1.5 apg and 1.0 spg and season shooting percentages of .463 from the field, .404 from three and .881 from the free throw line
- Had season highs of 48 points, 13 rebounds, 5 assists, 3 steals and 4 made 3-pointers
- Scored in double figures in all 33 games played, 20-plus points 21 times, 30-plus points 7 times and 40-plus points once
- Named to the All-Junior Team by ESPN's Rece Davis
- Named USBWA and NABC All-District

#### Kyle Collinsworth • All-WCC, All-District Candidate

- Ranks 31st in the nation in assists, 40th in steals and 88th in rebounds
- One of only four players in the country with a tripledouble and the only player with two: 19 points, 12 boards, 10 assists vs. Hawai'i and 13 points, 10 boards, 10 assists vs. Gonzaga
- Named preseason All-WCC
- Named All-WCC First Team in 2013-14
- 2013-14 season averages of 14.0 ppg, 8.1 rpg, 4.6 apg and 1.7 spg and season shooting percentages of .497 from the field and .364 from three
- Had season highs of 20 points, 13 rebounds, 9 assists, 3 blocks and 5 steals
- In all games was: 14th in the WCC in scoring, 2nd in rebounding, 13th in field goal percentage, 3rd in assists, 3rd in steals, 11th in assist/turnover ratio, 5th in offensive rebounds, 3rd in defensive rebounds and 6th in minutes played (as of 3/12/14)

#### **Preseason Projections**

Lindy's Sports College Basketball Preview

- Senior guard Tyler Haws ranked No. 1 in the nation among shooting guards
- Junior guard Kyle Collinsworth ranked No. 20 in the nation among small forwards (even though he plays the point)
- BYU picked to finish second in the WCC
- Tyler Haws named the preseason player of the year and to the five-man All-WCC first-team
- Kyle Collinsworth named to the five-man All-WCC second-team

# Sporting News College Basketball Year Book

- Senior guard Tyler Haws and junior guard Kyle Collinsworth named to the 10-man all-conference team
- Chase Fischer named to the five-man all-newcomer team
- The Marriott Center named the top venue in the WCC
- BYU picked to finish second in the WCC

# Athlon Sports College Basketball Preview

- Senior guard Tyler Haws ranked the second-best scorer in the country
- Senior guard Tyler Haws named the WCC preseason player of the year and to the five-man All-WCC first-team

#### Online Previews

- Yahoo! Sports named Tyler Haws and Kyle Collinsworth to its five-man All-WCC team and selected Haws as the preseason player of the year
- Sl.com projects Tyler Haws to lead the nation in scoring in 2014-15
- CampusInsiders.com projects Tyler Haws to lead the nation in scoring in 2014-15

#### 2014-15 STORYLINES AND NOTES

#### **Dave Rose**

BYU head coach Dave Rose has led the Cougars to one of the most successful runs in program history since taking over in 2005. His career record of 243-82 ranks him second in BYU history in total victories and first in winning percentage (.748). Rose has been named conference coach of the year three times, district coach of the year twice, led the Cougars to four conference titles, seven NCAA tournament appearances, two NIT appearances, six 25-win seasons and nine 20-win seasons. In 2010, he led BYU to its first NCAA tournament win in 17 years and the Cougars won at least one postseason game in the next three seasons, including a spot in the Sweet 16 in 2011, a win in the 2012 NCAA tournament and a trip to the NIT semifinals in 2013.

#### Hot start from downtown

BYU is hitting threes at a record-setting pace in 2014-15. Through 14 games, the Cougars are on pace to nearly double last season's output and break the records for made threes and threes per game set in 2010-11. See below for more data on BYU's 3-point shooting during the Dave Rose era.

Season	Games Played	Games w/10-plus 3s	Total 3s	3s/Game	Season	Games Played	Games w/10-plus 3s	Total 3s	3s/Game
2005-06	29	5	202	7.0	2010-11	37	11	312	8.4
2006-07	34	7	256	7.5	2011-12	35	8	233	6.7
2007-08	35	11	285	8.1	2012-13	36	4	213	5.9
2008-09	33	8	238	6.8	2013-14	35	3	177	5.1
2009-10	36	9	292	8.1	2014-15	15	5	133	8.9

#### Rose vs. the state

BYU basketball coach Dave Rose has compiled a record of 31-8 vs. in-state opponents since taking over in 2005-06. He has the best winning percentage (.795) of any coach vs. in-state teams during that time and is second in wins (Utah State's Stew Morrill is 32-11 vs. in-state teams since 2005-06, a .743 winning percentage). BYU won at Utah State 91-81 on Dec. 2, lost to Utah 65-61 on Dec. 10 and won at Weber State 76-60 on Dec. 13.

Opponent	W	Г	Opponent	W	L
Utah	12	5	Weber State	10	0
Utah State	6	3	Southern Utah	3	0

#### Cougars leading the league

In each of BYU's three seasons in the WCC, the Cougars have had the leading scorer in all games (Noah Hartsock in 2011-12, Tyler Haws in 2012-13 and 2013-14) and in league games (Brandon Davies in 2011-12, Haws in 2012-13 and 2013-14). Only one other school (Loyola Marymount from 1988-89 to 1991-92) has had the league's leading scorer in at least three-straight seasons in all games. In league games, a school has had the league's leading scorer in at least three-straight seasons three other times. Haws could become the first player in league history to lead the league in scoring in three-straight seasons.

#### Rose among the nation's best

Dave	Dave Rose is 11th in career winning percentage among active NCAA Division I head coaches (											, 2014 <u>)</u> .
Rk	Coach	Yrs.	W	L	Pct.	R	k	Coach	Yrs.	W	L	Pct.
1	Mark Few, Gonzaga	15	416	101	.8046	7		Bruce Pearl, Auburn	19	469	150	.7577
2	Roy Williams, UNC	26	733	193	.7916	8		Bill Self, Kansas	21	541	176	.7545
3	Thad Matta, Ohio State	14	388	116	.7698	9		Jamie Dixon, Pittsburgh	11	297	99	.7500
4	Mike Krzyzewski, Duke	39	994	306	.7646	10	0	Shaka Smart, VCU	5	147	49	.7500
5	John Calipari, Kentucky	22	568	175	.7645	1	1	Dave Rose, BYU	9	243	82	.7477
6	Bo Ryan, Wisconsin	30	716	225	.7609	12	2	Jim Boeheim, Syracuse	38	956	324	.7469

# Number of games to...

See the table below for the number of games it has taken BYU's best scorers to reach various milestones.

1,500 Points	1,600 Points	1,700 Points	1,800 Points	1,900 Points
Danny Ainge - 77	Danny Ainge - 82	Danny Ainge - 87	Danny Ainge - 91	Danny Ainge - 96
Kresimir Cosic - 79	Tyler Haws - 90	Tyler Haws - 93	Tyler Haws - 97	Devin Durrant - 102
Tyler Haws - 86	Devin Durrant - 93	Devin Durrant - 96	Devin Durrant - 99	Tyler Haws - 102
Devin Durrant - 89	Michael Smith - 95	Michael Smith - 99	Michael Smith - 103	Michael Smith - 107
Michael Smith - 91	Fred Roberts - 103	Jimmer Fredette - 110	Jimmer Fredette - 114	Jimmer Fredette - 118
Fred Roberts - 98	Jimmer Fredette - 105	Fred Roberts - 111	Fred Roberts - 118	
2,000 Points	2,100 Points	2,200	2,300	2,400
Danny Ainge - 99	Danny Ainge - 102	Danny Ainge - 107	Danny Ainge - 112	Danny Ainge - 115
Devin Durrant - 106	Devin Durrant - 111	Devin Durrant - 114	Michael Smith - 122	Jimmer Fredette - 134
Tyler Haws - 108	Tyler Haws - 112	Tyler Haws - 115	Jimmer Fredette - 131	
Michael Smith - 110	Michael Smith - 115	Michael Smith - 119		
Jimmer Fredette - 120	Jimmer Fredette - 123	Jimmer Fredette - 127		

# Fischer and the Cougars set 3-point shooting and scoring records

Junior guard Chase Fischer and his teammates set several BYU records in the Cougars' 121-85 win over Chaminade in the EA Sports Maui Invitational. See the list below:

#### Team Records

- Single-game record for 3-pointers in a game: 17 (previous record was 15, set three times)
- Record for most 3-pointers in a half: 14 in the first half (previous record was 10, set at Arizona in 2009)
- Tied most points in a first half: 66 (set previously set vs. Hofstra in 1983)
- Tied for fourth most points in a game with 121 (also the most points scored in the Dave Rose era)

#### Individual Records

- Chase Fischer set the BYU record for most threes in a single game: 10
- . Chase Fischer set the BYU record for most threes in a half: 9 in the first
- Chase Fischer set the BYU record for most made threes without a miss to start a game: 8

# BYU BASKETBALL IN THE RECORD BOOK

#### CAREER Points

Rk	Name, Years	Pts
1	Jimmer Fredette, 2007-11	2,599
23	Danny Ainge, 1977-81	2,467
3	Michael Smith, 1983-84, 86-89	2,319
	Devin Durrant, 1978-80, 82-84	2,285
	Tyler Haws, 2009-10, 12-present	2,275
	Russell Larson, 1991-95	1,885
7	Fred Roberts, 1978-82	1,841
8	Jeff Chatman, 1984-88	1,824
9	Mekeli Wesley, 1997-01	1,740
10	Mark Bigelow, 1998-99, 01-04	1,715
11	Brandon Davies, 2009-13	1,680
12	Ken Roberts, 1990-91, 93-96	1,652
13	Lee Cummard, 2005-09	1,569
14	Jonathan Tavernari, 2006-10	1,519
15	Kresimir Cosic, 1970-73	1,513
16	Joe Nelson, 1947-50	1,494
17	Jay Cheesman, 1973-77	1,408
18	Roland Minson, 1948-51	1,407
19	Andy Toolson, 1984-85, 87-90	1,388
20	Trent Plaisted, 2004-08	1,372
21	Marty Haws, 1986-90	1,337
22	Dick Nemelka, 1963-66	1,299
23	Alan Taylor, 1976-80	1,284
24	Jackson Emery, 2005-06, 08-11	1,235
	Doug Richards, 1971-74	1,218
26	Gary Trost, 1987-88, 90-93	1,205
27	Matt Carlino, 2011-14	1,201
28	Eldon Brinley, 1927-31	1,195
29	Noah Hartsock, 2008-12	1,191
30	Joe Richey, 1950-53	1,177

#### Points Per Game

Rk	Name, Years	G	Pts	Avg
1	John Fairchild, 1963-65	53	1,109	20.92
2	Danny Ainge, 1977-81	118	2,467	20.91
3	Devin Durrant, 1978-80, 82-84	117	2,285	19.5
4	Kresimir Cosic, 1970-73	79	1,513	19.15
5	Tyler Haws, 2009-10, 12-presen	t 119	2,275	19.12
6	Michael Smith, 1983-84, 86-89	122	2,319	19.0
7	Bernie Fryer, 1970-72	55	1,030	18.73
8	Jimmer Fredette, 2007-11	139	2,599	18.70
9	Terrell Lyday, 1999-01	66	1,105	16.74
10	Dick Nemelka, 1963-66	78	1,299	16.65

#### Field Goals Made

Rk	Name, Years	FG
1_	Danny Ainge, 1977-81	987
2	Michael Smith, 1983-84, 86-89	886
3	Jimmer Fredette, 2007-11	838
4	Devin Durrant, 1978-80, 82-84	832
5	Tyler Haws, 2009-10, 12-present	764
6	Jeff Chatman, 1984-88	751
7	Fred Roberts, 1978-82	687
8	Russell Larson, 1991-95	660
9	Brandon Davies, 2009-13	609
10	Mekeli Weslev. 1997-01	570

# Free Throws Made

Rk	Name, Years	FT
1	Jimmer Fredette, 2007-11	627
2	Devin Durrant, 1978-80, 82-84	621
3	Tyler Haws, 2009-10, 12-present	612
4	Russell Larson, 1991-95	541
5	Ken Roberts, 1990-91, 93-96	511
6	Mekeli Wesley, 1997-01	509
7	Danny Ainge, 1977-81	493
8	Fred Roberts, 1978-82	467
9	Brandon Davies, 2009-13	456
10	Michael Smith, 1983-84, 86-89	431
11	Mark Bigelow, 1998-99, 01-04	414
12	Joe Nelson, 1947-50	390
13	Kresimir Cosic, 1970-73	381
14	Gary Trost, 1987-88, 90-93	359
15	Trent Plaisted 2004-08	346

# Free Throw Percentage\*

Rk	Name, Years	FT	FTA	Pct
1	Tyler Haws, 2009-10, 12-present	612	690	.887
2	Jimmer Fredette, 2007-11	627	711	.882
3	Michael Smith, 1983-84, 86-89	431	491	.878
4	Lee Cummard, 2005-09	294	349	.842
5	Randy Reid, 1992-96	338	407	.830
6	Brian Taylor, 1982-84, 86-88	229	277	.827
7	Gary Batchelor, 1960-63	251	304	.826
8	Noah Hartsock, 2008-12	230	281	.819
9	Danny Ainge, 1977-81	493	604	.816
10	Doug Howard, 1967-70	287	353	.813
*M	inimum 200 FT Made			

# 3-Point Field Goals Made

Rk	Name, Years	3FG
1	Jimmer Fredette, 2007-11	296
2	Jonathan Tavernari, 2006-10	265
3	Jackson Emery, 2005-06, 08-11	230
4	Mark Bigelow, 1998-99, 01-04	213
5	Mike Rose, 2003-07	163
6	Matt Carlino, 2011-14	157
7	Lee Cummard, 2005-09	153
8	Andy Toolson, 1984-85, 87-90	141
9	Tyler Haws, 09-10, 12-present	135
10	Nick Sanderson, 1991-93	129
	Terrell Lyday, 1999-01	127
	Mark Heslop, 1988-92	126
	Michael Smith, 1983-84, 86-89	116
	Randy Reid, 1992-96	114
15	Austin Ainge, 2003-07	113
16	Nathan Call, 1986-88, 90-92	110
17	Jimmy Balderson, 2001-02, 04-07	109
18	Todd Christensen, 1995-96, 98-00	104
19	Brock Zylstra, 2009-13	102
20	Robbie Reid, 1993-95	96

# Steals

Rk	Name, Years	G	StI	Avg
1	Jackson Emery, 2005-06, 08-11	133	249	1.9
2	Danny Ainge, 1977-81	118	195	1.7
3	Marty Haws, 1986-90	123	182	1.5
4	Jimmer Fredette, 2007-11	139	167	1.2
5	Jonathan Tavernari, 2006-10	132	165	1.3
6	Matt Carlino, 2011-14	96	161	1.7
7	Scott Sinek, 1981-85	115	140	1.2
8	Nathan Call, 1986-88, 90-92	129	138	1.1
9	Brandon Davies, 2009-13	135	132	1.0
10	Russell Larson, 1991-95	129	131	1.0
11	Lee Cummard, 2005-09	131	129	1.0
12	Kyle Collinsworth, 2010-11, 12-presen	t 84	127	1.5
13	Matt Montague, 1996-97, 99-02	122	124	1.0
14	Randy Reid, 1992-96	125	118	0.9
15	Mark Bigelow, 1998-99, 01-04	120	116	1.0
	Tyler Haws, 2009-10, 12-present	119	116	1.0
17	Ken Roberts, 1990-91, 93-96	126	104	0.8
18	Justin Weidauer, 1991-92, 95-98	85	102	1.2
19	Terrell Lyday, 1999-01	66	99	1.5
20	Mekeli Wesley, 1997-01	115	97	0.8

# Steals Per Game

Rk	Name, Years	G	Stl	Avg
1	Jackson Emery, 2005-06, 08-11	133	249	1.87
2	Matt Carlino, 2011-present	96	161	1.677
3	Danny Ainge, 1977-81	118	195	1.652
4	Kyle Collinsworth, 2010-11, 12-presen	t 84	127	1.51
5	Terrell Lyday, 1999-01	66	99	1.5
6	Mike Hall, 2003-05	60	89	1.48
7	Marty Haws, 1986-90	123	182	1.48
8	Robbie Reid, 1993-95	64	94	1.47
9	Rafael Araujo, 2002-04	62	88	1.42
10	Jonathan Tavernari, 2006-10	132	165	1.25
11	Brett Applegate, 1982-84	60	74	1.23
12	Scott Sinek, 1981-85	115	140	1.22
13	Jimmer Fredette, 2007-11	139	167	1.20
14	Justin Weidauer, 1991-92, 95-98	85	102	1.20
15	Michael Vranes, 1996-97, 98-00	63	71	1.13
16	Nathan Call, 1986-88, 90-92	129	138	1.07
17	Kevin Woodberry, 2002-04	62	65	1.05
18	Kevin Santiago, 1988-90	59	61	1.034
19	Matt Montague, 1996-97, 99-02	122	124	1.0164
20	Russell Larson, 1991-95	129	131	1.0155
21	Tyler Haws, 2009-10, 12-present	119	116	0.97

#### Blocks

Rk	Name, Years	G	Blk	Avg
1	Greg Kite, 1979-83	112	208	1.9
2	Noah Hartsock, 2008-12	134	177	1.3
3	Shawn Bradley , 1990-91	34	177	5.2
4	Russell Larson, 1991-95	129	166	1.3
5	Brandon Davies , 2009-13	135	123	0.9
6	Alan Taylor, 1976-80	110	119	1.1
7	Trent Plaisted, 2004-08	103	107	1.0
8	Jeff Chatman , 1984-88	122	107	0.9
9	Lee Cummard, 2005-09	131	106	0.8
10	Chris Miles , 2004-05, 07-10	131	89	0.7
11	Jim Usevitch , 1982-84, 86-88	107	84	0.8
12	Mekeli Wesley, 1997-01	115	82	0.7
13		119	75	0.6
14	Eric Nielsen , 1996-97, 99-02	122	74	0.6
15	Ken Roberts , 1990-91, 93-96	126	73	0.6
16	Nate Austin, 2011-present	116	71	0.6
17	Alan Pollard , 1984-86	60	62	1.0
18	Jared Miller 1990-93	88	60	0.7

#### Offensive Rebounds

Rk	Name, Years	G	StI	Avg
1	Ken Roberts, 1990-91, 93-96	126	268	2.13
2	Brandon Davies, 2009-13	135	246	1.82
3	Russell Larson, 1991-95	129	245	1.90
4	Nate Austin, 2011-present	116	235	2.03
5	Trent Plaisted, 2004-08	103	231	2.24
6				1.84
	Gary Trost, 1987-88, 90-93	114	210	
7	Lee Cummard, 2005-09	131	202	1.54
8	Keena Young, 2004-07	88	201	2.28
9	Noah Hartsock, 2008-12	134	194	1.45
10	Mekeli Wesley, 1997-01	115	182	1.58
11	Rafael Araujo, 2002-04	62	178	2.87
12	Charles Abouo, 2008-12	141	177	1.26
13	Justin Weidauer, 1991-92, 95-98	85	176	2.07
14	Nathan Cooper, 1995-96, 98-01	122	172	1.41
15	Kyle Collinsworth, 2010-11, 13-preser	nt 84	171	2.04
16	Jared Miller, 1990-93	88	166	1.89
17	Jared Jensen, 2001-2005	118	161	1.36
18	Eric Nielsen, 1996-97, 99-02	122	151	1.24
19	Mark Durrant, 1989-90, 92-95	128	150	1.17
20	Chris Miles, 2004-05, 07-10	131	134	1.02

# Most 20-Point Games

Rk	Name, Years	#
1	Michael Smith, 1983-84, 86-89	67
2	Danny Ainge, 1977-81	65
3	Jimmer Fredette, 2007-11	63
4	Tyler Haws, 2009-10, 12-present	59
5	Devin Durrant, 1978-80, 82-84	57
6	Kresimir Cosic, 1970-73	38
7	Jeff Chatman, 1984-88	36
8	Russell Larson, 1991-95	34
9	Fred Roberts, 1978-82	33
10	Ken Roberts, 1990-91, 93-96	31
11	John Fairchild, 1963-65	30
	Mekeli Wesley, 1997-01	30

# Consecutive 20-Point Games

Rk	Name, Years	Pts
1	Jimmer Fredette, 1/5/11 to 3/24/11	22
2	Danny Ainge, 12/19/80 to 1/24/81	12
	Michael Smith, 12/17/88 to 2/2/89	12
4	Devin Durrant, 12/28/83 to 2/8/84	11
	Tyler Haws, 3/2/13 to 11/25/13	11
6	Michael Smith, 2/9/89 to 3/10/89	10
7	Timo Saarelainen, 1/17/85 to 2/9/85	8
	Michael Smith, 3/11/88 to 12/9/88	8
9	Devin Durrant, 11/26/83 to 12/21/83	7
	Devin Durrant, 2/25/84 to 3/17/84	7
	Jimmer Fredette, 3/11/10 to 11/20/10	7
	Tyler Haws, 12/29/12 to 1/19/13	7
	Russell Larson, 12/6/94 to 12/30/94	7
14	Devin Durrant, 1/14/83 to 1/27/83	6
	Jimmer Fredette, 12/8/10 to 12/30/10	6
	Tyler Haws, 11/9/12 to 11/24/12	6
	Kenneth Roberts, 2/15/96 to 3/7/96	6

# Most 30-Point Games

Rk	Name, Years	#
1	Jimmer Fredette, 2007-11	24
2	Michael Smith, 1983-84, 86-89	17
	Devin Durrant, 1978-80, 82-84	17
4	Tyler Haws, 2009-10, 12-present	13
5	Danny Ainge, 1977-81	12
6	Kresimir Cosic, 1970-73	10
7	Dick Nemelka, 1963-66	8
8	John Fairchild, 1963-65	7
9	Timo Saarelainen, 1980-85	5
10	Russell Larson, 1991-95	4
	Ken Roberts, 1990-91, 93-96	4
	Mekeli Wesley, 1997-01	4

# Consecutive Games in Double Figures

Rk	Name, Years	Pts
1	Danny Ainge, 12/13/77 to 3/21/81	112
2	Michael Smith, 1/10/87 to 3/10/89	77
3	Tyler Haws, 1/26/13 to 12/20/14	60
4	Devin Durrant, 11/26/82 to 2/16/84	51
5	Jeff Chatman, 1/24/87 to 3/19/88	44
	Russell Larson, 12/10/93 to 1/9/95	44
7	Jimmer Fredette, 3/6/10 to 3/24/11	42
8	Bernie Fryer, 12/4/70 to 12/22/71	37
9	John Fairchild, 2/22/64 to 3/14/65	33
10	Dave Eastis, 12/4/59 to 12/20/60	32
11	Kresimir Cosic, 2/26/71 to 3/3/72	30

# **Double-Figure Scoring Games**

Rk Name, Years	Pts
1 Danny Ainge, 1977-81	117
2 Jimmer Fredette, 2007-11	106
3 Tyler Haws, 2009-10, 12-14	102
4 Michael Smith, 1983-84, 86-89	100
5 Devin Durrant, 1978-80, 82-84	99
Mark Bigelow, 1998-99, 01-04	99
7 Fred Roberts, 1978-82	96
8 Russell Larson, 1991-95	92
9 Brandon Davies, 2009-13	90
10 Mekeli Wesley, 1997-01	89
11 Ken Roberts, 1990-91, 93-96	80
12 Lee Cummard, 2005-09	77
13 Jonathan Tavernari, 2006-10	76
14 Trent Plaisted, 2004-08	73
15 Alan Taylor, 1976-80	71
16 Andy Toolson, 1984-85, 87-90	69
17 Kresimir Cosic, 1970-73	68
18 Jay Cheesman, 1973-77	65
19 Doug Richards, 1971-74	63
Marty Haws, 1986-90	63

# Assists

Rk	Name, Years	G	StI	Avg
1	Matt Montague, 1996-97, 99-02	122	570	4.7
2	Danny Ainge, 1977-81	118	539	4.6
3	Nathan Call, 1986-88, 90-92	129	528	4.1
4	Jimmer Fredette, 2007-11	139	515	3.7
5	Marty Haws, 1986-90	123	502	4.1
6	Randy Reid, 1992-96	125	458	3.7
7	Matt Carlino, 2011-13	96	437	4.6
8	Scott Runia, 1976-80	110	405	3.7
9	Lee Cummard, 2005-09	131	372	2.8
10	Austin Ainge, 2003-07	101	355	3.5
11	Fred Roberts, 1978-82	119	341	2.9
12	Brian Taylor, 1982-84, 86-88	118	330	2.8
13	Steve Craig, 1975-76, 78-81	112	329	2.9
14	Michael Smith, 1983-84, 86-89	122	317	2.6
15	Jackson Emery, 2005-06, 08-11	133	312	2.3
16	Scott Sinek, 1981-85	115	311	2.7
17	Kyle Collinsworth, 2010-11, 12-presen	t 84	309	3.7
18	Marty Perry, 1982-85	85	299	3.5
19	Ken Roberts, 1990-91, 93-96	126	272	2.2
20	Devin Durrant, 1978-80, 82-84	117	268	2.3

# Assists Per Game

Rk	Name, Years	G	Stl	Av
1	Matt Montague, 1996-97, 99-0	)2 122	570	4.6
2	Danny Ainge, 1977-81	118	539	4.5
3	Matt Carlino, 2011-14	96	437	4.5
4	Nathan Call, 1986-88, 90-92	129	528	4.09
5	Marty Haws, 1986-90	123	502	4.08
6	Jimmer Fredette, 2007-11	139	515	3.7
7	Scott Runia, 1976-80	110	405	3.68
8	Kyle Collinsworth, 2010-11, 12-pres	sent 84	309	3.6
9	Randy Reid, 1992-96	125	458	3.60
10	Robbie Reid, 1993-95	64	226	3.5
11	Marty Perry, 1982-85	85	299	3.5
12	Austin Ainge, 2003-07	101	355	3.5
13	Kevin Santiago, 1988-90	59	193	3.2
14	Steve Craig, 1975-76, 78-81	112	329	2.9
15	Fred Roberts, 1978-82	119	341	2.8
16	Brian Dignan, 1997-99	55	157	2.8
17	Chris Nikchevich, 1982-85	88	250	2.8
18	Lee Cummard, 2005-09	131	372	2.839
19	Brian Taylor, 1982-84, 86-88	118	330	2.79
20	Verne Thompson, 1975-77	51	141	2.70

# BYU BASKETBALL

BYU'S RECORD WHEN	l				
Venue	14-15	Н	Α	N	Under Rose
Overall	11-4	7-2	2-0	2-2	243-82
Home	7-2	_	_	_	138-14
Away	2-0	_	_	_	70-43
Neutral	2-2	_	_	_	35-25
Lead at the half/end of game	14-15	Н	Α	N	Under Rose
BYU leads at the half	9-1	6-1	1-0	2-0	201-24
Opponent leads at the half	2-2	1-0	1-0	0-2	36-53
Score tied at the half	0-1	0-1	0-0	0-0	6-5
BYU leads w/5 min left	10-0	6-0	2-0	2-0	229-8
Opponent leads w/5 min left	0-3	0-2	0-0	0-1	11-72
Score tied w/5 min left	1-1	1-0	0-0	0-1	3-2
BYU leads w/1 min left	11-1	7-0	2-0	2-1	237-2
Opponent leads w/1 min left	0-2	0-2	0-0	0-0	3-75
Score tied w/1 min left	0-1	0-0	0-0	0-1	3-5
Game goes into overtime	1-2	1-0	0-0	0-2	8-7
BYU scores	14-15	Н	Α	N	Under Rose
100-plus points	2-0	1-0	0-0	1-0	14-1
90-99 points	6-0	4-0	1-0	1-0	45-2
80-89 points	0-3	0-1	0-0	0-2	79-12
70-79 points	3-0	2-0	1-0	0-0	81-23
60-69 points	0-1	0-1	0-0	0-0	20-38
60 or less points	0-0	0-0	0-0	0-0	4-6
Opponent scores	14-15	Н	Α	N	Under Rose
100-plus points	0-0	0-0	0-0	0-0	2-3
90-99 points	1-1	1-0	0-0	0-1	3-8
80-89 points	3-2	1-1	1-0	1-1	14-30
70-79 points	4-0	3-0	0-0	1-0	55-34
60-69 points	2-1	1-1	1-0	0-0	100-7
50-59 points	0-0	0-0	0-0	0-0	50-0
50 or less points	1-0	0-0	0-0	0-0	19-0
BYU double figure scorers	14-15	Н	Α	N	Under Rose
One player in double figures	0-0	0-0	0-0	0-0	1-4
Two players in double figures	2-1	1-0	0-0	0-1	28-20
Three players in double figures	2-2	0-2	2-0	0-0	87-36
Four players in double figures	4-0	2-0	0-0	2-0	84-17
Five players in double figures	2-1	2-0	0-0	0-1	32-5
Six players in double figures	0-0	0-0	0-0	0-0	10-0
Seven players in double figures	1-0	1-0	0-0	0-0	1-0
Shooting, rebounding and TOs	14-15	Н	Α	N	Under Rose
BYU shoots 50% or better	7-0	5-0	1-0	1-0	108-9
Opponent shoots 50% or better	1-0	1-0	0-0	0-0	15-31
BYU outshoots opponent	7-0	4-0	1-0	2-0	197-15
Opponent outshoots BYU	4-4	3-2	1-0	0-2	45-65
Teams shoot equal FG%	0-0	0-0	0-0	0-0	1-2
BYU outrebounds opponent	10-0	6-0	2-0	2-0	186-23
Opponent outrebounds BYU	1-4	1-2	0-0	0-2	46-56
BYU, opponent tie in rebounds	0-0	0-0	0-0	0-0	11-3
BYU has a positive TO margin	7-3	6-1	1-0	0-2	155-33
BYU has a negative TO margin	3-1	1-1	1-0	1-0	64-42
BYU, opponent tie in TOs	1-0	0-0	0-0	1-0	24-7
Wins, losses and rest	14-15	Н	А	N	Under Rose
Coming off a win	6-4	4-2	1-0	1-2	177-65
Coming off a loss	5-0	3-0	1-0	1-0	66-17
Two-plus days between games	8-2	5-1	2-0	1-1	202-62
One day between games	1-0	1-0	0-0	0-0	29-6
Playing the next day	2-1	1-0	0-0	1-1	12-13
Days	14-15	Н	Α	N	Under Rose
Monday	0-1	0-0	0-0	0-1	6-2
Tuesday	4-0	2-0	1-0	1-0	37-6
Wednesday	1-2	1-1	0-0	0-1	50-14
Thursday	0-0	0-0	0-0	0-0	26-18
Friday	1-0	1-0	0-0	0-0	24-7
Saturday	5-1	3-1	1-0	1-0	100-35
DUNKS					

Jaturuay	3-1 3-1 1-0	1-0   100-33
DUNKS		
	2014-15	Career
Nate Austin	0	16
Tyler Haws	3	17
Josh Sharp	1	13
Anson Winder	1	3
Matt Carlino	0	2
Kyle Collinsworth	9	37
Frank Bartley IV	0	2
Luke Worthington	3	3
Dalton Nixon	3	3
Corbin Kaufusi	6	6
BYU	26	
Opponents	12	

BYU'S RECORD WHEN	BYU'S RECORD WHEN					
On television	14-15	Н	Α	N	Under Rose	
All games on TV	11-4	7-2	2-0	2-2	207-76	
On BYUtv	7-0	6-0	0-0	1-0	70-6	
On ESPN	0-0	0-0	0-0	0-0	1-2	
On ESPN2	1-3	0-1	0-0	1-2	8-16	
On ESPNU	1-1	1-0	0-0	0-0	13-5	
On ESPNEWS	0-0	0-0	0-0	0-0	1-0	
On TWC/ROOT Sports	0-0	0-0	0-0	0-0	4-4	
On truTV	0-0	0-0	0-0	0-0	1-3	
On CBS	0-0	0-0	0-0	0-0	4-5	
On CBS Sports Network	1-0	0-0	1-0	0-0	15-7	
On Pac-12 Network	0-0	0-0	0-0	0-0	0-2	
On KJZZ	1-0	0-0	1-0	0-0	1-0	
Top 25	14-15	Н	Α	N	Under Rose	
vs. a top 25 opponent	0-3	0-2	0-0	0-1	9-27	
as a top 25 team	0-0	0-0	0-0	0-0	57-16	
Months	14-15	Н	Α	N	Under Rose	
November	5-2	4-0	0-0	1-2	49-12	
December	6-2	3-2	2-0	1-0	57-20	
January	0-0	0-0	0-0	0-0	55-19	
February	0-0	0-0	0-0	0-0	51-12	
March	0-0	0-0	0-0	0-0	31-18	
April	0-0	0-0	0-0	0-0	0-1	
Margin of victory/defeat	14-15	Н	Α	N	Under Rose	
1-4 points	1-2	1-1	0-0	0-1	25-19	
5-9 points	3-2	3-1	0-0	0-1	44-22	
10-15 points	2-0	1-0	1-0	0-0	60-24	
16-19 points	1-0	0-0	1-0	0-0	29-12	
20-29 points	2-0	1-0	0-0	1-0	50-5	
30-39 points	1-0	0-0	0-0	1-0	22-0	
40-49 points	0-0	0-0	0-0	0-0	8-0	
50+ points	1-0	1-0	0-0	0-0	5-0	

FREE THROW STREAKS					
Haws	31	3/8/14 - 11/14/14			
Halford	25	2/13/14 - 12/29/14			
Haws	24	12/2/14 - 12/10/14			
Haws	16	12/27/14 - 12/29/14			
Haws	14	11/26/14 - 12/2/14			
Collinsworth	12	11/29/14 - 12/6/14			

LATE GAME FREE THROWS, 5:00-2:00						
Player	Season	Career				
Nate Austin	2-2 (1.000)	5-10 (.500)				
Kyle Collinsworth	7-9 (.778)	23-39 (.590)				
Tyler Haws	12-13 (.923)	75-83 (.904)				
Josh Sharp	1-2 (.500)	5-10 (.500)				
Anson Winder	4-4 (1.000)	13-17 (.745)				
Skyler Halford	0-0 (.000)	7-8 (.875)				
Frank Bartley IV	2-2 (1.000)	3-4 (.750)				
Luke Worthington	0-0 (.000)	1-2 (.500)				
Isaac Neilson	1-3 (.333)	1-3 (.333)				
Corbin Kaufusi	2-3 (.667)	2-3 (.667)				
Chase Fischer	2-2 (1.000)	2-2 (1.000)				
Totals	35-42 (.833)					
Under Rose	600-823 (.729)					

LATE GAME FREE THROWS, 2:00-0:00						
Player	Season	Career				
Nate Austin	1-2 (.500)	12-18 (.667)				
Kyle Collinsworth	12-14 (.857)	27-46 (.587)				
Tyler Haws	10-10 (1.000)	81-87 (.931)				
Josh Sharp	0-0 (.000)	8-12 (.667)				
Anson Winder	14-21 (.667)	33-50 (.660)				
Luke Worthington	0-0 (.000)	2-4 (.500)				
Frank Bartley IV	2-3 (.667)	3-10 (.300)				
Skyler Halford	13-14 (.929)	25-26 (.962)				
Chase Fischer	2-2 (1.000)	2-2 (1.000)				
Isaac Neilson	1-2 (.500)	1-2 (.500)				
Dalton Nixon	1-1 (1.000)	1-1 (1.000)				
Corbin Kaufusi	2-3 (.667)	2-3 (.667)				
Totals	58-72 (.806)					
Under Rose	788-1051 (.750)					

# BYU BASKETBALL

2014-15 SCORING BY HALF (BYU-OPPONENT)												
Opponent	1st half	Margin	FG %	2nd half	Margin	FG %	OT	Margin	FG %	Final	Margin	FG %
Long Beach State	46-47	-1	<b>53.8</b> -50.0	49-43	+6	50.0-58.6	_		_	95-90	+5	51.9-54.1
Arkansas-Little Rock	37-28	+9	46.7-25.8	54-34	+20	59.0-43.3	_	_	_	91-62	+29	53.6-34.4
Southern Virginia	49-22	+27	47.2-28.6	52-26	+26	62.5-29.6	_	_	_	101-48	+53	54.4-29.0
vs. San Diego State	33-41	-8	39.9-48.5	34-26	+8	43.3-47.6	<b>20</b> -25	-5	<b>30.0</b> -50.0	87-92	-5	38.5-48.5
vs. Chaminade	<b>66</b> -43	+23	62.2-38.9	55-42	+13	48.6-36.1	_	_	_	<b>121</b> -85	+36	55.4-37.5
vs. Purdue	35-40	-5	37.9-50.0	46-41	+5	53.6-41.7	4-6	-2	20.0-42.9	85-87	-2	43.5-45.8
Eastern Kentucky	32-30	+2	50.0-52.4	58-46	+12	<b>64.5</b> -46.4	_	_	_	90-76	+14	<b>58.2</b> -49.0
at Utah State	31-32	-1	33.3-46.4	<b>60</b> -49	+11	45.5-44.8	_	_	_	91-81	+10	39.4-45.6
vs. Hawai'i	37-30	+7	41.2-37.5	53-40	+13	57.7-38.2	_	_	_	90-70	+20	48.3-37.9
Utah	31-30	+1	42.9-40.7	30-35	-5	32.4-52.4	_		_	61-65	-4	36.9-45.8
at Weber State	39-25	+14	57.1-36.0	37-35	+2	54.3-37.3	_	_	_	76-60	+16	54.3-37.3
Stanford	36-35	+1	43.8-48.5	43-42	+1	41.4-48.5	_	_	_	79-77	+2	42.6-48.5
UMass	32-30	+2	38.2-37.0	30-32	-2	36.4-63.6	15-9	+6	66.7-30.0	77-71	+6	39.0-45.8
Gonzaga	43-43	0	46.7-50.0	37-44	-7	32.1-48.4	_	_	_	80-87	-7	39.7-49.2
Portland	43-37	+6	45.2-40.7	54-51	+3	55.9-52.8	_	_	_	97-88	+9	50.8-47.6
at Santa Clara												
at San Francisco												
Pepperdine												
Loyola Marymount												
at Pacific												
at Saint Mary's												
at San Diego												
San Francisco												
Santa Clara												
at Pepperdine												
at Loyola Marymount												
Saint Mary's												
Pacific												
San Diego												
at Portland												
at Gonzaga												
Season Totals	39.3-34.2	+5.1	45.5-41.9	46.1-39.1	+7.1	49.2-45.7	13.0-13.3	-0.3	32.1-41.4	88.1-75.9	+12.1	46.9-43.6

<sup>\*</sup> Superlatives in bold

2nd C 5 4 7 10 8 20 3 15 8 17 9 16 7 12 4 18	13 0 12 5 22 7 17	9 14 <b>24</b> 4	ak Points 7 0 2 8	43 34 <b>66</b>	26 21 26	9-0/6-0 14-0/8-0	Big Lead 10/5
3 20 3 15 3 17 0 16 7 12	12 5 22 7 17	<b>24</b>	2	66			
3 15 3 17 9 16 7 12	7 17	4			26		31/3
3 17 0 16 7 12	7 17		8			<b>16-0</b> /7-0	56/-
) 16 7 12		11		29	30	8-0/11-0	5/11
7 12		1.1	9	50	29	<b>16-0</b> /8-0	36/-
	6 7	14	2	27	20	7-0/11-0	4/8
10	2 5	10	2	33	15	9-0/6-0	25/3
10	8	11	2	24	4	12-0/6-0	14/5
2 14	1 11	16	4	21	7	13-0/13-0	24/9
3 10	7	8	6	16	27	14-0/10-0	4/13
5 7	7	0	0	25	10	10-0/7-0	20/-
3 <b>25</b>	<b>5</b> 13	9	5	13	12	8-0/11-0	13/2
5 14	1 14	6	10	41	17	10-0/12-0	7/7
3 9	13	6	6	40	15	9-0/12-0	6/16
12	2 6	16	0	14	14	13-0/9-0	22/5
			9-2/1-1/1-1		10-2/0-2/1-0		
	-0 6	-0 6-2/2-2/3-0	-0 6-2/2-2/3-0 9-2/1	-0 6-2/2-2/3-0 9-2/1-1/1-1	-0 6-2/2-2/3-0 9-2/1-1/1-1 10-2/0	-0 6-2/2-2/3-0 9-2/1-1/1-1 10-2/0-2/1-0	-0 6-2/2-2/3-0 9-2/1-1/1-1 10-2/0-2/1-0

<sup>\*</sup> Superlatives in bold



# 2014-15 WCC Standings (as of 12/29/14)

	Overall	Pct	WCC	Pct
Gonzaga	13-1	.929	2-0	1.000
Saint Mary's	9-3	.750	2-0	1.000
Pepperdine	8-4	.667	1-0	1.000
BYU	11-4	.733	1-1	.500
Portland	10-4	.714	1-1	.500
San Francisco	7-7	.500	1-1	.500
Santa Clara	6-7	.462	1-1	.500
Loyola Marymount	4-9	.308	0-1	.000
Pacific	8-6	.571	0-2	.000
San Diego	7-7	.500	0-2	.000

# 2014-15 WCC Players of the Week

Nov. 1/	Brandon Clark, Santa Clar
Nov. 24	Brad Waldow, Saint Mary's
Dec. 1	Kevin Pangos, Gonzaga
Dec. 8	Kyle Collinsworth, BYU
Dec. 15	Kyle Wiltjer, Gonzaga
Dec. 22	Dulani Robinson, Pacific
Dec. 29	Kyle Collinsworth, BYU

# 2014-15 Preseason All-WCC Team

Player	School	Yr.	Pos.
Jared Brownridge	Santa Clara	So.	G
Kyle Collinsworth	BYU	Jr.	G
Stacy Davis	Pepperdine	Jr.	F
Johnny Dee	San Diego	Sr.	G
Tyler Haws	BYU	Sr.	G
Przemek Karnowski	Gonzaga	Jr.	С
Kevin Pangos	Gonzaga	Sr.	G
Kruize Pinkins	San Francisco	Sr.	F
Thomas van der Mars	Portland	Sr.	С
Brad Waldow	Saint Mary's	Sr.	С

# 2014-15 WCC Preseason Poll

Team (First Place Votes)	Point
1. Gonzaga (9)	81
2. BYU (1)	69
3. Saint Mary's	62
4. San Francisco	59
5. San Diego	47
6. Portland	45
7. Pepperdine	29
7. Santa Clara	29
9. Loyola Marymount	19
10. Pacific	10

TEAM		
WCC Stats (as of 12/29/14)	All	Conf
Scoring Offense	1	1
Scoring Defense	10	10
Scoring Margin	2	5
FT Percentage	1	3
FG Percentage	3	4
FG Percentage Defense	8	8
3FG Percentage	4	7
3FG Percentage Defense	6	8
3-Point FG Made/Game	1	T4
Rebounding Offense	1	4
Rebounding Defense	9	8
Rebounding Margin	6	8
Blocked Shots	5	10
Assists	1	T2
Steals	1	T2
Turnover Margin	1	5
Assist/Turnover Ratio	2	4
Offensive Rebounds	1	T6
Defensive Rebounds	2	3
Defensive Reb Pct	4	3
Offensive Reb Pct	6	9
NCAA Stats (as of 12/29/14)	Rank	Actual
Won-Lost Percentage	68	73.3
Scoring Offense	1	88.1
Scoring Defense	329	75.9
Scoring Margin	49	12.1
Field-Goal Percentage	61	46.9
Field-Goal Pct Defense	226	43.6
3-Point Field Goals/Game	17	8.9
3-Point Field-Goal Pct	55	38.1
3-Point FG Defense	219	34.5
Free-Throw Percentage	6	76.7
Rebound Margin	77	4.9
Assists Per Game	9	18.1
Assist Turnover Ratio	23	1.41
Blocked Shots Per Game	277	2.6
Steals Per Game	39	8.5
Turnovers Per Game	140	12.9
Turnover Margin	72	2.3
Personal Fouls Per Game	275	20.4

INDIVIDUAL				
WCC (as of 12/29/14)	Top BYU player - All	Rank	Top BYU player - Conf	Rank
Scoring	Tyler Haws	1	Tyler Haws	T1
Rebounding	Kyle Collinsworth	3	Kyle Collinsworth	T3
FG Percentage	Anson Winder	9	Kyle Collinsworth	12
Assists	Kyle Collinsworth	3	Kyle Collinsworth	1
FT Percentage	Tyler Haws	1	Tyler Haws	9
Steals	Kyle Collinsworth	1	Winder/Collinsworth	T6
3FG Percentage	Anson Winder	14	Skyler Halford	T13
3FG Made/Game	Chase Fischer	3	Skyler Halford	T3
Blocked Shots	-	-	Kyle Collinsworth	T7
Assist/TO Ratio	Kyle Collinsworth	10	Tyler Haws	T4
Offensive Rebounds	Kyle Collinsworth	T11	Kyle Collinsworth	T3
Defensive Rebounds	Kyle Collinsworth	3	Kyle Collinsworth	T4
Minutes Played	Tyler Haws	8	Tyler Haws	5
NOAA Ct-t- (f 10/00/14)	DVII DI	Dauli	A = 4 = 1	

NCAA Stats (as of 12/29/14)	BYU Player	Rank	Actual
Points Per Game	Tyler Haws	7	22.1
Field Goal Percentage	Anson Winder	65	54.0
3-Point FGs Per Game	Chase Fischer	38	2.93
3-Point FG Percentage	Chase Fischer	60	40.4
Free-Throw Percentage	Tyler Haws	26	88.7
Rebounds Per Game	Kyle Collinsworth	88	7.8
Assists Per Game	Kyle Collinsworth	31	5.6
Steals Per Game	Kyle Collinsworth	40	2.21
Double-Doubles	Kyle Collinsworth	24	5
Triple-Doubles	Kyle Collinsworth	1	2
Free Throws Made	Tyler Haws	1	94
Free Throw Attempts	Tyler Haws	3	106

В	YU BASKETBALL						ROSTE	ER AND CAREER HIGHS
No	. Name	Pos.	Ht.	Wt.	Yr.	Hometown (Previous School)	Pronunciations	
1	Chase Fischer	G	6-3	195	Jr.	Ripley, W.Va. (Wake Forest)		000 1450014
2	Jordan Ellis	G	6-1	185	Jr.	Medford, Ore. (North Medford HS)	JAMAL AYTES	BOB MEDINA
3	Tyler Haws	G	6-5	200	Sr.	Alpine, Utah (Lone Peak HS)	ATE-s or 8's	meh-DEE-nuh
5	Kyle Collinsworth	G	6-6	215	Jr.	Provo, Utah (Provo HS)	- SKYLER HALFORD	TERRY NASHIF
10	Ryan Andrus	G	6-10	220	Fr.	American Fork, Utah (American Fork HS)	- HAL-ford	NASH-if
12	Josh Sharp	F	6-7	185	Sr.	Highland, Utah (Utah)	_	
15	Jake Toolson	G	6-5	210	Fr.	Gilbert, Ariz. (Highland HS)	CORBIN KAUFUSI	ROBERT RAMOS
20	Anson Winder	G	6-3	195	Sr.	Las Vegas, Nev. (Bishop Gorman HS)	KAW-foo-see	RAY-mus
21	Kyle Davis*	F	6-7	225	Jr.	Draper, Utah (Utah State)	_	
23	Skyler Halford	G	6-1	180	Sr.	Orem, Utah (SLCC)	ANSON WINDER	
24	Frank Bartley IV	G	6-3	200	So.	Baton Rouge, La. (Future College Prep)	AN-sun WINE-der	
25	Jordan Chatman	G	6-4	195	Fr.	Vancouver, Wash. (Union HS)	_	
30	Dalton Nixon	F	6-8	230	Fr.	Orem, Utah (Orem HS)	_	
33	Nate Austin	F	7-0	230	Sr.	Alpine, Utah (Lone Peak HS)		
35	Isaac Neilson	С	6-10	230	Fr.	Mission Viejo, Calif. (Mission Viejo HS)	_	
40	Jamal Aytes	F	6-6	230	So.	San Diego, Calif. (JSerra Catholic HS)	_	
41	Luke Worthington	F	6-10	245	So.	Mequon, Wis. (Homestead HS)		
44	Corbin Kaufusi	С	6-10	260	Fr.	Provo, Utah (Timpview HS)	_	

Head Coach: Dave Rose, 10th year (Houston, 1983)

Assistant Coaches: Terry Nashif (BYU, 2005); Tim LaComb (Utah, 2006); Mark Pope (Kentucky, 1996)

Director of Basketball Operations: Cody Fueger (Utah, 2006) Coordinator of Player Development: Garrett Faucette (BYU, 2008)

Team Trainer: Robert Ramos (BYU, 1995)

Strength and Conditioning Coach: Bob Medina (UNLV, 1988)

201	4-15 SEASON AN	D CARE	ER HIGHS		
#	Player		Points	Rebounds	Assists
1	Chase Fischer	Season Career	30 vs. Chaminade same	5 vs. Hawaii same	5, twice, last vs. Hawai'i same
2	Jordan Ellis	Season Career	2 vs. SVU same	2 vs. Chaminade same	1, twice, last vs. Hawai'i same
3	Tyler Haws	Season Career	35 at Utah State 48 at Portland (13-14)	8 vs. Utah 13 vs. Weber State (13-14)	6 vs. Portland 6 vs. Idaho State (09-10), vs. Portland (14-15)
5	Kyle Collinsworth	Season Career	21, twice, last vs. Portland 23 vs. Loyola Marymount (13-14)	15 vs. UMass 16 vs. Loyola Marymount (13-14)	10 vs. Hawai'i, vs. Gonzaga same
12	Josh Sharp	Season Career	4 vs. Southern Virginia 14 at Gonzaga (12-13), vs. SCU (12-13)	4 vs. Southern Virginia 12 vs. LMU (12-13)	1, twice, last vs. EKU 3, 3 times, last vs. Oregon (13-14)
15	Jake Toolson	Season Career	15 vs. Southern Virginia same	7 vs. Southern Virginia same	4 vs. Southern Virginia same
20	Anson Winder	Season Career	25 vs. UMass same	8 vs. Chaminade same	6 vs. Hawai'i 9 vs. Northern Arizona (11-12)
23	Skyler Halford	Season Career	18 vs. Long Beach State 28 vs. San Diego (13-14)	5 vs. Portland 6, twice, last vs. Santa Clara (13-14)	7 vs. Long Beach State same
24	Frank Bartley IV	Season Career	6 vs. Gonzaga 16 vs. Mount St. Mary's (13-14)	6 vs. Southern Virginia 7 vs. Mount St. Mary's, at LMU (13-14)	7 vs. Southern Virginia same
30	Dalton Nixon	Season Career	10 vs. Southern Virginia same	4 vs. Weber State, vs. Stanford same	2 vs. Southern Virginia, vs. San Diego State same
33	Nate Austin	Season Career	8 vs. Arkansas-Little Rock 15 vs. Weber State (11-12)	11 vs. Arkansas-Little Rock 16 vs. San Francisco (13-14)	3 vs. Long Beach State, vs. Chaminade 4 vs. ENMU (12-13), vs. PVAMU (13-14)
35	Isaac Neilson	Season Career	15 at Weber State same	7 vs. Southern Virginia same	2 vs. Southern Virginia same
41	Luke Worthington	Season Career	12 vs. Southern Virginia same	6 at Utah State same	1, 7 times, last vs. UMass same
44	Corbin Kaufusi	Season Career	8 vs. Chaminade same	6 vs. Chaminade same	1, twice, last vs. Portland same

GEOGRAPHIC BREAKDOWN								
Arizona	Jake Toolson							
California	Jamal Aytes, Isaac Neilson							
Louisiana	Frank Bartley IV							
Nevada	Anson Winder							
Oregon	Jordan Ellis							
Utah	Ryan Andrus, Nate Austin, Kyle Collinsworth, Kyle Davis, Skyler Halford, Tyler Haws, Corbin Kaufusi, Dalton Nixon, Josh Sharp							
Washington	Jordan Chatman							
West Virginia	Chase Fischer							
Wisconsin	Luke Worthington							

CLASS BREAKD	OWN		
Seniors	Juniors	Sophomores	Freshmen
Nate Austin Skyler Halford Tyler Haws Josh Sharp Anson Winder	Kyle Collinsworth Kyle Davis* Jordan Ellis Chase Fischer	Jamal Aytes Frank Bartley IV Luke Worthington	Ryan Andrus Jake Toolson Jordan Chatman Dalton Nixon Isaac Neilson Corbin Kaufusi
1	*Sitting out in 2014-15 d	ue to NCAA transfer rules	3

BYU BASKETBALL CHASE FISCHER

# #1 • CHASE FISCHER 6-3 • 195 • JR • GUARD



RIPLEY, WEST VIRGINIA WAKE FOREST

# 2014-15 SEASON HIGHS

	10 02/100111110110
PTS	30 vs. Chaminade - 11/25/14
1st H	27 vs. Chaminade - 11/25/14
2nd H	12 vs. Hawai'i - 12/6/14
REB	5 vs. Hawai'i – 12/6/14
AST	5, twice, last vs. Hawai'i - 12/6/14
STL	3 vs. Hawai'i - 12/6/14
BLK	1 vs. SDSU - 11/24/14
FGM	10 vs. Chaminade – 11/25/14
FGA	14, twice, last vs. Stanford - 12/20/14
3PM	10 vs. Chaminade – 11/25/14
3PA	13 vs. Chaminade – 11/25/14
FTM	5 vs. LBSU - 11/14/14
FTA	5, twice, last vs. Hawai'i - 12/6/14

#### Career 14-15 Double-Figure Points 10 (9-1) same 20-plus Points 3 (3-0) same Double-Figure Reb 0(0-0)same Double-Doubles 0 (0-0) 3-plus Steals 1 (1-0) same 3-plus Blocks 0 (0-0) same 3-plus 3-point FG 7 (6-1) same

2 (2-0)

0 (0-0)

0 (0-0)

**CAREER STATISTICS (ALL GAMES)** 

same

same

**MISCELLANEOUS** 

Scoring Leader

Rebound Leader

Assist Leader

# 2014-15 SEASON - PPG: 13.4 RPG: 2.0 APG: 2.5 SPG: 1.0 BPG: 0.1 FG%: .431 3FG%: .404 FT%: .781

#### Last Time Out

• Totaled 16 points, 3 rebounds, 2 assists and 2 steals vs. Portland

#### In 2014-15 • Junior

- A team captain
- Set a BYU record with 10 threes vs. Chaminade for a career-high 30 points
- Scored 17 points on 4 of 8 3-point shooting and 5 of 5 from the free throw line ... also had 5 assists, 3 rebounds and 1 steal vs. Long Beach State
- Totaled 19 points on 7 of 12 shooting, 4 of 7 from three, vs. UALR
  Had 20 points, hit 4 of 8 threes, added 3 rebounds and 2 assists vs.
- Totaled 20 points, 5 boards, 5 assists and 3 steals vs. Hawai'i

#### Before BYU

EKU

- Played in 62 games and started six times for the Wake Forest Demon Deacons in 2011-12 and 2012-13
- A team captain as a sophomore in 2012-13
- As a sophomore averaged 4.5 points and 1.1 rebounds in 14.2 minutes per game while shooting .395 from the field, .422 from three and .600 from the free-throw line
- Scored a career-high 15 points while hitting a career-best 5 of 8 from three vs. High Point on Dec. 5, 2012
- Scored in double figures five times and hit two-plus threes 10 times
- As a freshman in 2011-12 averaged 6.3 points, 2.2 rebounds and 1.5 assists in 26.1 minutes per game and shot .350 from the field, .320 from three and .821 from the free-throw line

- Scored in double figures nine times and hit two-plus threes 12 times
- · Prepped at Ripley High School
- A 2011 first-team Parade All-American
- 2011 Gatorade Boys Basketball Player of the Year for the state of West Virginia and a McDonald's All-America nominee
- Two-time first team all-state selection in 2009-10 and 2010-11
- Received the 2011 Bill Evans Award, which goes to the state's player of the year (was second in the voting as a junior)

#### <u>Personal</u>

- · Parents are John and Robin Fischer
- Older brother Noah played college basketball at Marshall and University of Charleston
- Before committing to Wake Forest was also recruited by Marshall, Ohio, UCF and VCU

2014-15 GAME	E-BY-GA	ME																						
Opponent	Date	GS	Min	FG	FGA	Pct	3FG	FGA	Pct	FT	FTA	Pct	Off	Def	TR	Avg	PF	F0	Α	TO	Blk	Stl	Pts	Avg
Long Beach State	11/14/14	*	31	4	9	.444	4	8	.500	5	5	1.000	0	3	3	3.0	3	0	5	2	0	1	17	17.0
Arkansas-Little Rock	11/18/14	*	28	7	12	.583	4	7	.571	1	1	1.000	0	2	2	2.5	1	0	1	2	0	1	19	18.0
Southern Virginia	11/19/14	*	16	4	9	.444	0	4	.000	2	4	.500	0	3	3	2.7	1	0	3	2	0	0	10	15.3
vs. San Diego State	11/24/14	*	42	4	13	.308	3	9	.333	0	0	.000	0	1	1	2.3	2	0	2	3	1	1	11	14.3
vs. Chaminade	11/25/14	*	23	10	14	.714	10	13	.769	0	0	.000	0	0	0	1.8	2	0	3	0	0	1	30	17.4
vs. Purdue	11/26/14	*	38	2	11	.182	2	11	.182	1	2	.500	0	3	3	2.0	1	0	2	3	0	1	7	15.7
Eastern Kentucky	11/29/14	*	27	7	12	.583	4	8	.500	2	3	.667	0	3	3	2.1	2	0	2	3	0	0	20	16.3
at Utah State	12/02/14	*	17	1	9	.111	1	5	.200	0	0	.000	1	2	3	2.3	1	0	1	0	0	1	3	14.6
vs. Hawai'i	12/06/14	*	32	6	11	.545	4	9	.444	4	5	.800	1	4	5	2.6	2	0	5	3	0	3	20	15.2
Utah	12/10/14	*	22	1	5	.200	1	5	.200	0	0	.000	0	0	0	2.3	4	0	1	1	0	0	3	14.0
at Weber State	12/13/14	*	33	4	8	.500	4	7	.571	1	2	.500	0	0	0	2.1	3	0	4	1	0	0	13	13.9
Stanford	12/20/14	*	31	6	14	.429	2	6	.333	2	2	1.000	1	0	1	2.0	1	0	3	3	0	2	16	14.1
UMass	12/23/14	*	35	3	12	.250	2	8	.250	0	0	.000	0	1	1	1.9	1	0	2	1	0	2	8	13.6
Gonzaga	12/27/14	*	19	2	7	.286	1	6	.167	3	4	.750	1	1	2	1.9	2	0	1	2	0	0	8	13.2
Portland	12/29/14	*	27	5	7	.714	2	3	.667	4	4	1.000	1	2	3	2.0	2	0	2	2	0	2	16	13.4
at Santa Clara	01/01/15																							
at San Francisco	01/03/15																							
Pepperdine	01/08/15																							
Loyola Marymount	01/10/15																							
at Pacific	01/15/15																							
at Saint Mary's	01/17/15																							
at San Diego	01/24/15																							
San Francisco	01/29/15																							
Santa Clara	01/31/15																							
at Pepperdine	02/05/15																							
at Loyola Marymount	02/07/15																							
Saint Mary's	02/12/15																							
Pacific	02/14/15																							
San Diego	02/19/15																							
at Portland	02/26/15																							
at Gonzaga	02/28/15																							
Totals		15	421	66	153	.431	44	109	.404	25	32	.781	5	25	30	2.0	28	0	37	28	1	15	201	13.4

Year	GP	GS	IVIIN	Avg	FG	FGA	PCT	3FG	FGA	PCt	F1	FIA	PCt	Off	Det	IK	Avg	PF	FO	А	10	BIK	Sti	Pts	Avg
2014-15	15	15	421	28.1	66	153	.431	44	109	.404	25	32	.781	5	25	30	2.0	28	0	37	28	1	15	201	13.4
TOTAL	15	15	421	28.1	66	153	.431	44	109	.404	25	32	.781	5	25	30	2.0	28	0	37	28	1	15	201	13.4
CAREE	R STA	TIST	ICS (C	CONF	EREN	ICE G	AME	S)																	
Year	GP	GS	Min	Avg	FG	FGA	Pct	3FG	FGA	Pct	FT	FTA	Pct	Off	Def	TR	Avg	PF	FO	Α	TO	Blk	Stl	Pts	Avg
2014-15	2	2	46	23.0	7	14	.500	3	9	.333	7	8	.875	2	3	5	2.5	4	0	3	4	0	2	24	12.0
TOTAL	2	2	46	23.0	7	14	.500	3	9	.333	7	8	.875	2	3	5	2.5	4	0	3	4	0	2	24	12.0

BYU BASKETBALL JORDAN ELLIS

# #2 • JORDAN ELLIS 6-1 • 180 • JR • GUARD

MEDFORD, OREGON **PORTLAND STATE** 

2014-15 SEASON - PPG: 0.4 RPG: 0.4 APG: 0.4 SPG: 0.0 BPG: 0.0 FG%: 1.000 3FG%: .000 FT%: .000

#### Last Time Out

• Did not play vs. Portland

#### In 2014-15 • Junior

• Scored 2 points in 16 minutes during his BYU debut against SVU

- A three-time letterwinner at North Medford High School
   A three-time first-team all-conference honoree
- North Medford's all-time leading scorer
- Lettered in football and track
- Also attended Grayson County College in Texas and Portland State prior to BYU

- · Parents are Jerry and Dee Ellis
- · Has two brothers and one sister
- Served a two-year mission for The Church of Jesus Christ of Latterday Saints in Boston, Massachusetts

2	014	-15 SEASON HIGHS
РΊ	S	2 vs. SVU - 11/19/14
18	t H	_
2r	nd H	2 vs. SVU - 11/19/14
RE	В	2 vs. Chaminade – 11/25/14
AS	ST	1, twice, last vs. Hawai'i - 12/6/14
ST	L	_
BL	K	_
F	Mi	1 vs. SVU - 11/19/14
FG	àΑ	1 vs. SVU - 11/19/14
3F	PM	_
3F	PA	_
FT	M	_
FT	Ά	_

MISCELLANE	OUS	
	14-15	Career
Double-Figure Points	0 (0-0)	same
20-plus Points	0 (0-0)	same
Double-Figure Reb	0 (0-0)	same
Double-Doubles	0 (0-0)	same
3-plus Steals	0 (0-0)	same
3-plus Blocks	0 (0-0)	same
3-plus 3-point FG	0 (0-0)	same
Scoring Leader	0 (0-0)	same
Rebound Leader	0 (0-0)	same
Assist Leader	0 (0-0)	same

2014-15 GAME	E-BY-GA	ME																						
Opponent	Date	GS	Min	FG	FGA	Pct	3FG	FGA	Pct	FT	FTA	Pct	Off	Def	TR	Avg	PF	F0	Α	T0	Blk	Stl	Pts	Avg
Long Beach State	11/14/14											D۱	IΡ											
Arkansas-Little Rock	11/18/14											D۱	IΡ											
Southern Virginia	11/19/14		16	1	1	1.000	0	0	.000	0	0			0	0	0.0	1	0	0	0	0	0	2	2.0
vs. San Diego State	11/24/14											DN	IP.											
vs. Chaminade	11/25/14		5	0	0	.000	0	0	.000	0	0	.000	0	2	2	1.0	0	0	1	0	0	0	0	1.0
vs. Purdue	11/26/14											DN	IP.											
Eastern Kentucky	11/29/14		0+	0	0	.000	0	0	.000	0	0	.000	0	0	0	0.7	0	0	0	0	0	0	0	0.7
at Utah State	12/02/14											DN	IP.											
vs. Hawai'i	12/06/14		1	0	0	.000	0	0	.000	0	0	.000	0	0	0	0.5	0	0	1	1	0	0	0	0.5
Utah	12/10/14											DN	IP.											
at Weber State	12/13/14											D١	IP.											
Stanford	12/20/14											DN	IP.											
UMass	12/23/14		0+	0	0	.000	0	0	.000	0	0	.000	0	0	0	0.4	0	0	0	0	0	0	0	0.4
Gonzaga	12/27/14											D۱	IP.											
Portland	12/29/14											DN	IP.											
at Santa Clara	01/01/15																							
at San Francisco	01/03/15																							
Pepperdine	01/08/15																							
Loyola Marymount	01/10/15																							
at Pacific	01/15/15																							
at Saint Mary's	01/17/15																							
at San Diego	01/24/15																							
San Francisco	01/29/15																							
Santa Clara	01/31/15																							
at Pepperdine	02/05/15																							
at Loyola Marymount	02/07/15																							
Saint Mary's	02/12/15																							
Pacific	02/14/15																							
San Diego	02/19/15																							
at Portland	02/26/15																							
at Gonzaga	02/28/15																							
Totals		0	22	1	1	1.000	0	0	.000	0	0	.000	0	2	2	0.4	1	0	2	1	0	0	2	0.4

CAREE	R STA	TIST	CS (A	LL G	AMES	S)																			
Year	GP	GS	Min	Avg	FG	FGA	Pct	3FG	FGA	Pct	FT	FTA	Pct	Off	Def	TR	Avg	PF	FO	Α	TO	Blk	Stl	Pts	Avg
2014-15	5	0	22	4.4	1	1	1.000	0	0	.000	0	0	.000	0	2	2	0.4	1	0	2	1	0	0	2	0.4
TOTAL	5	0	22	4.4	1	1	1.000	0	0	.000	0	0	.000	0	2	2	0.4	1	0	2	1	0	0	2	0.4
CAREE	RSTA	TIST	ICS (C	ONF	EREN	ICE G	AMES	S)																	

CAREE	R STA	ITSTI	ics (c	CONF	EREN	ICE G	AME	S)																	
Year	GP	GS	Min	Avg	FG	FGA	Pct	3FG	FGA	Pct	FT	FTA	Pct	Off	Def	TR	Avg	PF	FO	Α	TO	Blk	Stl	Pts	Avg
2014-15																									
TOTAL																									

BYU BASKETBALL TYLER HAWS

#### #3 • TYLER HAWS 6-5 • 195 • SR • GUARD



ALPINE, UTAH LONE PEAK HS

# 2014-15 SEASON HIGHS

2017	- 13 SEASON HIGHS
PTS	35 at Utah State - 12/2/14
1st H	16 vs. Portland – 12/29/14
2nd H	26 at Utah State – 12/2/14
REB	8 vs. Utah – 12/10/14
AST	6 vs. Portland – 12/29/14
STL	3 vs. LBSU - 11/14/14
BLK	3 vs. Purdue – 11/26/14
FGM	10, twice, last at Utah State - 12/2/14
FGA	24 vs. SDSU - 11/24/14
3PM	5 vs. SDSU - 11/24/14
3PA	9 vs. SDSU - 11/24/14
FTM	13 vs. Purdue – 11/26/14
FTA	14 vs. Purdue – 11/26/14

#### **CAREER HIGHS** 48 at Portland - 1/23/14 1st H 29, vs. Virginia Tech – 12/29/12 32 at Portland - 1/23/14 (includes OT) 13 vs. Weber State - 11/08/13 RFB AST 6, twice, last vs. Portland – 12/29/14 4 vs. Air Force - 2/13/10 BI K 3 vs. Purdue - 11/26/14 FGM 17 at Portland - 1/23/14 34 at Portland - 1/23/14 FGA 3PM 6 vs. Virginia Tech - 12/29/12 3PA 9 vs. San Diego State - 11/24/14 FTM 14, twice, last vs. USF - 3/10/14

FTA

MISCELLANE	ous	
	14-15	Career
Double-Figure Points	14 (10-4)	102 (74-28)
20-plus Points	9 (6-3)	59 (42-17)
Double-Figure Reb	0 (0-0)	3 (3-0)
Double-Doubles	0 (0-0)	3 (3-0)
3-plus Steals	1 (1-0)	12 (10-2)
3-plus Blocks	1 (0-1)	1 (0-1)
3-plus 3-point FG	5 (3-2)	17 (13-4)
Scoring Leader	11 (7-4)	60 (40-20)
Rebound Leader	1 (1-0)	14 (11-3)
Assist Leader	2 (2-0)	14 (9-5)

14, 5 times, last vs. Purdue - 11/26/14

# 2014-15 SEASON - PPG: 22.1 RPG: 4.3 APG: 2.6 SPG: 0.7 BPG: 0.3 FG%: .471 3FG%: .380 FT%: .887

#### Last Time Out

 Posted 24 points, 5 rebounds and 2 steals while tying his career high in assists with 6 against Portland

#### In 2014-15 • Senior

- A team captain
- Named Preseason All-WCC as voted on by the league's coaches
- Scored a season-high 32 points, hit 13 of 14 from the free throw line and added a career-best 3 blocks against Purdue
- Scored a season-high 26 points and hit a season-best 5 threes vs. SDSU
- Scored 26 points on 10 of 15 shooting from the field and added 4 rebounds and 4 assists vs. EKU
- Scored a season-high 35 points on 10 of 19 shooting from the field, 12 of 13 from the free throw line vs. Utah State ... added 6 rebounds, 2 assists and 1 steal
- · Had a streak of 60-consecutive games scoring in double figures

#### In 2013-14 • Junior

- Named an Honorable Mention All-American by the Associated Press

  Named WCC Player of the Year, to the All-WCC Team and the WCC All-Tournament Team
- Named to the USBWA All-District VIII First Team, the NABC All-District 9 First Team and the Basketball Times All-District Team (Rockies)
- Named to the All-High Major First Team, the WCC Player of the Year and to
- the All-WCC First Team by CollegeSportsMadness.com
- Two-time WCC Player of the Week (Jan. 13, Feb. 1)

44 45 0 ANG DV 0 ANG

- Named the Co-Male Athlete of the Year and received the Floyd Johnson Service Award at the 2014 Y Awards
- Ranked 6th in the nation in points per game at 23.2 (6th all-time at BYU for a single season), 5th in total points, 6th in field goal attempts and field goals

made, 5th in free throws made, 27th in attempts and 19th in free throw percentage

#### In 2012-13 • Sophomore

- Named to All-West Coast Conference Team, USBWA All-District VIII First Team and NABC All-District 9 First Team
- Ranked 7th in the NCAA in scoring (the only BYU sophomore to finish in the top 10 and only the fifth Cougar to do so), 102nd in field goal percentage and 17th in free throw percentage

#### In 2011-12 • Freshman

- Named to All-MWC Third Team, Academic All-MWC and the HoopTV Las Vegas Classic All-Tournament Team
- Averaged 11.3 points and 4.2 rebounds and shot .498 from the field, .368 from three and .917 from the free throw line

#### Before BYU

- Played for Quincy Lewis at Lone Peak High School
- Named Deseret News Mr. Basketball as a junior and senior
- · Led Lone Peak to state titles as a sophomore and junior
- Participated in the NBA Top 100 camp in Charlottesville, Va., and the Reebok All-America camp in Philadelphia in summer of 2008

- Parents are Marty and Tiffanie Haws
- Served a mission for The Church of Jesus Christ of Latter-day Saints in the Philippines
- Was born in Belgium

2014-15 GAM	E-BY-GA	ME																						
Opponent	Date	GS	Min	FG	FGA	Pct	3FG	FGA	Pct	FT	FTA	Pct	Off	Def	TR	Avg	PF	F0	Α	TO	Blk	Stl	Pts	Avg
Long Beach State	11/14/14	*	33	7	13	.538	2	5	.400	5	6	.833	0	3	3	3.0	3	0	1	4	1	3	21	21.0
Arkansas-Little Rock	11/18/14	*	30	6	11	.545	1	4	.250	5	6	.833	0	4	4	3.5	0	0	5	1	0	2	18	19.5
Southern Virginia	11/19/14	*	17	3	10	.300	0	2	.000	7	7	1.000	1	2	3	3.3	2	0	1	2	0	0	13	17.3
vs. San Diego State	11/24/14	*	48	9	24	.375	5	9	.556	3	4	.750	2	0	2	3.0	1	0	1	4	0	1	26	19.5
vs. Chaminade	11/25/14	*	16	6	7	.857	1	2	.500	6	6	1.000	1	0	1	2.6	2	0	3	0	0	0	19	19.4
vs. Purdue	11/26/14	*	40	9	19	.474	1	3	.333	13	14	.929	0	5	5	3.0	0	0	2	2	3	0	32	21.5
Eastern Kentucky	11/29/14	*	31	10	15	.667	4	8	.500	2	2	1.000	2	2	4	3.1	1	0	4	2	0	0	26	22.1
at Utah State	12/02/14	*	32	10	19	.526	3	8	.375	12	13	.923	2	4	6	3.5	3	0	2	2	0	1	35	23.8
vs. Hawai'i	12/06/14	*	34	9	17	.529	2	5	.400	10	10	1.000	2	5	7	3.9	2	0	1	1	0	1	30	24.4
Utah	12/10/14	*	39	9	22	.409	3	5	.600	2	3	.667	2	6	8	4.3	3	0	1	2	1	0	23	24.3
at Weber State	12/13/14	*	31	5	10	.500	1	2	.500	8	10	.800	2	5	7	4.5	1	0	5	4	0	1	19	23.8
Stanford	12/20/14	*	33	8	15	.533	3	7	.429	5	7	.714	1	2	3	4.4	1	0	4	0	0	0	24	23.8
UMass	12/23/14	*	27	2	9	.222	0	3	.000	0	1	.000	0	3	3	4.3	0	0	2	0	0	0	4	22.3
Gonzaga	12/27/14	*	33	4	12	.333	0	3	.000	9	9	1.000	0	4	4	4.3	1	0	1	0	0	0	17	21.9
Portland	12/29/14	*	35	8	20	.400	1	5	.200	7	8	.875	1	4	5	4.3	2	0	6	1	0	2	24	22.1
at Santa Clara	01/01/15																							
at San Francisco	01/03/15																							
Pepperdine	01/08/15																							
Loyola Marymount	01/10/15																							
at Pacific	01/15/15																							
at Saint Mary's	01/17/15																							
at San Diego	01/24/15																							
San Francisco	01/29/15																							
Santa Clara	01/31/15																							
at Pepperdine	02/05/15																						Ш	
at Loyola Marymount	02/07/15																							
Saint Mary's	02/12/15																						Ш	
Pacific	02/14/15																							
San Diego	02/19/15																							
at Portland	02/26/15																							
at Gonzaga	02/28/15																							
Totals		15	479	105	223	.471	27	71	.380	94	106	.887	16	49	65	4.3	22	0	39	25	5	11	331	22.1

CAREE	R STA	TISTI	ICS (A	LLL G	AMES	S)																			
Year	GP	GS	Min	Avg	FG	FGA	Pct	3FG	FGA	Pct	FT	FTA	Pct	Off	Def	TR	Avg	PF	FO	Α	TO	Blk	Stl	Pts	Avg
2009-10	35	33	924	26.4	131	263	.498	25	68	.368	110	120	.917	49	97	146	4.2	53	0	54	41	5	26	397	11.3
2012-13	36	36	1235	34.3	276	571	.483	43	113	.381	185	211	.877	49	116	165	4.6	54	0	71	71	5	45	780	21.7
2013-14	33	33	1143	34.6	252	544	.463	40	99	.404	223	253	.881	33	93	126	3.8	75	1	49	63	9	34	767	23.2
2014-15	15	15	479	31.9	105	223	.471	27	71	.380	94	106	.887	16	49	65	4.3	22	0	39	25	5	11	331	22.1
TOTAL	119	117	3781	31.8	764	1601	.477	135	351	.385	612	690	.887	147	355	502	4.2	204	1	213	200	24	116	2275	19.1

CAREE	R STA	TIST	ics (c	CONF	EREN	ICE G	AME	S)																	
Year	GP	GS	Min	Avg	FG	FGA	Pct	3FG	FGA	Pct	FT	FTA	Pct	Off	Def	TR	Avg	PF	FO	Α	TO	Blk	Stl	Pts	Avg
2009-10	16	16	424	26.5	57	129	.442	14	37	.378	51	55	.927	24	40	64	4.0	18	0	28	18	2	13	179	11.2
2012-13	16	16	562	35.1	117	247	.474	15	41	.366	80	98	.816	18	55	73	4.6	24	0	24	26	0	18	329	20.6
2013-14	18	18	617	34.3	143	298	.480	23	50	.460	114	131	.870	13	40	53	2.9	40	1	29	34	7	19	423	23.5
2014-15	2	2	68	34.0	12	32	.375	1	8	.125	16	17	.941	1	8	9	4.5	3	0	7	1	0	2	41	20.5
TOTAL	52	52	1671	32.1	329	706	.466	53	136	.390	261	301	.867	56	143	199	3.8	85	1	88	79	9	52	972	18.7

BYU BASKETBALL KYLE COLLINSWORTH

# #5 • KYLE COLLINSWORTH 6-6 • 210 • JR • GUARD



PROVO, UTAH

# **PROVO HS**

## 2014-15 SEASON HIGHS 21, twice, last vs. Portland - 12/29/14 12 at Utah State - 12/2/14

ISLI	12 at Otali State - 12/2/14
2nd H	16, twice, last vs. Portland – 12/29/14
REB	15 vs. UMass - 12/23/14
AST	10 twice, last vs. Gonzaga – 12/27/14
STL	6 vs. Purdue – 11/26/14
BLK	2, twice, last vs. Portland - 12/29/14
FGM	8 vs. Hawai'i – 12/6/14
FGA	15 vs. Utah - 12/10/14
3PM	1, 5 times, last vs. Gonzaga – 12/27/14
3PA	2, 5 times, last vs. Gonzaga – 12/27/14
FTM	10 at Utah State - 12/2/14

#### 23 vs. LMU - 3/8/14 16 vs. LMU - 3/8/14 1st H 16 vs. SDSU - 11/24/14 16 vs. LMU - 3/8/14 RFB AST 10 vs. Hawai'i - 12/6/14 6 vs. Purdue - 11/26/14 STL BLK 3, twice, last vs. LMU - 1/11/14

13 vs. Portland - 12/29/14

**CAREER HIGHS** 

FTA

DLIT	of thiody last voi Line 17 1 17 1
FGM	10 vs. LMU - 3/8/14
FGA	16 vs. San Francisco – 3/10/14
3PM	2, twice, last at UMass - 1/1/11
3PA	5 vs. Fresno Pacific - 1/1/11
FTM	10 at Utah State - 12/2/14

FTA 13 vs. Portland - 12/29/14 MISCELLANEOUS

	14-15	Career
Double-Figure Points	11 (7-4)	51 (37-14)
20-plus Points	3 (2-1)	6 (5-1)
Double-Figure Reb	5 (4-1)	18 (14-4)
Double-Doubles	5 (4-1)	13 (10-3)
3-plus Steals	6 (4-2)	19 (15-4)
3-plus Blocks	0 (0-0)	1 (1-0)
3-plus 3-point FG	0 (0-0)	0 (0-0)
Scoring Leader	0 (0-0)	6 (5-1)
Rebound Leader	9 (6-3)	34 (26-8)

11 (7-4) 33 (21-12)

# 2014-15 SEASON - PPG: 13.6 RPG: 7.8 APG: 5.6 SPG: 2.2 BPG: 0.5 FG%: .478 3FG%: .385 FT%: .718

#### Last Time Out

• Finished with 21 points, 8 rebounds, 4 assists, 2 blocks and 2 steals against Portland

#### In 2014-15 • Junior

- The only player in the country with two triple-doubles this season A team captain
- Named Preseason All-WCC as voted on by the league's coaches
- · Posted a season-high 21 points and added 7 rebounds, 6 assists and 3 steals vs. San Diego State
- Posted a double-double with 20 points and 10 rebounds to go with 4 assists, 1 block and 3 steals vs. Utah State ... hit a career-best 10 of 10 from the free throw line
- Recorded BYU's first triple-double since 1988 with 19 points, 12 rebounds and 10 assists vs. Hawai'i
- Recorded a double-double against UMass with 18 points, 15 rebounds, 4 assists and 3 steals

#### In 2013-14 • Sophomore

- A team captain
- Named to the All-WCC Team and the WCC All-Tournament Team
- Named to the CollegeSportsMadness.com All-WCC Third Team • Ranked 83rd in the nation in assists per game, 89th in steals per game, 86th in rebounds per game, 60th in total assists and 58th in
- total rebounds · Ranked 2nd in the WCC in rebounding, 3rd in steals, 3rd in assists, 3rd in defensive rebounds, 5th in offensive rebounds, 7th in minutes played, 11th in assist/turnover ratio

One of four players in the NCAA ranked in the top 100 in rebounds and assists

#### In 2010-11 • Freshman

- Averaged 5.8 points, 5.1 rebounds, 2.1 assists and 1.1 steals while shooting .481 from the field, .259 from three and .568 from the free
- Posted season highs of 16 points, 15 rebounds, 6 assists, 4 steals and 3 blocks

#### Before BYU

- Played for Craig Drury and helped Provo High to state titles as a freshman and sophomore, a second-place state finish as a junior and a trip to the state semifinals as a senior
- Participated in the NBA Players' Association Top 100 camp in Virginia in the summer of 2009
- Named Deseret News Mr. Basketball, Salt Lake Tribune Male Athlete of the Year and Utah Gatorade Player of the Year as a senior and earned first-team all-state honors from the Deseret News and the Salt Lake Tribune and was the Daily Herald's All-Valley Player of the Year

#### Personal

- Parents are Jeff and Alisa
- · Has two sisters and two brothers
- Brother is Chris Collinsworth, a former forward for the Cougars
- Served a mission for The Church of Jesus Christ of Latter-day Saints in Russia

2014-15 GAME	E-BY-GA	ME																						
Opponent	Date	GS	Min	FG	FGA	Pct	3FG	FGA	Pct	FT	FTA	Pct	Off	Def	TR	Avg	PF	F0	Α	TO	Blk	Stl	Pts	Avg
Long Beach State	11/14/14	*	13	3	6	.500	0	1	.000	0	0	.000	1	1	2	2.0	3	0	1	5	0	1	6	6.0
Arkansas-Little Rock	11/18/14	*	17	2	5	.400	0	0	.000	1	4	.250	3	5	8	5.0	3	0	6	4	0	1	5	5.5
Southern Virginia	11/19/14											D۱	IΡ											
vs. San Diego State	11/24/14	*	45	7	14	.500	1	2	.500	6	8	.750	1	6	7	5.7	4	0	6	2	0	3	21	10.7
vs. Chaminade	11/25/14	*	21	4	10	.400	0	0	.000	6	7	.857	3	5	8	6.3	1	0	6	3	0	3	14	11.5
vs. Purdue	11/26/14	*	40	3	10	.300	0	1	.000	3	4	.750	1	3	4	5.8	4	0	8	4	1	6	9	11.0
Eastern Kentucky	11/29/14	*	23	3	5	.600	1	1	1.000	4	5	.800	1	3	4	5.5	2	0	5	4	0	3	11	11.0
at Utah State	12/02/14	*	33	5	12	.417	0	2	.000	10	10	1.000	4	6	10	6.1	1	0	4	2	1	3	20	12.3
vs. Hawai'i	12/06/14	*	35	8	14	.571	1	2	.500	2	4	.500	2	10	12	6.9	1	0	10	6	2	1	19	13.1
Utah	12/10/14	*	38	7	15	.467	1	2	.500	2	5	.400	1	8	9	7.1	2	0	5	2	1	1	17	13.6
at Weber State	12/13/14	*	19	1	2	.500	0	0	.000	0	0	.000	0	2	2	6.6	4	0	2	4	0	1	2	12.4
Stanford	12/20/14	*	34	6	12	.500	0	0	.000	3	4	.750	3	7	10	6.9	3	0	7	5	0	2	15	12.6
UMass	12/23/14	*	39	5	12	.417	0	0	.000	8	11	.727	5	10	15	7.6	2	0	4	3	0	3	18	13.1
Gonzaga	12/27/14	*	31	5	11	.455	1	2	.500	2	3	.667	2	8	10	7.8	1	0	10	4	0	1	13	13.1
Portland	12/29/14	*	32	6	8	.750	0	0	.000	9	13	.692	4	4	8	7.8	2	0	4	2	2	2	21	13.6
at Santa Clara	01/01/15																							
at San Francisco	01/03/15																							
Pepperdine	01/08/15																							
Loyola Marymount	01/10/15																							
at Pacific	01/15/15																							
at Saint Mary's	01/17/15																							
at San Diego	01/24/15																							
San Francisco	01/29/15																							
Santa Clara	01/31/15																							
at Pepperdine	02/05/15																							
at Loyola Marymount	02/07/15																							
Saint Mary's	02/12/15																							
Pacific	02/14/15																							
San Diego	02/19/15																							
at Portland	02/26/15																							
at Gonzaga	02/28/15																							
Totals		14	420	65	136	.478	5	13	.385	56	78	.718	31	78	109	7.8	33	0	78	50	7	31	191	13.6

CAREE	R STA	TIST	ICS (A	LL G	AME	S)																			
Year	GP	GS	Min	Avg	FG	FGA	Pct	3FG	FGA	Pct	FT	FTA	Pct	Off	Def	TR	Avg	PF	FO	Α	TO	Blk	Stl	Pts	Avg
2010-11	36	27	926	25.7	78	162	.481	7	27	.259	46	81	.568	55	128	183	5.1	73	1	75	56	16	39	209	5.8
2013-14 34 34 1136 33.4 175 352 .497 8 22 .364 117 203 .576 85 190 275 8.1 82 1 156 89 15 57 475 14.0																									
2014-15	14	14	420	30.0	65	136	.478	5	13	.385	56	78	.718	31	78	109	7.8	33	0	78	50	7	31	191	13.6
TOTAL	84	75	2482	29.5	318	650	.489	20	62	.323	219	362	.605	171	396	567	6.8	188	2	309	195	38	127	875	10.4
CAREE	о стл	TICT	ce ic	ONE	EDEN	ICE C	ANAC	e)																	

CAREE	n SIA	(11911	CO (C	ONE		ICE G	AIVIE	<b>ગ</b>																	
Year	GP	GS	Min	Avg	FG	FGA	Pct	3FG	FGA	Pct	FT	FTA	Pct	Off	Def	TR	Avg	PF	FO	Α	TO	Blk	Stl	Pts	Avg
2010-11	15	10	365	24.3	26	57	.456	3	8	.375	23	31	.742	20	59	79	5.3	31	1	32	26	8	10	78	5.2
2013-14	18	18	583	32.4	93	181	.514	3	8	.375	65	112	.580	51	86	137	7.6	43	1	82	48	6	37	254	14.1
2014-15	2	2	63	31.5	11	19	.579	1	2	.500	11	16	.688	6	12	18	9.0	3	0	14	6	2	3	34	17.0
TOTAL	35	30	1011	28.9	130	257	.506	7	18	.389	99	159	.623	77	157	234	6.7	77	2	128	80	16	50	366	10.5

Assist Leader

BYU BASKETBALL RYAN ANDRUS

# #10 • RYAN ANDRUS 6-11 • 215 • FR • FORWARD



AMERICAN FORK, UTAH AMERICAN FORK HS

# 014-15 SEASON HIGHS

2014	-15 SEASON HIGHS
PTS	3 vs. SVU - 11/19/14
1st H	1 vs. SVU - 11/19/14
2nd H	2 vs. SVU - 11/19/14
REB	3 vs. SVU - 11/19/14
AST	1 vs. SVU - 11/19/14
STL	_
BLK	_
FGM	1 vs. SVU - 11/19/14
FGA	2 vs. SVU - 11/19/14
3PM	_
3PA	_
FTM	1 vs. SVU - 11/19/14
FTA	2 vs. SVU - 11/19/14

MISCELLANE	ous	
	14-15	Career
Double-Figure Points	0 (0-0)	same
20-plus Points	0 (0-0)	same
Double-Figure Reb	0 (0-0)	same
Double-Doubles	0 (0-0)	same
3-plus Steals	0 (0-0)	same
3-plus Blocks	0 (0-0)	same
3-plus 3-point FG	0 (0-0)	same
Scoring Leader	0 (0-0)	same
Rebound Leader	0 (0-0)	same
Assist Leader	0 (0-0)	same

**CAREER STATISTICS (ALL GAMES)** 

# 2014-15 SEASON - PPG: 0.8 RPG: 1.3 APG: 0.3 SPG: 0.0 BPG: 0.0 FG%: .333 3FG%: .000 FT%: .500

#### Last Time Out

• Did not play against Portland

#### In 2014 1

Scored 3 points, grabbed 3 rebounds and made an assist in 16 minutes against Southern Virginia

#### Before BYU

- A four-year letterman playing for Doug Meacham at American Fork High School
- As a senior averaged 14.9 points, 7.7 rebounds and 1.7 assists as American Fork finished 17-9 overall and 8-4 in region play and advanced to the 5A state semifinals
- Named first-team all-state by the Deseret News and the Salt Lake Tribune
- As a junior averaged 19.4 points, 6.5 rebounds, 1.5 assists and 1.1 steals as American Fork finished 17-9 overall and 7-3 in region play and advanced to the 5A state semifinals
- Named first-team all-state by the Deseret News, second-team allstate by the Salt Lake Tribune, All-Valley by the Daily Herald
- As a sophomore averaged 5.8 points and 3.8 rebounds as American Fork finished 19-3 overall and 9-1 in region play
- Played for DreamVision during the AAU season

- Parents are David and Yvonne Andrus
- · Has two brothers and one sister
- Also recruited by Utah and Utah State

Also recruited by	Otan ana c	Juli C	Jiaio																					
2014-15 GAM	E-BY-GA	ME																						
Opponent	Date	GS	Min	FG	FGA	Pct	3FG	FGA	Pct	FT	FTA	Pct	Off	Def	TR	Avg	PF	F0	Α	TO	Blk	Stl	Pts	Avg
Long Beach State	11/14/14											DN	NP.											
Arkansas-Little Rock	11/18/14		1	0	0	.000	0	0	.000	0	0	.000	0	0	0	0.0	0	0	0	0	0	0	0	0.0
Southern Virginia	11/19/14		16	1	2	.500	0	1	.000	1	2	.500	1	2	3	1.5	1	0	1	0	0	0	3	1.5
vs. San Diego State	11/24/14											D۱	NP.											
vs. Chaminade	11/25/14		3	0	0	.000	0	0	.000	0	0	.000	0	1	1	1.3	0	0	0	1	0	0	0	1.0
vs. Purdue	11/26/14											D١	ΝP											
Eastern Kentucky	11/29/14											DN	NΡ											
at Utah State	12/02/14											DN	<b>NP</b>											
vs. Hawai'i	12/06/14		1	0	1	.000	0	0	.000	0	0	.000	1	0	1	1.3	0	0	0	0	0	0	0	0.8
Utah	12/10/14											DN	<b>NP</b>											
at Weber State	12/13/14											DN												
Stanford	12/20/14											DN	ΝP											
UMass	12/23/14											DN												
Gonzaga	12/27/14											DN	VΡ											
Portland	12/29/14											DN	NP.											
at Santa Clara	01/01/15																							
at San Francisco	01/03/15																							
Pepperdine	01/08/15																							
Loyola Marymount	01/10/15																							
at Pacific	01/15/15																							
at Saint Mary's	01/17/15																							
at San Diego	01/24/15																							
San Francisco	01/29/15																							
Santa Clara	01/31/15																							
at Pepperdine	02/05/15																							
at Loyola Marymount	02/07/15																							
Saint Mary's	02/12/15																							
Pacific	02/14/15																							
San Diego	02/19/15																							
at Portland	02/26/15																							
at Gonzaga	02/28/15																							
Totals		0	21	1	3	.333	0	1	.000	1	2	.500	2	3	5	1.3	1	0	1	1	0	0	3	0.8

Year	GP	GS	Min	Avg	FG	FGA	Pct	3FG	FGA	Pct	FT	FTA	Pct	Off	Def	TR	Avg	PF	FO	Α	TO	Blk	Stl	Pts	Avg
2014-15	4	0	21	5.3	1	3	.333	0	1	.000	1	2	.500	2	3	5	1.3	1	0	1	1	0	0	3	0.8
TOTAL	4	0	21	5.3	1	3	.333	0	1	.000	1	2	.500	2	3	5	1.3	1	0	1	1	0	0	3	0.8
CAREE	R STA	TISTI	CS (C	ONF	EREN	ICE G	AME	S)																	
Year	GP	GS	Min	Avg	FG	FGA	Pct	3FG	FGA	Pct	FT	FTA	Pct	Off	Def	TR	Avg	PF	FO	Α	TO	Blk	Stl	Pts	Avg
2014-15																									
TOTAL																									

BYU BASKETBALL JOSH SHARP

# #12 • JOSH SHARP 6-7 • 190 • SR • FORWARD



HIGHLAND, UTAH **UTAH** 

# 2014-15 SEASON HIGHS

PTS	4 vs. SVU - 11/19/14
1st H	2 at Utah State - 12/2/14
2nd H	4 vs. SVU – 11/19/14
REB	4 vs. SVU – 11/19/14
AST	1, twice, last vs. EKU - 11/29/14
STL	2 vs. Chaminade – 11/25/14
BLK	1, twice, last vs. Utah – 12/6/14
FGM	2 vs. SVU - 11/19/14
FGA	2, twice, last at Utah State – 12/2/14
3PM	_
3PA	_
FTM	1, twice, last vs. Chaminade – 11/25/14
FTA	2, twice, last vs. Chaminade - 11/25/14

#### 14 at Gonzaga – 1/24/13, SCU – 2/2/13 1st H 10 at Gonzaga - 1/24/13 2nd H 8 vs. Virginia Tech - 12/29/12 REB 12 vs. LMU - 1/3/13 3, twice, last vs. San Diego - 1/04/14 AST STL 2, 4 times, last at USD - 3/01/14 2, twice, last vs. CSUN - 11/24/12 BLK FGM 6 vs. Montana – 11/28/12

**CAREER HIGHS** 

PTS

8 vs. Montana - 11/28/12 FGA 1, 3 times, last vs. SMC - 1/16/13 3PM 3PA 1, 13 times, last at Pepperdine - 12/30/13 4, 4 times, last vs. LMU - 1/11/14 FTM FTA 6 at Gonzaga - 1/24/13

**MISCELLANEOUS** 

Rebound Leader

Assist Leader

Double-Figure Points 0 (0-0) 5 (4-1) 20-plus Points 0(0-0)0(0-0)Double-Figure Reb 0 (0-0) 3 (2-1) Double-Doubles 0 (0-0) 0(0-0)3-plus Steals 0 (0-0) 0 (0-0) 3-plus Blocks 0 (0-0) 0 (0-0) 3-plus 3-point FG 0 (0-0)0(0-0)Scoring Leader 0 (0-0) 1 (0-1)

0(0-0)

0 (0-0)

4 (3-1)

1 (1-0)

# 2014-15 SEASON - PPG: 1.5 RPG: 1.3 APG: 0.3 SPG: 0.4 BPG: 0.3 FG%: .714 3FG%: .000 FT%: .500

#### Last Time Out

· Did not play against Portland

#### In 2014-15 • Senior

- Scored 3 points and grabbed 1 rebound against Arkansas-Little Rock
- Scored 4 points, grabbed 4 rebounds and added an assist, a steal and a block against Southern Virginia

#### In 2013-14 • Junior

- Posted season highs of 10 points (Loyola Marymount), 7 rebounds (Pacific), 3 assists (San Diego), 2 steals (at San Diego), 3 field goals made (Loyola Marymount), 4 free throws made (Loyola Marymount)
- Scored 10 points and grabbed four rebounds against Loyola Marymount on Jan. 11
- Grabbed seven rebounds and had 2 assists against Pacific on Jan.
- $\bullet$  Averaged 1.4 points and 2.4 rebounds and shot .630 from the field and .579 from the free throw line

#### In 2012-13 • Sophomore

- Was 15th in the WCC in all games in offensive rebounds and 9th in the WCC in conference games
- Played in 32 games, started 22, recorded double-figure points 4 times, double-figure rebounds 3 times ... did not play in the last four games of the season due to a strained Achilles
- Had 3 or more offensive rebounds 11 times
- Tied for second all-time at BYU with 9 offensive rebounds against Loyola Marymount in Provo

- Led team in scoring once against No. 10 Gonzaga and in rebounding 4 times
- Posted season highs of 14 points (at Gonzaga, vs. Santa Clara), 12 rebounds (vs. LMU), 2 assists (5 times), 2 steals (three times) and 2 blocks (twice)
- Averaged 4.4 points, 3.9 rebounds, 0.7 assists and 0.4 steals, shot .567 from the field and .718 from the free throw line

#### In 2011-12 • Freshman

- Played in 28 games
- Received Bronze Honors on the WCC Commissioner's Honor Roll
- Posted season highs of 5 points, 6 rebounds, 3 assists, 1 block and

# Before BYU

- · Played for Quincy Lewis
- Helped the Knights to back-to-back state titles in 2007-08
- Named first-team all-state by the Deseret News and Salt Lake Tribune
- A team captain as a senior and averaged 13.5 points and 6.3 rebounds as a senior

- Parents are Joe and Debbie Sharp
- Wife's name is Jordan and they have a daughter, Jaycee
- Served a mission for The Church of Jesus Christ of Latter-day Saints

.,,																								
2014-15 GAME	E-BY-GA	ME																						
Opponent	Date	GS	Min	FG	FGA	Pct	3FG	FGA	Pct	FT	FTA	Pct	Off	Def	TR	Avg	PF	F0	Α	TO	Blk	Stl	Pts	Avg
Long Beach State	11/14/14		4	0	0	.000	0	0	.000	0	0	.000	0	0	0	0.0	0	0	0	0	0	0	0	0.0
Arkansas-Little Rock	11/18/14		5	1	1	1.000	0	0	.000	1	2	.500	1	0	1	0.5	3	0	0	0	0	0	3	1.5
Southern Virginia	11/19/14		10	2	2	1.000	0	0	.000	0	0	.000	3	1	4	1.7	0	0	1	0	1	1	4	2.3
vs. San Diego State	11/24/14											DN	NP.											
vs. Chaminade	11/25/14		7	0	0	.000	0	0	.000	1	2	.500	1	1	2	1.8	2	0	0	0	0	2	1	2.0
vs. Purdue	11/26/14											DN	NP.											
Eastern Kentucky	11/29/14		11	0	0	.000	0	0	.000	0	0	.000	0	2	2	1.8	1	0	1	1	0	0	0	1.6
at Utah State	12/02/14		9	1	2	.500	0	0	.000	0	0	.000	1	0	1	1.7	0	0	0	0	0	0	2	1.7
vs. Hawai'i	12/06/14		2	1	1	1.000	0	0	.000	0	0	.000	0	0	0	1.4	1	0	0	0	0	0	2	1.7
Utah	12/10/14		7	0	1	.000	0	0	.000	0	0	.000	0	0	0	1.3	2	0	0	0	1	0	0	1.5
at Weber State	12/13/14											D١	NΡ											
Stanford	12/20/14											D١	ΝP											
UMass	12/23/14											D١	NΡ											
Gonzaga	12/27/14		DNP DNP																					
Portland	12/29/14																							
at Santa Clara	01/01/15																							
at San Francisco	01/03/15																							
Pepperdine	01/08/15																							
Loyola Marymount	01/10/15																							
at Pacific	01/15/15																							
at Saint Mary's	01/17/15																							
at San Diego	01/24/15																							
San Francisco	01/29/15																							
Santa Clara	01/31/15																							
at Pepperdine	02/05/15																							
at Loyola Marymount	02/07/15																							
Saint Mary's	02/12/15																							
Pacific	02/14/15																							
San Diego	02/19/15																							
at Portland	02/26/15																							
at Gonzaga	02/28/15																							
Totals		0	55	5	7	.714	0	0	.000	2	4	.500	6	4	10	1.3	9	0	2	1	2	3	12	1.5

CAREE	R STA	TIST	ICS (A	LL G	AME	S)																			
Year	GP	GS	Min	Avg	FG	FGA	Pct	3FG	FGA	Pct	FT	FTA	Pct	Off	Def	TR	Avg	PF	FO	Α	TO	Blk	Stl	Pts	Avg
2011-12	28	0	197	7.0	9	23	.391	1	5	.200	14	23	.609	16	22	38	1.4	21	0	12	12	3	4	33	1.2
2012-13	32	22	592	18.5	55	97	.567	2	6	.333	28	39	.718	60	64	124	3.9	68	0	21	21	7	13	140	4.4
2013-14	32	3	352	11.0	17	27	.630	0	2	.000	11	19	.579	26	51	77	2.4	52	0	14	6	8	5	45	1.4
2014-15	8	0	55	6.9	5	7	.714	0	0	.000	2	4	.500	6	4	10	1.3	9	0	2	1	2	3	12	1.5
TOTAL	100	25	1196	12.0	86	154	.558	3	13	.231	55	85	.647	108	141	249	2.5	150	0	49	40	20	25	230	2.3

CAREE	R STA	TIST	CS (C	CONF	EREN	ICE G	AME	S)																	
Year	GP	GS	Min	Avg	FG	FGA	Pct	3FG	FGA	Pct	FT	FTA	Pct	Off	Def	TR	Avg	PF	FO	Α	TO	Blk	Stl	Pts	Avg
2011-12	13	0	63	4.8	0	4	.000	0	1	.000	10	14	.714	6	4	10	0.8	7	0	3	2	3	2	10	0.8
2012-13	16	11	286	17.9	26	43	.605	2	3	.667	14	19	.737	33	27	60	3.8	32	0	15	9	0	8	68	4.3
2013-14	18	3	244	13.6	12	17	.706	0	1	.000	9	16	.563	15	31	46	2.6	38	0	9	2	4	5	33	1.8
2014-15																									
TOTAL	47	14	593	12.6	38	64	.594	2	5	.400	33	49	.673	54	62	116	2.5	77	0	27	13	7	15	111	2.4

BYU BASKETBALL JAKE TOOLSON

# #15 • JAKE TOOLSON 6-5 • 215 • FR • GUARD



GILBERT, ARIZONA HIGHLAND HS

# 2014-15 SEASON HIGHS

	10 02/100/11/11/01/10
PTS	15 vs. SVU - 11/19/14
1st H	9 vs. SVU - 11/19/14
2nd H	8 vs. Chaminade – 11/25/14
REB	7 vs. SVU - 11/19/14
AST	4 vs. SVU - 11/19/14
STL	4 vs. SVU - 11/19/14
BLK	_
FGM	5 vs. SVU - 11/19/14
FGA	9 vs. SVU - 11/19/14
3PM	5 vs. SVU - 11/19/14
3PA	8 vs. SVU - 11/19/14
FTM	_
FTA	_

#### **MISCELLANEOUS** 14-15 Career Double-Figure Points 1 (1-0) same 20-plus Points 0 (0-0) same Double-Figure Reb 0(0-0)same Double-Doubles 0 (0-0) same 3-plus Steals 1 (1-0) same 3-plus Blocks 0 (0-0) same 3-plus 3-point FG 1 (1-0) same Scoring Leader 1 (1-0) Rebound Leader 1 (1-0) same Assist Leader 0 (0-0) same

# 2014-15 SEASON - PPG: 2.6 RPG: 2.0 APG: 0.6 SPG: 0.5 BPG: 0.0 FG%: .400 3FG%: .450 FT%: .000

#### Last Time Out

· Played 9 minutes, grabbing 2 rebounds against Portland

#### In 2014-15 • Freshman

- Scored 3 points, grabbed 3 rebounds and added an assist and a steal in 10 minutes of playing time against Arkansas-Little Rock
- Led the team with 15 points, also set a team season high with 5 3-pointers against SVU ... added 7 boards, 4 assists and 4 steals
- Had 8 points, hit 2 threes and added 2 rebounds and an assist vs. Chaminade

#### Before BYU

- A four-year letterman and two-time first-team all-state honoree playing for Derrick Donaldson at Highland High School
- Scored 2,007 career points at Highland and averaged 19.1 points per game
- As a senior averaged 27.3 points, 12.1 rebounds, 3.5 assists and 1.6 steals per game and hit 59 threes
- Shot .522 from the field, .380 from three and .838 from the free-throw line
- Named first-team Division I All-Arizona by AZcentral.com and first-team All-Tribune by the East Valley Tribune
- As a junior averaged 18.9 points, 8.0 rebounds, 4.0 assists, 1.6 steals and 1.0 blocks and hit 34 threes while Highland finish 18-10 overall and 11-6 in league play
- Named first-team Division I All-Arizona by AZcentral.com and firstteam All-Tribune by the East Valley Tribune

- As a sophomore averaged 18.4 points, 6.3 rebounds, 1.6 assists and 1.5 steals and hit 49 threes
- Named All-Tribune honorable mention by the East Valley Tribune
- As a freshman averaged 10.2 points, 7.2 rebounds, 1.7 assists and 1.4 steals and hit 47 threes
- Played for Nevada Select during the AAU season
- Played for the Arizona Power during the AAU season

- Parents are Troy and Sheila Toolson
- · Has one brother and two sisters
- Also recruited by Arizona State, Boston College, Utah State and Saint Mary's
- Nephew of former BYU great Danny Ainge

2014-15 GAME	-BY-GA	ME																						
Opponent	Date	GS	Min	FG	FGA	Pct	3FG	FGA	Pct	FT	FTA	Pct	Off	Def	TR	Avg	PF	F0	Α	TO	Blk	Stl	Pts	Avg
Long Beach State	11/14/14		4	0	0	.000	0	0	.000	0	0	.000	0	2	2	2.0	0	0	0	0	0	0	0	0.0
Arkansas-Little Rock	11/18/14		10	1	1	1.000	1	1	1.000	0	0	.000	1	2	3	2.5	0	0	1	1	0	1	3	1.5
Southern Virginia	11/19/14		25	5	9	.556	5	8	.625	0	0	.000	0	7	7	4.0	2	0	4	1	0	4	15	6.0
vs. San Diego State	11/24/14		1	0	0	.000	0	0	.000	0	0	.000	0	0	0	3.0	1	0	0	0	0	0	0	4.5
vs. Chaminade	11/25/14		12	3	9	.333	2	5	.400	0	0	.000	0	2	2	2.8	0	0	1	0	0	0	8	5.2
vs. Purdue	11/26/14											DN	IP.											
Eastern Kentucky	11/29/14		6	0	1	.000	0	1	.000	0	0	.000	0	1	1	2.5	1	0	1	0	0	0	0	4.3
at Utah State	12/02/14											DN	IP.											
vs. Hawai'i	12/06/14		7	0	0	.000	0	0	.000	0	0	.000	1	1	2	2.4	0	0	0	0	0	0	0	3.7
Utah	12/10/14											D۱												
at Weber State	12/13/14											DN	IP.											
Stanford	12/20/14		3	0	0	.000	0	0	.000	0	0	.000	0	0	0	2.1	1	0	0	0	0	0	0	3.3
UMass	12/23/14		2	0	0	.000	0	0	.000	0	0	.000	0	0	0	1.9	0	0	0	0	0	0	0	2.9
Gonzaga	12/27/14		15	1	3	.333	1	3	.333	0	0	.000	0	3	3	2.0	1	0	0	0	0	1	3	2.9
Portland	12/29/14		9	0	2	.000	0	2	.000	0	0	.000	0	2	2	2.0	0	0	0	0	0	0	0	2.6
at Santa Clara	01/01/15																							
at San Francisco	01/03/15																							
Pepperdine	01/08/15																							
Loyola Marymount	01/10/15																							
at Pacific	01/15/15																							
at Saint Mary's	01/17/15																							
at San Diego	01/24/15																							
San Francisco	01/29/15																							
Santa Clara	01/31/15																							
at Pepperdine	02/05/15																							
at Loyola Marymount	02/07/15																							
Saint Mary's	02/12/15																							
Pacific	02/14/15																							
San Diego	02/19/15																							
at Portland	02/26/15																							
at Gonzaga	02/28/15																							
Totals		0	94	10	25	.400	9	20	.450	0	0	.000	2	20	22	2.0	6	0	7	2	0	6	29	2.6

CAREE	R STA	ATIST	ICS (A	ALL G	AME:	S)																			
Year	GP	GS	Min	Avg	FG	FGA	Pct	3FG	FGA	Pct	FT	FTA	Pct	Off	Def	TR	Avg	PF	FO	Α	TO	Blk	Stl	Pts	Avg
2014-15	11	0	94	8.5	10	25	.400	9	20	.450	0	0	.000	2	20	22	2.0	6	0	7	2	0	6	29	2.6
TOTAL	11	0	94	8.5	10	25	.400	9	20	.450	0	0	.000	2	20	22	2.0	6	0	7	2	0	6	29	2.6
CAREE	CAREER STATISTICS (CONFERENCE GAMES)																								
Year	GP	GS	Min	Avg	FG	FGA	Pct	3FG	FGA	Pct	FT	FTA	Pct	Off	Def	TR	Avg	PF	FO	Α	TO	Blk	Stl	Pts	Avg
2014-15	2	0	24	12.0	1	5	.200	1	5	.200	0	0	.000	0	5	5	2.5	1	0	0	0	0	1	3	1.5
TOTAL	2	0	24	12.0	1	5	.200	1	5	.200	Λ	Λ	.000	Ω	5	5	2.5	1	n	0	0	Λ	1	3	1.5

BYU BASKETBALL ANSON WINDER ANSON WINDER

# #20 • ANSON WINDER 6-3 • 190 • SR • GUARD



LAS VEGAS, NEVADA BISHOP GORMAN

# 2014-15 SEASON HIGHS

2017	- 13 SEASON HIGHS
PTS	25 vs. UMass - 12/23/14
1st H	12 vs. Chaminade – 11/25/14
2nd H	18 vs. UMass - 12/23/14 (includes OT)
REB	8 vs. Chaminade - 11/25/14
AST	6 vs. Hawai'i - 12/6/14
STL	2, 7 times, last vs. Portland - 12/29/14
BLK	2 vs. SVU - 11/19/14
FGM	10 vs. Portland – 12/29/14
FGA	14, twice, last vs. Portland - 12/29/14
3PM	3, 3 times, last vs. UMass - 12/23/14
3PA	7 vs. UMass - 12/23/14
FTM	8 vs. UMass - 12/23/14
FTA	10, twice, last vs. UMass - 12/23/14

CAR	EER HIGHS
PTS	25 vs. UMass - 12/23/14
1st H	16 at Santa Clara - 1/18/14
2nd H	18 vs. UMass – 12/23/14 (includes 0T)
REB	8 vs. Chaminade – 11/25/14
AST	9 vs. Northern Arizona – 11/30/11
STL	6 vs. LMU - 3/8/14
BLK	2, twice, last vs. SVU - 11/19/14
FGM	10 vs. Portland – 12/29/14
FGA	14, 3 times, last vs. Portland – 12/29/14
3PM	6 vs. Buffalo - 12/20/11
3PA	7, 4 times, last vs. UMass - 12/23/14
FTM	10 vs. Gonzaga – 2/20/14
FTA	10, 3 times, last vs. UMass - 12/23/14

MISCELLANE	OUS	
	14-15	Career
Double-Figure Points	13 (9-4)	29 (25-4)
20-plus Points	2 (2-0)	4 (4-0)
Double-Figure Reb	0 (0-0)	0 (0-0)
Double-Doubles	0 (0-0)	0 (0-0)
3-plus Steals	0 (0-0)	9 (7-2)
3-plus Blocks	0 (0-0)	0 (0-0)
3-plus 3-point FG	3 (2-1)	6 (5-1)
Scoring Leader	2 (1-1)	4 (3-1)
Rebound Leader	2 (2-0)	3 (3-0)
Assist Leader	0 (0-0)	8 (8-0)

CAREER STATISTICS (ALL CAMES

# 2014-15 SEASON - PPG: 14.9 RPG: 4.1 APG: 1.9 SPG: 1.3 BPG: 0.3 FG%: .540 3FG%: .410 FT%: .725

#### Last Time Out

 Scored 22 points and added 2 rebounds, 3 assists and 2 steals in his first start of the season against Portland

#### In 2014-15 • Senior

- Scored 12 points, grabbed 6 rebounds, dished out 2 assists and made a steal coming off the bench vs. Long Beach State
- Had 18 points, a career-high 8 rebounds, 3 assists, 1 block and 2 steals vs. Chaminade
- Scored 18 points on 7 of 9 shooting from the field and 3 of 3 from downtown vs. Purdue
- Totaled 19 points, 5 boards, 1 assist, 2 steals vs. EKU
- Scored 17 points and added 3 boards, 3 assists and 2 steals vs. Utah State
- Scored a career-high 25 points against UMass ... added 5 rebounds and a steal

#### In 2013-14 • Junior

- Posted season highs of 22 points (Mount St. Mary's), 6 rebounds (Santa Clara), 6 assists (Mount St. Mary's), 6 steals (Loyola Marymount), 9 field goals made (Mount St. Mary's), 3 3-pointers made (Prairie View A&M), 10 free throws made (Gonzaga)
- Scored in double figures in five consecutive games from Feb. 20 until March 10
- In the WCC tournament, scored 16 points, hit 8 of 8 from the free throw line and added a career-best 6 steals vs. Loyola Marymount
- Scored a team-high 17 points and hit a career-best 10 of 10 from the free throw line in a home win against Gonzaga

 Scored in double figures 10 times, had 20-plus points once, led the team in scoring twice and assists once

#### In 2012-13 • Sophomore

 Averaged 2.1 points, 1.9 rebounds, 0.5 assists and shot .380 from the field

#### In 2011-12 • Freshman

- Started 15 times and played in 34 games
- Posted season highs of 20 points, 4 rebounds, 9 assists, 4 steals and 2 blocks.
- Hit 7 of 8 from the field and 6 of 7 from downtown for a then careerbest 20 points vs. Buffalo
- Averaged 4.3 points, 1.7 assists, 1.6 rebounds and 1.0 steals

#### Before BYU

- Coached by Grant Rice at Bishop Gorman High School
- Helped lead Bishop Gorman to back-to-back Nevada 4A state titles
  Averaged 17 points and 7 boards as a senior and led Bishop Gorman
- Averaged 17 points and 7 boards as a senior and led Bishop Gorman to a 30-2 record
- Earned first-team All-Southwest League and first-team All-Sunset Division honors

- Parents are Chuck Winder and Teresa Williams
- · Has one sister
- Also recruited by Nevada, SMU, Portland, UC Riverside and Idaho

Long Beach State	2014-15 GAMI	E-BY-GA	ME			-																			
Arkansas-Little Rock	Opponent	Date	GS	Min	FG	FGA	Pct	3FG	FGA	Pct	FT	FTA	Pct	Off	Def	TR	Avg	PF	F0	Α	TO	Blk	Stl	Pts	Avg
Southern Virginia 11/19/14	Long Beach State	11/14/14		24	4	7	.571	2	4	.500	2	3	.667	0	6	6	6.0	1	0	2	0	0	1	12	12.0
vs. San Diego State	Arkansas-Little Rock	11/18/14		18	4	9	.444	1	4	.250	0	0	.000	0	5	5	5.5	2	0	2	0	0	1	9	10.5
vs. Chaminade         11/25/14         24         7         11         .636         2         3         .667         2         3         .667         1         7         8         4.8         3         0         3         2         1         2         18         12.6           vs. Purdue         11/26/14         34         7         9         .778         3         3         1.000         1         2         500         0         1         1         4.2         3         0         0         0         0         0         1         18         3.3         0         0         0         0         0         0         0         1         1         4.2         2         1.000         0         3         3         4.1         4         0         3         2         1         2         19         14.3         3         0         2         2         0         0         2         1	Southern Virginia	11/19/14		15	4	7	.571	0	2	.000	2	2	1.000	0	0	0	3.7	2	0	1	1	2	2	10	10.3
vs. Purdue         11/26/14         34         7         9         .778         3         3         1.000         1         2         .500         0         1         1         4.2         3         0 <th< td=""><td>vs. San Diego State</td><td>11/24/14</td><td></td><td>37</td><td>5</td><td>12</td><td>.417</td><td>2</td><td>3</td><td>.667</td><td>2</td><td>4</td><td>.500</td><td>2</td><td>3</td><td>5</td><td>4.0</td><td>3</td><td>0</td><td>1</td><td>0</td><td>0</td><td>0</td><td>14</td><td>11.3</td></th<>	vs. San Diego State	11/24/14		37	5	12	.417	2	3	.667	2	4	.500	2	3	5	4.0	3	0	1	0	0	0	14	11.3
Eastern Kentucky 11/29/14	vs. Chaminade	11/25/14		24	7	11	.636	2	3	.667	2	3	.667	1	7	8	4.8	3	0	3	2	1	2	18	12.6
at Utah State	vs. Purdue	11/26/14		34	7	9	.778	3	3	1.000	1	2	.500	0	1	1	4.2	3	0	0	0	0	0	18	13.5
NS. Hawali' 12/06/14 31 4 10 .400 2 6 .333 1 2 .500 1 4 5 .42 3 0 6 6 2 1 2 1 1 14.2 Utah 12/10/14 32 4 8 .500 2 5 .400 0 0 .000 2 2 2 4 4.2 3 0 0 2 0 0 2 10 13.8 at Weber State 12/13/14 25 4 7 .571 1 3 .333 0 1 .000 0 5 5 5 4.3 2 0 0 2 1 0 1 9 13.4 stanford 12/20/14 27 3 8 .375 1 5 .200 6 10 .600 0 4 4 4 3 0 0 0 2 2 0 0 1 1 0 1 9 13.4 stanford 12/23/14 31 7 13 .538 3 7 .429 8 10 .800 1 4 5 4.3 2 0 0 0 1 0 1 0 1 25 14.2 Gonzaga 12/27/14 34 5 14 .357 0 4 .000 7 8 .875 0 3 3 4.2 2 0 0 0 1 0 1 0 1 25 14.2 stanford 12/29/14 * 30 10 14 .714 2 4 .500 0 0 .000 0 0 .000 0 2 2 1 1 0 1 1 17 14.4 stanford 12/29/14 * 30 10 14 .714 2 4 .500 0 0 .000 0 0 .000 0 2 2 1 1 0 1 1 1 1 1 1 1 1 1 1 1 1	Eastern Kentucky	11/29/14		20	7	11	.636	3	4	.750	2	2	1.000	2	3	5	4.3	3	0	1	3	0	2	19	14.3
Utah 12/10/14 32 4 8 .500 2 5 .400 0 0 .000 2 2 4 4 .2 3 0 2 0 0 0 2 10 13.8  at Weber State 12/13/14 25 4 7 .571 1 3 .333 0 1 .000 0 5 5 5 4.3 2 0 2 1 0 1 0 1 9 13.4  Stanford 12/20/14 27 3 8 .375 1 5 .200 6 10 .600 0 4 4 4 3.3 0 0 2 2 0 0 1 1 0 1 9 13.4  Stanford 12/20/14 31 7 13 .538 3 7 .429 8 10 .800 1 4 5 4.3 2 0 0 2 1 0 1 1 0 1 2 14.2  Gonzaga 12/27/14 34 5 1 4 .357 0 4 .000 7 8 .875 0 3 3 4.2 2 0 0 1 1 0 1 1 0 1 2 14.2  Fortland 12/29/14 3 0 1 1 7 14 .714 2 4 .500 0 7 8 .875 0 3 3 4.2 2 0 0 0 1 2 0 1 1 7 14.4  Fortland 12/29/15 3	at Utah State	12/02/14		29	6	10	.600	1	4	.250	4	4	1.000	0	3	3	4.1	4	0	3	2	0	2	17	14.6
at Weber State	vs. Hawai'i	12/06/14		31	4	10	.400	2	6	.333	1	2	.500	1	4	5	4.2	3	0	6	2	1	2	11	14.2
Stanford 12/20/14 27 3 8 .375 1 5 .200 6 10 .600 0 4 4 4 4.3 0 0 2 2 2 0 0 13 13.3   UMass 12/23/14 31 7 13 .538 3 7 .429 8 10 .800 1 4 5 4.3 2 0 0 1 1 0 1 25 14.2   Gonzaga 12/27/14 34 5 14 .357 0 4 .000 7 8 .875 0 3 3 4.2 2 0 0 0 1 1 0 1 25 14.2   Gonzaga 12/27/14 30 1 5 14 .357 0 4 .000 7 8 .875 0 3 3 4.2 2 0 0 0 2 0 1 17 14.4   Portland 12/29/14 30 10 14 .714 2 4 .500 0 0 0 .000 0 2 2 4.1 2 0 3 2 0 2 22 14.9   at Santa Clara 01/01/15   at Santa Clara 01/03/15	Utah	12/10/14		32	4	8	.500	2	5	.400	0	0	.000	2	2	4	4.2	3	0	2	0	0	2	10	
UMass	at Weber State	12/13/14		25	4	7	.571	1	3	.333	0	1	.000	0	5	5	4.3	2	0	2	1	0	1	9	13.4
Gonzaga 12/27/14 34 5 14 .357 0 4 .000 7 8 .875 0 3 3 4.2 2 0 0 2 0 1 17 14.4  Portland 12/29/14 * 30 10 14 .714 2 4 .500 0 0 .000 0 2 2 4.1 2 0 3 2 0 2 22 14.9  at Santa Clara 01/01/15	Stanford	12/20/14		27	3	-	.375	1	5	.200	6	10	.600	0	4	4	4.3	0	0	2	2	0	0	13	13.3
Portland 12/29/14 * 30 10 14 .714 2 4 .500 0 0 .000 0 2 2 4.1 2 0 3 2 0 2 22 14.9 at Santa Clara 01/01/15 at San Francisco 01/03/15	UMass			_	7	_		3	7	.429	8			1	_	5		2	0	0	-	0	1	_	
at Santa Clara	Gonzaga				-			-	4		7	8		0	-	_		2	0	-		0	1		_
at San Francisco 01/03/15	Portland		*	30	10	14	.714	2	4	.500	0	0	.000	0	2	2	4.1	2	0	3	2	0	2	22	14.9
Pepperdine 01/08/15																									
Loyola Marymount 01/10/15 at Pacific 01/15/15 at Saint Mary's 01/17/15 at Saint Mary's 01/24/15 at Saint Mary's 01/29/15 at Loyola Marymount 02/07/15 at Loyola Marymount 02/07/15 at Double 02/12/15 at Do																									
at Pacific 01/15/15 at Saint Mary's 01/17/15 at Saint Mary's 01/17/15 at Saint Mary's 01/24/15 at San Diego 01/24/15 at San Diego 01/29/15 at Sant Clara 01/31/15 at Pepperdine 02/05/15 at Loyola Marymount 02/07/15 saint Mary's 02/12/15 at Diego 02/14/15 at Diego 02/19/15 at Portland 02/26/15 at Gonzaga 02/28/15	-111																								
at Saint Mary's 01/17/15	Loyola Marymount																								
at San Diego 01/24/15																									
San Francisco 01/29/15																									
Santa Clara 01/31/15 at Pepperdine 02/05/15 at Loyola Marymount 02/07/15 Saint Mary's 02/12/15 Pacific 02/14/15 San Diego 02/19/15 at Portland 02/26/15 at Gonzaga 02/28/15																									
at Pepperdine																									
at Loyola Marymount 02/07/15																									
Saint Mary's 02/12/15	at Pepperdine																								
Pacific 02/14/15	, ,																								
San Diego 02/19/15																									
at Portland 02/26/15 at Gonzaga 02/28/15	Pacific																								
at Gonzaga 02/28/15																									
Totals   1   411   81   150   .540   25   61   .410   37   51   .725   9   52   61   4.1   35   0   28   18   4   19   224   14.9	at Gonzaga	02/28/15							$\perp$																
	Totals		1	411	81	150	.540	25	61	.410	37	51	.725	9	52	61	4.1	35	0	28	18	4	19	224	14.9

CAREE	KSIA	111211	105 (A	LL G	AME	>)																			
Year	GP	GS	Min	Avg	FG	FGA	Pct	3FG	FGA	Pct	FT	FTA	Pct	Off	Def	TR	Avg	PF	FO	Α	TO	Blk	Stl	Pts	Avg
2011-12	34	15	551	16.2	48	131	.366	25	84	.298	26	41	.634	3	50	53	1.6	40	0	57	32	3	35	147	4.3
2012-13	31	1	250	8.1	19	50	.380	5	20	.250	21	33	.636	8	24	32	1.0	28	0	16	9	2	13	64	2.1
2013-14	35	9	586	16.7	76	141	.539	25	62	.403	51	69	.739	6	56	62	1.8	55	0	45	19	2	20	228	6.5
2014-15	15	1	411	27.4	81	150	.540	25	61	.410	37	51	.725	9	52	61	4.1	35	0	28	18	4	19	224	14.9
TOTAL	115	26	1798	15.6	224	472	.475	80	227	.352	135	194	.696	26	182	208	1.8	158	0	146	78	11	87	663	5.8
CAREE	R STA	TIST	ICS (C	ONF	EREN	ICE G	AME	S)																	

CAREE	R STA	TIST	ics (c	CONF	EREN	ICE G	AME	S)																	
Year	GP	GS	Min	Avg	FG	FGA	Pct	3FG	FGA	Pct	FT	FTA	Pct	Off	Def	TR	Avg	PF	FO	Α	TO	Blk	Stl	Pts	Avg
2011-12	16	7	238	14.9	23	62	.371	10	36	.278	11	14	.786	1	26	27	1.7	26	0	19	11	0	20	67	4.2
2012-13	16	1	160	10.0	17	35	.486	5	14	.357	12	17	.706	6	12	18	1.1	21	0	10	4	1	11	51	3.2
2013-14	18	3	280	15.6	35	63	.556	12	27	.444	29	41	.707	3	26	29	1.6	24	0	17	13	1	4	111	6.2
2014-15	2	1	64	32.0	15	28	.536	2	8	.250	7	8	.875	0	5	5	2.5	4	0	3	4	0	3	39	19.5
TOTAL	52	12	742	14.3	90	188	.479	29	85	.341	59	80	.738	10	69	79	1.5	75	0	49	32	2	38	268	5.2

BYU BASKETBALL SKYLER HALFORD

# #23 • SKYLER HALFORD 6-1 • 175 • SR. • GUARD



OREM, UTAH SALT LAKE CC

# 2014-15 SEASON HIGHS

2017	TO OLAGOIT IIIGITO
PTS	18 vs. LBSU - 11/14/14
1st H	7 vs. LBSU - 11/14/14
2nd H	11 vs. LBSU - 11/14/14
REB	5, twice, last vs. Portland - 12/29/14
AST	7 vs. LBSU - 11/14/14
STL	3 vs. Utah - 12/10/14
BLK	_
FGM	5 vs. LBSU - 11/14/14
FGA	10 vs. Portland - 12/29/14
3PM	3, twice, last vs. Gonzaga - 12/27/14
3PA	6, twice, last vs. Portland - 12/29/14
FTM	6, twice, last vs. UMass - 12/23/14
FTA	6, twice, last vs. UMass - 12/23/14

# **CAREER HIGHS**

PTS	28 vs. San Diego – 1/04/14
1st H	15 vs. San Diego – 1/04/14
2nd H	14 at USF - 1/16/14
REB	6, twice, last vs. Santa Clara - 2/6/14
AST	7 vs. LBSU - 11/14/14
STL	3, twice, last vs. Utah - 12/10/14
BLK	1 at Pacific - 2/13/14
FGM	11 vs. San Diego – 1/04/14
FGA	16 vs. San Diego – 1/04/14
3PM	4 vs. San Diego – 1/04/14
3PA	9 vs. Pacific - 1/30/14
FTM	11 at USF - 1/16/14
FTA	12 at USF - 1/16/14
MICO	CELL ANEOUS

MISCELLANE	CUS	
	14-15	Career
Double-Figure Points	2 (2-0)	15 (11-4)
20-plus Points	0 (0-0)	1 (1-0)
Double-Figure Reb	0 (0-0)	0 (0-0)
Double-Doubles	0 (0-0)	0 (0-0)
3-plus Steals	1 (0-1)	2 (1-1)
3-plus Blocks	0 (0-0)	0 (0-0)
3-plus 3-point FG	2 (1-1)	5 (4-1)
Scoring Leader	0 (0-0)	1 (1-0)
Rebound Leader	0 (0-0)	0 (0-0)
Assist Leader	2 (2-0)	4 (4-0)

# 2014-15 SEASON - PPG: 5.4 RPG: 1.6 APG: 2.4 SPG: 0.6 BPG: 0.0 FG%: .368 3FG%: .375 FT%: .957

#### Last Time Out

• Scored 12 points and added 6 assists, 5 rebounds and a steal against Portland

#### In 2014-15 • Senior

- Scored 18 points coming off the bench and led the team with a career-best 7 assists vs. Long Beach State
- · Scored 9 points on 3 threes and added 4 assists vs. EKU
- Totaled 8 points, a rebound and an assist against UMass ... hit 6 of 6 from the free throw line

#### In 2013-14 • Junior

- Named WCC Player of the Week Jan. 6 for scoring 28 points on 11 of 16 shooting against San Diego while adding 3 assists, 2 rebounds
- Posted season highs of 28 points (San Diego), 6 rebounds (twice), 4 assists (Santa Clara), 3 steals (at San Francisco), 11 field goals made (San Diego), 4 made threes (San Diego) and 11 free throws made (at San Francisco)
- Scored 28 points and had 3 assists against San Diego on Jan. 4
- Scored 18 points against Pepperdine and grabbed 6 rebounds on Jan. 9
- Scored 12 points, grabbed 6 rebounds and had 4 assists against Santa Clara on Feb. 6
- Scored in double figures 13 times, had 20-plus points once and 3-plus threes 3 times

#### Before BYU

- Named an NJCAA All-America First Team honoree as a sophomore at Salt Lake CC
- Region 18 MVP and Scenic West Athletic Conference Player of the Year
- Led SLCC to a record of 29-5 overall and 14-1 in the SWAC
  Led SLCC to the SWAC and Region 18 titles and to the round of 16 in the NJCAA Tournament
- Averaged 17.4 points, 4.5 rebounds, 4.0 assists and 1.6 steals
- Shot .461 from the field, .393 from three and .908 from the free throw
- Averaged 10.6 points, 3.1 rebounds, 1.8 assists and 1.1 steals as a freshman
- Shot .452 from the field, .450 from three and .819 from the free throw line
- Earned second-team all-region honors
- Led SLCC to a record of 22-9 overall and 9-6 in the SWAC
- As a senior at Timpanogos High School was second in 5A in scoring at 23.6 points per game
- Also averaged 5.0 rebounds and 4.5 assists as a senior and led the Timberwolves to the state tournament
- · Averaged 19.8 points per game as a junior
- Averaged 13.2 points per game as sophomore

- Parents are Rod and Jill
- · Has four siblings
- Served a mission for The Church of Jesus Christ of Latter-day Saints in Brazil

2014-15 GAME	E-BY-GA	ME																						
Opponent	Date	GS	Min	FG	FGA	Pct	3FG	FGA	Pct	FT	FTA	Pct	Off	Def	TR	Avg	PF	F0	Α	T0	Blk	Stl	Pts	Avg
Long Beach State	11/14/14		24	5	7	.714	2	3	.667	6	6	1.00	0	0	0	0.0	3	0	7	2	0	0	18	18.0
Arkansas-Little Rock	11/18/14		16	2	6	.333	0	3	.000	0	0	.000	0	0	0	0.0	0	0	3	2	0	0	4	11.0
Southern Virginia	11/19/14	*	2	0	1	.000	0	1	.000	0	0	.000	0	0	0	0.0	0	0	1	1	0	0	0	7.3
vs. San Diego State	11/24/14											DN	IP											
vs. Chaminade	11/25/14		10	1	4	.250	1	2	.500	0	0	.000	1	0	1	0.3	2	0	4	3	0	2	3	6.3
vs. Purdue	11/26/14		2	0	1	.000	0	1	.000	0	0	.000	0	0	0	0.2	1	0	0	1	0	0	0	5.0
Eastern Kentucky	11/29/14		19	3	8	.375	3	6	.500	0	0	.000	0	2	2	0.5	1	0	4	3	0	0	9	5.7
at Utah State	12/02/14		20	0	2	.000	0	2	.000	4	4	1.000	1	3	4	1.0	4	0	2	0	0	1	4	5.4
vs. Hawai'i	12/06/14		10	0	2	.000	0	1	.000	2	2	1.000	0	2	2	1.1	3	0	0	1	0	0	2	5.0
Utah	12/10/14		12	1	4	.250	0	1	.000	0	0	.000	0	2	2	1.2	0	0	2	0	0	3	2	4.7
at Weber State	12/13/14		20	2	3	.667	1	1	1.000	0	0	.000	2	3	5	1.6	2	0	3	1	0	1	5	4.7
Stanford	12/20/14		10	0	3	.000	0	1	.000	0	0	.000	0	0	0	1.5	0	0	0	0	0	0	0	4.3
UMass	12/23/14		11	1	2	.500	0	0	.000	6	6	1.000	0	1	1	1.4	1	0	1	2	0	0	8	4.6
Gonzaga	12/27/14		12	3	4	.750	3	4	.750	0	0	.000	0	1	1	1.4	0	0	0	1	0	0	9	4.9
Portland	12/29/14		23	3	10	.300	2	6	.333	4	5	.800	1	4	5	1.6	4	0	6	1	0	1	12	5.4
at Santa Clara	01/01/15																							
at San Francisco	01/03/15																							
Pepperdine	01/08/15																							
Loyola Marymount	01/10/15																							
at Pacific	01/15/15																							
at Saint Mary's	01/17/15																	Ш						
at San Diego	01/24/15																							
San Francisco	01/29/15																							
Santa Clara	01/31/15																							
at Pepperdine	02/05/15																							
at Loyola Marymount	02/07/15																							
Saint Mary's	02/12/15																	Ш						
Pacific	02/14/15																							
San Diego	02/19/15				$\perp$																			
at Portland	02/26/15																							
at Gonzaga	02/28/15																							
Totals		1	191	21	57	.368	12	32	.375	22	23	.957	5	18	23	1.6	21	0	33	18	0	8	76	5.4

CAREE	R STA	TIST	ICS (#	ALL G.	AMES	S)																			
Year	GP	GS	Min	Avg	FG	FGA	Pct	3FG	FGA	Pct	FT	FTA	Pct	Off	Def	TR	Avg	PF	FO	Α	TO	Blk	Stl	Pts	Avg
2013-14	35	13	528	15.1	84	195	.431	29	93	.312	49	58	.845	6	44	50	1.4	49	0	35	29	1	15	246	7.0
2014-15	14	1	191	13.6	21	57	.368	12	32	.375	22	23	.957	5	18	23	1.6	21	0	33	18	0	8	76	5.4
TOTAL	49	14	719	14.7	105	252	.417	41	125	.328	71	81	.877	11	62	73	1.5	70	0	68	47	1	23	322	6.6
	-			-				- 1																	

CAREE	KSIA	111511	ICS (C	JONE	EKEN	ICE G	AME	5)																	
Year	GP	GS	Min	Avg	FG	FGA	Pct	3FG	FGA	Pct	FT	FTA	Pct	Off	Def	TR	Avg	PF	FO	Α	TO	Blk	Stl	Pts	Avg
2013-14	18	13	346	19.2	52	130	.400	19	64	.297	35	40	.875	5	32	37	2.1	25	0	23	21	1	7	158	8.8
2014-15	2	0	35	17.5	6	14	.429	5	10	.500	4	5	.800	1	5	6	3.0	4	0	6	2	0	1	21	10.5
TOTAL	20	13	381	19.1	58	144	.403	24	74	.324	39	45	.867	6	37	43	2.2	29	0	29	23	1	8	179	9.0

BYU BASKETBALL FRANK BARTLEY IV

# #24 • FRANK BARTLEY IV 6-3 • 200 • SO • GUARD



BATON ROUGE, LOUISIANA FUTURE COLLEGE PREP

# 2014-15 SEASON HIGHS

	10 02/100/11/11/01/10
PTS	6 vs. Gonzaga – 12/27/14
1st H	4, twice, last vs. EKU - 11/29/14
2nd H	3 vs. Gonzaga – 12/27/14
REB	6 vs. SVU - 11/19/14
AST	7 vs. SVU - 11/19/14
STL	4 vs. SVU - 11/19/14
BLK	2 vs. SVU - 11/19/14
FGM	2, twice, last vs. EKU - 11/29/14
FGA	3, twice, last vs. Utah - 12/10/14
3PM	1 vs. Gonzaga – 12/27/14
3PA	2 vs. Gonzaga – 12/27/14
FTM	3 vs. Gonzaga – 12/27/14
FTA	3 vs. Gonzaga – 12/27/14

CAR	EER HIGHS
PTS	16 vs. Mount St. Mary's - 11/15/13
1st H	10 vs. Mount St. Mary's – 11/15/13
2nd H	11 vs. Utah State – 11/30/13
REB	7, twice, last vs. LMU - 12/28/13
AST	7 vs. SVU - 11/19/14
STL	2, twice, last vs. North Texas - 12/3/13
BLK	1, 6 times, last vs. Portland – 2/24/14
FGM	6 vs. Mount St. Mary's - 11/15/13
FGA	11 vs. Utah State – 11/30/13
3PM	3 vs. Texas - 11/25/13
3PA	5 vs. Wichita State - 11/26/13
FTM	6, twice, last at UMass - 12/7/13
FTA	8, twice, last at UMass - 12/7/13

MISCELLANE	OUS	
	14-15	Career
Double-Figure Points	0 (0-0)	6 (4-2)
20-plus Points	0 (0-0)	0 (0-0)
Double-Figure Reb	0 (0-0)	0 (0-0)
Double-Doubles	0 (0-0)	0 (0-0)
3-plus Steals	0 (0-0)	0 (0-0)
3-plus Blocks	0 (0-0)	0 (0-0)
3-plus 3-point FG	0 (0-0)	1 (1-0)
Scoring Leader	0 (0-0)	0 (0-0)
Rebound Leader	0 (0-0)	0 (0-0)
Assist Leader	1 (1-0)	2 (1-1)

AARER STATISTICS (SAMEERENISE SAMES)

# 2014-15 SEASON - PPG: 1.9 RPG: 1.5 APG: 1.3 SPG: 0.4 BPG: 0.1 FG%: .500 3FG%: .143 FT%: .692

#### Last Time Out

· Appeared briefly against Portland

#### In 2014-15 • Sophomore

- Totaled 6 points, 3 boards and 1 assist vs. Gonzaga
- Scored 3 points and grabbed 1 rebound in 4 minutes vs. Long Beach State
- Set career-high with 7 assists and added 6 rebounds, 4 points, 4 steals and a career-high 2 blocks against Southern Virginia
- Had 4 points, 3 rebounds, 4 assists and 1 steal vs. EKU

#### In 2013-14 • Freshman

- Posted season highs of 16 points (Mount St. Mary's), 7 rebounds (twice), 6 assists (Prairie View A&M), 2 steals (twice), 6 field goals made (Mount St. Mary's), 3 3-pointers made (Texas), 6 free throws made (twice)
- Scored 14 points and grabbed five rebounds against Utah State on Nov. 30
- Scored 5 points and had 6 assists to go along with 4 rebounds against Prairie View A&M on Dec. 11
- Scored 6 points, grabbed 7 rebounds and had 4 assists against Loyola Marymount on Dec. 28
- Scored in double figures 5 times, hit 3 threes once and led the team in assists twice
- Averaged 3.9 points and 2.1 rebounds and totaled 25 assists and 13 steals

- Played in 2012-13 at Future College Prep for Les Bean
- Led Future College Prep to a record of 52-13 and the West Coast Prep title
- Averaged 19.7 points, 8.5 rebounds, 6.7 assists, 3.3 steals and 1.0 blocks
- Played three years of high school basketball at Christian Life Academy
- As a senior led Christian Life to a 26-7 overall record and the 1A state title
- Was named LSWA Class 1A MVP, first-team all-state and District 7-1A co-MVP while averaging 14.2 points, 6.2 rebounds and 3.3 assists
- As a junior earned District 7-1A MVP honors and was named all-state and all-metro
- Was a member of the state championship team as a sophomore
- Played football at Christian Life, earned all-district honors and recorded 800-plus receiving yards as a senior

#### Personal

- Parents are Frank Bartley III and Janice
- Has three sisters
- Also recruited by Auburn, Fordham, George Mason, Marquette, San Diego State and Utah

# Before BYU

2014-15 GAME	E-BY-GA	ME																						
Opponent	Date	GS	Min	FG	FGA	Pct	3FG	FGA	Pct	FT	FTA	Pct	Off	Def	TR	Avg	PF	F0	Α	TO	Blk	Stl	Pts	Avg
Long Beach State	11/14/14		4	1	2	.500	0	1	.000	1	2	.500	0	1	1	1.0	0	0	0	1	0	0	3	3.0
Arkansas-Little Rock	11/18/14		4	1	1	1.000	0	0	.000	0	1	.000	0	1	1	1.0	0	0	2	0	0	0	2	2.5
Southern Virginia	11/19/14		16	2	3	.667	0	0	.000	0	0	.000	0	6	6	2.7	0	0	7	3	2	4	4	3.0
vs. San Diego State	11/24/14		0	0	0	.000	0	0	.000	0	0	.000	0	0	0	2.0	0	0	0	0	0	0	0	2.3
vs. Chaminade	11/25/14		11	0	1	.000	0	1	.000	0	0	.000	0	2	2	2.0	2	0	3	1	0	0	0	1.8
vs. Purdue	11/26/14		0	0	0	.000	0	0	.000	0	0	.000	0	0	0	1.7	0	0	0	0	0	0	0	1.5
Eastern Kentucky	11/29/14		14	2	2	1.000	0	0	.000	0	1	.000	2	1	3	1.9	1	0	4	0	0	1	4	1.9
at Utah State	12/02/14		2	0	1	.000	0	1	.000	1	2	.500	0	0	0	1.6	0	0	0	0	0	0	1	1.8
vs. Hawai'i	12/06/14		6	0	1	.000	0	1	.000	2	2	1.000	0	1	1	1.6	1	0	0	1	0	0	2	1.8
Utah	12/10/14		10	1	3	.333	0	1	.000	0	0	.000	1	0	1	1.5	1	0	0	1	0	0	2	1.8
at Weber State	12/13/14		1	0	0	.000	0	0	.000	0	0	.000	0	0	0	1.4	0	0	0	0	0	0	0	1.6
Stanford	12/20/14											DN	IP.											
UMass	12/23/14		13	0	0	.000	0	0	.000	2	2	1.000	1	2	3	1.5	0	0	1	1	0	0	2	1.7
Gonzaga	12/27/14		11	1	2	.500	1	2	.500	3	3	1.000	1	2	3	1.6	1	0	1	1	0	0	6	2.0
Portland	12/29/14		0+	0	0	.000	0	0	.000	0	0	.000	0	0	0	1.5	0	0	0	0	0	0	0	1.9
at Santa Clara	01/01/15																							
at San Francisco	01/03/15																							
Pepperdine	01/08/15																							
Loyola Marymount	01/10/15																							
at Pacific	01/15/15																							
at Saint Mary's	01/17/15																							
at San Diego	01/24/15																							
San Francisco	01/29/15																							
Santa Clara	01/31/15																							
at Pepperdine	02/05/15																							
at Loyola Marymount	02/07/15																							
Saint Mary's	02/12/15																							
Pacific	02/14/15																							
San Diego	02/19/15																							
at Portland	02/26/15																							
at Gonzaga	02/28/15																							
Totals		0	92	8	16	.500	1	7	.143	9	13	.692	5	16	21	1.5	6	0	18	9	2	5	26	1.9

CAREE	R STA	TIST	CS (A	LL G	AMES	S)																			
Year	GP	GS	Min	Avg	FG	FGA	Pct	3FG	FGA	Pct	FT	FTA	Pct	Off	Def	TR	Avg	PF	FO	Α	TO	Blk	Stl	Pts	Avg
2013-14	34	0	370	10.9	44	119	.370	12	36	.333	32	62	.516	21	51	72	2.1	26	0	25	15	6	13	132	3.9
2014-15	14	0	92	6.6	8	16	.500	1	7	.143	9	13	.692	5	16	21	1.5	6	0	18	9	2	5	26	1.9
TOTAL	48	0	462	9.6	52	135	.385	13	43	.302	41	75	.547	26	67	93	1.9	32	0	43	24	8	18	158	3.3

CAREE	KSIA	111211	105 (C	ONF	EKEN	ICE G	AWE	<b>&gt;</b> )																	
Year	GP	GS	Min	Avg	FG	FGA	Pct	3FG	FGA	Pct	FT	FTA	Pct	Off	Def	TR	Avg	PF	FO	Α	TO	Blk	Stl	Pts	Avg
2013-14	17	0	99	5.8	8	33	.242	0	7	.000	2	13	.154	8	13	21	1.2	3	0	11	2	1	3	18	1.1
2014-15	2	0	11	5.5	1	2	.500	1	2	.500	3	3	1.000	1	2	3	1.5	1	0	1	1	0	0	6	3.0
TOTAL	19	0	110	5.8	9	35	.257	1	9	.111	5	16	.313	9	15	24	1.3	4	0	12	3	1	3	24	1.3

BYU BASKETBALL DALTON NIXON

# #30 • DALTON NIXON 6-7 • 215 • FR • FORWARD



OREM, UTAH OREM HS

# 2014-15 SEASON HIGHS

PTS	10 vs. SVU - 11/19/14
1st H	4, twice, last vs. Chaminade – 11/25/14
2nd H	6 vs. SVU - 11/19/14
REB	4, twice, last vs. Stanford – 12/20/14
AST	2, twice, last vs. SDSU - 11/24/14
STL	1, twice, last vs. UMass - 12/23/14
BLK	1 vs. Chaminade – 11/25/14
FGM	4 vs. SVU - 11/19/14
FGA	9 vs. SVU - 11/19/14
3PM	1, twice, last at Weber State - 12/13/14
3PA	2, twice, last vs. Chaminade - 11/25/14
FTM	2 vs. SVU - 11/19/14
FTA	2 vs. SVU - 11/19/14

MISCELLANE	OUS	
	14-15	Career
Double-Figure Points	1 (1-0)	same
20-plus Points	0 (0-0)	same
Double-Figure Reb	0 (0-0)	same
Double-Doubles	0 (0-0)	same
3-plus Steals	0 (0-0)	same
3-plus Blocks	0 (0-0)	same
3-plus 3-point FG	0 (0-0)	same
Scoring Leader	0 (0-0)	same
Rebound Leader	0 (0-0)	same
Assist Leader	0 (0-0)	same

**CAREER STATISTICS (ALL GAMES)** 

# 2014-15 SEASON - PPG: 2.4 RPG: 1.8 APG: 0.8 SPG: 0.2 BPG: 0.1 FG%: .414 3FG%: .200 FT%: 1.000

#### Last Time Out

• Played 4 minutes against Portland

#### In 2014-15 • Freshman

- Had 4 points, the first points of his BYU career, against UALR
- Scored 10 points, grabbed 3 boards, 2 assists and a steal vs. SVU
   Had 7 points, 3 rebounds, 1 assist and 1 block vs. Chaminade
- Hit first career 3-pointer against Purdue

#### Before BYU

- A four-year letterman playing for Golden Holt at Orem High School
   Orem's all-time leading scorer with 1,367 points and a three-time first-team all-state honoree
- As a senior averaged 20.2 points, 8.9 rebounds, 1.7 assists and 1.1 steals as Orem finished 18-9 overall, 10-2 in region play and advanced to the 4A state championship game
- Named first-team all-state by the Deseret News and the Salt Lake Tribune
- As a junior averaged 17.5 points, 8.2 rebounds, 1.7 assists and 1.3 steals and hit 21 threes as Orem finished 20-4 overall and 13-1 in region play
- Named first-team all-state by the Deseret News and the Salt Lake Tribune, All-Valley by the Daily Herald
- As a sophomore averaged 12.5 points and 5.5 rebounds and hit 33 threes as Orem finished 24-1 overall, 14-0 in region play and won the 4A Utah state title
- Named first-team all-state by the Deseret News and the Salt Lake Tribune and All-Valley by the Daily Herald

- Named the 4A Tournament MVP as a sophomore
- National position recruiting rankings: 51st by ESPN
- Played for the Utah Prospects during the AAU season

#### Personal

- Parents are Kevin and Stephanie Nixon
- Has two sisters
- His father Kevin Nixon played at BYU from 1991-93
- Also recruited by Arizona State, Creighton, Hawai'i, San Diego, San Francisco, Utah, Utah State and Weber State

Tribune and All-Va	ancy by the	Daliy	1 1010	uu																				
2014-15 GAME	E-BY-GA	ME																						
Opponent	Date	GS	Min	FG	FGA	Pct	3FG	FGA	Pct	FT	FTA	Pct	Off	Def	TR	Avg	PF	F0	Α	T0	Blk	Stl	Pts	Avg
Long Beach State	11/14/14		7	0	1	.000	0	1	.000	0	0	.000	0	1	1	1.0	2	0	0	0	0	0	0	0.0
Arkansas-Little Rock	11/18/14		7	2	3	.667	0	0	.000	0	0	.000	0	0	0	0.5	1	0	1	0	0	0	4	2.0
Southern Virginia	11/19/14		17	4	9	.444	0	2	.000	2	2	1.000	1	2	3	1.3	0	0	2	1	0	1	10	4.7
vs. San Diego State	11/24/14		6	0	0	.000	0	0	.000	0	0	.000	1	2	3	1.8	0	0	2	0	0	0	0	3.5
vs. Chaminade	11/25/14		16	3	5	.600	0	2	.000	1	1	1.000	0	3	3	2.0	3	0	1	1	1	0	7	4.2
vs. Purdue	11/26/14		6	1	2	.500	1	1	1.000	0	0	.000	1	0	1	1.8	3	0	0	0	0	0	3	4.0
Eastern Kentucky	11/29/14		2	0	0	.000	0	0	.000	0	0	.000	0	0	0	1.6	1	0	1	0	0	0	0	3.4
at Utah State	12/02/14											D۱	IP.											
vs. Hawai'i	12/06/14		2	0	1	.000	0	0	.000	0	0	.000	0	1	1	1.5	1	0	0	0	0	0	0	3.0
Utah	12/10/14											D۱	IP.											
at Weber State	12/13/14		13	2	2	1.000	1	1	1.000	0	0	.000	1	3	4	1.8	1	0	0	0	0	0	5	3.2
Stanford	12/20/14		8	0	3	.000	0	1	.000	0	0	.000	3	1	4	2.0	0	0	1	0	0	0	0	2.9
UMass	12/23/14		8	0	2	.000	0	1	.000	0	0	.000	0	1	1	1.9	1	0	1	1	0	1	0	2.6
Gonzaga	12/27/14											D١	IP.											
Portland	12/29/14		4	0	1	.000	0	1	.000	0	0	.000	0	0	0	1.8	2	0	0	0	0	0	0	2.4
at Santa Clara	01/01/15																							
at San Francisco	01/03/15																							
Pepperdine	01/08/15																							
Loyola Marymount	01/10/15																							
at Pacific	01/15/15																							
at Saint Mary's	01/17/15																							
at San Diego	01/24/15																							
San Francisco	01/29/15																							
Santa Clara	01/31/15																							
at Pepperdine	02/05/15																							
at Loyola Marymount	02/07/15																							
Saint Mary's	02/12/15																							
Pacific	02/14/15																							
San Diego	02/19/15																							
at Portland	02/26/15																							
at Gonzaga	02/28/15																							
Totals		0	96	12	29	.414	2	10	.200	3	3	1.000	7	14	21	1.8	15	0	9	3	1	2	29	2.4


TOTAL	12	0	96	8.0	12	29	.414	2	10	.200	3	3	1.000	7	14	21	1.8	15	0	9	3	1	2	29	2.4
CAREE	R STA	TIST	ICS (C	ONF	EREN	ICE G	AMES	S)																	
Year	GP	GS	Min	Avg	FG	FGA	Pct	3FG	FGA	Pct	FT	FTA	Pct	Off	Def	TR	Avg	PF	FO	Α	TO	Blk	Stl	Pts	Avg
2014-15	1	0	4	4.0	0	1	.000	0	1	.000	0	0	.000	0	0	0	0.0	2	0	0	0	0	0	0	0.0
TOTAL	1	0	4	4.0	0	1	.000	0	1	.000	0	0	.000	0	0	0	0.0	2	0	0	0	0	0	0	0.0

0 96 8.0 12 29 .414 2 10 .200 3 3 1.000 7 14 21 1.8 15 0 9

GP GS Min Avg FG FGA Pct 3FG FGA Pct FT FTA Pct Off Def TR Avg PF FO A TO BIK StI Pts Avg

**BYU BASKETBALL** NATE AUSTIN

# #33 • NATE AUSTIN 6-11 • 230 • SR • FORWARD



ALPINE, UTAH LONE PEAK HS

# 2014-15 SEASON HIGHS

PTS	8 vs. UALR - 11/18/14
1st H	2, 4 times, last at Utah State 12/2/14
2nd H	6 vs. UALR - 11/18/14
REB	11 vs. UALR - 11/18/14
AST	3, twice, last vs. Chaminade – 11/25/14
STL	2 vs. UALR - 11/18/14
BLK	2 vs. LBSU - 11/14/14
FGM	4 vs. UALR - 11/18/14
FGA	4, twice, last vs. SDSU - 11/24/14
3PM	1 vs. LBSU - 11/14/14
3PA	2, twice, last at Utah State 12/2/14
FTM	3, 3 times, last at Utah State 12/2/14
FTA	4, 3 times, last at Utah State 12/2/14

#### **CAREER HIGHS** 15 vs. Weber State - 12/07/11 1st H 9, twice, last vs. Baylor - 4/2/13 13 vs. Weber State - 12/7/11 16 vs. San Francisco - 2/08/14 RFB AST 4, twice, last vs. PVAMU - 12/11/13 4 vs. Prairie View A&M - 12/11/13 BI K 3, 3 times, last vs. North Texas -12/3/13 FGM 7 vs. Weber State - 12/07/11 8 vs. Weber State - 12/07/11 FGA 3PM 1, 13x, last vs. LBSU - 11/14/14 2, 15 times, last at Utah State - 12/2/14 3PA FTM 5, 3 times, last at San Diego - 3/1/14 FTA 6, 3 times, last vs. Saint Mary's - 2/1/14

<b>MISCELLANE</b>	ous	
	14-15	Career
Double-Figure Points	0 (0-0)	4 (4-0)
20-plus Points	0 (0-0)	0 (0-0)
Double-Figure Reb	1 (1-0)	13 (7-6)
Double-Doubles	0 (0-0)	1 (1-0)
3-plus Steals	0 (0-0)	2 (1-1)
3-plus Blocks	0 (0-0)	3 (2-1)
3-plus 3-point FG	0 (0-0)	0 (0-0)
Scoring Leader	0 (0-0)	0 (0-0)
Rebound Leader	3 (2-1)	27 (19-8)
Assist Leader	0 (0-0)	1 (1-0)

# 2014-15 SEASON - PPG: 3.0 RPG: 5.6 APG: 0.9 SPG: 0.7 BPG: 0.2 FG%: .500 3FG%: .200 FT%: .786

#### Last Time Out

· Did not play against Portland

#### In 2014-15 • Senior

- Suffered a torn right hamstring against Utah
- Scored 6 points, grabbed 9 rebounds, had 3 assists and 2 blocks against Long Beach State
- · Had 8 points and 11 boards vs. UALR
- Against Purdue had 7 points, 6 rebounds, 1 assist and 1 steal

#### In 2013-14 • Junior

- Ranked 53rd in the nation in total rebounds and 97th in rebounds per game
- Ranked 4th in the WCC in rebounding, 4th in offensive rebounds, 4th in defensive rebounds and 9th in blocks
- In the BYU record book, totaled the 3rd most offensive rebounds in a season, 2nd most personal fouls in a season and 5th most games started in a season
- Posted season highs of 12 points (at Stanford), 16 rebounds (San Francisco), 4 assists (Prairie View A&M), 4 steals (Prairie View A&M), 3 blocks (North Texas), 5 field goals made (at Stanford) and 5 free throws made (at Portland)

#### In 2012-13 • Sophomore

- Was 17th in the WCC in rebounding, 13th in blocked shots, 9th in offensive rebounds
- Played in all 36 games and started 7, including the last 5-straight

Posted season highs of 9 points (at Gonzaga, vs. Baylor), 11 rebounds (vs. Baylor), 4 assists (vs. Eastern New Mexico), 3 steals (at lowa State) and 3 blocks (twice)

- In 2011-12 Freshman
   Played in every game this season and started 1 game
- Posted season highs of 15 points, 10 rebounds, 3 assists and 2
- Tied for 10th in the WCC in offensive rebounds in league games
- · Career-high 15 points came on 7 of 8 shooting vs. Weber State

#### Before BYU

- Helped Lone Peak to a 22-3 record as a senior
- · Earned first-team all-state honors as a senior
- Averaged 11.5 points while helping the Knights to a trip to the state title game in 2009
- Helped Lone Peak win the 2008 state title
- Played with fellow Cougars Tyler Haws and Josh Sharp at Lone Peak
- · Coached by Quincy Lewis
- Played for Salt Lake Metro club team directed by Dave Hammer and coached by Marty Haws

- Parents are Randy and Leslie Austin
- Served a mission for The Church of Jesus Christ of Latter-day Saints in McAllen, Texas
- Also recruited by Boise State and Utah State


2014-15 GAMI																								
Opponent	Date	GS	Min	FG	FGA	Pct	3FG	FGA	Pct	FT	FTA	Pct	Off	Def	TR	Avg	PF	F0	Α	TO	Blk	Stl	Pts	Avg
Long Beach State	11/14/14	*	26	1	3	.333	1	1	1.00	3	4	.750	3	6	9	9.0	2	0	3	1	2	0	6	6.0
Arkansas-Little Rock	11/18/14	*	30	4	4	1.000	0	0	.000	0	0	.000	2	9	11	10.0	2	0	0	0	0	2	8	7.0
Southern Virginia	11/19/14	*	11	0	0	.000	0	0	.000	0	0	.000	0	3	3	7.7	2	0	0	0	0	1	0	4.7
vs. San Diego State	11/24/14	*	26	0	4	.000	0	2	.000	0	0	.000	3	2	5	7.0	5	1	0	0	0	1	0	3.5
vs. Chaminade	11/25/14	*	17	1	1	1.000	0	0	.000	2	2	1.000	1	6	7	7.0	1	0	3	0	0	0	4	3.6
vs. Purdue	11/26/14	*	23	2	2	1.000	0	0	.000	3	4	.750	3	3	6	6.8	5	1	1	0	0	1	7	4.2
Eastern Kentucky	11/29/14	*	23	0	0	.000	0	0	.000	0	0	.000	0	2	2	6.1	2	0	1	2	0	1	0	3.6
at Utah State	12/02/14	*	31	1	4	.250	0	2	.000	3	4	.750	3	6	9	6.5	2	0	1	0	0	1	5	3.8
vs. Hawai'i	12/06/14	*	10	0	0	.000	0	0	.000	0	0	.000	0	4	4	6.2	1	0	0	0	0	0	0	3.3
Utah	12/10/14	*	0+	0	0	.000	0	0	.000	0	0	.000	0	0	0	5.6	0	0	0	0	0	0	0	3.0
at Weber State	12/13/14											D١	IΡ											
Stanford	12/20/14											D١	••											
UMass	12/23/14											D١	IΡ											
Gonzaga	12/27/14											D١	IΡ											
Portland	12/29/14											D١	IΡ											
at Santa Clara	01/01/15																							
at San Francisco	01/03/15																							
Pepperdine	01/08/15																							
Loyola Marymount	01/10/15																							
at Pacific	01/15/15																							
at Saint Mary's	01/17/15																							
at San Diego	01/24/15																							
San Francisco	01/29/15																							
Santa Clara	01/31/15																							
at Pepperdine	02/05/15																							
at Loyola Marymount	02/07/15																							
Saint Mary's	02/12/15																							
Pacific	02/14/15																							
San Diego	02/19/15																							
at Portland	02/26/15																							
at Gonzaga	02/28/15																							
Totals		10	197	9	18	.500	1	5	.200	11	14	.786	15	41	56	5.6	22	2	9	3	2	7	30	3.0

CAREE	R STA	TIST	ICS (A	LL G	AME:	S)																			
Year	GP	GS	Min	Avg	FG	FGA	Pct	3FG	FGA	Pct	FT	FTA	Pct	Off	Def	TR	Avg	PF	FO	Α	TO	Blk	Stl	Pts	Avg
2011-12	35	1	450	12.9	58	107	.542	7	23	.304	20	39	.513	53	79	132	3.8	95	6	19	20	15	9	143	4.1
2012-13	36	7	631	17.5	52	109	.477	3	15	.200	24	41	.585	77	88	165	4.6	92	5	20	21	23	21	131	3.6
2013-14	35	35	934	26.7	48	88	.545	2	4	.500	34	52	.654	90	188	278	7.9	119	6	32	38	31	26	132	3.8
2014-15	10	10	197	19.7	9	18	.500	1	5	.200	11	14	.786	15	41	56	5.6	22	2	9	3	2	7	30	3.0
TOTAL	116	53	2212	19.1	167	322	.519	13	47	.277	89	146	.610	235	396	631	5.4	328	19	80	82	71	63	436	3.8

CAREE	r sta	ITISTI	ics (c	CONF	EREN	ICE G	AMES	S)																	
Year	GP	GS	Min	Avg	FG	FGA	Pct	3FG	FGA	Pct	FT	FTA	Pct	Off	Def	TR	Avg	PF	FO	Α	TO	Blk	Stl	Pts	Avg
2011-12	16	1	230	14.4	28	52	.538	2	10	.200	12	22	.545	33	36	69	4.3	48	4	9	8	5	5	70	4.4
2012-13	16	0	281	17.6	20	39	.513	1	8	.125	7	15	.467	29	39	68	4.3	41	2	8	9	10	9	48	3.0
2013-14	18	18	505	28.1	24	42	.571	0	0	.000	21	32	.656	50	94	144	8.0	59	3	13	21	15	9	69	3.8
2014-15																									
TOTAL	50	19	1016	20.3	72	133	.541	3	18	.167	40	69	.580	112	169	281	5.6	148	9	30	38	30	23	187	3.7

BYU BASKETBALL ISAAC NEILSON

# #35 • ISAAC NEILSON 6-11 • 225 • FR • FORWARD



MISSION VIEJO, CALIFORNIA MISSION VIEJO HS

# 2014-15 SEASON HIGHS

-15 SEASON HIGHS
15 at Weber State - 12/13/14
8 vs. LBSU - 11/14/14
11 vs. SVU - 11/19/14
7 vs. SVU - 11/19/14
2 vs. SVU - 11/19/14
4 vs. SVU - 11/19/14
2, 3 times, last vs. Stanford – 12/20/14
5, twice, last at Weber State - 12/13/14
9 at Weber State - 12/13/14
4 at Weber State - 12/13/14
5, twice, last at Weber State - 12/13/14
6 vs. LBSU - 11/14/14
7 vs. LBSU - 11/14/14

MISCELLANE	OUS	
	14-15	Career
Double-Figure Points	4 (3-1)	same
20-plus Points	0 (0-0)	same
Double-Figure Reb	0 (0-0)	same
Double-Doubles	0 (0-0)	same
3-plus Steals	0 (0-0)	same
3-plus Blocks	0 (0-0)	same
3-plus 3-point FG	1 (1-0)	same
Scoring Leader	0 (0-0)	same
Rebound Leader	1 (1-0)	same
Assist Leader	0 (0-0)	same

**CAREER STATISTICS (ALL GAMES)** 

# 2014-15 SEASON - PPG: 4.9 RPG: 3.0 APG: 0.3 SPG: 0.5 BPG: 0.5 FG%: .456 3FG%: .350 FT%: .700

#### Last Time Out

• Played 2 minutes against Portland

#### In 2014-15 • Freshman

- Became the first freshman since 2005 to score in double digits in the season opener with 10 points, also grabbed 1 rebound vs. Long Beach State
- Scored 13 points and added 7 rebounds, 2 assists and 4 steals against Southern Virginia
- Totaled 12 points, hit 2 threes and added 4 rebounds, 1 assist and 2 blocks vs. San Diego State

#### Before BYU

- Played for Troy Roelen at Mission Viejo
- As a senior averaged 15.3 points, 11.3 rebounds and 5.0 blocks while Mission Viejo finished 29-3 overall and 7-1 in league play
- Posted season highs of 29 points, 25 rebounds and 11 blocks
- Named MaxPreps All-State Division II Second Team, All-CIF Southern Section Team Division 2AA, Orange County Register All-County Team
- Named MVP of the 2010 Diablo Inferno Tournament where he averaged 14 points, 12 rebounds and 8 blocks
- As a junior averaged 9.0 points, 9.0 rebounds and 4.5 blocks
- Named first-team All-South Coast Conference

- Served a two-year mission for The Church of Jesus Christ of Latterday Saints in Alabama
- Parents are Jim and Janice
- Has three brothers and two sisters

2014-15 GAMI	E-BY-G <i>F</i>	ME																						
Opponent	Date	GS	Min	FG	FGA	Pct	3FG	FGA	Pct	FT	FTA	Pct	Off	Def	TR	Avg	PF	F0	Α	TO	Blk	Stl	Pts	Avg
Long Beach State	11/14/14		11	2	3	.667	0	0	.000	6	7	.857	1	0	1	1.0	0	0	0	0	0	0	10	10.0
Arkansas-Little Rock	11/18/14		6	2	5	.400	0	1	.000	0	1	.000	1	1	2	1.5	2	0	1	0	0	0	4	7.0
Southern Virginia	11/19/14		16	5	8	.625	0	1	.000	3	6	.500	5	2	7	3.3	4	0	2	1	0	4	13	9.0
vs. San Diego State	11/24/14		22	4	7	.571	2	5	.400	2	2	1.000	1	3	4	3.5	1	0	1	0	2	0	12	9.8
vs. Chaminade	11/25/14		15	2	5	.400	1	1	1.000	0	0	.000	2	3	5	3.8	2	0	0	0	0	0	5	8.8
vs. Purdue	11/26/14		13	2	5	.400	0	1	.000	0	0	.000	1	2	3	3.7	4	0	0	0	2	0	4	8.0
Eastern Kentucky	11/29/14	*	8	0	1	.000	0	0	.000	0	0	.000	2	1	3	3.6	1	0	0	1	0	0	0	6.9
at Utah State	12/02/14		1	0	1	.000	0	1	.000	0	0	.000	0	0	0	3.1	0	0	0	0	0	0	0	6.0
vs. Hawai'i	12/06/14		1	0	0	.000	0	0	.000	0	0	.000	2	0	2	3.0	0	0	0	2	0	0	0	5.3
Utah	12/10/14		10	0	3	.000	0	1	.000	0	0	.000	0	0	0	2.7	1	0	0	0	0	0	0	4.8
at Weber State	12/13/14	*	26	5	9	.556	4	5	.800	1	2	.500	1	5	6	3.0	4	0	0	0	1	2	15	5.7
Stanford	12/20/14	*	23	2	5	.400	0	1	.000	2	2	1.000	2	4	6	3.3	3	0	0	1	2	0	6	5.8
UMass	12/23/14	*	14	2	4	.500	0	2	.000	0	0	.000	2	3	5	3.4	1	0	0	2	1	1	4	5.6
GONZAGA	12/27/14	*	8	0	1	.000	0	1	.000	0	0	.000	0	1	1	3.2	1	0	0	1	0	0	0	5.2
Portland	12/29/14		2	0	0	.000	0	0	.000	0	0	.000	0	0	0	3.0	0	0	0	0	0	0	0	4.9
at Santa Clara	01/01/15																							
at San Francisco	01/03/15																						ш	
Pepperdine	01/08/15																							
Loyola Marymount	01/10/15																							
at Pacific	01/15/15																							
at Saint Mary's	01/17/15																							
at San Diego	01/24/15																							
San Francisco	01/29/15																							
Santa Clara	01/31/15																							
at Pepperdine	02/05/15																						Ш	
at Loyola Marymount	02/07/15																							
Saint Mary's	02/12/15																						ш	
Pacific	02/14/15																							
San Diego	02/19/15																						Ш	
at Portland	02/26/15																							
at Gonzaga	02/28/15																							
Totals		5	176	26	57	.456	7	20	.350	14	20	.700	20	25	45	3.0	24	0	4	8	8	7	73	4.9

Year	GP	GS	Min	Avg	FG	FGA	Pct	3FG	FGA	Pct	FT	FTA	Pct	Off	Def	TR	Avg	PF	FO	Α	TO	Blk	Stl	Pts	Avg
2014-15	15	5	176	11.7	26	57	.456	7	20	.350	14	20	.700	20	25	45	3.0	24	0	4	8	8	7	73	4.9
TOTAL	15	5	176	11.7	26	57	.456	7	20	.350	14	20	.700	20	25	45	3.0	24	0	4	8	8	7	73	4.9
CAREE	R STA	TIST	CS (C	ONF	EREN	ICE G	AME	S)																	
Year	GP	GS	Min	Avg	FG	FGA	Pct	3FG	FGA	Pct	FT	FTA	Pct	Off	Def	TR	Avg	PF	FO	Α	TO	Blk	Stl	Pts	Avg
2014-15	2	1	10	5.0	0	1	.000	0	1	.000	0	0	.000	0	1	1	0.5	1	0	0	1	0	0	0	0.0
TOTAL	2	1	10	5.0	0	1	.000	0	1	.000	0	0	.000	0	1	1	0.5	1	0	0	1	0	0	0	0.0

BYU BASKETBALL LUKE WORTHINGTON

# #41 • LUKE WORTHINGTON 6-10 • 235 • SO • FORWARD



MEQUON, WISCONSIN HOMESTEAD HS

4, twice, last at Utah State - 12/2/14

1, 3 times, last vs. UMass - 12/23/14 2 vs. SVU - 11/19/14

0 (0-0)

0 (0-0)

0 (0-0)

0 (0-0)

**MISCELLANEOUS** 

Double-Figure Points

Double-Figure Reb

Double-Doubles

3-plus Steals

3-plus Blocks

3-plus 3-point FG

Scoring Leader

Rebound Leader

Assist Leade

20-plus Points

2014-15 SEASON HIGHS

12 vs. SVU - 11/19/14

6 at Utah State - 12/2/14

8 vs. SVU - 11/19/14

1st H

RFB

**AST** 

STL BI K

FGM

FGA 3PM 3PA FTM

FTA

1st H

RFB AST

BLK

FGM

FGA

3PM 3PA FTM

FTA

**CAREER HIGHS** 

# 2014-15 SEASON - PPG: 3.1 RPG: 2.3 APG: 0.2 SPG: 0.5 BPG: 0.1 FG%: .421 3FG%: .000 FT%: .667

#### Last Time Out

· Grabbed 2 rebounds against Portland

#### In 2014-15 • Sophomore

- Had 7 points, 4 rebounds and a steal vs. UALR
- Set a career-high in points with 12 and steals with 2, while tying a career-high with 4 rebounds against Southern Virginia
- · Totaled 4 points and 6 rebounds at Utah State

#### In 2013-14 • Freshman

- Posted season highs of 7 points (Santa Clara), 4 rebounds (at Saint Mary's), 2 field goals made (twice), 3 free throws made (Santa Clara).
- Hit 2 of 3 from the field and 3 of 4 from the free throw line to score 7 points against Santa Clara on Feb. 6
- Grabbed 4 rebounds, including 3 on the offensive end, and scored a point against Saint Mary's on Feb. 15
- Started in games against Portland, San Diego and Loyola Marymount from Feb. 22 until March 8
- Scored 5 points against Portland on Feb. 22
- Scored 4 points against Mount St. Marv's
- Averaged 1.0 points and 0.9 rebounds and shot .462 from the field

#### Before BYU

- Played for Kevin McKenna at Homestead High School
- · Ranked the No. 7 prospect in the class of 2013 in the state of Wisconsin and No. 43 among power forwards nationally by ESPN.

- One of seven Wisconsin players nominated for the McDonald's All-America Game
- As a senior was a team captain and averaged 13.6 points and 10.0 rebounds per game
- Led Homestead to a record of 13-7 overall and 8-4 in league play
- Named Wisconsin Basketball Coaches Association Division I All-State Honorable Mention
- Named third-team All-Area by the Milwaukee Wisconsin Journal Sentinel
- Named first-team All-North Shore Conference
- As a junior, averaged 12 points, 9 rebounds and 2 blocks
- · Led Homestead to a record of 15-5 overall and 10-3 in league play
- Named first-team All-North Shore Conference
- Played for Wisconsin Playground Elite coached by Duane "Ike" Wilson
- Played football at Homestead, was a team captain and helped lead team to the 2012 Wisconsin state title
- Received all-conference, all-region and all-state honors in football
- · Recruited by BYU and Wisconsin to play football
- · Maintained a GPA above 4.0 and was a member of the National Honor Society

#### Personal

- Parents are John and Kris Worthington
- · Has one brother and two sisters
- Also recruited by Butler, Princeton, Penn, Davidson, Yale, DePaul, Lehigh, Bucknell, Utah State and Saint Louis

2 vs.	SVU - 11	1/19/14		2014-15 GAME	E-BY-GA	ME																						
1 vs.	UMass -	12/23/14		Opponent	Date	GS	Min	FG	FGA	Pct	3FG	FGA	Pct	FT	FTA	Pct	Off	Def	TR	Avg	PF	F0	Α	TO	Blk	Stl	Pts	Avg
6 vs.	SVU - 11	1/19/14		Long Beach State	11/14/14	*	13	1	2	.500	0	0	.000	0	0	.000	1	1	2	2.0	2	0	0	1	0	0	2	2.0
7, twi	ice, last v	s. SVU - 11/1	9/14	Arkansas-Little Rock	11/18/14	*	16	3	7	.429	0	0	.000	1	2	.500	1	3	4	3.0	2	0	0	0	0	1	7	4.5
II-				Southern Virginia	11/19/14	*	13	6	7	.857	0	0	.000	0	1	.000	4	0	4	3.3	2	0	0	3	0	2	12	7.0
II-				vs. San Diego State	11/24/14	*	8	0	1	.000	0	0	.000	0	0	.000	0	1	1	2.8	3	0	0	1	0	0	0	5.3
3, twi	ice, last v	s. Stanford –	12/20/14	vs. Chaminade	11/25/14	*	8	2	3	.667	0	0	.000	0	0	.000	1	0	1	2.4	1	0	0	1	0	0	4	5.0
4, twi	ice, last v	s. Stanford –	12/20/14	vs. Purdue	11/26/14	*	20	0	1	.000	0	0	.000	3	4	.750	1	2	3	2.5	5	1	1	1	0	1	3	4.7
255	LUGI	10		Eastern Kentucky	11/29/14		16	0	0	.000	0	0	.000	1	2	.500	1	1	2	2.4	3	0	0	0	0	1	1	4.1
_	HIGH			at Utah State	12/02/14	*	25	2	6	.333	0	0	.000	0	2	.000	3	3	6	2.9	4	0	0	0	0	0	4	4.1
		n Virginia – 1		vs. Hawai'i	12/06/14	*	12	0	1	.000	0	0	.000	0	0	.000	0	1	1	2.7	3	0	0	0	0	0	0	3.7
		Virginia – 11.		Utah	12/10/14	*	12	0	1	.000	0	0	.000	2	2	1.000	1	1	2	2.6	2	0	1	1	0	1	2	3.5
	,	t Utah State -	- 12/2/14	at Weber State	12/13/14	*	18	0	2	.000	0	0	.000	2	2	1.000	0	1	1	2.5	4	0	0	1	0	1	2	3.4
_		e – 12/2/14		Stanford	12/20/14	*	23	1	1	1.000	0	0	.000	3	4	.750	1	1	2	2.4	3	0	0	1	0	0	5	3.5
	,	t vs. UMass –		UMass	12/23/14	*	24	1	3	.333	0	0	.000	0	0	.000	1	1	2	2.4	2	0	1	1	1	0	2	3.4
		Virginia – 11.		Gonzaga	12/27/14	*	15	0	1	.000	0	0	.000	2	2	1.000	1	1	2	2.4	5	1	0	0	0	1	2	3.3
1, 3 ti	imes, last	t vs. UMass –	12/23/14	Portland	12/29/14	*	20	0	2	.000	0	0	.000	0	0	.000	0	2	2	2.3	3	0	0	0	0	0	0	3.1
6 vs.	Southern	Virginia – 11.	/19/14	at Santa Clara	01/01/15																							
7, twi	ice, last v	s. SVU - 11/1	9/14	at San Francisco	01/03/15																							
				Pepperdine	01/08/15																							
I-				Loyola Marymount	01/10/15																							
3, 3 ti	imes, last	t vs. Stanford	- 12/20/14	at Pacific	01/15/15																							
4, 3 ti	imes, last	t vs. Stanford	- 12/20/14	at Saint Mary's	01/17/15																							
CELI	LANE	OUS		at San Diego	01/24/15																							
OLL		14-15	Career	San Francisco	01/29/15																							
. Fierre	Dainta	1 (1-0)	1 (1-0)	Santa Clara	01/31/15																							
e-Figure		( -)	( -7	at Pepperdine	02/05/15																							
us Points		0 (0-0)	0 (0-0)	at Loyola Marymount	02/07/15																							
e-Figure		0 (0-0)	0 (0-0)	Saint Mary's	02/12/15																							
e-Double	es	0 (0-0)	0 (0-0)	Pacific	02/14/15																							
Steals		0 (0-0)	0 (0-0)	San Diego	02/19/15																							
Blocks		0 (0-0)	0 (0-0)	at Portland	02/26/15																							
3-point		0 (0-0)	0 (0-0)	at Gonzaga	02/28/15																							
ng Leade	er	0 (0-0)	0 (0-0)	Totals		14	243	16	38	.421	0	0	.000	14	21	.667	16	19	35	2.3	44	2	3	11	1	8	46	3.1

#### **CAREER STATISTICS (ALL GAMES)** Avg Min Avg FG Pct 3FG FGA Pct FTA Pct Off Def TR PF Α TO Blk Stl Pts Avg 2013-14 31 3 251 8.1 12 26 .462 0 0 .000 8 20 .400 13 16 29 0.9 56 2 4 14 2 32 1.0 4 2014-15 15 14 243 16.2 16 38 421 0 0 .000 14 21 .667 16 19 35 2.3 44 2 3 11 1 8 46 3.1 TOTAL 46 17 494 10.7 28 64 .438 0 .000 22 41 .537 29 35 64 100 25 3 12 78 1.7 0 1.4 4 **CAREER STATISTICS (CONFERENCE GAMES**

_								-,																	
Year	GP	GS	Min	Avg	FG	FGA	Pct	3FG	FGA	Pct	FT	FTA	Pct	Off	Def	TR	Avg	PF	FO	Α	TO	Blk	Stl	Pts	Avg
2013-14	16	2	147	9.2	5	10	.500	0	0	.000	7	12	.583	11	8	19	1.2	33	2	2	7	2	4	17	1.1
2014-15	2	2	35	17.5	0	3	.000	0	0	.000	2	2	1.000	1	3	4	2.0	8	1	0	0	0	1	2	1.0
TOTAL	18	4	182	10.1	5	13	.385	0	0	.000	9	14	.643	12	11	23	1.3	41	3	2	7	2	5	19	1.1

BYU BASKETBALL **CORBIN KAUFUSI** 

# #44 • CORBIN KAUFUSI 6-10 • 245 • FR • CENTER



PROVO, UTAH TIMPVIEW HS

# 2014-15 SEASON HIGHS

PTS	8 vs. Chaminade - 11/25/14
1st H	3, twice, last vs. SDSU - 11/24/14
2nd H	8 vs. Chaminade – 11/25/14
REB	6 vs. Chaminade - 11/25/14
AST	1, twice, last vs. Portland - 12/29/14
STL	2 vs. UMass - 12/23/14
BLK	2 vs. Chaminade - 11/25/14
FGM	2, 5 times, last vs. Gonzaga - 12/27/14
FGA	4 vs. Chaminade - 11/25/14
3PM	_
3PA	_
FTM	5 vs. SVU - 11/19/14
FTA	9 vs. SVU - 11/19/14

MISCELLANE	ous	
	14-15	Career
Double-Figure Points	0 (0-0)	same
20-plus Points	0 (0-0)	same
Double-Figure Reb	0 (0-0)	same
Double-Doubles	0 (0-0)	same
3-plus Steals	0 (0-0)	same
3-plus Blocks	0 (0-0)	same
3-plus 3-point FG	0 (0-0)	same
Scoring Leader	0 (0-0)	same
Rebound Leader	0 (0-0)	same
Assist Leader	0 (0-0)	same

**CAREER STATISTICS (ALL GAMES)** 

# 2014-15 SEASON - PPG: 3.4 RPG: 3.2 APG: 0.1 SPG: 0.4 BPG: 0.4 FG%: .556 3FG%: .000 FT%: .563

#### Last Time Out

• Had 5 rebounds, 2 points and an assist against Portland

#### In 2014-15 • Freshman

- Had 5 points and 4 boards vs. UALR
   Tied his season-high with 5 points, 4 rebounds and 1 assist vs. SVU
- Had career-bests of 8 points, 6 rebounds and 2 blocks vs. Chaminade
- Had 4 points, 4 boards and 1 steal vs. Hawai'i
- Had 6 points on 2 of 2 shooting from the field and 2 of 2 from the free throw line and added 1 block and 2 steals against UMass

#### Before BYU

- Coached by Perry Wildeboer at Timpview High School
- As a junior averaged 11.6 points while helping Timpview to a record
- As a sophomore helped Timpview win the 4A state title and finish with a record of 19-7
- Played in the 2011 All-Valley Basketball All-Star Classic
- Played football and helped Timpview win state titles in 2008 and 2009
- Second-team all-state in football in 2011
- A member of the National Honors Society and a four-year academic honoree
- Also recruited by Stanford to play football

#### Personal

 Parents are Steve (an assistant coach on the BYU football team) and Michelle and has four siblings

- Brother Bronson plays football at BYU and played basketball for the Cougars in 2012-13
- · Served a two-year mission for The Church of Jesus Christ of Latterday Saints in South Korea
- An Eagle Scout

2014-15 GAME	E-BY-GA	ME																						
Opponent	Date	GS	Min	FG	FGA	Pct	3FG	FGA	Pct	FT	FTA	Pct	Off	Def	TR	Avg	PF	F0	Α	TO	Blk	Stl	Pts	Avg
Long Beach State	11/14/14		6	0	1	.000	0	0	.000	0	0	.000	1	0	1	1.0	3	0	0	1	0	0	0	0.0
Arkansas-Little Rock	11/18/14		12	2	4	.500	0	0	.000	1	3	.333	3	1	4	2.5	2	0	0	1	0	0	5	2.5
Southern Virginia	11/19/14		10	0	0	.000	0	0	.000	5	9	.556	0	4	4	3.0	1	0	1	2	0	0	5	3.3
vs. San Diego State	11/24/14		15	1	3	.333	0	0	.000	1	4	.250	2	2	4	3.3	4	0	0	0	1	0	3	3.3
vs. Chaminade	11/25/14		12	2	4	.500	0	0	.000	4	5	.800	4	2	6	3.8	2	0	0	3	2	0	8	4.2
vs. Purdue	11/26/14		9	1	2	.500	0	0	.000	0	2	.000	1	3	4	3.8	4	0	0	0	1	0	2	3.8
Eastern Kentucky	11/29/14											D١	<b>I</b> P											
at Utah State	12/02/14		1	0	0	.000	0	0	.000	0	0	.000	0	0	0	3.3	0	0	0	0	0	0	0	3.3
vs. Hawai'i	12/06/14		16	1	1	1.000	0	0	.000	2	2	1.000	2	2	4	3.4	3	0	0	2	0	1	4	3.4
Utah	12/10/14		18	1	3	.333	0	0	.000	0	0	.000	1	0	1	3.1	3	0	0	0	0	1	2	3.2
at Weber State	12/13/14		14	2	3	.667	0	0	.000	2	2	1.000	2	2	4	3.2	4	0	0	4	0	1	6	3.5
Stanford	12/20/14		8	0	0	.000	0	0	.000	0	0	.000	0	2	2	3.1	2	0	0	0	1	0	0	3.2
UMass	12/23/14		21	2	2	1.000	0	0	.000	2	2	1.000	1	0	1	2.9	3	0	0	0	1	2	6	3.4
Gonzaga	12/27/14		22	2	3	.667	0	0	.000	1	2	.500	3	2	5	3.1	4	0	0	1	0	0	5	3.5
Portland	12/29/14		18	1	1	1.000	0	0	.000	0	1	.000	2	3	5	3.2	4	0	1	0	0	0	2	3.4
at Santa Clara	01/01/15																							
at San Francisco	01/03/15																							
Pepperdine	01/08/15																							
Loyola Marymount	01/10/15																							
at Pacific	01/15/15																							
at Saint Mary's	01/17/15																							
at San Diego	01/24/15																							
San Francisco	01/29/15																							
Santa Clara	01/31/15																							
at Pepperdine	02/05/15																							
at Loyola Marymount	02/07/15																							
Saint Mary's	02/12/15																							
Pacific	02/14/15																							
San Diego	02/19/15																							
at Portland	02/26/15																							
at Gonzaga	02/28/15																							
Totals		0	182	15	27	.556	0	0	.000	18	32	.563	22	23	45	3.2	39	0	2	14	6	5	48	3.4

3P	GS	Min	Avg	FG	FGA	Pct	3FG	FGA	Pct	FI	FTA	Pct	Off	Def	TR	Avg	PF	FO	Α	TO	Blk	Stl	Pts	Avg
14	0	182	13.0	15	27	.556	0	0	.000	18	32	.563	22	23	45	3.2	39	0	2	14	6	5	48	3.4
14	0	182	13.0	15	27	.556	0	0	.000	18	32	.563	22	23	45	3.2	39	0	2	14	6	5	48	3.4
STAT	ISTI	CS (C	ONF	EREN	ICE G	AMES	S)																	
3P	GS	Min	Avg	FG	FGA	Pct	3FG	FGA	Pct	FT	FTA	Pct	Off	Def	TR	Avg	PF	FO	Α	TO	Blk	Stl	Pts	Avg
2	0	40	20.0	3	4	.750	0	0	.000	1	3	.333	5	5	10	5.0	8	0	1	1	0	0	7	3.5
2	0	40	20.0	3	4	.750	0	0	.000	1	3	.333	5	5	10	5.0	8	0	1	1	0	0	7	3.5
14 14	4 4 TA1	4 0 4 0 TATISTI	4 0 182 4 0 182 TATISTICS (C P GS Min 0 40	4 0 182 13.0 4 0 182 13.0 TATISTICS (CONFI P GS Min Avg 0 40 20.0	4 0 182 13.0 15 4 0 182 13.0 15 TATISTICS (CONFEREN P GS Min Avg FG 0 40 20.0 3	4 0 182 13.0 15 27 4 0 182 13.0 15 27 TATISTICS (CONFERENCE G P GS Min Avg FG FGA 0 40 20.0 3 4	4 0 182 13.0 15 27 .556 4 0 182 13.0 15 27 .556 TATISTICS (CONFERENCE GAMES P GS Min Avg FG FGA Pct 0 40 20.0 3 4 .750	4 0 182 13.0 15 27 .556 0 4 0 182 13.0 15 27 .556 0 TATISTICS (CONFERENCE GAMES)  P GS Min Avg FG FGA Pct 3FG 0 40 20.0 3 4 .750 0	4     0     182     13.0     15     27     .556     0     0       4     0     182     13.0     15     27     .556     0     0       TATISTICS (CONFERENCE GAMES)       P     GS     Min     Avg     FG     FGA     Pct     3FG     FGA       0     40     20.0     3     4     .750     0     0	4     0     182     13.0     15     27     .556     0     0     .000       4     0     182     13.0     15     27     .556     0     0     .000       TATISTICS (CONFERENCE GAMES)       P     GS     Min     Avg     FG     FGA     Pct     3FG     FGA     Pct       0     40     20.0     3     4     .750     0     0     .000	4       0       182       13.0       15       27       .556       0       0       .000       18         4       0       182       13.0       15       27       .556       0       0       .000       18         TATISTICS (CONFERENCE GAMES)         P       GS       Min       Avg       FG       FGA       Pct       3FG       FGA       Pct       FT         0       40       20.0       3       4       .750       0       0       .000       1	4     0     182     13.0     15     27     .556     0     0     .000     18     32       4     0     182     13.0     15     27     .556     0     0     .000     18     32       TATISTICS (CONFERENCE GAMES)       P     GS     Min     Avg     FG     FGA     Pct     3FG     FGA     Pct     FT     FTA       5     0     40     20.0     3     4     .750     0     0     .000     1     3	4     0     182     13.0     15     27     .556     0     0     .000     18     32     .563       4     0     182     13.0     15     27     .556     0     0     .000     18     32     .563       TATISTICS (CONFERENCE GAMES)       P     GS     Min     Avg     FG     FGA     Pct     3FG     FGA     Pct     FT     FTA     Pct       9     40     20.0     3     4     .750     0     0     .000     1     3     .333	4       0       182       13.0       15       27       .556       0       0       .000       18       32       .563       22         4       0       182       13.0       15       27       .556       0       0       .000       18       32       .563       22         TATISTICS (CONFERENCE GAMES)         P       GS       Min       Avg       FG       FGA       Pct       3FG       FGA       Pct       FT       FTA       Pct       Off         5       0       40       20.0       3       4       .750       0       0       .000       1       3       .333       5	4     0     182     13.0     15     27     .556     0     0     .000     18     32     .563     22     23       4     0     182     13.0     15     27     .556     0     0     .000     18     32     .563     22     23       TATISTICS (CONFERENCE GAMES)       P     GS     Min     Avg     FG     FGA     Pct     3FG     FGA     Pct     FT     FTA     Pct     Off     Def       5     0     40     20.0     3     4     .750     0     0     .000     1     3     .333     5     5	4     0     182     13.0     15     27     .556     0     0     .000     18     32     .563     22     23     45       4     0     182     13.0     15     27     .556     0     0     .000     18     32     .563     22     23     45       TATISTICS (CONFERENCE GAMES)       P     GS     Min     Avg     FG     FGA     Pct     3FG     FGA     Pct     FT     FTA     Pct     Off     Def     TR       5     0     40     20.0     3     4     .750     0     0     .000     1     3     .333     5     5     10	4       0       182       13.0       15       27       .556       0       0       .000       18       32       .563       22       23       45       3.2         4       0       182       13.0       15       27       .556       0       0       .000       18       32       .563       22       23       45       3.2         TATISTICS (CONFERENCE GAMES)         P       GS       Min       Avg       FG       FGA       Pct       3FG       FGA       Pct       FT       FTA       Pct       Off       Def       TR       Avg         5       0       40       20.0       3       4       .750       0       0       .000       1       3       .333       5       5       10       5.0	4       0       182       13.0       15       27       .556       0       0       .000       18       32       .563       22       23       45       3.2       39         TATISTICS (CONFERENCE GAMES)         P       GS       Min       Avg       FG       FGA       Pct       3FG       FGA       Pct       FT       FTA       Pct       Off       Def       TR       Avg       PF         5       0       40       20.0       3       4       .750       0       0       .000       1       3       .333       5       5       10       5.0       8	4       0       182       13.0       15       27       .556       0       0       .000       18       32       .563       22       23       45       3.2       39       0         4       0       182       13.0       15       27       .556       0       0       .000       18       32       .563       22       23       45       3.2       39       0         TATISTICS (CONFERENCE GAMES)         P       GS       Min       Avg       FG       FGA       Pct       3FG       FGA       Pct       FT       FTA       Pct       Off       Def       TR       Avg       PF       FO         5       0       40       20.0       3       4       .750       0       0       .000       1       3       .333       5       5       10       5.0       8       0	4       0       182       13.0       15       27       .556       0       0       .000       18       32       .563       22       23       45       3.2       39       0       2         4       0       182       13.0       15       27       .556       0       0       .000       18       32       .563       22       23       45       3.2       39       0       2         TATISTICS (CONFERENCE GAMES)         P       GS       Min       Avg       FG       FGA       Pct       3FG       FGA       Pct       FT       FTA       Pct       Off       Def       TR       Avg       PF       FO       A         5       0       40       20.0       3       4       .750       0       0       .000       1       3       .333       5       5       10       5.0       8       0       1	4       0       182       13.0       15       27       .556       0       0       .000       18       32       .563       22       23       45       3.2       39       0       2       14         4       0       182       13.0       15       27       .556       0       0       .000       18       32       .563       22       23       45       3.2       39       0       2       14         TATISTICS (CONFERENCE GAMES)         P       GS       Min       Avg       FG       FGA       Pct       3FG       FGA       Pct       FT       FTA       Pct       Off       Def       TR       Avg       PF       FO       A       TO         4       0       40       20.0       3       4       .750       0       0       .000       1       3       .333       5       5       10       5.0       8       0       1       1	4       0       182       13.0       15       27       .556       0       0       .000       18       32       .563       22       23       45       3.2       39       0       2       14       6         4       0       182       13.0       15       27       .556       0       0       .000       18       32       .563       22       23       45       3.2       39       0       2       14       6         TATISTICS (CONFERENCE GAMES)         P       GS       Min       Avg       FG       FGA       Pct       3FG       PGA       Pct       FT       FTA       Pct       Off       Def       TR       Avg       PF       FO       A       TO       Blk         5       0       40       20.0       3       4       .750       0       0       .000       1       3       .333       5       5       10       5.0       8       0       1       1       0	4 0 182 13.0 15 27 .556 0 0 .000 18 32 .563 22 23 45 3.2 39 0 2 14 6 5 4 0 182 13.0 15 27 .556 0 0 .000 18 32 .563 22 23 45 3.2 39 0 2 14 6 5  TATISTICS (CONFERENCE GAMES)  P GS Min Avg FG FGA Pct 3FG FGA Pct FT FTA Pct Off Def TR Avg PF FO A TO Blk Stl.  0 40 20.0 3 4 .750 0 0 .000 1 3 .333 5 5 10 5.0 8 0 1 1 0 0	4       0       182       13.0       15       27       .556       0       0       .000       18       32       .563       22       23       45       3.2       39       0       2       14       6       5       48         TATISTICS (CONFERENCE GAMES)         P       GS       Min       Avg       FG       FGA       Pct       3FG       FGA       Pct       FT       FTA       Pct       Off       Def       TR       Avg       PF       FO       A       TO       Blk       Stl       Pts         5       0       40       20.0       3       4       .750       0       0       .000       1       3       .333       5       5       10       5.0       8       0       1       1       0       0       7

5 players scored in double figures

vs. Portland, Haws 24, Winder 22, Collinsworth 21, Fischer 16, Halfrod 12

**6 players scored in double figures** 1/19/14 vs. SVU, Toolson 15, Nei vs. SVU, Toolson 15, Neilson 13, Haws 13, Fischer 10, Winder 10, Nixon 10

No players scored in double figures at Air Force, 39-70 L

One player recorded a double-double 12/27/14 vs. Gonzaga

Kyle Collinsworth, 13 points, 10 rebounds, 10 assists

Two players recorded a double-double

vs. San Francisco Kyle Collinsworth, 18 points, 12 rebounds Eric Mika, 11 points, 10 rebounds

One player recorded a triple-double 12/27/14 vs. Gonzaga

vs. Gonzaga Kyle Collinsworth, 13 points, 10 rebounds, 10 assists

Two double-digit rebounders
3/10/14 vs. San Francisco
Collinsworth and Mika - 12 and 10 rebounds

Six players had 5 or more rebounds

vs. Fresno Pacific, C. Collinsworth-8, Rogers-5, Emery-5, Hartsock-5, Abouo-5, Davies-5

Five players had 6 or more rebounds

vs. Chicago State, Abouo-8, K. Collinsworth-7, Rogers-7, Anderson-6, C. Collinsworth-6, Davies-6

Four players had 9 or more rebounds 12/30/06 vs. Seton Hall, Cummard-12, Plaisted-9 Young-9, Ainge-9

Two players fouled out

vs. Purdue Nate Austin, Luke Worthington

Three or more players fouled out
1/3/09 vs. Wake Forest
Chris Miles, Gavin MacGregor, Charles Abouo

A BYU player received a technical foul 12/2/14 at Utah State, Tyler Haws

An opponent player received a technical foul

at Utah State, Joio McGlaston

**BYU coach received a technical foul** 11/26/13 vs. Wichita State, Dave Rose

An opponent Coach received a technical foul 11/18/14 vs. Arkansas-Little Doal:

A BYU player ejected from a game 12/14/13 at Utah, Eric Mika (flagrant 2 foul)

**An opponent player ejected from a game** 2/1/14 vs. Saint Mary's, Garrett Jackson (flagrant 2 foul)

A coach ejected from the game

vs. Lamar (at Delta Center)
Lamar coach Billy Tubbs (2 technical fouls)

AT LEAST two players scored 20+ points
12/29/14 vs. Portland, Haws 24, Winder 22, Collinsworth 21

Three players scored 20+ points
12/29/14 vs. Portland, Haws 24, Winder 22, Collinsworth 21

Four players scored 20+ points
1/13/79 vs. New Mexico, D. Ainge-27, Scott Runia-25,
Devin Durrant-20, Alan Taylor-20

Two players scored 25+ points 3/18/10 vs. Florida-NCAA 1st Round

Jimmer Fredette 37, Michael Loyd, Jr. 26

A player scored 30+ points 12/6/14 vs. Hawai'i, Tyler Haws 30

A player scored 40+ points 1/23/14 at Portland, Tyler Haws 48

A player attempted 20 or more field goals 12/29/14 vs. Portland, Tyler Haws 20

A player with 5 or more steals 11/26/14 vs. Purdue, Kyle Collinsworth 6

A player had double-digit assists 12/27/14 vs. Gonzaga, Kyle Collinsworth 10

A player made double-digit free throws 12/6/14 vs. Hawai'i, Tyler Haws (10-10)

A player shot 100% at the free throw line (min. 8 atts) 12/27/14 vs. Gonzaga, Tyler Haws (9-9)

A player shot 100% from the floor (min. 5 atts) 1/7/12 vs. San Francisco, Brock Zylstra (8-8)

A player shot 100% on threes (min. 3 atts) 12/11/13 vs. Prairie View A&M, Anson Winder (3-3)

**Did not make a three** 3/8/14 vs. Loyola Marymount (0-12)

26 #BYUhoops

Last time opponent did not make a three

at Wyoming (0-15

BYU had six or fewer turnovers at Utah State, 6

BYU committed 25-plus turnovers

vs. Pepperdine, 86-67 W (29)

**BYU** committed 11 or less team fouls in a game 1/21/12 at Pepperdine, 11

BYU scored 90 points

BYU scored 100 points 11/25/14 vs. Chaminade, 121

BYU scored 110 points 11/25/14 vs. Chaminade, 121

BYU scored less than 50 points in a game 1/15/08 at UNLV 41-70 L

Held opponent to less than 50 points in a game 11/19/14  $\,$  vs. SVU 101-48 W

**BYU** scored less than 40 points in a game 2/21/05 at Air Force 39-70 L

Held opponent to less than 40 points in a game 11/23/10 vs. Mississippi Valley State 83-36 W

**Shot 60% from the field** 1/18/14 at Santa Clara (.615) 32-52

Opponent shot 60% from the field

at Utah State (.600) 36-60

**Shot 70% from the field in a half** 3/6/10 at TCU (.720) 18-25

Did not miss a 2-point FG attempt in a half vs. Air Force, 13-13 inside the arc, (14-17, .824 overall)

**Shot less than 30% from the field** 2/21/05 at Air Force, (.280), 14-50

Shot 100% from the free throw line vs. Wisconsin (11-11)

Shot 90% from the free throw line (at least 10 attempts) 3/19/13 vs. Washington, (.913), 21-23

Shot less than 50% from the free throw line

**Shot 60% on 3-pointers** 12/13/14 at Weber State (.632), 12-19

**Shot 70% on 3-pointers** 12/11/13 vs. Prairie View A&M (.714), 10-14

Opponent scored less than 20 points in the 1st half 12/10/11 at Utah, 17 (25-17, 61-42 W)

**Opponent scored less than 20 points in the 2nd half** 1/10/13 vs. Pepperdine, 16 (46-16, 76-51 W)

BYU scored less than 20 points in the 1st half

**BYU** scored less than 20 points in the 2nd half 1/15/00 vs. Utah, 19

Opponent scored 50 or more points in a half 12/29/14 vs. Portland, 51 (2nd half)

**BYU** scored 50 or more points in the first half 11/25/14 vs. Chaminade, 66

BYU scored 50 or more points in the second half 12/29/14 vs. Portland, 54

**BYU** scored 60 or more points in the first half 11/25/14 vs. Chaminade, 66

BYU scored 60 or more points in the second half 12/2/14 at Utah State, 60

Won by 60 or more points (largest margin ever) 12/22/06 vs. W. Oregon (62) 102-40

Won by 50 or more points 11/19/14 vs. SVU (53) 101-48

Won by 40 or more points 11/19/14 vs. SVU (53) 101-48

Won by 30 or more points

11/25/14 vs. Chaminade (36) 121-85

Won by 25 or more points

vs. Chaminade (36) 121-85 Lost by 35-plus points 11/22/04 vs. North Carolina (36) 86-50

Lost by 30-plus points

at Air Force (31) 39-70

Lost by 25-plus points

at UNI V (29) 70-41

Played an overtime game 12/23/14 vs. UMass, 77-71 W (OT)

Won in single overtime vs. UMass, 77-71 W (OT) 12/23/14

Lost in overtime 11/26/14 vs. Purdue, 85-87 L (OT)

Played a double OT game 11/24/14 vs. San Diego State, 87-92 L (2OT)

Played a triple OT game 1/23/14 at Portland, 114-110 L (3OT)

Won 15-straight games 2009-10 (15)

Won 10-straight games 2010-11 (10)

Lost 3-straight games 2013-14 @ Oregon, @ LMU, @ Pepperdine

Lost 4-straight games 2013-14 @ Utah, @ Oregon, @ LMU, @ Pepperdine

Lost 5-straight games 2004-05 @ UNM, @ AFA, @ Utah, UNLV, vs. UNM (at MWC)

Lost 9-straight games

Lost 10-straight games 1996-97 (21) - school record

**Played an NCAA tournament game** 3/20/14 vs. Oregon-NCAA 2nd Round, 68-87

Won an NCAA Tournament game 3/13/12 vs. lona-NCAA 1st Round, 78-72

Won two NCAA Tournament games
1980-81 Princeton 60-51, UCLA 78-55, Notre Dame
51-50, then lost to Virginia 60-74 2010-11 Wofford 74-66, Gonzaga 89-67

Won three NCAA Tournament games
1980-81 Princeton 60-51, UCLA 78-55, Notre Dame
51-50, then lost to Virginia 60-74

Played in the NIT 4/2/13 vs. Bar

vs. Baylor, 76-70 L

Won an NIT game 3/27/13 at Southern Miss 79-62 W

Won two NIT games Washington, 90-79, Mercer 90-79, Southern Miss 2012-13

79-62

Won three NIT games 2012-13 Advanced to NIT semifinals 1965-66 NIT CHAMPIONS

1950-51 NIT CHAMPIONS Won a conference tournament

Won a regular season conference title

2/20/14

Won a conference regular season outright 2007-08

vs. Gonzaga (25/22), 73-65

Defeated a ranked team vs. Gonzaga (25/22), 73-65

Defeated a ranked team at home

Defeated a ranked team on the road 2/26/11 at SDSU (6/4), 80-67

Was ranked in the top 25 AP Poll 3/14/11 Ranked 10th

Was ranked in the top 25 Coaches Poll

Finished season ranked in the top 25 polls

10th (AP), 13th (Coaches)

**BYU BASKETBALL 2014-15 BOX SCORES** 

# Official Basketball Box Score -- Game Totals -- Final Statistics Long Beach State vs BYU 11/14/14 5:05 pm at Provo, Utah, Marriott Center

Long Beach State 90 • 0-1

			Total	3-Ptr		Rel	oour	ids							
##	Player		FG-FGA	FG-FGA	FT-FTA	Off	Def	Tot	PF	TP	Α	TO	Blk	Stl	Min
05	Caffey, Mike	k	10-16	4-5	2-3	3	2	5	3	26	6	7	0	5	33
11	Samuels, David	k	4-7	0-0	0-0	2	1	3	2	8	0	2	1	0	18
14	Jones, Branford	k	2-5	0-1	0-1	0	3	3	3	4	2	2	0	1	25
31	LaSalle, McKay	k	5-8	5-8	1-2	0	1	1	2	16	1	0	0	1	32
35	Williams, Jack	k	4-7	2-4	0-0	1	1	2	3	10	1	1	0	1	20
04	Yussuf, Temidayo		0-1	0-0	4-8	1	2	3	5	4	0	1	1	0	13
12	McKnight, Eric		2-4	0-0	0-0	1	2	3	3	4	0	1	1	0	19
13	North, Deontae		5-12	2-4	4-6	1	3	4	3	16	2	3	0	2	30
21	Bibbins, Justin		1-1	0-0	0-0	0	0	0	1	2	3	1	0	0	10
	Team					2	3	5							
	Totals	Т	33-61	13-22	11-20	11	18	29	25	90	15	18	3	10	200

FG % 1st Half: 16-32 50.0% 2nd half: 17-29 58.6% Game: 33-61 54.1% 3FG % 1st Half: 7-12 58.3% 2nd half: 6-10 60.0% Game: 13-22 59.1% FT % 1st Half: 8-15 53.3% 2nd half: 3-5 60.0% Game: 11-20 55.1%

Deadball Rebounds

#### BYU 95 • 1-0

			lotai	3-Ptr		. Kei	ooun	ıas .							
##	Player		FG-FGA	FG-FGA	FT-FTA	Off	Def	Tot	PF	TP	Α	TO	Blk	Stl	Min
01	FISCHER, Chase	*	4-9	4-8	5-5	0	3	3	3	17	5	2	0	1	31
03	HAWS, Tyler	*	7-13	2-5	5-6	0	3	3	3	21	1	4	1	3	33
05	COLLINSWORTH, Kyle	*	3-6	0-1	0-0	1	1	2	3	6	1	5	0	1	13
33	AUSTIN, Nate	*	1-3	1-1	3-4	3	6	9	2	6	3	1	2	0	26
41	WORTHINGTON, Luke	*	1-2	0-0	0-0	1	1	2	2	2	0	1	0	0	13
12	SHARP, Josh		0-0	0-0	0-0	0	0	0	0	0	0	0	0	0	4
15	TOOLSON, Jake		0-0	0-0	0-0	0	2	2	0	0	0	0	0	0	4
20	WINDER, Anson		4-7	2-4	2-3	0	6	6	1	12	2	0	0	1	24
23	HALFORD, Skyler		5-7	2-3	6-6	0	0	0	3	18	7	2	0	0	24
24	BARTLEY IV, Frank		1-2	0-1	1-2	0	1	1	0	3	0	1	0	0	4
30	NIXON, Dalton		0-1	0-1	0-0	0	1	1	2	0	0	0	0	0	7
35	NEILSON, Isaac		2-3	0-0	6-7	1	0	1	0	10	0	0	0	0	11
44	KAUFUSI, Corbin		0-1	0-0	0-0	1	0	1	3	0	0	1	0	0	6
	Team					2	0	2							
	Totals		28-54	11-24	28-33	9	24	33	22	95	19	17	3	6	200

Doboundo

FG % 1st Half: 14-26 53.8% 2nd half: 14-28 50.0% Game: 28-54 51.9% 3FG % 1st Half: 5-12 41.7% 2nd half: 6-12 50.0% Game: 11-24 45.8% FT % 1st Half: 13-15 86.7% 2nd half: 15-18 83.3% Game: 28-33 84.8%

Officials: Brady Chelette, Martin Cichocki, Ryan McCarty Technical fouls: Long Beach State-None. BYU-None. Attendance: 16778

Score by periods	1st	2nd	Total
Long Beach State	47	43	90
BYU	46	49	95

Last FG - LBSU 2nd-00:00, BYU 2nd-00:54. Largest lead - LBSU by 5 1st-06:48, BYU by 10 2nd-04:57. LBSU led for 05:51. BYU led for 30:38. Game was tied for 03:24.

Points	In Paint	Off T/O	2nd Chance	Fast Break	Bench
LBSU	34	15	13	7	26
BYU	24	19	4	9	43

Score tied - 9 times. Lead changed - 10 times.

# Official Basketball Box Score -- Game Totals -- Final Statistics Arkansas-Little Rock vs BYU 11/18/14 7:35 pm at Provo, Utah, Marriott Center

Arkansas-Little Rock 62 • 1-1

		Total	3-Ptr		Rel	boun	ds							
##	Player	FG-FGA	FG-FGA	FT-FTA	Off	Def	Tot	PF	TP	Α	TO	Blk	StI	Min
00	Woods, Roger *	6-11	2-3	5-7	2	7	9	0	19	0	2	1	1	19
14	Thomas, J.T. *	1-7	0-2	0-0	0	0	0	1	2	6	1	0	1	22
22	Reid, James *	4-7	2-4	0-0	0	3	3	3	10	0	1	0	0	29
24	Dillard, Ben *	0-4	0-3	4-4	0	0	0	2	4	3	2	0	0	23
33	White, James *	3-9	0-0	0-0	1	8	9	2	6	0	4	2	0	27
01	Brown, Andre	0-0	0-0	0-0	0	0	0	0	0	0	0	0	0	3
02	Washington, Jerron	1-1	0-0	1-2	0	0	0	1	3	0	1	0	0	3
03	Hagins, Josh	2-9	1-3	0-0	0	1	1	1	5	1	0	0	0	21
10	Hill, Maurius	2-4	1-1	1-2	3	1	4	2	6	0	2	0	1	16
11	Smith, DeVonte	0-2	0-0	0-0	0	1	1	1	0	0	0	0	0	18
21	Isom, Mareik	1-5	0-2	3-4	1	0	1	2	5	0	1	0	0	13
55	Leeper, Gus	1-2	0-0	0-0	0	0	0	3	2	0	0	1	0	6
	Team				2	3	5	1						
	Totals	21-61	6-18	14-19	9	24	33	19	62	10	14	4	3	200

FG % 1st Half: 8-31 25.8% 2nd half: 13-30 43.3% Game: 21-61 34.4% 3FG % 1st Half: 2-9 22.2% 2nd half: 4-9 44.4% Game: 6-18 33.3% FT % 1st Half: 10-12 83.3% 2nd half: 4-7 57.1% Game 14-19 73.2% Total 3-Dtr

#### BYU 91 • 2-0

	0 31 4 2 0														
			Total	3-Ptr		Rel	bour	ıds							
##	Player		FG-FGA	FG-FGA	FT-FTA	Off	Def	Tot	PF	TP	Α	TO	Blk	StI	Min
01	FISCHER, Chase	*	7-12	4-7	1-1	0	2	2	1	19	1	2	0	1	28
03	HAWS, Tyler	*	6-11	1-4	5-6	0	4	4	0	18	5	1	0	2	30
05	COLLINSWORTH, Kyle	*	2-5	0-0	1-4	3	5	8	3	5	6	4	0	1	17
33	AUSTIN, Nate	*	4-4	0-0	0-0	2	9	11	2	8	0	0	0	2	30
41	WORTHINGTON, Luke	*	3-7	0-0	1-2	1	3	4	2	7	0	0	0	1	16
10	ANDRUS, Ryan		0-0	0-0	0-0	0	0	0	0	0	0	0	0	0	1
12	SHARP, Josh		1-1	0-0	1-2	1	0	1	3	3	0	0	0	0	5
15	TOOLSON, Jake		1-1	1-1	0-0	1	2	3	0	3	1	1	0	1	10
20	WINDER, Anson		4-9	1-4	0-0	0	5	5	2	9	2	0	0	1	18
23	HALFORD, Skyler		2-6	0-3	0-0	0	0	0	0	4	3	2	0	0	16
24	BARTLEY IV, Frank		1-1	0-0	0-1	0	1	1	0	2	2	0	0	0	4
30	NIXON, Dalton		2-3	0-0	0-0	0	0	0	1	4	1	0	0	0	7
35	NEILSON, Isaac		2-5	0-1	0-1	1	1	2	2	4	1	0	0	0	6
44	KAUFUSI, Corbin		2-4	0-0	1-3	3	1	4	2	5	0	1	0	0	12
	Team					1	1	2							
	Totals		37-69	7-20	10-20	13	34	47	18	91	22	11	0	9	200

FG % 1st Half: 14-30 46.7% 2nd half: 23-39 59.0% Game: 37-69 53.6% 3FG % 1st Half: 26- 33.3% 2nd half: 5-14 35.7% Game: 7-20 35.0% FT % 1st Half: 7-14 50.0% Cand half: 3-6 50.0% Game: 10-20 50.0%

Officials: Michael Irving, Sam Haddad, Kevin Brill Technical fouls: Arkansas-Little Rock-TEAM 2. BYU-None. Attendance: 12469

Score by periods	1st	2nd	Total
Arkansas-Little Rock	28	34	62
BYU	37	54	91

Last FG - UALR 2nd-00:05, BYU 2nd-00:30. Largest lead - UALR by 3 1st-19:37, BYU by 31 2nd-00:30. UALR led for 01:31. BYU led for 35:27. Game was tied for 03:02.

Score tied - 5 times. Lead changed - 1 time.

# Official Basketball Box Score -- Game Totals -- Final Statistics Southern Virginia vs BYU

11/19/14 7:05 pm at Provo, Utah, Marriott Center

Southern Virginia 48 ● 1-1, 0-0

			lotal	3-Ptr			ooun								
##	Player		FG-FGA	FG-FGA	FT-FTA	Off	Def	Tot	PF	TP	Α	TO	Blk	Stl	Min
01	Preston Eaton	*	2-11	0-3	7-8	2	3	5	2	11	3	1	0	0	24
04	Wesley Evans	*	1-4	1-3	0-0	0	0	0	3	3	0	0	0	3	20
21	Kaleio Manuela	*	1-4	0-1	0-0	1	3	4	4	2	0	0	0	0	19
30	Kevin Walker	*	1-5	0-1	0-1	2	0	2	2	2	1	10	0	2	20
45	Justin Langford	*	2-2	0-0	0-0	1	1	2	2	4	0	1	0	0	11
02	Cody Hosier		0-3	0-2	0-0	1	0	1	1	0	0	1	0	1	8
05	Kyle Dragnich		0-3	0-0	0-0	0	2	2	1	0	0	0	0	0	8
11	David Baety		3-13	1-6	0-0	0	2	2	2	7	1	5	0	1	18
12	Emmitt Mosely		0-3	0-1	0-0	0	0	0	0	0	1	3	0	0	14
20	Austin Wood		1-3	0-1	0-0	0	0	0	0	2	1	0	0	0	8
23	Joseph Ojelade		0-0	0-0	0-0	0	1	1	1	0	0	0	0	0	2
32	Taylor Larson		2-3	0-1	0-0	2	3	5	2	4	0	1	1	1	17
33	Aarun Rumbaugh		2-3	1-1	0-0	0	0	0	2	5	0	0	0	0	6
44	Ben Canevari		3-5	0-1	0-0	1	0	1	2	6	0	2	0	1	13
50	Michael Neufville		0-0	0-0	2-2	0	3	3	1	2	1	0	0	0	7
55	Cale Thornton		0-0	0-0	0-0	0	1	1	1	0	0	2	0	0	5
	Team					3	1	4							
	Totals		18-62	3-21	9-11	13	20	33	26	48	8	26	1	9	200

FG % 1st Half: 10-35 28.6% 2nd half: 8-27 29.6% Game: 18-62 29.0% 3FG % 1st Half: 2-13 15.4% 2nd half: 1-8 12.5% Game: 3-21 14.3% FT % 1st Half: 0-0 0.0% 2nd half: 9-11 81.8% Game: 9-11 81.8%

#### BYU 101 • 3-0, 0-0

BY	U 101 • 3-0, 0-0														
			Total	3-Ptr			ooun								
##	Player		FG-FGA	FG-FGA	FT-FTA	Off	Def	Tot	PF	TP	Α	TO	Blk	Stl	Min
01	FISCHER, Chase	*	4-9	0-4	2-4	0	3	3	1	10	3	2	0	0	16
03	HAWS, Tyler	*	3-10	0-2	7-7	1	2	3	2	13	1	2	0	0	17
23	HALFORD, Skyler	*	0-1	0-1	0-0	0	0	0	0	0	1	1	0	0	2
33	AUSTIN, Nate	*	0-0	0-0	0-0	0	3	3	2	0	0	0	0	1	11
41	WORTHINGTON, Luke	*	6-7	0-0	0-1	4	0	4	2	12	0	3	0	2	13
02	ELLIS, Jordan		1-1	0-0	0-0	0	0	0	1	2	0	0	0	0	16
10	ANDRUS, Ryan		1-2	0-1	1-2	1	2	3	1	3	1	0	0	0	16
12	SHARP, Josh		2-2	0-0	0-0	3	1	4	0	4	1	0	1	1	10
15	TOOLSON, Jake		5-9	5-8	0-0	0	7	7	2	15	4	1	0	4	25
20	WINDER, Anson		4-7	0-2	2-2	0	0	0	2	10	1	1	2	2	15
24	BARTLEÝ IV, Frank		2-3	0-0	0-0	0	6	6	0	4	7	3	2	4	16
30	NIXON, Dalton		4-9	0-2	2-2	1	2	3	0	10	2	1	0	1	17
35	NEILSON, Isaac		5-8	0-1	3-6	5	2	7	4	13	2	1	0	4	16
44	KAUFUSI, Corbin		0-0	0-0	5-9	0	4	4	1	5	1	2	0	0	10
	Team					3	1	4							
	Totals		37-68	5-21	22-33	18	33	51	18	101	24	17	5	19	200

FG % 1st Half: 17-36 47.2% 2nd half: 20-32 62.5% Game: 37-68 54.4% 3FG % 1st Half: 3-12 25.0% 2nd half: 2-9 22.2% Game: 5-21 23.8% FT % 1st Half: 12-16 75.0% 2nd half: 10-17 58.8% Game: 22-33 66.7%

Officials: Glen Mayberry, Nate Harris, Scott Brown Technical fouls: Southern Virginia-None. BYU-None. Attendance: 13099

Score by periods			Total
Southern Virginia			48
Score by periods Southern Virginia BYU	49	52	101

Last FG - SVU 2nd-00:17, BYU 2nd-00:02. Largest lead - SVU None, BYU by 56 2nd-02:08. SVU led for 00:00. BYU led for 39:50. Game was tied for 00:10.

| In Off 2nd Fast | Fast | Off | Off

# Official Basketball Box Score -- Game Totals -- Final Statistics BYU vs SAN DIEGO STATE 11-24-14 6:30 p.m. at Lahaina Civic Center, Maui, Hawaii

BYU 87 • 3-1

ъ.	00, 001														
			Total	3-Ptr		Reb	ooun	ds							
##	Player		FG-FGA	FG-FGA	FT-FTA	Off	Def	Tot	PF	TP	Α	TO	Blk	Stl	Min
33	AUSTIN, Nate	f	0-4	0-2	0-0	3	2	5	5	0	0	0	0	1	26
41	WORTHINGTON, Luke	f	0-1	0-0	0-0	0	1	1	3	0	0	1	0	0	8
01	FISCHER, Chase	g	4-13	3-9	0-0	0	1	1	2	11	2	3	1	1	42
03	HAWS, Tyler	g	9-24	5-9	3-4	2	0	2	1	26	1	4	0	1	48
05	COLLINSWORTH, Kyle	g	7-14	1-2	6-8	1	6	7	4	21	6	2	0	3	45
15	TOOLSON, Jake		0-0	0-0	0-0	0	0	0	1	0	0	0	0	0	1
20	WINDER, Anson		5-12	2-3	2-4	2	3	5	3	14	1	0	0	0	37
24	BARTLEY IV, Frank		0-0	0-0	0-0	0	0	0	0	0	0	0	0	0	0+
30	NIXON, Dalton		0-0	0-0	0-0	1	2	3	0	0	2	0	0	0	6
35	NEILSON, Isaac		4-7	2-5	2-2	1	3	4	1	12	1	0	2	0	22
44	KAUFUSI, Corbin		1-3	0-0	1-4	2	2	4	4	3	0	0	1	0	15
	Team					5	1	6				1			
	Totals		30-78	13-30	14-22	17	21	38	24	87	13	11	4	6	250

FG % 1st Half: 11-28 39.3% 2nd half: 13-30 43.3% OT: 6-20 30.0% Game: 30-78 38.5% Deadball 3FG % 1st Half: 6-9 66.7% 2nd half: 5-12 41.7% OT: 2-9 22.2% Game: 13-30 43.3% Rebounds FT % 1st Half: 5-7 71.4% 2nd half: 3-9 33.3% OT: 6-100.0 Game: 14-22 63.6% 4.2

#### SAN DIEGO STATE 92 • 4-0 Total 2 Dtr

		TOLAI	3=PU		Rei	Jour	lus							
##	Player	FG-FGA	FG-FGA	FT-FTA	Off	Def	Tot	PF	TP	Α	TO	Blk	Stl	Min
00	SPENCER, Skylar f	3-4	0-0	2-6	4	5	9	3	8	1	1	5	0	37
05	POLEE II, Dwayne f	3-9	1-5	2-6	1	2	3	2	9	3	2	0	2	29
13	SHEPARD, Winston f	6-10	1-2	5-6	3	5	8	3	18	3	3	1	0	40-
20	O'BRIEN, JJ f	6-11	1-2	0-0	4	5	9	2	13	6	2	1	1	48
12	KELL, Trey	3-7	0-1	8-10	0	4	4	1	14	2	1	0	1	24
02	ZABO, Kevin	2-6	0-2	0-0	0	2	2	2	4	2	3	0	1	18
03	CHOL, Angelo	1-1	0-0	2-2	0	3	3	3	4	0	2	2	1	12
04	ALLEN, Dakarai	0-0	0-0	0-0	0	0	0	0	0	0	0	0	0	4
10	QUINN, Ageel	8-18	6-15	0-1	1	4	5	1	22	0	1	0	0	38
	Team				2	3	5				1			
	Totals	32-66	9-27	19-31	15	33	48	17	92	17	16	9	6	250

FG % 1st Half: 16-33 48.5% 2nd half: 10-21 47.6% OT: 6-12 50.0% Game: 32-66 48.5% Deadball 3FG % 1st Half: 4-14 28.6% 2nd half: 2-7 28.6% OT: 3-6 50.0% Game: 9-27 33.3% Rebound: FT % 1st Half: 5-7 71.4% 2nd half: 4-8 50.0% OT: 10-16 62.5% Game: 19-31 61.3% 8.2

Officials: Randy McCall, Mike Sanzere, Wally Rutecki Technical fouls: BYU-None. SAN DIEGO STATE-None. Attendance: 2400

Score by periods	1st	2nd	ОТ	OT2	Total
BYU	33	34	9	11	87
SAN DIEGO STATE	41	26	9	16	92

**BYU BASKETBALL 2014-15 BOX SCORES** 

#### Official Basketball Box Score -- Game Totals -- Final Statistics BYU vs Chaminade

11-25-14 11:30 a.m. at Lahaina Civic Center, Maui, Hawaii

		Total	. 3-Ptr			oun								
##	Player	FG-FGA	FG-FGA	FT-FTA	Off	Def	Tot	PF	TP	Α	TO	Blk	Stl	Min
33	AUSTIN, Nate f	1-1	0-0	2-2	1	6	7	1	4	3	0	0	0	17
41	WORTHINGTON, Luke f	2-3	0-0	0-0	1	0	1	1	4	0	1	0	0	8
01	FISCHER, Chase g	10-14	10-13	0-0	0	0	0	2	30	3	0	0	1	23
03	HAWS, Tyler g	6-7	1-2	6-6	1	0	1	2	19	3	0	0	0	16
05	COLLINSWORTH, Kyle g	4-10	0-0	6-7	3	5	8	1	14	6	3	0	3	21
02	ELLIS, Jordan	0-0	0-0	0-0	0	2	2	0	0	1	0	0	0	5
10	ANDRUS, Ryan	0-0	0-0	0-0	0	1	1	0	0	0	1	0	0	3
12	SHARP, Josh	0-0	0-0	1-2	1	1	2	2	1	0	0	0	2	7
15	TOOLSON, Jake	3-9	2-5	0-0	0	2	2	0	8	1	0	0	0	12
20	WINDER, Anson	7-11	2-3	2-3	1	7	8	3	18	3	2	1	2	24
23	HALFORD, Skyler	1-4	1-2	0-0	1	0	1	2	3	4	3	0	2	10
24	BARTLEY IV, Frank	0-1	0-1	0-0	0	2	2	2	0	3	1	0	0	11
30	NIXON, Dalton	3-5	0-2	1-1	0	3	3	3	7	1	1	1	0	16
35	NEILSON, Isaac	2-5	1-1	0-0	2	3	5	2	5	0	0	0	0	15
44	KAUFUSI, Corbin	2-4	0-0	4-5	4	2	6	2	8	0	3	2	0	12
	Team				0	1	1							
	Totals	41-74	17-29	22-26	15	35	50	23	121	28	15	4	10	200

Deadball Rebounds 0 FG % 1st Half: 23-37 62.2% 2nd half: 18-37 48.6% Game: 41-74 55.4% 3FG % 1st Half: 41-18 77.8% 2nd half: 3-11 27.3% Game: 17-29 58.6% FT % 1st Half: 6-8 75.0% 2nd half: 16-18 8.89% Game: 22-26 84.6%

Chaminade 85 • 2-2

			lotai	. 3=PU			Jour								
##	Player		FG-FGA	FG-FGA	FT-FTA	Off	Def	Tot	PF	TP	Α	TO	Blk	Stl	Min
25	Eteuati, Frankie	f	3-8	0-1	2-4	1	4	5	2	8	1	0	2	0	19
05	Bailey, Lee	g	2-6	1-1	5-6	0	4	4	2	10	2	5	0	2	25
14	Kuany, Kuany	g	5-13	1-3	3-4	1	3	4	3	14	2	2	1	0	29
23	Hu, Kevin	q	2-5	1-2	3-5	0	0	0	4	8	0	2	0	1	14
33	Shastri, Kiran	q	4-11	3-10	5-6	0	2	2	1	16	1	2	1	2	26
01	Boyd, De'Von		1-3	0-1	2-2	0	0	0	0	4	0	0	1	0	6
02	Pu`ulei-Auld, Kahanu		2-5	0-1	0-0	1	1	2	2	4	1	1	0	2	11
03	Harper, James		2-6	1-1	1-3	2	2	4	1	6	1	1	0	0	15
10	Mathew, AJ		0-1	0-0	0-0	0	0	0	0	0	1	0	0	1	8
11	Ware, David		6-7	3-3	0-0	1	1	2	3	15	1	1	0	1	18
12	Rosen, Amu		0-0	0-0	0-0	0	1	1	2	0	0	0	0	0	4
15	Sakazaki, Michael		0-2	0-0	0-0	0	1	1	1	0	0	0	0	0	4
22	Louder, Michael		0-2	0-0	0-0	2	0	2	3	0	0	1	1	0	16
24	Pedroso, Oscar		0-3	0-2	0-0	0	0	0	0	0	0	0	0	1	5
	Team					8	3	11							
	Totals		27-72	10-25	21-30	16	22	38	24	85	10	15	- 6	10	200

FG % 1st Half: 14-36 38.9% 2nd half: 13-36 36.1% Game: 27-72 37.5% 3F6 % 1st Half: 8-16 50.0% 2nd half: 3-12 25.0% Game: 21-25 40.0% FT % 1st Half: 8-16 50.0% 2nd half: 13-14 92.9% Game: 21-30 70.0%

Officials: Dick Cartnell, Wally Rutecki, Sean Hull Technical fouls: BYU-None. Chaminade-None. Attendance: 2400 Chase Fischer's 10 3 pointers ties EA Sports Maui Invitational record, tying Notre Dame's Kyle McAlarney (2008) and Chaminade's Christophe Varidel (2013) Fischer's 10 3 pointers also breaks BYU school record of 9 (Jimmer Fredette)

Score by periods	1st	2nd	Total
BYU	66	55	121
Chaminade	143	42	85

# Official Basketball Box Score -- Game Totals -- Final Statistics PURDUE vs BYU 11-26-14 12 p.m. at Lahaina Civic Center, Maui, Hawaii

**PURDUE 87 • 5-1** 

			Total	3-Ptr	Rebounds										
##	Player		FG-FGA	FG-FGA	FT-FTA	Off	Def	Tot	PF	TP	Α	TO	Blk	Stl	Min
12	Edwards, Vince	f	7-9	3-5	8-9	3	6	9	3	25	2	2	0	0	41
20	Hammons, A.J.	С	5-10	0-1	2-4	2	2	4	4	12	1	3	4	0	20
00	Octeus, Jon	g	4-10	0-2	0-0	2	2	4	4	8	3	2	2	1	34
21	Stephens, Kendall	g	1-9	1-5	1-2	1	4	5	1	4	1	2	1	1	32
35	Davis, Rapheal	g	4-10	0-1	10-11	0	4	4	3	18	1	4	0	2	35
01	Scott, Bryson		0-1	0-0	2-2	0	0	0	0	2	2	0	0	1	6
03	Thompson, P.J.		1-3	1-2	1-2	0	1	1	1	4	1	1	0	1	16
05	Smotherman, Basil		0-0	0-0	0-0	0	0	0	0	0	2	0	0	0	8
31	Mathias, Dakota		1-2	0-1	0-0	0	2	2	3	2	1	0	0	0	11
44	Haas, Isaac		4-5	0-0	4-6	1	1	2	4	12	0	2	1	0	22
	Team					3	4	7				1			
	Totals		27-59	5-17	28-36	12	26	38	23	87	14	17	8	6	225

FG % 1st Half: 14-28 50.0% 2nd half: 10-24 41.7% 0T: 3-7 3FG % 1st Half: 3-7 42.9% 2nd half: 2-9 22.2% 0T: 0-1 FT % 1st Half: 9-10 90.0% 2nd half: 19-26 73.1% 0T: 0-0

RVII 85 a 4-2

Deadball

Rebounds 3

			TOLAI	3=PU		Rei	Journ	us .							
##	Player		FG-FGA	FG-FGA	FT-FTA	Off	Def	Tot	PF	TP	Α	TO	Blk	StI	Min
33	AUSTIN, Nate	f	2-2	0-0	3-4	3	3	6	5	7	1	0	0	1	23
41	WORTHINGTON, Luke	f	0-1	0-0	3-4	1	2	3	5	3	1	1	0	1	20
01	FISCHER, Chase	9	2-11	2-11	1-2	0	3	3	1	7	2	3	0	1	38
03	HAWS, Tyler	9	9-19	1-3	13-14	0	5	5	0	32	2	2	3	0	40-
05	COLLINSWORTH, Kyle	9	3-10	0-1	3-4	1	3	4	4	9	8	4	1	6	40
20	WINDER, Anson		7-9	3-3	1-2	0	1	1	3	18	0	0	0	0	34
23	HALFORD, Skyler		0-1	0-1	0-0	0	0	0	1	0	0	1	0	0	2
24	BARTLEY IV, Frank		0-0	0-0	0-0	0	0	0	0	0	0	0	0	0	0+
30	NIXON, Dalton		1-2	1-1	0-0	1	0	1	3	3	0	0	0	0	6
35	NEILSON, Isaac		2-5	0-1	0-0	1	2	3	4	4	0	0	2	0	13
44	KAUFUSI, Corbin		1-2	0-0	0-2	1	3	4	4	2	0	0	1	0	9
	Team					3	0	3							
	Totals	Т	27-62	7-21	24-32	11	22	33	30	85	14	11	7	9	225

FG % 1st Half: 11-29 37.9% 2nd half: 15-28 53.6% OT: 1-5 20.0% Game: 27-62 43.5% Deadball 3FG % 1st Half: 3-10 30.0% 2nd half: 4-10 40.0% OT: 0-1 0.0% Game: 7-21 33.3% Rebounds FT% 1st Half: 10-16 6.5% 2nd half: 12-14 85.7% OT: 2-2 100.0 Game: 24-32 75.0% 5,2

Officials: Dick Cartnell, Wally Rutecki, Ryan Wells Technical fouls: PURDUE-None. BYU-None. Attendance: 2400

Score by periods	1st	2nd	ОТ	Total
PURDUE	40	41	6	87
BYU	35	46	4	85

# Official Basketball Box Score -- Game Totals -- Final Statistics Eastern Kentucky vs BYU 11/29/14 7:35 pm at Provo, Utah, Marriott Center

Eastern Kentucky 76 • 4-1, 0-0 Total 3-Ptr

														- 1	
##	Player		FG-FGA	FG-FGA	FT-FTA	Off	Def	Tot	PF	TP	Α	TO	Blk	Stl	Min
02	WALDEN, Corey	*	3-9	0-4	9-10	2	0	2	4	15	7	5	0	2	36
05	McGLONE, Isaac	*	1-2	1-2	0-0	0	1	1	4	3	2	1	0	1	24
22	KNIPP, Timmy	*	4-6	2-4	0-0	1	4	5	0	10	1	2	1	1	27
32	POWELL, Ja'Mill	*	7-13	3-5	6-9	1	2	3	4	23	0	2	0	1	28
42	STUTZ, Eric	*	4-5	0-0	2-2	0	1	1	3	10	1	3	0	1	25
03	RICHARDSON, Denzel		1-4	0-1	0-0	1	2	3	0	2	0	2	0	0	17
04	MATTHEWS, Tommy		0-0	0-0	0-0	0	0	0	0	0	0	0	0	0	1
11	BABB-HARRISON, Jayle		2-5	1-3	0-0	0	2	2	2	5	1	2	0	0	14
13	NORL, Daniel		0-0	0-0	0-0	0	0	0	1	0	1	0	0	0	5
23	HOOD, Jonathan		1-4	1-4	0-0	0	0	0	0	3	0	0	0	0	11
33	MUFF, Deverin		1-1	1-1	2-2	0	2	2	2	5	0	0	3	2	12
	Team					0	2	2							
	Totals		24-49	9-24	19-23	5	16	21	20	76	13	17	4	8	200

Rebounds

FG % 1st Half: 11-21 52.4% 2nd half: 13-28 46.4% Game: 24-49 49.0% 3FG % 1st Half: 4-12 33.3% 2nd half: 5-12 41.7% Game: 9-24 37.5% FT % 1st Half: 4-4 10.00. 2nd half: 15-19 78.9% Game: 19-23 82.5% Deadball Rebounds 2

Total 3-Ptr

BYU 90 • 5-2, 0-0

			iotai	3=PU		Kei	Jour	lus							
##	Player		FG-FGA	FG-FGA	FT-FTA	Off	Def	Tot	PF	TP	Α	TO	Blk	Stl	Min
01	FISCHER, Chase	*	7-12	4-8	2-3	0	3	3	2	20	2	3	0	0	27
03	HAWS, Tyler	*	10-15	4-8	2-2	2	2	4	1	26	4	2	0	0	31
05	COLLINSWORTH, Kyle	*	3-5	1-1	4-5	1	3	4	2	11	5	4	0	3	23
33	AUSTIN, Nate	*	0-0	0-0	0-0	0	2	2	2	0	1	2	0	1	23
35	NEILSON, Isaac	*	0-1	0-0	0-0	2	1	3	1	0	0	1	0	0	8
02	ELLIS, Jordan		0-0	0-0	0-0	0	0	0	0	0	0	0	0	0	0+
12	SHARP, Josh		0-0	0-0	0-0	0	2	2	1	0	1	1	0	0	11
15	TOOLSON, Jake		0-1	0-1	0-0	0	1	1	1	0	1	0	0	0	6
20	WINDER, Anson		7-11	3-4	2-2	2	3	5	3	19	1	3	0	2	20
23	HALFORD, Skyler		3-8	3-6	0-0	0	2	2	1	9	4	3	0	0	19
24	BARTLEY IV, Frank		2-2	0-0	0-1	2	1	3	1	4	4	0	0	1	14
30	NIXON, Dalton		0-0	0-0	0-0	0	0	0	1	0	1	0	0	0	2
41	WORTHINGTON, Luke		0-0	0-0	1-2	1	1	2	3	1	0	0	0	1	16
	Team					0	1	1							
	Totals		32-55	15-28	11-15	10	22	32	19	90	24	19	0	8	200

FG % 1st Half: 12-24 50.0% 2nd half: 20-31 64.5% Game: 32-55 58.2% 3FG % 1st Half: 5-13 38.5% 2nd half: 10-15 66.7% Game: 15-28 53.6% FT % 1st Half: 3-5 60.0% 2nd half: 8-10 80.0% Game: 11-15 73.3% Deadball Rebounds

Officials: Richard Batsell, Marc Beasley, Casey McClellan Technical fouls: Eastern Kentucky-None. BYU-None. Attendance: 16770

Score by periods	1st	2nd	Total
Eastern Kentucky	30	46	76
BYU	32	58	90

Last FG - EKU 2nd-00:23, BYU 2nd-00:54. Largest lead - EKU by 3 1st-17:36, BYU by 25 2nd-10:45. EKU led for 04:11. BYU led for 31:18. Game was tied for 04:29.

Score tied - 6 times. Lead changed - 4 times.

#### Official Basketball Box Score -- Game Totals -- Final Statistics BYU vs Utah State

12/02/14 7:00 pm at Logan, Utah (Dee Glen Smith Spectrum)

Total 3-Ptr

BYU 91 • 6-2, 0-0 WCC

				ti i ittobodinas										
##	Player	FG-FGA	FG-FGA	FT-FTA	Off	Def	Tot	PF	TP	Α	TO	Blk	Stl	Min
33	AUSTIN, Nate f	1-4	0-2	3-4	3	6	9	2	5	1	0	0	1	31
41	WORTHINGTON, Luke f	2-6	0-0	0-2	3	3	6	4	4	0	0	0	0	25
01	FISCHER, Chase	1-9	1-5	0-0	1	2	3	1	3	1	0	0	1	17
03	HAWS, Tyler g	10-19	3-8	12-13	2	4	6	3	35	2	2	0	1	32
05	COLLINSWORTH, Kyle g	5-12	0-2	10-10	4	6	10	1	20	4	2	1	3	33
12	SHARP, Josh	1-2	0-0	0-0	1	0	1	0	2	0	0	0	0	9
20	WINDER, Anson	6-10	1-4	4-4	0	3	3	4	17	3	2	0	2	29
23	HALFORD, Skyler	0-2	0-2	4-4	1	3	4	4	4	2	0	0	1	20
24	BARTLEY IV, Frank	0-1	0-1	1-2	0	0	0	0	1	0	0	0	0	2
35	NEILSON, Isaac	0-1	0-1	0-0	0	0	0	0	0	0	0	0	0	1
44	KAUFUSI, Corbin	0-0	0-0	0-0	0	0	0	0	0	0	0	0	0	1
	Team				2	2	4							
	Totals	26-66	5-25	34-39	17	29	46	19	91	13	6	1	9	200

Rehounds

FG % 1st Half: 11-33 33.3% 2nd half: 15-33 45.5% Game: 26-66 39.4% 3F6 % 1st Half: 2-9 22.2% 2nd half: 3-16 18.8% Game: 52-5 20.0% FT% 1st Half: 7-9 77.8% 2nd half: 27-30 90.0% Game: 34-39 87.2%

Utah State 81 • 3-3, 0-0 MW

		Total	3-Ptr		Rebounds									
##	Player	FG-FGA	FG-FGA	FT-FTA	Off	Def	Tot	PF	TP	Α	TO	Blk	Stl	Min
13	COLLETTE, David f	4-6	0-0	4-8	2	3	5	5	12	0	2	0	0	16
14	MOORE, Jalen f	4-13	1-2	6-8	4	7	11	1	15	0	0	1	1	36
02	PERKINS, Darius g	8-12	3-6	2-3	0	2	2	4	21	3	5	0	2	27
24	McGLASTON, Jojo g	1-9	1-3	1-2	0	5	5	5	4	1	2	0	0	28
34	SMITH, Chris g	7-10	3-5	8-9	0	3	3	3	25	4	1	0	1	37
01	NOMA'AEA, Viko	0-0	0-0	0-0	0	0	0	0	0	0	0	0	0	1
03	ORCHARD, Sam	0-1	0-0	0-0	0	1	1	0	0	0	0	0	0	4
05	PEARRE, Julion	0-3	0-0	0-0	0	0	0	1	0	1	2	0	0	11
20	BOLTON, Henry	0-0	0-0	0-0	0	1	1	2	0	2	0	0	0	11
30	HARRIS, Sean	2-3	0-0	0-0	1	1	2	3	4	1	1	1	0	22
50	JONES, Elston	0-0	0-0	0-0	0	1	1	2	0	1	0	0	0	7
	Team				0	2	2				2			
	Totals	26-57	8-16	21-30	7	26	33	26	81	13	15	2	4	200

Officials: R - Mike Reid, U1 - Daron White, U2 - Brett Nansel Technical fouls: BYU-HAWS, Tyler. Utah State-McGLASTON, Jojo. Attendance: 10270

Score by periods	1st	2nd	Total
BYU	31	60	91
Utah State	32	49	81

Last FG - BYU 2nd-03:17, USU 2nd-00:25. Largest lead - BYU by 14 2nd-03:17, USU by 5 2nd-19:09. BYU led for 22:42. USU led for 12:05. Game was tied for 05:13.

Off 2nd Fast T/O Chance Break 18 18 11 4 8 2

Score tied - 6 times. Lead changed - 11 times.

BYU BASKETBALL 2014-15 BOX SCORES

#### Official Basketball Box Score -- Game Totals -- Final Statistics Hawaii vs BYU

# 12/06/14 4:05 pm at Salt Lake City, EnergySolutions Arena

#### Hawaii 70 • 7-3, 0-0

			Total	3-Ptr		Rebounds									
##	Player		FG-FGA	FG-FGA	FT-FTA	Off	Def	Tot	PF	TP	Α	TO	Blk	Stl	Min
01	Nevels, Garrett	*	4-11	2-6	2-2	0	3	3	2	12	1	1	0	0	29
05	Bobbitt, Roderick	*	5-12	0-3	5-7	2	2	4	4	15	7	4	0	5	33
11	Smith, Quincy	*	1-5	0-0	2-2	1	2	3	1	4	1	1	0	1	26
23	Valdes, Aaron	*	8-14	2-2	6-8	3	4	7	4	24	2	2	0	1	33
25	Thomas, Mike	*	4-9	0-0	0-0	2	3	5	4	8	1	0	1	4	26
00	Fleming, Isaac		3-10	1-4	0-0	0	2	2	1	7	3	3	0	1	24
02	Filipovich, Niko		0-1	0-1	0-0	0	1	1	1	0	0	0	0	0	4
03	Jawato, Brandon		0-2	0-2	0-0	0	0	0	1	0	0	0	0	0	7
15	Jovanovic, Stefan		0-2	0-0	0-1	0	2	2	2	0	1	1	1	1	18
	Team					1	2	3							
	Totals		25-66	5-18	15-20	9	21	30	20	70	16	12	2	13	200

FG % 1st Half: 12-32 37.5% 2nd half: 13-34 38.2% Game: 25-66 37.9% Game 15-18 27.8% Game: 5-18 27.8% Game: 5-18 27.8% Game: 15-20 75.0%

Deadball

#### BYU 90 • 7-2, 0-0

			lotai	. 3-PLF		Rei	our	ius .							
##	Player		FG-FGA	FG-FGA	FT-FTA	Off	Def	Tot	PF	TP	Α	TO	Blk	Stl	Min
01	FISCHER, Chase	*	6-11	4-9	4-5	1	4	5	2	20	5	3	0	3	32
03	HAWS, Tyler	*	9-17	2-5	10-10	2	5	7	2	30	1	1	0	1	34
05	COLLINSWORTH, Kyle	*	8-14	1-2	2-4	2	10	12	1	19	10	6	2	1	35
33	AUSTIN, Nate	*	0-0	0-0	0-0	0	4	4	1	0	0	0	0	0	10
41	WORTHINGTON, Luke	*	0-1	0-0	0-0	0	1	1	3	0	0	0	0	0	12
02	ELLIS, Jordan		0-0	0-0	0-0	0	0	0	0	0	1	1	0	0	1
10	ANDRUS, Ryan		0-1	0-0	0-0	1	0	1	0	0	0	0	0	0	1
12	SHARP, Josh		1-1	0-0	0-0	0	0	0	1	2	0	0	0	0	2
15	TOOLSON, Jake		0-0	0-0	0-0	1	1	2	0	0	0	0	0	0	7
20	WINDER, Anson		4-10	2-6	1-2	1	4	5	3	11	6	2	1	2	31
23	HALFORD, Skyler		0-2	0-1	2-2	0	2	2	3	2	0	1	0	0	10
24	BARTLEY IV, Frank		0-1	0-1	2-2	0	1	1	1	2	0	1	0	0	6
30	NIXON, Dalton		0-1	0-0	0-0	0	1	1	1	0	0	0	0	0	2
35	NEILSON, Isaac		0-0	0-0	0-0	2	0	2	0	0	0	2	0	0	1
44	KAUFUSI, Corbin		1-1	0-0	2-2	2	2	4	3	4	0	2	0	1	16
	Team					1	1	2							
	Totals		29-60	9-24	23-27	13	36	49	21	90	23	19	3	8	200

FG % 1st Half: 14-34 41.2% 2nd half: 15-26 57.7% Game: 29-60 48.3% 3FG % 1st Half: 4-14 28.6% 2nd half: 5-10 50.0% Game: 9-24 37.5% FT % 1st Half: 5-6 83.3% 2nd half: 18-21 85.7% Game: 23-27 85.2%

Deadball Rebounds 1

Officials: Frank Harvey, Nate Harris, Scott Brown Technical fouls: Hawaii-None. BYU-None. Attendance: 13623

Score by periods	1st	2nd	Total
Hawaii	30	40	70
BYU	37	53	90

Last FG - UH 2nd-00:26, BYU 2nd-00:21. Largest lead - UH by 9 1st-06:23, BYU by 24 2nd-01:44. UH led for 10:24. BYU led for 27:30. Game was tied for 02:06. Points Paint T/O Chance Break Bench UH 38 22 11 4 7 BYU 34 12 14 16 21

Score tied - 3 times.

#### Official Basketball Box Score -- Game Totals -- Final Statistics Utah vs BYU 12/10/14 7:05 pm at Provo, Utah, Marriott Center

#### Utah 65 • 7-1, 0-0

			Total	3-Ptr		Rel	boun	ds							
##	Player		FG-FGA	FG-FGA	FT-FTA	Off	Def	Tot	PF	TP	Α	TO	Blk	Stl	Min
11	TAYLOR, Brandon	*	1-7	1-6	0-2	0	2	2	1	3	2	1	0	1	28
20	REYES, Chris	*	2-2	0-0	0-0	0	1	1	0	4	0	0	1	0	13
25	OGBE, Kenneth	*	2-5	0-0	3-3	1	3	4	1	7	1	1	0	0	22
42	POELTL, Jakob	*	3-5	0-0	0-3	1	6	7	1	6	0	4	2	0	27
55	WRIGHT, Delon	*	6-10	0-3	6-7	2	9	11	1	18	3	4	2	2	37
00	CHAPMAN, Brekkott		3-5	0-0	2-2	2	2	4	4	8	0	0	0	2	13
01	WRIGHT, Isaiah		1-2	0-1	0-0	0	0	0	1	2	1	1	0	0	8
14	TUCKER, Dakarai		1-6	1-4	2-4	0	6	6	1	5	1	2	1	0	27
31	BACHYNSKI, Dallin		0-1	0-0	5-6	1	1	2	1	5	0	1	0	0	16
35	KUZMA, Kyle		3-5	0-0	1-3	0	1	1	3	7	1	1	0	0	9
	Team					2	3	5							
	Totals		22-48	2-14	19-30	9	34	43	14	65	9	15	6	5	200

FG % 1st Half: 11-27 40.7% 2nd half: 11-21 52.4% Game: 22-48 45.8% GFG % 1st Half: 0-8 0.0% 2nd half: 2-6 33.3% Game: 2-14 14.3% FT% 1st Half: 8-10 80.0% 2nd half: 11-20 55.0% Game: 19-30 63.3%

Deadball ebounds

#### BYU 61 • 7-3, 0-0

			local	. J=PU		Rei	Journ	us .							
##	Player		FG-FGA	FG-FGA	FT-FTA	Off	Def	Tot	PF	TP	Α	TO	Blk	Stl	Min
01	FISCHER, Chase	*	1-5	1-5	0-0	0	0	0	4	3	1	1	0	0	22
03	HAWS, Tyler	*	9-22	3-5	2-3	2	6	8	3	23	1	2	1	0	39
05	COLLINSWORTH, Kyle	*	7-15	1-2	2-5	1	8	9	2	17	5	2	1	1	38
33	AUSTIN, Nate	*	0-0	0-0	0-0	0	0	0	0	0	0	0	0	0	0+
41	WORTHINGTON, Luke	*	0-1	0-0	2-2	1	1	2	2	2	1	1	0	1	12
12	SHARP, Josh		0-1	0-0	0-0	0	0	0	2	0	0	0	1	0	7
20	WINDER, Anson		4-8	2-5	0-0	2	2	4	3	10	2	0	0	2	32
23	HALFORD, Skyler		1-4	0-1	0-0	0	2	2	0	2	2	0	0	3	12
24	BARTLEY IV, Frank		1-3	0-1	0-0	1	0	1	1	2	0	1	0	0	10
35	NEILSON, Isaac		0-3	0-1	0-0	0	0	0	1	0	0	0	0	0	10
44	KAUFUSI, Corbin		1-3	0-0	0-0	1	0	1	3	2	0	0	0	1	18
	Team					2	2	4							
	Totals		24-65	7-20	6-10	10	21	31	21	61	12	7	3	8	200

FG % 1st Half: 12-28 42.9% 2nd half: 12-37 32.4% Game: 24-65 36.9% 3FG % 1st Half: 3-8 37.5% 2nd half: 4-12 33.3% Game: 7-20 35.0% FT% 1st Half: 4-6 6.7% 2nd half: 2-4 50.0% Game: 6-10 6.10 60.0%

Deadball Rebounds

Officials: Michael Reed, Michael Irving, Rick Batsell Technical fouls: Utah-None. BYU-None. Attendance: 20900

Score by periods	1st	2nd	Total
Utah	30	35	65
BYU	31	30	61

Paint T/O Chance Break Bench 32 13 7 6 27 26 24 10 8 16

> Score tied - 2 times. Lead changed - 3 times.

#### Official Basketball Box Score -- Game Totals -- Final Statistics BYU vs Weber State

#### BYU vs Weber State 12/13/14 7:05 p.m. at Ogden, Utah (Dee Events Center)

#### BYU 76 • 8-3

			Total	3-Ptr		Rel	ooun	ıds							
##	Player		FG-FGA	FG-FGA	FT-FTA	Off	Def	Tot	PF	TP	Α	TO	Blk	Stl	Min
03	HAWS, Tyler	f	5-10	1-2	8-10	2	5	7	1	19	5	4	0	1	31
35	NEILSON, Isaac	f	5-9	4-5	1-2	1	5	6	4	15	0	0	1	2	26
41	WORTHINGTON, Luke	С	0-2	0-0	2-2	0	1	1	4	2	0	1	0	1	18
01	FISCHER, Chase	g	4-8	4-7	1-2	0	0	0	3	13	4	1	0	0	33
05	COLLINSWORTH, Kyle	g	1-2	0-0	0-0	0	2	2	4	2	2	4	0	1	19
20	WINDER, Anson		4-7	1-3	0-1	0	5	5	2	9	2	1	0	1	25
23	HALFORD, Skyler		2-3	1-1	0-0	2	3	5	2	5	3	1	0	1	20
24	BARTLEY IV, Frank		0-0	0-0	0-0	0	0	0	0	0	0	0	0	0	1
30	NIXON, Dalton		2-2	1-1	0-0	1	3	4	1	5	0	0	0	0	13
44	KAUFUSI, Corbin		2-3	0-0	2-2	2	2	4	4	6	0	4	0	1	14
	Team					0	0	0							
	Totals		25-46	12-19	14-19	8	26	34	25	76	16	16	1	8	200

FG % 1st Half: 12-21 57.1% 2nd half: 13-25 52.0% Game: 25-46 54.3% 3FG % 1st Half: 8-10 80.0% 2nd half: 4-9 44.4% Game: 12-19 63.2% FT % 1st Half: 7-9 77.8% 2nd half: 7-10 70.0% Game: 14-19 73.7%

Deadball Rebounds 2

Deadball Rebounds 2

#### Weber State 60 • 3-5

			Total	3-Ptr		Rel	boun	ds							
##	Player		FG-FGA	FG-FGA	FT-FTA	Off	Def	Tot	PF	TP	Α	TO	Blk	Stl	Min
21	BOLOMBOY, Joel	f	2-6	0-1	5-6	3	4	7	0	9	1	1	1	0	31
35	HILL, Kyndahl	f	2-3	2-2	2-2	0	3	3	4	8	1	3	1	2	22
45	HAJEK, James	С	5-7	0-0	1-2	2	2	4	4	11	0	0	0	0	24
23	GITTENS, Richaud	g	3-9	0-1	0-0	0	3	3	2	6	1	3	0	1	31
30	SENGLIN, Jeremy	g	4-9	1-5	7-10	1	2	3	2	16	5	2	0	2	38
02	JOHNSON-COSTON, J.		2-8	0-0	0-0	2	0	2	2	4	0	1	0	1	19
03	HUNTER, Hayden		0-2	0-0	0-0	0	1	1	0	0	1	0	0	0	11
11	GOLDEN, Chris		1-7	0-3	4-4	0	1	1	3	6	2	0	0	0	21
22	RICHARDSON, Ryan		0-0	0-0	0-0	0	0	0	0	0	0	0	0	0	3
	Team					1	0	1							
	Totals		19-51	3-12	19-24	9	16	25	17	60	11	10	2	6	200

FG % 1st Half: 9-25 36.0% 2nd half: 10-26 38.5% Game: 19-51 37.3% 3FG % 1st Half: 1-6 16.7% 2nd half: 2-6 33.3% Game: 3-12 25.0% FT % 1st Half: 6-10 60.0% 2nd half: 13-14 92.9% Game: 19-24 79.2%

Officials: Brett Nansel, Wilson Holland, Michael Rapp Technical fouls: BYU-None. Weber State-None. Attendance: 10122

Score by periods	1st	2nd	Total
BYU	39	37	76
Weber State	25	35	60

Last FG - BYU 2nd-00:38, WSU 2nd-00:19. Largest lead - BYU by 20 2nd-03:59, WSU None. BYU led for 38:56. WSU led for 00:00. Game was tied for 01:04.

BYU 14 21 7 0 25 WSU 30 15 7 0 10	Points BYU WSU	In Paint 14 30	Off T/O 21 15	2nd Chance 7 7	Fast Break 0 0	Bench 25 10
--------------------------------------	----------------------	-------------------------	------------------------	-------------------------	-------------------------	-------------------

Score tied - 0 times. Lead changed - 0 times.

#### Official Basketball Box Score -- Game Totals -- Final Statistics Stanford vs BYU

#### 12/20/14 9:05 pm at Provo, Utah, Marriott Center

# Stanford 77 • 6-3, 0-0

			Total	3-Ptr		Rel	oour	ıds							
##	Player		FG-FGA	FG-FGA	FT-FTA	Off	Def	Tot	PF	TP	Α	TO	Blk	Stl	Min
04	Nastic, Stefan	*	8-14	0-0	4-4	3	6	9	4	20	1	3	0	0	33
05	Randle, Chasson	*	9-23	4-7	2-3	1	4	5	3	24	5	1	0	2	39
11	Pickens, Dorian	*	0-1	0-0	0-0	1	0	1	1	0	1	0	0	0	10
21	Brown, Anthony	*	3-7	0-3	0-0	0	6	6	3	6	2	5	0	1	30
22	Travis, Reid	*	7-11	0-0	1-2	4	2	6	2	15	2	3	1	2	26
01	Sanders, Christian		2-3	1-2	0-1	0	0	0	2	5	2	0	0	0	10
02	Cartwright, Robert		0-1	0-1	0-0	1	1	2	3	0	3	1	0	0	20
10	Humphrey, Michael		0-0	0-0	0-0	0	1	1	2	0	0	0	0	0	1
15	Allen, Marcus		0-0	0-0	0-0	0	1	1	2	0	0	0	0	0	4
25	Allen, Rosco		3-6	1-2	0-0	1	3	4	2	7	3	1	1	0	25
30	Verhoeven, Grant		0-0	0-0	0-0	0	0	0	0	0	1	0	0	0	2
	Team					0	1	1							
	Totals		32-66	6-15	7-10	11	25	36	24	77	20	14	2	5	200

FG % 1st Half: 16-33 48.5% 2nd half: 16-33 48.5% Game: 32-66 48.5% 3FG % 1st Half: 1-4 25.0% 2nd half: 5-11 45.5% Game: 6-15 40.0% FT % 1st Half: 2-2 100.0 2nd half: 5-8 62.5% Game: 7-10 70.0%

Deadba Rebound

#### BYU 79 • 9-3, 0-0

			Total	3-Ptr		Reb	ooun	ıds ˌ							
##	Player		FG-FGA	FG-FGA	FT-FTA	Off	Def	Tot	PF	TP	Α	TO	Blk	Stl	Min
01	FISCHER, Chase	*	6-14	2-6	2-2	1	0	1	1	16	3	3	0	2	31
03	HAWS, Tyler	*	8-15	3-7	5-7	1	2	3	1	24	4	0	0	0	33
05	COLLINSWORTH, Kyle	*	6-12	0-0	3-4	3	7	10	3	15	7	5	0	2	34
35	NEILSON, Isaac	*	2-5	0-1	2-2	2	4	6	3	6	0	1	2	0	23
41	WORTHINGTON, Luke	*	1-1	0-0	3-4	1	1	2	3	5	0	1	0	0	23
15	TOOLSON, Jake		0-0	0-0	0-0	0	0	0	1	0	0	0	0	0	3
20	WINDER, Anson		3-8	1-5	6-10	0	4	4	0	13	2	2	0	0	27
23	HALFORD, Skyler		0-3	0-1	0-0	0	0	0	0	0	0	0	0	0	10
30	NIXON, Dalton		0-3	0-1	0-0	3	1	4	0	0	1	0	0	0	8
44	KAUFUSI, Corbin		0-0	0-0	0-0	0	2	2	2	0	0	0	1	0	8
	Team					4	3	7							
	Totals		26-61	6-21	21-29	15	24	39	14	79	17	12	3	4	200

FG % 1st Half: 14-32 43.8% 2nd half: 12-29 41.4% Game: 26-61 42.6% 3FG % 1st Half: 4-13 30.8% 2nd half: 2-8 25.0% Game: 6-21 28.6% FT % 1st Half: 4-5 80.0% 2nd half: 17-24 70.8% Game: 21-29 72.4%

Rebounds

Officials: Michael Irving, Gregory Nixon, Tom Nally Technical fouls: Stanford-None. BYU-None. Attendance: 13247

Score by periods	1st	2nd	Total
Stanford	35	42	77
BYU	36	43	79

Last FG - STAN 2nd-00:53, BYU 2nd-03:41. Largest lead - STAN by 2 2nd-16:51, BYU by 13 2nd-04:54. STAN led for 01:23. BYU led for 37:24. Game was tied for 01:09. | In Off 2nd Fast | Points Paint 7/0 Chance Break Bench | STAN 28 13 13 5 12 | BYU 30 22 25 9 13

Score tied - 4 times. Lead changed - 8 times.

# Official Basketball Box Score -- Game Totals -- Final Statistics 12/23/14 12:05 pm at Provo, Utah, Marriott Center

#### UMass 71 • 6-6, 0-0

			Total	3-Ptr		Rel	oun	ıds							
##	Player	F	FG-FGA	FG-FGA	FT-FTA	Off	Def	Tot	PF	TP	Α	TO	Blk	Stl	Min
01	ESHO, Maxie	k	5-7	0-0	6-8	3	6	9	5	16	0	2	0	0	28
02	GORDON, Derrick	k	3-8	0-1	1-3	0	5	5	4	7	3	2	0	1	40
04	HINDS, Jabarie	k	4-8	1-3	0-0	0	1	1	4	9	4	3	0	1	23
12	DAVIS, Trey	k	4-14	3-10	0-0	0	4	4	3	11	3	2	1	3	39
25	LALANNE, Cady	k	4-7	0-1	3-4	5	5	10	2	11	0	3	2	0	39
00	CLARK, Donte		6-12	0-4	2-2	0	3	3	3	14	3	2	0	2	29
11	BERGANTINO, Tyler		0-0	0-0	0-0	0	0	0	1	0	0	0	0	0	6
13	COLEMAN, Zach		0-2	0-2	0-0	0	1	1	0	0	0	0	0	0	8
23	ANDERSON, C.J.		1-1	1-1	0-0	0	2	2	3	3	1	1	0	1	13
	Team					0	1	1							
	Totals	Т	27-59	5-22	12-17	8	28	36	25	71	14	15	3	8	225

FG % 1st Half: 10-27 37.0% 2nd half: 14-22 63.6% OT: 3-10 30.0% Game: 27-59 45.8% Deadball 3FG % 1st Half: 3-14 21.4% 2nd half: 0-2 0.0% OT: 2-6 33.3% Game: 5-22 22.7% Rebounds FT% 1st Half: 7-8 87-5% 2nd half: 4-7 57.1% OT: 1-2 50.0% Game: 12-17 0.6% 2

#### BYU 77 • 10-3.0-0

			Total	3-Ptr		Rel	ooun	ds .							
##	Player		FG-FGA	FG-FGA	FT-FTA	Off	Def	Tot	PF	TP	Α	TO	Blk	Stl	Min
01	FISCHER, Chase	*	3-12	2-8	0-0	0	1	1	1	8	2	1	0	2	35
03	HAWS, Tyler	*	2-9	0-3	0-1	0	3	3	0	4	2	0	0	0	27
05	COLLINSWORTH, Kyle	*	5-12	0-0	8-11	5	10	15	2	18	4	3	0	3	39
35	NEILSON, Isaac	*	2-4	0-2	0-0	2	3	5	1	4	0	2	1	1	14
41	WORTHINGTON, Luke	*	1-3	0-0	0-0	1	1	2	2	2	1	1	1	0	24
02	ELLIS, Jordan		0-0	0-0	0-0	0	0	0	0	0	0	0	0	0	0+
15	TOOLSON, Jake		0-0	0-0	0-0	0	0	0	0	0	0	0	0	0	2
20	WINDER, Anson		7-13	3-7	8-10	1	4	5	2	25	0	1	0	1	31
23	HALFORD, Skyler		1-2	0-0	6-6	0	1	1	1	8	1	2	0	0	11
24	BARTLEY IV, Frank		0-0	0-0	2-2	1	2	3	0	2	1	1	0	0	13
30	NIXON, Dalton		0-2	0-1	0-0	0	1	1	1	0	1	1	0	1	8
44	KAUFUSI, Corbin		2-2	0-0	2-2	1	0	1	3	6	0	0	1	2	21
	Team					2	1	3							
	Totals		23-59	5-21	26-32	13	27	40	13	77	12	12	3	10	225

FG % 1st Half: 13-34 88.2% 2nd half: 8-22 36.4% OT: 2-3 66.7% Game: 23-59 39.0% Deadball 3FG % 1st Half: 2-11 18.2% 2nd half: 3-9 33.3% OT: 0-1 0.0% Game: 5-21 23.8% Rebounds FT % 1st Half: 4-4 100.0 2nd half: 11-16 68.8% OT: 11-12 91.7% Game: 26-32 81.3% 1

Officials: Frank Harvey, Glen Mayberry, Klaus Endrissat Technical fouls: UMass-None. BYU-None. Attendance: 15789 Overtime

Score by periods	1st	2nd	ОТ	Total
UMass	30	32	9	71
BYU	32	30	15	77

Last FG - UMASS OT-00:05, BYU OT-00:56. Largest lead - UMASS by 7 1st-12:32, BYU by 7 OT-00:12. UMASS led for 19:14. BYU led for 18:00. Game was tied for 07:42.

Off 2nd Fast T/O Chance Break Bench 15 14 10 17 18 14 6 41

Score tied - 14 times. Lead changed - 18 times.

# Official Basketball Box Score -- Game Totals -- Final Statistics Gonzaga vs BYU 12/27/14 4:05 pm at Provo, Utah, Marriott Center

#### Gonzaga 87 • 12-1, 1-0

			Total	3-Ptr		Reb	our	ıds į							
##	Player		FG-FGA	FG-FGA	FT-FTA	Off	Def	Tot	PF	TP	Α	TO	Blk	Stl	Min
04	PANGOS, Kevin	*	6-11	5-8	4-6	1	1	2	5	21	7	1	0	2	38
05	BELL JR., Gary	*	1-5	1-3	0-1	0	7	7	3	3	3	2	1	1	23
22	WESLEY, Byron	*	5-12	0-1	5-6	2	8	10	3	15	3	0	0	2	29
24	KARNOWSKI, Przemek	*	4-6	0-0	1-2	2	8	10	4	9	3	2	1	0	33
33	WILTJER, Kyle	*	11-23	2-5	0-0	4	1	5	1	24	2	0	1	0	31
00	MELSON, Silas		3-5	0-1	0-0	0	1	1	2	6	0	1	0	1	8
03	DRANGINIS, Kyle		1-2	0-1	5-5	0	3	3	0	7	4	2	0	1	24
11	SABONIS, Domantas		1-1	0-0	0-1	0	0	0	3	2	0	2	0	0	14
	Team					1	1	2							
	Totals		32-65	8-19	15-21	10	30	40	21	87	22	10	3	7	200

FG % 1st Half: 17-34 50.0% 2nd half: 15-31 48.4% Game: 32-65 49.2% 3FG % 1st Half: 2-9 22.2% 2nd half: 6-10 60.0% Game: 8-19 42.1% FT % 1st Half: 7-10 70.0% 2nd half: 8-11 72.7% Game: 15-21 71.4%

#### BYU 80 • 10-4, 0-1

			Total	3-Ptr		Rel	oour	ıds							
##	Player		FG-FGA	FG-FGA	FT-FTA	Off	Def	Tot	PF	TP	Α	TO	Blk	StI	Min
01	FISCHER, Chase	*	2-7	1-6	3-4	1	1	2	2	8	1	2	0	0	19
03	HAWS, Tyler	*	4-12	0-3	9-9	0	4	4	1	17	1	0	0	0	33
05	COLLINSWORTH, Kyle	*	5-11	1-2	2-3	2	8	10	1	13	10	4	0	1	31
35	NEILSON, Isaac	*	0-1	0-1	0-0	0	1	1	1	0	0	1	0	0	8
41	WORTHINGTON, Luke	*	0-1	0-0	2-2	1	1	2	5	2	0	0	0	1	15
15	TOOLSON, Jake		1-3	1-3	0-0	0	3	3	1	3	0	0	0	1	15
20	WINDER, Anson		5-14	0-4	7-8	0	3	3	2	17	0	2	0	1	34
23	HALFORD, Skyler		3-4	3-4	0-0	0	1	1	0	9	0	1	0	0	12
24	BARTLEY IV, Frank		1-2	1-2	3-3	1	2	3	1	6	1	1	0	0	11
44	KAUFUSI, Corbin		2-3	0-0	1-2	3	2	5	4	5	0	1	0	0	22
	Team					0	1	1							
	Totals		23-58	7-25	27-31	8	27	35	18	80	13	12	0	4	200

FG % 1st Half: 14-30 46.7% 2nd half: 9-28 32.1% Game: 23-58 39.7% 3FG % 1st Half: 5-12 41.7% 2nd half: 2-13 15.4% Game: 7-25 28.0% FT % 1st Half: 10-10 10.00 2nd half: 17-21 81.0% Game: 27-31 87.1%

Officials: Michael Greenstein, Tommy Nunez, Deldre Carr Technical fouls: Gonzaga-None. BYU-None. Attendance: 20900 Marriott Center sold out.

Score by periods	1st	2nd	Total
Gonzaga	43	44	87
BYU	43	37	80

Last FG - GON 2nd-01:04, BYU 2nd-00:18. Largest lead - GON by 16 1st-09:06, BYU by 6 2nd-15:28. GON led for 30:28. BYU led for 06:45. Game was tied for 02:47.

Off 2nd Fast T/O Chance Break 13 13 6 11 9 6

Score tied - 6 times. Lead changed - 6 times.

#### Official Basketball Box Score -- Game Totals -- Final Statistics Portland vs BYU

#### 12/29/14 7:05 pm at Provo, Utah, Marriott Center

# Portland 88 • 10-4, 1-1

	1 (14114 00 4 10 4, 1 1														
			Total	3-Ptr		Rel	ooun	ds							
##	Player		FG-FGA	FG-FGA	FT-FTA	Off	Def	Tot	PF	TP	Α	TO	Blk	Stl	Min
01	PRESSLEY, Bryce	*	4-10	2-4	0-0	1	3	4	3	10	5	1	0	0	29
02	WINTERING, Alec	*	6-12	3-3	15-17	0	3	3	2	30	3	4	0	1	35
12	VAN DER MARS, Thoma	*	4-6	0-0	2-2	0	4	4	1	10	0	1	1	0	25
14	BARKER, Riley	*	5-6	0-0	0-0	3	5	8	5	10	1	0	3	2	24
52	GERUN, Volodymyr	*	6-10	0-0	2-2	2	3	5	4	14	1	3	0	0	27
05	TYSON, D'Marques		0-5	0-5	0-0	0	0	0	2	0	1	1	0	0	8
10	TODD, Jason		2-5	1-3	0-0	1	4	5	2	5	7	2	0	1	25
11	SHARP, Bobby		3-9	3-8	0-0	0	2	2	5	9	1	1	0	0	24
15	HARTWICH, Philipp		0-0	0-0	0-0	0	0	0	0	0	0	0	0	0	0+
24	TAYLOR, Gabe		0-0	0-0	0-0	0	0	0	1	0	0	0	0	0	3
	Team					3	2	5							
	Totals		30-63	9-23	19-21	10	26	36	25	88	19	13	4	4	200

FG % 1st Half: 11-27 40.7% 2nd half: 19-36 52.8% Game: 30-63 47.6% 3FG % 1st Half: 2-9 22.2% 2nd half: 7-14 50.0% Game: 9-23 39.1% FT% 1st Half: 13-14 92.9% 2nd half: 6-7 85.7% Game: 19-21 90.5% Deadball Rebounds 1

#### BYU 97 • 11-4, 1-1

		Total 3-Ptr Rebounds													
##	Player		FG-FGA	FG-FGA	FT-FTA	Off	Def	Tot	PF	TP	Α	TO	Blk	Stl	Min
01	FISCHER, Chase	*	5-7	2-3	4-4	1	2	3	2	16	2	2	0	2	27
03	HAWS, Tyler	*	8-20	1-5	7-8	1	4	5	2	24	6	1	0	2	35
05	COLLINSWORTH, Kyle	*	6-8	0-0	9-13	4	4	8	2	21	4	2	2	2	32
20	WINDER, Anson	*	10-14	2-4	0-0	0	2	2	2	22	3	2	0	2	30
41	WORTHINGTON, Luke	*	0-2	0-0	0-0	0	2	2	3	0	0	0	0	0	20
15	TOOLSON, Jake		0-2	0-2	0-0	0	2	2	0	0	0	0	0	0	9
23	HALFORD, Skyler		3-10	2-6	4-5	1	4	5	4	12	6	1	0	1	23
24	BARTLEY IV, Frank		0-0	0-0	0-0	0	0	0	0	0	0	0	0	0	0+
30	NIXON, Dalton		0-1	0-1	0-0	0	0	0	2	0	0	0	0	0	4
35	NEILSON, Isaac		0-0	0-0	0-0	0	0	0	0	0	0	0	0	0	2
44	KAUFUSI, Corbin		1-1	0-0	0-1	2	3	5	4	2	1	0	0	0	18
	Team					2	1	3							
	Totals		33-65	7-21	24-31	11	24	35	21	97	22	8	2	9	200

FG % 1st Half: 14-31 45.2% 2nd half: 19-34 55.9% Game: 33-65 50.8% 3FG % 1st Half: 4-14 28.6% 2nd half: 3-7 42.9% Game: 7-21 33.3% FT % 1st Half: 11-14 78.6% 2nd half: 13-17 76.5% Game: 24-31 77.4%

Deadball Rebounds 2

Officials: Michael Irving, Richard Batsell, Brett Nansel Technical fouls: Portland-None. BYU-None. Attendance: 17452

Score by periods	1st	2nd	Total
Portland	37	51	88
BYU	43	54	97

Last FG - POR 2nd-00:06, BYU 2nd-00:46. Largest lead - POR by 5 1st-13:26, BYU by 22 2nd-10:10. POR led for 03:11. BYU led for 36:05. Game was tied for 00:28.

Off 2nd Fast T/O Chance Break Bench 6 6 0 14 22 12 16 14

Score tied - 0 times. Lead changed - 2 times.

BYU BASKETBALL SEASON STATS

# THE STAT CREW SYSTEM BYU Combined Team Statistics (as of Dec 29, 2014) All games

RECORD:	OVERALL	HOME	AWAY	NEUTRAL
ALL GAMES	11-4	7-2	2-0	2-2
CONFERENCE	1-1	1-1	0-0	0-0
NON-CONFERENCE	10-3	6-1	2-0	2-2

					Total		3-Poir	nt	F-Thro	W		Rebou	nds									
##	Player	gp-gs	min	avg	fg-fga	fg%	3fg-fga	3fg%	ft-fta	ft%	off	def	tot	avg	pf	dq	а	to	blk	stl	pts	avg
03	HAWS, Tyler	15-15	479	31.9	105-223	.471	27-71	.380	94-106	.887	16	49	65	4.3	22	0	39	25	5	11	331	22.1
20	WINDER, Anson	15-1	411	27.4	81-150	.540	25-61	.410	37-51	.725	9	52	61	4.1	35	0	28	18	4	19	224	14.9
05	COLLINSWORTH, Kyl	14-14	420	30.0	65-136	.478	5-13	.385	56-78	.718	31	78	109	7.8	33	0	78	50	7	31	191	13.6
01	FISCHER, Chase	15-15	421	28.1	66-153	.431	44-109	.404	25-32	.781	5	25	30	2.0	28	0	37	28	1	15	201	13.4
23	HALFORD, Skyler	14-1	191	13.6	21-57	.368	12-32	.375	22-23	.957	5	18	23	1.6	21	0	33	18	0	8	76	5.4
35	NEILSON, Isaac	15-5	176	11.7	26-57	.456	7-20	.350	14-20	.700	20	25	45	3.0	24	0	4	8	8	7	73	4.9
44	KAUFUSI, Corbin	14-0	182	13.0	15-27	.556	0-0	.000	18-32	.563	22	23	45	3.2	39	0	2	14	6	5	48	3.4
41	WORTHINGTON, Luke	15-14	243	16.2	16-38	.421	0-0	.000	14-21	.667	16	19	35	2.3	44	2	3	11	1	8	46	3.1
33	AUSTIN, Nate	10-10	197	19.7	9-18	.500	1-5	.200	11-14	.786	15	41	56	5.6	22	2	9	3	2	7	30	3.0
15	TOOLSON, Jake	11-0	94	8.5	10-25	.400	9-20	.450	0-0	.000	2	20	22	2.0	6	0	7	2	0	6	29	2.6
30	NIXON, Dalton	12-0	96	8.0	12-29	.414	2-10	.200	3-3	1.000	7	14	21	1.8	15	0	9	3	1	2	29	2.4
24	BARTLEY IV, Frank	14-0	92	6.6	8-16	.500	1-7	.143	9-13	.692	5	16	21	1.5	6	0	18	9	2	5	26	1.9
12	SHARP, Josh	8-0	55	6.9	5-7	.714	0-0	.000	2-4	.500	6	4	10	1.3	9	0	2	1	2	3	12	1.5
10	ANDRUS, Ryan	4-0	21	5.3	1-3	.333	0-1	.000	1-2	.500	2	3	5	1.3	1	0	1	1	0	0	3	0.8
02	ELLIS, Jordan	5-0	22	4.4	1-1	1.000	0-0	.000	0-0	.000	0	2	2	0.4	1	0	2	1	0	0	2	0.4
	Team										27	16	43					1				
	Total	15	3100		441-940	.469	133-349	.381	306-399	.767	188	405	593	39.5	306	4	272	193	39	127	1321	88.1
	Opponents	15	3100		395-905	.436	101-293	.345	248-343	.723	154	365	519	34.6	326	7	211	227	59	104	1139	75.9

BYU	OPP
1321	1139
88.1	75.9
+12.1	-
441-940	395-905
.469	.436
133-349	101-293
.381	.345
8.9	6.7
306-399	248-343
.767	.723
20.4	16.5
593	519
39.5	34.6
+4.9	-
272	211
18.1	14.1
193	227
12.9	15.1
+2.3	-
1.4	0.9
127	104
8.5	6.9
39	59
2.6	3.9
147404	41215
9-16378	2-10196
-	4-5206
	1321 88.1 +12.1 441-940 .469 133-349 .381 8.9 306-399 .767 20.4 593 39.5 +4.9 272 18.1 193 12.9 +2.3 1.4 127 8.5 39 2.6 147404

Score by Periods	1st	2nd	ОТ	OT2	Totals
BYU	590	692	28	11	1321
Opponents	513	586	24	16	1139

	Date	Opponent		Score	Att.
	11/14/14	LONG BEACH STATE	W	95-90	16778
	11/18/14	ARKANSAS-LITTLE ROCK	W	91-62	12469
	11/19/14	SOUTHERN VIRGINIA	W	101-48	13099
	11-24-14	vs SAN DIEGO STATE	Lo2	87-92	2400
	11-25-14	vs Chaminade	W	121-85	2400
	11-26-14	vs PURDUE	Lot	85-87	2400
	11/29/14	EASTERN KENTUCKY	W	90-76	16770
	12/02/14	at Utah State	W	91-81	10270
	12/06/14	vs Hawaii	W	90-70	13623
	12/10/14	UTAH	L	61-65	20900
	12/13/14	at Weber State	W	76-60	10122
	12/20/14	STANFORD	W	79-77	13247
	12/23/14	UMASS	Wot	77-71	15789
*	12/27/14	GONZAGA	L	80-87	20900
*	12/29/14	PORTLAND	W	97-88	17452

<sup>\* -</sup> Conference game

BYU BASKETBALL CONFERENCE STATS

# THE STAT CREW SYSTEM BYU Combined Team Statistics (as of Dec 29, 2014) Conference games

RECORD:	OVERALL	HOME	AWAY	NEUTRAL
ALL GAMES	1-1	1-1	0-0	0-0
CONFERENCE	1-1	1-1	0-0	0-0
NON-CONFERENCE	0-0	0-0	0-0	0-0

					Total		3-Poi	nt	F-Thro	ow	ı	Rebou	nds									
##	Player	gp-gs	min	avg	fg-fga	fg%	3fg-fga	3fg%	ft-fta	ft%	off	def	tot	avg	pf	dq	а	to	blk	stl	pts	avg
03	HAWS, Tyler	2-2	68	34.0	12-32	.375	1-8	.125	16-17	.941	1	8	9	4.5	3	0	7	1	0	2	41	20.5
20	WINDER, Anson	2-1	64	32.0	15-28	.536	2-8	.250	7-8	.875	0	5	5	2.5	4	0	3	4	0	3	39	19.5
05	COLLINSWORTH, Kyl	2-2	63	31.5	11-19	.579	1-2	.500	11-16	.688	6	12	18	9.0	3	0	14	6	2	3	34	17.0
01	FISCHER, Chase	2-2	46	23.0	7-14	.500	3-9	.333	7-8	.875	2	3	5	2.5	4	0	3	4	0	2	24	12.0
23	HALFORD, Skyler	2-0	35	17.5	6-14	.429	5-10	.500	4-5	.800	1	5	6	3.0	4	0	6	2	0	1	21	10.5
44	KAUFUSI, Corbin	2-0	40	20.0	3-4	.750	0-0	.000	1-3	.333	5	5	10	5.0	8	0	1	1	0	0	7	3.5
24	BARTLEY IV, Frank	2-0	11	5.5	1-2	.500	1-2	.500	3-3	1.000	1	2	3	1.5	1	0	1	1	0	0	6	3.0
15	TOOLSON, Jake	2-0	24	12.0	1-5	.200	1-5	.200	0-0	.000	0	5	5	2.5	1	0	0	0	0	1	3	1.5
41	WORTHINGTON, Luke	2-2	35	17.5	0-3	.000	0-0	.000	2-2	1.000	1	3	4	2.0	8	1	0	0	0	1	2	1.0
30	NIXON, Dalton	1-0	4	4.0	0-1	.000	0-1	.000	0-0	.000	0	0	0	0.0	2	0	0	0	0	0	0	0.0
35	NEILSON, Isaac	2-1	10	5.0	0-1	.000	0-1	.000	0-0	.000	0	1	1	0.5	1	0	0	1	0	0	0	0.0
	Team										2	2	4									
	Total	2	400		56-123	.455	14-46	.304	51-62	.823	19	51	70	35.0	39	1	35	20	2	13	177	88.5
	Opponents	2	400		62-128	.484	17-42	.405	34-42	.810	20	56	76	38.0	46	3	41	23	7	11	175	87.5

TEAM STATISTICS	BYU	OPP
SCORING	177	175
Points per game	88.5	87.5
Scoring margin	+1.0	-
FIELD GOALS-ATT	56-123	62-128
Field goal pct	.455	.484
3 POINT FG-ATT	14-46	17-42
3-point FG pct	.304	.405
3-pt FG made per game	7.0	8.5
FREE THROWS-ATT	51-62	34-42
Free throw pct	.823	.810
F-Throws made per game	25.5	17.0
REBOUNDS	70	76
Rebounds per game	35.0	38.0
Rebounding margin	-3.0	-
ASSISTS	35	41
Assists per game	17.5	20.5
TURNOVERS	20	23
Turnovers per game	10.0	11.5
Turnover margin	+1.5	-
Assist/turnover ratio	1.8	1.8
STEALS	13	11
Steals per game	6.5	5.5
BLOCKS	2	7
Blocks per game	1.0	3.5
ATTENDANCE	38352	0
Home games-Avg/Game	2-19176	0-0
Neutral site-Avg/Game	-	0-0

Score by Periods	1st	2nd	Totals
BYU	86	91	177
Opponents	80	95	175

	Date	Opponent		Score	Att.
*	12/27/14	GONZAGA	L	80-87	20900
*	12/29/14	PORTLAND	W	97-88	17452

<sup>\* -</sup> Conference game

BYU BASKETBALL LAST SEASON VS. SANTA CLARA

#### Official Basketball Box Score -- Game Totals -- Final Statistics BYU vs Santa Clara 01/18/14 7 pm at Santa Clara, Calif.

#### BYU 91 • 13-7, 5-2

			Total	3-Ptr		Rel	oun	ds							
##	Player		FG-FGA	FG-FGA	FT-FTA	Off	Def	Tot	PF	TP	Α	TO	Blk	Stl	Min
00	MIKA, Eric	f	5-11	0-0	0-0	0	6	6	2	10	2	4	0	0	25
33	AUSTIN, Nate	f	1-1	0-0	0-1	1	6	7	4	2	2	1	0	0	27
03	HAWS, Tyler	g	5-8	0-1	6-6	0	1	1	3	16	3	1	0	0	19
05	COLLINSWORTH, Kyle	g	5-9	0-0	8-12	3	4	7	2	18	4	4	0	3	37
23	HALFORD, Skyler	g	4-5	2-2	0-0	0	1	1	2	10	1	2	0	0	21
02	CARLINO, Matt		5-9	3-5	2-5	0	2	2	3	15	9	0	1	1	24
12	SHARP, Josh		2-2	0-0	0-1	0	6	6	4	4	0	0	1	0	25
20	WINDER, Anson		5-7	2-3	4-4	0	3	3	1	16	1	1	0	0	21
24	BARTLEY IV, Frank		0-0	0-0	0-0	0	0	0	0	0	0	0	0	0	1
	Team					1	2	3							
-	Totals		32-52	7-11	20-29	5	31	36	21	91	22	13	2	4	200

FG % 1st Half: 17-29 58.6% 2nd half: 15-23 65.2% Game: 32-52 61.5% Game: 7-11 63.6% FT % 1st Half: 6-8 75.0% 2nd half: 13-20 65.0% Game: 7-11 63.6% Game: 50-29 69.0%

Deadball Rebounds 3

#### Santa Clara 81 • 10-11, 3-5

			Total	3-Ptr		Rel	ooun	ds							
##	Player		FG-FGA	FG-FGA	FT-FTA	Off	Def	Tot	PF	TP	Α	TO	Blk	Stl	Min
00	BROWN, Jerry	f	2-3	0-0	4-5	0	4	4	3	8	2	1	2	0	24
44	ATANGA, Yannick	С	0-1	0-0	0-0	2	4	6	4	0	0	0	0	0	14
03	CLARK, Brandon	g	8-21	2-8	2-2	0	0	0	3	20	7	1	0	2	40-
05	RICHARD, Jalen	g	1-4	1-4	2-5	1	2	3	4	5	2	2	0	0	22
23	BROWNRIDGE, Jared	g	9-21	4-11	8-8	0	1	1	4	30	2	2	0	2	37
20	JOHNSON, Denzel		2-5	1-1	0-0	1	1	2	2	5	1	1	0	2	21
22	CLARKE, Julian		0-1	0-0	0-0	0	0	0	0	0	0	0	0	0	1
30	PAPENFUS, Andrew		0-0	0-0	0-0	1	1	2	2	0	0	2	0	0	12
35	GARRETT, Robert		3-3	0-0	0-0	1	4	5	3	6	0	0	2	0	12
43	KRATCH, Nate		2-2	1-1	2-2	0	4	4	1	7	0	0	1	0	17
	Team					0	0	0							
	Totals		27-61	9-25	18-22	6	21	27	26	81	14	9	5	6	200

FG % 1st Half: 10-31 32.3% 2nd half: 17-30 56.7% Game: 27-61 44.3% 3FG % 1st Half: 2-13 15.4% 2nd half: 7-12 58.3% Game: 9-25 36.0% FT % 1st Half: 8-8 100.0 2nd half: 10-14 71.4% Game: 18-22 81.8%

Officials: Michael Greenstein, Horace Sheilds, Ronald Brokenbrough Technical fouls: BYU-None. Santa Clara-None. Attendance: 2560

Score by periods 1st 2nd Total

Score by periods	1st	2nd	Total
BYU	47	44	91
Santa Clara	30	51	81

Last FG - BYU 2nd-01:06, SCU 2nd-00:37. Largest lead - BYU by 24 1st-02:27, SCU by 3 1st-17:50. BYU led for 37:10. SCU led for 01:13. Game was tied for 01:37.

Points	In Paint	Off T/O	2nd Chance	Fast Break	Bench
BYU	34	8	4	4	35
SCU	26	18	3	4	18

Score tied - 0 times. Lead changed - 1 time. Official Basketball Box Score -- Game Totals -- Final Statistics Santa Clara vs BYU 02/06/14 9:05 pm at Provo, Utah, Marriott Center

#### Santa Clara 76 • 10-15, 3-9 WCC

	, _	_													
			Total	3-Ptr		Rel	bour	ds .							
##	Player		FG-FGA	FG-FGA	FT-FTA	Off	Def	Tot	PF	TP	Α	TO	Blk	Stl	Min
03	CLARK, Brandon	*	7-11	2-4	0-0	0	0	0	4	16	0	2	0	0	23
05	RICHARD, Jalen	*	2-6	2-4	4-5	1	2	3	4	10	2	0	0	0	25
23	BROWNRIDGE, Jared	*	5-19	0-6	6-6	1	1	2	1	16	4	1	0	1	32
25	McARTHUR, John	*	1-3	0-0	1-1	1	2	3	4	3	0	0	1	0	11
44	ATANGA, Yannick	*	0-1	0-0	0-0	1	1	2	1	0	0	0	0	1	9
00	BROWN, Jerry		3-5	0-0	1-2	2	4	6	1	7	0	1	2	2	16
20	JOHNSON, Denzel		2-3	1-1	0-2	1	1	2	0	5	2	1	0	0	6
22	CLARKE, Julian		3-4	3-4	0-0	0	0	0	2	9	0	0	0	0	10
24	ROQUEMORE, Evan		1-7	0-2	1-3	1	2	3	1	3	0	2	2	0	26
30	PAPENFUS, Andrew		0-0	0-0	0-0	0	0	0	4	0	0	0	0	1	8
35	GARRETT, Robert		0-0	0-0	0-0	0	2	2	1	0	1	0	1	1	13
43	KRATCH, Nate		3-8	1-5	0-0	0	4	4	4	7	3	0	1	0	21
	Team					2	3	5							
	Totals		27-67	9-26	13-19	10	22	32	27	76	12	7	7	6	200

Deadball Rebounds

#### BYU 89 • 16-9, 8-4 WCC

			Total	3-Ptr		Rel	boun	ds							
#:	# Player		FG-FGA	FG-FGA	FT-FTA	Off	Def	Tot	PF	TP	Α	TO	Blk	Stl	Min
00	MIKA, Eric	*	4-9	0-0	7-10	5	5	10	2	15	0	2	1	0	25
03	HAWS, Tyler	*	9-12	1-2	8-9	1	4	5	1	27	2	2	1	0	28
05	COLLINSWORTH, Kyle	*	6-11	0-0	6-11	2	1	3	3	18	4	2	0	5	23
23	HALFORD, Skyler	*	4-11	2-5	2-2	1	5	6	4	12	4	0	0	0	26
33	AUSTIN, Nate	*	0-4	0-0	2-2	4	4	8	1	2	1	1	0	1	26
02	CARLINO, Matt		1-4	1-2	2-2	0	2	2	0	5	2	2	1	0	15
12	SHARP, Josh		0-0	0-0	0-0	1	0	1	1	0	0	0	0	0	9
20			0-2	0-1	1-2	0	6	6	2	1	3	0	0	0	25
24	BARTLEY IV, Frank		1-4	0-0	0-0	1	1	2	0	2	2	0	0	0	13
41	WORTHINGTON, Luke		2-3	0-0	3-4	0	2	2	2	7	0	0	0	0	10
	Team					3	2	5							
	Totals		27-60	4-10	31-42	18	32	50	16	89	18	9	3	6	200

FG % 1st Half: 16-30 53.3% 2nd half: 11-30 36.7% Game: 27-60 45.0% 3FG % 1st Half: 2-6 33.3% 2nd half: 2-4 50.0% Game: 4-10 40.0% FT % 1st Half: 19-21 90.5% 2nd half: 12-21 57.1% Game: 31-42 73.8%

Deadball Rebounds

Officials: Michael Irving, Klaus Endrissat, James Giron Technical fouls: Santa Clara-None. BYU-None. Attendance: 12518

Score by periods	1st	2nd	Total
Santa Clara	40	36	76
BYU	53	36	89

Last FG - SCU 2nd-01:03, BYU 2nd-01:30. Largest lead - SCU by 3 1st-19:35, BYU by 27 2nd-05:09. SCU led for 01:39. BYU led for 37:34. Game was tied for 00:47. In Off 2nd Fast Paint T/O Chance Break Bench 24 12 13 4 31 44 11 21 12 15

Score tied - 2 times. Lead changed - 3 times. BYU BASKETBALL CAREER STATS VS. SANTA CLARA

# Individual Career History vs Santa Clara

	AUSTIN, Nate																		
			Total		3-Point		F-Throws		Rebounds		- [							Scoring	
Season	gp-gs	min/avg	fg-fga	pct	fg-fga	pct	ft-fta	pct	off	def	tot	avg	pf	fo	ast	to	blk	stl	pts avg
2011-12 2012-13	2-0 2-0	33/16.5 23/11.5	3-3 1-3	1.000	0-0 0-1	.000	3-4 1-2	.750 .500	4 2	4 7	8	4.0	7	1	3	1	0	0	9 4.5 3 1.5
2012-13	2-0 2-2	53/26.5	1-5	.200	0-1	.000	2-3	.667	5	10	9 15	4.5 7.5	4 5	0	2 3	0 2	0	1	3 1.5 4 2.0
TOTAL	6-2	109/18.2	5-11	.455	0-1	.000	6-9	.667	11	21	32	5.3	16	1	8	3	0	2	16 2.7
						В	ARTLEY I	V, Fra	nk										
			Total		3-Point		F-Throw	s		Rebou	ınds								Scoring
Season	gp-gs	min/avg	fg-fga	pct	fg-fga	pct	ft-fta	pct	off	def	tot	avg	pf _^	fo	ast	to	blk	stl	pts avg
2013-14 TOTAL	2-0 2-0	14/7.0 14/7.0	1-4 1-4	.250 .250	0-0 0-0	.000	0-0 0-0	.000	1 1	1 1	2 2	1.0 1.0	0	0	2 2	0	0	0	2 1.0 2 1.0
	COLLINSWORTH, Kyle																		
			Total		3-Point	3-Point F-Throws Rebounds						- 1							Scoring
Season	gp-gs	min/avg	fg-fga	pct	fg-fga	pct	ft-fta	pct	off	def	tot	avg	pf	fo	ast	to	blk	stl	pts avg
2013-14 TOTAL	2-2 2-2	60/30.0 60/30.0	11-20 11-20	.550 .550	0-0 0-0	.000.	14-23 14-23	.609 .609	5 5	5 5	10 10	5.0 5.0	5 5	0	8 8	6 6	0	8	36 18.0 36 18.0
										0.01	Ū	Ū	Ū	Ů	Ū	٩	00 10.0		
		ı		HALFORD, Skyler								1						ı	
C			Total		3-Point		F-Throw		- 44	Rebou				4-	4	4	LII.	-41	Scoring
Season 2013-14	<b>gp-gs</b> 2-2	min/avg 47/23.5	<b>fg-fga</b> 8-16	.500	fg-fga 4-7	.571	<u>ft-fta</u> 2-2	1.000	<u>off</u> 1	def 6	<u>tot</u> 7	3.5	<b>pf</b> 6	<b>fo</b> 0	<b>ast</b> 5	2	<b>blk</b> 0	<b>stl</b> 0	pts avg 22 11.0
TOTAL	2-2	47/23.5	8-16	.500	4-7	.571		1.000	1	6	7	3.5	6	0	5	2	0	Ö	22 11.0
							HAWS,	Tyler											
			Total		3-Point		F-Throw	s		Rebou	ınds								Scoring
Season	gp-gs	min/avg	fg-fga	pct	fg-fga	pct	ft-fta	pct	off	def	tot	avg	pf	fo	ast	to	blk	stl	pts avg
2012-13 2013-14	2-2 2-2	70/35.0 47/23.5	21-31 14-20	.677 .700	1-4 1-3	.250	5-8 14-15	.625 .933	3 1	4 5	7 6	3.5 3.0	3 4	0	6 5	4	0 1	4	48 24.0 43 21.5
TOTAL	4-4	117/29.3	35-51	.686	2-7	.286	19-23	.826	4	9	13	3.3	7	0	11	7	1	4	91 22.8
							SHARP,	Josh											
			Total		3-Point		F-Throw	- 1		Rebou	ınds								Scoring
Season	gp-gs	min/avg	fg-fga	pct	fg-fga	pct	ft-fta	pct		def	tot	avg	pf	fo	ast		blk		pts avg
2011-12 2012-13	2-0 2-1	4/2.0 57/28.5	0-0 7-12	.000	0-0 1-1	.000.		1.000	0 7	2 4	2 11	1.0 5.5	1 5	0	0 3	0 1	0	0	2 1.0 19 9.5
2013-14	2-0	34/17.0	2-2	1.000	0-0	.000	0-1	.000	1	6	7	3.5	5	0	0	0	1	0	4 2.0
TOTAL	6-1	95/15.8	9-14	.643	1-1	1.000	6-7	.857	8	12	20	3.3	11	0	3	1	1	3	25 4.2
		1				1	WINDER,		1									ı	
			Total		3-Point		F-Throw	s		Rebou	ınds								Scoring
Season																			
2011-12	gp-gs	min/avg	fg-fga	pct	fg-fga	pct	ft-fta	pct	off	def	tot	avg	pf	fo_	ast	to	blk	stl	pts avg
2012-13	2-1	18/9.0	fg-fga 3-8	.375	fg-fga 1-4	.250	<b>ft-fta</b> 0-0	.000	0	1	1	0.5	2	0	2	2	<b>blk</b> 0 1	<b>stl</b> 2	7 3.5
2012-13	2-1 2-1 2-0	18/9.0 26/13.0 46/23.0	fg-fga 3-8 2-5 5-9	.375 .400 .556	fg-fga 1-4 0-0 2-4	.250 .000 .500	6-8 5-6	.000 .750 .833	0 1 0	1 3 9	1 4 9	0.5 2.0 4.5	2 3 3	0 0 0	2 0 4	2 0 1	0 1 0	2 1 0	7 3.5 10 5.0 17 8.5
	2-1 2-1	18/9.0 26/13.0	<b>fg-fga</b> 3-8 2-5	.375 .400	<b>fg-fga</b> 1-4 0-0	.250 .000 .500 .375	6-8 5-6 11-14	.000 .750 .833 .786	0 1 0 1	1	1 4	0.5 2.0	2	0	2	2	0 1	2	7 3.5 10 5.0
2013-14	2-1 2-1 2-0	18/9.0 26/13.0 46/23.0	fg-fga 3-8 2-5 5-9	.375 .400 .556	fg-fga 1-4 0-0 2-4 3-8	.250 .000 .500 .375	6-8 5-6	.000 .750 .833 .786	0 1 0 1	1 3 9	1 4 9	0.5 2.0 4.5	2 3 3	0 0 0	2 0 4	2 0 1	0 1 0	2 1 0	7 3.5 10 5.0 17 8.5
2013-14 TOTAL	2-1 2-1 2-0 6-2	18/9.0 26/13.0 46/23.0 90/15.0	fg-fga 3-8 2-5 5-9 10-22	.375 .400 .556 .455	fg-fga 1-4 0-0 2-4 3-8	.250 .000 .500 .375	ft-fta 0-0 6-8 5-6 11-14 DRTHINGT	.000 .750 .833 .786	0 1 0 1	1 3 9 13	1 4 9 14 unds	0.5 2.0 4.5 2.3	2 3 3 8	0 0 0 0	2 0 4 6	2 0 1 3	0 1 0 1	2 1 0 3	7 3.5 10 5.0 17 8.5 34 5.7 Scoring
2013-14	2-1 2-1 2-0	18/9.0 26/13.0 46/23.0	fg-fga 3-8 2-5 5-9 10-22	.375 .400 .556	fg-fga 1-4 0-0 2-4 3-8	.250 .000 .500 .375	ft-fta 0-0 6-8 5-6 11-14 DRTHINGT	.000 .750 .833 .786	0 1 0 1	1 3 9 13	1 4 9 14	0.5 2.0 4.5	2 3 3	0 0 0	2 0 4	2 0 1	0 1 0	2 1 0	7 3.5 10 5.0 17 8.5 34 5.7