

WOMEN'S BASKETBA




FT%

.844

WCC Tournament Semifinal • 1 BYU vs. 4 Portland • March 7 • 12 p.m. PST • Las Vegas, Nevada • Orleans Arena • BYUtv/RSN/WCC Network







B۱	/U 2021-22	SCHE	DULE
Date	Opponent	Time/TV	
Nov. 9	Lipscomb	W 81-58	BYUtv App
Nov. 13	Fresno State	W 80-64	BYUtv App
Nov. 17	Arizona State	W 55-44	BYUtv
Nov. 20	Boise State	W 84-40	BYutv
Nov. 23	Utah State	W 101-74	BYUtv
St. Pete	Showcase (St. Petersburg	g, Florida)	
Nov. 25	vs. Florida State	W 61-54	FloSports
Nov. 27	vs. West Virginia	W 58-57	FloSports
Dec. 4	@Utah	W 85-80	Pac-12
Dec.10	@0klahoma	L 99-91	SoonerSports
Dec. 18	Washington State	W 71-53	BYUtv App
Dec. 21	@Montana State	W 89-67	ESPN+

Portland* Jan. 1 Jan. 6 @San Francisco*

Jan. 15 @Loyola Marymount*

W 76-64 WCC Network Jan. 8 Pacific* W 94-68 BYUtv Jan. 13 Saint Mary's* W 78-36 BYUtv

Postponed BYUtv

W 77-37 WCC Network

Jan. 20 @Pepperdine* Postponed WCC Network Jan. 22 @San Diego* W 74-63 WCC Network Jan. 24 San Diego W 70-48 BYUtv

Jan. 27 Santa Clara* W 76-44 BYUtv App Jan. 29 San Francisco* W 99-58 BYUtv Feb. 3 @Portland* L 75-64 ROOT/WCC

Feb. 5 @Gonzaga* W 62-50 SWX/WCC Feb. 10 Pepperdine* W 104-53 BYUtv Feb. 12 @Saint Mary's* W 84-69 WCC Network Feb. 17 Loyola Marymount* W 77-54 BYUtv

Feb. 19 Gonzaga* W 63-39 BYUtv Feb. 24 @Santa Clara* W 103-66 WCC Network

Feb. 26 @Pacific* W 82-52 WCC Network

WCC Tournament (Las Vegas, Nevada)

March 7 vs. Portland (Semifinal) 12 p.m. BYUtv/RSN March 8 WCC Championship **ESPNU**

All times local to site * indicates West Coast Conference game # Indicates double header with men's team

TV/Stream BYUtv/RSN/WCC Network

_			
Date	Opponent	Time/TV	
Nov. 9	Lipscomb	W 81-58	BYUtv App
Nov. 13	Fresno State	W 80-64	BYUtv App
Nov. 17	Arizona State	W 55-44	BYUtv
Nov. 20	Boise State	W 84-40	BYutv
Nov. 23	Utah State	W 101-74	BYUtv
St. Pete	Showcase (St. Petersburg	g, Florida)	
Nov. 25	vs. Florida State	W 61-54	FloSports
Nov 27	vs West Virginia	W 58-57	FloSports

#2 | Shaylee Gonzales Guard | 5-10 | So.RS Gilbert A7 Mesquite HS



Guard | 5-8 | Sr. Londrina, Brazil Neuse Christian Academy

#10 | Tegan Graham Guard | 6-0 | Sr. (GR)



Colgate #11 | Kaylee Smiler Guard | 5-8 | So. Hamilton, NZ Mellville HS

#12 | Lauren Gustin Forward | 6-1 | So.

Salem, UT

Wellington, NZ



Salem Hills HS/SLCC #13 | Paisley Harding Guard | 5-9 | Sr. Everett, WA



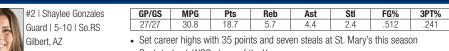
#22 | Sara Hamson Center | 6-7 | Sr. Lindon, UT Pleasant Grove HS

Glacier Peak HS

KEY STORYLINES

- WCC REGULAR-SEASON CHAMPS: BYU won its fifth regular-season conference title under head coach Jeff Judkins with a 15-1 record in league play LAST TIME VS. PORTLAND: The Cougars suffered their only WCC loss of the year on the road at Portland Feb. 3 in a 75-64 defeat.
- BYU won 25 games in the regular season, the most ever in the history of the program. The Cougars had previously won 24 games three different times, all coming under head coach Jeff Judkins (11-12, 13-14, 15-16). The school record for most wins including postseason play is 28, set during the 2013-14 season when BYÙ advanced to the Sweet Sixteen of the NCAA Tournament.
- Head coach Jeff Judkins won the WCC Coach of the Year for the second-consecutive year. It was his third WCC coaching honor and sixth coach of the year award for his career. Shaylee Gonzales was named the WCC Player of the Year after earning co-player of the vear honors last year.
- · Ín addition to Gonzales, Paisley Harding and Lauren Gustin were also named All-WCC First Team selections while Tegan Graham was an honorable mention.
- · BYU is ranked No. 3 in scoring margin at +21.2 points per game and ranks No. 7 in scoring offense at 79.2 points per game. The Cougars are No. 2 in assists per game (20.3) and No. 2 in assist to turnover ratio (1.55), No. 5 in field goal percentage (47.7) and No.

PLAYERS TO WATCH



· Back-to-back WCC player of the Year 00/00 1400 #5 | Maria Albiero

GP/GS	MPG	Pts	Keb	AST	Sti	FG%	3P1%	FI%
27/27	27.1	4.7	2.1	3.7	1.3	.406	.333	.714
2//2/ 27.1 4./ 2.1 3./ 1.3 .406 .333 .714 • Ranked No. 7 nationally and leads WCC in 2021-22 in assist to turnover ratio (2.86)								

- Played in 143 games—tied for most in school history (Paisley Harding*, Kim Beeston, Haley Hall Steed).

GP/GS	MPG	Pts	Reb	Ast	StI	FG%	3PT%	FT%
27/27	28.5	10.1	2.8	4.8	1.5	.428	.400	.818

- · Hit school-record 10 threes against Oklahoma this season
- No. 9 nationally and No. 2 in WCC behind teammate in assist to turnover ratio (2.71)

GP/GS	MPG	Pts	Reb	Ast	Stl	FG%	3PT%	FT%
19/0	13.1	2.5	1.3	1.1	0.5	.372	.310	.750

- Played in 24 games in 2020-21, averaging 16.3 minutes
- · Posted the second-highest 3-point percentage on the team last year (.392)

[GP/GS	MPG	Pts	Reb	Ast	Stl	FG%	3PT%	FT%
	26/26	28.4	11.2	11.7	1.0	1.3	.528	-	.466

- · Has 14 double-doubles this season to rank 19th nationally and tops in WCC
- Currently ranked No. 8 nationally in rebounds per game at 11.7

GP/GS	MPG	Pts	Reb	Ast	Stl	FG%	3PT%	FT%
27/27	29.6	17.2	3.1	2.6	1.7	.472	.333	.820
11 01 1 1 1 1 1 1 1 1 1 1 1 1 1 1 1 1 1								

- No. 6 in career scoring at BYU (1,889 points)
- Played in 143 games—tied for most in school history (Maria Albiero*, Kim Beeston, Haley Hall Steed)

GP/GS	MPG	Pts	Reb	BLK	Stl	FG%	3PT%	FT%
27/1	14.5	4.8	3.5	2.6	0.6	.714	-	.625

- No. 12 nationally in total blocks with 70
- Active NCAA career leader in blocks with 468

GO DIGITAL



View BYU WBB Game Notes in a digital format on the go, along with additional gameday info by scanning the QR code to the left. More information available on BYUCougars.com

OFF THE BENCH

No. 1 3 4	Name Barcello, Amanda Falatea, Nani Mackey-Williams, Arielle	HT. 5-11 5-9 5-9	POS. G G	YR. FR FR FR	PTS. - 3.3 2.2	REB. - 1.4 0.9	NOTES 9.8 ppg, 8.1 rbg, 3.1 steals and 2.5 assists at Seton Catholic Four-time region champion, two-time All-State MVP in HS Prepped at Tai Wananga Ki Ruakura in New Zealand
20	Millett, Devry	5-10	G	SO	0.4	0.5	Got in 8 games last year
21	Hamson, Heather	6-3	F	FR	-	-	All-State selection out of Pleasant Grove HS
24	Bubakar, Rose	6-0	F	FR	2.2	1.6	Three-time all-state selection at Frederick HS
25 30 32	Calvert, Emma Vorwaller, Kate Glantz, Signe	6-4 5-9 6-1	F G F	FR FR JR	4.7 1.2	2.3 0.8	2021 Gatorade Player of th year out of Freemont HS Played in four games last season Played in give games in 2020-21
33	Kartchner, Amber	5-9	G	FR	-	-	Four-time first-team all-state selection at Logan HS
34	Beckman, Kyra	6-2	F	FR	-	-	Played in 15 games last year
42	Belles-Lee, Kayla	6-3	F	JR	-	-	Played in 8 games last year after transfer from Michigan State

WOMEN'S BASK	ETBALL							ROSTER INFO - 2
UNIVERSITY		#	NAME	НТ	POSITION	CLASS	HOMETOWN	LAST SCHOOL
Location	Provo, UT 84602	1	Amanda Barcello	G		FR	Chandler, Ariz.	Seton Catholic HS
Elevation	4,553 feet	2	Shaylee Gonzales	G	5-10	SO	Gilbert, Ariz.	Mesquite HS
Enrollment	29,672	3	Nani Falatea	G	5-9 5-9	FR	Salt Lake City, Utah	East HS
Founded	October 16, 1875	4 5	Arielle Mackey-Williams Maria Albiero	G	5-9 5-8	FR SR	Ngati Porou, New Zealand Londrina, Brazil	Neuse Christian Academ
Owned	The Church of Jesus Christ of Latter-day Saints	10 11	Tegan Graham Kaylee Smiler	G G	6-0 5-8	GR SO	Wellington, New Zealand Hamilton, New Zealand	Colgate Mellville HS
Nickname	Cougars	12	Lauren Gustin	F	6-1	SO	Salem, Utah	Salt Lake CC
Mascot	Cosmo the Cougar	13	Paisley Harding	G	5-9	SR	Everett, Wash.	Glacier Peak HS
Colors	Blue and White	20	Devry Millett	G	5-10	SO	Folsom, Calif.	Folsom HS
Arena/Capacity	Marriott Center/19,000	21 22	Heather Hamson Sara Hamson	F C	6-3 6-7	FR SR	Lindon, Utah Lindon, Utah	Pleasant Grove HS Pleasant Grove HS
President	Kevin J Worthen (BYU, 1982)	24	Rose Bubakar	F	6-0	FR	Frederick, Md.	Frederick HS
Athletic Director	Tom Holmoe (BYU, 1983)	25	Emma Calvert	F	6-4	FR	Farr West, Utah	Fremont HS
Senior Women's Administrator	Liz Darger (BYU, 2000)	30	Kate Vorwaller	G	5-9	FR	Salt Lake City, Utah	Skyline HS
TEAM		32	Signe Glantz	F	6-1	JR	Ostersund, Sweden	Lulea Gymnasie Skola
Head Coach	Jeff Judkins (Utah, 1978)	33 34	Amber Kartchner Kyra Beckman	G F	5-9 6-2	FR FR	Logan, Utah Snohomish, Wash.	Logan HS Snohomish HS
Seasons	Entering 21st Year	42	Kayla Belles-Lee	F	6-3	JR	Ithaca, Mich.	Michigan State
Overall Career Record	455-202		.,					3
Record at BYU	Same		01120 /021 22					
Assistant Coach	Ray Stewart (UVU, 2000)		ACHES/STAFF d Coach: Jeff Judkins (Uni	ivorei:	ty of Litab 1	Ω78· 21	et eggeon)	
Assistant Coach	Melanie Day (BYU, 2002)		stant Coach: Ray Stewart					
Assistant Coach	Lee Cummard (BYU 2009)		stant Coach: Melanie Day					
Director of Ops	Xojian Harry (BYU, 2015)		stant Coach: Lee Cummai				n)	
2021-22 Team Record	25-2 (15-1, WCC)		ctor of Operations: Xojian				0015)	
2020-21 postseason	NCAA Tournament, 2nd rd		ngth and Conditioning Coa etic Trainer: Jeff Hurst (BY			a (BYU,	2015)	
Starters Returning/Lost	5/0	Aun	ctic framer. John Hurst (DT	0, 20	100)			
Letterwinners Returning/Lost	10/0	PRO	NUNCIATIONS					
Newcomers	6		ia Albiero		bee-arrow			
COMMUNICATIO			anda Barcello		r-SELL-oh			
Comms Director	Kenny Cox		a Belles-Lee e Bubakar		LL-es O-ba-kar			
Cell Number	801-420-7703		Cummard		h-MARD			
			. =	Oui				

2022 University Credit Union West Coast Conference Women's Basketball Tournament March 3-8 - Las Vegas, NV

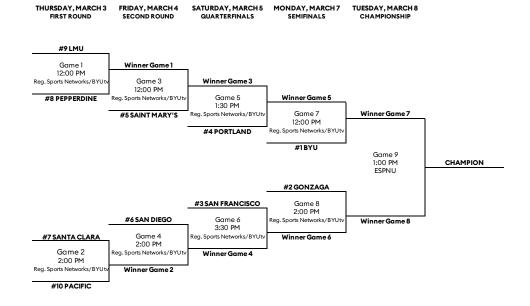
Nah-nee FALL-ah-tay-uh

ZO-gen (Like "genre"

DEV-ree Mill-ett

SIG-nay

TEE-gun



Nani Falatea

Signe Glantz

Xojian Harry

Devry Millett

Tegan Graham

kenny_cox@byu.edu

/byuwomensbasketball

twitter.com/byuwbb

byuwbb

801-422-8948

byucougars.com

Email Address

Website

Twitter

Facebook

Instagram

Main Office Number

WOMEN'S BASKETBALL STATS/HIGHS - 3

TEAM SUPERLATIVES

TEAM SUPERLATIVES	
CATEGORY	RECORD
BYU leads at the half	22-1
Opponent leads at the half	3-1
Score is tied at the half	
Game goes into overtime	0-1
BYU shoots 50% or better	9-0
Opponent shoots 50% or better	1-1
BYU makes 5 or more 3-pointers	19-1
Opponent makes 5 or more 3-pointers	15-1
BYU outrebounds opponent	17-0
Opponent outrebounds BYU	7-2
Rebounds are equal	1-0
BYU has 16 or less turnovers	21-0
Opponent has 16 or less turnovers	10-0
BYU has 17-20 turnovers	2-2
Opponent has 17-20 turnovers	5-1
BYU has 20+ turnovers	2-0
Opponent has 20+ turnovers	10-1
BYU dishes out more assists	23-0
Opponent dishes out more assists	1-2
Assists are equal	1-0
BYU has more blocks	21-0
Opponent has more blocks	4-1
Blocks are equal	0-1
BYU records more steals	23-1
Opponent records more steals	2-1
Steals are equal	
Last 5 games	5-0
Current Win streak (Longest)	Won 7 (10)
Games played in November	7-0
Games played in December	3-1
Games played in January	8-0
Games played in February	7-1
Games played in March	
Played on Monday	1-0
Played on Tuesday	3-0
Played on Wednesday	1-0
Played on Thursday	6-1
Played on Friday	0-1
Played on Saturday	12-0
Record on Road	9-2
Record at Home	14-0
Record Neutral	2-0

PLAYERS IN NCAA RANKINGS

CATEGORY	PLAYER	VALUE (RANK)
Assist/Turnover Ratio	Maria Albiero	2.86 (7)
Assists	Tegan Graham	130 (51)
Assists per game	Tegan Graham	4.8 (50)
Blocked shots	Sara Hamson	70 (13)
Blocked shots per game	Sara Hamson	2.59 (11)
Double Doubles	Lauren Gustin	14 (20)
Field goals attempted	Shaylee Gonzales	373 (109)
Field goals made	Shaylee Gonzales	191 (35)
Points	Shaylee Gonzales	506 (45)
Points per game	Shaylee Gonzales	18.7 (37)
Rebounds	Lauren Gustin	304 (19)
Rebounds per game	Lauren Gustin	11.7 (8)
3-point field goals attempted	Tegan Graham	165 (96)
3-point field goals made	Tegan Graham	66 (47)
3-point field goals per game	Tegan Graham	2.44 (51)
3-point field goal percentage	Tegan Graham	40.0 (41)

2021-22 TEAM HIGHS

CATEGORY	RECORD	OPPONENT
Points	104	Pepperdine
Points in a half	56	Utah State
Points in a quarter	36	Utah State
Rebounds	55	Lipscomb
3-Pointers	13	Twice
Assists	32	Pepperdine
Blocks	10	Utah State
Steals	16	Twice
Field Goal Percentage	62.5	Pepperdine
3-Point Field Goal Percentage	52.9	Pepperdine
Free-Throw Percentage	100.0	Santa Clara

2021-22 TEAM LOWS

CATEGORY	RECORD	OPPONENT
Points	55	Arizona State
Rebounds	25	at Portland
3-Pointers	2	At Gonzaga
Assists	9	vs. Florida State
Blocks	1	at San Diego
Steals	5	at San Diego
Field Goal Percentage	36.8	vs. Florida State
3-Point Field Goal Percentage	10.5	at Gonzaga
Free-Throw Percentage	58.3	at Oklahoma

TEAM IN NCAA RANKINGS (as of 3/3)

VALUE (RANKING)
1.55 (2)
548 (4)
20.3 (2)
131 (32)
4.9 (23)
354 (29)
47.7 (5)
35.7 (21)
5.2 (59)
1,069 (113)
39.59 (60)
21.2 (2)
58.0 (62)
79.2 (7)
591 (92)
199 (67)
7.4 (57)
5.59 (15)
13.1 (35)

WOMEN'S BASKETBALL

For the second-consecutive year, BYU head coach Jeff Judkins was named the West Coast Conference Coach of the Year and sophomore guard Shaylee Gonzales won Player of the Year. BYU had three players selected to the All-WCC First Team and one more honorable mention.

BYU's three players named to the All-WCC First Team include Gonzales, senior guard Paisley Harding and sophomore forward Lauren Gustin. Senior guard Tegan Graham was an All-WCC honorable mention.

The all-time winningest basketball coach at BYU with 455 wins, Judkins earned his sixth conference coach of the year award, marking the second time in his career he has won back-to-back coaching honors. Judkins also won consecutive Mountain West Coach of the Year awards in 2006 and 2007. He won MWC Coach of the Year in 2011 and his first WCC honor in 2016 and then again in 2021.

Ranked No. 17 in the Associated Press Top 25 and the No. 1 seed in the WCC Tournament, BYU has a record of 25-2, including a 15-1 mark in league play to clinch its fifth regular-season conference championship under Judkins last week.

Gonzales shared WCC Player of the Year honors last season but takes sole possession of the award in 2022. It is her third All-WCC First Team selection (2019, 2021).

2021-22 All-WCC Women's Basketball Major Individual Honors Player of the Year: Shaylee Gonzales, BYU Coach of the Year: Jeff Judkins, BYU

Newcomer of the Year: Ali Bamberger, Saint Mary's Sixth Woman of the Year: Yvonne Ejim, Gonzaga Defensive Player of the Year: Jordyn Edwards, San Diego

All-WCC First Team			
PLAYER	YR	POS	TEAM
Ali Bamberger	So.	F	Saint Mary's
Alex Fowler	So.	F	Portland
Shaylee Gonzales	So.	G	BYU
Lauren Gustin	So.	F	BYU
Paisley Harding	Sr.	G	BYU
Sydney Hunter	Gr.	G	San Diego
Ionna Krimili	So.	G	San Francisco
Melody Kempton	Sr.	F	Gonzaga
Kayleigh Truong	Jr.	G	Gonzaga
Lindsey VanAllen	Sr.	G	Santa Clara

All-WCC Second Team			
PLAYER	YR	POS	TEAM
Haylee Andrews	Jr.	G	Portland
Kennedy Dickie	Jr.	F	San Francisco
Yvonne Ejim	So.	F	Gonzaga
Ariel Johnson	Sr.	G	LMU
Taycee Wedin	Sr.	G	Saint Mary's
Merle Wiehl	Sr.	F	Santa Clara

All-WCC Freshman Team								
PLAYER	YR	POS	TEAM					
Elizabeth Elliott	Fr.	С	Pacific					
Anaya James	Fr.	G	Pacific					
Claudia Langarita	Fr.	F	San Francisco					
Makena Mastora	Fr.	G	Saint Mary's					
Ally Stedman	Fr.	G	Pepperdine					

Honorable Mention Selections: Lucy Cochrane, Portland; Jordyn Edwards, San Diego; **Tegan Graham, BYU**; Madeline Holland, Saint Mary's; Anaya James, Pacific

BYU Team Stats	All Games	WCC Games
SCORING OFFENSE	79.2	80.2
SCORING DEFENSE	58.0	54.8
SCORING MARGIN	+21.2	+25.4
FREE THROW PERCENTAGE	.747	.737
FIELD GOAL PERCENTAGE	.477	.485
FIELD GOAL PERCENTAGE DEFENSE	.357	.361
3-POINT FIELD GOAL PERCENTAGE	.337	.320
3-POINT FG PERCENTAGE DEFENSE	.306	.288
REBOUNDING OFFENSE	39.6	38.9
REBOUNDING DEFENSE	34.4	32.4
REBOUNDING MARGIN	+5.2	+6.6
BLOCKED SHOTS PER GAME	4.9	4.4
ASSISTS PER GAME	20.3	21.0
STEALS PER GAME	10.3	11.2
TURNOVER MARGIN	+5.6	+7.1
ASSIST/TURNOVER RATIO	1.5	1.7
OFFENSIVE REBOUNDS	12.9	13.3
DEFENSIVE REBOUNDS	26.7	25.7
3-POINT FIELD GOALS MADE	7.4	6.8

BYU Individual Stats	All Games	WCC Games
SCORING	Shaylee Gonzales (18.7)	Shaylee Gonzales (18.5)
REBOUNDING	Lauren Gustin (11.7)	Lauren Gustin (11.1)
FIELD GOAL PCT	Sara Hamson (.714)	Sara Hamson (.686)
ASSISTS	Tegan Graham (4.8)	Shaylee Gonzales (5.1)
STEALS	Shaylee Gonzales (2.4)	Shaylee Gonzales (2.6)
3-POINT FG PER GAME	Tegan Graham (2.4)	Tegan Graham (2.1)
BLOCKED SHOTS	Sara Hamson (2.6)	Sara Hamson (2.6)
ASSIST/TURN RATIO	Maria Albiero (2.9)	Maria Albiero (3.1)
OFFENSIVE REBOUNDS	Lauren Gustin (4.4)	Lauren Gustin (4.5)
MINUTES PLAYED	Shaylee Gonzales (30.8)	Shaylee Gonzales (30.1)

WCC Final Standings 2021-22

II OO I III GI OLGII	unigo =	/-:			
Team	Conf	Overall	Home	Away	Strk
BYU	15-1	25-2	14-0	9-2	W7
Gonzaga	15-2	24-6	12-3	10-3	W3
San Francisco	10-8	16-14	9-4	6-9	L1
Portland	8-7	18-9	12-4	5-5	W1
Saint Mary's	9-9	15-14	8-6	7-8	W2
San Diego	8-9	16-13	7-5	8-6	W2
Santa Clara	8-10	15-14	11-4	3-10	W1
Pepperdine	4-11	8-17	6-6	2-10	L5
LMÜ	4-13	10-18	4-6	5-12	W1
Pacific	3-14	6-23	5-8	1-14	L6

WOMEN'S BASKETBALL HEAD COACH - 5

HEAD COACH JEFF JUDKINS

Years at BYU: 21st season Overall Record: 455-202

At BYU: Same

- · All-time winningest head coach in BYU basketball history, men or women
- Won 450th game this year with a 104-53 win against Pepperdine, Feb. 10, 2022
- Reached the 400-win milestone on Dec. 30, 2019 at Pepperdine with a 65-47 win
- Twelve 20-plus win seasons: most recent, in 2018-19; most wins: 28, 2013-14
- Nine NCAA tournament appearances: most recent, 2020-21, Second Round; best finish: Sweet 16 (twice, 2013-14 and 2001-02)
- Five WNIT postseason tournament appearances: most recent, 2012-13 advancing to Third Round; best finish, Quarterfinal Round (Elite Eight), 2010-11
- Five conference coach of the year awards: 2020-21 WCC, 2015-16 WCC, 2010-11 MWC, 2006-07 MWC, 2005-06 MWC
- Three conference regular-season titles: WCC (2015-16); MWC (2005-06 and 2006-07)
- Four conference tournament crowns: WCC (2018-19), WCC (2014-15), WCC (2011-12) MWC (2001-02)
- Coached seven All-Americans: Lauren Gustin, Morgan Bailey, Lexi Eaton Rydalch, Jennifer Hamson, Kristen Riley, Ambrosia Anderson, Erin Thorn
- Coached eight conference players of the year: Shaylee Gonzales, Cassie Broadhead, Lexi Eaton Rydalch, Morgan Bailey, Jennifer Hamson, Kristen Riley, Dani Kubik Wright, Ambrosia Anderson,
- Coached four conference defensive players of the year: Sara Hamson (2019-20 & 2017-18), Kalani Purcell, Jennifer Hamson, Mindy Bonham
- · Coached two conference sixth players of the year: Coriann Fraughton, Kristen Riley
- Has coached 59 all-conference players
- Has had 101 players garner academic citations
- Has coached three players named to the All-Freshman Team
- Four players have been named to the All-Defensive Team, while three others have been named Newcomer of the Year
- Eleven players have been named to respective conference championships all-tournament team and three have picked up a tournament MVP award, most recent, Paisley Johnson (2019 WCC), Lexi Eaton (WCC 2015), Haley Steed (2011 WCC)
- Became BYU's women's basketball all-time winningest coach with his 220th career win when the Cougars defeated Pepperdine, 80-56 on Jan. 12, 2012

COACHING EXPERIENCE

- Assistant Coach (men) University of Utah (1989-99)
- Assistant Coach (women) BYU (2000-01)

PLAYING CAREER

- NBA with Boston Celtics, Portland Trailblazers, Detroit Pistons, Utah Jazz. Drafted in the second round by the Boston Celtics in 1978, the same year the Celtics selected Larry Bird with the sixth pick overall
- University of Utah 1974-78 leading Utah to one conference championship and two berths in the NCAA tournament
- While at Utah was a second team Academic All-American, a three-time District VII academic selection and a three-time First Team All-WAC honoree
- Member of the 1977 United States World Games team that captured the gold medal

EDUCATION

• University of Utah - Physical and Health Education bachelor's degree, 1978

PERSONAL

· Married to Mary Kay



Year	Record	Postseason
2001-02	24-9	NCAA Sweet Sixteen
2002-03	19-12	NCAA First Round
2003-04	15-14	DNC
2004-05	19-11	WNIT First Round
2005-06	26-6	NCAA Second Round
2006-07	23-10	NCAA First Round
2007-08	13-16	DNC
2008-09	18-11	DNC
2009-10	23-10	WNIT Quarterfinals
2010-11	25-9	WNIT Third Round
2011-12	26-7	NCAA First Round
2012-13	23-11	WNIT Third Round
2013-14	28-7	NCAA Sweet Sixteen
2014-15	23-10	NCAA First Round
2015-16	26-7	NCAA Second Round
2016-17	20-12	WNIT First Round
2017-18	16-14	DNC
2018-19	26-7	NCAA Second Round
2019-20	18-11	Canceled
2020-21	19-6	NCAA Second Round
2021-22	25-2	
RECORD:	455-202 (.693)	

2 | SHAYLEE GONZALES | G | 5-9 | SO. | GILBERT, AZ | MESQUITE HS

PERSONAL

- Born in Chandler, Arizona
- Parents are Josh and Candice Gonzales
- Parents both played basketball at Grand Canyon University
- Gilbert Golden Scholar all four years of high school with GPA of 3.8 or higher
- Has two brothers and two sisters
- Taught herself how to play guitar and ukulele
- · Majoring in journalism with an emphasis in sports media

2021-22

- Named WCC Player of the Year (Co-Player in 2020-21)
- Received All-WCC First Team honors (Third selection)
- Named to the Preseason All-WCC Team
- Reached 1,500 career points
- Leads the team in scoring (18.7 ppg), ranked second in the WCC
- Double figures in all but one game this year
- Paced the team in steals (2.4 spg)

2021-22 STATS

#2	GONZA	LES, S	hayle	ee
				,

				Tota	ı	3-Point	ers	Free th	rows		Rebo	unds								
Opponent	Date	GS	MIN	FG-FGA	PCT	3FG-3FGA	PCT	FT-FTA	PCT	OFF	DEF	TOT	AVG	PF	Α	то	BLK	STL	PTS	AVG
Lipscomb	11/09/2021	*	28:25	6-14	.429	2-8	.250	1-2	.500	2	5	7	7.0	1	4	1	0	0	15	15.0
Fresno St.	11/13/2021	*	32:54	9-21	.429	0-5	.000	4-5	.800	2	3	5	6.0	4	3	1	2	4	22	18.5
Arizona St.	11/17/2021	*	29:04	4-11	.364	1-3	.333	4-4	1.000	1	6	7	6.3	4	2	4	0	2	13	16.7
Boise St.	11/20/2021	*	26:54	6-11	.545	0-1	.000	2-4	.500	1	1	2	5.3	1	2	2	0	1	14	16.0
Utah St.	11/23/2021	*	20:28	8-12	.667	1-3	.333	7-7	1.000	3	4	7	5.6	3	6	1	1	4	24	17.6
vs Florida St.	11/25/2021	*	37:30	7-16	.438	0-3	.000	10-11	.909	2	2	4	5.3	1	0	3	0	5	24	18.7
vs West Virginia	11/27/2021	*	35:38	6-11	.545	2-4	.500	6-6	1.000	2		6	5.4	1	2	4	0	0	20	18.9
at Utah	12/04/2021	*	38:10	8-14	.571	1-5	.200	3-4	.750	0	2	2	5.0	1	7	2	0	1	20	19.0
at Oklahoma	12/10/2021	*	43:55	10-21	.476	0-5	.000	4-7	.571	3		6	5.1	4	5	6	0	0	24	19.6
Washington St.	12/18/2021	*	31:23	5-13	.385	0-2	.000	3-3	1.000	1	5	6	5.2	2	3	2	2	1	13	18.9
at Montana St.	12/21/2021	*	26:26	9-17	.529	1-2	.500	2-3	.667	2	3	5	5.2	1	5	0	0	4	21	19.1
at San Francisco	01/06/2022	*	25:53	3-7	.429	0-3	.000	3-4	.750	1	3	4	5.1	2	3	5	0	1	9	18.3
Pacific	01/08/2022	*	28:25	8-18	.444	1-5	.200	5-5	1.000	1	6	7	5.2	2	7	2	1	4	22	18.5
Saint Mary's (CA)	01/13/2022	*	25:48	5-14	.357	0-3	.000	3-5	.600	5	3	8	5.4	2	2	2	1	0	13	18.1
at Loyola Marymount	01/15/2022	*	24:37	7-9	.778	1-2	.500	4-5	.800	1	4	5	5.4	0	5	4	0	5	19	18.2
at San Diego	01/22/2022	*	35:55	11-15	.733	2-3	.667	5-6	.833	2	6	8	5.6	2	4	3	0	0	29	18.9
San Diego	01/24/2022	*	31:21	7-14	.500	3-5	.600	3-3	1.000	2		5	5.5	0	5	6	0	1	20	18.9
Santa Clara	01/27/2022	*	26:34	6-12	.500	0-3	.000	1-1	1.000	0	3	3	5.4	2	9	0	0	5	13	18.6
San Francisco	01/29/2022	*	29:03	7-15	.467	4-6	.667	0-0	.000	1		7	5.5	0	4	0	0	2	18	18.6
at Portland	02/03/2022	*	38:02	8-14	.571	0-1	.000	0-0	.000	0	2	2	5.3	4	2	4	0	2	16	18.5
at Gonzaga	02/05/2022	*	36:10	4-12	.333	0-4	.000	3-4	.750	3	5	8	5.4	2	7	4	0	2	11	18.1
Pepperdine	02/10/2022	*	23:09	6-7	.857	0-0	.000	4-4	1.000	2	4	6	5.5	1	13	1	0	4	16	18.0
at Saint Mary's (CA)	02/12/2022	*	38:35	14-23	.609	2-5	.400	5-5	1.000	2	1	3	5.3	1	6	2	0	7	35	18.7
Loyola Marymount	02/17/2022	*	28:22	8-18	.444	0-4	.000	3-4	.750	7	1	8	5.5	2	3	4	0	1	19	18.8
Gonzaga	02/19/2022	*	38:13	8-10	.800	0-0	.000	5-7	.714	0		5	5.4	1	3	2	0	2	21	18.8
at Santa Clara	02/24/2022	*	25:18	6-11	.545	0-0	.000	5-5	1.000	2	7	9	5.6	3	5	2	0	2	17	18.8
at Pacific	02/26/2022	*	25:27	5-13	.385	0-2	.000	8-8	1.000	4	4	8	5.7	0	3	1	0	4	18	18.7
Totals		27	831:39	191-373	.512	21-87	.241	103-122	.844	52	101	153	5.7	47	120	68	7	64	506	18.7

	Games Played	Minutes/ game	Points/ game	FG Pct	3FG Pct	FT Pct	Rebounds/ game	Assists/ game	Turnovers/ game	Assist/Turnover ratio	Steals/ game	Blocks/ game
ĺ	27	30.8	18.7	51.2	24.1	84.4	5.7	4.4	2.5	1.8	2.4	0.3



2021-	22 SEASON HIGHS
PTS	35, at St. Mary's 2/12/22
REB	9, at Santa Clara 2/24/22
AST	13, Pepperdine 2/10/22
STL	7, at St. Mary's 2/12/22
BLK	2, twice
FGM	14, at St. Mary's 2/12/22
FGA	23, at St. Mary's 2/12/22
3PM	4, San Francisco 1/29/22
3PA	8, vs. Lipscomb 11/9/21
FTM	10, vs. Florida State 11/25/21
FTA	11, vs. Florida State 11/25/21

CAR	EER HIGHS					
PTS	35, at St. Mary's 2/12/22					
REB	10, (3x), last vs. SCU - 03/02/19					
AST	13, Pepperdine 2/10/22					
STL	7, at St. Mary's 2/12/22					
BLK	2, three times					
FGM	14, at St. Mary's 2/12/22					
FGA	23, at St. Mary's 2/12/22					
3PM	6, vs. LSU - 11/27/20					
3PA	8, (3x), last at Gonzaga - 02/16/19					
FTM	FTM 10, twice					
FTA	12, vs. Portland - 01/19/19					

MISCELLANE	OUS	
	2021-22	Career
Double-Figure PTS	26	76
20-plus Pts	12	30
30-plus Pts	1	3
Double-Doubles	1	5
3-plus AST	20	62
3-plus STL	10	29
3-plus 3-point FG	2	16
Scoring Leader	13	40
Rebound Leader	1	15
Assist Leader	8	18

3 | NANI FALATEA | G | 5-9 | FR. | SALT LAKE CITY, UT | EAST HS

PERSONAL

- Parents are Jamie and Charlie Falatea
- Spoke Chinese growing up
- Undecided academic major

BEFORE BYU

- Named 6A MVP as a senior
- First-team all-state selection as a junior
- Named Adidas Gauntlet All-American as a junior
- Named 5A MVP sophomore season at East
- Four-time region champion



SEAS	ON/CAREER HIGHS
PTS	14, Boise State 11/20/21
REB	5, Utah State 11/23/21
AST	4, LMU 2/17/22
STL	3, vs. West Virginia 11/27/21
BLK	1, Boise State 11/20/21
FGM	5, Boise State 11/20/21
FGA	8, Pacific 1/8/22
3PM	4, Boise State 11/20/21
3PA	4, twice
FTM	2, twice
FTA	2, twice

MISCELLANE	ous	
	2021-22	Career
Double-Figure PTS	2	2
20-plus Pts		
Double-Doubles		
3-plus AST	2	2
3-plus STL	1	1
3-plus 3-point FG	2	2
Scoring Leader		
Rebound Leader		
Assist Leader		

2021-22 STATS

#3 FALATEA, Nani

				Tot	al	3-Point	ers	Free t	hrows	1	Rebo	unds	•							
Opponent	Date	GS	MIN	FG-FGA	PCT	3FG-3FGA	PCT	FT-FTA	PCT	OFF	DEF	тот	AVG	PF	A	TO	BLK	STL	PTS	AVG
Lipscomb	11/09/2021		08:30	1-4	.250	1-3	.333	0-0	.000	0	3	3	3.0	3	0	1	0	0	3	3.0
Fresno St.	11/13/2021		06:07	0-1	.000	0-0	.000	0-0	.000	1	2	3	3.0	1	1	0	0	0	0	1.5
Arizona St.	11/17/2021		10:09	0-1	.000	0-0	.000	0-0	.000	0	0	0	2.0	0	1	1	0	1	0	1.0
Boise St.	11/20/2021		16:26	5-5	1.000	4-4	1.000	0-0	.000	0	1	1	1.8	0	1	2	1	0	14	4.3
Utah St.	11/23/2021		17:46	1-3	.333	1-2	.500	2-2	1.000	0	5	5	2.4	1	2	1	0	1	5	4.4
vs Florida St.	11/25/2021		09:36	1-3	.333	1-2	.500	0-0	.000	0	1	1	2.2	2	0	2	0	1	3	4.2
vs West Virginia	11/27/2021		17:19	0-1	.000	0-1	.000	0-0	.000	0	1	1	2.0	2	0	1	0	3	0	3.6
at Utah	12/04/2021		13:46	0-1	.000	0-0	.000	0-0	.000	0	2	2	2.0	0	0	0	0	0	0	3.1
at Oklahoma	12/10/2021		04:02	0-1	.000	0-1	.000	0-0	.000	0	0	0	1.8	2	0	1	0	0	0	2.8
Washington St.	12/18/2021		05:53	0-0	.000	0-0	.000	2-2	1.000	0	0	0	1.6	1	1	0	0	0	2	2.7
at Montana St.	12/21/2021		11:46	1-4	.250	0-3	.000	0-0	.000	0	4	4	1.8	0	2	2	0	0	2	2.6
at San Francisco	01/06/2022		11:48	1-5	.200	0-2	.000	0-0	.000	1	0	1	1.8	3	3	0	0	2	2	2.6
Pacific	01/08/2022		17:25	4-8	.500	2-4	.500	0-0	.000	0	3	3	1.8	1	2	0	0	2	10	3.2
Saint Mary's (CA)	01/13/2022		14:20	1-3	.333	1-2	.500	0-0	.000	0	2	2	1.9	0	0	1	0	1	3	3.1
at Loyola Marymount	01/15/2022		12:10	2-2	1.000	1-1	1.000	0-0	.000	0	1	1	1.8	1	0	1	0	0	5	3.3
at San Diego	01/22/2022		13:53	1-3	.333	1-2	.500	0-2	.000	0	1	1	1.8	2	2	0	0	1	3	3.3
San Diego	01/24/2022		10:15	1-2	.500	1-1	1.000	0-0	.000	0	0	0	1.6	2	0	1	0	0	3	3.2
Santa Clara	01/27/2022		12:14	2-3	.667	1-1	1.000	0-0	.000	0	1	1	1.6	0	2	1	1	2	5	3.3
San Francisco	01/29/2022		09:03	3-3	1.000	3-3	1.000	0-0	.000	1	3	4	1.7	0	1	0	0	2	9	3.6
at Portland	02/03/2022		10:07	0-2	.000	0-2	.000	0-0	.000	0	0	0	1.7	3	0	1	0	0	0	3.5
at Gonzaga	02/05/2022		05:23	0-1	.000	0-1	.000	0-0	.000	0	0	0	1.6	0	0	0	0	0	0	3.3
Pepperdine	02/10/2022		17:29	2-4	.500	1-2	.500	0-0	.000	0	2	2	1.6	4	1	2	0	2	5	3.4
at Saint Mary's (CA)	02/12/2022		03:50	0-0	.000	0-0	.000	0-0	.000	0	0	0	1.5	1	1	0	0	0	0	3.2
Loyola Marymount	02/17/2022		14:26	2-2	1.000	1-1	1.000	0-0	.000	0	1	1	1.5	1	4	0	0	0	5	3.3
Gonzaga	02/19/2022		11:08	2-2	1.000	1-1	1.000	0-0	.000	0	1	1	1.5	2	0	1	1	0	5	3.4
at Santa Clara	02/24/2022		08:20	1-1	1.000	1-1	1.000	0-0	.000	0	0	0	1.4	0	0	1	0	0	3	3.3
Totals		0	293:13	31-65	.477	21-40	.525	4-6	.667	3	34	37	1.4	32	24	20	3	18	87	3.3

Plaver	Δν	era	a	25

Games Played	Minutes/ game	Points/ game	FG Pct	3FG Pct	FT Pct	Rebounds/ game	Assists/ game	Turnovers/ game	Assist/Turnover ratio	Steals/ game	Blocks/ game
26	11.3	3.3	47.7	52.5	66.7	1.4	0.9	0.8	1.2	0.7	0.1

4 | ARIELLE MACKEY-WILLIAMS | G | 5-9 | FR. | NGATI POROU, NZ | TAI WANANGA KI RUAKURA

PERSONAL

• Prepped at Tai Wananga Ki Ruakura in New Zealand **BEFORE BYU**

- Parents are Dawn and Joe
- Youngest of four children



2021-22 STATS

#4 MACKEY-WILLIAMS, Arielle

				Tota	al	3-Point	ers	Free ti	nrows	F	Rebo	unds	5		PF A TO BLK STL PTS AV					
Opponent	Date	GS	MIN	FG-FGA	PCT	3FG-3FGA	PCT	FT-FTA	PCT	OFF	DEF	тот	AVG	PF	Α	то	BLK	STL	PTS	AVG
Lipscomb	11/09/2021		06:24	1-5	.200	0-3	.000	0-0	.000	1	0	1	1.0	3	0	1	0	1	2	2.0
Fresno St.	11/13/2021		02:31	0-1	.000	0-0	.000	0-0	.000	0	0	0	0.5	0	0	0	0	0	0	1.0
Arizona St.	11/17/2021		04:00	0-0	.000	0-0	.000	2-2	1.000	0	0	0	0.3	0	0	0	0	0	2	1.3
Boise St.	11/20/2021		12:20	1-2	.500	0-0	.000	0-0	.000	1	2	3	1.0	0	4	1	0	0	2	1.5
Utah St.	11/23/2021		16:18	0-3	.000	0-2	.000	0-0	.000	0	0	0	0.8	2	2	4	0	0	0	1.2
at Oklahoma	12/10/2021		03:28	0-2	.000	0-1	.000	0-0	.000	0	0	0	0.7	0	0	0	0	0	0	1.0
Washington St.	12/18/2021		01:01	0-0	.000	0-0	.000	0-0	.000	0	0	0	0.6	0	0	0	0	0	0	0.9
at Montana St.	12/21/2021		06:54	4-5	.800	1-1	1.000	0-0	.000	0	0	0	0.5	1	1	1	0	1	9	1.9
at San Francisco	01/06/2022		09:12	1-3	.333	0-1	.000	0-0	.000	0	2	2	0.7	0	0	0	0	0	2	1.9
Pacific	01/08/2022		07:19	1-3	.333	1-2	.500	0-0	.000	0	2	2	0.8	1	0	1	0	0	3	2.0
Saint Mary's (CA)	01/13/2022		11:59	0-6	.000	0-4	.000	0-0	.000	0	1	1	0.8	0	1	0	0	0	0	1.8
at Loyola Marymount	01/15/2022		14:55	0-1	.000	0-1	.000	0-0	.000	1	0	1	0.8	0	4	1	0	1	0	1.7
San Diego	01/24/2022		06:18	0-2	.000	0-1	.000	0-0	.000	0	0	0	0.8	0	1	0	0	0	0	1.5
Santa Clara	01/27/2022		08:09	1-3	.333	0-1	.000	0-0	.000	2	1	3	0.9	0	1	1	0	0	2	1.6
San Francisco	01/29/2022		06:13	0-1	.000	0-0	.000	4-4	1.000	1	1	2	1.0	0	0	0	0	0	4	1.7
Pepperdine	02/10/2022		13:10	2-4	.500	2-3	.667	2-2	1.000	0	1	1	1.0	3	0	4	0	0	8	2.1
Loyola Marymount	02/17/2022		05:24	1-2	.500	0-0	.000	0-0	.000	0	0	0	0.9	1	1	0	0	1	2	2.1
Gonzaga	02/19/2022		01:00	0-0	.000	0-0	.000	0-0	.000	0	0	0	0.9	0	0	0	0	0	0	2.0
at Santa Clara	02/24/2022		05:36	0-1	.000	0-0	.000	0-0	.000	0	0	0	0.8	2	1	0	0	0	0	1.9
at Pacific	02/26/2022		12:05	3-5	.600	1-1	1.000	0-0	.000	0	2	2	0.9	1	2	2	0	0	7	2.2
Totals		0	154:15	15-49	.306	5-21	.238	8-8	1.000	6	12	18	0.9	14	18	16	0	4	43	2.2

P	la	y	e	r	Α	V	е	r	a	g	e	S

Played game game FG Pct Pct FT Pct game game game ratio game game	Flaye	31 A	iverages										
20 77 22 206 229 1000 00 00 00 11 02					FG Pct		FT Pct						Blocks/ game
20 7.7 2.2 30.0 25.8 100.0 0.9 0.9 0.8 1.1 0.2		20	7.7	2.2	30.6	23.8	100.0	0.9	0.9	0.8	1.1	0.2	0.0

SEAS	ON/CAREER HIGHS
PTS	9, Montana State 12/21/21
REB	3, twice
AST	4, Boise State 11/20/21
STL	1, three times
BLK	-
FGM	4, Montana State 12/21/21
FGA	6, St. Mary's 1/13/22
3PM	2, Pepperdine 2/10/22
3PA	4, St. Mary's 1/13/22
FTM	4, San Francisco 1/29/22
FTA	4, San Francisco 1/29/22

MISCELLANE	ous	
	2021-22	Career
Double-Figure PTS		
20-plus Pts		
Double-Doubles		
3-plus AST	1	1
3-plus STL		
3-plus 3-point FG		
Scoring Leader		
Rebound Leader		
Assist Leader		

5 | MARIA ALBIERO | G | 5-8 | SR. | LONDRINA, BRAZIL | NEUSE CHRISTIAN

PERSONAL

- Born in Londrina, Brazil
- Currently lives in Raleigh, North Carolina
- Parents are Alci Albiero and Maria Cleide Lopez
- · Has one brother and one sister

2021-22

- Started all 27 games
- Has played 143 career games, tied for the most in BYU history
- No. 7 nationally in assist/turnover ratio at 2.9
- Leads WCC in assist/turnover ratio
- Averages 4.7 points per game



2021	-22 SEASON HIGHS
PTS	10, vs. Florida State 11/25/21
REB	5, four times
AST	9, San Francisco 1/29/22
STL	5, at Oklahoma 12/10/21
BLK	1, at Gonzaga 2/5/22
FGM	4, twice
FGA	10, at Gonzaga 2/5/22
3PM	3, at San Francisco 1/6/22
3PA	6, at Gonzag 2/5/22
FTM	3, Boise State 11/23/21
FTA	4, Boise State 11/23/21

CAR	EER HIGHS
PTS	16, vs. Portland - 01/19/19
REB	7, twice, last at Pacific - 01/16/20
AST	10, vs. SCU - 12/30/20
STL	5, at Oklahoma 12/10/21
BLK	1, twice
FGM	6, twice
FGA	12, twice
3PM	4, at SMC - 01/18/20
3PA	8, at SMC - 01/18/20
FTM	6, vs. LSU - 11/27/20
FTA	6, vs. LSU - 11/27/20

MISCELLANE	ous	
	2021-22	Career
Double-Figure PTS	1	12
20-plus Pts		
Double-Doubles		
3-plus AST	16	54
3-plus STL	2	4
3-plus 3-point FG	1	3
Scoring Leader		1
Rebound Leader		
Assist Leader	10	22

2021-22 STATS

5.						

				Tot	al	3-Point	ers	Free ti		Rebounds										
Opponent	Date	GS	MIN	FG-FGA	PCT	3FG-3FGA	PCT	FT-FTA	PCT	OFF	DEF	тот	AVG	PF	A	TO I	BLK	STL	PTS	AVG
Lipscomb	11/09/2021	*	24:43	2-5	.400	0-1	.000	0-0	.000	0	3	3	3.0	0	1	1	0	0	4	4.0
Fresno St.	11/13/2021	*	28:42	2-6	.333	0-1	.000	0-0	.000	0	3	3	3.0	3	8	2	0	0	4	4.0
Arizona St.	11/17/2021	*	22:36	0-2	.000	0-0	.000	0-0	.000	0	2	2	2.7	0	3	2	0	1	0	2.7
Boise St.	11/20/2021	*	21:14	1-2	.500	0-0	.000	3-4	.750	0	3	3	2.8	3	5	3	0	2	5	3.3
Utah St.	11/23/2021	*	21:46	1-4	.250	1-2	.500	0-0	.000	0	3	3	2.8	1	5	2	0	1	3	3.2
vs Florida St.	11/25/2021	*	34:41	4-7	.571	2-2	1.000	0-0	.000	0	3	3	2.8	0	2	0	0	2	10	4.3
vs West Virginia	11/27/2021	*	36:15	1-3	.333	0-1	.000	0-0	.000	0	0	0	2.4	0	5	3	0	1	2	4.0
at Utah	12/04/2021	*	33:22	3-6	.500	1-2	.500	0-0	.000	1	4	5	2.8	3	4	1	0	0	7	4.4
at Oklahoma	12/10/2021	*	44:35	4-9	.444	1-3	.333	0-0	.000	1	4	5	3.0	4	6	1	0	5	9	4.9
Washington St.	12/18/2021	*	38:29	1-5	.200	0-0	.000	0-0	.000	1	4	5	3.2	3	6	0	0	1	2	4.6
at Montana St.	12/21/2021	*	21:30	3-3	1.000	1-1	1.000	0-0	.000	0	0	0	2.9	1	2	3	0	0	7	4.8
at San Francisco	01/06/2022	*	20:52	3-6	.500	3-5	.600	0-0	.000	0	0	0	2.7	2	3	3	0	0	9	5.2
Pacific	01/08/2022	*	21:49	2-3	.667	0-1	.000	0-0	.000	0	2	2	2.6	3	6	0	0	0	4	5.1
Saint Mary's (CA)	01/13/2022	*	27:13	1-6	.167	0-2	.000	0-0	.000	1	5	6	2.9	1	5	1	0	2	2	4.9
at Loyola Marymount	01/15/2022	*	23:11	1-4	.250	0-1	.000	1-1	1.000	0	2	2	2.8	1	3	0	0	3	3	4.7
at San Diego	01/22/2022	*	31:25	2-4	.500	0-2	.000	1-2	.500	0	1	1	2.7	2	1	3	0	2	5	4.8
San Diego	01/24/2022	*	26:50	2-2	1.000	2-2	1.000	0-0	.000	0	0	0	2.5	2	0	4	0	1	6	4.8
Santa Clara	01/27/2022	*	17:60	2-2	1.000	1-1	1.000	0-0	.000	0	2	2	2.5	0	1	0	0	2	5	4.8
San Francisco	01/29/2022	*	27:49	2-6	.333	1-4	.250	0-0	.000	1	0	1	2.4	0	9	0	0	2	5	4.8
at Portland	02/03/2022	*	30:33	2-7	.286	1-3	.333	0-0	.000	0	2	2	2.4	4	2	1	0	3	5	4.9
at Gonzaga	02/05/2022	*	29:31	3-10	.300	0-6	.000	0-0	.000	0	1	1	2.3	2	1	1	1	1	6	4.9
Pepperdine	02/10/2022	*	17:05	2-6	.333	0-3	.000	0-0	.000	0	0	0	2.2	1	3	1	0	1	4	4.9
at Saint Mary's (CA)	02/12/2022	*	28:17	0-2	.000	0-2	.000	0-0	.000	1	2	3	2.3	2	3	1	0	2	0	4.7
Loyola Marymount	02/17/2022	*	22:13	2-3	.667	0-0	.000	0-0	.000	0	0	0	2.2	1	5	0	0	0	4	4.6
Gonzaga	02/19/2022	*	26:08	3-8	.375	2-5	.400	0-0	.000	1	0	1	2.1	1	2	0	0	0	8	4.8
at Santa Clara	02/24/2022	*	30:01	2-5	.400	1-3	.333	0-0	.000	1	0	1	2.1	1	5	0	0	2	5	4.8
at Pacific	02/26/2022	*	21:45	1-2	.500	1-1	1.000	0-0	.000	1	1	2	2.1	0	4	2	0	1	3	4.7
Totals		27	730:35	52-128	.406	18-54	.333	5-7	.714	9	47	56	2.1	41	100	35	1	35	127	4.7

riayer A	werages										
Games Played	Minutes/ game	Points/ game	FG Pct	3FG Pct	FT Pct	Rebounds/ game	Assists/ game	Turnovers/ game	Assist/Turnover ratio	Steals/ game	Blocks/ game
27	27.1	4.7	40.6	33.3	71.4	2.1	3.7	1.3	2.9	1.3	0.0

10 | TEGAN GRAHAM | G | 6-0 | SR. (GR) | WELLINGTON, NZ | COLGATE

PERSONAL

- Born in Walnut Creek, California
- Parents are Steven Graham and Tamsin Ewing
- Has two brothers
- Received Bachelor's degree in Political Science from Colgate University
- · Working on master's degree in Mass Communications at BYU

2020-21

- Named All-WCC Honorable Mention
- Career-high 30 points at Oklahoma
- School-record 10 made three-pointers at Oklahoma
- Made three 3s in 12 games this year
- No. 2 in assists per game in the WCC
- No. 9 nationally in assist to turnover ratio (2.7)

2021-22 STATS

	_	_			_			
#1	n (CD	ΛI	чΛ	м	Te	an	n

				Tota	al	3-Point	ers	Free ti	irows	Rebounds			;							
Opponent	Date	GS	MIN	FG-FGA	PCT	3FG-3FGA	PCT	FT-FTA	PCT	OFF	DEF	тот	AVG	PF	A	то	BLK	STL	PTS	AVG
Lipscomb	11/09/2021	*	24:41	6-11	.545	4-7	.571	2-2	1.000	0	0	0	0.0	2	6	2	0	2	18	18.0
Fresno St.	11/13/2021	*	33:27	2-4	.500	2-3	.667	0-0	.000	1	5	6	3.0	2	8	0	0	5	6	12.0
Arizona St.	11/17/2021	*	32:46	1-5	.200	1-3	.333	0-0	.000	1	0	1	2.3	0	2	3	1	0	3	9.0
Boise St.	11/20/2021	*	27:49	3-5	.600	2-3	.667	2-2	1.000	0	1	1	2.0	1	3	2	2	2	10	9.3
Utah St.	11/23/2021	*	27:03	5-9	.556	2-6	.333	2-2	1.000	2	3	5	2.6	0	7	1	2	3	14	10.2
vs Florida St.	11/25/2021	*	28:16	2-7	.286	1-6	.167	0-0	.000	1	1	2	2.5	2	4	4	2	2	5	9.3
vs West Virginia	11/27/2021	*	38:37	4-10	.400	3-9	.333	0-0	.000	0	2	2	2.4	3	3	7	1	2	11	9.6
at Utah	12/04/2021	*	38:27	3-10	.300	3-8	.375	0-2	.000	0	6	6	2.9	4	8	1	1	1	9	9.5
at Oklahoma	12/10/2021	*	28:55	10-20	.500	10-17	.588	0-0	.000	1	3	4	3.0	4	3	0	0	0	30	11.8
Washington St.	12/18/2021	*	37:38	6-13	.462	3-9	.333	0-0	.000	1	3	4	3.1	1	5	2	2	1	15	12.1
at Montana St.	12/21/2021	*	23:23	3-6	.500	2-5	.400	2-2	1.000	0	1	1	2.9	2	4	0	0	1	10	11.9
at San Francisco	01/06/2022	*	26:51	2-8	.250	1-6	.167	0-0	.000	1	3	4	3.0	0	6	2	1	0	5	11.3
Pacific	01/08/2022	*	26:52	5-11	.455	5-9	.556	0-0	.000	0	3	3	3.0	2	5	2	1	0	15	11.6
Saint Mary's (CA)	01/13/2022	*	26:12	4-7	.571	3-6	.500	0-0	.000	0	4	4	3.1	1	7	1	1	2	11	11.6
at Loyola Marymount	01/15/2022	*	24:26	1-4	.250	1-4	.250	0-0	.000	0	0	0	2.9	1	5	3	0	2	3	11.0
at San Diego	01/22/2022	*	31:52	1-6	.167	1-4	.250	1-2	.500	2	4	6	3.1	4	5	6	0	2	4	10.6
San Diego	01/24/2022	*	28:50	1-8	.125	0-5	.000	2-2	1.000	1	2	3	3.1	4	5	3	1	3	4	10.2
Santa Clara	01/27/2022	*	25:02	6-10	.600	3-6	.500	1-1	1.000	0	0	0	2.9	0	4	1	0	2	16	10.5
San Francisco	01/29/2022	*	22:30	4-7	.571	0-2	.000	1-1	1.000	0	0	0	2.7	3	6	1	0	0	9	10.4
at Portland	02/03/2022	*	37:40	4-10	.400	2-7	.286	2-2	1.000	1	5	6	2.9	3	4	2	1	2	12	10.5
at Gonzaga	02/05/2022	*	19:39	1-5	.200	0-3	.000	1-2	.500	2	3	5	3.0	2	1	1	0	0	3	10.1
Pepperdine	02/10/2022	*	20:57	6-8	.750	4-6	.667	2-2	1.000	0	1	1	2.9	1	3	0	0	0	18	10.5
at Saint Mary's (CA)	02/12/2022	*	32:54	4-8	.500	3-6	.500	0-0	.000	0	1	1	2.8	2	6	1	0	2	11	10.5
Loyola Marymount	02/17/2022	*	25:17	2-9	.222	1-5	.200	0-0	.000	1	3	4	2.9	3	2	1	0	1	5	10.3
Gonzaga	02/19/2022	*	28:35	2-4	.500	2-4	.500	0-0	.000	0	1	1	2.8	3	5	1	1	3	6	10.1
at Santa Clara	02/24/2022	*	30:35	3-7	.429	3-6	.500	0-0	.000	0	3	3	2.8	2	8	0	1	1	9	10.1
at Pacific	02/26/2022	*	21:24	4-10	.400	4-10	.400	0-0	.000	0	2	2	2.8	1	5	1	0	1	12	10.1
Totals		27	770:39	95-222	.428	66-165	.400	18-22	.818	15	60	75	2.8	53	130	48	18	40	274	10.1

i luyer z	trei ages										
Games Played	Minutes/ game	Points/ game	FG Pct	3FG Pct	FT Pct	Rebounds/ game	Assists/ game	Turnovers/ game	Assist/Turnover ratio	Steals/ game	Blocks/ game
27	28.5	10.1	42.8	40.0	81.8	2.8	4.8	1.8	2.7	1.5	0.7



2021-	22 SEASON HIGHS
PTS	30, at Oklahoma 12/20/21
REB	6, three times
AST	8, three times
STL	5, Fresno State 11/13/21
BLK	2, four times
FGM	10, at Oklahoma 12/10/21
FGA	20, at Oklahoma 12/10/21
3PM	10*, at Oklahoma 12/10/21
3PA	17, at Oklahoma 12/10/21
FTM	2, seven times
FTA	2, 10 times

CAR	EER HIGHS
PTS	30, at Oklahoma 12/10/21
REB	8, Colgate vs. Siena - 12/4/19
AST	8, Fresno State 11/13/21
STL	5, Fresno State 11/13/21
BLK	3, Colgate vs. Lafayette - 3/6/19
FGM	10, twice
FGA	20, at Oklahoma 12/10/21
3PM	10*, at Oklahoma 12/10/21
3PA	17, at Oklahoma 12/10/21
FTM	5, Colgate vs. Lafayette - 3/6/19
FTA	6, Colgate vs. Holy Cross - 2/1/20
	*school record

MISCELLANE	OUS	
	2021-22	Career
Double-Figure PTS	14	20
20-plus Pts	1	1
Double-Doubles		
3-plus AST	22	31
3-plus STL	4	4
3-plus 3-point FG	12	20
Scoring Leader	2	2
Rebound Leader		
Assist Leader	10	11

11 | KAYLEE SMILER | G | 5-8 | SO. | HAMILTON, NZ | MELLVILLE HS

PERSONAL

- Parents are Phillip and Loanna Smiler
- Has three brothers and one sister
- Played with her sister on Single A national championship team
- Also served as the student body president at Melville HS in 2017
- · Also plays piano and sax
- Human Resource Management major

2021-22

- Played in 19 games this year
- Averaged 13.1 minutes per game
- Scored in 11 games
- Season-high 7 points at Santa Clara
- Multiple assists in six games in 2021-22

2021-	22 SEASON HIGHS
PTS	7, at Santa Clara 2/24/22
REB	3, twice
AST	3, twice
STL	1, six times
BLK	1,three times
FGM	2, five times
FGA	4, five times
3PM	2, twice
3PA	4, Fresno State 11/13/21
FTM	2, three times
FTA	2,four times

CAR	EER HIGHS
PTS	19, at SMC - 01/18/20
REB	6, twice, last at SMC - 01/18/20
AST	4, twice
STL	4, at Santa Clara - 2/25/21
BLK	1, eight times
FGM	3, twice, last at LMU - 1/7/21
FGA	6, vs. MSU - 12/10/20
3PM	3, twice, last at LMU - 1/7/21
3PA	5, twice, last vs. SCU - 12/30/20
FTM	2, four times
FTA	2, five times

MISCELLANE	OUS	
	2021-22	Career
Double-Figure PTS		
20-plus Pts		
Double-Doubles		
3-plus AST	2	2
3-plus STL		
3-plus 3-point FG		
Scoring Leader		
Rebound Leader		
Assist Leader		

2021-22 STATS

#11	SMILER,	Kay	lee
Орро	nent		Dat

				Tota	al	3-Point	ers	Free th	nrows	- 1	Rebo	unds	5							
Opponent	Date	GS	MIN	FG-FGA	PCT	3FG-3FGA	PCT	FT-FTA	PCT	OFF	DEF	тот	AVG	PF	Α	то	BLK	STL	PTS	AVG
Lipscomb	11/09/2021		16:36	2-4	.500	2-3	.667	0-0	.000	1	2	3	3.0	1	2	0	0	0	6	6.0
Fresno St.	11/13/2021		17:46	2-4	.500	2-4	.500	0-0	.000	0	1	1	2.0	3	1	1	0	0	6	6.0
Arizona St.	11/17/2021		15:01	0-1	.000	0-0	.000	0-0	.000	1	1	2	2.0	1	1	0	0	0	0	4.0
Washington St.	12/18/2021		12:46	1-2	.500	0-1	.000	0-0	.000	0	2	2	2.0	3	0	0	0	1	2	3.5
at Montana St.	12/21/2021		17:04	1-4	.250	1-3	.333	2-2	1.000	0	0	0	1.6	0	1	0	0	0	5	3.8
at San Francisco	01/06/2022		18:32	0-1	.000	0-0	.000	0-0	.000	0	3	3	1.8	1	1	0	0	1	0	3.2
Pacific	01/08/2022		15:47	2-4	.500	1-3	.333	0-0	.000	0	2	2	1.9	1	0	1	0	0	5	3.4
at San Diego	01/22/2022		03:39	0-0	.000	0-0	.000	0-0	.000	0	0	0	1.6	0	0	1	0	0	0	3.0
San Diego	01/24/2022		13:33	1-3	.333	1-2	.500	0-0	.000	1	0	1	1.6	1	2	0	0	0	3	3.0
Santa Clara	01/27/2022		11:39	2-3	.667	1-2	.500	0-0	.000	0	1	1	1.5	3	0	0	0	1	5	3.2
San Francisco	01/29/2022		15:09	0-2	.000	0-2	.000	0-0	.000	1	1	2	1.5	1	2	0	1	0	0	2.9
at Portland	02/03/2022		11:11	1-4	.250	0-2	.000	0-0	.000	0	0	0	1.4	0	1	1	0	0	2	2.8
at Gonzaga	02/05/2022		05:15	0-0	.000	0-0	.000	0-2	.000	0	1	1	1.4	0	0	1	0	1	0	2.6
Pepperdine	02/10/2022		14:23	0-0	.000	0-0	.000	0-0	.000	0	2	2	1.4	0	3	0	1	1	0	2.4
at Saint Mary's (CA)	02/12/2022		08:30	1-3	.333	0-2	.000	0-0	.000	0	1	1	1.4	0	0	0	0	0	2	2.4
Loyola Marymount	02/17/2022		14:15	0-0	.000	0-0	.000	0-0	.000	1	1	2	1.4	1	3	1	0	1	0	2.3
Gonzaga	02/19/2022		06:07	0-3	.000	0-2	.000	0-0	.000	0	1	1	1.4	1	1	0	0	0	0	2.1
at Santa Clara	02/24/2022		15:24	2-3	.667	1-2	.500	2-2	1.000	0	1	1	1.4	1	1	1	0	2	7	2.4
at Pacific	02/26/2022		15:59	1-2	.500	0-1	.000	2-2	1.000	0	0	0	1.3	2	2	0	1	1	4	2.5
Totals		0	248:36	16-43	.372	9-29	.310	6-8	.750	5	20	25	1.3	20	21	7	3	9	47	2.5

100000000000000000000000000000000000000	Games Played	Minutes/ game	Points/ game	FG Pct	3FG Pct	FT Pct	Rebounds/ game	Assists/ game	Turnovers/ game	Assist/Turnover ratio	Steals/ game	Blocks/ game
	19	13.1	2.5	37.2	31.0	75.0	1.3	1.1	0.4	3.0	0.5	0.2

12 | LAUREN GUSTIN | F | 6-1 | SO. | SALEM, UT | SALT LAKE CC

PERSONAL

- Born in Boise, Idaho
- Parents are Scarlett and John Gustin
- Has three brothers and one sister
- Brother (Porter) plays for the Cleveland Browns in the NFL
- · Father played football at Wyoming
- Mom (Scarlett Overly) played basketball at BYU from 1987-1989 where she was an all-conference honoree and also played at Wyoming

2021-22

- All-WCC First Team Selection (second year)
- Averages a double-double with 11.2 points and 11.7 rebounds
- No. 20 with 14 double-doubles this season
- No. 8 nationally with 11.7 rebounds per game
- Pulled down double-digit boards in 21 of 26 games
- · Career-best 21 rebounds for BYU at Oklahoma

2021-22 STATS

#12			

				Tota	ı	3-Point	ers	Free th	nrows		Rebo	ounds								
Opponent	Date	GS	MIN	FG-FGA	PCT	3FG-3FGA	PCT	FT-FTA	PCT	OFF	DEF	TOT	AVG	PF	A	TO	BLK	STL	PTS	AVG
Lipscomb	11/09/2021	*	27:59	6-10	.600	0-0	.000	1-2	.500	5	8	13	13.0	0	2	2	0	1	13	13.0
Fresno St.	11/13/2021	*	25:30	7-12	.583	0-0	.000	2-2	1.000	7	6	13	13.0	4	0	0	0	0	16	14.5
Arizona St.	11/17/2021	*	35:25	5-11	.455	0-0	.000	0-0	.000	4	12	16	14.0	3	1	0	1	0	10	13.0
Boise St.	11/20/2021	*	28:37	2-6	.333	0-0	.000	1-2	.500	3	9	12	13.5	4	1	0	0	1	5	11.0
Utah St.	11/23/2021	*	22:11	7-8	.875	0-0	.000	4-7	.571	0	2	2	11.2	1	1	0	1	2	18	12.4
vs Florida St.	11/25/2021	*	28:12	3-7	.429	0-0	.000	0-0	.000	3	8	11	11.2	3	0	0	0	1	6	11.3
vs West Virginia	11/27/2021	*	30:58	3-7	.429	0-0	.000	1-2	.500	3	5	8	10.7	3	3	1	0	2	7	10.7
at Oklahoma	12/10/2021	*	42:30	5-13	.385	0-0	.000	3-5	.600	8	13	21	12.0	1	4	2	0	4	13	11.0
Washington St.	12/18/2021	*	29:15	3-9	.333	0-0	.000	1-4	.250	4	9	13	12.1	5	0	4	1	1	7	10.6
at Montana St.	12/21/2021	*	24:10	7-11	.636	0-0	.000	1-2	.500	6	12	18	12.7	1	2	0	0	1	15	11.0
at San Francisco	01/06/2022	*	25:35	8-9	.889	0-0	.000	0-2	.000	8	6	14	12.8	2	0	0	0	1	16	11.5
Pacific	01/08/2022	*	22:17	5-12	.417	0-0	.000	2-2	1.000	7	7	14	12.9	0	2	0	0	3	12	11.5
Saint Mary's (CA)	01/13/2022	*	20:04	6-10	.600	0-0	.000	3-5	.600	5	7	12	12.8	0	0	2	0	0	15	11.8
at Loyola Marymount	01/15/2022	*	21:18	7-8	.875	0-0	.000	0-2	.000	6	1	7	12.4	1	1	1	1	2	14	11.9
at San Diego	01/22/2022	*	31:09	3-7	.429	0-0	.000	0-0	.000	1	9	10	12.3	4	1	3	0	0	6	11.5
San Diego	01/24/2022	*	29:43	5-8	.625	0-0	.000	0-2	.000	4	9	13	12.3	1	0	4	1	0	10	11.4
Santa Clara	01/27/2022	*	24:45	2-5	.400	0-0	.000	2-2	1.000	4	7	11	12.2	1	1	3	0	1	6	11.1
San Francisco	01/29/2022	*	26:47	5-10	.500	0-0	.000	1-2	.500	6	8	14	12.3	2	1	3	0	2	11	11.1
at Portland	02/03/2022	*	32:09	6-12	.500	0-0	.000	0-0	.000	4	4	8	12.1	3	1	1	1	2	12	11.2
at Gonzaga	02/05/2022	*	38:22	6-13	.462	0-0	.000	0-0	.000	5	5	10	12.0	3	1	1	0	2	12	11.2
Pepperdine	02/10/2022	*	21:11	8-9	.889	0-0	.000	0-0	.000	3	7	10	11.9	1	1	3	0	1	16	11.4
at Saint Mary's (CA)	02/12/2022	*	33:59	7-14	.500	0-0	.000	1-4	.250	5	6	11	11.9	3	0	0	0	0	15	11.6
Loyola Marymount	02/17/2022	*	28:18	3-10	.300	0-0	.000	1-2	.500	5	7	12	11.9	2	1	2	1	1	7	11.4
Gonzaga	02/19/2022	*	37:12	2-7	.286	0-0	.000	1-3	.333	5	8	13	11.9	3	1	1	0	3	5	11.1
at Santa Clara	02/24/2022	*	24:09	6-12	.500	0-0	.000	1-2	.500	1	4	5	11.6	1	0	1	0	2	13	11.2
at Pacific	02/26/2022	*	25:56	5-10	.500	0-0	.000	1-4	.250	3	10	13	11.7	1	0	0	0	2	11	11.2
Totals		26	737:41	132-250	.528	0-0	.000	27-58	.466	115	189	304	11.7	53	25	34	7	35	291	11.2

DI	21	10	•	Λ		^	ra	~	^	c
П	a١	<i>,</i> –		м	v	c	ιa	u	c	3

Games Played	Minutes/ game	Points/ game	FG Pct	3FG Pct	FT Pct	Rebounds/ game	Assists/ game	Turnovers/ game	Assist/Turnover ratio	Steals/ game	Blocks/ game
26	28.4	11.2	52.8	0.0	46.6	11.7	1.0	1.3	0.7	1.3	0.3



2021-	22 SEASON HIGHS
PTS	18, Utah State 11/23/21
REB	21, at Oklahoma 12/10/21
AST	4, at Oklahoma 12/10/21
STL	4, at Oklahoma 12/10/21
BLK	1, seven times
FGM	8, at San Francisco 1/6/22
FGA	14, at St. Mary's 2/12/22
3PM	-
3PA	-
FTM	4, Utah State 11/23/21
FTA	7, Utah State 11/23/21

CAR	EER HIGHS
PTS	40, SLCC vs. Snow Col 1/12/19
REB	23, SLCC vs. G. Harbor - 12/28/18
AST	4, twice
STL	4, twice
BLK	4, SLCC vs. S. Idaho - 2/14/19
FGM	17, SLCC vs. Snow Col 1/12/19
FGA	26, SLCC vs. Snow Col 1/12/19
3PM	1, SLCC vs. S. Idaho - 2/2/19
3PA	1, SLCC vs. S. Idaho - 2/2/19
FTM	6, SLCC vs. Snow Col 1/12/19
FTA	14, SLCC vs. C. Ariz 12/27/18

MISCELLANE	OUS	
	2021-22	Career
Double-Figure PTS	16	37
20-plus Pts		9
Double-Doubles	14	29
3-plus AST	1	11
3-plus STL	3	9
3-plus 3-point FG		
Scoring Leader		
Rebound Leader	23	45
Assist Leader		

13 | PAISLEY HARDING | G | 5-9 | SR. | EVERETT, WA | GLACIER PEAK HS

PERSONAL

- Married to Connor Harding (former member of the BYU men's basketball team)
- Born in Washington
- Parents are Brent and Stephanie Johnson
- · Has two brothers and one sister

2021-22

- Named to 2021-22 All-WCC First Team
- Second on team and 5th in WCC in scoring at 17.2 points per game
- Two 30-point games this year and eight 20 point games
- Career-high 33 against Utah
 Has played in 143 career games, tied for the most in school history
- No. 6 in scoring at BYU with 1,889 points
- Six games of three 3-pointers this year

2021-22 STATS

#13 HARDING, Paisley

				Tota		3-Point	ers	Free th	rows	ı	Rebo	unds	5							
Opponent	Date	GS	MIN	FG-FGA	PCT	3FG-3FGA	PCT	FT-FTA	PCT	OFF	DEF	тот	AVG	PF	Α	то	BLK	STL	PTS	AVG
Lipscomb	11/09/2021	*	28:31	3-12	.250	3-9	.333	2-4	.500	2	5	7	7.0	2	5	0	0	1	11	11.0
Fresno St.	11/13/2021	*	29:54	8-15	.533	4-8	.500	2-2	1.000	0	0	0	3.5	2	2	2	0	1	22	16.5
Arizona St.	11/17/2021	*	36:12	8-15	.533	2-5	.400	7-9	.778	0	4	4	3.7	2	1	5	0	1	25	19.3
Boise St.	11/20/2021	*	24:01	4-10	.400	1-5	.200	3-3	1.000	1	3	4	3.8	3	1	0	0	3	12	17.5
Utah St.	11/23/2021	*	26:10	5-10	.500	3-7	.429	2-2	1.000	1	0	1	3.2	3	3	0	1	0	15	17.0
vs Florida St.	11/25/2021	*	38:49	2-12	.167	0-4	.000	3-3	1.000	2	3	5	3.5	4	3	5	1	2	7	15.3
vs West Virginia	11/27/2021	*	28:48	5-10	.500	1-2	.500	2-3	.667	0	2			3	0	3	0	3	13	15.0
at Utah	12/04/2021	*	36:29	14-20	.700	4-7	.571	1-2	.500	0	3	3	3.3	3	3	3	0	1	33	17.3
at Oklahoma	12/10/2021	*	39:00	3-17	.176	1-6	.167	0-0	.000	0	0	0	2.9	3	5	6	0	1	7	16.1
Washington St.	12/18/2021	*	29:09	7-14	.500	2-5	.400	4-4	1.000	2	3	5	3.1	4	2	2	0	0	20	16.5
at Montana St.	12/21/2021	*	24:45	2-11	.182	1-7	.143	2-2	1.000	2	1	3	3.1	0	3	1	0	2	7	15.6
at San Francisco	01/06/2022	*	24:32	8-17	.471	2-3	.667	1-1	1.000	3	1	4	3.2	1	4	1	0	3	19	15.9
Pacific	01/08/2022	*	21:56	5-9	.556	1-4	.250	3-3	1.000	0	1	1	3.0	4	1	1	0	3	14	15.8
Saint Mary's (CA)	01/13/2022	*	26:59	8-19	.421	0-6	.000	2-3	.667	2	3	5	3.1	2	3	0	0	3	18	15.9
at Loyola Marymount	01/15/2022	*	23:01	5-12	.417	1-4	.250	3-4	.750	0	1	1	3.0	1	2	1	0	0	14	15.8
at San Diego	01/22/2022	*	35:26	7-12	.583	1-2	.500	4-7	.571	3	2	5	3.1	3	3	2	0	0	19	16.0
San Diego	01/24/2022	*	26:48	7-12	.583	0-3	.000	2-2	1.000	2	3		3.2	2	4	3	0	4	16	16.0
Santa Clara	01/27/2022	*	26:36	3-10	.300	1-5	.200	4-4	1.000	0	0	0	3.1	1	1	2	0	1	11	15.7
San Francisco	01/29/2022	*	28:07	11-17	.647	5-7	.714	3-6	.500	0	3	3	3.1	1	1	0	1	1	30	16.5
at Portland	02/03/2022	*	30:07	2-6	.333	1-3	.333	8-8	1.000	1	1	2	3.0	4	3	6	0	1	13	16.3
at Gonzaga	02/05/2022	*	34:46	8-12	.667	2-4	.500	4-4	1.000	0	4	4	3.0	2	1	2	0	1	22	16.6
Pepperdine	02/10/2022	*	24:31	8-13	.615	2-2	1.000	4-4	1.000	0	3	3	3.0	0	2	0	0	2	22	16.8
at Saint Mary's (CA)	02/12/2022	*	39:23	9-18	.500	0-5	.000	0-0	.000	0	5	5	3.1	2	2	3	0	3	18	16.9
Loyola Marymount	02/17/2022	*	28:52	6-14	.429	2-6	.333	4-5	.800	2	0	2	3.1	1	3	1	0	3	18	16.9
Gonzaga	02/19/2022	*	37:24	6-14	.429	1-4	.250	3-4	.750	1	3	4	3.1	3	7	2	0	2	16	16.9
at Santa Clara	02/24/2022	*	28:54	11-14	.786	3-5	.600	3-3	1.000	2	1	3	3.1	1	2	2	0	0	28	17.3
at Pacific	02/26/2022	*	21:04	4-13	.308	0-4	.000	6-8	.750	0	4	4	3.1	2	2	2	0	3	14	17.2
Totals		27	800:15	169-358	.472	44-132	.333	82-100	.820	26	59	85	3.1	59	69	55	3	45	464	17.2

nayer Averages														
Games Played	Minutes/ game	Points/ game	FG Pct	3FG Pct	FT Pct	Rebounds/ game	Assists/ game	Turnovers/ game	Assist/Turnover ratio	Steals/ game	Blocks/ game			
27	29.6	17.2	47.2	33.3	82.0	3.1	2.6	2.0	1.3	1.7	0.1			



2021-	22 SEASON HIGHS
PTS	33, at Utah 12/4/21
REB	7, Lipscomb 11/9/21
AST	7, Gonzaga 2/19/22
STL	4, San Diego 1/4/22
BLK	1, three times
FGM	14, at Utah 12/4/21
FGA	20, at Utah 12/4/21
3PM	5, San Francisco 1/29/22
3PA	9, Lipscomb 11/9/21
FTM	7, Arizona State 11/17/21
FTA	9, Arizona State 11/17/21

CAR	EER HIGHS
PTS	33, at Utah 12/4/21
REB	12, vs. UC Riverside – 11/9/18
AST	10, at Santa Clara - 2/25/21
STL	5, twice, last at USF - 02/22/20
BLK	2, three, last at USF - 02/22/20
FGM	14, at Utah 12/4/21
FGA	20, twice
3PM	5, three times
3PA	11, vs. PAC - 02/15/20
FTM	9, at Pacific - 01/16/20
FTA	10, three, last at SCU - 02/20/20

MISCELLANE	OUS	
	2021-22	Career
Double-Figure PTS	24	93
20-plus Pts	8	23
Double-Doubles		2
3-plus AST	12	59
3-plus STL	9	21
3-plus 3-point FG	6	22
Scoring Leader	10	38
Rebound Leader		5
Assist Leader	1	15

20 | DEVRY MILLETT | G | 5-10 | SO. | FOLSOM, CA | FOLSOM HS

PERSONAL

- Born in Folsom, California
- Parents are Bret and Denise Millett
- Has two brothers and 2 sisters
- 2019 Rotary Anne and FYBA Scholarship recipient2019 California Scholarship Federation lifetime member
- Sister Lacey played softball at BYU
- Majoring in experience design and management

2021-22

- Played in a total of 13 games in 2021-22
- Season-high 10 minutes against Pacific
- Hit a 3-pointer against Santa Clara
- Season-high two assists at Santa Clara

2021-	22 SEASON HIGHS
PTS	3, Santa Clara 1/27/22
REB	1, six times
AST	2, at Santa Clara 2/24/22
STL	1, twice
BLK	
FGM	1, twice
FGA	2, four times
3PM	1, Santa Clara 1/27/22
3PA	2, Saint Mary's 1/13/22
FTM	
FTA	

CAR	EER HIGHS
PTS	3, twice
REB	1, six times
AST	2, at Santa Clara 2/24/22
STL	1, twice
BLK	
FGM	1, four times
FGA	2, four times
3PM	1, twice
3PA	2, Saint Mary's 1/13/22
FTM	
FTA	

MISCELLANE	OUS	
	2021-22	Career
Double-Figure PTS		
20-plus Pts		
Double-Doubles		
3-plus AST		
3-plus STL		
3-plus 3-point FG		
Scoring Leader		
Rebound Leader		
Assist Leader		

2021-22 STATS

		Total		3-Pointers		Free throws		Rebounds												
Opponent	Date	GS	MIN	FG-FGA	PCT	3FG-3FGA	PCT	FT-FTA	PCT	OFF	DEF	тот	AVG	PF	A	то	BLK	STL	PTS	AVG
Lipscomb	11/09/2021		02:54	0-0	.000	0-0	.000	0-0	.000	0	1	1	1.0	1	0	0	0	0	0	0.0
Boise St.	11/20/2021		05:09	0-1	.000	0-0	.000	0-0	.000	0	0	0	0.5	0	0	0	0	0	0	0.0
Utah St.	11/23/2021		02:45	0-1	.000	0-1	.000	0-0	.000	0	0	0	0.3	0	0	0	0	0	0	0.0
at Montana St.	12/21/2021		03:55	0-0	.000	0-0	.000	0-0	.000	0	0	0	0.3	0	0	0	0	0	0	0.0
Saint Mary's (CA)	01/13/2022		04:54	0-2	.000	0-2	.000	0-0	.000	0	0	0	0.2	0	0	0	0	0	0	0.0
at Loyola Marymount	01/15/2022		04:30	0-0	.000	0-0	.000	0-0	.000	0	0	0	0.2	0	1	1	0	1	0	0.0
San Diego	01/24/2022		01:22	0-1	.000	0-0	.000	0-0	.000	0	1	1	0.3	0	0	0	0	0	0	0.0
Santa Clara	01/27/2022		04:59	1-2	.500	1-1	1.000	0-0	.000	0	1	1	0.4	0	0	0	0	1	3	0.4
San Francisco	01/29/2022		02:18	0-0	.000	0-0	.000	0-0	.000	0	0	0	0.3	1	0	1	0	0	0	0.3
Pepperdine	02/10/2022		02:56	1-2	.500	0-0	.000	0-0	.000	1	0	1	0.4	0	0	0	0	0	2	0.5
Loyola Marymount	02/17/2022		01:31	0-0	.000	0-0	.000	0-0	.000	0	1	1	0.5	0	0	0	0	0	0	0.5
at Santa Clara	02/24/2022		03:39	0-1	.000	0-1	.000	0-0	.000	0	0	0	0.4	0	2	0	0	0	0	0.4
at Pacific	02/26/2022		10:00	0-2	.000	0-1	.000	0-0	.000	0	1	1	0.5	0	0	1	0	0	0	0.4
Totals		0	50:52	2-12	.167	1-6	.167	0-0	.000	1	5	6	0.5	2	3	3	0	2	5	0.4

DI	21	/er	۸,	,,	ra	_	_	
М	a١	/er	А١	/e	га	q	е	5

Games Played	Minutes/ game	Points/ game	FG Pct	3FG Pct	FT Pct	Rebounds/ game	Assists/ game	Turnovers/ game	Assist/Turnover ratio	Steals/ game	Blocks/ game
13	3.9	0.4	16.7	16.7	0.0	0.5	0.2	0.2	1.0	0.2	0.0

22 | SARA HAMSON | C | 6-7 | SR. | LINDON, UT | PLEASANT GROVE HS

PERSONAL

- Born in American Fork
- Parents are David and Tresa Spaulding Hamson
- Has two brothers and two sisters
- Sister and All-Americans Jennifer and mother Tresa played basketball at BYU

2021-22

- Played in all 27 games with one start against Utah
- Season-high 28 minutes at Gonzaga
- No. 2 at BYU in career blocks with 468 (Mother, Tresa Spaulding Hamson No. 1)
- Had at least three blocks in 13 games
- Scored a season high 10 points against Washington State
- 2.6 blocks per game ranks No. 11 nationally
- 70 total blocks ranks No. 13 nationally

2021-22 STATS

#22	ЦΛ	MC	ON	Sara

				Tot	al	3-Point	ers	Free ti	Rebounds			5								
Opponent	Date	GS	MIN	FG-FGA	PCT	3FG-3FGA	PCT	FT-FTA	PCT	OFF	DEF	тот	AVG	PF	Α	то	BLK	STL	PTS	AVG
Lipscomb	11/09/2021		11:27	3-3	1.000	0-0	.000	0-0	.000	1	3	4	4.0	1	0	1	3	1	6	6.0
Fresno St.	11/13/2021		15:32	2-5	.400	0-0	.000	0-0	.000	1	4	5	4.5	2	0	2	4	0	4	5.0
Arizona St.	11/17/2021		14:05	1-2	.500	0-0	.000	0-0	.000	0	2	2	3.7	2	0	1	3	1	2	4.0
Boise St.	11/20/2021		10:43	1-1	1.000	0-0	.000	3-3	1.000	0	1	1	3.0	4	0	1	1	0	5	4.3
Utah St.	11/23/2021		14:27	2-2	1.000	0-0	.000	0-0	.000	0	3	3	3.0	3	1	1	3	0	4	4.2
vs Florida St.	11/25/2021		11:36	1-2	.500	0-0	.000	0-1	.000	2	1	3	3.0	4	0	2	0	1	2	3.8
vs West Virginia	11/27/2021		06:59	0-0	.000	0-0	.000	0-0	.000	0	1	1	2.7	2	0	1	3	0	0	3.3
at Utah	12/04/2021	*	27:09	4-5	.800	0-0	.000	0-0	.000	1	3	4	2.9	3	0	2	4	0	8	3.9
at Oklahoma	12/10/2021		16:27	4-5	.800	0-0	.000	0-0	.000	1	3	4	3.0	3	0	3	4	2	8	4.3
Washington St.	12/18/2021		13:16	5-6	.833	0-0	.000	0-0	.000	1	2	3	3.0	2	0	3	2	2	10	4.9
at Montana St.	12/21/2021		13:29	2-2	1.000	0-0	.000	0-0	.000	3	2	5	3.2	3	2	0	2	0	4	4.8
at San Francisco	01/06/2022		13:27	3-3	1.000	0-0	.000	1-2	.500	1	5	6	3.4	1	0	0	3	0	7	5.0
Pacific	01/08/2022		15:46	1-1	1.000	0-0	.000	0-0	.000	0	3	3	3.4	3	0	0	1	0	2	4.8
Saint Mary's (CA)	01/13/2022		15:14	3-4	.750	0-0	.000	0-0	.000	3	4	7	3.6	0	1	0	4	0	6	4.9
at Loyola Marymount	01/15/2022		18:20	4-4	1.000	0-0	.000	0-0	.000	0	5	5	3.7	1	0	0	4	1	8	5.1
at San Diego	01/22/2022		16:40	4-5	.800	0-0	.000	0-0	.000	0	4	4	3.8	1	1	0	1	0	8	5.3
San Diego	01/24/2022		11:45	3-6	.500	0-0	.000	0-0	.000	2	1	3	3.7	2	0	0	2	2	6	5.3
Santa Clara	01/27/2022		09:57	0-1	.000	0-1	.000	0-0	.000	1	0	1	3.6	5	1	1	2	1	0	5.0
San Francisco	01/29/2022		14:30	2-4	.500	0-0	.000	0-0	.000	1	4	5	3.6	3	0	0	4	0	4	4.9
at Portland	02/03/2022		10:11	2-2	1.000	0-0	.000	0-0	.000	1	2	3	3.6	1	1	1	0	0	4	4.9
at Gonzaga	02/05/2022		28:03	2-2	1.000	0-0	.000	2-3	.667	2	4	6	3.7	3	1	0	5	1	6	5.0
Pepperdine	02/10/2022		14:22	2-3	.667	0-0	.000	0-0	.000	0	3	3	3.7	1	0	0	6	0	4	4.9
at Saint Mary's (CA)	02/12/2022		14:31	1-3	.333	0-0	.000	1-2	.500	0	0	0	3.5	3	1	3	1	0	3	4.8
Loyola Marymount	02/17/2022		16:46	4-6	.667	0-0	.000	1-2	.500	3	0	3	3.5	2	1	2	2	2	9	5.0
Gonzaga	02/19/2022		12:13	0-2	.000	0-0	.000	2-2	1.000	2	1	3	3.5	3	1	1	2	0	2	4.9
at Santa Clara	02/24/2022		12:22	3-3	1.000	0-0	.000	0-1	.000	1	4	5	3.5	3	2	1	2	1	6	4.9
at Pacific	02/26/2022		12:42	1-2	.500	0-0	.000	0-0	.000	0	3	3	3.5	2	0	1	2	0	2	4.8
Totals		1	391:59	60-84	.714	0-1	.000	10-16	.625	27	68	95	3.5	63	13	27	70	15	130	4.8

	Games Played	Minutes/ game	Points/ game	FG Pct	Pct 3FG FT		Rebounds/ game	Assists/ game	Turnovers/ game	Assist/Turnover ratio	Steals/ game	Blocks/ game
2000	27	14.5	4.8	71.4	0.0	62.5	3.5	0.5	1.0	0.5	0.6	2.6



2021-	22 SEASON HIGHS
PTS	10, Washington State 12/18/21
REB	7, Saint Mary's 1/13/22
AST	1, four times
STL	2, three times
BLK	6, Pepperdine 2/10/22
FGM	5, Washington State 12/18/21
FGA	6, three times
3PM	-
3PA	-
FTM	3, Boise State 11/23/21
FTA	3, twice

CAR	EER HIGHS
PTS	18, twice, last vs. Utah – 11/29/19
REB	20, at USF - 02/10/18
AST	3, vs. Gonzaga – 01/17/19
STL	3, twice
BLK	9, five times
FGM	9, vs. Utah – 11/29/19
FGA	11, at Portland – 01/30/20
3PM	
3PA	1, vs. SMC - 1/14/21
FTM	10, vs. SCU -03/02/19
FTA	10, vs. SCU -03/02/19

MISCELLANE	OUS	
	2021-22	Career
Double-Figure PTS	1	21
20-plus Pts		
Double-Doubles		4
3-plus AST		1
3-plus STL		
3-plus 3-point FG		
Scoring Leader		3
Rebound Leader		26
Assist Leader		
Blocks Leader	24	95

24 | ROSE BUBAKAR | F | 6-0 | FR. | FREDERICK, MD | FREDERICK HS

PERSONAL

- Parents are Caroline and Kabeya Bubakar
- Undecided on major
- Loves to dance and can play guitar and piano

BEFORE BYU

- A three-time all-state selection
- Two-time state champion at Frederick High School
- Won two CMS titles
- Three-time CMC divisional champ
- Helped win three region titles

2021-22 STATS

#24 BUBAKAR, Rose

	Total 3-Pointers Free throw		hrows	ı	Rebo	unds														
Opponent	Date	GS	MIN	FG-FGA	PCT	3FG-3FGA	PCT	FT-FTA	PCT	OFF	DEF	TOT /	AVG	PF	A	TO E	BLK !	STL	PTS	AVG
Lipscomb	11/09/2021		04:47	0-2	.000	0-1	.000	0-0	.000	0	1	1	1.0	0	0	0	0	0	0	0.0
Fresno St.	11/13/2021		02:31	0-0	.000	0-0	.000	0-0	.000	0	0	0	0.5	0	0	0	0	0	0	0.0
Boise St.	11/20/2021		08:09	2-3	.667	1-2	.500	0-0	.000	0	0	0	0.3	1	0	0	0	0	5	1.7
Utah St.	11/23/2021		10:18	3-5	.600	1-2	.500	1-2	.500	3	1	4	1.3	0	0	0	0	0	8	3.3
Washington St.	12/18/2021		00:35	0-0	.000	0-0	.000	0-0	.000	0	0	0	1.0	0	0	0	0	0	0	2.6
at Montana St.	12/21/2021		06:54	0-3	.000	0-2	.000	1-2	.500	0	1	1	1.0	0	0	0	0	0	1	2.3
at San Francisco	01/06/2022		07:22	0-3	.000	0-1	.000	1-4	.250	1	0	1	1.0	0	0	0	0	0	1	2.1
Pacific	01/08/2022		06:31	0-1	.000	0-0	.000	0-0	.000	1	3	4	1.4	0	1	1	0	0	0	1.9
Saint Mary's (CA)	01/13/2022		08:18	1-3	.333	0-0	.000	2-2	1.000	2	1	3	1.6	1	1	1	1	1	4	2.1
at Loyola Marymount	01/15/2022		10:00	0-4	.000	0-2	.000	0-0	.000	0	0	0	1.4	0	0	0	0	0	0	1.9
San Diego	01/24/2022		03:33	0-0	.000	0-0	.000	0-0	.000	0	3	3	1.5	0	0	0	0	0	0	1.7
Santa Clara	01/27/2022		10:00	2-5	.400	2-3	.667	0-0	.000	1	2	3	1.7	2	0	0	0	0	6	2.1
San Francisco	01/29/2022		06:13	1-1	1.000	0-0	.000	1-2	.500	0	3	3	1.8	0	0	0	0	0	3	2.2
Pepperdine	02/10/2022		11:50	1-3	.333	0-1	.000	1-2	.500	1	2	3	1.9	2	1	0	0	1	3	2.2
Loyola Marymount	02/17/2022		04:49	1-1	1.000	0-0	.000	0-0	.000	0	0	0	1.7	0	0	0	0	0	2	2.2
Gonzaga	02/19/2022		01:00	0-0	.000	0-0	.000	0-0	.000	0	0	0	1.6	0	0	0	0	0	0	2.1
at Santa Clara	02/24/2022		05:36	1-3	.333	0-2	.000	0-0	.000	0	0	0	1.5	0	1	0	0	0	2	2.1
at Pacific	02/26/2022		09:56	2-4	.500	0-1	.000	0-0	.000	1	1	2	1.6	0	0	2	1	1	4	2.2
Totals		0	118:22	14-41	.341	4-17	.235	7-14	.500	10	18	28	1.6	6	4	4	2	3	39	2.2

iuy ci z	werages										
Games Played	Minutes/ game	Points/ game	FG Pct	3FG Pct	FT Pct	Rebounds/ game	Assists/ game	Turnovers/ game	Assist/Turnover ratio	Steals/ game	Blocks/ game
18	6.6	2.2	34.1	23.5	50.0	1.6	0.2	0.2	1.0	0.2	0.1



SEAS	ON/CAREER HIGHS
PTS	8, Utah State 11/23/21
REB	4, twice
AST	1, three times
STL	1, twice
BLK	1, Saint Mary's 1/13/22
FGM	3, Utah State 11/23/21
FGA	5, twice
3PM	2, Santa Clara 1/27/22
3PA	3, Santa Clara 1/27/22
FTM	2, Saint Mary's 1/13/22
FTA	4, at San Francisco 1/6/22

MISCELLANE	OUS	
	2021-22	Career
Double-Figure PTS		
20-plus Pts		
Double-Doubles		
3-plus AST		
3-plus STL		
3-plus 3-point FG		
Scoring Leader		
Rebound Leader		
Assist Leader		

25 | EMMA CALVERT | F | 6-4 | FR. | FARR WEST, UT | FREMONT HS

PERSONAL

- Parents are Jon and Diane
- Undecided on major
- Also plays piano

BEFORE BYU

- 2021 Gatorade Player of the Year out of Freemont High School
- A four-star ESPN recruit
- Four-time all-state selection
- In 2020, set the state record for field goal percentage and was named the 6A Deseret News MVP, an all-state selectin and named to all-tournament team



SEAS	ON/CAREER HIGHS
PTS	13, at Santa Clara 2/24/22
REB	5, twice
AST	2, Saint Mary's 1/13/22
STL	2, twice
BLK	3, Santa Clara 1/27/22
FGM	5, at Santa Clara 2/24/22
FGA	7, twice
3PM	2, twice
3PA	4, at Pacific 2/26/22
FTM	3, Boise State 11/20/21
FTA	3, Boise State 11/20/21

MISCELLANE	ous	
	2021-22	Career
Double-Figure PTS	2	2
20-plus Pts		
Double-Doubles		
3-plus AST		
3-plus STL		
3-plus 3-point FG		
Scoring Leader		
Rebound Leader		
Assist Leader		
Blocks Leader	1	1

2021-22 STATS

#25 CALVERT, Emma

				Total		3-Point	ers	Free t	hrows	1	Rebo	unds	5							
Opponent	Date	GS	MIN	FG-FGA	PCT	3FG-3FGA	PCT	FT-FTA	PCT	OFF	DEF	тот	AVG	PF	A	то	BLK	STL	PTS	AVC
Lipscomb	11/09/2021		11:06	0-4	.000	0-1	.000	0-0	.000	2	3	5	5.0	1	1	2	1	0	0	0.0
Fresno St.	11/13/2021		05:06	0-3	.000	0-1	.000	0-0	.000	0	1	1	3.0	2	0	0	1	0	0	0.0
Boise St.	11/20/2021		11:55	3-5	.600	0-2	.000	3-3	1.000	0	1	1	2.3	5	0	1	2	0	9	3.0
Utah St.	11/23/2021		18:02	4-7	.571	2-3	.667	0-0	.000	3	2	5	3.0	3	1	3	2	0	10	4.8
vs Florida St.	11/25/2021		11:20	1-3	.333	1-3	.333	1-2	.500	0	1	1	2.6	1	0	1	0	0	4	4.6
vs West Virginia	11/27/2021		05:26	2-2	1.000	1-1	1.000	0-0	.000	0	1	1	2.3	2	0	1	2	0	5	4.7
at Utah	12/04/2021		12:37	4-5	.800	0-0	.000	0-0	.000	2	1	3	2.4	2	1	2	1	0	8	5.1
at Oklahoma	12/10/2021		02:08	0-0	.000	0-0	.000	0-0	.000	0	0	0	2.1	1	0	0	0	0	0	4.5
Washington St.	12/18/2021		00:35	0-0	.000	0-0	.000	0-0	.000	0	1	1	2.0	0	1	0	0	0	0	4.0
at Montana St.	12/21/2021		13:53	3-6	.500	1-1	1.000	1-2	.500	1	2	3	2.1	2	1	1	1	1	8	4.4
at San Francisco	01/06/2022		10:29	2-5	.400	0-0	.000	2-2	1.000	2	2	4	2.3	2	0	0	0	2	6	4.5
Pacific	01/08/2022		10:31	3-5	.600	1-2	.500	0-0	.000	4	0	4	2.4	4	0	2	0	0	7	4.8
Saint Mary's (CA)	01/13/2022		11:56	2-5	.400	0-1	.000	0-0	.000	2	2	4	2.5	0	2	1	0	2	4	4.7
at Loyola Marymount	01/15/2022		14:31	3-5	.600	0-2	.000	0-0	.000	0	2	2	2.5	0	0	2	0	0	6	4.8
San Diego	01/24/2022		07:13	1-1	1.000	0-0	.000	0-0	.000	0	2	2	2.5	2	1	1	0	0	2	4.6
Santa Clara	01/27/2022		15:50	1-4	.250	0-3	.000	0-0	.000	0	4	4	2.6	3	0	1	3	0	2	4.4
San Francisco	01/29/2022		10:00	2-4	.500	0-2	.000	2-2	1.000	0	1	1	2.5	0	2	1	0	0	6	4.5
at Gonzaga	02/05/2022		02:51	1-2	.500	0-1	.000	0-0	.000	2	1	3	2.5	1	0	1	0	0	2	4.4
Pepperdine	02/10/2022		13:38	2-4	.500	0-0	.000	1-2	.500	1	3	4	2.6	3	2	0	2	0	5	4.4
Loyola Marymount	02/17/2022		07:11	3-5	.600	0-1	.000	0-0	.000	0	2	2	2.6	1	0	0	1	0	6	4.5
Gonzaga	02/19/2022		01:00	0-1	.000	0-1	.000	0-0	.000	0	0	0	2.4	0	0	0	0	0	0	4.3
at Santa Clara	02/24/2022		08:09	5-6	.833	2-3	.667	1-1	1.000	1	0	1	2.4	0	1	0	0	0	13	4.7
at Pacific	02/26/2022		15:19	1-5	.200	0-4	.000	2-2	1.000	0	1	1	2.3	2	0	1	1	0	4	4.7
Totals		0	220:45	43-87	.494	8-32	.250	13-16	.813	20	33	53	2.3	37	13	21	17	5	107	4.7

Games Played	Minutes/ game	Points/ game	FG Pct	3FG Pct	FT Pct	Rebounds/ game	Assists/ game	Turnovers/ game	Assist/Turnover ratio	Steals/ game	Blocks/ game
23	9.6	4.7	49.4	25.0	81.3	2.3	0.6	0.9	0.6	0.2	0.7

WOMEN'S BASKETBALL RETURNING PLAYERS - 18

30 | KATE VORWALLER | G | 5-9 | FR. | SALT LAKE CITY, UT | SKYLINE HS

PERSONAL

- Parents are John and Tricia Vorwaller
- Has an older brother, a younger brother and a younger sister

2021-22

- Played in 16 games in 2021-22Season-high 9 minutes at Loyola Marymount
- Scored a career-best 5 points at Loyola Marymount
- Career-best three rebounds against Boise State
- Career-best three assists against Pepperdine



2021-	22 SEASON HIGHS
PTS	5, at LMU 1/15/22
REB	3, Boise State 11/23/21
AST	3, Pepperdine 2/10/22
STL	1, three times
BLK	-
FGM	2, at LMU 1/15/22
FGA	5, Pacific 1/8/22
3PM	1, Lipscomb 11/9/21
3PA	2, Pacific 1/8/22
FTM	1, three times
FTA	2, three times

CAR	EER HIGHS
PTS	5, at LMU 1/15/22
REB	3, Boise State 11/23/21
AST	3, Pepperdine 2/10/22
STL	1, three times
BLK	
FGM	2, at LMU 1/15/22
FGA	5, Pacific 1/8/22
3PM	1, twice
3PA	2, Pacific 1/8/22
FTM	1, three times
FTA	2, four times

MISCELLANE	OUS	
	2021-22	Career
Double-Figure PTS		
20-plus Pts		
Double-Doubles		
3-plus AST		
3-plus STL		
3-plus 3-point FG		
Scoring Leader		
Rebound Leader		
Assist Leader		
Blocks Leader		

2021-22 STATS

Ħ	Jυ	V	'KV	VAI	LE	ĸ,	Νđ	LE
25								

		Total		3-Point	ers	Free th	rows	1 1 1												
Opponent	Date	GS	MIN	FG-FGA	PCT	3FG-3FGA	PCT	FT-FTA	PCT	OFF	DEF	TOT	AVG	PF	A	TO	BLK	STL	PTS	AVG
Lipscomb	11/09/2021		03:57	1-3	.333	1-1	1.000	0-0	.000	0	1	1	1.0	0	0	0	0	0	3	3.0
Arizona St.	11/17/2021		00:42	0-0	.000	0-0	.000	0-0	.000	0	0	0	0.5	0	0	0	0	0	0	1.5
Boise St.	11/20/2021		06:43	1-1	1.000	0-0	.000	1-2	.500	1	2	3	1.3	0	2	0	0	1	3	2.0
Utah St.	11/23/2021		02:45	0-0	.000	0-0	.000	0-0	.000	1	1	2	1.5	0	1	1	0	0	0	1.5
at Montana St.	12/21/2021		05:51	0-0	.000	0-0	.000	0-0	.000	1	0	1	1.4	0	0	1	0	0	0	1.2
at San Francisco	01/06/2022		05:27	0-1	.000	0-1	.000	0-0	.000	0	1	1	1.3	0	0	1	0	0	0	1.0
Pacific	01/08/2022		05:22	0-5	.000	0-2	.000	0-0	.000	1	0	1	1.3	2	0	0	0	0	0	0.9
Saint Mary's (CA)	01/13/2022		07:03	1-2	.500	0-0	.000	0-0	.000	0	0	0	1.1	0	0	0	0	1	2	1.0
at Loyola Marymount	01/15/2022		09:01	2-3	.667	0-0	.000	1-2	.500	0	0	0	1.0	0	0	0	0	1	5	1.4
San Diego	01/24/2022		02:29	0-1	.000	0-0	.000	0-0	.000	0	0	0	0.9	0	0	0	0	0	0	1.3
Santa Clara	01/27/2022		06:15	1-3	.333	0-1	.000	0-0	.000	0	1	1	0.9	0	1	0	0	0	2	1.4
San Francisco	01/29/2022		02:18	0-1	.000	0-1	.000	0-0	.000	0	0	0	8.0	0	0	0	0	0	0	1.3
Pepperdine	02/10/2022		05:19	0-1	.000	0-0	.000	1-2	.500	0	1	1	8.0	0	3	0	0	0	1	1.2
Loyola Marymount	02/17/2022		02:36	0-0	.000	0-0	.000	0-0	.000	0	0	0	8.0	0	1	0	0	0	0	1.1
at Santa Clara	02/24/2022		01:57	0-0	.000	0-0	.000	0-0	.000	0	0	0	0.7	2	0	0	0	1	0	1.1
at Pacific	02/26/2022		08:23	1-2	.500	1-1	1.000	0-0	.000	0	1	1	8.0	1	0	0	0	0	3	1.2
Totals		0	76:08	7-23	.304	2-7	.286	3-6	.500	4	8	12	8.0	5	8	3	0	4	19	1.2

Games Played	Minutes/ game	Points/ game	FG Pct	3FG Pct	FT Pct	Rebounds/ game	Assists/ game	Turnovers/ game	Assist/Turnover ratio	Steals/ game	Blocks/ game
16	4.8	1.2	30.4	28.6	50.0	0.8	0.5	0.2	2.7	0.3	0.0

WOMEN'S BASKETBALL ADDITIONAL PLAYERS - 19

1 | AMANDA BARCELLO | G | 5-11 | FR. | CHANDLER, AZ | SETON CATHOLIC HS

PERSONAL

- Parents are Edward and Shelli Barcello
- · Sister of BYU guard Alex Barcello
- · Two other sisters played college basketball

BEFORE BYU

- Prepped at Seton Catholic Prep
- Averaged 9.8 points per game, 8.1 rebounds, 3.1 steals and 2.5 assists
- Helped Seton Catholic to a 4A state title
- No. 15 in The Republic's Elite 50 girls basketball 2020-21 preseason player rankings

21 | HEATHER HAMSON | F | 6-3 | FR. | LINDON, UT | PLEASANT GROVE HS PERSONAL

- · Parents are David and Tresa
- Mother, Tresa Spaulding Hamson, played basketball at BYU along with sisters Jennifer and current teammate Sara
- Majoring in athletic training

BEFORE BYU

- An all-state selection in 2021 at Pleasant Grove High School
- · Academic All-State selection
- · Also earned all-state in volleyball
- Led Pleasant Grove to a volleyball state championship

32 | SIGNE GLANTZ | F | 6-1 | JR. | OSTERSUND, SWEDEN | LULEA GYMNASIE SKOLA PERSONAL

- Born in Ostersund, Sweden
- · Parents are Katarina Paulsson and Peter Glantz
- Father played professional basketball for highest league in Sweden
- Youngest of four sisters
- · Next youngest sister played basketball at Salt Lake Community College and now plays at Southeastern University in Florida
- Undeclared Major

2020-21

- Played in five games while battling through injury
- Tallied three assists, two rebounds and a steal on the season

33 | AMBER KARTCHNER | F | 5-9 | FR. | LOGAN, UT | LOGAN HS PERSONAL

- · Parents are Debbie and Whitney Kartchner
- · Attended Logan High School
- · Also plays guitar

BEFORE BYU

- Named 4A MVP as a senior at Logan High School
- · Also named defensive MVP, Region MVP, Herald Journal Player of the Year
- · Led Logan to a regional championship and state runner-up finish as a senior
- First team all-state selection every year of high school
- Also won Region MVP and Herald Journal Player of the Year as a freshman and sophomore at Logan
- · Also participated in track and field in high school, holding the school record in the long jump

34 | KYRA BECKMAN | F | 6-2 | FR. | SNOHOMISH, WA | SNOHOMISH HS PERSONAL

- Born in Seattle, Washington
- Parents are Kristin and Lance Beckman
- Has one sister and two brothers
- Both parents played basketball
- Sister currently plays for Northwest Blazers

2020-21

- Played in 15 games, averaging 1.3 rebounds and 0.8 points per contest
- Posted season-highs in points (4) and rebounds (5) versus San Francisco on Dec. 28
- Tallied a total of 12 points, 20 rebounds, two assists and a steal on the season

42 | KAYLA BELLES-LEE | F | 6-3 | JR. | ITHACA, MI | MICHIGAN STATE

PERSONAL

- Born in Michigan
- She's married to Kolby Lee, former member of BYU's men's basketball team
- Parents are Douglas and Shannon Belles
- · Oldest of six brothers and sisters
- · Majoring in family studies

2020-21

- Played in eight games, averaging 1.3 points and 0.6 rebounds per contest
- Posted season-highs in points (6) and rebounds (2) versus San Francisco in the semifinals of the WCC Tournament
- Recorded a total of 10 points, five rebounds, one block and one assist on the season













WOMEN'S BASKETBALL TV ROSTER - 19



1 AMANDA BARCELLO



2 SHAYLEE GONZALES



3 NANI FALATEA



4 ARIELLE MACKEY-WILLIAMS



5 MARIA ALBIERO



10 TEGAN GRAHAM



11 KAYLEE SMILER



12 LAUREN GUSTIN



13 PAISLEY HARDING



20 DEVRY MILLETT



21 HEATHER HAMSON



22 SARA HAMSON



24 ROSE BUBAKAR



25 EMMA CALVERT



30 KATE VORWALLER



32 SIGNE GLANTZ



33 AMBER KARTCHNER



34 KYRA BECKMAN



42 KAYLA BELLES-LEE



HEAD COACH JEFF JUDKINS



2021-22 BYU Women's Basketball **Season/Career Statistics** All games

Page 1/1 **as of Feb 27, 2022**

Summary	S	ur	nr	na	ırv
---------	---	----	----	----	-----

				Seaso	n Stat	istics					Career Statistics									
Player	GP-GS	MIN/G	FG%	3FG%	FT%	R/G	A/G	STL	BLK	PTS/G	GP-GS	MIN/G	FG%	3FG%	FT%	R/G	A/G	STL	BLK	PTS/G
ALBIERO, Maria	27-27	27.1	.406	.333	.714	2.1	3.7	35	1	4.7	143-88	21.8	.351	.300	.737	2.0	2.4	99	2	4.1
BUBAKAR, Rose	18-0	6.6	.341	.235	.500	1.6	0.2	3	2	2.2	18-0	6.6	.341	.235	.500	1.6	0.2	3	2	2.2
CALVERT, Emma	23-0	9.6	.494	.250	.813	2.3	0.6	5	17	4.7	23-0	9.6	.494	.250	.813	2.3	0.6	5	17	4.7
FALATEA, Nani	26-0	11.3	.477	.525	.667	1.4	0.9	18	3	3.3	26-0	11.3	.477	.525	.667	1.4	0.9	18	3	3.3
GONZALES, Shaylee	27-27	30.8	.512	.241	.844	5.7	4.4	64	7	18.7	85-78	33.4	.469	.311	.772	5.5	4.0	186	22	17.8
GRAHAM, Tegan	27-27	28.5	.428	.400	.818	2.8	4.8	40	18	10.1	52-28	26.8	.460	.425	.765	2.8	3.5	60	31	9.3
GUSTIN, Lauren	26-26	28.4	.528	.000	.466	11.7	1.0	35	7	11.2	50-50	30.5	.501	.000	.582	12.1	1.5	58	13	11.3
HAMSON, Sara	27-1	14.5	.714	.000	.625	3.5	0.5	15	70	4.8	138-83	20.9	.579	.000	.546	5.8	0.6	87	468	5.4
HARDING, Paisley	27-27	29.6	.472	.333	.820	3.1	2.6	45	3	17.2	143-113	29.7	.423	.354	.767	3.3	2.6	174	23	13.2
MACKEY-WILLIAMS, Arielle	20-0	7.7	.306	.238	1.000	0.9	0.9	4	0	2.2	20-0	7.7	.306	.238	1.000	0.9	0.9	4	0	2.2
MILLETT, Devry	13-0	3.9	.167	.167	.000	0.5	0.2	2	0	0.4	24-0	3.1	.190	.182	.000	0.3	0.1	3	0	0.4
SMILER, Kaylee	19-0	13.1	.372	.310	.750	1.3	1.1	9	3	2.5	70-0	12.7	.386	.370	.688	1.3	1.0	32	13	2.4
VORWALLER, Kate	16-0	4.8	.304	.286	.500	0.8	0.5	4	0	1.2	20-0	4.1	.346	.375	.375	0.6	0.4	5	0	1.2

			Seas	on Sta	itistics						Care	er Sta	tistics			
Player	FG-FGA	FG%	3FG-3FGA	3FG%	FT-FTA	FT%	PTS	PTS/G	FG-FGA	FG%	3FG-3FGA	3FG%	FT-FTA	FT%	PTS	PTS/G
ALBIERO, Maria	52-128	.406	18-54	.333	5-7	.714	127	4.7	218-621	.351	81-270	.300	73-99	.737	590	4.1
BUBAKAR, Rose	14-41	.341	4-17	.235	7-14	.500	39	2.2	14-41	.341	4-17	.235	7-14	.500	39	2.2
CALVERT, Emma	43-87	.494	8-32	.250	13-16	.813	107	4.7	43-87	.494	8-32	.250	13-16	.813	107	4.7
FALATEA, Nani	31-65	.477	21-40	.525	4-6	.667	87	3.3	31-65	.477	21-40	.525	4-6	.667	87	3.3
GONZALES, Shaylee	191-373	.512	21-87	.241	103-122	.844	506	18.7	562-1198	.469	113-363	.311	274-355	.772	1511	17.8
GRAHAM, Tegan	95-222	.428	66-165	.400	18-22	.818	274	10.1	173-376	.460	110-259	.425	26-34	.765	482	9.3
GUSTIN, Lauren	132-250	.528	0-0	.000	27-58	.466	291	11.2	246-491	.501	0-3	.000	71-122	.582	563	11.3
HAMSON, Sara	60-84	.714	0-1	.000	10-16	.625	130	4.8	332-573	.579	0-2	.000	83-152	.546	747	5.4
HARDING, Paisley	169-358	.472	44-132	.333	82-100	.820	464	17.2	650-1535	.423	214-604	.354	375-489	.767	1889	13.2
MACKEY-WILLIAMS, Arielle	15-49	.306	5-21	.238	8-8	1.000	43	2.2	15-49	.306	5-21	.238	8-8	1.000	43	2.2
MILLETT, Devry	2-12	.167	1-6	.167	0-0	.000	5	0.4	4-21	.190	2-11	.182	0-0	.000	10	0.4
SMILER, Kaylee	16-43	.372	9-29	.310	6-8	.750	47	2.5	59-153	.386	40-108	.370	11-16	.688	169	2.4
VORWALLER, Kate	7-23	.304	2-7	.286	3-6	.500	19	1.2	9-26	.346	3-8	.375	3-8	.375	24	1.2

			S	eason S	tatistic	:S					C	areer S	tatistic	S		
Player	O-REB	D-REB	TOTAL	PF	FO	Α	то	A/TO	O-REB	D-REB	TOTAL	PF	FO	Α	TO	A/TO
ALBIERO, Maria	9	47	56	41	0	100	35	2.9	33	253	286	164	2	342	189	1.8
BUBAKAR, Rose	10	18	28	6	0	4	4	1.0	10	18	28	6	0	4	4	1.0
CALVERT, Emma	20	33	53	37	1	13	21	0.6	20	33	53	37	1	13	21	0.6
FALATEA, Nani	3	34	37	32	0	24	20	1.2	3	34	37	32	0	24	20	1.2
GONZALES, Shaylee	52	101	153	47	0	120	68	1.8	157	314	471	146	0	344	234	1.5
GRAHAM, Tegan	15	60	75	53	0	130	48	2.7	28	120	148	114	3	183	82	2.2
GUSTIN, Lauren	115	189	304	53	1	25	34	0.7	200	407	607	106	2	73	88	8.0
HAMSON, Sara	27	68	95	63	1	13	27	0.5	255	550	805	349	8	79	175	0.5
HARDING, Paisley	26	59	85	59	0	69	55	1.3	116	352	468	348	6	375	312	1.2
MACKEY-WILLIAMS, Arielle	6	12	18	14	0	18	16	1.1	6	12	18	14	0	18	16	1.1
MILLETT, Devry	1	5	6	2	0	3	3	1.0	1	5	6	4	0	3	8	0.4
SMILER, Kaylee	5	20	25	20	0	21	7	3.0	17	76	93	73	0	67	40	1.7
VORWALLER, Kate	4	8	12	5	0	8	3	2.7	4	8	12	7	0	8	4	2.0





2021-22 BYU Women's Basketball Season Box Score All games

Page 1/1 **as of Feb 27, 2022**

Game Records

Record	Overall	Home	Away	Neutral
ALL GAMES	25-2	14-0	9-2	2-0
CONFERENCE	15-1	8-0	7-1	0-0
NON-CONFERENCE	10-1	6-0	2-1	2-0

Team Box Score

					Total		3-Poir	nt	F-Thre	ow		Reb	ounds									
No.	Player	GP-GS	MIN	AVG	FG-FGA	FG%	3FG-3FGA	3FG%	FT-FTA	FT%	OFF	DEF	тот	AVG	PF	DQ	Α	то	BLK	STL	PTS	AVG
2	GONZALES, Shaylee	27-27	831:39	30.8	191-373	.512	21-87	.241	103-122	.844	52	101	153	5.7	47	0	120	68	7	64	506	18.7
13	HARDING, Paisley	27-27	800:15	29.6	169-358	.472	44-132	.333	82-100	.820	26	59	85	3.1	59	0	69	55	3	45	464	17.2
12	GUSTIN, Lauren	26-26	737:41	28.4	132-250	.528	0-0	.000	27-58	.466	115	189	304	11.7	53	1	25	34	7	35	291	11.2
10	GRAHAM, Tegan	27-27	770:39	28.5	95-222	.428	66-165	.400	18-22	.818	15	60	75	2.8	53	0	130	48	18	40	274	10.1
22	HAMSON, Sara	27-1	391:59	14.5	60-84	.714	0-1	.000	10-16	.625	27	68	95	3.5	63	1	13	27	70	15	130	4.8
5	ALBIERO, Maria	27-27	730:35	27.1	52-128	.406	18-54	.333	5-7	.714	9	47	56	2.1	41	0	100	35	1	35	127	4.7
25	CALVERT, Emma	23-0	220:45	9.6	43-87	.494	8-32	.250	13-16	.813	20	33	53	2.3	37	1	13	21	17	5	107	4.7
3	FALATEA, Nani	26-0	293:13	11.3	31-65	.477	21-40	.525	4-6	.667	3	34	37	1.4	32	0	24	20	3	18	87	3.3
11	SMILER, Kaylee	19-0	248:36	13.1	16-43	.372	9-29	.310	6-8	.750	5	20	25	1.3	20	0	21	7	3	9	47	2.5
24	BUBAKAR, Rose	18-0	118:22	6.6	14-41	.341	4-17	.235	7-14	.500	10	18	28	1.6	6	0	4	4	2	3	39	2.2
4	MACKEY-WILLIAMS, Arielle	20-0	154:15	7.7	15-49	.306	5-21	.238	8-8	1.000	6	12	18	0.9	14	0	18	16	0	4	43	2.2
30	VORWALLER, Kate	16-0	76:08	4.8	7-23	.304	2-7	.286	3-6	.500	4	8	12	0.8	5	0	8	3	0	4	19	1.2
20	MILLETT, Devry	13-0	50:52	3.9	2-12	.167	1-6	.167	0-0	.000	1	5	6	0.5	2	0	3	3	0	2	5	0.4
Tea	im										55	67	122					13				
Tot	tal	27	5425		827-1735	.477	199-591	.337	286-383	.747	348	721	1069	39.6	432	3	548	354	131	279	2139	79.2
Op	ponents	27	5425		553-1548	.357	173-565	.306	287-420	.683	329	600	929	34.4	418	3	328	505	56	178	1566	58.0

Score by Periods

Team	1st	2nd	3rd	4th	ОТ	ТОТ
BYU	552	524	580	475	8	2139
Opponents	368	386	362	434	16	1566



2021-22 BYU Women's Basketball Overall Team Statistics All games

Team Statistics

	ВҮИ	OPP
Scoring	2139	1566
Points per game	79.2	58.0
Scoring margin	+21.2	-
Field goals-att	827-1735	553-1548
Field goal pct	.477	.357
3 point fg-att	199-591	173-565
3-point FG pct	.337	.306
3-pt FG made per game	7.4	6.4
Free throws-att	286-383	287-420
Free throw pct	.747	.683
F-Throws made per game	10.6	10.6
Rebounds	1069	929
Rebounds per game	39.6	34.4
Rebounding margin	+5.2	-
Assists	548	328
Assists per game	20.3	12.1
Turnovers	354	505
Turnovers per game	13.1	18.7
Turnover margin	+5.6	-
Assist/turnover ratio	1.5	0.6
Steals	279	178
Steals per game	10.3	6.6
Blocks	131	56
Blocks per game	4.9	2.1
Winning streak	7	-
Home win streak	14	-
Attendance	24852	14438
Home games-Avg/Game	14-1775	11-1313
Neutral site-Avg/Game	-	2-364

Score by Periods

Team	1st	2nd	3rd	4th	ОТ	ТОТ
BYU	552	524	580	475	8	2139
Opponents	368	386	362	434	16	1566



2021-22 BYU Women's Basketball Season Schedule/Results & Leaders All games

Game Records

Record	Overall	Home	Away	Neutral
ALL GAMES	25-2	14-0	9-2	2-0
CONFERENCE	15-1	8-0	7-1	0-0
NON-CONFERENCE	10-1	6-0	2-1	2-0

Team Results

_	I					
Date	Opponent		Score		High Points	High Rebounds
11/09/2021	Lipscomb	W	81-58	468	(18) GRAHAM, Tegan	(13) GUSTIN, Lauren
11/13/2021	Fresno St.	W	80-64	1152	(22) HARDING, Paisley	(13) GUSTIN, Lauren
					(22) GONZALES, Shaylee	
11/17/2021	Arizona St.	W	55-44	3700	(25) HARDING, Paisley	(16) GUSTIN, Lauren
11/20/2021	Boise St.	W	84-40	1278	(14) GONZALES, Shaylee	(12) GUSTIN, Lauren
					(14) FALATEA, Nani	
11/23/2021	Utah St.	W	101-74	756	(24) GONZALES, Shaylee	(7) GONZALES, Shaylee
11/25/2021	vs Florida St.	W	61-54	340	(24) GONZALES, Shaylee	(11) GUSTIN, Lauren
11/27/2021	vs West Virginia	W	58-57	387	(20) GONZALES, Shaylee	(8) GUSTIN, Lauren
12/04/2021	at Utah	W	85-80	3218	(33) HARDING, Paisley	(6) GRAHAM, Tegan
12/10/2021	at Oklahoma	Lot	91-99	1527	(30) GRAHAM, Tegan	(21) GUSTIN, Lauren
12/18/2021	Washington St.	W	71-53	1483	(20) HARDING, Paisley	(13) GUSTIN, Lauren
12/21/2021	at Montana St.	W	89-67	1362	(21) GONZALES, Shaylee	(18) GUSTIN, Lauren
01/06/2022	at San Francisco	W	76-64	171	(19) HARDING, Paisley	(14) GUSTIN, Lauren
01/08/2022	Pacific	W	94-68	1425	(22) GONZALES, Shaylee	(14) GUSTIN, Lauren
01/13/2022	Saint Mary's (CA)	W	78-36	1243	(18) HARDING, Paisley	(12) GUSTIN, Lauren
01/15/2022	at Loyola Marymount	W	77-37	354	(19) GONZALES, Shaylee	(7) GUSTIN, Lauren
01/22/2022	at San Diego	W	74-63	279	(29) GONZALES, Shaylee	(10) GUSTIN, Lauren
01/24/2022	San Diego	W	70-48	870	(20) GONZALES, Shaylee	(13) GUSTIN, Lauren
01/27/2022	Santa Clara	W	76-44	981	(16) GRAHAM, Tegan	(11) GUSTIN, Lauren
01/29/2022	San Francisco	W	99-58	1648	(30) HARDING, Paisley	(14) GUSTIN, Lauren
02/03/2022	at Portland	L	64-75	533	(16) GONZALES, Shaylee	(8) GUSTIN, Lauren
02/05/2022	at Gonzaga	W	62-50	5503	(22) HARDING, Paisley	(10) GUSTIN, Lauren
02/10/2022	Pepperdine	W	104-53	1635	(22) HARDING, Paisley	(10) GUSTIN, Lauren
02/12/2022	at Saint Mary's (CA)	W	84-69	498	(35) GONZALES, Shaylee	(11) GUSTIN, Lauren
02/17/2022	Loyola Marymount	W	77-54	1924	(19) GONZALES, Shaylee	(12) GUSTIN, Lauren
02/19/2022	Gonzaga	W	63-39	6289	(21) GONZALES, Shaylee	(13) GUSTIN, Lauren
02/24/2022	at Santa Clara	W	103-66	402	(28) HARDING, Paisley	(9) GONZALES, Shaylee
02/26/2022	at Pacific	W	82-52	591	(18) GONZALES, Shaylee	(13) GUSTIN, Lauren

Attendance Summary

	Games	Attend	Avg/Game
Home	14	24852	1775
Away	11	14438	1313
Neutral	2	727	364
Total	27	40017	1482





2021-22 BYU Women's Basketball Combined Team Statistics All games

Page 1/1 as of Feb 27, 2022

Game Records

Record	Overall	Home	Away	Neutral
ALL GAMES	25-2	14-0	9-2	2-0
CONFERENCE	15-1	8-0	7-1	0-0
NON-CONFERENCE	10-1	6-0	2-1	2-0

Score by Periods

4	Team	1st	2nd	3rd	4th	ОТ	тот
ł	BYU	552	524	580	475	8	2139
١	Opponents	368	386	362	434	16	1566

Team Box Score

No	Player				Total		3-Poi	nt	F-Thr	ow		Reb	ounds									
NO.	Player	GP-GS	MIN	AVG	FG-FGA	FG%	3FG-3FGA	3FG%	FT-FTA	FT%	OFF	DEF	TOT	AVG	PF	DQ	Α	то	BLK	STL	PTS	AVG
2	GONZALES, Shaylee	27-27	831:39	30.8	191-373	.512	21-87	.241	103-122	.844	52	101	153	5.7	47	0	120	68	7	64	506	18.7
13	HARDING, Paisley	27-27	800:15	29.6	169-358	.472	44-132	.333	82-100	.820	26	59	85	3.1	59	0	69	55	3	45	464	17.2
12	GUSTIN, Lauren	26-26	737:41	28.4	132-250	.528	0-0	.000	27-58	.466	115	189	304	11.7	53	1	25	34	7	35	291	11.2
10	GRAHAM, Tegan	27-27	770:39	28.5	95-222	.428	66-165	.400	18-22	.818	15	60	75	2.8	53	0	130	48	18	40	274	10.1
22	HAMSON, Sara	27-1	391:59	14.5	60-84	.714	0-1	.000	10-16	.625	27	68	95	3.5	63	1	13	27	70	15	130	4.8
5	ALBIERO, Maria	27-27	730:35	27.1	52-128	.406	18-54	.333	5-7	.714	9	47	56	2.1	41	0	100	35	1	35	127	4.7
25	CALVERT, Emma	23-0	220:45	9.6	43-87	.494	8-32	.250	13-16	.813	20	33	53	2.3	37	1	13	21	17	5	107	4.7
3	FALATEA, Nani	26-0	293:13	11.3	31-65	.477	21-40	.525	4-6	.667	3	34	37	1.4	32	0	24	20	3	18	87	3.3
11	SMILER, Kaylee	19-0	248:36	13.1	16-43	.372	9-29	.310	6-8	.750	5	20	25	1.3	20	0	21	7	3	9	47	2.5
24	BUBAKAR, Rose	18-0	118:22	6.6	14-41	.341	4-17	.235	7-14	.500	10	18	28	1.6	6	0	4	4	2	3	39	2.2
4	MACKEY-WILLIAMS, Arielle	20-0	154:15	7.7	15-49	.306	5-21	.238	8-8	1.000	6	12	18	0.9	14	0	18	16	0	4	43	2.2
30	VORWALLER, Kate	16-0	76:08	4.8	7-23	.304	2-7	.286	3-6	.500	4	8	12	0.8	5	0	8	3	0	4	19	1.2
20	MILLETT, Devry	13-0	50:52	3.9	2-12	.167	1-6	.167	0-0	.000	1	5	6	0.5	2	0	3	3	0	2	5	0.4
Tea	im										55	67	122					13				
Tot	tal	27	5425		827-1735	.477	199-591	.337	286-383	.747	348	721	1069	39.6	432	3	548	354	131	279	2139	79.2
Op	ponents	27	5425		553-1548	.357	173-565	.306	287-420	.683	329	600	929	34.4	418	3	328	505	56	178	1566	58.0

Team Statistics

	BYU	OPF
Scoring	2139	1566
Points per game	79.2	58.0
Scoring margin	+21.2	-
Field goals-att	827-1735	553-1548
Field goal pct	.477	.357
3 point fg-att	199-591	173-565
3-point FG pct	.337	.306
3-pt FG made per game	7.4	6.4
Free throws-att	286-383	287-420
Free throw pct	.747	.683
F-Throws made per game	10.6	10.6
Rebounds	1069	929
Rebounds per game	39.6	34.4
Rebounding margin	+5.2	-
Assists	548	328
Assists per game	20.3	12.1
Turnovers	354	505
Turnovers per game	13.1	18.7
Turnover margin	+5.6	-
Assist/turnover ratio	1.5	0.6
Steals	279	178
Steals per game	10.3	6.6
Blocks	131	56
Blocks per game	4.9	2.1
Winning streak	7	-
Home win streak	14	-
Attendance	24852	14438
Home games-Avg/Game	14-1775	11-1313
Neutral site-Avg/Game	-	2-364

Team Results

Date	Opponent		Score	Att
11/09/2021	Lipscomb	W	81-58	468
11/13/2021	Fresno St.	W	80-64	1152
11/17/2021	Arizona St.	W	55-44	3700
11/20/2021	Boise St.	W	84-40	1278
11/23/2021	Utah St.	W	101-74	756
11/25/2021	vs Florida St.	W	61-54	340
11/27/2021	vs West Virginia	W	58-57	387
12/04/2021	at Utah	W	85-80	3218
12/10/2021	at Oklahoma	Lot	91-99	1527
12/18/2021	Washington St.	W	71-53	1483
12/21/2021	at Montana St.	w	89-67	1362
01/06/2022	at San Francisco	W	76-64	171
01/08/2022	Pacific	w	94-68	1425
01/13/2022	Saint Mary's (CA)	W	78-36	1243
01/15/2022	at Loyola Marymount	W	77-37	354
01/22/2022	at San Diego	W	74-63	279
01/24/2022	San Diego	W	70-48	870
01/27/2022	Santa Clara	W	76-44	981
01/29/2022	San Francisco	W	99-58	1648
02/03/2022	at Portland	L	64-75	533
02/05/2022	at Gonzaga	W	62-50	5503
02/10/2022	Pepperdine	W	104-53	1635
02/12/2022	at Saint Mary's (CA)	W	84-69	498
02/17/2022	Loyola Marymount	W	77-54	1924
02/19/2022	Gonzaga	W	63-39	6289
02/24/2022	at Santa Clara	W	103-66	402
02/26/2022	at Pacific	W	82-52	591





2021-22 BYU Women's Basketball Team Game-by-Game All games

Page 1/1 **as of Feb 27, 2022**

				Total		3-Pointe	ers	Free th	rows		Reb	ounds								
Opponent	Date	Score		FG-FGA	PCT	3FG-3FGA	PCT	FT-FTA	PCT	OFF	DEF	TOT	AVG	PF	Α	то	BLK	STL	PTS	AVG
Lipscomb	11/09/2021	81-58	W	31-77	.403	13-37	.351	6-10	.600	19	36	55	55.0	15	21	11	4	6	81	81.0
Fresno St.	11/13/2021	80-64	W	32-72	.444	8-22	.364	8-9	.889	13	29	42	48.5	23	23	8	7	10	80	80.5
Arizona St.	11/17/2021	55-44	W	19-48	.396	4-11	.364	13-15	.867	8	31	39	45.3	12	11	16	5	6	55	72.0
Boise St.	11/20/2021	84-40	W	29-52	.558	8-17	.471	18-23	.783	9	27	36	43.0	22	19	12	6	10	84	75.0
Utah St.	11/23/2021	101-74	W	36-64	.563	11-28	.393	18-22	.818	14	28	42	42.8	17	29	14	10	11	101	80.2
vs Florida St.	11/25/2021	61-54	W	21-57	.368	5-20	.250	14-17	.824	13	23	36	41.7	17	9	18	3	14	61	77.0
vs West Virginia	11/27/2021	58-57	W	21-44	.477	7-18	.389	9-11	.818	6	20	26	39.4	16	13	23	6	11	58	74.3
at Utah	12/04/2021	85-80	W	36-61	.590	9-22	.409	4-8	.500	6	24	30	38.3	16	23	11	6	3	85	75.6
at Oklahoma	12/10/2021	91-99	Lot	36-88	.409	12-33	.364	7-12	.583	18	27	45	39.0	22	23	20	4	12	91	77.3
Washington St.	12/18/2021	71-53	W	28-62	.452	5-17	.294	10-13	.769	14	36	50	40.1	21	18	13	7	7	71	76.7
at Montana St.	12/21/2021	89-67	W	35-72	.486	8-25	.320	11-15	.733	16	29	45	40.5	11	23	9	3	10	89	77.8
at San Francisco	01/06/2022	76-64	W	31-68	.456	6-22	.273	8-15	.533	21	29	50	41.3	14	20	12	4	10	76	77.7
Pacific	01/08/2022	94-68	W	36-80	.450	12-32	.375	10-10	1.000	16	33	49	41.9	23	24	10	3	12	94	78.9
Saint Mary's (CA)	01/13/2022	78-36	W	32-81	.395	4-26	.154	10-15	.667	24	33	57	43.0	7	22	10	7	12	78	78.9
at Loyola Marymount	01/15/2022	77-37	W	32-56	.571	4-17	.235	9-14	.643	9	18	27	41.9	6	21	14	5	16	77	78.7
at San Diego	01/22/2022	74-63	W	29-52	.558	5-13	.385	11-19	.579	11	28	39	41.8	18	17	19	1	5	74	78.4
San Diego	01/24/2022	70-48	W	28-60	.467	7-19	.368	7-9	.778	14	25	39	41.6	16	18	22	4	11	70	77.9
Santa Clara	01/27/2022	76-44	W	29-63	.460	10-28	.357	8-8	1.000	9	26	35	41.2	17	21	10	6	16	76	77.8
San Francisco	01/29/2022	99-58	W	37-71	.521	13-27	.481	12-17	.706	13	35	48	41.6	11	26	6	6	9	99	78.9
at Portland	02/03/2022	64-75	L	25-57	.439	4-18	.222	10-10	1.000	8	17	25	40.8	22	14	20	2	10	64	78.2
at Gonzaga	02/05/2022	62-50	W	25-57	.439	2-19	.105	10-15	.667	15	26	41	40.8	15	12	13	6	8	62	77.4
Pepperdine	02/10/2022	104-53	W	40-64	.625	9-17	.529	15-18	.833	9	31	40	40.7	17	32	11	9	12	104	78.6
at Saint Mary's (CA)	02/12/2022	84-69	W	36-71	.507	5-20	.250	7-11	.636	10	16	26	40.1	14	19	10	1	14	84	78.9
Loyola Marymount	02/17/2022	77-54	W	32-70	.457	4-17	.235	9-13	.692	21	19	40	40.1	15	24	11	4	10	77	78.8
Gonzaga	02/19/2022	63-39	W	23-51	.451	6-17	.353	11-16	.688	11	24	35	39.9	17	20	10	4	10	63	78.2
at Santa Clara	02/24/2022	103-66	W	40-67	.597	11-23	.478	12-14	.857	10	21	31	39.5	16	28	8	3	11	103	79.1
at Pacific	02/26/2022	82-52	W	28-70	.400	7-26	.269	19-24	.792	11	30	41	39.6	12	18	13	5	13	82	79.2
Total		2139		827-1735	.477	199-591	.337	286-383	.747	348	721	1069	39.6	432	548	354	131	279	2139	79.2
Opponents		1566		553-1548	.357	173-565	.306	287-420	.683	329	600	929	34.4	418	328	505	56	178	1566	58.0

BYU Averages

Games Played	Points/ game	FG Pct	3FG Pct	FT Pct	Rebounds/ game	Assists/ game	Turnovers/ game	Assist/Turnover ratio	Steals/ game	Blocks/ game
27	79.2	47.7	33.7	74.7	39.6	20.3	13.1	1.5	10.3	4.9





Page 1/4 as of Feb 27, 2022

BYU - Game Highs

BYU - Game Higns			
POINTS	104		Pepperdine (02/10/2022)
	103		at Santa Clara (02/24/2022)
	101		Utah St. (11/23/2021)
	99		San Francisco (01/29/2022)
	94		Pacific (01/08/2022)
FIELD GOALS MADE	40		at Santa Clara (02/24/2022)
	40		Pepperdine (02/10/2022)
FIELD GOAL ATTEMPTS	88		at Oklahoma (12/10/2021)
	81		Saint Mary's (CA) (01/13/2022)
FIELD GOAL PERCENTAGE	.625	(40-64)	Pepperdine (02/10/2022)
	.597	(40-67)	at Santa Clara (02/24/2022)
3 PT FG MADE	13		San Francisco (01/29/2022)
	13		Lipscomb (11/09/2021)
3 PT FG ATTEMPTS	37		Lipscomb (11/09/2021)
	33		at Oklahoma (12/10/2021)
3 PT FG PERCENTAGE	.529	(9-17)	Pepperdine (02/10/2022)
	.481	(13-27)	San Francisco (01/29/2022)
FREE THROWS MADE	19		at Pacific (02/26/2022)
	18		Utah St. (11/23/2021)
	18		Boise St. (11/20/2021)
FREE THROW ATTEMPTS	24		at Pacific (02/26/2022)
	23		Boise St. (11/20/2021)
FREE THROW PERCENTAGE	1.000	(10-10)	at Portland (02/03/2022)
	1.000	/	Pacific (01/08/2022)
	1.000	(8-8)	Santa Clara (01/27/2022)
REBOUNDS	57		Saint Mary's (CA) (01/13/2022)
	55		Lipscomb (11/09/2021)
ASSISTS	32		Pepperdine (02/10/2022)
	29		Utah St. (11/23/2021)
STEALS	16		Santa Clara (01/27/2022)
	16		at Loyola Marymount (01/15/2022)
BLOCKED SHOTS	10		Utah St. (11/23/2021)
	9		Pepperdine (02/10/2022)
TURNOVERS	23		vs West Virginia (N) (11/27/2021)
	22		San Diego (01/24/2022)
FOULS	23		Pacific (01/08/2022)
	23		Fresno St. (11/13/2021)





Page 2/4 as of Feb 27, 2022

Opponent - Game Highs

POINTS 99 at Oklahoma (12/10/2021) at Utah (12/04/2021) at Portland (02/03/2022) Utah St. (11/23/2021) at Saint Mary's (CA) (02/12/2022) FIELD GOALS MADE 31 at Oklahoma (12/10/2021) at Utah (12/04/2021) at Utah (12/04/2021) FIELD GOAL ATTEMPTS 73 at Oklahoma (12/10/2021) at Montana St. (12/21/2021) FIELD GOAL PERCENTAGE 540 (27-50) at Portland (02/03/2022) 531 (26-49) at Saint Mary's (CA) (02/12/2022) 3 PT FG MADE 13 at Oklahoma (12/10/2021) 14 Washington St. (12/18/2021) at Oklahoma (12/10/2021)
75
T4
Tield Goals Made
FIELD GOALS MADE 31 at Oklahoma (12/10/2021) 29 at Utah (12/04/2021) FIELD GOAL ATTEMPTS 73 at Oklahoma (12/10/2021) 71 at Montana St. (12/21/2021) FIELD GOAL PERCENTAGE .540 (27-50) at Portland (02/03/2022) .531 (26-49) at Saint Mary's (CA) (02/12/2022) 3 PT FG MADE 13 Washington St. (12/18/2021) 13 at Oklahoma (12/10/2021)
29 at Utah (12/04/2021) FIELD GOAL ATTEMPTS
FIELD GOAL ATTEMPTS 73 at Oklahoma (12/10/2021) 71 at Montana St. (12/21/2021) FIELD GOAL PERCENTAGE .540 (27-50) at Portland (02/03/2022) .531 (26-49) at Saint Mary's (CA) (02/12/2022) 3 PT FG MADE 13 Washington St. (12/18/2021) 13 at Oklahoma (12/10/2021)
71 at Montana St. (12/21/2021) FIELD GOAL PERCENTAGE .540 (27-50) at Portland (02/03/2022) at Saint Mary's (CA) (02/12/2022) 3 PT FG MADE 13 Washington St. (12/18/2021) at Oklahoma (12/10/2021)
FIELD GOAL PERCENTAGE .540 (27-50) at Portland (02/03/2022) .531 (26-49) at Saint Mary's (CA) (02/12/2022) 3 PT FG MADE 13 Washington St. (12/18/2021) 13 dt Oklahoma (12/10/2021)
.531 (26-49) at Saint Mary's (CA) (02/12/2022) 3 PT FG MADE 13 Washington St. (12/18/2021) 13 ot Oklahoma (12/10/2021)
3 PT FG MADE 13 Washington St. (12/18/2021) 13 at Oklahoma (12/10/2021)
13 at Oklahoma (12/10/2021)
3 PT FC ATTEMPTS
3 PT FG ATTEMPTS 35 at Utah (12/04/2021)
32 Utah St. (11/23/2021)
3 PT FG PERCENTAGE .448 (13-29) at Oklahoma (12/10/2021)
.419 (13-31) Washington St. (12/18/2021)
FREE THROWS MADE 24 at Oklahoma (12/10/2021)
21 Fresno St. (11/13/2021)
FREE THROW ATTEMPTS 32 at Oklahoma (12/10/2021)
28 Boise St. (11/20/2021)
FREE THROW PERCENTAGE 1.000 (9-9) at Santa Clara (02/24/2022)
1.000 (2-2) at Loyola Marymount (01/15/2022)
REBOUNDS 56 at Oklahoma (12/10/2021)
40 at Montana St. (12/21/2021)
40 vs Florida St. (N) (11/25/2021)
ASSISTS 20 at Portland (02/03/2022)
19 at Oklahoma (12/10/2021)
STEALS 16 San Diego (01/24/2022)
13 at Portland (02/03/2022)
13 at San Diego (01/22/2022)
BLOCKED SHOTS 5 at Oklahoma (12/10/2021)
5 Lipscomb (11/09/2021)
TURNOVERS 31 at Loyola Marymount (01/15/2022)
28 at Saint Mary's (CA) (02/12/2022)
FOULS 22 at Pacific (02/26/2022)
21 Boise St. (11/20/2021)





Page 3/4 as of Feb 27, 2022

BYU - Game Lows

POINTS	55		Arizona St. (11/17/2021)
i	:		Arizona St. (11/17/2021)
	58		vs West Virginia (N) (11/27/2021)
	61		vs Florida St. (N) (11/25/2021)
	62		at Gonzaga (02/05/2022)
	63		Gonzaga (02/19/2022)
IELD GOALS MADE	19		Arizona St. (11/17/2021)
	21		vs West Virginia (N) (11/27/2021)
	21		vs Florida St. (N) (11/25/2021)
IELD GOAL ATTEMPTS	44		vs West Virginia (N) (11/27/2021)
	48		Arizona St. (11/17/2021)
IELD GOAL PERCENTAGE	.368	(21-57)	vs Florida St. (N) (11/25/2021)
	.395	(32-81)	Saint Mary's (CA) (01/13/2022)
PT FG MADE	2		at Gonzaga (02/05/2022)
	4		Loyola Marymount (02/17/2022)
	4		at Portland (02/03/2022)
	4		at Loyola Marymount (01/15/2022)
	4		Saint Mary's (CA) (01/13/2022)
	4		Arizona St. (11/17/2021)
PT FG ATTEMPTS	11		Arizona St. (11/17/2021)
	13		at San Diego (01/22/2022)
PT FG PERCENTAGE	.105	(2-19)	at Gonzaga (02/05/2022)
	.154	(4-26)	Saint Mary's (CA) (01/13/2022)
REE THROWS MADE	4		at Utah (12/04/2021)
	6		Lipscomb (11/09/2021)
REE THROW ATTEMPTS	8		Santa Clara (01/27/2022)
	8		at Utah (12/04/2021)
REE THROW PERCENTAGE	.500	(4-8)	at Utah (12/04/2021)
	.533	(8-15)	at San Francisco (01/06/2022)
REBOUNDS	25		at Portland (02/03/2022)
	26		at Saint Mary's (CA) (02/12/2022)
	26		vs West Virginia (N) (11/27/2021)
SSISTS	9		vs Florida St. (N) (11/25/2021)
	11		Arizona St. (11/17/2021)
TEALS	3		at Utah (12/04/2021)
	5		at San Diego (01/22/2022)
BLOCKED SHOTS	1		at Saint Mary's (CA) (02/12/2022)
	1		at San Diego (01/22/2022)
URNOVERS	6		San Francisco (01/29/2022)
	8		at Santa Clara (02/24/2022)
	8		Fresno St. (11/13/2021)
OULS	6		at Loyola Marymount (01/15/2022)
			Saint Mary's (CA) (01/13/2022)





Page 4/4 **as of Feb 27, 2022**

Opponent - Game Lows

Opponent - Game Lows			
POINTS	36		Saint Mary's (CA) (01/13/2022)
	37		at Loyola Marymount (01/15/2022)
	39		Gonzaga (02/19/2022)
	40		Boise St. (11/20/2021)
	44		Santa Clara (01/27/2022)
	44		Arizona St. (11/17/2021)
FIELD GOALS MADE	11		Boise St. (11/20/2021)
	13		Gonzaga (02/19/2022)
FIELD GOAL ATTEMPTS	43		Loyola Marymount (02/17/2022)
	48		Boise St. (11/20/2021)
FIELD GOAL PERCENTAGE	.229	(11-48)	
	.255	(13-51)	·
3 PT FG MADE	1	(,	San Diego (01/24/2022)
	1		Boise St. (11/20/2021)
3 PT FG ATTEMPTS	10		Boise St. (11/20/2021)
	12		at Portland (02/03/2022)
	12		San Diego (01/24/2022)
3 PT FG PERCENTAGE	.083	(1-12)	San Diego (01/24/2022)
3111 GT ENGENTAGE	.100	(1-10)	Boise St. (11/20/2021)
FREE THROWS MADE	2	(1 10)	at Loyola Marymount (01/15/2022)
TREE TIROWS MADE	3		Saint Mary's (CA) (01/13/2022)
FREE THROW ATTEMPTS	2		at Loyola Marymount (01/15/2022)
FREE INKOW ATTEMPTS	5		Saint Mary's (CA) (01/13/2022)
FREE THROW PERCENTAGE	.417	(5-12)	Arizona St. (11/17/2021)
FREE INKOW PERCENTAGE			
REBOUNDS	.455	(5-11)	San Diego (01/24/2022)
REBOUNDS	1		Loyola Marymount (02/17/2022)
	28 28		at Santa Clara (02/24/2022) Pepperdine (02/10/2022)
	28		
	1		at Portland (02/03/2022)
ACCICTO	28		at San Francisco (01/06/2022)
ASSISTS	5		at Pacific (02/26/2022)
	7		Boise St. (11/20/2021) Arizona St. (11/17/2021)
CTEALC	7		No. 1 and 1
STEALS	1		San Francisco (01/29/2022)
	3		Santa Clara (01/27/2022)
	3		Pacific (01/08/2022)
	3		Fresno St. (11/13/2021)
DI OCKED CHOTC	3		Lipscomb (11/09/2021)
BLOCKED SHOTS	0		Utah St. (11/23/2021)
	0		Fresno St. (11/13/2021)
TURNOVERS	11		at Utah (12/04/2021)
	12		at San Diego (01/22/2022)
	12		at San Francisco (01/06/2022)
FOULS	10		Fresno St. (11/13/2021)
	12		at Loyola Marymount (01/15/2022)
	12		Pacific (01/08/2022)
	12		at Utah (12/04/2021)
	12		Lipscomb (11/09/2021)





Page 1/4 as of Feb 27, 2022

BYU - Individual Game Highs

BYU - Individual Game Highs			
POINTS	35		Shaylee Gonzales at Saint Mary's (CA) (02/12/2022)
	33		Paisley Harding at Utah (12/04/2021)
	30		Paisley Harding vs San Francisco (01/29/2022)
	30		Tegan Graham at Oklahoma (12/10/2021)
	29		Shaylee Gonzales at San Diego (01/22/2022)
FIELD GOALS MADE	14		Shaylee Gonzales at Saint Mary's (CA) (02/12/2022)
	14		Paisley Harding at Utah (12/04/2021)
FIELD GOAL ATTEMPTS	23		Shaylee Gonzales at Saint Mary's (CA) (02/12/2022)
	21		Shaylee Gonzales at Oklahoma (12/10/2021)
	21		Shaylee Gonzales vs Fresno St. (11/13/2021)
FIELD GOAL PERCENTAGE (min 5 made)	1.000	(5-5)	Nani Falatea vs Boise St. (11/20/2021)
, ,	.889	(8-9)	Lauren Gustin vs Pepperdine (02/10/2022)
	.889	(8-9)	Lauren Gustin at San Francisco (01/06/2022)
3 PT FG MADE	10	(0.07	Tegan Graham at Oklahoma (12/10/2021)
5111611A52	5		Paisley Harding vs San Francisco (01/29/2022)
	5		Tegan Graham vs Pacific (01/08/2022)
3 PT FG ATTEMPTS	17		Tegan Graham at Oklahoma (12/10/2021)
J. I. CALLETT IS	10		Tegan Graham at Pacific (02/26/2022)
3 PT FG PERCENTAGE (min 2 made)	1.000	(4-4)	Nani Falatea vs Boise St. (11/20/2021)
3 FTT 0 FERCENTAGE (IIIII 2 IIIade)	1.000	(3-3)	Nani Falatea vs San Francisco (01/29/2022)
	1.000	(2-2)	Paisley Harding vs Pepperdine (02/10/2022)
	1.000	(2-2)	Maria Albiero vs San Diego (01/24/2022)
	1.000	(2-2)	Maria Albiero vs Florida St. (N) (11/25/2021)
FREE THROWS MADE	1.000	(2-2)	Shaylee Gonzales vs Florida St. (N) (11/25/2021)
FREE THROWS MADE	8		Shaylee Gonzales at Pacific (02/26/2022)
	8		Paisley Harding at Portland (02/03/2022)
EDEE TUDOW ATTEMPTS	 		
FREE THROW ATTEMPTS	11		Shaylee Gonzales vs Florida St. (N) (11/25/2021)
FREE TUROW PERCENTAGE (min 2 made)	9	(0, 0)	Paisley Harding vs Arizona St. (11/17/2021)
FREE THROW PERCENTAGE (min 3 made)	1.000	(8-8)	Shaylee Gonzales at Pacific (02/26/2022)
	1.000	(8-8)	Paisley Harding at Portland (02/03/2022)
	1.000	(7-7)	Shaylee Gonzales vs Wast Virginia (N) (11/27/2021)
	1 :	(6-6)	Shaylee Gonzales vs West Virginia (N) (11/27/2021)
	1.000	(5-5)	Shaylee Gonzales at Santa Clara (02/24/2022)
	1.000	(5-5)	Shaylee Gonzales at Saint Mary's (CA) (02/12/2022)
	1.000	(5-5)	Shaylee Gonzales vs Pacific (01/08/2022)
	1.000	(4-4)	Paisley Harding vs Pepperdine (02/10/2022)
	1.000	(4-4)	Shaylee Gonzales vs Pepperdine (02/10/2022)
	1.000	(4-4)	Paisley Harding at Gonzaga (02/05/2022)
	1.000	(4-4)	Arielle Mackey-Williams vs San Francisco (01/29/2022) Paisley Harding vs Santa Clara (01/27/2022)
	1.000	(4-4)	
	1.000	(4-4)	Paisley Harding vs Washington St. (12/18/2021)
	1.000	(4-4)	Shaylee Gonzales vs Arizona St. (11/17/2021) Paisley Harding at Santa Clara (02/24/2022)
	1.000	(3-3)	Shaylee Gonzales vs San Diego (01/24/2022)
	1.000	(3-3)	
	1.000	(3-3)	Paisley Harding vs Pacific (01/08/2022)
	1.000	(3-3)	Shaylee Gonzales vs Washington St. (12/18/2021)
	1.000	(3-3)	Paisley Harding vs Florida St. (N) (11/25/2021)
DEDOUNDS	1.000	(3-3)	Sara Hamson vs Boise St. (11/20/2021)
REBOUNDS	21		Lauren Gustin at Oklahoma (12/10/2021)
	18		Lauren Gustin at Montana St. (12/21/2021)
ASSISTS	13		Shaylee Gonzales vs Pepperdine (02/10/2022)
	9		Maria Albiero vs San Francisco (01/29/2022)
	9		Shaylee Gonzales vs Santa Clara (01/27/2022)





Page 2/4 as of Feb 27, 2022

BYU - Individual Game Highs

STEALS	7	Shaylee Gonzales at Saint Mary's (CA) (02/12/2022)
	5	Shaylee Gonzales vs Santa Clara (01/27/2022)
	5	Shaylee Gonzales at Loyola Marymount (01/15/2022)
	5	Maria Albiero at Oklahoma (12/10/2021)
	5	Shaylee Gonzales vs Florida St. (N) (11/25/2021)
	5	Tegan Graham vs Fresno St. (11/13/2021)
BLOCKED SHOTS	6	Sara Hamson vs Pepperdine (02/10/2022)
	5	Sara Hamson at Gonzaga (02/05/2022)
TURNOVERS	7	Tegan Graham vs West Virginia (N) (11/27/2021)
	6	Paisley Harding at Portland (02/03/2022)
	6	Shaylee Gonzales vs San Diego (01/24/2022)
	6	Tegan Graham at San Diego (01/22/2022)
	6	Paisley Harding at Oklahoma (12/10/2021)
	6	Shaylee Gonzales at Oklahoma (12/10/2021)
FOULS	5	Sara Hamson vs Santa Clara (01/27/2022)
	5	Lauren Gustin vs Washington St. (12/18/2021)
	5	Emma Calvert vs Boise St. (11/20/2021)





Page 3/4 as of Feb 27, 2022

Opponent - Individual Game Highs

Opponent - Individual Game Highs			
POINTS	29		Gianna Kneepkens at Utah (12/04/2021)
	25		Madi Williams at Oklahoma (12/10/2021)
	23		Alex Fowler at Portland (02/03/2022)
	23		Taylor Robertson at Oklahoma (12/10/2021)
	22		Jasmine Gayles at San Francisco (01/06/2022)
FIELD GOALS MADE	10		Lara Edmanson at Santa Clara (02/24/2022)
	9		Madi Williams at Oklahoma (12/10/2021)
	9		Gianna Kneepkens at Utah (12/04/2021)
FIELD GOAL ATTEMPTS	22		Madi Williams at Oklahoma (12/10/2021)
	18		Darian White at Montana St. (12/21/2021)
FIELD GOAL PERCENTAGE (min 5 made)	.889	(8-9)	Lucy Cochrane at Portland (02/03/2022)
	.750	(6-8)	Harsimran Kaur vs San Diego (01/24/2022)
	.750	(6-8)	Taylor Robertson at Oklahoma (12/10/2021)
3 PT FG MADE	6		Charlisse Leger-Walker vs Washington St. (12/18/2021)
	5		Kennedy Dickie vs San Francisco (01/29/2022)
	5		Blythe Pearson vs Lipscomb (11/09/2021)
3 PT FG ATTEMPTS	10		Charlisse Leger-Walker vs Washington St. (12/18/2021)
	10		Gianna Kneepkens at Utah (12/04/2021)
3 PT FG PERCENTAGE (min 2 made)	1.000	(2-2)	Nicole Rodriguez vs Loyola Marymount (02/17/2022)
	.667	(4-6)	Taylor Robertson at Oklahoma (12/10/2021)
	.667	(2-3)	Lindsey VanAllen at Santa Clara (02/24/2022)
	.667	(2-3)	Lana Hollingsworth at Santa Clara (02/24/2022)
	.667	(2-3)	Ariel Johnson vs Loyola Marymount (02/17/2022)
	.667	(2-3)	Katelynn Limardo at Montana St. (12/21/2021)
	.667	(2-3)	Ula Motuga vs Washington St. (12/18/2021)
	.667	(2-3)	Ana Llanusa at Oklahoma (12/10/2021)
	.667	(2-3)	Nevaeh Tot at Oklahoma (12/10/2021)
FREE THROWS MADE	8		Kelbie Washington at Oklahoma (12/10/2021)
	8		Wytalla Motta vs Fresno St. (11/13/2021)
FREE THROW ATTEMPTS	10		Kelbie Washington at Oklahoma (12/10/2021)
	10		Wytalla Motta vs Fresno St. (11/13/2021)
FREE THROW PERCENTAGE (min 3 made)	1.000	(7-7)	Ioanna Krimili vs San Francisco (01/29/2022)
	1.000	(7-7)	Taylor Robertson at Oklahoma (12/10/2021)
	1.000	(7-7)	Gianna Kneepkens at Utah (12/04/2021)
	1.000	(6-6)	Alex Fowler at Portland (02/03/2022)
	1.000	(6-6)	Emmie Harris vs Utah St. (11/23/2021)
	1.000	(4-4)	Jordan Cruz at Pacific (02/26/2022)
	1.000	(4-4)	Diamond Richardson at Pacific (02/26/2022)
	1.000	(4-4)	Lindsey VanAllen at Santa Clara (02/24/2022)
	1.000	(4-4)	Madeline Holland at Saint Mary's (CA) (02/12/2022)
	1 1 000 :	(4-4)	Madi Williams at Oklahoma (12/10/2021)
	1.000		
	1.000	(4-4)	Haley Cavinder vs Fresno St. (11/13/2021)
	1.000 1.000	(4-4) (3-3)	Anna Johnson at Santa Clara (02/24/2022)
	1.000 1.000 1.000	(4-4) (3-3) (3-3)	Anna Johnson at Santa Clara (02/24/2022) Sam Ashby vs Pacific (01/08/2022)
	1.000 1.000 1.000 1.000	(4-4) (3-3)	Anna Johnson at Santa Clara (02/24/2022) Sam Ashby vs Pacific (01/08/2022) Imani Lacy vs Fresno St. (11/13/2021)
REBOUNDS	1.000 1.000 1.000 1.000	(4-4) (3-3) (3-3)	Anna Johnson at Santa Clara (02/24/2022) Sam Ashby vs Pacific (01/08/2022) Imani Lacy vs Fresno St. (11/13/2021) Madi Williams at Oklahoma (12/10/2021)
	1.000 1.000 1.000 1.000 1.4 11	(4-4) (3-3) (3-3)	Anna Johnson at Santa Clara (02/24/2022) Sam Ashby vs Pacific (01/08/2022) Imani Lacy vs Fresno St. (11/13/2021) Madi Williams at Oklahoma (12/10/2021) Elizabeth Elliott vs Pacific (01/08/2022)
REBOUNDS ASSISTS	1.000 1.000 1.000 1.000 1.01 14 11	(4-4) (3-3) (3-3)	Anna Johnson at Santa Clara (02/24/2022) Sam Ashby vs Pacific (01/08/2022) Imani Lacy vs Fresno St. (11/13/2021) Madi Williams at Oklahoma (12/10/2021) Elizabeth Elliott vs Pacific (01/08/2022) Jessica McDowell-White at San Francisco (01/06/2022)
ASSISTS	1.000 1.000 1.000 1.000 1.000 14 11 10	(4-4) (3-3) (3-3)	Anna Johnson at Santa Clara (02/24/2022) Sam Ashby vs Pacific (01/08/2022) Imani Lacy vs Fresno St. (11/13/2021) Madi Williams at Oklahoma (12/10/2021) Elizabeth Elliott vs Pacific (01/08/2022) Jessica McDowell-White at San Francisco (01/06/2022) Haley Cavinder vs Fresno St. (11/13/2021)
	1.000 1.000 1.000 1.000 1.000 14 11 10 10	(4-4) (3-3) (3-3)	Anna Johnson at Santa Clara (02/24/2022) Sam Ashby vs Pacific (01/08/2022) Imani Lacy vs Fresno St. (11/13/2021) Madi Williams at Oklahoma (12/10/2021) Elizabeth Elliott vs Pacific (01/08/2022) Jessica McDowell-White at San Francisco (01/06/2022) Haley Cavinder vs Fresno St. (11/13/2021) Lucy Cochrane at Portland (02/03/2022)
ASSISTS	1.000 1.000 1.000 1.000 1.000 14 11 10 10	(4-4) (3-3) (3-3)	Anna Johnson at Santa Clara (02/24/2022) Sam Ashby vs Pacific (01/08/2022) Imani Lacy vs Fresno St. (11/13/2021) Madi Williams at Oklahoma (12/10/2021) Elizabeth Elliott vs Pacific (01/08/2022) Jessica McDowell-White at San Francisco (01/06/2022) Haley Cavinder vs Fresno St. (11/13/2021) Lucy Cochrane at Portland (02/03/2022) Liz Smith at Pacific (02/26/2022)
ASSISTS	1.000 1.000 1.000 1.000 1.000 14 11 10 10 5 4	(4-4) (3-3) (3-3)	Anna Johnson at Santa Clara (02/24/2022) Sam Ashby vs Pacific (01/08/2022) Imani Lacy vs Fresno St. (11/13/2021) Madi Williams at Oklahoma (12/10/2021) Elizabeth Elliott vs Pacific (01/08/2022) Jessica McDowell-White at San Francisco (01/06/2022) Haley Cavinder vs Fresno St. (11/13/2021) Lucy Cochrane at Portland (02/03/2022) Liz Smith at Pacific (02/26/2022) Taylor Robertson at Oklahoma (12/10/2021)
ASSISTS	1.000 1.000 1.000 1.000 1.000 14 11 10 10	(4-4) (3-3) (3-3)	Anna Johnson at Santa Clara (02/24/2022) Sam Ashby vs Pacific (01/08/2022) Imani Lacy vs Fresno St. (11/13/2021) Madi Williams at Oklahoma (12/10/2021) Elizabeth Elliott vs Pacific (01/08/2022) Jessica McDowell-White at San Francisco (01/06/2022) Haley Cavinder vs Fresno St. (11/13/2021) Lucy Cochrane at Portland (02/03/2022) Liz Smith at Pacific (02/26/2022)





Page 4/4 **as of Feb 27, 2022**

Opponent - Individual Game Highs

opponent - marviadar dame migns		
BLOCKED SHOTS	2	Melody Kempton vs Gonzaga (02/19/2022)
	2	Khari Clark vs Loyola Marymount (02/17/2022)
	2	Jayla Ruffus-Milner vs Pepperdine (02/10/2022)
	2	Lucy Cochrane at Portland (02/03/2022)
	2	Steph Gorman at San Diego (01/22/2022)
	2	Bella Murekatete vs Washington St. (12/18/2021)
	2	Skylar Vann at Oklahoma (12/10/2021)
	2	Kari Niblack vs West Virginia (N) (11/27/2021)
	2	Maddie Cook vs Lipscomb (11/09/2021)
TURNOVERS	9	Ariel Johnson at Loyola Marymount (01/15/2022)
	9	Kirsten Deans vs West Virginia (N) (11/27/2021)
FOULS	5	Danja Stafford at Santa Clara (02/24/2022)
	5	Kayleigh Truong at Gonzaga (02/05/2022)
	5	Aspen Garrison vs Saint Mary's (CA) (01/13/2022)





2021-22 BYU Women's Basketball Team Overall Conference All games

Page 1/1 as of Feb 27, 2022

				Ove	rall Sta	atistic	S	Conference Statistics												
Player	GP-GS	MIN/G	FG%	3FG%	FT%	R/G	A/G	STL	BLK	PTS/G	GP-GS	MIN/G	FG%	3FG%	FT%	R/G	A/G	STL	BLK	PTS/G
GONZALES, Shaylee	27-27	30.8	.512	.241	.844	5.7	4.4	64	7	18.7	16-16	30.1	.533	.283	.864	6.0	5.1	42	2	18.5
HARDING, Paisley	27-27	29.6	.472	.333	.820	3.1	2.6	45	3	17.2	16-16	28.7	.509	.328	.818	3.2	2.6	30	1	18.3
GUSTIN, Lauren	26-26	28.4	.528	.000	.466	11.7	1.0	35	7	11.2	16-16	27.7	.538	.000	.406	11.1	0.7	22	4	11.3
GRAHAM, Tegan	27-27	28.5	.428	.400	.818	2.8	4.8	40	18	10.1	16-16	26.9	.410	.371	.833	2.7	4.8	21	7	8.9
HAMSON, Sara	27-1	14.5	.714	.000	.625	3.5	0.5	15	70	4.8	16-0	14.8	.686	.000	.583	3.8	0.6	8	41	4.8
ALBIERO, Maria	27-27	27.1	.406	.333	.714	2.1	3.7	35	1	4.7	16-16	25.2	.395	.293	.667	1.5	3.3	22	1	4.6
CALVERT, Emma	23-0	9.6	.494	.250	.813	2.3	0.6	5	17	4.7	13-0	9.9	.500	.150	.889	2.5	0.6	4	7	4.8
FALATEA, Nani	26-0	11.3	.477	.525	.667	1.4	0.9	18	3	3.3	15-0	11.5	.537	.583	.000	1.1	1.1	12	2	3.9
SMILER, Kaylee	19-0	13.1	.372	.310	.750	1.3	1.1	9	3	2.5	14-0	12.1	.357	.222	.667	1.2	1.1	8	3	2.0
BUBAKAR, Rose	18-0	6.6	.341	.235	.500	1.6	0.2	3	2	2.2	12-0	7.1	.321	.200	.500	1.8	0.3	3	2	2.1
MACKEY-WILLIAMS, Arielle	20-0	7.7	.306	.238	1.000	0.9	0.9	4	0	2.2	12-0	8.4	.290	.286	1.000	1.2	0.9	2	0	2.3
VORWALLER, Kate	16-0	4.8	.304	.286	.500	0.8	0.5	4	0	1.2	11-0	5.1	.263	.167	.500	0.5	0.5	3	0	1.2
MILLETT, Devry	13-0	3.9	.167	.167	.000	0.5	0.2	2	0	0.4	9-0	4.0	.200	.200	.000	0.6	0.3	2	0	0.6
Totals	27		.477	.337	.747	39.6	20.3	279	131	79.2	16		.485	.320	.737	38.9	21.0	179	70	80.2
Opponent	27		.357	.306	.683	34.4	12.1	178	56	58.0	16		.361	.288	.674	32.4	11.9	104	32	54.8

Scoring

Scoring																
			Ove	rall Sta	tistics						Confe	rence S	tatistics			
Player	FG-FGA	FG%	3FG-3FGA	3FG%	FT-FTA	FT%	PTS	PTS/G	FG-FGA	FG%	3FG-3FGA	3FG%	FT-FTA	FT%	PTS	PTS/G
GONZALES, Shaylee	191-373	.512	21-87	.241	103-122	.844	506	18.7	113-212	.533	13-46	.283	57-66	.864	296	18.5
HARDING, Paisley	169-358	.472	44-132	.333	82-100	.820	464	17.2	108-212	.509	22-67	.328	54-66	.818	292	18.3
GUSTIN, Lauren	132-250	.528	0-0	.000	27-58	.466	291	11.2	84-156	.538	0-0	.000	13-32	.406	181	11.3
GRAHAM, Tegan	95-222	.428	66-165	.400	18-22	.818	274	10.1	50-122	.410	33-89	.371	10-12	.833	143	8.9
HAMSON, Sara	60-84	.714	0-1	.000	10-16	.625	130	4.8	35-51	.686	0-1	.000	7-12	.583	77	4.8
ALBIERO, Maria	52-128	.406	18-54	.333	5-7	.714	127	4.7	30-76	.395	12-41	.293	2-3	.667	74	4.6
CALVERT, Emma	43-87	.494	8-32	.250	13-16	.813	107	4.7	26-52	.500	3-20	.150	8-9	.889	63	4.8
FALATEA, Nani	31-65	.477	21-40	.525	4-6	.667	87	3.3	22-41	.537	14-24	.583	0-2	.000	58	3.9
SMILER, Kaylee	16-43	.372	9-29	.310	6-8	.750	47	2.5	10-28	.357	4-18	.222	4-6	.667	28	2.0
BUBAKAR, Rose	14-41	.341	4-17	.235	7-14	.500	39	2.2	9-28	.321	2-10	.200	5-10	.500	25	2.1
MACKEY-WILLIAMS, Arielle	15-49	.306	5-21	.238	8-8	1.000	43	2.2	9-31	.290	4-14	.286	6-6	1.000	28	2.3
VORWALLER, Kate	7-23	.304	2-7	.286	3-6	.500	19	1.2	5-19	.263	1-6	.167	2-4	.500	13	1.2
MILLETT, Devry	2-12	.167	1-6	.167	0-0	.000	5	0.4	2-10	.200	1-5	.200	0-0	.000	5	0.6
Totals	827-1735	.477	199-591	.337	286-383	.747	2139	79.2	503-1038	.485	109-341	.320	168-228	.737	1283	80.2
Opponent	553-1548	.357	173-565	.306	287-420	.683	1566	58.0	318-882	.361	87-302	.288	153-227	.674	876	54.8

Totals

			01	erall 9	Stati	stics						Con	ferenc	e Sta	tistics	;		
Player	O-REB	D-REB	TOTAL	PF	FO	Α	то	A/TO	HI PTS	O-REB	D-REB	TOTAL	PF	FO	Α	то	A/TO	HI PTS
GONZALES, Shaylee	52	101	153	47	0	120	68	1.8	35	33	63	96	24	0	81	42	1.9	35
HARDING, Paisley	26	59	85	59	0	69	55	1.3	33	16	35	51	30	0	41	28	1.5	30
GUSTIN, Lauren	115	189	304	53	1	25	34	0.7	18	72	105	177	28	0	11	25	0.4	16
GRAHAM, Tegan	15	60	75	53	0	130	48	2.7	30	8	35	43	32	0	77	26	3.0	18
HAMSON, Sara	27	68	95	63	1	13	27	0.5	10	17	43	60	34	1	10	10	1.0	9
ALBIERO, Maria	9	47	56	41	0	100	35	2.9	10	6	18	24	23	0	53	17	3.1	9
CALVERT, Emma	20	33	53	37	1	13	21	0.6	13	12	20	32	18	0	8	10	0.8	13
FALATEA, Nani	3	34	37	32	0	24	20	1.2	14	2	15	17	20	0	16	9	1.8	10
SMILER, Kaylee	5	20	25	20	0	21	7	3.0	7	3	14	17	12	0	16	6	2.7	7
BUBAKAR, Rose	10	18	28	6	0	4	4	1.0	8	7	15	22	5	0	4	4	1.0	6
MACKEY-WILLIAMS, Arielle	6	12	18	14	0	18	16	1.1	9	4	10	14	8	0	11	9	1.2	8
VORWALLER, Kate	4	8	12	5	0	8	3	2.7	5	1	4	5	5	0	5	1	5.0	5
MILLETT, Devry	1	5	6	2	0	3	3	1.0	3	1	4	5	1	0	3	3	1.0	3
Totals	348	721	1069	432	3	548	354	1.5	104	212	411	623	240	1	336	199	1.7	104
Opponent	329	600	929	418	3	328	505	0.6	99	175	343	518	253	3	190	313	0.6	75





2021-22 BYU Women's Basketball Category Leaders All games

Page 1/3 as of Feb 27, 2022

Points

##	Player	G	Pts	Pts/G
2	Gonzales, Shaylee	27	506	18.7
13	Harding, Paisley	27	464	17.2
12	Gustin, Lauren	26	291	11.2
10	Graham, Tegan	27	274	10.1
22	Hamson, Sara	27	130	4.8
5	Albiero, Maria	27	127	4.7
25	Calvert, Emma	23	107	4.7
3	Falatea, Nani	26	87	3.3
11	Smiler, Kaylee	19	47	2.5
4	Mackey-Williams, Arielle	20	43	2.2
24	Bubakar, Rose	18	39	2.2
30	Vorwaller, Kate	16	19	1.2
20	Millett, Devry	13	5	0.4

Field Goal Percentage

##	Player	FG	Att	Pct
	-	FG	ALL	PCL
22	Hamson, Sara	60	84	.714
12	Gustin, Lauren	132	250	.528
2	Gonzales, Shaylee	191	373	.512
25	Calvert, Emma	43	87	.494
3	Falatea, Nani	31	65	.477
13	Harding, Paisley	169	358	.472
10	Graham, Tegan	95	222	.428
5	Albiero, Maria	52	128	.406
11	Smiler, Kaylee	16	43	.372
24	Bubakar, Rose	14	41	.341
4	Mackey-Williams, Arielle	15	49	.306
30	Vorwaller, Kate	7	23	.304
20	Millett, Devry	2	12	.167

3-Point FG Percentage

##	Player	3FG	Att	Pct
3	Falatea, Nani	21	40	.525
10	Graham, Tegan	66	165	.400
13	Harding, Paisley	44	132	.333
5	Albiero, Maria	18	54	.333
11	Smiler, Kaylee	9	29	.310
30	Vorwaller, Kate	2	7	.286
25	Calvert, Emma	8	32	.250
2	Gonzales, Shaylee	21	87	.241
4	Mackey-Williams, Arielle	5	21	.238
24	Bubakar, Rose	4	17	.235
20	Millett, Devry	1	6	.167

Scoring Average

##	Player	G	Pts	Pts/G
2	Gonzales, Shaylee	27	506	18.7
13	Harding, Paisley	27	464	17.2
12	Gustin, Lauren	26	291	11.2
10	Graham, Tegan	27	274	10.1
22	Hamson, Sara	27	130	4.8
5	Albiero, Maria	27	127	4.7
25	Calvert, Emma	23	107	4.7
3	Falatea, Nani	26	87	3.3
11	Smiler, Kaylee	19	47	2.5
24	Bubakar, Rose	18	39	2.2
4	Mackey-Williams, Arielle	20	43	2.2
30	Vorwaller, Kate	16	19	1.2
20	Millett, Devry	13	5	0.4

Field Goal Attempts

##	Player	G	Att	Att/G
2	Gonzales, Shaylee	27	373	13.8
13	Harding, Paisley	27	358	13.3
12	Gustin, Lauren	26	250	9.6
10	Graham, Tegan	27	222	8.2
5	Albiero, Maria	27	128	4.7

Field Goals Made

##	Player	G	Made	Made/G
2	Gonzales, Shaylee	27	191	7.1
13	Harding, Paisley	27	169	6.3
12	Gustin, Lauren	26	132	5.1
10	Graham, Tegan	27	95	3.5
22	Hamson, Sara	27	60	2.2

3-Point FG Attempts

##	Player	G	Att	Att/G
10	Graham, Tegan	27	165	6.1
13	Harding, Paisley	27	132	4.9
2	Gonzales, Shaylee	27	87	3.2
5	Albiero, Maria	27	54	2.0
3	Falatea, Nani	26	40	1.5

3-Point FG Made

##	Player	G	Made	Made/G
10	Graham, Tegan	27	66	2.4
13	Harding, Paisley	27	44	1.6
2	Gonzales, Shaylee	27	21	0.8
3	Falatea, Nani	26	21	0.8
5	Albiero, Maria	27	18	0.7





2021-22 BYU Women's Basketball Category Leaders All games

Page 2/3 as of Feb 27, 2022

Free Throw Percentage

##	Player	Made	Att	Pct
4	Mackey-Williams, Arielle	8	8	1.000
2	Gonzales, Shaylee	103	122	.844
13	Harding, Paisley	82	100	.820
10	Graham, Tegan	18	22	.818
25	Calvert, Emma	13	16	.813
11	Smiler, Kaylee	6	8	.750
5	Albiero, Maria	5	7	.714
3	Falatea, Nani	4	6	.667
22	Hamson, Sara	10	16	.625
24	Bubakar, Rose	7	14	.500
30	Vorwaller, Kate	3	6	.500
12	Gustin, Lauren	27	58	.466

Free Throw Attempts

##	Player	G	Att	Att/G
2	Gonzales, Shaylee	27	122	4.5
13	Harding, Paisley	27	100	3.7
12	Gustin, Lauren	26	58	2.2
10	Graham, Tegan	27	22	0.8
22	Hamson, Sara	27	16	0.6

Free Throws Made

##	Player	G	Made	Made/G
2	Gonzales, Shaylee	27	103	3.8
13	Harding, Paisley	27	82	3.0
12	Gustin, Lauren	26	27	1.0
10	Graham, Tegan	27	18	0.7
25	Calvert, Emma	23	13	0.6

Rebounds

##	Player	G	Reb	Reb/G
12	Gustin, Lauren	26	304	11.7
2	Gonzales, Shaylee	27	153	5.7
22	Hamson, Sara	27	95	3.5
13	Harding, Paisley	27	85	3.1
10	Graham, Tegan	27	75	2.8

Assists

##	Player	G	Ast	Ast/G
10	Graham, Tegan	27	130	4.8
2	Gonzales, Shaylee	27	120	4.4
5	Albiero, Maria	27	100	3.7
13	Harding, Paisley	27	69	2.6
12	Gustin, Lauren	26	25	1.0

Rebounds Average

##	Player	G	Reb	Reb/G
12	Gustin, Lauren	26	304	11.7
2	Gonzales, Shaylee	27	153	5.7
22	Hamson, Sara	27	95	3.5
13	Harding, Paisley	27	85	3.1
10	Graham, Tegan	27	75	2.8

Steals

##	Player	G	Stl	StI/G
2	Gonzales, Shaylee	27	64	2.4
13	Harding, Paisley	27	45	1.7
10	Graham, Tegan	27	40	1.5
12	Gustin, Lauren	26	35	1.3
5	Albiero, Maria	27	35	1.3

Offensive Rebounds

##	Player	G	OReb	OReb/G
12	Gustin, Lauren	26	115	4.4
2	Gonzales, Shaylee	27	52	1.9
22	Hamson, Sara	27	27	1.0
13	Harding, Paisley	27	26	1.0
25	Calvert, Emma	23	20	0.9

Blocked Shots

##	Player	G	Blk	Blk/G
22	Hamson, Sara	27	70	2.6
10	Graham, Tegan	27	18	0.7
25	Calvert, Emma	23	17	0.7
2	Gonzales, Shaylee	27	7	0.3
12	Gustin, Lauren	26	7	0.3

Defensive Rebounds

##	Player	G	DReb	DReb/G
12	Gustin, Lauren	26	189	7.3
2	Gonzales, Shaylee	27	101	3.7
22	Hamson, Sara	27	68	2.5
10	Graham, Tegan	27	60	2.2
13	Harding, Paisley	27	59	2.2

Minutes

##	Player	G	Min	Min/G
2	Gonzales, Shaylee	27	832	30:48
13	Harding, Paisley	27	800	29:38
10	Graham, Tegan	27	771	28:33
12	Gustin, Lauren	26	738	28:22
5	Albiero, Maria	27	731	27:04





2021-22 BYU Women's Basketball Category Leaders All games

Page 3/3 as of Feb 27, 2022

Fouls

##	Player	G	PF	PF/G
22	Hamson, Sara	27	63	2.3
13	Harding, Paisley	27	59	2.2
12	Gustin, Lauren	26	53	2.0
10	Graham, Tegan	27	53	2.0
2	Gonzales, Shaylee	27	47	1.7

Turnovers

##	Player	G	то	TO/G
2	Gonzales, Shaylee	27	68	2.5
13	Harding, Paisley	27	55	2.0
10	Graham, Tegan	27	48	1.8
5	Albiero, Maria	27	35	1.3
12	Gustin, Lauren	26	34	1.3

Foul Outs

##	Player	G	FO
12	Gustin, Lauren	26	1
22	Hamson, Sara	27	1
25	Calvert, Emma	23	1





2021-22 BYU Women's Basketball Opponents Game-by-Game All games

Page 1/1 as of Feb 27, 2022

				Total		3-Pointe	ers	Free th	rows		Reb	ounds								
Opponent	Date	Score		FG-FGA	PCT	3FG-3FGA	PCT	FT-FTA	PCT	OFF	DEF	TOT	AVG	PF	Α	то	BLK	STL	PTS	AVG
Lipscomb	11/09/2021	81-58	W	18-57	.316	12-29	.414	10-14	.714	5	28	33	33.0	12	13	17	5	3	58	58.0
Fresno St.	11/13/2021	80-64	W	19-53	.358	5-20	.250	21-25	.840	8	27	35	34.0	10	13	13	0	3	64	61.0
Arizona St.	11/17/2021	55-44	W	18-61	.295	3-24	.125	5-12	.417	16	23	39	35.7	18	7	13	1	5	44	55.3
Boise St.	11/20/2021	84-40	W	11-48	.229	1-10	.100	17-28	.607	16	16	32	34.8	21	7	21	1	8	40	51.5
Utah St.	11/23/2021	101-74	W	24-65	.369	12-32	.375	14-17	.824	15	15	30	33.8	18	15	18	0	7	74	56.0
vs Florida St.	11/25/2021	61-54	W	21-56	.375	4-16	.250	8-13	.615	15	25	40	34.8	15	9	25	4	7	54	55.7
vs West Virginia	11/27/2021	58-57	W	22-54	.407	4-14	.286	9-15	.600	16	18	34	34.7	14	15	23	2	10	57	55.9
at Utah	12/04/2021	85-80	W	29-68	.426	12-35	.343	10-12	.833	16	21	37	35.0	12	16	11	1	8	80	58.9
at Oklahoma	12/10/2021	91-99	Lot	31-73	.425	13-29	.448	24-32	.750	17	39	56	37.3	15	19	23	5	11	99	63.3
Washington St.	12/18/2021	71-53	W	16-60	.267	13-31	.419	8-15	.533	13	22	35	37.1	16	12	14	3	5	53	62.3
at Montana St.	12/21/2021	89-67	W	26-71	.366	7-23	.304	8-10	.800	17	23	40	37.4	14	12	14	2	7	67	62.7
at San Francisco	01/06/2022	76-64	W	22-57	.386	9-29	.310	11-17	.647	9	19	28	36.6	14	16	12	1	5	64	62.8
Pacific	01/08/2022	94-68	W	25-63	.397	6-20	.300	12-20	.600	10	28	38	36.7	12	13	17	1	3	68	63.2
Saint Mary's (CA)	01/13/2022	78-36	W	15-53	.283	3-17	.176	3-5	.600	6	28	34	36.5	17	8	25	2	4	36	61.3
at Loyola Marymount	01/15/2022	77-37	W	15-49	.306	5-21	.238	2-2	1.000	13	17	30	36.1	12	11	31	1	9	37	59.7
at San Diego	01/22/2022	74-63	W	22-60	.367	5-16	.313	14-24	.583	15	16	31	35.8	18	12	12	4	13	63	59.9
San Diego	01/24/2022	70-48	W	21-57	.368	1-12	.083	5-11	.455	14	19	33	35.6	19	11	21	3	16	48	59.2
Santa Clara	01/27/2022	76-44	W	16-49	.327	4-15	.267	8-16	.500	12	25	37	35.7	14	10	23	2	3	44	58.3
San Francisco	01/29/2022	99-58	W	17-60	.283	10-25	.400	14-19	.737	10	24	34	35.6	15	11	15	1	1	58	58.3
at Portland	02/03/2022	64-75	L	27-50	.540	4-12	.333	17-21	.810	7	21	28	35.2	13	20	18	2	13	75	59.2
at Gonzaga	02/05/2022	62-50	W	18-61	.295	7-19	.368	7-12	.583	18	20	38	35.3	17	11	14	2	6	50	58.7
Pepperdine	02/10/2022	104-53	W	20-63	.317	4-18	.222	9-15	.600	13	15	28	35.0	13	8	19	4	4	53	58.5
at Saint Mary's (CA)	02/12/2022	84-69	W	26-49	.531	7-18	.389	10-13	.769	8	26	34	35.0	17	14	28	2	4	69	58.9
Loyola Marymount	02/17/2022	77-54	W	18-43	.419	7-17	.412	11-14	.786	8	18	26	34.6	15	12	23	3	6	54	58.7
Gonzaga	02/19/2022	63-39	W	13-51	.255	3-16	.188	10-17	.588	16	21	37	34.7	19	10	15	2	4	39	57.9
at Santa Clara	02/24/2022	103-66	W	25-57	.439	7-21	.333	9-9	1.000	10	18	28	34.4	16	18	18	1	4	66	58.2
at Pacific	02/26/2022	82-52	W	18-60	.300	5-26	.192	11-12	.917	6	28	34	34.4	22	5	22	1	9	52	58.0
Total		1566		553-1548	.357	173-565	.306	287-420	.683	329	600	929	34.4	418	328	505	56	178	1566	58.0
BYU		2139		827-1735	.477	199-591	.337	286-383	.747	348	721	1069	39.6	432	548	354	131	279	2139	79.2

Opponents Averages

Games Played	Points/ game	FG Pct	3FG Pct	FT Pct	Rebounds/ game	Assists/ game	Turnovers/ game	Assist/Turnover ratio	Steals/ game	Blocks/ game
27	58.0	35.7	30.6	68.3	34.4	12.1	18.7	0.6	6.6	2.1

