

# BYU FOOTBALL



GAME 2 | BYU vs. Southern Utah | Saturday, Sept. 9 | 1:00 p.m. MT | Provo, UT | LaVell Edwards Stadium | Big 12 Now on ESPN+ | BYU Radio | www.BYUCougars.com

# **SOUTHERN UTAH**

0-1 overall 0-0 wac (0-0 home, 0-1 away, 0-0 neutral)

|                    | 101112, C 1 1 1 1 1 1 1 1 1 1 1 1 1 1 1 1 1 1 |
|--------------------|---|
| Head Coach         | DeLane Fitzgerald (2nd year)                  |
| Alma Mater         | JMU, 1999                                     |
| Career Record      |   |
| Record at SUU      | 5-6   |
| Fitzgerald vs. BYU | First Meeting                                 |
|                    |   |

| SUU   | <u>,                                    </u> | BYU   |  |  |  |
|-------|--|-------|--|--|--|
| 21.0  | Scoring Offense                              | 14.0  |  |  |  |
| 24.0  | Scoring Defense                              | 0.0   |  |  |  |
| 11.0  | First Downs                                  | 12.0  |  |  |  |
| 87.0  | Rushing Offense                              | 112.0 |  |  |  |
| 135.0 | Rushing Defense                              | 38.0  |  |  |  |
| 139.0 | Passing Offense                              | 145.0 |  |  |  |
| 236.0 | Passing Defense                              | 147.0 |  |  |  |
| 226.0 | Total Offense                                | 257.0 |  |  |  |
| 371.0 | Total Defense                                | 185.0 |  |  |  |
| 12.3  | Kickoff Return                               | 21.0  |  |  |  |
| 15.0  | Punt Return                                  | 4.4   |  |  |  |
| 71.0  | Penalties (YPG)                              | 66.0  |  |  |  |
| 42.4  | Net Punting                                  | 49.7  |  |  |  |
| 30:48 | Time of Possession                           | 31:33 |  |  |  |
| 34.5  | 3rd Down %                                   | 29.4  |  |  |  |
| 0.0   | 4th Down %                                   | 33.3  |  |  |  |
| 1-6   | Sacks-Yards                                  | 1-12  |  |  |  |
| 0-0   | Sacks Allowed                                | 0-0   |  |  |  |
| 100.0 | Red Zone %                                   | 100.0 |  |  |  |
| SUU   | HISTORICAL                                   | BYU   |  |  |  |
| 1963  | First Year of Football                       | 1922  |  |  |  |
| 238   | Wins   | 612   |  |  |  |
| -     | 10-Win Seasons                               | 18    |  |  |  |
| -     | Bowl Games                                   | 40    |  |  |  |
| 4     | Conference Titles                            | 23    |  |  |  |
| -     | National Titles                              | 1     |  |  |  |
| -     | Weeks in AP Poll                             | 279   |  |  |  |
| -     | Weeks at No. 1                               | 4     |  |  |  |
| -     | Consensus All-Americans                      | 14    |  |  |  |
| -     | Heisman Winners                              | 1     |  |  |  |
| 4     | NFL Draft Picks                              | 152   |  |  |  |
| -     | First Round Picks                            | 12    |  |  |  |

# THE BIG 12

Entering its 28th year, the Big 12 is comprised of 14 institutions after welcoming BYU, UCF, Cincinnati and Houston on July 1, 2023. TCU and West Virginia were the first new additions since inception when they joined the league on July 1, 2012. Baylor, Iowa State, Kansas, Kansas State, Oklahoma, Oklahoma State, Texas and Texas Tech are legacy members.

# X GAME NOTES TWITTER

For a live feed of in-game notes follow @BYUGameNotes on X (Twitter) throughout gameday. Track milestones, news, notes and more.



# **GO DIGITAL**

This document is "interactive", featuring clickable links throughout. BYU Football Game Notes iare available in a digital format on the go, along with additional gameday info by scanning the QR code to the left.

# **➡** BROADCAST INFO

| Kickoff                | 1:00 p.m. MT                      |
|------------------------|-----------------------------------|
| TV                     | Big 12 Now on ESPN+               |
| Matt Schumaker (play-b | by-play), Brad Hopkins (analyst), |
|                        | Shane Sparks (sideline)           |
| Radio BYUrad           | lio SiriusXM 143/BYURadio.org,    |
| BYU Radio              | App/KSL 1160 AM/102.7 FM,         |
| Greg Wrubell (play     | v-by-play), Hans Olsen (analyst), |
|                        | Mitchell Juergens (sideline)      |
| Radio start            |                                   |
| Pregame show           | BYI Ity 11:00 a m MT              |

# **STORYLINES**

**THE SERIES.** BYU and Southern Utah are meeting for just the second time in football. The Cougars and Thunderbirds played at LaVell Edwards Stadium in 2016 where BYU won 37-7. The Cougars had 596 yards of total offense, including 320 passing yards from quarterback Taysom Hill.

**HOME TO START.** The Cougars are opening the season with two home games for the first time since 2012 when BYU opened with Washington State (W 30-6) and Weber State (W 45-13).

**SHUTOUTS.** With the 14-0 shutout of Sam Houston, BYU notched its first shutout since 2014 when it beat Savannah State 64-0, and first against an FBS opponent since 2012 with a 47-0 win over Hawaii. The last time BYU had back-to-back shutouts was in 2008 against UCLA (59-0) and Wyoming (44-0).

**WELCOME TO THE BIG 12.** BYU embarks on its inaugural season as a member of the Big 12 Conference after 12 years as an independent program. The Cougars finished the Independence Era with a record of 99-56. The 99 wins tied for No. 18 in college football over those 11 seasons.

**NEW GUYS.** BYU brought in about 60 new players between freshman and transfers for 2023. Against Sam Houston, 25 players made their debut in Cougar blue, including 11 that started.

**DEFENSIVE STAFF.** BYU revamped its defensive staff, bringing in former Weber State head coach Jay Hill as associate head coach and defensive coordinator. In addition to Hill, new defensive staff members include Kelly Poppinga as the special teams coordinator and defensive ends coach, Justin Ena as linebackers coach and Sione Po'uha as defensive tackles coach. Jernaro Gilford also returns to coach the cornerbacks after doing so since 2016.

# **☆** TABLE OF CONTENTS

| Media Information Opponent Info About the Program Faith, Football & Missions Big 12/Polls Opponent Info Roster/Pronunciation Depth Chart Scoring Drives/Superlatives Stat Rankings/By the Numbers Offensive Player Notes Defensive Player Notes Kalani Sitake Coaching Staff The Last Time 2023 Season Stats | 2<br>6<br>3<br>4<br>5<br>6<br>7<br>8<br>9<br>10<br>11-14<br>15-18<br>19<br>20<br>21-22<br>23-47 |
|--|---|
|--|---|

# **BYU COUGARS**

1-0 OVERALL 0-0 BIG 12 (1-0 HOME, 0-0 AWAY, 0-0 NEUTRAL)

| Head Coach | Kalani   | Sitake (8th vear) |
|------------|----------|-------------------|
| Alma Mater |          | BYU, 2000         |
| Alma Mater |          |                   |
|            | THE YEAR |                   |
|            |          |                   |
|            |          |                   |

# 2023 SCHEDULE

| DATE | OPPONENT    | TIME/RESULT | TV  |
|------|-------------|-------------|-----|
| 9/2  | Sam Houston | 8:15 n.m.   | FS1 |

BYU shutout the Bearkats 14-0 in a season opener highlighed by Jakob Robinson and the defense. Robinson had two interceptions and Eddie Robinson grabbed another. Quarterback Kedon Slovis rushed for two touchdowns in his Cougar debut.

#### 9/9 Southern Utah 1:00 p.m. ESPN+

Southern Utah will visit Provo for just the second time after coming in 2016. The Cougars beat the Thunderbirds 37-7 behind 320 passing yards from Taysom Hill and 127 all-purpose yards from KJ Hall.

#### 9/16 at Arkansas 6:30 p.m. ESPN2

For the first time in 2023, BYU hits the road, this time to SEC country for a return game with Arkansas after the Razorbacks came to Provo last year. Arkansas had too much firepower for BYU, winning it 52-35 in 2022.

#### 9/23 at Kansas TBA TBA

In it's first Big 12 league game, BYU will make its first trip to Lawrence in football on Sept. 23. The Cougars and Jayhawks have only met one other time in football, the 1992 Aloha Bowl. Kansas edged BYU 23-20.

#### 9/29 Cincinnati 8:15 p.m. ESPN

In a Friday night special, BYU hosts the Cincinnati Bearcats in the first Big 12 contest at LaVell Edwards Stadium. BYU holds a 2-0 advantage over Cincinnati, winning on the road in 2016 and in Provo in 2015

**TBA** 

#### 10/14 at TCU

After a bye week, BYU will renew an old Mountain West rivalry with now Big 12 foe, TCU. The two schools have met 11 times previously, with 6 coming as members of the MW. The Horned Frogs have a 6-5 advantage in the series.

### 10/21 Texas Tech (Homecoming) TBA TBA

The Cougars' first Homecoming game of the Big 12 era will feature the visiting Texas Tech Red Raiders. BYU and Texas Tech have only met one time in football, way back in 1940. The Red Raiders won a close one 21-20.

#### 10/28 at Texas TBA TBA

Texas last go around in the Big 12 will put BYU, a recent foe back on its schedule. The Cougars have had the Longhorns number the last two meetings, thanks to Taysom Hill. Former BYU QB Steve Sarkisian leads Texas in its final Big 12 year.

#### 11/4 at West Virginia TBA TBA

Its longest road trip of the year, BYU takes on West Virginia and Milan Puskar Field to start November. The Cougars and Mountaineers met previously at FedEx Field in Washington in 2016 where West Virginia held on for a 35-32 win.

#### 11/11 Iowa State

**TBA TBA** ate. The two schools

The Cougars return home to host lowa State. The two schools will match up for the first time in about a half century with BYU looking for its first win after a four-game series from 1968-1974

### 11/18 Oklahoma TBA TBA

Senior night will have a different feel in 2023 with Oklahoma coming to Provo for the first time ever. The Cougars own a 2-0 record against the Sooners, with the most recent win in 2009 at Dallas Cowboys Stadium.

#### 11/25 at Oklahoma State TBA TBA

BYU will end the regular season after Thanksgiving by heading to Boone Pickens Stadium to face Oklahoma State. The Cougars played the Cowboys in BYU's first bowl game and again in 1976, dropping both contests to Oklahoma State.



#### ATHLETIC COMMUNICATIONS CONTACTS Assistant AD—Strategic Football Communications . . . . . . Brett Pyne Email . . . . brett\_pyne@byu.edu Director of Football Media Relations (Interviews, Credentials) . Kenny Cox Email ...... kenny\_cox@byu.edu Sr. Assistant AD—Broadcast Relations (Sideline) . . . . . . Duff Tittle Associate AD - Commuications and Media Strategy (Athletic Director, Administration Requests) . . . . . . . . . . . . Jon McBride Email . . . . . . . . . . . . . . . . . . jonathanmcbride@byu.edu LaVell Edwards Stadium Press Box . . . . . . . . . 801-422-2609 Website . . . . . . . . . . . . . www.byucougars.com Twitter . . . . . . @BYUcougars, @BYUgamenotes, @BYUCougarsPR

| Address    | SAB 331, Provo, UT 84602      |
|------------|-------------------------------|
| ocation    |                               |
| Elevation  | 4,553 feet                    |
| Enrollment |                               |
| ounded     | October 16, 1875              |
| Owned      | The Church of Jesus Christ of |
|            | Latter-day Saints             |
| lickname   | Cougars                       |
| Mascot     | Cosmo the Cougar              |
| Colors     | Blue and White                |
| Stadium    | LaVell Edwards Stadium        |
| Surface    | Natural Grass                 |
|            |                               |

Facebook . . . . . . . . . . . . . . . . . facebook.com/byufootball

| Nickname           | Cougars                   |
|--------------------|---------------------------|
| Mascot             | Cosmo the Cougar          |
| Colors             | Blue and White            |
| Stadium            | .LaVell Edwards Stadium   |
| Surface            | Natural Grass             |
| BYU President      | Shane Reese (BYU, 1994)   |
| Athletics Director | Tom Holmoe (BYU, 1983)    |
| Head Coach         | Kalani Sitake (BYU, 2000) |
| Seasons            | 8th year                  |
| Career Record      |                           |
| Record at BYU      | Same                      |
| Assoc. HC/DC/S     | Jay Hill                  |
| OC/QB              | Aaron Roderick            |
| PGC/WR             | Fesi Sitake               |
| SP Teams/DE        | Kelly Poppinga            |
| OL                 |                           |
| TE                 | Steve Clark               |
| RB                 | Harvey Unga               |
| DT                 | Sione Po'uha              |
| LB                 | Justin Ena                |
|                    |                           |

 CB
 Jernaro Gilford

 Defensive Set
 Multiple

 Offensive Set
 Multiple

 2023 Record
 1-0

 2022 Record.
 8-5

 Total Lettermen Ret./Lost
 41/35

 Offensive Lettermen Ret./Lost.
 24/16

 Defensive Lettermen Ret./Lost
 16/17

 Specialist Lettermen Ret./Lost
 .1/2

 Total Starters Ret./Lost
 .14/10

 Offensive Starters Ret./Lost
 .5/6

 Defensive Starters Ret./Lost
 .8/3

 Conference Championships
 23 (last 2007)\*

 Bowl Appearances
 40

 Bowl Record
 17-22-1

 Total games played
 1,074

 All-time Record
 612-436-26 (.582)

 Total bloom statement
 400

 Total home games
 488

 All-time Home Record
 335-147-6 (.693)

24-23 vs. SMU



BRETT PYNE
Assistant AD—Strategic Football
Communications
(Coach Sitake, Visiting Team)
Office: (801) 422-4912

Cell: (801) 367-1631



KENNY COX
Director of Football Media Relations & Communications
(Interview Requests, Credentials)
Office: (801) 422-5202
Cell: (801) 420-7703
Email: kenny cox/82bvu.edu



# DUFF TITTLE Sr. Assistant AD—Broadcast Relation (Sideline) Offlice: (801) 422-4910 Cell: (801) 372-4401 Email: duff\_tittle@byu.edu @uf.tffittle

#### MEDIA AVAILABILITY — SUBJECT TO CHANGE

MON 9/4 12:00 p.m. MT Head coach Kalani Sitake and select players media availability via Zoom

12:00 p.m. MT Coordinators' Corner BYUtv App, BYUtv.org, Big 12 Now on ESPN+ TUE 9/5 5:10 p.m. MT Defense Coaches and Players available after practice 6:30 p.m. MT BYU Football with Kalani Stake

BYUtv App, BYUtv.org, Big

12 Now on FSPN+

WED 9/6 5:00 p.m. MT Offense Coaches and Players available after practice **THU 9/7** No Media Availability FRI 9/8 No Media Availability SAT 9/9 BYU vs. Southern Utah LaVell Edwards Stadium Big 12 Now on ESPN+ 1:00 pm. MT Head coach Kalani Sitake and selectplayers available at postgame press conference





### **WEEKLY GAME NOTES**

Thank you for your coverage of BYU football for the 2023 season. These game notes have been designed to provide local, regional and national media with useful information about the BYU football program, specific to this week's game. Additional information on BYU's history and tradition, along with much more in-depth team information can be found at BYUCougars.com. Should you need additional information such as photographs, video or other inquiries, please contact a member of the BYU Athletic Communications staff.

#### SOCIAL MEDIA

BYU Athletics Twitter: @BYUcougars BYU Football Twitter: @BYUFootball

BYU Game Notes Twitter: @BYUgamenotes (Follow this account for the most up-to-date notes and milestones

during games)

BYU Athletic Communications: @BYUCougarsPR (Follow this account for news and press releases)

Instagram: BYUcougars, BYUfootball

Facebook: BYU Football

Head coach Kalani Sitake: @kalanifsitake Use the hashtags: #BYUFootball #GoCougs

#### BYUCOUGARS.COM

Please visit byucougars.com for press releases, updated player and coach bios, statistics, game notes, press conference transcripts and schedules. In addition, the site features numerous video highlights, interviews and features posted daily.

### **COLLEGE PRESS BOX**

Collegepressbox.com is the official media website for BYU football and all FBS schools. Users may access and download weekly game notes, quotes, statistics, media guides, headshots, logos and more for BYU and other FBS schools. Login information will be distributed to accredited media or you can apply for a password by sending an email to password@collegepressbox.com.

### LIVE RADIO AND STREAMING

Listen to Greg Wrubell, Hans Olsen and Mitchell Juergens as they present radio play-by-play on BYU Radio. Broadcasts can be heard via BYU Radio SiriusXM 143/KSL Newsradio 1160 AM/102.7 FM and network affiliates in Utah and Idaho. Live audio is also streamed at BYURadio.org and on the BYU Radio App.

### BYUTY PREGAME AND POSTGAME SHOWS

Watch the football pregame show Countdown to Kickoff two hours before every kickoff and after the game tune into BYU Football Postgame on BYUtv and byutv.org.

#### MEDIA AVAILABILITY

If you have a specific interview request for the week's availability sessions for defense and offense send to Kenny Cox (kenny\_cox@byu.edu) no later than 24 hours before each media availability session. The requests help determine the interviews for the week in the general zoom or smaller group or individual Zoom depending on the requests and the player/coach availability.

### ATHLETIC STAFF INTERVIEWS

Interview requests for director of athletics Tom Holmoe or any other member of the athletic administration should be directed to associate director of athletics for communications Jon McBride at jonathanmcbride@byu.edu.

### POSTGAME MEDIA AVAILABILITY

After home games, postgame press conference will be conducted in person at LaVell Edwards Stadium. At the discretion of the visiting team, opponent interviews will be conducted in person in the visiting media room. Coach Sitake and select players will be available following the NCAA mandatory cooling off period. A direct video feed will also be sent to the press box from the BYU postgame press conference. A basic transcript of Sitake's comments from the postgame press conference will be provided with additional player quotes upon availability. For road games, BYU will conduct interviews in-person as directed by site host.


#### POLICY REMINDERS

Other than during the recognized interview times indicated, interviews and information inquiries must be initiated and arranged through the Athletic Communications office prior to being conducted. Media members should not contact directly BYU players, coaches, support staff or other athletic department personnel for any reason. Some players may not be available depending on circumstances such as classes, exams or other obligations. We support and maintain the philosophy that reports submitted via blog, Twitter or any other form of social media or mass communication should maintain the same standards of professional conduct, judgment and ethics as would any reports broadcast or published by your organization under the scrutiny of standard professional editorial guidelines and principles. We request your cooperation in our efforts to maintain a professional environment.

# **Y**

#### THIS IS COUGAR COUNTRY

- Entering 2023, the Cougars rank **No. 8 in total wins over the past 50 seasons**, winning 431 games. Only Ohio State, Oklahoma, Alabama, Georgia, Nebraska, Michigan and Penn State have won more. Over the past 11 seasons during BYU's run as an independent, the Cougars went 99-56, **ranking No. 18 in college football in total wins the last 11 years**.
- After attending its 40th bowl game last season, **BYU ranks No. 20 in bowl invitations.**
- The Cougars have also spent 266 weeks in the Associated Press Top 25, ranking No. 36 overall in college football.
- BYU boasts 23 total conference championships in its history, which ranks No. 15 in college football history.
- Players at BYU have won the Heisman Trophy, Maxwell Award, Doak Walker Award, Outland Trophy, Sammy Baugh and Davey O'Brien Awards.
- BYU has had 14 consensus All-Americans and touts seven College Football Hall of Fame members, including legendary head coach LaVell Edwards.
- BYU won the 1984 National Championship, one of just 42 schools to claim a title.



#### REMEMBERING LAVELL EDWARDS

Legendary BYU head football coach LaVell Edwards passed away Dec. 29, 2016 at the age of 86 surrounded by his wife Patti and their family.

Edwards, a coaching icon in college football, led the Cougars for 29 seasons from 1972 to 2000. He amassed 257 victories, which ranks eighth in NCAA Division I history. In addition, Edwards led BYU to the 1984 National Championship and was inducted into the College Football Hall of Fame in 2004. Before Edwards, BYU had won just 173 games in over 49 seasons and had never been to a bowl game. Since Edwards, the Cougars have won 438 games and attended 40 bowl games.

Known for his stoic sideline demeanor and quick-witted humor, Edwards was once labeled by USA Today as a "national coaching treasure." Beloved not only in coaching circles and all of Cougar Nation, but especially by the many hundreds of players under his tutelage, including current head coach Kalani Sitake who was a fullback and team captain for the Cougars.



The Polynesian Islands have become a hotbed for recruiting in recent years, but BYU has been one of the pioneers in bringing these players from Tonga, Samoa, the Hawaiian Islands and all of Polynesia to the forefront of college football since the early 1950s. About 40 members of the current roster are of Polynesian descent.

Kalani Sitake was named BYU's 14th head coach on Dec. 19, 2015, becoming the first Tongan head football coach in the NCAA. His staff includes Polynesians Fesi Sitake Harvey Unga, Justin Ena, Jack Damuni, Al Pupunu and Vince Feula.

### FORMER PLAYERS ON STAFF

There are 17 former BYU football players on the football and athletic administration staff. Members of the staff were part of Cougar teams that won the 1980 "Miracle Bowl," the 1984 National Championship, 1996 Cotton Bowl along with many other accolades.

| 100 i italional onal | inpromormp, | 1000 ootton bown | along war many outer accordace.     |
|----------------------|-------------|------------------|-------------------------------------|
| Tom Holmoe           | DB          | 1978-82          | Athletic Director                   |
| Kalani Sitake        | RB/FB       | 1994, 97-00      | Head Football Coach                 |
| Chad Lewis           | TE          | 1993-96          | Associate AD/Development            |
| Lee Johnson          | Р           | 1980-84          | Assistant Development Director      |
| Robbie Bosco         | QB          | 1981-85          | Varsity Club/Development            |
| Fui Vakapuna         | RB          | 2002-03, 06-08   | Assistant to the AD                 |
| Aaron Roderick       | WR          | 1996-98          | Pass Game Coordinator/Quarterbacks  |
| Jernaro Gilford      | DB          | 1999-03          | Cornerbacks                         |
| Justin Ena           | LB          | 1997-01          | Linebackers                         |
| Kelly Poppinga       | LB          | 2006-07          | Special Teams Coordinator/DE        |
| Harvey Unga          | RB          | 2006-09          | Running backs                       |
| Jack Damuni          | DB          | 1993-94          | Director of Football Relations      |
| Vince Feula          | DL          | 2004-05          | Director of Recruiting              |
| Jan Jorgensen        | DL          | 2005-2009        | Football Analyst                    |
| Gavin Fowler         | DB          | 2011, 14-18      | Football Analyst                    |
| Coleby Clawson       | LB          | 2008-09          | Director of FB Athletic Performance |
| Terrance Motley      | 0L          | 2011             | Director of FB Rehabilitation       |



### LAVELL EDWARDS STADIUM

LaVell Edwards Stadium with its 63,470-seat capacity is home to BYU football. Originally Cougar Stadium, it was built in 1964 and seated 30,000. It was expanded in 1982 to seat 65,000 permanent seats before official capacity became 63,470 after various refurbishments. It was renamed LaVell Edwards Stadium in 2000 at Coach Edwards' final home game of his career. Stadium record: 257-83 (.758) 2023: 1-0

### **FAMILY AFFAIR**

#### FATHERS AND SONS

Chase Roberts, WR

Petey Tuipulotu, S

BYU has a family legacy unique to many other institutions. This year's squad features 12 players with fathers who also played football at BYU.

| Raider Damuni, S    | Jack Damuni      |
|---------------------|------------------|
|                     | S (1993-94)      |
| Cade Fennegen, QB   | Garth Fennegan   |
|                     | DB (1990-93)     |
| Brayden Keim, OL    | Mike Keim        |
|                     | OL (1987-90)     |
| Marcus McKenzie, Cl | B Brian McKenzie |
|                     | RB (1996-97)     |
| Hobbs Nyberg, WR    | Brent Nyberg     |
|                     | WR (1989-90)     |
| Connor Pay, OL      | Garry Pay,       |
|                     | OL (1986, 89-92) |
| Bentley Redden, TE  | Matt Redden      |
|                     | DE (1989-92095)  |
| Isaac, Preston Rex, | Byron Rex        |
|                     | TE (1986, 89-92) |
| Quenton Rice, DB    | Rodney Rice      |

DB (1986-88)

RB (1987-91)

Kyle Roberts DB (1987, 90-93) Peter Tuipulotu

#### **BROTHERS IN ARMS**

BYU also has five sets of brothers on the current roster

| Michael and John Henry |
|------------------------|
| Aisea and Sione        |
| Ryan and Landon        |
| Isaac and Preston      |
| Austin and Dalton      |
|                        |

#### MARRIED PLAYERS

There are 31 members of the team that are married and 10 have children.

#### AVERAGE AGE

The average age of BYU's player is 21.7 years old entering the 2023 season. BYU's youngest player was 17 during fall camp and turned 18 just before the season started while its oldest will turn 27 during the season.

## **FAITH, FOOTBALL, MISSIONS - 4**

### THE CHURCH OF JESUS CHRIST OF LATTER-DAY SAINTS

The Church of Jesus Christ of Latter-day Saints is a worldwide faith of over 17 million members centered on the belief that everyone on earth is a son or daughter of a loving God and that His Son, Jesus Christ, saved the world from sin and death. Jesus Christ invites all of God's children to come unto, follow, and become more like Him. The Church has over 30,000 congregations in more than 160 countries and territories.

#### RVII'S HISTORY

The establishment of the Brigham Young Academy in 1875 offered an academically stimulating and gospel-oriented education to 29 students. The one-acre school grounds presided over by Karl G. Maeser have since developed into nearly 600 acres and more than 300 buildings. Today, BYU provides an outstanding education in an atmosphere consistent with the standards and principles of its sponsor, The Church of Jesus Christ of Latter-day Saints. The University is widely recognized for its deep commitments to inspired religious values and rigorous intellectual learning.

#### MISSIONS

Missionary service has been a staple within the BYU football program since its inception. Nearly half of all current BYU football players have served full-time, voluntary missions for The Church of Jesus Christ of Latter-day Saints. That is routinely the case. While those within the Church understand the details of what a mission entails, they can be foreign to those not of the faith.

The Church's missionary program is one of its most recognized characteristics. Latter-day Saint missionaries can be seen on the streets of hundreds of major cities in the world as well as in thousands of smaller communities. Missions last 18 months to two years. They are voluntary and self-funded. BYU student-athletes who chose to serve missions do so out of a love for Jesus Christ and a desire to serve others. Some BYU student-athletes elect to fulfill their missionary service after they graduate high school and defer their enrollment to BYU. Others take a break from studying and competing at BYU and perform their missionary service partway through their time as a student-athlete. Missionaries receive their assignment from Church headquarters and are sent to countries all throughout the world where governments allow the Church to operate. Missionaries do not request their area of assignment and do not know beforehand whether they will be required to learn a language. Due in part to the many international missionary service experiences among BYU students, more than 60 percent of the BYU student body speaks a second language.

- 65 players on the current roster served missions
- They served in 29 different countries
- They speak 16 different languages
- 54 players speak a language other than English

We request that those referring to missions use terms such as as "serving a mission," "full-time mission," "two-year mission," "missionary service," "Latter-day Saint mission," and "a mission for The Church of Jesus Christ of Latter-day Saints." We request that those referring to missions do not refer to missions as "mission trips," "Mormon missions" or "LDS missions." More information about using the full name of The Church of Jesus Christ of Latter-day Saints in the Church's style guide.

### HONOR CODE

The Honor Code helps maintain this learning environment. Initiated by students in 1949, the Honor Code helps accomplish the mission to build disciples of Jesus Christ. As faculty, administration, staff, and students voluntarily commit to conduct their lives in accordance with the principles of the gospel of Jesus Christ, they strive to maintain the highest standards in their personal conduct regarding honor, integrity, morality, and consideration of others.



Wide receiver Koa Eldredge served in Milwaukee, Wisconsin, but served in a Hmong community learning the language and culture.



Running back Enoch Nawahine spent his service in Zambia (Africa) and learned to speak Chichewa.



Linebacker Ace Kaufusi served in San Jose, California, speaking English.



Linebacker Max Tooley went to the London, England mission but served among the Chinese, learning the language.

### Players on the 2023 team who have served missions

Chaz Ah You Rancho Cucamonga, California Talan Alfrey Uruguay - Spanish Madrid, Spain - Spanish Tyler Batty Pittsburgh, Pennsylvania Jacob Boren Ty Burke Neuquen, Argentina - Spanish Guatamala City - Spanish Ben Bywater John Henry Daley Brasilia, Brazil - Portuguese Montevideo, Uruguay - Spanish Michael Daley Oakland, California - Tongan Raider Damuni Sam Dawe Singapore and Malaysia - Malay and Chinese Birmingham, Alabama Wyatt Dawe Devin Downing Eugene, Oregon Matthias Dunn Cordoba, Argentina - Spanish Koa Eldridge Milwaukee, Wisconsin - Hmong Ethan Erickson Tokyo, Japan - Japanese Mason Fakahua Auckland New Zealand - Tongan Cade Fennegan Rosario, Argentina - Spanish Will Ferrin Vancouver, Canada Lucky Finau Birmingham, Alabama Montevideo, Uruguay - Spanish Isaiah Glasker Talmage Gunther Harare, Zimbabwe - Shona and Ndebele Durban, South Africa Jake Griffin Cole Hagen Washington, DC - Spanish Ammon Hannemann Roseville, California Caden Haws St. George, Utah Nukuluve Helu Fresno, California - Tongan Weston Jones San Diego, California - Spanish Ace Kaufusi San Jose, California Scotland and Ireland Bravden Keim Kasen Krebs Boston, Massachusetts - Portuguese San Jose, California David Latu Tyler Little Conception, Chile - Spanish Logan Lutui Auckland, New Zealand - Tongan Atunaisa Mahe Nuku'alofa, Tonga - Tongan Sonny Makasini Nuku'alofa, Tonga - Tongan Marcus McKenzie Little Rock, Arkansas Bruce Mitchell Seattle, Washington Sione Moa Kingston, Jamaica - Patwa Nuku'alofa, Tonga - Tongan Simi Moala Kade Moore Phnom Penh, Cambodia - Cambodian **Enoch Nawahine** Lusaka, Zambia - Chichewa Washington, DC Connor Pay Ray Paulo Atlanta, Georgia Morgan Pyper Milan, Italy - Italian Bentley Redden Tokyo, Japan - Japanese Landon Rehkow Las Vegas, Nevada Ryan Rehkow London, England Isaac Rex Samoa - Samoan Preston Rex Osorno, Chile - Spanish Austin Riggs Zimbabwe - Ndeble, Xhosa and Shona Nuku'alofa, Tonga - Tongan Dalton Riggs Chase Roberts Calgary, Canada - Tagalog Quezon City, Phillippines - Tagalog Hinckley Ropati **Bodie Schoonover** Cape Town, South Africa Nuuletau Sellesin Houston, Texas - Spanish Ethan Slade Santiago, Chile - Spanish Justen Smith Buenos Aires, Argentina - Spanish Mata'ava Ta'ase Tokyo, Japan - Japanese Malae Tanuvasa Reno. Nevada London, England - Cantonese Max Tooley Petey Tuipulotu San José, Costa Rica - Spanish Maceio, Brazil - Portuguese Tanner Wall Crew Wakely Dallas, Texas Ben Ward Cordoba, Argentina - Spanish

### Coaches who have served missions

Kalani Sitake Oakland, California
Jay Hill Puerto Rico - Spanish
Aaron Roderick Bogata, Colombia - Spanish
Fesi Sitake Riverside, California
Kelly Popinga Ecuador - Spanish
Sione Po'uha Pittsburgh, Pennsylvania
Steve Clark Lima, Peru - Spanish



|                | BIG 12 STANDINGS |      |      |      |         |        |         |       |      |      |         |        |
|----------------|------------------|------|------|------|---------|--------|---------|-------|------|------|---------|--------|
| TEAM           | BIG 12           | PCT. | HOME | AWAY | NEUTRAL | STREAK | OVERALL | PCT.  | HOME | AWAY | NEUTRAL | STREAK |
| BYU            | 0-0              | .000 | 0-0  | 0-0  | 0-0     |        | 1-0     | 1.000 | 1-0  | 0-0  | 0-0     | W1     |
| Cincinnati     | 0-0              | .000 | 0-0  | 0-0  | 0-0     |        | 1-0     | 1.000 | 1-0  | 0-0  | 0-0     | W1     |
| Houston        | 0-0              | .000 | 0-0  | 0-0  | 0-0     |        | 1-0     | 1.000 | 1-0  | 0-0  | 0-0     | W1     |
| Iowa State     | 0-0              | .000 | 0-0  | 0-0  | 0-0     |        | 1-0     | 1.000 | 1-0  | 0-0  | 0-0     | W1     |
| Kansas         | 0-0              | .000 | 0-0  | 0-0  | 0-0     |        | 1-0     | 1.000 | 1-0  | 0-0  | 0-0     | W1     |
| Kansas State   | 0-0              | .000 | 0-0  | 0-0  | 0-0     |        | 1-0     | 1.000 | 1-0  | 0-0  | 0-0     | W1     |
| Oklahoma       | 0-0              | .000 | 0-0  | 0-0  | 0-0     |        | 1-0     | 1.000 | 1-0  | 0-0  | 0-0     | W1     |
| Oklahoma State | 0-0              | .000 | 0-0  | 0-0  | 0-0     |        | 1-0     | 1.000 | 1-0  | 0-0  | 0-0     | W1     |
| Texas          | 0-0              | .000 | 0-0  | 0-0  | 0-0     |        | 1-0     | 1.000 | 1-0  | 0-0  | 0-0     | W1     |
| UCF            | 0-0              | .000 | 0-0  | 0-0  | 0-0     |        | 1-0     | 1.000 | 1-0  | 0-0  | 0-0     | W1     |
| Baylor         | 0-0              | .000 | 0-0  | 0-0  | 0-0     |        | 0-1     | .000  | 0-1  | 0-0  | 0-0     | L1     |
| TCU            | 0-0              | .000 | 0-0  | 0-0  | 0-0     |        | 0-1     | .000  | 0-1  | 0-0  | 0-0     | L1     |
| Texas Tech     | 0-0              | .000 | 0-0  | 0-0  | 0-0     |        | 0-1     | .000  | 0-0  | 0-1  | 0-0     | L1     |
| West Virginia  | 0-0              | .000 | 0-0  | 0-0  | 0-0     |        | 0-1     | .000  | 0-0  | 0-1  | 0-0     | L1     |

#### FIRST YEAR IN THE BIG 12 CONFERENCE

BYU embarks on its inaugural season as a member of the Big 12 Conference after 12 years as an independent program. The Cougars finished the Independence Era with a record of 99-56. The 99 wins tied for No. 18 in college football over those 11 seasons. The Cougars enter the league, along with newcomers Cincinnati, Houston and UCF, looking to make an immediate competitive impact. BYU has faced every member of the current Big 12 makeup, with an all-time record of 24-23 against members of the conference.

#### **BIG 12 BIOGRAPHY**

The Big 12 enters its 28th year as one of the nation's premier athletic conferences under the direction of Commissioner Brett Yormark. In his brief time at the helm, Yormark has elevated the Conference to new heights, placing an emphasis on marketing, brand building and storytelling that has resonated across the college athletics landscape. The Big 12 is comprised of 14 institutions after welcoming BYU, UCF, Cincinnati and Houston on July 1, 2023. TCU and West Virginia were the first new additions since inception when they joined the league on July 1, 2012. Baylor, Iowa State, Kansas, Kansas State, Oklahoma, Oklahoma State, Texas and Texas Tech are legacy members. In 2024, the Big 12 will add Utah, Colorado, Arizona and Arizona State as Texas and Oklahoma will depart for the SEC, giving the Big 12 a total of 16 member institutions for the 2024 season.

The 2022-23 academic year saw the Conference reach new frontiers with TCU becoming the first league school to reach the College Football Playoff National Championship game. Texas captured the NCAA Women's Volleyball title as well as the Women's Outdoor Track & Field national championship. Oklahoma earned its second straight NCAA Women's Gymnastics trophy and was crowned Women's College World Series champions for the third consecutive season. NCAA Championship runner-up finishes were notched by Oklahoma State Men's Cross Country, Texas Women's Swimming & Diving and UT Women's Indoor Track & Field. NCAA individual titles were collected by 23 student-athletes. The Big 12 tied its own record as the only league to place 70 percent of men's basketball teams in the NCAA Championship and 80 percent of football squads in bowl games in the same academic year, also accomplishing the feat in 2017-18.

|                 |            |             |          | BI                           | G 12 CO  | OMPOS     | SITE SO  | CHEDU    | LE   |                |          |          |          |              |
|-----------------|------------|-------------|----------|------------------------------|--|-----------|----------|----------|--|----------------|----------|----------|----------|--------------|
|                 | 9/02       | 9/09        | 9/16     | 9/23                         | 9/30   | 10/07     | 10/14    | 10/21    | 10/28  | 11/04          | 11/11    | 11/18    | 11/25    | 12/02        |
| 昼               | *          | 뱅           | *        | ~                            | The state of the s | T         | BYE      | <u> </u> | STATE OF   | H              | <b>*</b> | TCU      | *        |              |
| <b>3</b>        | SH         |             |          | <b>%</b>                     | <b>Č</b>   | BYE       | TCU      | T        | ~  | *              | STATE    | <b>@</b> | <u>A</u> |              |
| U.              | (Thurs)    | •           | V        | R.                           | 퇀  | <b>\$</b> | BYE      | Ð        | *  | <u>Ë</u>       | <u> </u> | Ŧ        | ų,       | DR I         |
| <u><b>Ë</b></u> | <u>EKU</u> | Patt        | M        | Q                            | (Fri)  | BYE       | STATE    | 퇀        | <u>Æ</u>   | Up             | Ч        | *        | \$       | PEPPER BIG   |
| H               | *          | R           | TCU      | SH                           | Ŧ  | BYE       | (Thurs)  | *        | 7  | 퇀              | Ë        | <u> </u> | U.       | B R3         |
| STATE           |            | <b>7</b> 26 |          | <u> </u>                     | Ð  | TCU       | <u>Č</u> | BYE      | 昼  | \$             | €        | *        | 7        |              |
|                 | (Thurs)    | I           | EVADA    | •                            | *  | U.        | <u>Æ</u> | BYE      | Q  | STATE          | Ŧ        | <b>*</b> | Ë        | 12 FOOTBALL  |
| C               | SELO       | T           | <b>®</b> | Te <sub>F</sub>              | BYE  | (Fri)     | Ŧ        | TCU      | Ч  | *              | 퇀        | \$       | STATE    | ОТВА         |
| Q               | *          | - A.        | Tulsa    | <u>Ë</u>                     | STATE  | (Dalias)  | BYE      | U.       | <b>\$</b>  | <u>Æ</u>       | *        | ₩        | TCU      | רר כו        |
|                 | 6          | *           | <b>@</b> | STATE OF THE PERSON NAMED IN | BYE  | (71)      | \$       | *        | <u>É</u>   | Ð              | U.       | H        | •        | HAMI         |
| TCU             | P          | ·N          | ų,       | þ                            | <b>&gt;&gt;</b>  | 87.00     | •        | (C       | BYE  | Tr<br>(Thurs)  | ~        | 啣        | <b>Q</b> | CHAMPIONSHIP |
| *               | R          | <b>(3</b> ) | *        | 野                            | \$   | (Collas)  | BYE      | Ч        | •  | <b>*</b>       | TCU      |          | T        | HIP          |
| T               | **         | 0           | <b>T</b> | *                            | ¥  | 野         | <b>R</b> | ₩        | BYE  | TCU<br>(Thurs) | \$       | Up.      | (PH)     |              |
| *               |            | p           | Patt     | T                            | TCU  | BYE       | TH.      | <u> </u> | The state of the s | •              | Ð        | <u>Ĉ</u> | 퇀        |              |

#### AP Top 25

| RK | TEAN | 1              | REC | PTS  | TRENE |
|----|------|----------------|-----|------|-------|
| 1  | G    | Georgia (60)   | 0-0 | 1572 | NR    |
| 2  | M    | Michigan (2)   | 0-0 | 1490 | NR    |
| 3  | ı®ŧ  | Ohio State (1) | 0-0 | 1400 | NR    |
| 4  | A    | Alabama        | 0-0 | 1398 | NR    |
| 5  | ran  | LSU            | 0-0 | 1276 | NR    |
| 6  | S    | USC            | 0-0 | 1245 | NR    |
| 7  | •    | Penn State     | 0-0 | 1177 | NR    |
| 8  | 0    | Florida State  | 0-0 | 1147 | NR    |
| 9  | 4    | Clemson        | 0-0 | 1032 | NR    |
| 10 | W    | Washington     | 0-0 | 977  | NR    |
| 11 | ~    | Texas          | 0-0 | 882  | NR    |
| 12 | T    | Tennessee      | 0-0 | 868  | NR    |
| 13 | 祌    | Notre Dame     | 0-0 | 863  | NR    |
| 14 | 00   | Utah           | 0-0 | 811  | NR    |
| 15 | O    | Oregon         | 0-0 | 732  | NR    |
| 16 | 7    | Kansas State   | 0-0 | 501  | NR    |
| 17 | TCU  | TCU            | 0-0 | 416. | NR    |
| 18 |      | Oregon State   | 0-0 | 406  | NR    |
| 19 | 4    | Wisconsin      | 0-0 | 386  | NR    |
| 20 | Q    | Oklahoma       | 0-0 | 296  | NR    |
| 21 | Œ    | North Carolina | 0-0 | 292  | NR    |
| 22 | Max  | Ole Miss       | 0-0 | 281  | NR    |
| 23 | ATR. | Texas A&M      | 0-0 | 227  | NR    |
| 24 |      | Tulane         | 0-0 | 224  | NR    |
| 25 | 2    | Iowa           | 0-0 | 131  | NR    |

#### Complete Rankings

Others receiving votes: Texas Tech 101, South Carolina 73, UCL 4.66, UTSA 64, Arkansas 22, Boise State 17, Pittsburgh 16, Kentucky 14, Troy 10, Kansas 10, Louisville 10, Aubum 7, Minnesota 6, Toledo 4, Mississippi State 4, Duke 4, Florida 4, Illinois 3, Coastal Carolina 3, Baylor 3, Liberty 1, James Madison 1, NC State 1, South Alabama 1

#### AFCA Coaches Poll

| RK | TEAN      | 1              | REC | PTS  | TREND |
|----|-----------|----------------|-----|------|-------|
| 1  | G         | Georgia (61)   | 0-0 | 1643 | NR    |
| 2  | M         | Michigan       | 0-0 | 1510 | NR    |
| 3  | A         | Alabama (4)    | 0-0 | 1489 | NR    |
| 4  | 8         | Ohio State (1) | 0-0 | 1485 | NR    |
| 5  | LSU       | LSU            | 0-0 | 1294 | NR    |
| 6  | 8         | USC            | 0-0 | 1228 | NR    |
| 7  | •         | Penn State     | 0-0 | 1181 | NR    |
| 8  | 0         | Florida State  | 0-0 | 1145 | NR    |
| 9  | #         | Clemson        | 0-0 | 1078 | NR    |
| 10 | T         | Tennessee      | 0-0 | 991  | NR    |
| 11 | W         | Washington     | 0-0 | 941  | NR    |
| 12 | ~         | Texas          | 0-0 | 848  | NR    |
| 13 | *         | Notre Dame     | 0-0 | 841  | NR    |
| 14 | 300       | Utah           | 0-0 | 839  | NR    |
| 15 | O         | Oregon         | 0-0 | 820  | NR    |
| 16 | TCD       | TCU            | 0-0 | 655  | NR    |
| 17 | 7         | Kansas State   | 0-0 | 440  | NR    |
| 18 |           | Oregon State   | 0-0 | 365  | NR    |
| 19 | P         | Oklahoma       | 0-0 | 320  | NR    |
| 20 | 6         | North Carolina | 0-0 | 315  | NR    |
| 21 | -         | Wisconsin      | 0-0 | 309  | NR    |
| 22 | Ob<br>Mas | Ole Miss       | 0-0 | 303  | NR    |
| 23 | æ         | Tulane         | 0-0 | 225  | NR    |
| 24 | T         | Texas Tech     | 0-0 | 200  | NR    |
| 25 | ATA       | Texas A&M      | 0-0 | 196  | NR    |

Complete Rankings

Others receiving votes: Iowa 169, South Carolina 89, Florida 63, UTSA 59, Pittsburgh 52, UCLA 42, Kentucky 34, Baylor 28, Troy 25, Arkansas 20, Fresno State 19, NC State 19, Boise State 18, Auburn 18, Minami 16, Minnesota 16, Mississippi State 13, Oklahoma State 12, Missouri 11, Maryland 10, SMU 8, South Alabama 8, Illinois 7, Air Force 6, Wake Forest 6, Toledo 5, Washington State 4, Houston 3, BYU 2, Duke 2, Arizona 2, Kansas 1, James Madison 1, Memphis 1





#### **GENERAL INFO**

University Established: 1897

Enrollment: 14,330 Location: Cedar City, Utah Home: Eccles Stadium (8,500) Football Conference: WAC (FCS)

2022 Season: 5-6 (2-3) – A five-game mid-season slide derailed the Thunderbirds campaign before they ended on a high note with a 17-7 win over Sam Houston and finished

tied for fourth in the WAC.

#### **COACHING STAFF**

Head Coach: DeLane FitzgeraldSecond season at Southern Utah

Frostburg State (MD) head coach (2014-21)Southern Virginia head coach (2009-13)

• Bethel College (TN) Offensive Coordinator (2008)

• Played at Potomac State College

Defensive Coordinator and Safeties: John Kelling Offensive Coordinator and Quarterbacks: Tye Hiatt

Running Backs: Darrius G. Smith

Linebackers and Special Teams: Shay McClure

Defensive Ends: Shawn Magginson Interior Defensive Line: Ryan Hunt

Tight Ends: Will Brunson Wide Receivers: Brady Measom Corners: Chima Chindah Offensive Line: Matt White

#### **BYU-Southern Utah Series**

All-Time Series: 1-0 (BYU leads)

At BYU: 1-0

Last Meeting: BYU 37, Southern Utah 7 (Nov. 12, 2016)

### Did you know?

Six current BYU coaches trace their coaching roots back to Southern Utah. Kalani Sitake, Aaron Roderick, Fesi Sitake, Steve Clark, Justin Ena and Jernaro Gilford each previously worked as assistant coaches for the Thunderbirds.

# Saturday, Sept. 9 | Big 12 Now on ESPN+ LaVell Edwards Stadium (63,470) | Provo, Utah

| Statistic   | National ( | Conference | Value |
|---|------------|------------|-------|
| Statistic   | Rank       | Rank       | Value |
| 3rd Down Conversion Pct (113 ranked)                              | 42         | 2          | 0.385 |
| 3rd Down Conversion Pct Defense (113 ranked)                      | 33         | 1          | 0.308 |
| 4th Down Conversion Pct (65 ranked)                               | 65         | 4          | 0.000 |
| 4th Down Conversion Pct Defense (83 ranked)                       | 83         | 5          | 1.000 |
| Blocked Kicks (3 ranked)  | 3          | 1          |       |
| Blocked Kicks Allowed (111 ranked)                                | 1          | 1          | (     |
| Blocked Punts (1 ranked)  | 1          | 1          | -     |
| Blocked Punts Allowed (113 ranked)                                | 1          | 1          | -     |
| Completion Percentage (112 ranked)                                | 89         | 7          | 0.50  |
| Defensive TDs (5 ranked)  |            |            |       |
| Fewest Penalties (113 ranked)                                     | 71         | 4          |       |
| Fewest Penalties Per Game (112 ranked)                            | 75         | 5          | 8.0   |
| Fewest Penalty Yards (113 ranked)                                 | 81         | 5          | 7     |
| Fewest Penalty Yards Per Game (112 ranked)                        | 84         | 5          | 71.0  |
| First Downs Defense (113 ranked)                                  | 34         | 2          | 18    |
| First Downs Offense (113 ranked)                                  | 102        | 7          | 10    |
| Fumbles Lost (113 ranked)   | 1          | 1          | -     |
| Frenchise December (00 content)                                   |            |            |       |
| Fumbles Recovered (20 ranked) Kickoff Return Defense (113 ranked) | 111        | 7          | 50.0  |
| Kickoff Returns (102 ranked)                                      | 91         | 6          | 12.2  |
|   | 16         | 4          | 42.3  |
| Net Punting (110 ranked) Passes Had Intercepted (111 ranked)      | 10         | 1          | 42.3  |
| Passes Intercepted (111 ranked) Passes Intercepted (21 ranked)    | 1          | 1          |       |
|   |            |            |       |
| Passing Offense (113 ranked)                                      | 81         | 6          | 139.  |
| Passing Yards Allowed (113 ranked)                                | 65         | 4          | 236.  |
| Passing Yards per Completion (113 ranked)                         | 11         | 1          | 15.4  |
| Punt Return Defense (113 ranked)                                  | 7          | 2          | 0.0   |
| Punt Returns (113 ranked)   | 108        | 7          | -1.0  |
| Red Zone Defense (64 ranked)                                      | 64         | 3          | 1.00  |
| Red Zone Offense (104 ranked)                                     | 1          | 1          | 1.00  |
| Rushing Defense (113 ranked)                                      | 45         | 2          | 135.  |
| Rushing Offense (112 ranked)                                      | 83         | 6          | 87.   |
| Sacks Allowed (113 ranked)  | 1          | 1          | 0.0   |
| Scoring Defense (113 ranked)                                      | 43         | 3          | 24.   |
| Scoring Offense (105 ranked)                                      | 52         | 5          | 21.   |
| Tackles for Loss Allowed (113 ranked)                             | 9          | 1          | 3.0   |
| Team Passing Efficiency (113 ranked)                              | 41         | 4          | 133.2 |
| Team Passing Efficiency Defense (113 ranked)                      | 62         | 4          | 143.3 |
| Team Sacks (88 ranked)  | 50         | 2          | 1.0   |
| Team Tackles for Loss (111 ranked)                                | 63         | 4          | 4.    |
| Time of Possession (113 ranked)                                   | 45         | 2          | 30:4  |
| Total Defense (113 ranked)  | 48         | 2          | 371.  |
| Total Offense (113 ranked)  | 86         | 7          | 226.  |
| Turnover Margin (113 ranked)                                      | 48         | 3          | 0.0   |
| Turnovers Gained (51 ranked)                                      |            |            |       |
| Turnovers Lost (112 ranked)                                       | 1          | 1          | -     |
|   |            |            |       |

### **SOUTHERN UTAH 2023 SCHEDULE**

| Date     | Opponent              | Result/Location     |
|----------|-----------------------|---------------------|
| Aug. 31  | at Arizona State      | L 24-21             |
| Sept. 9  | at BYU                | Provo, Utah         |
| Sept. 16 | at UC Davis           | Davis, Calif.       |
| Sept. 23 | vs. Western Illinois  | Cedar City, Utah    |
| Sept. 30 | vs. Central Arkansas  | Cedar City, Utah    |
| Oct. 7   | at Tarleton           | Stephenville, Texas |
| Oct. 21  | vs. Austin Peay       | Cedar City, Utah    |
| Oct. 28  | vs. Abilene Christian | Cedar City, Utah    |
| Nov. 4   | vs. Lincoln (CA)      | Cedar City, Utah    |
| Nov. 11  | at Stephen F. Austin  | Nacogdoches, TX     |
| Nov. 18  | at Utah Tech          | St. George, Utah    |
|          |                       |                     |

| ,  |                |   |           |                   |                |                |   |
|--|----------------|---|-----------|-------------------|----------------|----------------|---|
| NUMERICAL ROSTER No. Name  | Pos.           | # NAME<br>3 Ah You, Chaz  | POS.      | <b>НТ.</b><br>6-2 | <b>WT.</b> 220 | YR.<br>R-Sr.   | HOMETOWN/LAST SCHOOL<br>Saratoga Springs, UT/Westlake HS  |
| 0 Epps, Kody<br>0 Robinson, Jakob  | WR<br>CB       | 25 Alfrey, Talan<br>35 Allen, Zion                                  | S<br>CB   | 6-2<br>6-1        | 205<br>160     | R-So.<br>R-Fr. | Auburn, WA / Auburn Mountainview HS<br>Stockton, CA / Manteca HS  |
| <ol> <li>Harper, Micah</li> </ol>  | S              | 13 Bagnah, Isaiah<br>19 Bamba, Mory                                 | DE<br>CB  | 6-4               | 235<br>185     | R-Jr.<br>R-Jr. | Lethbridge, Can. / Boise State<br>Menomonee Falls, WI / Tyler JC  |
| 1 Hill, Keanu<br>2 Bywater, Ben  | WR<br>LB       | 92 Batty, Tyler   | DE<br>QB  | 6-5<br>6-1        | 270<br>200     | Jr.<br>R-So.   | Payson, UT / Payson HS San Clemente, CA / San Clemente HS   |
| 2 Bywater, Ben<br>2 Roberts, Chase<br>3 Ah You, Chaz<br>3 Robbins, Aidan                                     | WR<br>LB       | 20 Boren, Jacob   | CB        | 5-9               | 175            | Sr.            | Salt Lake City, UT / Highland HS  |
| 3 Robbins, Aidan<br>4 Christensen, Caleb   | RB<br>CB<br>RB | 19 Bowers, Jackson<br>32 Burke, Ty                                  | TE<br>S   | 6-5<br>6-1        | 245<br>180     | Fr.<br>Fr.     | Mesa, AZ / Mountainview HS<br>Syracuse, UT / Syracuse HS  |
| 4 Christensen, Caleb 4 Davis, Miles 5 Heckard, Eddie 5 Lassiter, Darius 7 Garrett, Kamden 7 Ropati, Hinckley | CB             | 18 Burton, Ryder<br>2 Bywater, Ben                                  | QB<br>LB  | 6-2<br>6-3        | 205<br>235     | Fr.<br>R-Jr.   | Springville, UT / Springville HS Salt Lake City, UT / Olympus HS  |
| 5 Lassiter, Darius<br>7 Garrett, Kamden  | WR<br>CB       | <ul><li>79 Chidester, Kaden</li><li>4 Christensen, Caleb</li></ul>  | OL<br>CB  | 6-8<br>5-10       | 300<br>183     | Fr.<br>Jr.     | Richfield, UT / Richfield HS<br>Smithfield, UT / Sky View HS  |
| 7 Ropati, Hinckley<br>10 Slovis, Kedon   | RB<br>QB       | 49 Coleman, Nason<br>91 Cravens, Jackson                            | TE<br>DT  | 6-2<br>6-2        | 225<br>305     | Fr.<br>R-Sr.   | Chandler, AZ / Chandler HS Provo, UT / Boise State  |
| 10 Vongphachanh, AJ<br>11 Fennegan, Cade   | LB<br>QB       | 46 Daley, John Henry  | DE        | 6-5<br>6-2        | 230<br>235     | Fr.<br>R-So.   | Alpine, UT / Lone Peak HS   |
| 11 Taggart, Harrison   | LB             | 45 Daley, Michael<br>33 Damuni, Raider                              | DE<br>S   | 6-1               | 210            | Fr.            | Alpine, UT / Lone Peak HS<br>Provo, UT / Timpview HS  |
| 12 Moore, Malik<br>12 Retzlaff, Jake<br>13 Bagnah, Isaiah  | S<br>QB        | 43 Danielson, Naseri<br>4 Davis, Miles                              | LB<br>RB  | 6-0<br>6-0        | 205<br>215     | Fr.<br>R-So.   | Stockton, CA / St. Mary's HS<br>Las Vegas, NV / Las Vegas HS  |
| 13 Phillips, Jojo  | DE<br>WR       | 75 Dawe, Sam<br>98 Dawe, Wyatt                                      | OL<br>DL  | 6-3<br>6-0        | 305<br>295     | R-Fr.<br>So.   | Spanish Fork, UT /Spanish Fork HS<br>Pleasant Grove, UT / Southern Utah   |
| 15 Billoups, Nick<br>15 Ebunoha, Chika   | QB<br>S        | 31 Doe, Kevin<br>88 Downing, Devin                                  | WR<br>WR  | 6-3<br>6-1        | 190<br>190     | Fr.<br>Fr.     | Salt Lake City, UT / East HS<br>American Fork, UT / American Fork HS  |
| 16 Glasker, Isaiah<br>16 Hagen, Cole   | LB<br>QB       | 29 Dunlap, Jayden<br>97 Dunn, Matthias                              | CB<br>K   | 6-0               | 173<br>200     | Jr.<br>Fr.     | Carson, CA / Cerritos College<br>Heber City, UT/ Wasatch HS   |
| 17 Marion, Keelan<br>17 Rex, Preston   | WR<br>S        | 15 Ebunoha, Chika   | S         | 6-0               | 185            | R-Fr.          | Tucson, AZ / Marana HS  |
| 18 Burton, Ryder   | QB<br>LB       | 56 Eichorn, Jake<br>80 Eldredge, Koa                                | OL<br>WR  | 6-5<br>5-11       | 295<br>195     | R-So.<br>Fr.   | Beaver, UT / Weber State<br>Honolulu, HI / Punahou HS   |
| 18 Kaufusi, Ace<br>19 Bamba, Mory  | CB             | 0 Epps, Kody<br>87 Erickson, Ethan                                  | WR<br>TE  | 5-11<br>6-5       | 187<br>235     | R-So.<br>R-So. | Los Angeles, CA / Mater Dei HS<br>Laie, HI / Kahuku HS  |
| 19 Bowers, Jackson<br>20 Boren, Jacob  | TE<br>CB       | 54 Esera, Siale<br>76 Etienne, Caleb                                | LB<br>OL  | 6-3<br>6-8        | 245<br>330     | Fr.<br>R-Jr.   | Provo, UT / Timpview HS<br>New Orleans, LA / Oklahoma State   |
| 20 Smith, Deion<br>21 Flowers, Dylan   | RB<br>CB       | 22 Fakahua, Mason   | TE        | 6-2<br>6-3        | 240            | Jr.<br>R-Fr.   | Cedar City, UT / Cedar City HS  |
| 21 Nawahine, Enoch   | RB<br>TE       | 68 Falaniko, Peter<br>11 Fennegan, Cade                             | OL<br>QB  | 6-2               | 315<br>190     | R-So.          | St. George, UT / Pine View HS Dallas, TX / Woodrow Wilson HS  |
| 22 Hannemann, Ammon  | LB             | 44 Ferrin, Will<br>49 Finau, Lucky                                  | K<br>LB   | 6-3<br>5-11       | 175<br>225     | R-So.<br>Fr.   | Kaysville, UT / Boise State<br>Sandy, UT / Alta HS  |
| 23 Nyberg, Hobbs<br>24 Rehkow, Ryan  | WR<br>P/K      | 65 Fitzgerald, lan<br>21 Flowers, Dylan                             | OL<br>CB  | 6-6<br>5-11       | 305<br>180     | R-Sr.<br>R-So. | Hawthorn Woods, IL / Missouri State<br>Playa Del Ray, CA / Southern Utah  |
| 25 Alfrey, Talan<br>26 Pyper, Morgan   | S<br>RB        | 7 Garrett, Kamden   | CB<br>LB  | 5-11<br>6-5       | 185<br>220     | Sr.<br>R-Fr.   | Las Vegas, NV / Weber State   |
| 27 Martin, LJ<br>28 Wall, Tanner   | RB<br>S        | 77 Griffin, Jake  | 0L        | 6-5               | 285            | Fr.            | South Jordan, UT/Bingham HS<br>Mesa, AZ / Red Mountain HS   |
| 29 Dunlap, Jayden<br>29 Hill, Jake   | CB<br>WR       | 36 Gunther, Talmage<br>16 Hagen, Cole                               | WR<br>QB  | 5-11<br>6-1       | 190<br>185     | R-Jr.<br>Fr.   | Highland, UT / Lone Peak HS<br>Draper, UT / Corner Canyon HS  |
| 30 Hall, Miles   | LB             | 30 Hall, Miles<br>22 Hannemann, Amm                                 | on LB     | 6-1<br>6-2        | 205<br>218     | Fr.<br>R-Jr.   | St. George, UT / Skyline HS<br>Highland, UT / Lone Peak HS  |
| 30 Helu, Nukuluve<br>30 Rice, Quenton  | RB<br>CB       | 1 Harper, Micah<br>95 Haws, Caden                                   | S<br>DT   | 5-10<br>6-2       | 192<br>310     | R-So.<br>R-Jr. | Chandler, AZ / Basha HS<br>Little Rock, AR / Pulaski Academy  |
| 31 Doe, Kevin<br>31 Tooley, Max  | WR<br>LB       | 5 Heckard, Eddie  | CB        | 5-10              | 190            | R-Sr.          | Las Vegas, NV / Weber State   |
| 32 McKenzie, Marcus<br>32 Burke, Ty  | CB<br>S        | 30 Helu, Nukuluve<br>86 Henry, Dom                                  | RB<br>WR  | 6-1<br>5-11       | 215<br>175     | Fr.<br>R-Fr.   | Tooele, UT / Tooele HS<br>St. Augustine, FL / Nease HS  |
| 32 Burke, Ty<br>33 Damuni, Raider<br>34 Kaufusi, Maika   | S<br>S<br>LB   | 29 Hill, Jake<br>1 Hill, Keanu                                      | WR<br>WR  | 6-2<br>6-4        | 190<br>215     | Fr.<br>R-Jr.   | St. George, UT / Snow Canyon HS<br>Euless, TX / Trinity HS  |
| 35 Allen, Zion   | CB<br>TE       | 53 Jackson, Fisher<br>36 Johnson, Evan                              | LB<br>CB  | 6-5<br>6-0        | 230<br>175     | Jr.<br>R-Fr.   | South Jordan, UT / Herriman HS<br>Monterey, CA / Stevenson HS   |
| 36 Gunther, Talmage  | WR             | 73 Jones, Weston  | OL<br>K   | 6-5<br>6-0        | 285<br>190     | Fr.            | Romeo, MI / Romeo HS<br>Honolulu, HI / Punahou HS   |
| 36 Johnson, Evan<br>37 Kapisi, Jordan  | CB<br>K        | 18 Kaufusi, Ace   | LB        | 6-4               | 218            | Fr.            | Kahuku, HI / Kahuku HS  |
| 37 Tanuvasa, Malae<br>38 Wakley, Crew  | S<br>S         | 34 Kaufusi, Maika<br>64 Keim, Brayden                               | LB<br>OL  | 6-3<br>6-9        | 215<br>310     | Fr.<br>R-Jr.   | Cottonwood Heights, UT / Alta HS<br>Sandy, UT / Alta HS   |
| 39 Rehkow, Landon<br>41 Moa, Sione   | P/K<br>LB      | 82 Kingston, Parker<br>50 Krebs, Kason                              | WR<br>LB  | 5-11<br>6-0       | 180<br>210     | R-Fr.<br>R-Fr. | Layton, UT / Roy HS<br>Sunset Beach, HI / Southern Utah   |
| 42 Paulo, Ray<br>42 Tuipulotu, Petey   | TE<br>S        | 61 Lapuaho, Weylin<br>5 Lassiter, Darius                            | OL<br>WR  | 6-4<br>6-3        | 305<br>210     | So.<br>R-Sr.   | South Jordan, UT / Utah State<br>Chandler, AZ / Eastern Michigan  |
| 43 Danielson, Naseri   | LB             | 90 Latu, David  | DT<br>OL  | 6-4<br>6-6        | 300<br>295     | So.<br>R-So.   | Bountiful, UT / Snow College  |
| 44 Ferrin, Will<br>45 Daley, Michael   | K<br>DE        | 59 Lutui, Logan   | DE        | 6-2               | 250            | R-Jr.          | Gridley, CA / Gridley HS / Butte College<br>West Valley City, UT / Weber State/Hunter F                         |
| 46 Daley, John Henry<br>47 Riggs, Dalton   | DE<br>LS       | 62 Mahe, Atunaisa<br>54 Maile, Paul                                 | DT<br>OL  | 6-1<br>6-2        | 315<br>300     | R-Sr.<br>R-Sr. | West Jordán, ÚT / West Jordan HS<br>Salt Lake City, UT / Utah   |
| 48 Schoonover, Bodie<br>49 Coleman, Nason  | DE<br>TE       | <ul> <li>51 Makasini, Sonny</li> <li>93 Mangelson, Blake</li> </ul> | OL<br>DE  | 6-3<br>6-5        | 320<br>260     | R-Fr.<br>Jr.   | Provo, UT /Timpview HS<br>Nephi, UT / Juab HS   |
| 49 Finau, Lucky<br>50 Krebs, Kason   | LB<br>LB       | 17 Marion, Keelan<br>27 Martin, LJ                                  | WR<br>RB  | 6-0<br>6-2        | 200<br>205     | R-So.<br>Fr.   | Atlanta, GA / Uconn<br>El Paso, TX / Canutillo HS   |
| 51 Makasini, Sonny<br>52 Ward, Ben   | OL<br>OL       | 32 McKenzie, Marcus<br>96 Mitchell, Bruce                           |           | 5-11<br>6-4       | 172<br>300     | Fr.<br>So.     | St. George, UT / Pine View HS Kamas, UT/South Summit HS   |
| 53 Jackson, Fisher   | LB             | 58 Moa, Aisea   | DE        | 6-2               | 245            | R-Fr.          | North Ogden, UT/Weber HS  |
| 54 Esera, Siale<br>54 Maile, Paul  | LB<br>OL       | 41 Moa, Sione<br>69 Moala, Simi                                     | LB<br>OL  | 6-1<br>6-7        | 230<br>310     | R-So.<br>R-Sr. | North Ogden, UT/Weber HS<br>Inglewood, CA / Utah  |
| 55 Paulo, Joseph<br>56 Eichorn, Jake   | OL<br>OL       | 89 Moore, Kade<br>12 Moore, Malik                                   | WR<br>S   | 5-11<br>6-0       | 185<br>195     | R-So.<br>R-Sr. | Lehi, UT / Lehi HS<br>San Diego, CA / Point Loma HS   |
| 56 Sellesin, Nuuletau<br>58 Moa, Aisea   | DE<br>DE       | 21 Nawahine, Enoch<br>94 Nelson, John                               | RB<br>DT  | 5-11<br>6-4       | 210<br>280     | R-So.<br>Jr.   | Kahuku, Hi / Utah State<br>Salem, UT / Salem Hills HS   |
| 59 Lutui, Logan<br>60 Little, Tyler  | DE<br>OL       | 23 Nyberg, Hobbs<br>85 Olsen, Anthony                               | WR<br>TE  | 5-10<br>6-4       | 195<br>235     | Jr.<br>R-Fr.   | Dixie, UT / Dixie HS Salt Lake City, UT / Olympus HS  |
| 61 Lapuaho, Weylin<br>62 Mahe, Atunaisa  | ÖL<br>DT       | 74 Ostler, Trevin   | 0L        | 6-4               | 310            | R-Fr.          | Bountiful, UT / Bountiful HS  |
| 64 Keim, Brayden   | OL<br>OL       | 55 Paulo, Joseph<br>42 Paulo, Ray                                   | OL<br>TE  | 6-8<br>6-3        | 330<br>255     | Jr.<br>R-Jr.   | San Mateo, CA / College of San Mateo<br>Pago Pago, Samoa / Allan Hancock College<br>Highland, UT / Lone Peak HS |
| 68 Falaniko, Peter   | 0L             | 70 Pay, Connor<br>13 Phillips, Jojo                                 | OL<br>WR  | 6-5<br>6-5        | 305<br>195     | Jr.<br>Fr.     | Lancaster, CA / Sierra Canyon HS  |
| 69 Moala, Simi<br>70 Pay, Connor   | OL<br>OL       | 35 Redden, Bentley<br>39 Rehkow, Landon                             | TE<br>P/K | 6-5<br>6-1        | 225<br>178     | Fr.<br>Fr.     | San Clemente, CA / San Clemente HS<br>Veradale, WA / Central Valley HS  |
| 73 Jones, Weston<br>74 Ostler, Trevin  | OL<br>OL       | 24 Rehkow, Ryan<br>12 Retzlaff, Jake                                | P/K<br>QB | 6-5<br>6-1        | 235<br>205     | Jr.<br>Jr.     | Spokane, WA / Central Valley HS<br>Corona, CA / Riverside City College  |
| 75 Dawe, Sam<br>76 Etienne, Caleb  | OL<br>OL       | 83 Rex, Isaac   | TE        | 6-6               | 255            | R-Jr.          | San Clemente, CA / San Clemente HS  |
| 77 Griffin, Jake<br>78 Suamataia, Kingsley   | ÖL<br>OL       | 17 Rex, Preston<br>30 Rice, Quenton                                 | S<br>CB   | 6-0<br>6-1        | 193<br>195     | R-Fr.<br>R-So. | San Clemente, CA / San Clemente HS<br>Las Vegas, NV / Faith Lutheran HS   |
| 79 Chidester, Kaden  | OL             | 84 Riggs, Austin<br>47 Riggs, Dalton                                | LS<br>LS  | 6-4<br>6-3        | 230<br>225     | Jr.<br>R-Fr.   | Eagle, ID / Eagle HS<br>Eagle, ID / Eagle HS  |
| 80 Eldredge, Koa<br>82 Kingston, Parker  | WR<br>WR       | 3 Robbins, Aidan<br>2 Roberts, Chase                                | RB<br>WR  | 6-3<br>6-4        | 240<br>205     | R-Jr.<br>R-So. | Louisville, KY / UNLV<br>Highland, UT / American Fork HS  |
| 83 Rex, Isaac<br>84 Riggs, Austin  | TE<br>LS       | <ol> <li>Robinson, Jakob</li> </ol>                                 | CB<br>RB  | 5-11              | 170            | Jr.            | Orem, UT / Orem HS / Utah State   |
| 85 Olsen, Anthony<br>86 Henry, Dom   | TE<br>WR       | 48 Schoonover, Bodie  | DE        | 5-9<br>6-3        | 215<br>250     | Sr.<br>R-Fr.   | Downey, CA / Cerritos College American Fork, UT / American Fork HS  |
| 87 Erickson, Ethan<br>88 Downing, Devin  | TE<br>WR       | 56 Sellesin, Nuuletau<br>90 Singh, Joshua                           | DT        | 6-1<br>6-0        | 247<br>275     | R-So.<br>R-So. | Woods Cross, UT / Weber State<br>Orem, UT / Orem HS   |
| 89 Moore, Kade   | WR<br>DT       | 26 Slade, Ethan<br>10 Slovis, Kedon                                 | S<br>QB   | 6-0<br>6-3        | 190<br>215     | R-So.<br>R-Sr. | Orem, UT / Orem HS<br>Scottsdale, AZ / USC/Pittsburgh   |
| 91 Cravens, Jackson  | DT             | 20 Smith, Deion<br>78 Suamataia, Kingsle                            | RB        | 6-0<br>6-6        | 200<br>325     | R-Sr.<br>R-So. | Houston, TX / Colorado Orem, UT/Orem HS   |
| 92 Batty, Tyler<br>93 Mangelson, Blake<br>94 Nelson, John  | DE<br>DE       | 99 Ta'ase, Mata'ava   | TE<br>LB  | 6-3               | 255            | Jr.            | Mesa, AZ / Southern Utah<br>Draper, UT / Oregon   |
| 95 Haws, Caden   | DT<br>DT       | 11 Taggart, Harrison<br>37 Tanuvasa, Malae                          | S         | 6-1<br>6-0        | 235<br>180     | R-Fr.<br>Fr.   | Highland, UT / Skyridge High School   |
| 96 Mitchell, Bruce<br>97 Dunn, Matthias  | DT<br>K        | 31 Tooley, Max<br>42 Tuipulotu, Petey                               | LB<br>S   | 6-2<br>6-3        | 225<br>197     | R-Sr.<br>R-Fr. | Bountiful, UT / Bountiful HS<br>Fort Mill, SC / Nation Ford HS  |
| 98 Dawe, Wyatt<br>99 Singh, Joshua   | DL<br>DT       | <ul><li>10 Vongphachanh, A.</li><li>38 Wakley, Crew</li></ul>       | S         | 6-3<br>6-0        | 235<br>200     | R-Sr.<br>R-So. | Pasco, WA / Utah State<br>Sandy, Utah / Utah State  |
| 99 Ta'ase, Mata'ava  | TE             | 28 Wall, Tanner<br>52 Ward, Ben                                     | S<br>OL   | 6-1<br>6-4        | 200<br>290     | R-So.<br>R-Jr. | Arlington, VA / Yorktown HS<br>Washington D.C./ Dallastown HS   |
|  |                | J. Traid, Doll  | UL        | 0 7               | 200            | 11 01.         |   |



Chaz Ah You Awe-You Talan Alfrey Tal-an AL-free Isaiah Bagnah BAN-Yah More-ee BOM-bah Mory Bamba Nick Billoups Bill-ups Daley Day-lee Raider Damuni Dah-MOO-nee Chika Ebunoha Chee-kah Eb-oo-no-hah Jake Eichorn Eye-corn

Siale Esera See-all-ay Es-air-uh Caleb Etienne Ee-tee-en FAH-ka-H00-ah Mason Fakahua Peter Falaniko Fah-la-nee-koh Cade Fennegan Fenn-uh-gan Lucky Finau Fee-now Amm-un Hann-uh-man Ammon Hannemann Nukuluve Helu Noo-koo-loo-vay Hell-oo

Brayden Keim Kime (Like Dime with a K) Way-lin Lah-poo-ah-ho Weylin Lapuaho David Latu Lah-too

Kah-foo-see

Kah-foo-see

Logan Lutui Loo-TOO-ee Atunaisa Mahe AH-too-Nye-suh Ma-hay

Ace Kaufusi Maika Kaufusi

Mah-kah-see-nee Sonny Makasini Blake Mangelson Main-gull-son Keel-an Marry-an Keelan Marion Aisea Moa EYE-say-uh Mo-uh Simi Moala See-mee Mo-all-uh

Malik Moore Mah-leek

Enoch Nawahine Ee-nock Nah-wah-hee-nay Hobbs Nyberg Ny (like eye)-berg

Paulo Powl-oo Morgan Pyper Piper Ryan Rehkow Ree-co Jake Retzlaff Retz-Loff Aidan Robbins A-Den Hinckley Ropati ROH-pah-tee

Skoo-nover Nuuletau Sellesin Noo-oo-leh-tau Sell-eh-sin

Joshua Singh Sing

Bodie Schoonover

Kedon Slovis KEE-den SLOH-vis Kingsley Suamataia Soo-uh-mah-tah-ee-uh Malae Tanuvasa Mah-lie Tah-noo-vah-suh Mah-TAH-vah Tah-say Mata'ava Ta'ase TOO-ee-Poo-loh-too Petey Tuipulotu AJ Vongphachan Vong-pa-chon Crew Wakley Wake-lee

Kalani Sitake kah-lah-nee see-tah-kay Fesi Sitake FES-ee see-tah-kay

Justin Ena EN-Uh Jernaro Gilford .ler-nar-oh Sione Po'uha See-oh-nay Po-00-ha

Harvey Unga Oong-ah



|                           |                | OFFE   | NSE                 |                   |                       |                   |                      | DEFEN   | ISE                         |                     |                   |                            |
|---------------------------|----------------|--|---------------------|-------------------|-----------------------|-------------------|----------------------|---|-----------------------------|---------------------|-------------------|----------------------------|
| QB                        | 10<br>12<br>11 | Kedon Slovis<br>Jake Retzlaff<br>Cade Fennegan | 6-3<br>6-1<br>6-2   | 215<br>205<br>190 | R-Sr.<br>Jr.<br>R-So. | SE                | 92<br>93<br>48       | Tyler Batty<br>Blake Mangelsor<br>Bodie Schoonove                   | 1                           | 6-5<br>6-5<br>6-3   | 270<br>260<br>250 | Jr.<br>Jr.<br>R-Fr.        |
| RB                        | 3<br>20<br>27  | Aidan Robbins<br>Deion Smith<br>LJ Martin      | 6-3<br>6-0<br>6-2   | 240<br>200<br>205 | R-Jr.<br>R-Sr.<br>Fr. | <b>N</b><br>-or-  | 62<br>95<br>99       | Atunaisa Mahe<br>Caden Haws<br>Joshua Singh                         |                             | 6-1<br>6-2<br>6-0   | 315<br>310<br>275 | R-Sr.<br>R-Jr.<br>R-So.    |
| <b>WR</b><br>-or-<br>-or- | 0<br>82<br>13  | Kody Epps<br>Parker Kingston<br>Jojo Phillips  | 5-11<br>5-11<br>6-5 | 187<br>180<br>190 | R-So.<br>R-Fr.<br>Fr. | T                 | 91<br>94<br>90       | Jackson Cravens<br>John Nelson<br>David Latu                        |                             | 6-2<br>6-4<br>6-4   | 305<br>280<br>300 | R-Sr.<br>Jr.<br>So.        |
| <b>WR</b><br>-or-         | 2<br>5         | Chase Roberts<br>Darius Lassiter               | 6-4<br>6-3          | 205<br>210        | R-So.<br>R-Sr.        | <b>OE</b><br>-or- | 13<br>45<br>56       | lsaiah Bagnah<br>Michael Daley<br>Nuuletau Sellesii                 |                             | 6-4<br>6-2<br>6-1   | 235<br>235<br>247 | R-Jr.<br>R-So.<br>R-So.    |
| <b>WR</b><br>-or-         | 1<br>17        | Keanu Hill<br>Keelan Marion                    | 6-4<br>6-0          | 215<br>200        | R-Jr.<br>R-So.        | SAM               | 10                   | AJ Vongphachar  | ıh                          | 6-3                 | 235               | R-Sr.                      |
| TE                        | 83<br>99       | Isaac Rex<br>Mata'ava Ta'ase                   | 6-6<br>6-3          | 255<br>255        | R-Jr.<br>Jr.          | -or-              | 16<br>53             | Isaiah Glasker<br>Fisher Jackson                                    |                             | 6-5<br>6-5          | 220<br>230        | R-Fr.<br>Jr.               |
|                           | 19             | Jackson Bowers                                 | 6-5                 | 240               | Fr.                   | MACK              | X 2<br>11            | Ben Bywater<br>Harrison Taggart                                     |                             | 6-3<br>6-1          | 235<br>235        | R-Jr.<br>R-Fr.             |
| FB                        | 22<br>42       | Mason Fakahua<br>Ray Paulo                     | 6-2<br>6-3          | 240<br>255        | Jr.<br>R-Jr.          | -or-<br>-or-      | 18<br>54             | Ace Kaufusi<br>Siale Esera  |                             | 6-4<br>6-3          | 218<br>245        | Fr.<br>Fr.                 |
| LT                        | 78<br>69       | Kingsley Suamataia<br>Simi Moala               | 6-6<br>6-7          | 325<br>310        | R-So.<br>R-Sr.        | ROVE              | <b>R</b> 31 22 3     | Max Tooley<br>Ammon Hannem<br>Chaz Ah You                           | nann                        | 6-2<br>6-2<br>6-2   | 225<br>220<br>220 | R-Sr.<br>R-Jr.<br>R-Sr.    |
| <b>LG</b><br>-or-         | 61<br>65       | Weylin Lapuaho<br>Ian Fitzgerald               | 6-4<br>6-6          | 305<br>305        | So.<br>R-Sr.          | SS                | 26                   | Ethan Slade   |                             | 6-0                 | 190               | R-So.                      |
| <b>C</b><br>-or-          | 54<br>70       | Paul Maile<br>Connor Pay                       | 6-2<br>6-5          | 300<br>305        | R-Sr<br>Jr.           | -or-              | 38<br>33             | Crew Wakley<br>Raider Damuni  |                             | 6-0<br>6-1          | 200<br>210        | R-So.<br>Fr.               |
| -01-                      | 68             | Peter Falaniko                                 | 6-3                 | 320               | R-Fr.                 | FS                | 12<br>28             | Malik Moore<br>Tanner Wall  |                             | 6-0<br>6-1          | 195<br>200        | R-Sr.<br>R-So.             |
| <b>RG</b><br>-or-         | 70<br>54<br>60 | Connor Pay<br>Paul Maile<br>Tyler Little       | 6-5<br>6-2<br>6-6   | 305<br>300<br>295 | Jr.<br>R-Sr.<br>R-So. | -or-              | 23<br>17             | Chika Ebunoha<br>Preston Rex  |                             | 6-0<br>6-0          | 185<br>193        | R-Fr.<br>R-Fr.             |
| RT                        | 76<br>64       | Caleb Etienne                                  | 6-8                 | 330               | R-Jr.                 | NICKE             | <b>L</b> 7<br>4      | Kamden Garrett<br>Caleb Christense                                  |                             | 5-11<br>5-10        | 185<br>183        | Sr.<br>Jr.                 |
| -or-                      | 64             | Brayden Keim                                   | 6-9                 | 310               | R-Jr.                 | СВ                | 0<br>36              | Jakob Robinson<br>Evan Johnson                                      |                             | 5-11<br>6-0         | 170<br>175        | Jr.<br>R-Fr.               |
|                           |                |  |                     |                   |                       | СВ                | 5<br>19<br>27        | Eddie Heckard<br>Mory Bamba<br>Marcus McKenzi                       |                             | 5-10<br>6-3<br>5-11 | 190<br>185<br>172 | R-Sr.<br>R-Jr.<br>Fr.      |
| P                         | 24             | Ryan Rehkow                                    | 6-5                 | 235               | <b>SPECIAL</b><br>Jr. | ISTS<br>H         | 24                   | Ryan Rehkow   | 6-5                         | 23                  | 5 Jı              |                            |
| г                         | 39             | Landon Rehkow                                  | 6-1                 | 178               | Fr.                   | "                 | 39                   | Landon Rehkow   | 6-1                         | 17                  |                   |                            |
| K0                        | 44<br>97       | Will Ferrin<br>Matthias Dunn                   | 6-3<br>6-0          | 175<br>200        | R-So<br>Fr.           | LS                | 84<br>47             | Austin Riggs<br>Dalton Riggs  | 6-4<br>6-3                  | 23<br>22            |                   | r.<br>-Fr.                 |
| PK                        | 44<br>97       | Will Ferrin<br>Matthias Dunn                   | 6-3<br>6-0          | 175<br>200        | R-So<br>Fr.           | RET               | 23<br>36<br>17<br>82 | Hobbs Nyberg<br>Talmage Gunther<br>Keelan Marion<br>Parker Kingston | 5-10<br>5-11<br>6-0<br>5-11 | l 19<br>20          | 0 R<br>0 R        | î.<br>-Jr.<br>-So.<br>-Fr. |

# SCORING DRIVES & SUPERLATIVES - 9



2023 SCORING DRIVES

OTR OPP.

SAM HOUSTON
SAM HOUSTON

SCORING PLAY Kedon Slovis 5-yard run (Will Ferrin kick) Kedon Slovis 1-yard run (Will Ferrin kick) PLAYS-YDS-TOP 8-50-2:54 11-55-4:56

MOST PLAYS IN A SCORING DRIVE: 11 (Sam Houston)
MOST YARDS IN SCORING DRIVE: 55 (Sam Houston)
MOST TIME ELAPSED IN A SCORING DRIVE: 4:56 (Sam Houston)
FEWEST PLAYS IN A SCORING DRIVE: 8 (Sam Houston)
FEWEST YARDS IN SCORING DRIVE: 50 (Sam Houston)
LEAST TIME ELAPSED IN SCORING DRIVE: 2:54 (Sam Houston)

| Scoring by quarter | 1st | 2nd | 3rd | 4th | OT | Total |
|--------------------|-----|-----|-----|-----|----|-------|
| BYU                | 7   | 0   | 0   | 7   | 0  | 14    |
| Opponents          | 0   | 0   | 0   | 0   | 0  | 0     |

### 2023 BYU SUPERLATIVES

| 2023 BYU SUPERLATIVES                   |        |
|---|--------|
| Overall record                          | 1-0    |
| Current streak                          | Won 5  |
| Home record                             | 1-0    |
| Current home streak                     | Won 2  |
| Road record                             | 0-0    |
| Current road streak                     | Won 2  |
| Neutral record                          | 0-0    |
| Current neutral streak                  | Won 1  |
| Day games                               | 0-0    |
| Current day streak                      | Won 1  |
| Night games                             | 1-0    |
| Current night streak                    | Won 4  |
| Thursday games                          | 0-0    |
| Current Thursday streak                 | Won 1  |
| Friday games                            | 0-0    |
| Current Friday streak                   | Lost 1 |
| BYU wins toss                           | 0-0    |
| BYU loses toss                          |        |
|   | 1-0    |
| BYU scores first                        | 1-0    |
| Opp. scores first                       | 0-0    |
| BYU leads after 1Q                      | 1-0    |
| BYU trails after 1Q                     | 0-0    |
| Tied after 1Q                           | 0-0    |
| BYU leads at half                       | 1-0    |
| BYU trails at half                      | 0-0    |
| Tied at the half                        | 0-0    |
| BYU leads after 3Q                      | 1-0    |
| BYU trails after 3Q                     | 0-0    |
| Tied after 3Q                           | 0-0    |
| OT Games                                | 0-0    |
| BYU has more yards                      | 1-0    |
| Opp. has more yards                     | 0-0    |
| Yards even                              | 0-0    |
| BYU has more turnovers                  | 0-0    |
| Opp. has more turnovers                 | 1-0    |
| Turnovers are equal                     | 0-0    |
| Record in August                        | 0-0    |
| Streak                                  |        |
| Record in September                     | 1-0    |
| Streak                                  | Won 2  |
| Record in October                       | 0-0    |
| Streak                                  | Lost 4 |
| Record in November                      | 0-0    |
| Streak                                  | Won 8  |
|   |        |
| Vs. top-25 teams                        | 0-0    |
| Streak                                  | Lost 1 |
| Vs. non-ranked teams                    | 1-0    |
| Streak                                  | Won 5  |
| On ESPN                                 | 0-0    |
| On ESPN2                                | 0-0    |
| On ESPNU                                | 0-0    |
| On ESPN3                                | 0-0    |
| On ESPNWS                               | 0-0    |
| On ESPN+                                | 0-0    |
| On ABC                                  | 0-0    |
| On NBC                                  | 0-0    |
| On FOX                                  | 0-0    |
| On FS1                                  | 1-0    |
| On FS2                                  | 0-0    |
| On CBS Sports                           | 0-0    |
| On SEC Network                          | 0-0    |
| On BYUtv                                | 0-0    |
| Royal Jersey/White Pants/Royal Helmet   |        |
| Jan ooroog, minto ranto/rioyar rioiniot | 1 0    |

# **STATISTICAL RANKINGS/BY THE NUMBERS - 10**

| No. |
|-----|
|-----|

| Statistic  | National Co |         | Value       |
|--|-------------|---------|-------------|
|  | Rank        | Rank    |             |
| 3rd Down Conversion Pct (130 ranked)   | 101         | 12      | 0.29        |
| 3rd Down Conversion Pct Defense (130 ranked) 4th Down Conversion Pct (86 ranked) | 10<br>72    | 11      | 0.14        |
| 4th Down Conversion Pct (86 ranked) 4th Down Conversion Pct Defense (104 ranked) | 1           | 11      | 0.00        |
| Blocked Kicks (3 ranked)   |             | - '     | 0.00        |
|  |             |         |             |
| Blocked Kicks Allowed (120 ranked)   | 1           | 1       |             |
| Blocked Punts (2 ranked)   |             |         |             |
| Blocked Punts Allowed (128 ranked)   | 1           | 1       | 0.00        |
| Completion Percentage (130 ranked) Defensive TDs (1 ranked)                      | 76          | 12      | 0.60        |
| Fewest Penalties (130 ranked)  | 91          | 11      | 7           |
| Fewest Penalties Per Game (130 ranked)   | 98          | 11      | 8.0         |
| Fewest Penalty Yards (130 ranked)  | 91          | 10      | 6           |
| Fewest Penalty Yards Per Game (130 ranked)                                       | 97          | 10      | 66.0        |
| First Downs Defense (130 ranked)   | 12          | 2       | 1           |
| First Downs Offense (130 ranked)   | 119         | 13      | 1           |
| Fumbles Lost (126 ranked)  | 1           | 1       |             |
| Fumbles Recovered (13 ranked)  |             |         |             |
| Kickoff Return Defense (130 ranked)  | 1           | 1       | 0.0         |
| Kickoff Returns (109 ranked)   | 49          | 6       | 21.0        |
| Net Punting (128 ranked)   | 3           | 2       | 49.1        |
| Passes Had Intercepted (130 ranked)  | 1           | 1       |             |
| Passes Intercepted (35 ranked)   | 5           | 1       |             |
| Passing Offense (130 ranked)   | 109         | 13      | 145.        |
| Passing Yards Allowed (130 ranked)   | 35          | 3       | 147.        |
| Passing Yards per Completion (130 ranked)  | 126         | 14      | 7.2         |
| Punt Return Defense (130 ranked)   | 86          | 12      | 4.2         |
| Punt Returns (129 ranked)  | 55          | 8       | 4.4         |
| Red Zone Defense (73 ranked)   | 1           | 1       | 0.00        |
| Red Zone Offense (127 ranked)  | 2           | 1       | 1.00        |
| Rushing Defense (130 ranked)   | 11          | 3       | 38.         |
| Rushing Offense (129 ranked)   | 92          | 11      | 112.        |
| Sacks Allowed (130 ranked)   | 1           | 1       | 0.0         |
| Scoring Defense (130 ranked)   | 1           | 1       | 0.          |
| Scoring Offense (125 ranked)   | 106         | 13      | 14.         |
| Tackles for Loss Allowed (128 ranked)  | 13          | 1       | 3.0         |
| Team Passing Efficiency (130 ranked)   | 113         | 14      | 97.5        |
| Team Passing Efficiency Defense (130 ranked)                                     | 11          | 2       | 73.7        |
| Team Sacks (74 ranked)   | 74          | 9       | 1.0         |
| Team Tackles for Loss (126 ranked)   | 47          | 7       | 6.          |
| Time of Possession (130 ranked)  | 49          | 6       | 31:3        |
| Total Defense (130 ranked)   | 10          | 2       | 185.        |
| Total Offense (130 ranked)<br>Turnover Margin (130 ranked)                       | 113         | 13<br>1 | 257.<br>3.0 |
|  |             |         |             |
| Turnovers Gained (50 ranked)   | 8           | 1       |             |
| Turnovers Lost (127 ranked)  | 1           | 1       |             |

| Statistic                                    | Player                            | National<br>Rank | Conference<br>Rank | Value         |
|--|-----------------------------------|------------------|--------------------|---------------|
| All Purpose (196 ranked)                     | LJ Martin                         | 148              | 21                 | 91.00         |
| Blocked Kicks (0 ranked)                     |                                   |                  |                    |               |
| Combined Kick Returns (199 ranked)           | Hobbs Nyberg                      | 116              |                    | 22            |
|  | Parker Kingston                   | 121              | 14                 | 21            |
| Completion Percentage (124 ranked)           | Kedon Slovis                      | 78               |                    | 0.606         |
| Completions Per Game (99 ranked)             | Kedon Slovis                      | 42               | 7                  | 20.00         |
| Field Goal Percentage (90 ranked)            |                                   |                  |                    |               |
| Field Goals Per Game (92 ranked)             |                                   |                  |                    |               |
| Forced Fumbles (77 ranked)                   |                                   |                  |                    |               |
| Fumbles Recovered (2 ranked)                 |                                   |                  |                    |               |
| Interceptions Per Game (94 ranked)           | Jakob Robinson<br>Eddie Heckard   | 2<br>8           |                    | 2.0<br>1.0    |
| Kickoff Return TDs (1 ranked)                |                                   |                  |                    |               |
| Kickoff Returns (61 ranked)                  |                                   |                  |                    |               |
| Passes Defended (82 ranked)                  | Eddie Heckard<br>Jakob Robinson   | 10<br>10         | 1                  | 2.0           |
| Passing Efficiency (124 ranked)              | Kedon Slovis                      | 106              |                    | 97.5          |
| Passing TDs (10 ranked)                      |                                   | .,,,             |                    |               |
| Passing Yards (130 ranked)                   | Kedon Slovis                      | 107              | 12                 | 145           |
| Passing Yards Per Game (129 ranked)          | Kedon Slovis                      | 102              | 12                 | 145.0         |
| Passing Yards per Completion (124 ranked)    | Kedon Slovis                      | 118              | 13                 | 7.25          |
| Points Responsible For (93 ranked)           | Kedon Slovis                      | 93               | 12                 | 12            |
| Points Responsible For Per Game (193 ranked) | Kedon Slovis                      | 77               | 12                 | 12.0          |
| Punt Return TDs (1 ranked)                   |                                   |                  | 1                  |               |
| Punt Returns (49 ranked)                     | Hobbs Nyberg                      | 38               | 4                  | 4.4           |
| Punting (69 ranked)                          | Ryan Rehkow                       | 4                | 2                  | 53.2          |
| Receiving TDs (11 ranked)                    |                                   |                  |                    |               |
| Receiving Yards (195 ranked)                 |                                   |                  |                    |               |
| Receiving Yards Per Game (200 ranked)        |                                   |                  |                    |               |
| Receptions Per Game (144 ranked)             | Chase Roberts                     | 86               |                    | 5.0           |
|  | Mason Fakahua<br>Darius Lassiter  | 144<br>144       | 23<br>23           | 4.0           |
| Rush Yards Per Carry (146 ranked)            | LJ Martin                         | 47               | 7                  | 5.69          |
| Rushing TDs (1 ranked)                       | LO Martin                         |                  |                    | 0.00          |
| Rushing Yards (198 ranked)                   | LJ Martin                         | 54               | 6                  | 91            |
| Rushing Yards Per Game (197 ranked)          | LJ Martin                         | 40               |                    | 91.0          |
| Sacks (31 ranked)                            | Tyler Batty                       | 31               | 4                  | 1.00          |
| Scoring (142 ranked)                         | Kedon Slovis                      | 22               | 3                  | 12.0          |
| 0.1.7.11(071.1)                              |                                   |                  |                    | 7.0           |
| Solo Tackles (87 ranked)                     | Max Tooley                        | 29               | 2                  | 7.0           |
| Tackles For Loss (75 ranked)                 | Ethan Slade                       | 75               |                    | 1.5           |
| Total Interceptions (10 ranked)              | Jakob Robinson<br>Eddie Heckard   | 2<br>10          | 1 4                | 1             |
| Total Offense (200 ranked)                   | Kedon Slovis<br>LJ Martin         | 120<br>172       | 24                 | 147.0<br>91.0 |
| Total Points Scored (140 ranked)             | Kedon Slovis                      | 34               |                    | 12            |
| Total Tackles (333 ranked)                   | Max Tooley                        | 61               | 3                  | 9.0           |
|  | Ben Bywater                       | 61               | 3                  | 9.0           |
|  | Jakob Robinson<br>AJ Vongphachanh | 333<br>333       |                    | 5.0<br>5.0    |
| Total Touchdowns (97 ranked)                 | Kedon Slovis                      | 20               | 17.7               | 2             |
| Yards per Pass Attempt (123 ranked)          | Kedon Slovis                      | 116              |                    | 4.39          |
| Yards per Reception (197 ranked)             | TOGOTI OIOVIO                     | 110              | 13                 | 7.00          |

# BYU BY THE NUMBERS

- 7 BYU started 7 players on offense that made their BYU debut against Sam Houston. Kedon Slovis, Aidan Robbins, Darius Lassiter, Keelan Marion, Weylin Lapuaho, Paul Maile and Caleb Etienne all started after transferring.
- 91 LJ Martin's 91 rushing yards are the most from a BYU true freshman RB since Jamaal Williams' 104 vs. Idaho in 2012. It was also the most by a true freshman RB on the 2023 opening weekend of college football.
- 13.0 The Cougar offensive line allowed just 13.0 sacks in 2022, ranking No. 13 in the FBS. In 2021, BYU was No. 8, allowing 15.0 sacks. BYU did not allow a sack in the 2023 opener against Sam Houston.
  - 2 Quarterback Kedon Slovis had gone 119 career rushing attempts over 38 games without a college rushing touchdown. In 5 attempts in his first game at BYU he scored 2 rushing touchdowns.
  - BYU's 14 points to open the Big 12 era matched the 14 points in the season opener in 2011 to match the first game as an independent program when the Cougars defeated Ole Miss 14-13 in Oxford, Mississippi.

- **O** BYU's shutout of Sam Houston was among 5 shutouts in college football's opening weekend. BYU, K-State and Oklahoma from the Big 12 all shutout their opponents.
- **38** BYU allowed just 38 rushing yards to the Bearkats in week one, ranking No. 11 in the FBS.
- 185 The Cougar defense allowed just 185 total yards for a top 10 mark across college football in week one.
- Punter Ryan Rehkow averaged 53.2 yards per punt on nine punts against Sam Houston. He was named the Big 12 co-special teams player of the week and ranked No. 4 nationally after week one.



|    |                  |      |     | OFFEN | SIVE P | LAYER     | NOTA | BLES (  | BY POSITION/ALPHABETICAL ORDER)   |
|----|------------------|------|-----|-------|--------|-----------|------|---------|---|
| OL | JARTERBACK       |      |     |       |        | Career GS |      | 2023 GS | Notes   |
| 15 | Billoups, Nick   | 6-1  | 200 | R-So. | -      | -         | -    | -       | Transfer from Utah and a scout team quarterback for two seasons                       |
| 11 | Fennegan, Cade   | 6-2  | 190 | R-So. | 3      | -         | -    | -       | Transfer from Boise State after 2020 season, played against BYU in 2020               |
| 12 | Retzlaff, Jake   | 6-1  | 205 | Jr.   | 25     | 25        | -    | -       | No. 1 rated JC quarterback in 2023 class, threw for 4,596 yards and 44 TDs in 2022    |
| 10 | Slovis, Kedon    | 6-3  | 215 | R-Sr. | 39     | 38        | 1    | 1       | Thrown for 9,973 yards and 68 touchdowns in career at USC and Pittsburgh              |
| Rl | JNNING BACK      |      |     |       |        |           |      |         |   |
| 4  | Davis, Miles     | 6-0  | 215 | R-So. | 14     | -         | -    | -       | Career-best 13 carries for 131 yards and one touchdown against Wyoming in 2022        |
| 27 | Martin, LJ       | 6-2  | 205 | Fr.   | 1      | -         | 1    | -       | Ran for 2,137 yards and 23 touchdowns as a senior at Canutillo                        |
| 3  | Robbins, Aidan   | 6-3  | 240 | R-Jr. | 24     | 12        | 1    | 1       | Led UNLV with 209 carries for 1,011 yards and 9 TDs in 2022                           |
| 20 | Smith, Deion     | 6-0  | 200 | R-Sr. | 35     | 5         | 1    | -       | Led Colorado in rushing in 2022 with 393 yards and two touchdowns                     |
| W  | DE RECEIVERS     |      | 1   |       |        |           | 1    |         | 1   |
| 0  | Epps, Kody       | 5-11 | 187 | R-So. | 14     | 4         | -    | -       | 39 catches, 459 yards and 6 TDs in 2022, Freshman All-America honorable mention       |
| 36 | Gunther, Talmage | 5-11 | 190 | R-Jr. | 38     | -         | 1    | -       | Mostly a special teamer, has 3 career KR and 8 career PR                              |
| 1  | Hill, Keanu      | 6-4  | 215 | R-Jr. | 37     | 11        | -    | -       | Led BYU with 7 touchdowns last year, posted 36 receptions, 572 yards                  |
| 82 | Kingston, Parker | 5-11 | 180 | R-Fr. | 2      | -         | 1    | -       | Played QB, RB, WR and KR at Roy HS, totaling 24 pass TD, 33 rush, 5 rec, 2 KR TDs     |
| 5  | Lassiter, Darius | 6-3  | 205 | R-Sr. | 14     | 1         | 1    | 1       | Posted 40 receptions for 471 yards and four touchdowns after transferring from Butler |
| 17 | Marion, Keelan   | 6-0  | 200 | R-So. | 18     | 13        | 1    | 1       | Led UConn in receiving in 2021 with 474 yards on 28 catches, scoring 5 touchdowns     |
| 23 | Nyberg, Hobbs    | 5-11 | 195 | Jr.   | 36     | -         | 1    | -       | Averaged 12.8 yards per punt last season and 22.8 yards per kick return               |
| 13 | Phillips, Jojo   | 6-5  | 190 | Fr.   | -      | -         | -    | -       | Posted 586 yards and five touchdowns as a senior, helping Sierra Canyon to a CIF      |
| 2  | Roberts, Chase   | 6-4  | 205 | R-So. | 12     | 4         | 1    | 1       | 22 receptions, 357 yards and 3 TDs, had 122 yards against Baylor in 20T win           |
| TI | GHT END/FULLBACK |      |     |       |        |           |      |         |   |
| 22 | Fakahua, Mason   | 6-2  | 240 | Jr.   | 22     | -         | 1    | -       | Mostly plays on special teams, had 7 carries against Arkansas                         |
| 42 | Paulo, Ray       | 6-3  | 255 | Jr    | 11     | -         | -    | -       | Recorded 26 receptions for 379 yards and four touchdowns in 11 games at Allan         |
| 83 | Rex, Isaac       | 6-6  | 255 | R-Jr. | 41     | 32        | 1    | 1       | Has 21 career receiving touchdowns, No. 2 among all BYU tight ends                    |
| 99 | Ta'ase, Mata'ave | 6-3  | 255 | Jr.   | 17     | -         | 1    | -       | 22 receptions for 227 yards and two touchdowns at Southern Utah                       |
| OF | FENSIVE LINE     |      |     |       |        |           |      |         |   |
| 68 | Falaniko, Peter  | 6-3  | 315 | R-Fr. | -      | -         | -    | -       | Prepped at Pine View HS in St. George and was a member of the scout team last year    |
| 65 | Fitzgerald, lan  | 6-6  | 305 | R-Sr. | 35     | 34        | 1    | -       | Started 34 games for Missouri State at tackle before transferring to BYU              |
| 76 | Etienne, Caleb   | 6-8  | 330 | R-Jr. | 17     | 14        | 1    | 1       | Started all 13 games for Oklahoma State at left tackle in 2022                        |
| 64 | Keim, Brayden    | 6-8  | 310 | R-Jr. | 17     | 2         | 1    | 1       | Started two games at tackle in 2021 against Georgia Southern and USC                  |
| 61 | Lapuaho, Weylin  | 6-4  | 305 | So.   | 14     | 14        | 1    | 1       | Started all 13 games at guard for Utah State as a true freshman in 2022               |
| 60 | Little, Tyler    | 6-6  | 295 | R-So. | 3      | -         | -    | -       | Appeared in two games in 2022 on the defensive line, switched from OL to DL back to   |
| 54 | Maile, Paul      | 6-2  | 300 | R-Sr. | 30     | 18        | 1    | 1       | Started at center and guard for Utah, Pac-12 Academic Honor Roll recipient            |
| 69 | Moala, Simi      | 6-7  | 310 | R-Sr. | 22     | 18        | 1    | -       | Played in 21 games at Utah (2018-21), starting 18                                     |
| 70 | Pay, Connor      | 6-5  | 305 | Jr.   | 34     | 23        | 1    | 1       | Has started at center for the past two seasons, can also play guard                   |

|               | OFFENSIVE GAME-BY-GAME STARTERS |         |          |         |          |        |           |         |       |     |         |
|---------------|---------------------------------|---------|----------|---------|----------|--------|-----------|---------|-------|-----|---------|
| GAME          | QB                              | RB/WR   | RB/WR/TE | WR/TE   | WR/TE    | WR/TE  | LT        | LG      | С     | RG  | RT      |
| Sam Houston   | Slovis                          | Robbins | Rex      | Roberts | Lassiter | Marion | Suamataia | Lapuaho | Maile | Pay | Etienne |
| Southern Utah |                                 |         |          |         |          |        |           |         |       |     |         |
| Arkansas      |                                 |         |          |         |          |        |           |         |       |     |         |
| Cincinnati    |                                 |         |          |         |          |        |           |         |       |     |         |
| Kansas        |                                 |         |          |         |          |        |           |         |       |     |         |
| TCU           |                                 |         |          |         |          |        |           |         |       |     |         |
| Texas Tech    |                                 |         |          |         |          |        |           |         |       |     |         |
| Texas         |                                 |         |          |         |          |        |           |         |       |     |         |
| West Virginia |                                 |         |          |         |          |        |           |         |       |     |         |
| Iowa State    |                                 |         |          |         |          |        |           |         |       |     |         |
| Oklahoma      |                                 |         |          |         |          |        |           |         |       |     |         |
| Oklahoma St.  |                                 |         |          |         |          |        |           |         |       |     |         |
|               |                                 |         |          |         |          |        |           |         |       |     |         |

# **Y**

# #10 | KEDON SLOVIS | QB | 6-3 | 215 | R-SR. | SCOTTSDALE, AZ | PITT/USC



- Parents are Max and Lisa
- Has played in 39 games, starting 38 over five seasons
- Went over 10,000 collegiate passing yards in season opener against Sam Houston
- Scored first two rushing touchdowns of his career against the Bearkats in 2023
- Went 184-of-315 (58%) for 2,397 yards and 10 touchdowns to nine interceptions with Pitt in 2022
- 58 career touchdown passes for USC ranks No. 5 in school history while five 400-yard passing games at USC are a Troian record
- As a freshman at USC in 2019, he completed 282-of-392 passes (72%) for 3,502 yards and 30 touchdowns to nine interceptions



"He's so ultra-talented that he will try anything. If he can stay away from mistakes and manage what's there, then I think BYU's going to have production at the quarterback position and they're going to be a team to be reckoned with in the Big 12."

- Heisman Trophy winner and ESPN Analyst Andre Ware

| GP | CMP | ATT | CMP% | YDS | AVG | TD | INT | LNG | RTG  |
|----|-----|-----|------|-----|-----|----|-----|-----|------|
| 1  | 20  | 33  | 60.6 | 145 | 4.4 | 0  | 0   | 18  | 97.5 |

# #3 | AIDAN ROBBINS | RB | 6-3 | 240 | R-JR. | LOUISVILLE, KY | UNLV



- Parents are Ron and Twylia Robbins
- Graduated from Louisville with degree in business marketing, pursuing MBA at BYU
- Plaved at Louisville from 2019-21 and UNLV in 2022
- Executive member of the Student Athlete Advisory Committee at Louisville
- Led UNLV in rushing with 209 carries for 1,011 yards and nine touchdowns in 2022 while also adding 23 catches for 125 yards and a touchdown
- Named to 2023 Phil Steele Preseason All-Big 12 Team
- Father, Ron, played running back at Western Kentucky, Mount San Antonio Junior College and UCLA
- · Speaks Spanish





| GP | CAR | YDS | AVG | TD | LNG | REC | YDS | AVG | TD | LNG | FUM | LST |
|----|-----|-----|-----|----|-----|-----|-----|-----|----|-----|-----|-----|
| 1  | 7   | 23  | 3.3 | 0  | 10  | 1   | 1   | 1.0 | 0  | 1   | 0   | 0   |

# #83 | ISAAC REX | TE | 6-6 | 255 | R-JR. | SAN CLEMENTE, CA | SAN CLEMENTE HS



- Parents are Byron and Amy
- Father, Byron, was an All-American tight end and two-time All-WAC selection at BYU (1986, 1989-1992) while his brother, Preston, is currently a safety at BYU
- Served mission for The Church of Jesus Christ of Latter-day Saints in Samoa (2017-19)
- Married to Lexi since 2022 and has a son, Luka
- Has played in 41 games, starting 32, for the Cougars (2019-23)
- Started 12 of 13 games in 2022, recording 22 grabs for 320 yards and six touchdowns
- Tied for No. 1 in the nation with All-American Kyle Pitts (Florida) with 12 receiving touchdowns and 72 points scored his freshman year (2020)



"He's a great kid. It was so much fun to work with him this offseason. It's been fun for me. He's probably going to catch a ton of touchdowns this year. I'm proud of him." - Former BYU tight end Dennis Pitta

| - ■acaa                                   |          |
|---|----------|
| 200 Y 1 1 1 1 1 1 1 1 1 1 1 1 1 1 1 1 1 1 | <b>1</b> |
|   | 吐        |
|   | 1.7      |
|   | 7-2      |

| GP | REC | YDS | AVG | TD | LNG |
|----|-----|-----|-----|----|-----|
| 1  | 2   | 15  | 7.5 | 0  | 12  |

# #O | KODY EPPS | WR | 5-11 | 187 | R-SO. | LOS ANGELES, CA | MATER DEI, CA



- Parents are Brooke Williams and Norman Epps and has one brother/sister.
- Despite missing last five games with injury, finished the season with the team's second-most receptions, hauling in 39 passes for 459 yards and six touchdowns at 11.8 yards per grab and 57.4 yards per game
- Named to Phil Steele All-Independent Second Team
- First BYU freshman receiver to ever record consecutive games of 100+ receiving yards (100 vs. Notre Dame, 125 vs. Arkansas)
- Named Honorable Mention Freshman All-American by College Football News
- Named to 2022 mid-season Freshman All-American Team by College Football News





| GP (2022) | REC | YDS | AVG  | TD | LNG |
|-----------|-----|-----|------|----|-----|
| 8         | 39  | 459 | 11.8 | 6  | 53  |

# #1 | KEANU HILL | WR | 6-4 | 215 | R-JR. | BEDFORD, TX | TRINITY HS



- Parents are Lloyd and Hannah
- Major: Exercise and Wellness
- Fluent in ASL
- Father was an All-American at Texas Tech and played for the Chicago Bears
- Uncle Roy Williams played for Dallas Cowboys
- Recorded 36 receptions for 572 yards (15.9 per catch) and seven touchdowns as the Cougars' second-leading receiver in 2022.
- Career stats include 61 receptions for 1,025 yards (16.8 per catch) and 10 touchdowns.
- Career-high in receptions (six) and touchdowns (three) in 52-26 win over Utah Tech in 2022.
- Career-high 160 receiving yards in 38-24 win over Wyoming in 2022.

| : |    | 迴激跳  |
|---|----|------|
|   | Æ: | 3-13 |

| GP (2 | 022) | REC | YDS | AVG  | TD | LNG |
|-------|------|-----|-----|------|----|-----|
| 1:    | 3    | 36  | 572 | 15.9 | 7  | 68  |

# #2 | CHASE ROBERTS | WR | 6-4 | 205 | R-SO. | AMERICAN FORK, UT | AMERICAN FORK HS



- Parents are Kyle and Jessica
- Dad, Kyle, played football at BYU as a defensive back (1987, 1990-93)
- Served mission for The Church of Jesus Christ of Latter-day Saints in Calgary, Alberta (2019-21)
- Fluent in Tagalog
- Has played in 12 career games for the Cougars, starting four
- Became the sixth BYU freshman and first since Cody Hoffman (2010) to record a 100-yard receiving game with 122 yards and a touchdown reception in BYU's 26-20 (20T) win over No. 9 Baylor
- Became only the second freshman in BYU history to record 100+ receiving yards and a touchdown against an AP Top 10 team. The other is tight end Daniel Coats (eight receptions, 114 yards and a touchdown at No. 4 USC in 2003).





| GP | REC | YDS | AVG | TD | LNG |
|----|-----|-----|-----|----|-----|
| 1  | 5   | 42  | 8.4 | 0  | 16  |

# #78 | KINGSLEY SUAMATAIA | OT | 6-6 | 325 | R-SO. | OREM, UT | OREGON



- Parents are Leroy and Tamara
- Fluent in Samoan
- Preseason All-Big 12 media selection
- Named to the Phil Steele Preseason All-Big 12 Team (fourth-team offense)
- Has started 13 games with BYU
- In 2022, named Second Team Freshman All-American by The Athletic, College Football Network All-Independent First Team, Phil Steele All-Independent Second Team and Midseason Freshman All-American Second Team offense by College Football News





"He is an awesome kid. I think he's a top 10 offensive tackle in the country. This year he's moving to left tackle from right tackle. He looked great last year and I loved watching him in pass protection. He has that mentality ... He fired me up in our interview. He's a phenomenal kid and I think he's by far BYU's best player heading into this season." - Max Chadwick, host of CFB The Preferred Walk-on

# ‡70 | CONNOR PAY | OG/C | 6-5 | 305 | JR. | HIGHLAND, UT | LONE PEAK HS



- Parents are Jeana and Garry
- His father, Garry, played offensive line at BYU (1986, 1989-92)
- Served a full-time mission for The Church of Jesus Christ of Latter-day Saints in Washington, D.C. (2018-20)
- Has played in 34 games, starting 23, for the Cougars (2020-22)
- Played in and started 12 games at center in 2022
- Named to College Network All-Independent First Team in 2022
- Enters season with nation's 10th-highest Pro Football Focus grade among returning centers.
- Named to PFF Preseason All-Big 12 Third Team at center







| OUADT TODDEDO (GADEED AT DVII)   |
|--|
| CHART TOPPERS (CAREER AT BYU)  |
| Passing Yards 1. Ty Detmer   |
| 2. Max Hall  |
| 3. John Beck   |
| *Kedon Slovis  |
| *Slovis career stats include all NCAA stats at Pitt/USC to see where he would rank, but only 2023 will count   |
| towards BYU records  |
|  |
| Passing Completions  |
| 1. Ty Detmer   |
| 3. John Beck   |
| *Kedon Slovis  |
| Passing Attempts   |
| 1. Ty Demter   |
| 2. John Beck   |
| 3. Max Hall  |
| *Kedon Slovis  |
| Passing Touchdowns   |
| 1. Ty Detmer   |
| 2. Max Hall  |
| 3. Jim McMahon   |
| *Kedon Slovis  |
| Poster vents   |
| <b>Rushing Yards</b> 31. Scott Phillips  |
| 32. Fui Vakapuna   |
| 33. Bryan Kariya   |
| ^Aidan Robbins   |
| ^Robbins career stats include all NCAA stats at UNLV/<br>Louisville to see where he would rank, but only 2023 will   |
| Louisville to see where he would rank, but only 2023 will  |
| count towards BYU records  |
|  |
| Rushing Attempts   |
| Rushing Attempts 38. Marc Wilson   |
| Rushing Attempts         38. Marc Wilson       245         39. Casey Tiumalu       244         40. Riley Nelson       226  |
| Rushing Attempts         38. Marc Wilson       245         39. Casey Tiumalu       244         40. Riley Nelson       226         41. Doran Merkley       223  |
| Rushing Attempts         38. Marc Wilson       245         39. Casey Tiumalu       244         40. Riley Nelson       226  |
| Rushing Attempts       245         38. Marc Wilson.       245         39. Casey Tiumalu       244         40. Riley Nelson.       226         41. Doran Merkley.       223         ^Aidan Robbins       223         Rushing Touchdowns   |
| Rushing Attempts         38. Marc Wilson       245         39. Casey Tiumalu       244         40. Riley Nelson       226         41. Doran Merkley       223         ^Aidan Robbins       223         Rushing Touchdowns         24. 7 tied       14  |
| Rushing Attempts         38. Marc Wilson       245         39. Casey Tiumalu       244         40. Riley Nelson       226         41. Doran Merkley       223         ^Aidan Robbins       223         Rushing Touchdowns         24. 7 tied       14         31. 4 tied       13  |
| Rushing Attempts       38. Marc Wilson     245       39. Casey Tiumalu     244       40. Riley Nelson     226       41. Doran Merkley     223       ^Aidan Robbins     223       Rushing Touchdowns       24. 7 tied     14       31. 4 tied     13       35. 5 tied     11  |
| Rushing Attempts         38. Marc Wilson       245         39. Casey Tiumalu       244         40. Riley Nelson       226         41. Doran Merkley       223         ^Aidan Robbins       223         Rushing Touchdowns         24. 7 tied       14         31. 4 tied       13  |
| Rushing Attempts         38. Marc Wilson       245         39. Casey Tiumalu       244         40. Riley Nelson       226         41. Doran Merkley       223         ^Aidan Robbins       223         Rushing Touchdowns         24. 7 tied       14         31. 4 tied       13         35. 5 tied       11         ^Aidan Robbins       10         Receptions   |
| Rushing Attempts         38. Marc Wilson       245         39. Casey Tiumalu       244         40. Riley Nelson       226         41. Doran Merkley       223         ^Aidan Robbins       223         Rushing Touchdowns         24. 7 tied       14         31. 4 tied       13         35. 5 tied       11         ^Aidan Robbins       10         Receptions         60. Tod Thompson       83   |
| Rushing Attempts         38. Marc Wilson       245         39. Casey Tiumalu       244         40. Riley Nelson       226         41. Doran Merkley       223         ^Aidan Robbins       223         Rushing Touchdowns         24. 7 tied       14         31. 4 tied       13         35. 5 tied       11         ^Aidan Robbins       10         Receptions         60. Tod Thompson       83         61. 3 tied       82   |
| Rushing Attempts         38. Marc Wilson       245         39. Casey Tiumalu       244         40. Riley Nelson       226         41. Doran Merkley       223         ^Aidan Robbins       223         Rushing Touchdowns         24. 7 tied       14         31. 4 tied       13         35. 5 tied       11         ^Aidan Robbins       10         Receptions         60. Tod Thompson       83         61. 3 tied       82         64. Fahu Tahi.       81   |
| Rushing Attempts         38. Marc Wilson       245         39. Casey Tiumalu       244         40. Riley Nelson       226         41. Doran Merkley       223         ^Aidan Robbins       223         Rushing Touchdowns         24. 7 tied       14         31. 4 tied       13         35. 5 tied       11         ^Aidan Robbins       10         Receptions         60. Tod Thompson       83         61. 3 tied       82   |
| Rushing Attempts         38. Marc Wilson       245         39. Casey Tiumalu       244         40. Riley Nelson       226         41. Doran Merkley       223         ^Aidan Robbins       223         Rushing Touchdowns         24. 7 tied       14         31. 4 tied       13         35. 5 tied       11         ^Aidan Robbins       10         Receptions         60. Tod Thompson       83         61. 3 tied       82         64. Fahu Tahi       81         65. Isaac Rex       80         Receiving Yards   |
| Rushing Attempts         38. Marc Wilson.       245         39. Casey Tiumalu       244         40. Riley Nelson.       226         41. Doran Merkley.       223         ^Aidan Robbins       223         Rushing Touchdowns       14         24. 7 tied       14         31. 4 tied       13         35. 5 tied       11         ^Aidan Robbins       10         Receptions         60. Tod Thompson       83         61. 3 tied       82         64. Fahu Tahi.       81         65. Isaac Rex.       80         Receiving Yards       66. Toby Christensen       1,068  |
| Rushing Attempts         38. Marc Wilson.       245         39. Casey Tiumalu       244         40. Riley Nelson.       226         41. Doran Merkley.       223         ^Aidan Robbins       223         Rushing Touchdowns       14         24. 7 tied       14         31. 4 tied       13         35. 5 tied       11         ^Aidan Robbins       10         Receptions       60. Tod Thompson       83         61. 3 tied       82         64. Fahu Tahi.       81         65. Isaac Rex.       80         Receiving Yards       66. Toby Christensen       1,068         67. Tyler Anderson       1,059   |
| Rushing Attempts         38. Marc Wilson.       245         39. Casey Tiumalu       244         40. Riley Nelson.       226         41. Doran Merkley.       223         ^Aidan Robbins       223         Rushing Touchdowns         24. 7 tied       14         31. 4 tied       13         35. 5 tied       11         ^Aidan Robbins       10         Receptions         60. Tod Thompson       83         61. 3 tied       82         64. Fahu Tahi.       81         65. Isaac Rex.       80         Receiving Yards       66. Toby Christensen       1,068         67. Tyler Anderson       1,059         68. Rod Wilkerson       1,044  |
| Rushing Attempts         38. Marc Wilson.       245         39. Casey Tiumalu       244         40. Riley Nelson       226         41. Doran Merkley       223         ^Aidan Robbins       223         Rushing Touchdowns         24. 7 tied       14         31. 4 tied       13         35. 5 tied       11         ^Aidan Robbins       10         Receptions         60. Tod Thompson       83         61. 3 tied       82         64. Fahu Tahi.       81         65. Isaac Rex.       80         Receiving Yards       66. Toby Christensen       1,068         67. Tyler Anderson       1,059         68. Rod Wilkerson       1,044         69. Jeff Frandsen.       1,041   |
| Rushing Attempts         38. Marc Wilson.       245         39. Casey Tiumalu       244         40. Riley Nelson       226         41. Doran Merkley       223         ^Aidan Robbins       223         Rushing Touchdowns       14         24. 7 tied       14         31. 4 tied       13         35. 5 tied       11         ^Aidan Robbins       10         Receptions         60. Tod Thompson       83         61. 3 tied       82         64. Fahu Tahi.       81         65. Isaac Rex.       80         Receiving Yards       66. Toby Christensen       1,068         67. Tyler Anderson       1,059         68. Rod Wilkerson       1,044         69. Jeff Frandsen.       1,041         70. Keanu Hill       1,030   |
| Rushing Attempts         38. Marc Wilson.       245         39. Casey Tiumalu       244         40. Riley Nelson       226         41. Doran Merkley       223         ^Aidan Robbins       223         Rushing Touchdowns         24. 7 tied       14         31. 4 tied       13         35. 5 tied       11         ^Aidan Robbins       10         Receptions         60. Tod Thompson       83         61. 3 tied       82         64. Fahu Tahi.       81         65. Isaac Rex.       80         Receiving Yards       66. Toby Christensen       1,068         67. Tyler Anderson       1,059         68. Rod Wilkerson       1,044         69. Jeff Frandsen.       1,041   |
| Rushing Attempts         38. Marc Wilson       245         39. Casey Tiumalu       244         40. Riley Nelson       226         41. Doran Merkley       223         ^Aidan Robbins       223         Rushing Touchdowns         24. 7 tied       14         31. 4 tied       13         35. 5 tied       11         ^Aidan Robbins       10         Receptions         60. Tod Thompson       83         61. 3 tied       82         64. Fahu Tahi       81         65. Isaac Rex       80         Receiving Yards         66. Toby Christensen       1,068         67. Tyler Anderson       1,059         68. Rod Wilkerson       1,044         69. Jeff Frandsen       1,041         70. Keanu Hill       1,030         75. Isaac Rex       978         Receiving Touchdowns   |
| Rushing Attempts         38. Marc Wilson.       245         39. Casey Tiumalu       244         40. Riley Nelson       226         41. Doran Merkley       223         ^Aidan Robbins       223         Rushing Touchdowns       14         24. 7 tied       14         31. 4 tied       13         35. 5 tied       11         ^Aidan Robbins       10         Receptions       60. Tod Thompson       83         61. 3 tied       82         64. Fahu Tahi       81         65. Isaac Rex.       80         Receiving Yards       66. Toby Christensen       1,068         67. Tyler Anderson       1,059         68. Rod Wilkerson       1,044         69. Jeff Frandsen       1,041         70. Keanu Hill       1,030         75. Isaac Rex.       978         Receiving Touchdowns         5. Mitch Mathews       24   |
| Rushing Attempts         38. Marc Wilson.       245         39. Casey Tiumalu       244         40. Riley Nelson       226         41. Doran Merkley       223         ^Aidan Robbins       223         Rushing Touchdowns       14         24. 7 tied       14         31. 4 tied       13         35. 5 tied       11         ^Aidan Robbins       10         Receptions       60. Tod Thompson       83         61. 3 tied       82         64. Fahu Tahi       81         65. Isaac Rex.       80         Receiving Yards       66. Toby Christensen       1,068         67. Tyler Anderson       1,059         68. Rod Wilkerson       1,044         69. Jeff Frandsen       1,041         70. Keanu Hill       1,030         75. Isaac Rex.       978         Receiving Touchdowns         5. Mitch Mathews       24         6. Mark Bellini/Glen Kozlowski       23 |
| Rushing Attempts         38. Marc Wilson.       245         39. Casey Tiumalu       244         40. Riley Nelson       226         41. Doran Merkley       223         ^Aidan Robbins       223         Rushing Touchdowns       14         24. 7 tied       14         31. 4 tied       13         35. 5 tied       11         ^Aidan Robbins       10         Receptions       60. Tod Thompson       83         61. 3 tied       82         64. Fahu Tahi       81         65. Isaac Rex.       80         Receiving Yards       66. Toby Christensen       1,068         67. Tyler Anderson       1,059         68. Rod Wilkerson       1,044         69. Jeff Frandsen       1,041         70. Keanu Hill       1,030         75. Isaac Rex.       978         Receiving Touchdowns         5. Mitch Mathews       24   |

Rec.

Rec. Yds

Rec. TD Long Rec.

|                     | NOTEABLE OFFENSIVE PLAYERS 20    | D23 SEASC   | ON/CAREER HIGH (@BYU)         |
|---------------------|----------------------------------|-------------|-------------------------------|
|                     | #0 KODY EPPS, WR                 |             | #27 LJ MARTIN, RB             |
| Rec.                | -/9, Arkansas (22)               |             | Career Games: -               |
| Rec. Yds            | -/125, Arkansas (22)             |             | Career Starts: -              |
| Rec. TD             | -/2, Notre Dame (22)             | Rec.        | -/-                           |
| Long Rec.           | -/53, Notre Dame (22)            | Rec. Yds    | -/-                           |
|                     | , , (/                           | Rec. TD     | -/-                           |
|                     | #1 KEANU HILL, WR                |             | -/-                           |
| Rec.                | 6, UTU (22)                      | Rush        | 16, Sam Houston/same          |
| Rec. Yds            | -/160, Wyoming (22)              | Rush yards  | 91, Sam Houston/same          |
| Rec. TD             | -/3, UTU (22)                    | Rush TD     | -/-                           |
| Long Rec.           | -/68, Wyoming (22)               | Long Rush   | 21, Sam Houston/same          |
| Long 1100.          | 700, Wydning (22)                | Long Haon   | 21, Jan Houston Jamo          |
|                     | #2 CHASE ROBERTS, WR             |             | #83 ISAAC REX, TE             |
| Rec.                | 5, Sam Houston/8, Baylor (22)    | Rec.        | 4, UTU/5, three times         |
| Rec. Yds            | 42, Sam Houston/122, Baylor (22) | Rec. Yds    | 60, UTU/96, UCF'20            |
| Rec. TD             | -/1, twice(22)                   | Rec. TD     | 2, at Stanford/2, seven times |
| Long Rec.           | -/59, UTU (22)                   | Long Rec.   | 43, at Stanford/same          |
| Long 1100.          | 700, 010 (22)                    | 20119 11001 | io, at stamora same           |
|                     | #3 AIDAN ROBBINS, RB             |             | #99 MATA'AVE TA'ASE, TE       |
| Rec.                | 1, Sam Houston/same              | Rec.        | -/-                           |
| Rec. Yds            | 1, Sam Houston/same              | Rec. Yds    | -/-                           |
| Rec. TD             | -/-                              | Rec. TD     | -/-                           |
| Long Rec.           |                                  | Long Rec.   | -/-                           |
| Rush                | 7, Sam Houston/same              | 20119 11001 | ,                             |
| Rush yards          | 23 Sam Houston/same              |             |                               |
| Rush TD             | -/-                              |             |                               |
| Long Rush           | 10 Sam Houston/same              |             |                               |
| Lulig husii         | TO Sam Houston/same              |             |                               |
|                     | #5 DARIUS LASSITER, WR           |             |                               |
| Rec.                | 4, Sam Houston/same              |             |                               |
| Rec. Yds            | 43, Sam Houston/same             |             |                               |
| Rec. TD             | -/-                              |             |                               |
| Long Rec.           | 18, Sam Houston/same             |             |                               |
| Long rico.          | 10, oan nouston/same             |             |                               |
|                     | #10 KEDON SLOVIS, QB             |             |                               |
| Passing attempts    | 33, Sam Houston/-                |             |                               |
| Passing completions | 20, Sam Houston/-                |             |                               |
| Passing yards       | 145 Sam Houston/-                |             |                               |
| Passing TD          | -/-                              |             |                               |
| Long pass           | 18, Sam Houston/-                |             |                               |
| Rush att            | 5, Sam Houston/-                 |             |                               |
| Rush yds            | 2, Sam Houston/-                 |             |                               |
| Rush TD             | 2, Sam Houston/-                 |             |                               |
| Long rush           | 5, Sam Houston/-                 |             |                               |
|                     |                                  |             |                               |
| D                   | #17 KEELAN MARION, WR            |             |                               |
| Rec.                | 1, Sam Houston/same              |             |                               |
| Rec. Yds            | 3, Sam Houston/same              |             |                               |
| Rec. TD             | -/-                              |             |                               |
| Long Rec.           | 3, Sam Houston/same              |             |                               |
|                     |                                  |             |                               |
|                     | #20 DEION SMITH, RB              |             |                               |
| Rec.                | 1, Sam Houston/same              |             |                               |
| Rec. Yds            | 1, Sam Houston/same              |             |                               |
| Rec. TD             | -/-                              |             |                               |
| Long Rec.           | 1, Sam Houston/-                 |             |                               |
| Rush                | 3, Sam Houston/same              |             |                               |
| Rush yards          | -2, Sam Houston/same             |             |                               |
| Rush TD             | -/-                              |             |                               |
| Long Rush           | 3, Sam Houston/same              |             |                               |
|                     |                                  |             |                               |
| Rec                 | #22 MASON FAKAHUA                |             |                               |

4, Sam Houston/same

27, Sam Houston/same

11, Sam Houston/same



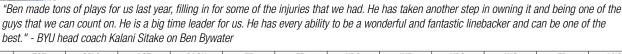
|     |                    |      |     | DEFEN | ISIVE F | LAYEF     | RNOTA    | BLES    | BY POSITION/ALPHABETICAL ORDER)   |
|-----|--------------------|------|-----|-------|---------|-----------|----------|---------|---|
| DE  | FENSIVE ENDS       |      |     |       |         | Career GS |          | 2023 GS | Notes   |
| 13  | Bagnah, Isaiah     | 6-4  | 235 | R-Jr. | 26      | 9         | 1        | 1       | Recorded 59 total tackles and 10 sacks at Boise State, including 6 sacks in 2021        |
| 92  | Batty, Tyler       | 6-5  | 270 | Jr.   | 29      | 20        | 1        | 1       | Has 9 career sacks and 113 total tackles in 29 games played                             |
| 44  | Daley, Michael     | 6-2  | 235 | R-So. | 1       | -         | 1        | -       | A member of the scout team in 2022  |
| 93  | Mangelson, Blake   | 6-5  | 260 | Jr.   | 16      | 1         | 1        | -       | Had 13 total tackles last year, 2 quarterback hurries and 1 pass breakup                |
| 48  | Schoonover, Bodie  | 6-3  | 250 | R-Fr. | 1       | -         | -        | -       | Appeared in one game last season during a redshirt year                                 |
| 56  | Sellesin, Nuuletau | 6-1  | 247 | R-So. | 12      | -         | 1        | -       | Had 4 sacks for Weber State last season   |
| DE  | FENSIVE TACKLES    | •    | •   | •     |         |           |          |         |   |
| 91  | Cravens, Jackson   | 6-2  | 305 | R-Sr. | 27      | 14        | 1        | 1       | 2-time Academic All-MWC honoree, recorded 70 total tackles at Boise State               |
| 95  | Haws, Caden        | 6-2  | 310 | R-Jr. | 39      | 20        | 1        | -       | Started all 13 games in 2022, posting 40 tackles, 2 TFL and 1 sack                      |
| 90  | Latu, David        | 6-4  | 300 | R-So. | 10      | 9         | 1        | -       | 23 total tackles, 4 TFL, 1.5 sacks and a fumble recovery as a freshman at Snow          |
| 62  | Mahe, Atunaisa     | 6-1  | 315 | R-Sr. | 34      | 7         | 1        | 1       | 13 total tackles last season with 1.5 TFL, has 3 career sacks                           |
| 96  | Mitchell, Bruce    | 6-4  | 300 | So.   | 7       | -         | 7        | -       | Made 3 total tackles last season, including 1 TFL                                       |
| 94  | Nelson, John       | 6-4  | 280 | Jr.   | 27      | 11        | 1        | -       | Registered 28 tackles last season and had 6 TFL and 3 sacks, may play tackle or end     |
| 99  | Singh, Joshua      | 6-0  | 275 | R-So. | 9       | -         | 8        | -       | Appeared in 8 games in 2022, mostly on special teams, made 1 tackle                     |
| LIN | NEBACKERS          |      |     | l .   |         |           | 1        |         |   |
| 3   | Ah You, Chaz       | 6-2  | 220 | R-Sr. | 30      | 8         | 1        | -       | 83 total tackles in 29 games, 7.5 TFL and 2 career interceptions                        |
| 2   | Bywater, Ben       | 6-3  | 235 | R-Jr. | 33      | 21        | 1        | 1       | Leading tackler past two consecutive seasons with 98 last year and 102 in 2021          |
| 16  | Glasker, Isaiah    | 6-5  | 220 | R-Fr. | 1       | -         | 1        | -       | A member of the scout team in 2022, prepped at Bingham HS                               |
| 22  | Hannemann, Ammon   | 6-2  | 220 | R-Jr. | 22      | 8         | -        | -       | Started four games at safety in 2022, totaled 30 tackles last year                      |
| 53  | Jackson, Fisher    | 6-5  | 230 | Jr.   | 23      | -         | -        | -       | Posted 20 tackles last season, mostly as a linebacker with one tackle for loss          |
| 11  | Taggart, Harrison  | 6-1  | 235 | R-Fr. | 4       | -         | 1        | -       | Appeared in 3 games at Oregon after signing as a 4-star recruit from Corner Canyon HS   |
| 31  | Tooley, Max        | 6-2  | 225 | R-Sr. | 49      | 12        | 1        | -       | Had 3 interceptions, including 2 returned for TDs last year                             |
| 10  | Vongphachanh, AJ   | 6-3  | 235 | R-Sr. | 41      | 34        | 1        | 1       | Utah State's leading tackler in 2022,came to BYU with 233 tackles in four years at USU  |
| CO  | RNERBACKS          |      |     |       |         |           |          |         |   |
| 19  | Bamba, Mory        | 6-3  | 180 | R-Jr. | 5       | -         | 5        | -       | Played in 4 regular season games and appeared in the bowl game in 2022                  |
| 7   | Garrett, Kamden    | 5-11 | 185 | Sr.   | 38      | 15        | 1        | 1       | Earned All Big Sky honorable mention in 2022 with 26 tackles, including 20 solo stops   |
| 5   | Heckard, Eddie     | 5-10 | 190 | R-Sr. | 50      | 46        | 1        | 1       | 2022 First-Team All-America selection at Weber State (Stats Perform and Phil Steele )   |
| 36  | Johnson, Evan      | 6-1  | 175 | R-Fr. | 2       | -         | 2        | -       | Appeared in two games last season   |
| 32  | McKenzie, Marcus   | 5-11 | 172 | Fr.   | 1       | -         | 1        | -       | Prepped at Pine View HS; gunner on coverage made two tackles vs. Sam Houston            |
| 0   | Robinson, Jakob    | 5-11 | 170 | Jr.   | 30      | 12        | 1        | 1       | Made two interceptions in season opener against Sam Houston                             |
| SA  | FETIES             |      |     |       |         |           |          |         |   |
| 25  | Alfrey, Talan      | 6-2  | 205 | R-So. | 14      | 9         | -        | -       | Had 41 tackles, 2 pass breakups and 1 interception last year; out with injury currently |
| 33  | Damuni, Raider     | 6-1  | 210 | Fr.   | 1       | -         | 1        | -       | Utah 5A MVP out of Timpview HS where he was a two-time All-State First-Team honoree     |
| 23  | Ebunoha, Chika     | 6-0  | 185 | R-Fr. | 5       | -         | -        | -       | Played in 4 regular season games and the New Mexico Bowl last season                    |
| 12  | Moore, Malik       | 6-0  | 195 | R-Sr. | 48      | 22        | 1        | 1       | Started the first 4 games at safety in 2022 before season-ending injury                 |
| 26  | Slade, Ethan       | 6-0  | 190 | R-So. | 14      | 1         | 1        | 1       | Had 17 total tackles, 3 pass breakups and 1 TFL in 2022; first career start last week   |
| 38  | Wakley, Crew       | 6-0  | 203 | R-So. | 5       | -         | 1        | -       | Played in 4 games at Utah State in 2021   |
| 28  | Wall, Tanner       | 6-1  | 200 | R-So. | 14      | -         | 1        | -       | Moved from WR to S after the 2022 season  |
| _   | ECIALISTS          |      |     |       |         |           |          |         | 1   |
| 97  | Dunn, Mathias (K)  | 6-0  | 205 | Fr.   | -       | -         | -        | T -     | 5A First Team All-State at Wasatch HS in 2018   |
| 24  | Rehkow, Ryan (P)   | 6-5  | 235 | Jr.   | 39      | -         | 1        | -       | Averaged 46.17 yards per punt in 2022, dropping 16 inside the 20 and had 12 of 50+      |
| 44  | Ferrin, Will (K)   | 6-3  | 175 | R-So. | 11      | -         | 1        | -       | Kickoff specialist at Boise State, playing 10 games, 61.2 yards/kick and had 20 TBs     |
| 84  | Riggs, Austin (LS) | 6-4  | 230 | Jr.   | 28      | -         | 1        | -       | Served as primary long snapper for the last three seasons                               |
|     |                    | 1 ,  |     |       |         | L         | <u> </u> |         | The second state of the second second   |

|                    | DEFENSIVE GAME-BY-GAME STARTERS |      |         |        |              |         |            |         |          |       |          |  |  |
|--------------------|---------------------------------|------|---------|--------|--------------|---------|------------|---------|----------|-------|----------|--|--|
| GAME               | SE                              | N    |         | 0E     | SLB          | MLB     | RLB/NICKEL | CB      | FS       | SS    | CB       |  |  |
| Sam Houston        | Batty                           | Mahe | Cravens | Bagnah | Vongphachanh | Bywater | Garrett    | Heckard | M. Moore | Slade | Robinson |  |  |
| Southern Utah      |                                 |      |         |        |              |         |            |         |          |       |          |  |  |
| at Arkansas        |                                 |      |         |        |              |         |            |         |          |       |          |  |  |
| at Kansas          |                                 |      |         |        |              |         |            |         |          |       |          |  |  |
| Cincinnati         |                                 |      |         |        |              |         |            |         |          |       |          |  |  |
| at TCU             |                                 |      |         |        |              |         |            |         |          |       |          |  |  |
| Texas Tech         |                                 |      |         |        |              |         |            |         |          |       |          |  |  |
| at Texas           |                                 |      |         |        |              |         |            |         |          |       |          |  |  |
| at West Virginai   |                                 |      |         |        |              |         |            |         |          |       |          |  |  |
| Iowa State         |                                 |      |         |        |              |         |            |         |          |       |          |  |  |
| Oklahoma           |                                 |      |         |        |              |         |            |         |          |       |          |  |  |
| at Okalahoma State |                                 |      |         |        |              |         |            |         |          |       |          |  |  |
|                    |                                 |      |         |        |              |         |            |         |          |       |          |  |  |

# #2 | BEN BYWATER | LB | 6-3 | 235 | R-JR. | SALT LAKE CITY. UT | OLYMPUS HS



- 2022 co-captain who was named to 2022 Lott IMPACT Trophy and Butkus Award watch lists
- Led BYU with 75 tackles in 10 gtames played last year; 2021 topped BYU with 102 tackles (57 solo, 45 assist)
- Earned 2021 Independent Defensive Rookie of the Year by Pro Football Network
- Selected to 2021 All-Independent First Team Defense by Pro Football Network
- Earned 2021 CoSIDA Academic All-District 8 First Team honors
- One of three defensive players and six players overall to start in all 13 games last year, starting at multiple linebacker positions after injuries to others.
- Posted three games with 10 or more tackles and 10 games with five or more.
- Notched nine tackles (seven solo, two assist), three tackles for loss and one sack in 34-20 win at Utah State.



|   | GP | TOT | SOLO | AST | SACK | FF | FR | YDS | INT | YDS | AVG | TD | LNG | PD |
|---|----|-----|------|-----|------|----|----|-----|-----|-----|-----|----|-----|----|
| Γ | 1  | 9   | 3    | 6   | 0    | 0  | 0  | 0   | 0   | 0   | 0.0 | 0  | 0   | 0  |

# VONGPHACHANH | LB | 6-3 | 235 | R-SR. | PASCO, WA | UTAH STATE

- Parents are Mireya & Chith Vongphachanh
- Graduated from Utah State with a degree in international business
- Spanish is his first language
- Knows some Laotian
- Led Utah State in tackles in 2022 with 101 stops (36 solo) to go along with two sacks, two forced fumbles and three pass breakups.
- Utah State career stats include 222 tackles (87 solo) with seven sacks, three forced fumbles and four pass breakups.
- Career-high 17 tackles at Nevada (2020).
- Four-career games with 10 or more tackles.
- Named Honorable Mention All-Mountain West in 2020.

|    |     |      |     |      |    |    |     |     |     |     |    |     | 4. 6.4. | - |
|----|-----|------|-----|------|----|----|-----|-----|-----|-----|----|-----|---------|---|
| GP | TOT | SOLO | AST | SACK | FF | FR | YDS | INT | YDS | AVG | TD | LNG | PD      |   |
| 1  | 5   | 1    | 1   | n    | n  | n  | n   | n   | n   | nn  | n  | n   | Λ       | 1 |

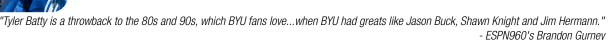


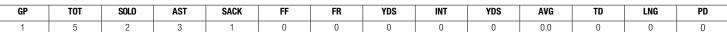


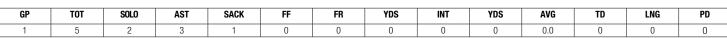
# LER BATTY | DE | 6-5 | 270 | JR. | PAYSON. UT | PAYSON HS



- Parents are Peg and Layne and has two brothers and four sisters
- Married to Alaina since 2021
- Started an equine therapy nonprofit, Edward's Hands, with teammate Austin Riggs
- Served a mission for The Church of Jesus Christ of Latter-day Saints in Malaga and Madrid Spain
- Has played in 28 games, starting 19, for the Cougars (2020-22)
- Played in and started 12 games in 2022
- Finished last season as BYU's fifth-leading tackler with 52 (29 solo), seven tackles-for-loss, two sacks, four quarterback hurries and a fumble recovery








# AIAH BAGNAH | DE | 6-4 | 235 | R-JR. | CALGARY. AB| BOISE STATE

- Parents are Tracy Thomann & Albert Bagnah
- Major: Sociology
- Business Administration degree from Boise State
- Grew up playing six different instruments (piano, trumpet, drums, bass, electric and acoustic guitar)
- Speaks French
- Played in 25 games over four seasons at Boise State
- Played defensive end and linebacker at Boise State
- Recorded 59 tackles (32 solo) with 10 sacks and a forced fumble during Boise State career
- Made 10 tackles (five solo) and a sack four games played (2022)
- Made 36 tackles (22 solo) with six sacks and a forced fumble (2021)











# **W**

# #5 | EDDIE HECKARD | CB | 5-10 | 190 | R-SR. | LAS VEGAS, NV | WEBER STATE



- Mother is Morrissa Trimble and has five siblings
- Double majored at Weber State in professional sales and mechanical engineering
- Enters 2023 season with third-highest Pro Football Focus grade among returning Big 12 corners.
- Recorded 68 tackles (50 solo), two interceptions, seven pass breakups and a sack for Weber State in 2022.
- Career stats at Weber State include 218 tackles (13 for loss), four sacks, seven interceptions, six forced fumbles and 30 pass breakups.
- Second all-time at Weber State in career pass breakups



"Eddie has been outstanding. He brings such a toughness and tenacity that it took only one or two practices in the spring for players to realize why I brought him in. He does things the right way. He's intimidating on the football field, he's disciplined, and he's tough"

| - BYU defensive coordinator | Jav Hill on Eddie Heckard |
|-----------------------------|---------------------------|
|-----------------------------|---------------------------|

| GP | TOT | SOLO | AST | SACK | FF | FR | YDS | INT | YDS | AVG | TD | LNG | PD |
|----|-----|------|-----|------|----|----|-----|-----|-----|-----|----|-----|----|
| 1  | 2   | 1    | 1   | 0    | 0  | 0  | 0   | 1   | 0   | 0.0 | 0  | 0   | 1  |

# #O | JAKOB ROBINSON | CB | 5-11 | 170 | JR. | OREM, UT | UTAH STATE



- Parents are Eric and Janee and has five brothers and one sister
- Has played in 25 games, starting 10, for the Cougars (2021-22)
- In 2022, totaled 51 tackles, 1.5 tackles-for-loss, five pass breakups, a quarterback hurry, 1 INT
  - Made game-sealing stop with tackle of SMU quarterback Tanner Mordecai on 2-point conversion attempt in 2022 New Mexico Bowl
  - Named Second-Team Freshman All-America by The Athletic (2021).
- Transferred to BYU for the 2021 season, playing in 12 games and starting five
- Tied for the team lead in interceptions (3) in 2021
- Became the first BYU player with multiple interceptions in a game (Nov. 20, 2021 at Georgia Southern) since Dayan Ghanwoluku did so in 2017





| GP | тот | SOLO | AST | SACK | FF | FR | YDS | INT | YDS | AVG | TD | LNG | PD |
|----|-----|------|-----|------|----|----|-----|-----|-----|-----|----|-----|----|
| 1  | 5   | 2    | 3   | 0    | 0  | 0  | 0   | 2   | 0   | 0.0 | 0  | 0   | 0  |

# #12 | MALIK MOORE | S | 6-0 | 195 | R-SR. | SAN DIEGO, CA | POINT LOMA HS



- Parents are Kizzy and Nyere
- Graduated from BYU in 2022 with degree in Family Life.
- Played in and started four games in 2022 prior to season-ending injury.
- Career stats include 64 tackles (41 solo)
- Also has five interceptions and four pass breakups.
- Tied for the team lead with three interceptions in 2021.
- Career-high seven tackles in 38-24 loss at Baylor in 2021.
- Pro Football Network All-Independent First Team Defense
- Phil Steele All-Independent Second Team Defense
- Part of Pro Football Network All-Independent Defensive Secondary of the Year





| GP | тот | SOLO | AST | SACK | FF | FR | YDS | INT | YDS | AVG | TD | LNG | PD |
|----|-----|------|-----|------|----|----|-----|-----|-----|-----|----|-----|----|
| 1  | 1   | 0    | 1   | 0    | 0  | 0  | 0   | 0   | 0   | 0.0 | 0  | 0   | 1  |

# #24 | RYAN REHKOW | P | 6-5 | 235 | JR. | SPOKANE, WA | CENTRAL VALLEY HS



- Parents are Kim and Freddie and has three brothers,
- Brother Austin played in the NFL as a kicker with the Buffalo Bills, New York Giants, and Indianapolis Colts
- Younger brother Landon is also a punter on the team
- Married to Hadlee since 2022
- Served a mission for The Church of Jesus Christ of Latter-day Saints in London, England
- Three-time Ray Guy Award Watch List honoree
- Has played in 38 games, including all games for the past three consecutive seasons (2020-22)
- Played in all 13 games in 2022, posting 12 punts of over 50 yards and 16 placed inside the 20
- Three-time All-Independent selection
- College Football Network All-Independent First Team (2022)



| GP | PUNTS | AVG  | LNG | YDS | ТВ | TB%   | IN20 | IN20% | ATT | YDS | AVG | NET  |
|----|-------|------|-----|-----|----|-------|------|-------|-----|-----|-----|------|
| 1  | 9     | 53.2 | 65  | 479 | 1  | 11.11 | 4    | 44.44 | 0   | 0   | 0.0 | 48.1 |



#### DEFENSIVE RECORDS SINCE 2000

(Only defensive statistics since 2000 are officially recognized by the NCAA)

#### **Individual Career Sacks**

| 1. | 30 | Jan Jorgensen (2006-09) *Now D-analyst |
|----|----|--|
| 2. | 27 | Bronson Kaufusi (2012-15)              |
| 3. | 26 | Kyle Van Noy (2010-13)                 |
|    | 40 | D   D   1 (0004 04)                    |

Brady Poppinga (2001-04) Corbin Kaufusi (2016-2018)

#### **Individual Career Forced Fumbles**

#### Kyle Van Noy (2010-13) 11

2. 6 Andrew Rich (2008-10) Aaron Francisco (2001-04) 6 3. Bronson Kaufusi (2012-2015) 5

#### 4. Four players tied with 4

#### Individual Career Fumble Recoveries Dayan Ghanwoloku (2016-19)

2. 6 Jan Jorensen (2006-09) Shawn Doman (2006-09) 6 Spencer Hadley (2008, 11-13) 4 5 Fred Warner (2014-2017)

### **Individual Career Interceptions**

Kai Nacua (2013-16) \*older brother of Puka 13 Andrew Rich (2008-10) 10

2. 9 Jernaro Gilford (1999, 2001-03)

#### **Individual Career Pass Breakups**

23 Robertson Daniel (2013-14) 23 Daniel Sorensen (2008, 11-13)

3. 21 Brian Logan (2009-10) 4. 20 Preston Hadley (2011-12) 5. 19 Kaleb Hayes (2021-22 6. 17 Michael Davis (2013-16)

#### **Individual Career Total Tackles**

Aaron Francisco (2001-04) Cameron Jensen (2004-06) 3. David Nixon (2003, 06-08) 267 Paul Walkenhorst (2000-05) Fred Warner (2014-2017)

### BYU SPECIAL TEAMS BY THE NUMBERS

Punt returner Hobbs Nyberg had a career high five punt retuerns in the season opener vs. Sam Houston. His long return was 14 yards. Last year he tied his career high was a 42-yard return vs. Notre Dame. He also had a 42 yards return in 2021 vs. South Florida.

**53.2** Punter Ryan Rehkow was named Big 12 Co-Special Teams Player of the Week. averaging 53.2 yards on 9 punts. Last year he averaged 46.2 yards per punt in 2022. He would have ranked No. 5 overall but is below the 3.6/game minimum to be in the official NCAA rankings.

Ryan Rehkow's season-long punt in 2022 was 71 yards vs. ECU last home game. He avg. 58.7 yards per punt vs. ECU, with all three kicks traveling 50 yards or more (56, 71, 50). In 2021 against Arizona State, Rehkow set sail with an 83-yarder for a new school record.

# NOTEABLE DEFENSIVE PLAYERS 2023 GAMES/STARTS/SEASON/CAREER HIGH (@BYU)

9, SH/13, three times

7, SH/9, at USC ('21)

2, SH/6, four times

-/2, USU

-/1, twice

-/1 (6 times)

-/1(5 times)

-/1, Arkansas

**BYU STATS** 

2, SH/-

2. SH/-

-/-

-/-

-/-

0.5, SH/-

1 at BSU (22)

-/2, UCF ('20)

#### DEFENSE **#22 AMMON HANNEMANN LB**

- /8, Baylor ('22) Tackles **#0 JAKOB ROBINSON DB** -/3, at Boise St., Baylor('22) 5. SH /9. vs. SMU (22) Tackles Assisted -/5, Baylor(-22) Solo 2, SH /5, vs. ECU, at Oregon - /1, Boise St.('21) ORH (22)PRU - /1, Boise St. ('21) 3, SH /5, vs. SMU (22) Assisted TFL -/1.5 at Oregon (22) **#25 TALAN ALFREY S** -/2, USU (22) PRU -/10, USU (22) Tackles INT 2, SH/ same, also 2, at GSU

-/5. USU (22) Solo Assisted -/5, USU (22)

Fumble recovery -/1, USU (22) #2 BEN BYWATER LB -/1, at Liberty (22) Tackles 9, SH /14, Boise St. ('21) PBU 1, Utah Tech, Arkansas (22) 3, SH /8, Arizona ('21) Solo Assisted 6, SH/9, twice **#31 MAX TOOLEY LB** 

1, SH /3, Utah State ('21) TFI Tackles Sack 1,SH, BU/same (also Utah St Solo ('21)Assisted QBH 1, SH /1, Boise St. ('21) INT -/1 three times Sack -/1, Utah Tech, at USF (22) PRU INT

QBH 5 EDDIE HECKARD, CB PBU BYU stats

Tackles 2, SH/-1. SH/-#91 JACKSON CRAVENS. Solo 1,SH/-Assisted -/-TFL Tackles Sack -/-Solo QBH -/-Assisted INT 1, SH/-TFL 1,SH/-PBU Sack

**#7 KAMDEN GARRETT, CB** INT BYU stats-PBU

Tackles 4,SH/-4,SH/-**#92 TYLER BATTY DE** Solo Assisted -/-Tackles 5,SH/ 8, vs. UAB ('21) 1, SH/- Solo TFL 2, SH/5, twice, lastvs. UAB ('21) Sack -/-Assisted 3, SH/5, twice QBH 1, SH/3, LA Tech ('20) -/-Sack 1.5, SH/3, LA Tech ('20) INT -/-TFI PBU -/ QBH 2. SH/twice - /1, Utah St. ('21) F. Fumble

QBH

#### #10 AJ VONGPHACHANH, LB **BYU** stats

Tackles 5.SH/--#94 JOHN NESLON DT 1, SH/5, twice Solo 1,SH/-Tackles 4.SH/-Assisted Solo -/4 twice TFL 0.5,SH/-Assisted 1, SH/2, USU (22) Sack -/-Sack -/1. three times 1., SH/-QBH TFL -/1 (6 times) -/-QBH 2, SH/2, Arkansas (22) PBU -/ PRU -/1, twice

FR

#### #13 ISAIAH BAGNAH, DE

**#95 CADEN HAWS DT** Tackles 1, SH/-Tackles 2. SH/8. vs. UAB ('21) 1,SH/-Solo Solo -/5, BU Assisted -/-Assisted 2, SH/6, vs. UAB ('21) TFL -/-TFL -/1 (three times) Sack -/-Sack -/1, BU (22) QBH 1,SH/-OBH - /1, Boise St. ('21) INT -/-PBU -/1. twice **PBU** -/ -/1, at Liberty FR

#### **SPECIALISTS**

#### #23 HOBBS NYBERG PR/KR

Punt Returns 5, SH /4Same Punt Ret. Yds 22, SH/51, USF ('21) 14, SH/42, twice Long Punt Ret Kick Returns -/4, Utah Tech (22) Kick Ret Yards -/87. Utah Tech (22) Long Kick Ret -/42. Utah Tech

# KALANI SITAKE - HEAD COACH

YEARS AT BYU: 8th year at BYU (57-34) YEARS OVERALL: 8th year as head coach, 23 years in coaching



Kalani Sitake (pronounced kah-lah-nee see-tah-kay) enters his eighth season overseeing the BYU football program in 2023.

In his 23rd overall season as a coach, Sitake leads the program he once played for under legendary Hall of Fame coach LaVell Edwards. A former Cougar running back (1994, 1997-2000), Sitake is the 14th head coach in BYU history and just the fourth since 1972, when Edwards took over the program. Sitake is the first former player under Edwards to be named head coach at BYU.

With a career record of 56-34, including a 29-9 resume over the past three seasons, Sitake and his program move from the ranks of FBS independents to join the Big 12 Conference in 2023.

During his tenure, Sitake has helped the Cougars achieve notable wins over Baylor, Wisconsin, Michigan State, Mississippi State, Tennessee, USC, Utah, Arizona, Arizona State, Washington State and Boise State, among others. He has also championed BYU's Built4Life career development and NIL program. Built4Life is designed to support BYU student-athletes in developing critical life skills, facilitating professional development opportunities and connecting classroom learning directly to relevant employment opportunities.

During his coaching career, Sitake has helped his teams to 14 bowl games, including last year's New Mexico Bowl victory over SMU. Sitake has been on the winning side 11 times in bowl appearances, including a 4-2 mark as a head coach.

Named BYU's head coach on December 19, 2015, Sitake returned to his alma mater from Oregon State, where he served as assistant head coach and defensive coordinator in 2015 under head coach Gary Andersen. Sitake took the helm at BYU after 15 years in the college coaching profession, which included seven seasons serving as a defensive coordinator and four years as an assistant head coach.

Prior to Oregon State, Sitake spent 10 seasons at the University of Utah under head coach Kyle Whittingham, also a former Cougar. Sitake started at Utah in 2005 as the linebackers coach and was promoted to defensive coordinator in 2009 before also being named assistant head coach in 2012, While at Utah, Sitake coached several Pac-12 and Mountain West Conference honorees. including Morris Trophy winners Star Lotulelei (2011) and Nate Orchard (2014).

During his career, Sitake has helped mentor 32 NFL Draft picks, including nine Cougars since taking over the program in 2016. Last year's draft saw running back Tyler Allgeier go to the Atlanta Falcons, where he set a Falcon's rushing record for a rookie with a 1,000-yard season. Allgeier followed the footsteps of other recent Cougar draft picks under Sitake, such as No. 2 overall pick Zach Wilson and offensive tackle Brady Christensen among five players drafted in the 2021, linebackers Sione Takitaki and Fred Warner in 2019 and 2018 and running back Jamaal Williams in 2017. Among their many accomplishments, Williams, BYU's all-time rushing leader, also rushed for more than 1,000 yards in 2022 while leading the NFL in rushing touchdowns, while Warner again earned All-Pro honors being widely regarded as one of the top linebackers in the NFL.

Sitake began his coaching career in 2001 as the defensive backs and special teams coach at Eastern Arizona before becoming a defensive graduate assistant at BYU in 2002 under Gary Crowton. Sitake then joined the staff at Southern Utah where he coached running backs, tight ends and offensive line during the 2003 and 2004 seasons.

He began his BYU playing career in 1994 prior to serving a two-year mission for The Church of Jesus Christ of Latter-day Saints to Oakland, California. After returning and redshirting in 1997, Sitake was a three-year starter at fullback for the Cougars from 1998-2000 under Edwards. A team captain as a senior, Sitake's last game as a player was also the last game coached by the legendary Edwards, who was a great mentor for Sitake.

Born in Nuku'alofa, Tonga, and raised in Laie, Hawai'i and Provo, Utah, Sitake is the nation's first FBS head football coach of Tongan descent. He graduated from BYU in 2000 with a bachelor's degree in English. Sitake and his wife Timberly have four children.

| SITAKE  | COACHING EX     | PERIENCE            |
|---------|-----------------|---------------------|
| 2016-   | BYU             | Head Coach          |
| 2015    | Oregon State    | Assistant HC/DC     |
| 2012-14 | Utah            | Assistant HC/DC/LB  |
| 2009-12 | Utah            | Def. Coordinator/LB |
| 2005-08 | Utah            | Linebackers         |
| 2004    | Southern Utah   | Offensive Line/TE   |
| 2003    | Southern Utah   | Running Backs/TE    |
| 2002    | BYU             | GA-Defense          |
| 2001    | Eastern Arizona | DB/Sp. Teams        |

### kah-lah-nee see-tah-kay



#### **NOTABLES**

- 32 NFL Draft picks
- 12 bowl games
- 7 Freshman All-Americans

#### **NFL DRAFT PICKS**

- Zach Wilson (1st Rd (2nd overall, New York)
- Star Lotulelei (1st Rd, Carolina)
- Koa Misi (2nd Rd. Miami)
- Eric Rowe (2nd Rd. Philadelphia)
- Nate Orchard (2nd Rd, Cleveland)
- Paul Kruger (2nd Rd. Baltimore)
- Sean Smith (2nd Rd, Miami)
- Eric Weddle (2nd Rd, San Diego)
- Brady Christensen (3rd Rd. Carolina)
- Fred Warner (3rd Rd, San Francisco)
- Jeremiah Poutasi (3rd Rd, Tennessee)
- Sione Takitaki (3rd Rd, Cleveland)
- Jamaal Williams (4th Rd, Green Bay)
- Keith McGill (4th Rd, Oakland)
- Paul Soliai (4th Rd. Miami)
- Blake Freeland (4th Rd, Indianapolis)
- Jaren Hall (5th Rd, Minnesota)
- Puka Nacua (5th Rd. LA Rams)
- Tyler Allgeier (5th Rd, Atlanta)
- Treston Decoud (5th Rd, Houston)
- Robert Johnson (5th Rd, Tennessee)
- Stevenson Sylvester (5th Rd, Pittsburgh)
- Brandon Burton (5th Rd, Minnesota)
- Spencer Toone (5th Rd, Tennessee)
- Brice McCain (6th Rd, Houston) Kaelin Clay (6th Rd. Tampa Bay)
- Khyiris Tonga (7th Rd, Chicago)
- Chris Wilcox (7th Rd, Tampa Bay) Dax Milne (7th Rd, Washington)
- R.J. Stanford (7th Rd, Carolina)
- Joe Kruger (7th Rd, Philadelphia)
- Trevor Reilly (7th Rd, New York Jets)

#### **PLAYING CAREER**

- 1994, 1997-2000 BYU fullback
- Team captain 2000
- Signed with Cincinnati Bengals in 2001

#### **EDUCATION/FAMILY**

- Bachelor of Arts English (2000)
- Married to Timberly Friddle
- 4 children: Skye, Sadie, Kelaokalani, Sylvia



# W XIII

# BYU COACHING STAFF

#### Associate HC/Def. Coord. Jay Hill

Weber State head coach (2014-22) Utah tight ends coach (2007-09: 2013) Utah running backs coach (2012) Utah cornerbacks coach (2005-06; 2010-11

#### **OC/Quarterbacks**

**Aaron Roderick (Booth)** BYU Offensive Coordinator (2018-present) BYU Passing game coordinator (2018-present) Utah Co-offensive coordinator, quarterbacks (2015-16) Utah Passing game coordinator, quarterbacks (2014) Utah Passing game coordinator, wide receivers (2012-13) Utah Co-offensive coordinator, wide receivers (2010) Utah Wide receivers (2005-13)

Southern Utah, Offensive coordinator, quarterbacks, recruiting coordinator (2003-04)

Snow College, Running backs (2002)

BYU, Graduate assistant - linebackers (1999), receivers (2000-01) Special TMs Coord./DE Kelly Poppinga

BYU special teams coordinator and defensive ends (2022-present, Boise State co-special teams coordinator and edge position (2022)

Virginia special teams coordinator (2016-17)

Virginia outside linebacker coach(2016-20) BYU special teams coordinator and outside linebackers (2013-15,

Virginia co-defensive coordinator and edge (2018-21)

BYU outside linebackers (2011-12)

BYU defensive graduate assistant and interim outside LB (2010) BYU defensive intern (2009)

#### Pass Game Coord./WR

# Fesi Sitake

BYU Passing game coordinator, wide receivers (2021-present) BYU Wide receivers (2018-2020)

Weber State Offensive coordinator (2016-17)

Weber State Passing game coordinator, wide receivers (2014-15) Southern Utah Passing game coordinator, wide receivers (2013)

Southern Utah Wide receivers (2012) Southern Utah Student assistant - wide receivers (2011)

#### **Tight Ends**

#### Steve Clark (Booth) BYU, Tight Ends Coach (2016-present)

Weber State, Offensive Coordinator, Quarterbacks (2014-16)

Southern Utah, Offensive Coordinator, Quarterbacks (2008-13)

BYU. Graduate Assistant w/offensive line & special teams (2005-07) Utah. Defensive assistant (2004)

St. Mary's, Passing Game Coordinator (2003)

Utah, Director of Operations (2002) Provo High School, Offensive coordinator (1997-2000), assistant (1994-1996)

#### Linebackers Justin Ena (Booth)

# BYU linebackers coach (2023-present)

San Diego State defensive line (2022)

Utah Tech (Dixie State) defensive coordinator and safeties (2021)

Eastern Washington, linebackers (2021)

Utah State, inside linebackers coach (2019-20) and DC (2019)

Utah, co-special teams coordinator (2016-18) and linebackers (2015-18)

Weber State, defensive coordinator and linebackers (2014)

Southern Utah, defensive coordinator (2010-13) and SP Tms coord (2008-09)

#### **Defensive Tackles** Sione Po'uha

BYU defensive tackles (2022-present)

Utah defensive tackles coach (2018-21) Navy defensive tackles coach (2018)

Utah director of player development (2017)

Utah student assistant (2015-16)

#### **Darrell Funk**

#### Offensive Line BYU - Offensive Line Coach (2021-present

UTSA - Offensive Line Coach (2018-2019)

Indiana State - Run Game Coordinator/Offensive Line Coach (2017) Purdue - Offensive Line Coach (2016)

Akron – Run Game Coordinator/Offensive Line Coach (2015)

Michigan - Offensive Line Coach (2011-14)

San Diego State - Offensive Line Coach (2009-10

Ball State - Offensive Line Coach (2008) Colorado Stat - Offensive Line Coach (2004-07)

Colorado State - Special teams Coordinator/Tight End Coach 2003

Northern Illinois - Tight End Coach (2002)

Rhode Island - Defensive Coordinator (2000-01)

Rhode Island - Offensive Line Coach (1998-99)

Mesa State College - Offensive Coordinator/Offensive Line Coach (1995-97)

Mesa State College - Offensive Line Coach (1993-94) Muskingum College - Defensive Coordinator/Defensive Line Coach (1991-92)

Muskingum College - Defensive Line Coach (1990)

Illinois - Graduate Assistant Coach (1988-89) Colorado State - Student Assistant Coach (1987)

#### Cornerbacks

#### Jernaro Gilford BYU - Cornerbacks (2016-present)

Southern Utah - Secondary Coach (2014-15)

Whittier College - Graduate Assistant (Cornerbacks/Special Teams (2012-13))

### **Running Backs**

**Harvey Unga** 

BYU, Running Backs (2020-present) BYU, Graduate Assistant - RB/WR/OL (2016-19)



**KALANI SITAKE** Head Coach BYU. 2000



**JAY HILL** Associate HC/DC/S Utah. 2000



**AARON RODERICK** OC/QB BYU. 1998



**FESI SITAKE** PGC/WR Southern Utah, 2011



**KELLY POPPINGA** Special Teams/DE BYU, 2007



**STEVE CLARK** BYU, 1992



**JUSTIN ENA** LB BYU, 2001



DARRELL FUNK 0L Colorado State, 1988



**JERNARO GILFORD** CB BYU, 2004



**SIONE PO'UHA** DT Utah, 2016



**HARVEY UNGA** RB BYU, 2012

#### **TEAM OFFENSE**

#### SCORED 70 POINTS OR MORE:

BYU: 2015, vs. Wagner (W, 70-6) Opp: 2001, vs. Hawaii (L, 72-45)

**SCORED 60-69 POINTS:** BYU: 2021, vs. Virginia (W, 66-49) Opp: 2001, Hawai'i (L, 72-45)

#### **SCORED 50-59 POINTS**

BYU: 2022, vs. Utah Tech (W, 52-26) Opp: 2022, Arkansas (L, 52-35)

**SCORED DOUBLE-DIGITS EVERY QUARTER:** BYU: 2020, 14, 28,14, 10 vs. North Alabama (W, 66-14) Opp: 2007, 14, 17, 14, 10 at Tulsa (L, 47-55)

#### TOUCHDOWNS ON THE FIRST TWO DRIVES:

BYU: 2022, at USF (W, 50-21) Opp: 2019, vs. Washington (L, 45-19)

#### TOUCHDOWNS ON FIRST MULTIPLE DRIVES:

BYU: 2020, vs. North Alabama (W, 66-14)--on first 6 drives BYU: 2021, vs. Idaho State (W, 59-14)--on first 5 drives BYU: 2021, vs. Virginia (W, 66-49)--on first 4 drives BYU: 2022, at. USF (W 50-21)—on first 3 drives

#### TOUCHDOWNS EACH DRIVE OF 1ST HALF:

BYU: 2020, vs. North Alabama (W 66-14)

**DID NOT SCORE A TOUCHDOWN:** BYU: 2019, at SDSU (L, 13-3) Opp: 2020, at Navy (W, 55-3)

#### **TOTAL OFFENSE 700 YARDS OR MORE:**

BYU: 2021, 734, Virginia (W, 66-49)

#### **TOTAL OFFENSE 600 YARDS OR MORE:**

BYU: 2022, 676, vs. Utah Tech (W, 52-26) Opp: 2022, 644, Arkansas (L, 52-35)

#### **TOTAL OFFENSE 500-599 YARDS:**

BYU: 2022, 525, Wyoming (W, 38-24) Opp: 2022, 547, Llberty (L, 41-14)

#### **TOTAL OFFENSE 200 YARDS OR LESS:**

BYU: 2018, 194, at Washington (L, 35-7) Opp: 2020. 185 vs. Sam Houston

#### PASSING 500 YARDS OR MORE:

BYU: 2007, 537 at Tulsa (L, 47-55) Opp: 2016, 505 vs. Toledo (W, 55-53)

**PASSING 400-499 YARDS:** BYU: 2022, 456, vs. Utah Tech (W, 52-26) Opp: 2019, 493 vs Hawai'i (L, 38-34)

#### PASSING 300-399 YARDS:

BYU: 2022, 377, at Boise State (W, 31-28) Opp: 2022, 340, Utah Tech (W, 52-26)

#### PASSING 51-100 YARDS:

BYU: 2016, 96 vs. Wyoming (W, 24-21) Opp: 2019, 72 at USF (L, 27-23)

**PASSING 50 YARDS OR LESS:** BYU: 2022, 47, vs. SMU (W 24-23) Opp: 2020, 30 at Navy (W, 55-3)

#### PASSING 10 COMPLETIONS OR LESS:

BYU: 2022, 7, vs. SMU (W 24-23) Opp: 2020, 4 at Navy (W, 55-3)

### PASSING 6 TOUCHDOWNS OR MORE:

BYU: 2012, 6 at New Mexico State (W, 50-14)

PASSING 5 TOUCHDOWNS: BYU: 2022, 5, vs. Utah Tech (W, 52-26) BYU: 2021, 5 Idaho State (W, 59-14) BYU: 2020, 5 vs. North Alabama (W, 66-14) Opp: 2022, 5 Arkansas (L, 52-35)

# PASSING 4 TOUCHDOWNS: BYU: 2022, 4 vs. Wyoming (W, 38-24)

**RUSHING 300 YARDS OR MORE:** BYU: 2022, 314, at USF (W, 50-21) Opp: 2022, 300 Llberty (L, 41-14)

#### **RUSHING 250-299 YARDS:**

BYU: 2020, 278 vs. North Alabama (W, 66-14) Opp: 2022, 277 Arkansas (L, 52-35)

**RUSHING 200-249 YARDS:** BYU: 2022, 209, vs. SMU (W 24-23) Opp: 2022, 238, ECU (L,27-24)

**RUSHING 51-100 YARDS:** BYU: 2022, 61, at Oregon (L, 41-20) Opp: 2022, 80, Utah Tech (W, 52-26)

#### **RUSHING 50 YARDS OR LESS:**

BYU: 2018, 39 vs. Utah State (L, 45-25) Opp: 2023, 38, vs. Sam Houston (W 14-0)

#### **RUSHING ZERO YARDS OR LESS:**

BYU: 2017, minus-5 vs. LSU (L, 27-0) Opp: 2012, minus-5 vs. WSU (W, 30-6)

#### **RUSHING 60 ATTEMPTS OR MORE:**

BYU: 2014, 62 vs Houston (W, 33-25 Opp: 2010, 65 at Air Force (L, 14-35)

# **RUSHING 50-59 ATTEMPTS:** BYU: 2019, 56 at USF (L, 27-23)

Opp: 2022, 50, vs. SMU (W 24-23)

#### **RUSHING 4 TOUCHDOWNS OR MORE:**

BYU: 2021, 6 vs. Virginia (W, 66-49) BYU: 2020, 4 vs. LA Tech (W, 45-14) Opp: 2018, 4 at Washington (L, 35-7)

#### FIRST DOWNS 30 OR MORE:

BYU: 2022, 30, vs. Utah Tech (W, 52-26) BYU: 2021, 36 vs. Virginia (W, 66-49) BYU: 2020, 30 vs. Texas State (W, 52-14) Opp: 2022, 34 Arkansas (L, 52-35)

#### FIRST DOWNS 10 OR LESS:

BYU: 2018, 7 at Washington (L, 35-7) Opp: 2020, 10, Idaho State (W, 59-14)

**THIRD-DOWN CONVERSION 70-74%:** BYU: 2011, 71% (10/14) vs. New Mexico St (W, 42-7) Opp: 2005, 78% (7/9) at Wyoming (W, 35-21)

**THIRD-DOWN CONVERSION 75-79%:** BYU: 2011, 79% (11/14) at Oregon State (W, 38-28) Opp: 2018, 75% (9/12) at Washington (L, 35-7)

#### THIRD-DOWN CONVERSION 80% OR MORE:

BYU: 2015, 89% vs. Wagner (W, 70-6) Opp: 2022, 80% (12-15) Arkansas (L, 52-35)

# THIRD-DOWN CONVERSION 90% OR MORE:

BYU: 2010, 92% (12/13) vs. Colorado State (W, 49-10)

#### INDIVIDUAL OFFENSE

#### ALL-PURPOSE 200-299 YARDS:

BYU: 2021, T. Allgeier, 204, vs. UAB (Bowl) (L, 23-17) Opp: 2022, D. Hunter 244, Liberty (L, 41-14)

#### ALL-PURPOSE 300 YARDS OR MORE:

BYU: 2007, A. Collie 366 at Tulsa (L, 47-55)

#### ALL-PURPOSE 3 PLAYERS 100 YARDS OR MORE:

BYU: 2022, C.Brooks, 147; K. Hill, 137; H. Nyberg, 113, Utah Tech (W, 52-26) BYU: 2021, T. Aligeier 291, P.Nacau 135, S. Nacua 114 vs. Virginia (W. 66-49) BYU: 2020, D. Milne 155, G. Romney 138, L. Katoa 111 vs. Troy (W, 48-7) Opp: 2022, B. Battle, 174, X.Weaver, 113, J. Horn Jr., 111 at USF (W, 50-21)

#### ALL-PURPOSE 2 PLAYERS 100 YARDS OR MORE:

BYU: 2022, at Boise State, P. Nacua, 158, H. Ropati, 110 (W, 31-28) Opp: 2022, Notre Dame, M. Mayer, 118, A.Estime, 110 (L, 28-20)

#### **TOUCHDOWNS SCORED 4 OR MORE IN QUARTER:**

BYU: 1952, D. Felt (4 rushing) at San Jose State (L, 44-27) NCAA Record

TOUCHDOWNS SCORED 3 IN QUARTER: BYU: 2022, K. Hill (3 receiving, 2Q) vs. Utah Tech (W, 52-26)

#### **TOUCHDOWNS SCORED 4 OR MORE IN A HALF:**

BYU: 2010, L. Ashworth (4 receiving) at CSU (W, 49-10)

TOUCHDOWNS SCORED 3 IN A HALF: BYU: 2022, K. Hill (3 receiving, 1st Half) vs. Utah Tech (W, 52-26)

### INDIVIDUAL PASSING

#### PASSING 600 YARDS OR MORE:

BYU: 1993, J. Walsh 619 at Utah State (L, 56-58)

**PASSING 500-599 YARDS:** BYU: 2007, M. Hall 537 at Tulsa (L, 55-47) Opp: 2016, L. Woodside 505 vs. Toledo (W, 55-53)

### PASSING 400-499 YARDS:

BYU: 2022, J. Hall, 456, vs. Utah Tech (W, 52-26) Opp: 2019, C. McDonald 493 vs. Hawai'i (L, 38-34)

PASSING NO TOUCHDOWNS: BYU: 2022, Sol-Jay Maiava-Peters vs. SMU (W 24-23) Opp: 2021, T. McClain, USF (W, 35-27)

# PASSING 25-29 COMPLETIONS:

BYU: 2022, J. Hall 29, at Boise State (W, 31-28) Opp: 2022, Tanner Mordecai 27, SMU (W 24-23)

**PASSING 30-39 COMPLETIONS:** BYU: 2020, Z. Wilson 35 at Houston (W, 43-26) Opp: 2021, G. Cruz 34 vs. Arizona (W, 24-16) **PASSING 40-49 COMPLETIONS:** 

BYU: 2005, J. Beck 41 vs. Boston College (L, 3-20)

#### **RECEIVING 150-199 YARDS:**

BYU: 2022, P. Nacua 157 at Boise State (W, 31-28) Opp: 2019, J. Ward 159 vs. Hawai'i (L, 38-34)

#### **RECEIVING 200 YARDS OR MORE:**

BYU: 2008, D. Pitta 213 vs. Northern Iowa (W. 41-17)

PASSING 50-59 ATTEMPTS:

PASSING 6 TOUCHDOWNS:

**PASSING 4 TOUCHDOWNS:** 

BYU: 2015, T. Mangum 53 vs. UConn (W, 30-13) Opp: 2022, V. Gabilis, 50, Utah Tech (W, 52-26)

PASSING 60 ATTEMPTS OR MORE:

PASSING 7 TOUCHDOWNS OR MORE: BYU: 2008, M. Hall 7 vs. UCLA (W, 59-0)

BYU: 2012, J. Lark 6 at New Mexico State (W, 50-14)

**PASSING 5 TOUCHDOWNS:**BYU: 2022, J. Hall, vs. Utah Tech (W, 52-26)
BYU: 2014, C. Stewart, at California (W, 42-35)

Opp: 2022, KJ Jefferson, Arkansas (L, 52-35)

BYU: 2022, J. Hall vs. Wyojming (W, 38-24) Opp: 2021, B. Armstrong, vs. Vriginia (W, 66-49)

**PASSING 3 TOUCHDOWNS:**BYU: 2021, J. Hall vs. Arkansas (L, 52-35)
Opp: 2019, S. Calvert vs. Liberty (W, 31-24)

NON-QB PASSING TOUCHDOWN:

INDIVIDUAL RECEIVING

BYU: 2022, C.Roberts 22 yards to J.Hall vs. No. 9 Baylor (W, 26-20) BYU: 2019, M. Simon 44-yards to M. Bushman vs. Liberty (W, 31-24)

BYU: 2014. C. Stewart 63 vs. NEV (L. 42-35)

**RECEIVING 10-14 RECEPTIONS:**BYU: 2022, P. Nacua, 14 (for 157), at Boise State (W, 31-28)
Opp: 2022, J. Hobert, 11 (for 100), Utah Tech (W, 52-26)
Opp: 2022, M. Mayer, 11 (for 118), Notre Dame (L, 28-20)

#### **RECEIVING 15 RECEPTIONS OR MORE:**

BYU: 2014, M. Mathews 16 vs. NEV (L, 42-35)

#### 10 or MORE RECEIVERS WITH AT LEAST 1 CATCH:

BYU: 2022, 10 at Oregon (L, 41-20) Opp: 2022, 10 Arkansas (L, 52-35)

#### **RECEIVING 3 TOUCHDOWNS:**

BYU: 2022, K. Hill, vs. Utah Tech (W, 52-26) BYU: 2020, D. Milne at Houston (W, 43-26) Opp: 2022, M. Landers, Arkansas (L, 52-35)

# **RECEIVING 4 TOUCHDOWNS OR MORE:**

BYU: 2012, C. Hoffman 5 at New Mexico State (W, 50-14)

#### **RECEIVING 50-69 YARD TOUCHDOWN:**

BYU: 2022, 59, K. Hill, vs. Utah Tech (W, 52-26) BYU: 2022, 53, K.Epps from J. Hall vs. Notre Dame (L, 28-20) Opp: 2020, S. Harris 66 yards from L. Anthony vs. LA Tech (W, 45-14)

#### **RECEIVING 70-79 YARD TOUCHDOWN:**

BYU: 2020, D. Milne 78 at Houston (W, 43-26) Opp: 2021, D. Wicks, 70, Virginia (W, 66-49)

# **RECEIVING 80-YARD or more TOUCHDOWN:** BYU: 2015, M. Juergens 84 vs. Boise State (W, 35-24)

Opp: 2022, D. Osborne, 80, Utah Tech (W, 52-26)

**RECEIVING THREE 100-YARD RECEIVERS:** BYU: 2007, M.Reed 132, A.Collie 121, D.Pitta 113, vs. Tulsa (L, 55-47)

## **RECEIVING TWO 100-YARD RECEIVERS:**

BYU: 2022, P. Nacua 141, K. Epps 125, vs. Arkansas (L, 52-35) BYU: 2021, G. Romney 119, P. Nacua 102 vs. USF (W, 24-16) Opp: 2022, D. Osborne, 138; J. Hobert, 100, Utah Tech (W, 52-26)

### INDIVIDUAL RUSHING

**RUSHING 20-29 CARRIES:** BYU: 2022, L. Katoa, 20, vs. ECU (L, 27-24) Opp: 2022, Tyler Lavine, 23 vs. SMU (W, 24-23)

**RUSHING 30-34 CARRIES:**BYU: 2021, T. Allgeier 32 at Washington St. (W, 21-19)
Opp: 2016, J. McNichols 20 @ Boise State (L, 28-27)

### **RUSHING 35 CARRIES OR MORE:**

BYU: 1976, J. Blanc 36 vs. Wyoming (L, 29-34) Opp: 2003, J. Jones 35 at Notre Dame (L, 33-14)

**RUSHING 100-149 YARDS:** BYU: 2022, C. Brooks, 102, vs. Utah Tech (W, 52-26) Opp: 2022, C. Lagas, 104 vs. Utah State (W, 38-26)

#### **RUSHING 150-199 YARDS:**

BYU: 2021, T. Allgeier 191, at Washington St. (W, 21-19) Opp: 2022, K. Mitchell, 176, ECU (L, 27-24)



#### **RUSHING 200 YARDS OR MORE:**

BYU: 2021, T. Allgeier, 266 vs. Virginia (W, 66-49) BYU: 2021, T. Allgeier, 218 at Utah State (W, 34-20) Opp: 2022, D. Hunter, 213, at Llberty (L, 41-14)

#### **RUSHING THREE 100-YARD RUSHERS:**

BYU: 2001, L. Staley 142, B. Doman 116, B. McDonald 110; vs. Tulane (W, 70-35)

#### **RUSHING TWO 100-YARD RUSHERS:**

BYU: 2016, J. Williams 170 & T. Hill 101 vs. West Virginia (L, 35-32) Opp: 2017, A. Williams 114 & N. Fitzgerald 103 at Miss. State (L, 35-10)

#### **RUSHING 5 TOUCHDOWNS OR MORE:**

BYU: 2016, T. Allgeier, 5 vs. Virginia (W, 66-49) BYU: 2016, J. Williams 5 vs. Toledo (W, 55-53)

RUSHING 4 TOUCHDOWNS: BYU: 2018, Katoa 4 vs. New Mexico State (W 45-10) Opp: 2002, C. Harridge 4 Air Force (L, 52-9)

#### **RUSHING 3 TOUCHDOWNS:**

BYU: 2021, T. Allgeier 3 vs. UAB (Bowl) (L, 23-17) Opp: 2014, P. Lynch 3 vs. Memphis (L, 55-48 20T)

#### **RUSHING 50-69-YARD TOUCHDOWN:**

BYU: 2022, C. Brooks, 52 at USF (W, 50-21) Opp: 2022, R. Sanders, 64, Arkansas (L, 52-35)

**RUSHING 70-YARD TOUCHDOWN OR MORE:** BYU: 2022, M. Davis 70, Wyoming (W, 38-24) BYU: 2022, P. Nacua, 75, at USF (W, 50-21) Opp: 2022, D. Hunter, 80, at Liberty (L, 41-14) Opp: 2011, P. McCarty 82 yards vs. Idaho (W, 42-7)

#### **TEAM DEFENSE**

#### **TACKLES 90-99:**

BYU: 2022, 94, vs. SMU (W 24-23) Opp: 2016, 93 at Cincinnati (W, 20-3)

#### **TACKLES 100 OR MORE:**

BYU: 2017, 107 at Mississippi State (L, 35-10) Opp: 2013, 117 at Houston (W, 47-46)

#### **TACKLES 3 WITH DOUBLE-DIGITS:**

BYU: 2013, U. Unga 17, S. Hadley 12, A. Fua 12 vs. Boise State (W, Opp: 2017, A. Ramseur 12, D. Sutton 10, J. Williams 10 at ECU (L, 33-17)

#### **TACKLES 4 WITH DOUBLE-DIGITS:**

BYU: 2009, Denney 13, Johnson 11, Doman 11, Jorgensen 10 vs. Air Force (W, 38-21) Opp: 2013, Oliphant 16, Taylor 15, McDonald 13, Mathews 12, Stewart 10, McMillian 10 at HOU (W, 47-46)

**SACKS 5 OR MORE:**BYU: 2020, 5 at Navy (W, 55-3)
Opp: 2021, 5 at Baylor (L, 38-24)

#### **TURNOVERS CAUSED 4-5:**

BYU: 2019, 4 vs. No. 19 ASU (W, 27-17) Opp: 2019, 4 at SDSU (L, 13-3)

### **TURNOVERS CAUSED 6 OR MORE:**

BYU: 2016, 6 at Utah (L, 19-20) Opp: 2017, 7 at Utah State (L, 40-24)

**INTERCEPTIONS 4 OR MORE:** BYU: 2006, 4 vs. UNLV (W, 52-7) Opp: 2017, 4 vs. UMass (L, 16-10)

#### **FUMBLES RECOVERED 3-4:**

BYU: 2017, 4 vs. San Jose State (W, 41-20) Opp: 2014, 3 at Boise State (L, 21-16)

#### **FUMBLES RECOVERED 5 OR MORE:**

Opp: 2011, 6 vs. Utah (L, 54-10)

### **FUMBLES FORCED 5 OR MORE:**

BYU: 2008, 5 vs. Northern Iowa (W, 41-17) Opp: 2011, 7 vs. Utah (L, 54-10)

### SCORED A DEFENSIVE TOUCHDOWN:

BYU: 2022, INT vs. SMU (W 24-23) Opp: 2019, FR vs. Washington (L, 45-19)

### SCORED TWO DEFENSIVE TOUCHDOWNS:

BYU: 2016, 2 INT returns at Boise State (L, 27-27) Opp: 2019, 2 INT returns vs. Utah (L, 30-12)

# **RETURNED AN INT FOR A TOUCHDOWN:** BYU: 2022, INT vs. SMU (W 24-23), Ben Bywater 76 yards

Opp: 2019, vs. Utah (L, 30-12)

# RETURNED TWO INTS FOR TOUCHDOWNS:

BYU: 2016, Fred Warner & Dayan Lake at Boise State (L, 28-27) Opp: 2019, F. Bernard & J. Blackmon vs. Utah (L, 30-12)

### FUMBLE RECOVERY/RETURN FOR TD:

BYU: 2018, vs. Cal (L, 21-18) Opp: 2019, vs. Washington (L, 45-19)

#### **SAFETY WAS SCORED:**

BYU: 2022, at USF, (W, 50-21) Opp: 2022, vs. Notre Dame (L, 28-20))

#### INDIVIDUAL DEFENSE

#### **TACKLES 15 OR MORE:**

BYU: 2021, K. Pili 17 vs. Arizona (W, 24-16) Opp: 2021, N. Jackson, 16 Virginia. (W, 66-49)

#### TACKLES FOR LOSS 4 OR MORE:

BYU: 2015, B. Kaufusi 4 vs. Fresno State (W 52-10) Opp: 2014, T. Plummer 4.5 at UCF (L, 31-24)

BYU: 2020, E. Tuioti-Mariner vs. N. Alabama (w, 66-14) Opp: 2019, A. Grier 2 at USF (L, 27-23)

**SACKS 3:**BYU: 2020, T. Batty 3 vs. LA Tech (W, 45-14)
Opp: 2014, M. Brown 3 at Texas (W, 41-7)

**SACKS 4 OR MORE:**BYU: 1999, S. Gali 4 vs. New Mexico (W, 31-7) Opp: 2008, J. Hughes 4 vs. TCU (L, 32-7)

#### INTERCEPTION RETURNED FOR A TD:

BYU: 2022, M. Tooley, vs. Utah State, (W, 38-26) (M. Tooley, 34 yards) Opp: 2019, J. Blackmon vs. Utah (L, 30-12)

#### **INTERCEPTIONS 2:**

BYU: 2023, J. Robinson, vs. Sam Houston (W 14-0) Opp: 2019, K. Bethley vs Hawai'i (L, 38-34)

INTERCEPTIONS 3 OR MORE: BYU: 2015, K. Nacua vs. Boise State (W, 35-24) Opp: 2017, J. Davis at Utah State (L, 40-24)

### **FUMBLE WAS RETURNED FOR A TD:**

BYU: 2018, D. Ghanwoloku vs. Cal (L, 21-18) Opp: 2019, B. Wellington vs. Washington (L, 45-19)

**FUMBLE FORCED 2:**BYU: 2015, B. Kaufusi 2 at Missouri (L, 20-16)
Opp: 2012, K. Smith 2 at San Jose State (L, 20-14)

#### **FUMBLE RECOVERIES 3 OR MORE:**

BYU: 2005, J. Luettgerodt at Wyoming (W, 35-21)

#### SPECIAL TEAMS

#### SCORED 15 OR MORE POINTS KICKING:

BYU: 2013, J. Sorensen 16 vs. Texas (W, 40-21) Opp: 2014, I. Frye 15 vs. UVa (W, 41-33)

#### FIELD GOAL 40-49 YARDS:

BYU: 2021, J. Oldroyd, 45, Utah State (W, 38-26) Opp: 2021, C. Coles, 45 at Utah State (W, 34-20)

**FIELD GOAL 50 YARDS OR MORE:** BYU: 2020, J. Olydroyd 54 yards vs. Troy (W, 48-7) Opp: 2022, C. Coles, 50 vs. Utah State (W, 38-26)

#### FIELD GOAL 54 OR YARDS:

BYU: 2020, J. Olydroyd 54 yards vs. Troy (W, 48-7)

#### FIELD GOAL BLOCK:

BYU: 2018, C. Kaufusi vs McNeese (W 30-3) Opp: 2016, D. Grant, USF (vs. J. Smith, BYU) (W, 35-27)

#### FIELD GOAL BLOCKED FOR A TOUCHDOWN:

BYU: 2001, R. Denney at SDSU (W, 59-21)

#### FIELD GOALS 4 OR MORE CONVERTED:

BYU: 2018, S. Southam 4 vs. Arizona (W, 28-23) Opp: 2017, M. Gay 4 vs. Utah (L, 19-13)

### FIELD GOAL GAME-WINNING:

BYU: 2018, vs. Wisconsin (W, 24-21) Opp: 2022, vs. ECU (L, 27-24)

#### PAT 10 OR MORE CONVERTED:

BYU: 2001, M. Payne 10 vs. Tulane (W, 70-35) 2015, T. Samson 10 vs. Wagner (W, 70-6)

**BLOCKED A PAT:**BYU: 2015, L. Taele, vs. Wagner (W 70-6)
Opp: 2012, B. Yap vs. Hawaii (W, 47-0)

# TWO-POINT CONVERSION SUCCESSFUL:

BYU: 2022, P. Nacua run, vs. Arkansas (L, 52-35) Opp: 2021, G. Cruz pass to B. Casteel vs. Arizona (W, 24-16)

#### KICKOFF RETURN TEAM 150 YARDS OR MORE:

BYU: 2011, 167 vs. TCU (L, 38-28) Opp: 2022, 239, at USF (W, 50-21) Opp: 2014, 166 vs. Memphis (L, 55-48, 2)T)

#### KICKOFF RETURN 100 TOTAL YARDS OR MORE:

BYU: 2016, A. Hifo 148 vs. Toledo (W, 55-53) Opp: 2022, B. Battie, 150, at USF (W, 50-21)

#### **KICKOFF RETURN 50-99 YARDS:**

BYU: 2016, A. Hifo 66 vs. Wyoming (W, 24-21) Opp: 2022, J. Horn Jr., 89, at USF (W, 50-21)

# KICKOFF RETURN 100 YARDS: BYU: 1996, J. Dye vs. UTEP (W, 40-18)

#### KICKOFF RETURN FOR A TOUCHDOWN:

BYU: 2014, A. Hine vs. UVa (W, 41-33) Opp: 2022, J. Horn Jr., 89, at USF (W, 50-21) Opp: 2013, J. Ross vs. Washington (L, 31-16)

#### PUNT RETURN TEAM 100 YARDS OR MORE:

BYU: 2013, 107 vs. Mid. Tenn. (W, 37-10)

# PUNT RETURN PLAY BY PLAYER OF 40 YARDS +: BYU: 2022, Hobbs Nyberg, 42 vs. Notre Dame in Vegas (L, 28-20)

**PUNT RETURN FOR A TD:**BYU: 2013, J. Falslev vs. MTSU (W, 37-10)
Opp: 2019, A. Fuller vs. Washington (L, 45-19)

#### **PUNT WAS BLOCKED:**

BYU: 2021, by K. Hill, Idaho State (W, 59-14) Opp: 2015, by T. Hlcks vs. ECU (W, 45-38)

#### PUNT BLOCKED FOR A TOUCHDOWN:

BYU: 2021, by K. Hill, Idaho State (W, 59-14) Opp: 2015, by T. Hicks (rec. by Y. Bowden for TD) vs. ECU (W, 45-38)

**PUNT 60-69 YARDS:**BYU: 2021, R. Rehkow 61, vs. Utah Tech (W, 52-26)
Opp: 2022, R. Bauer 62, Arkansas (L, 52-35)

#### PUNT 70-79 YARDS:

BYU: 2022, R. Rehkow, 71, vs. ECU (L, 27-24). BYU: 2015, J. Linehan 77 at Nebraska (W, 33-28) Opp: 2011, T. Campbell 73 at Ole Miss (W, 14-13)

### **PUNT 80 YARDS OR MORE:**

BYU: 2021, R. Rehkow 83 vs. No. 19 ASU (W, 27-17)

**PUNT AVERAGE 50 OR MORE (min. 3):** BYU: 2022, R. Rehkow 58.7 vs. ECU (L, 27-24) Opp: 2021, J. Finn 53.7 vs. UVa (W, 66-39)

### **DID NOT PUNT DURING ENTIRE GAME:**

BYU: 2015, vs. Wagner (W 70-6)

**DEFEATED A RANKED OPPONENT:**BYU: 2022, No. 21/25 BYU vs. No. 9/8 Baylor (W, 26-20)
Opp: 2022, Notre Dame over No. 16 BYU (L, 28-20)

# THE LAST TIME OVERTIME WAS PLAYED:

BYU: 2022 vs. Baylor (W. 26-20) - 201

**TEAM WAS AHEAD AT HALF AND LOST:** BYU: 2019, at USF (ahead 16-7 and lost 27-23) Opp: 2021, Virginia (ahead 42-38 and lost 66-49)

### SHUTOUT BY OPPONENT IN FIRST HALF:

BYU: 2018, at Washington (L, 35-7) Opp: 2023, vs. Sam Houston (W 14-0)

# SHUTOUT BY OPPONENT IN SECOND HALF:

BYU: 2022, at Liberty, (L, 41-14) Opp: 2023, vs. Sam Houston (W 14-0)

**SHUTOUT BY OPPONENT:**BYU: 2017, vs. LSU (L, 27-0)
Opp: 2023, vs. Sam Houston (W 14-0)

#### PENALTIES 10 OR MORE:

BYU: 2022, 11 (132 yds) vs. Utah Tech (W, 52-26) Opp: 2022, 14 No. 8/9 Baylor (W, 26-20)

**PENALTY YARDS 100 OR MORE:** BYU: 2022, 132 yds, vs. Utah Tech (W, 52-26) Opp: 2022, 117 vs. Baylor (W, 26-20)

#### PENALTIES 1 OR LESS:

BYU: 2022, vs. Notre Dame, 1 (5 yards), (L, 28-20) Opp: 2022, vs. Notre Dame, 1 (10 yards), (L, 28-20)

### NO TURNOVERS:

BYU: 2023, vs. Sam Houston (W 14-0) Opp: 2022, Baylor vs. No. 21/25 BYU (W, 26-20)

**4 TURNOVERS:** BYU: 2021, Boise St. (L, 26-17)

**TIME OF POSSESSION 40 MINUTES OR MORE:** BYU: 2020, 40.07 vs. Troy (W, 48-7) Opp: 2022, 40:55 vs. Notre Dame (L 28-20)



# 2023-24 BYU Football Game Results All games

Page 1/1 as of Sep 04, 2023

# **Team Results**

| Date       | Opponent    |   | Score | Overall | Conf | Time | Attend |
|------------|-------------|---|-------|---------|------|------|--------|
| 09/02/2023 | Sam Houston | W | 14-0  | 1-0     | 0-0  | 3:20 | 59006  |



# 2023-24 BYU Football Overall Team Statistics All games

# **Team Statistics**

|                           | BYU     | OPP     |
|---------------------------|---------|---------|
| Scoring                   | 14      | 0       |
| Points per game           | 14.0    | 0.0     |
| Points Off Turnovers      | 7       | 0       |
| First Downs               | 12      | 10      |
| Rushing                   | 6       | 1       |
| Passing                   | 6       | 8       |
| Penalty                   | 0       | 1       |
| Rushing Yardage           | 112     | 38      |
| Yards gained rushing      | 131     | 60      |
| Yards lost rushing        | 19      | 22      |
| Rushing attempts          | 34      | 24      |
| Average per rush          | 3.3     | 1.6     |
| Average per game          | 112.0   | 38.0    |
| TDs Rushing               | 2       | 0       |
| Passing Yardage           | 145     | 147     |
| Comp-Att-Int              | 20-33-0 | 18-33-3 |
| Average per pass          | 4.4     | 4.5     |
| Average per catch         | 7.3     | 8.2     |
| Average per game          | 145.0   | 147.0   |
| TDs Passing               | 0       | 0       |
| Total offense             | 257     | 185     |
| Total plays               | 67      | 57      |
| Average per play          | 3.8     | 3.2     |
| Average per game          | 257.0   | 185.0   |
| Kick returns: #-Yards     | 1-21    | 0-0     |
| Punt returns: #-Yards     | 5-22    | 4-17    |
| Int returns: #-Yards      | 3-0     | 0-0     |
| Kick return average       | 21.0    | 0.0     |
| Punt return average       | 4.4     | 4.3     |
| Int return average        | 0.0     | 0.0     |
| Fumbles-Lost              | 0-0     | 0-0     |
| Penalties-Yards           | 8-66    | 7-47    |
| Average per game          | 66.0    | 47.0    |
| Punts-Yards               | 9-479   | 10-425  |
| Average per punt          | 53.2    | 42.5    |
| Net punt average          | 49.7    | 38.3    |
| Kickoffs-Yards            | 3-194   | 1-65    |
| Average per kick          | 64.7    | 65.0    |
| Net kick average          | 36.7    | 44.0    |
| Time of possession / game | 31:33   | 28:27   |
| 3rd-down conversion       | 5/17    | 2/14    |
| 3rd-down pct              | 29%     | 14%     |
| 4rd-down conversion       | 1/3     | 0/1     |





# 2023-24 BYU Football Overall Team Statistics All games

Page 2/2 **as of Sep 04, 2023** 

|                             | ВҮИ        | ОРР      |
|-----------------------------|------------|----------|
| 4rd-down pct                | 33%        | 0%       |
| Sacks by-Yards              | 1-12       | 0-0      |
| Misc Yards                  | 0          | 0        |
| Touchdowns scored           | 2          | 0        |
| Field goals - attempts      | 0-0        | 0-0      |
| On-Side kicks               | 0-0        | 0-0      |
| Red-zone scores             | (2-2) 100% | (0-1) 0% |
| Red-zone touchdowns         | (2-2) 100% | (0-1) 0% |
| PAT-attempts                | (2-2) 100% | (0-0) 0% |
| 2-point conversion-attempts | (0-0) 0%   | (0-0) 0% |
| Attendance                  | 59006      | 0        |
| Games / Avg per game        | 1/59006    | 0/0      |
| Neutral site games          | -          | 0/0      |

# **Score by Periods**

| Team      | 1st | 2nd | 3rd | 4th | ОТ | TOT |
|-----------|-----|-----|-----|-----|----|-----|
| BYU       | 7   | 0   | 0   | 7   | 0  | 14  |
| Opponents | 0   | 0   | 0   | 0   | 0  | 0   |





# 2023-24 BYU Football Combined Team Statistics All games

### **Team Results**

| Date       | ate Opponent |   | Score | Att.  |  |
|------------|--------------|---|-------|-------|--|
| 09/02/2023 | Sam Houston  | W | 14-0  | 59006 |  |

# Rushing

| Player          | gp | att | gain | loss | net | avg  | td | lg | avg/g |
|-----------------|----|-----|------|------|-----|------|----|----|-------|
| LJ Martin       | 1  | 16  | 91   | 0    | 91  | 5.7  | 0  | 21 | 91.0  |
| Aidan Robbins   | 1  | 7   | 23   | 0    | 23  | 3.3  | 0  | 10 | 23.0  |
| Parker Kingston | 1  | 1   | 4    | 0    | 4   | 4.0  | 0  | 4  | 4.0   |
| Kedon Slovis    | 1  | 5   | 10   | 8    | 2   | 0.4  | 2  | 5  | 2.0   |
| Deion Smith     | 1  | 3   | 3    | 5    | -2  | -0.7 | 0  | 3  | -2.0  |
| Ryan Rehkow     | 1  | 1   | 0    | 5    | -5  | -5.0 | 0  | 0  | -5.0  |
| Team            | 1  | 1   | 0    | 1    | -1  | -1.0 | 0  | 0  | -1.0  |
| Total           | 1  | 34  | 131  | 19   | 112 | 3.3  | 2  | 21 | 112.0 |
| Opponents       | 1  | 24  | 60   | 22   | 38  | 1.6  | 0  | 8  | 38.0  |

# **Passing**

| Player       | gp | effic | comp-att-int | pct  | yds | td | lg | avg/g |
|--------------|----|-------|--------------|------|-----|----|----|-------|
| Kedon Slovis | 1  | 97.5  | 20-33-0      | 60.6 | 145 | 0  | 18 | 145.0 |
| Total        | 1  | 97.5  | 20-33-0      | 60.6 | 145 | 0  | 18 | 145.0 |
| Opponents    | 1  | 73.8  | 18-33-3      | 54.5 | 147 | 0  | 24 | 147.0 |

# Receiving

| Player          | gp | no. | yds | avg  | td | lg | avg/g |
|-----------------|----|-----|-----|------|----|----|-------|
| Chase Roberts   | 1  | 5   | 42  | 8.4  | 0  | 16 | 42.0  |
| Mason Fakahua   | 1  | 4   | 27  | 6.8  | 0  | 11 | 27.0  |
| Darius Lassiter | 1  | 4   | 43  | 10.8 | 0  | 18 | 43.0  |
| Isaac Rex       | 1  | 2   | 15  | 7.5  | 0  | 12 | 15.0  |
| Parker Kingston | 1  | 2   | 13  | 6.5  | 0  | 8  | 13.0  |
| Deion Smith     | 1  | 1   | 1   | 1.0  | 0  | 1  | 1.0   |
| Aidan Robbins   | 1  | 1   | 1   | 1.0  | 0  | 1  | 1.0   |
| Keelan Marion   | 1  | 1   | 3   | 3.0  | 0  | 3  | 3.0   |
| Total           | 1  | 20  | 145 | 7.3  | 0  | 18 | 145.0 |
| Opponents       | 1  | 18  | 147 | 8.2  | 0  | 24 | 147.0 |

### **Game Records**

| Record         | Overall | Home | Away | Neutral |
|----------------|---------|------|------|---------|
| ALL GAMES      | 1-0     | 1-0  | 0-0  | 0-0     |
| CONFERENCE     | 0-0     | 0-0  | 0-0  | 0-0     |
| NON-CONFERENCE | 1-0     | 1-0  | 0-0  | 0-0     |

# **Team Statistics**

|                             | BYU        | ОРР      |  |
|-----------------------------|------------|----------|--|
| First Downs                 | 12         | 10       |  |
| Rushing                     | 6          | 1        |  |
| Passing                     | 6          | 8        |  |
| Penalty                     | 0          | 1        |  |
| Rushing Yardage             | 112        | 38       |  |
| Rushing attempts            | 34         | 24       |  |
| Average per rush            | 3.3        | 1.6      |  |
| Average per game            | 112.0      | 38.0     |  |
| TDs Rushing                 | 2          | 0        |  |
| Passing Yardage             | 145        | 147      |  |
| Comp-Att-Int                | 20-33-0    | 18-33-3  |  |
| Average per pass            | 4.4        | 4.5      |  |
| Average per catch           | 7.3        | 8.2      |  |
| Average per game            | 145.0      | 147.0    |  |
| TDs Passing                 | 0          | 0        |  |
| Total offense               | 257        | 185      |  |
| Average per play            | 3.8        | 3.2      |  |
| Average per game            | 257.0      | 185.0    |  |
| Kick returns: #-Yards       | 1-21       | 0-0      |  |
| Punt returns: #-Yards       | 5-22       | 4-17     |  |
| Int returns: #-Yards        | 3-0        | 0-0      |  |
| Fumbles-Lost                | 0-0        | 0-0      |  |
| Penalties-Yards             | 8-66       | 7-47     |  |
| Punts-Avg                   | 9-53.2     | 10-42.5  |  |
| Time of possession / game   | 31:33      | 28:27    |  |
| 3rd-down conversion         | 5/17       | 2/14     |  |
| 4rd-down conversion         | 1/3        | 0/1      |  |
| PAT-attempts                | (2-2) 100% | (0-0) 0% |  |
| 2-point conversion-attempts | (0-0) 0%   | (0-0) 0% |  |

# Interceptions

| Player         | no. | yds | avg | td | lg |  |  |  |  |
|----------------|-----|-----|-----|----|----|--|--|--|--|
| Jakob Robinson | 2   | 0   | 0.0 | 0  | 0  |  |  |  |  |
| Eddie Heckard  | 1   | 0   | 0.0 | 0  | 0  |  |  |  |  |
| Total          | 3   | 0   | 0.0 | 0  | 0  |  |  |  |  |
| Opponents      | 0   | 0   | 0.0 | 0  | 0  |  |  |  |  |





# 2023-24 BYU Football Combined Team Statistics All games

Page 2/3 as of Sep 04, 2023

### **Field Goals**

| Play<br>er        | fg  | pct. | 01-1<br>9 | 20-2<br>9 | 30-3<br>9 | 40-4<br>9 | 50-9<br>9 | lg | blk |
|-------------------|-----|------|-----------|-----------|-----------|-----------|-----------|----|-----|
| Opp<br>one<br>nts | 0-0 | 0.0  | 0-0       | 0-0       | 0-0       | 0-0       | 0-0       | 0  | 0   |

# **Scoring**

|              |    |     | PAT  |      |     |      |     |     |     |
|--------------|----|-----|------|------|-----|------|-----|-----|-----|
| Player       | td | fg  | kick | rush | rcv | pass | dxp | saf | pts |
| Kedon Slovis | 2  | -   | -    | -    | -   | -    | -   | -   | 12  |
| Will Ferrin  | -  | -   | 2-2  | -    | -   | -    | -   | -   | 2   |
| Total        | 2  | 0-0 | 2-2  | 0    | 0   | 0    | 0   | 0   | 14  |
| Opponents    | 0  | 0-0 | 0-0  | 0    | 0   | 0    | 0   | 0   | 0   |

# **Score by Periods**

| Team      | 1st | 2nd | 3rd | 4th | ОТ | ТОТ |
|-----------|-----|-----|-----|-----|----|-----|
| BYU       | 7   | 0   | 0   | 7   | 0  | 14  |
| Opponents | 0   | 0   | 0   | 0   | 0  | 0   |

#### **Punting**

| Player      | no. | yds | avg  | lg | tb | fc | i20 | 50+ | blk |
|-------------|-----|-----|------|----|----|----|-----|-----|-----|
| Ryan Rehkow | 9   | 479 | 53.2 | 65 | 1  | 2  | 4   | 7   | 0   |
| Total       | 9   | 479 | 53.2 | 65 | 1  | 2  | 4   | 7   | 0   |
| Opponents   | 10  | 425 | 42.5 | 60 | 1  | 2  | 3   | 1   | 0   |

### **Punt Returns**

| Player       | no. | yds | avg | td | lg |
|--------------|-----|-----|-----|----|----|
| Hobbs Nyberg | 5   | 22  | 4.4 | 0  | 14 |
| Total        | 5   | 22  | 4.4 | 0  | 14 |
| Opponents    | 4   | 17  | 4.3 | 0  | 10 |

### **Kick Returns**

| Player          | no. | yds | avg  | td | lg |
|-----------------|-----|-----|------|----|----|
| Parker Kingston | 1   | 21  | 21.0 | 0  | 21 |
| Total           | 1   | 21  | 21.0 | 0  | 21 |
| Opponents       | 0   | 0   | 0.0  | 0  | 0  |

# All Purpose

| All Purpose     |   |      |     |    |    |    |       |       |
|-----------------|---|------|-----|----|----|----|-------|-------|
| Player          | g | rush | rcv | pr | kr | ir | total | avg/g |
| LJ Martin       | 1 | 91   | 0   | 0  | 0  | 0  | 91    | 91.0  |
| Darius Lassiter | 1 | 0    | 43  | 0  | 0  | 0  | 43    | 43.0  |
| Chase Roberts   | 1 | 0    | 42  | 0  | 0  | 0  | 42    | 42.0  |
| Parker Kingston | 1 | 4    | 13  | 0  | 21 | 0  | 38    | 38.0  |
| Mason Fakahua   | 1 | 0    | 27  | 0  | 0  | 0  | 27    | 27.0  |
| Aidan Robbins   | 1 | 23   | 1   | 0  | 0  | 0  | 24    | 24.0  |
| Hobbs Nyberg    | 1 | 0    | 0   | 22 | 0  | 0  | 22    | 22.0  |
| Isaac Rex       | 1 | 0    | 15  | 0  | 0  | 0  | 15    | 15.0  |
| Keelan Marion   | 1 | 0    | 3   | 0  | 0  | 0  | 3     | 3.0   |
| Kedon Slovis    | 1 | 2    | 0   | 0  | 0  | 0  | 2     | 2.0   |
| Deion Smith     | 1 | -2   | 1   | 0  | 0  | 0  | -1    | -1.0  |
| Ryan Rehkow     | 1 | -5   | 0   | 0  | 0  | 0  | -5    | -5.0  |
| Total           | 1 | 112  | 145 | 22 | 21 | 0  | 300   | 300.0 |
| Opponents       | 1 | 38   | 147 | 17 | 0  | 0  | 202   | 202.0 |

# **Total Offense**

| Player          | g | plays | rush | pass | total | avg/g |
|-----------------|---|-------|------|------|-------|-------|
| Kedon Slovis    | 1 | 38    | 2    | 145  | 147   | 147.0 |
| LJ Martin       | 1 | 16    | 91   | 0    | 91    | 91.0  |
| Aidan Robbins   | 1 | 7     | 23   | 0    | 23    | 23.0  |
| Parker Kingston | 1 | 1     | 4    | 0    | 4     | 4.0   |
| Deion Smith     | 1 | 3     | -2   | 0    | -2    | -2.0  |
| Ryan Rehkow     | 1 | 1     | -5   | 0    | -5    | -5.0  |
| Total           | 1 | 67    | 112  | 145  | 257   | 257.0 |
| Opponents       | 1 | 57    | 38   | 147  | 185   | 185.0 |

### **Team Defense**





# 2023-24 BYU Football Combined Team Statistics All games

Page 3/3 **as of Sep 04, 2023** 

|    |                 |    |    | Ta | ckles | ;       | Sacks  | Pass    | defens | ie  | Fumble | es | blk  | d   |
|----|-----------------|----|----|----|-------|---------|--------|---------|--------|-----|--------|----|------|-----|
| ## | Player          | gp | ua | а  | tot   | tfl/yds | no-yds | int-yds | brup   | qbh | fr-yds | ff | kick | saf |
| 31 | Max Tooley      | 1  | 6  | 3  | 9     |         |        |         |        |     |        |    |      |     |
| 2  | Ben Bywater     | 1  | 2  | 7  | 9     | 1-4     |        |         |        | 1   |        |    |      |     |
| 92 | Tyler Batty     | 1  | 2  | 3  | 5     | 1.5-12  | 1-12   |         |        | 2   |        |    |      |     |
| 10 | AJ Vongphachanh | 1  | 1  | 4  | 5     | 0.5-1   |        |         |        | 1   |        |    |      |     |
| 0  | Jakob Robinson  | 1  | 2  | 3  | 5     |         |        | 2-0     |        |     |        |    |      |     |
| 7  | Kamden Garrett  | 1  | 4  |    | 4     | 1-2     |        |         |        |     |        |    |      |     |
| 91 | Jackson Cravens | 1  |    | 2  | 2     | 0.5-1   |        |         |        |     |        |    |      |     |
| 95 | Caden Haws      | 1  |    | 2  | 2     | 0.5-0   |        |         |        |     |        |    |      |     |
| 5  | Eddie Heckard   | 1  | 1  | 1  | 2     |         |        | 1-0     | 1      |     |        |    |      |     |
| 38 | Crew Wakley     | 1  | 2  |    | 2     |         |        |         |        |     |        |    |      |     |
| 93 | Blake Mangelson | 1  |    | 2  | 2     |         |        |         |        |     |        |    |      |     |
| 26 | Ethan Slade     | 1  |    | 2  | 2     | 1-1     |        |         | 1      |     |        |    |      |     |
| 28 | Tanner Wall     | 1  |    | 2  | 2     |         |        |         |        |     |        |    |      |     |
| 32 | Marcus McKenzie | 1  | 2  |    | 2     |         |        |         |        |     |        |    |      |     |
| 13 | Isaiah Bagnah   | 1  | 1  |    | 1     |         |        |         |        | 1   |        |    |      |     |
| 12 | Malik Moore     | 1  |    | 1  | 1     |         |        |         | 1      |     |        |    |      |     |
| 84 | Austin Riggs    | 1  |    | 1  | 1     |         |        |         |        |     |        |    |      |     |
| 94 | John Nelson     | 1  |    | 1  | 1     |         |        |         |        | 1   |        |    |      |     |
| 82 | Parker Kingston | 1  |    | 1  | 1     |         |        |         |        |     |        |    |      |     |
| 33 | Raider Damuni   | 1  | 1  |    | 1     |         |        |         |        |     |        |    |      |     |
| 16 | Isaiah Glasker  | 1  |    | 1  | 1     |         |        |         |        |     |        |    |      |     |
| 62 | Atunaisa Mahe   | 1  |    |    |       |         |        |         | 1      |     |        |    |      |     |
| 3  | Chaz Ah You     | 1  |    |    |       |         |        |         |        | 1   |        |    |      |     |
|    | Totals          | 1  | 24 | 36 | 60    | 6-21    | 1-12   | 3-0     | 4      | 7   | 0-0    | 0  | 0    | 0   |
|    | Opponents       | 1  | 38 | 28 | 66    | 3-10    | 0-0    | 0-0     | 5      | 3   | 0-0    | 0  | 0    | 0   |





# 2023-24 BYU Football Individual Statistics All games

Page 1/2 as of Sep 04, 2023

Rushing

| Player          | gp | att | gain | loss | net | avg  | td | lg | avg/g |
|-----------------|----|-----|------|------|-----|------|----|----|-------|
| LJ Martin       | 1  | 16  | 91   | 0    | 91  | 5.7  | 0  | 21 | 91.0  |
| Aidan Robbins   | 1  | 7   | 23   | 0    | 23  | 3.3  | 0  | 10 | 23.0  |
| Parker Kingston | 1  | 1   | 4    | 0    | 4   | 4.0  | 0  | 4  | 4.0   |
| Kedon Slovis    | 1  | 5   | 10   | 8    | 2   | 0.4  | 2  | 5  | 2.0   |
| Deion Smith     | 1  | 3   | 3    | 5    | -2  | -0.7 | 0  | 3  | -2.0  |
| Ryan Rehkow     | 1  | 1   | 0    | 5    | -5  | -5.0 | 0  | 0  | -5.0  |
| Team            | 1  | 1   | 0    | 1    | -1  | -1.0 | 0  | 0  | -1.0  |
| Total           | 1  | 34  | 131  | 19   | 112 | 3.3  | 2  | 21 | 112.0 |
| Opponents       | 1  | 24  | 60   | 22   | 38  | 1.6  | 0  | 8  | 38.0  |

# **Passing**

| Player       | gp | effic | comp-att-int | pct  | yds | td | lg | avg/g |
|--------------|----|-------|--------------|------|-----|----|----|-------|
| Kedon Slovis | 1  | 97.5  | 20-33-0      | 60.6 | 145 | 0  | 18 | 145.0 |
| Total        | 1  | 97.5  | 20-33-0      | 60.6 | 145 | 0  | 18 | 145.0 |
| Opponents    | 1  | 73.8  | 18-33-3      | 54.5 | 147 | 0  | 24 | 147.0 |

### Receiving

| Player          | gp | no. | yds | avg  | td | lg | avg/g |
|-----------------|----|-----|-----|------|----|----|-------|
| Chase Roberts   | 1  | 5   | 42  | 8.4  | 0  | 16 | 42.0  |
| Mason Fakahua   | 1  | 4   | 27  | 6.8  | 0  | 11 | 27.0  |
| Darius Lassiter | 1  | 4   | 43  | 10.8 | 0  | 18 | 43.0  |
| Isaac Rex       | 1  | 2   | 15  | 7.5  | 0  | 12 | 15.0  |
| Parker Kingston | 1  | 2   | 13  | 6.5  | 0  | 8  | 13.0  |
| Deion Smith     | 1  | 1   | 1   | 1.0  | 0  | 1  | 1.0   |
| Aidan Robbins   | 1  | 1   | 1   | 1.0  | 0  | 1  | 1.0   |
| Keelan Marion   | 1  | 1   | 3   | 3.0  | 0  | 3  | 3.0   |
| Total           | 1  | 20  | 145 | 7.3  | 0  | 18 | 145.0 |
| Opponents       | 1  | 18  | 147 | 8.2  | 0  | 24 | 147.0 |

### **Punt Returns**

| Player       | no. | yds | avg | td | lg |
|--------------|-----|-----|-----|----|----|
| Hobbs Nyberg | 5   | 22  | 4.4 | 0  | 14 |
| Total        | 5   | 22  | 4.4 | 0  | 14 |
| Opponents    | 4   | 17  | 4.3 | 0  | 10 |

# Interceptions

| Player         | no. | yds | avg | td | lg |
|----------------|-----|-----|-----|----|----|
| Jakob Robinson | 2   | 0   | 0.0 | 0  | 0  |
| Eddie Heckard  | 1   | 0   | 0.0 | 0  | 0  |
| Total          | 3   | 0   | 0.0 | 0  | 0  |
| Opponents      | 0   | 0   | 0.0 | 0  | 0  |

# **Kick Returns**

|                 |     | -   |      |    |    |
|-----------------|-----|-----|------|----|----|
| Player          | no. | yds | avg  | td | lg |
| Parker Kingston | 1   | 21  | 21.0 | 0  | 21 |
| Total           | 1   | 21  | 21.0 | 0  | 21 |
| Opponents       | 0   | 0   | 0.0  | 0  | 0  |

### **Fumble Returns**

| Player    | no. | yds | avg | td | lg |
|-----------|-----|-----|-----|----|----|
| Total     | 0   | 0   | 0.0 | 0  | 0  |
| Opponents | 0   | 0   | 0.0 | 0  | 0  |





# 2023-24 BYU Football Individual Statistics All games

Page 2/2 as of Sep 04, 2023

**Scoring** 

|              |    |     |      | PA   |     |      |     |     |     |  |
|--------------|----|-----|------|------|-----|------|-----|-----|-----|--|
| Player       | td | fg  | kick | rush | rcv | pass | dxp | saf | pts |  |
| Kedon Slovis | 2  | -   | -    | -    | -   | -    | -   | -   | 12  |  |
| Will Ferrin  | -  | -   | 2-2  | -    | -   | -    | -   | -   | 2   |  |
| Total        | 2  | 0-0 | 2-2  | 0    | 0   | 0    | 0   | 0   | 14  |  |
| Opponents    | 0  | 0-0 | 0-0  | 0    | 0   | 0    | 0   | 0   | 0   |  |

### **Field Goals**

| Player    | fg  | pct. | 01-19 | 20-29 | 30-39 | 40-49 | 50-99 | lg | blk |
|-----------|-----|------|-------|-------|-------|-------|-------|----|-----|
| Opponents | 0-0 | 0.0  | 0-0   | 0-0   | 0-0   | 0-0   | 0-0   | 0  | 0   |

**FG Sequence** 

| Team Name   | BYU | Opponents |
|-------------|-----|-----------|
| Sam Houston |     |           |

Numbers in (parentheses) indicate field goal was made

### **Total Offense**

| Player          | g | plays | rush | pass | total | avg/g |
|-----------------|---|-------|------|------|-------|-------|
| Kedon Slovis    | 1 | 38    | 2    | 145  | 147   | 147.0 |
| LJ Martin       | 1 | 16    | 91   | 0    | 91    | 91.0  |
| Aidan Robbins   | 1 | 7     | 23   | 0    | 23    | 23.0  |
| Parker Kingston | 1 | 1     | 4    | 0    | 4     | 4.0   |
| Deion Smith     | 1 | 3     | -2   | 0    | -2    | -2.0  |
| Ryan Rehkow     | 1 | 1     | -5   | 0    | -5    | -5.0  |
| Team            | 1 | 0     | -1   | 0    | -1    | -1.0  |
| Total           | 1 | 67    | 112  | 145  | 257   | 257.0 |
| Opponents       | 1 | 57    | 38   | 147  | 185   | 185.0 |

**Punting** 

| Player      | no. | yds | avg  | lg | tb | fc | i20 | 50+ | blk |
|-------------|-----|-----|------|----|----|----|-----|-----|-----|
| Ryan Rehkow | 9   | 479 | 53.2 | 65 | 1  | 2  | 4   | 7   | 0   |
| Total       | 9   | 479 | 53.2 | 65 | 1  | 2  | 4   | 7   | 0   |
| Opponents   | 10  | 425 | 42.5 | 60 | 1  | 2  | 3   | 1   | 0   |

### **Kickoffs**

| Player      | no. | yds | avg  | tb | ob | retn | net  | ydln |
|-------------|-----|-----|------|----|----|------|------|------|
| Will Ferrin | 3   | 194 | 64.7 | 2  | 1  |      |      |      |
| Total       | 3   | 194 | 64.7 | 2  | 1  | 0    | 36.7 | 28   |
| Opponents   | 1   | 65  | 65.0 | 0  | 0  | 1    | 44   | 21   |

**All Purpose** 

| Player          | g | rush | rcv | pr | kr | ir | total | avg/g |
|-----------------|---|------|-----|----|----|----|-------|-------|
| LJ Martin       | 1 | 91   | 0   | 0  | 0  | 0  | 91    | 91.0  |
| Darius Lassiter | 1 | 0    | 43  | 0  | 0  | 0  | 43    | 43.0  |
| Chase Roberts   | 1 | 0    | 42  | 0  | 0  | 0  | 42    | 42.0  |
| Parker Kingston | 1 | 4    | 13  | 0  | 21 | 0  | 38    | 38.0  |
| Mason Fakahua   | 1 | 0    | 27  | 0  | 0  | 0  | 27    | 27.0  |
| Aidan Robbins   | 1 | 23   | 1   | 0  | 0  | 0  | 24    | 24.0  |
| Hobbs Nyberg    | 1 | 0    | 0   | 22 | 0  | 0  | 22    | 22.0  |
| Isaac Rex       | 1 | 0    | 15  | 0  | 0  | 0  | 15    | 15.0  |
| Keelan Marion   | 1 | 0    | 3   | 0  | 0  | 0  | 3     | 3.0   |
| Kedon Slovis    | 1 | 2    | 0   | 0  | 0  | 0  | 2     | 2.0   |
| Deion Smith     | 1 | -2   | 1   | 0  | 0  | 0  | -1    | -1.0  |
| Ryan Rehkow     | 1 | -5   | 0   | 0  | 0  | 0  | -5    | -5.0  |
| Team            | 1 | -1   | 0   | 0  | 0  | 0  | -1    | -1.0  |
| Total           | 1 | 112  | 145 | 22 | 21 | 0  | 300   | 300.0 |
| Opponents       | 1 | 38   | 147 | 17 | 0  | 0  | 202   | 202.0 |





# 2023-24 BYU Football Overall Defense Statistics All games

# **Team Defense**

|    |                 |    |    | Ta | ckles | 3       | Sacks  | Pass    | defens | e   | Fumble | es | blk  | d   |
|----|-----------------|----|----|----|-------|---------|--------|---------|--------|-----|--------|----|------|-----|
| ## | Player          | gp | ua | а  | tot   | tfl/yds | no-yds | int-yds | brup   | qbh | fr-yds | ff | kick | saf |
| 2  | Ben Bywater     | 1  | 2  | 7  | 9     | 1-4     |        |         |        | 1   |        |    |      |     |
| 31 | Max Tooley      | 1  | 6  | 3  | 9     |         |        |         |        |     |        |    |      |     |
| 92 | Tyler Batty     | 1  | 2  | 3  | 5     | 1.5-12  | 1-12   |         |        | 2   |        |    |      |     |
| 0  | Jakob Robinson  | 1  | 2  | 3  | 5     |         |        | 2-0     |        |     |        |    |      |     |
| 10 | AJ Vongphachanh | 1  | 1  | 4  | 5     | 0.5-1   |        |         |        | 1   |        |    |      |     |
| 7  | Kamden Garrett  | 1  | 4  |    | 4     | 1-2     |        |         |        |     |        |    |      |     |
| 32 | Marcus McKenzie | 1  | 2  |    | 2     |         |        |         |        |     |        |    |      |     |
| 91 | Jackson Cravens | 1  |    | 2  | 2     | 0.5-1   |        |         |        |     |        |    |      |     |
| 26 | Ethan Slade     | 1  |    | 2  | 2     | 1-1     |        |         | 1      |     |        |    |      |     |
| 28 | Tanner Wall     | 1  |    | 2  | 2     |         |        |         |        |     |        |    |      |     |
| 95 | Caden Haws      | 1  |    | 2  | 2     | 0.5-0   |        |         |        |     |        |    |      |     |
| 5  | Eddie Heckard   | 1  | 1  | 1  | 2     |         |        | 1-0     | 1      |     |        |    |      |     |
| 93 | Blake Mangelson | 1  |    | 2  | 2     |         |        |         |        |     |        |    |      |     |
| 38 | Crew Wakley     | 1  | 2  |    | 2     |         |        |         |        |     |        |    |      |     |
| 94 | John Nelson     | 1  |    | 1  | 1     |         |        |         |        | 1   |        |    |      |     |
| 13 | Isaiah Bagnah   | 1  | 1  |    | 1     |         |        |         |        | 1   |        |    |      |     |
| 33 | Raider Damuni   | 1  | 1  |    | 1     |         |        |         |        |     |        |    |      |     |
| 12 | Malik Moore     | 1  |    | 1  | 1     |         |        |         | 1      |     |        |    |      |     |
| 16 | Isaiah Glasker  | 1  |    | 1  | 1     |         |        |         |        |     |        |    |      |     |
| 82 | Parker Kingston | 1  |    | 1  | 1     |         |        |         |        |     |        |    |      |     |
| 84 | Austin Riggs    | 1  |    | 1  | 1     |         |        |         |        |     |        |    |      |     |
| 3  | Chaz Ah You     | 1  |    |    |       |         |        |         |        | 1   |        |    |      |     |
| 62 | Atunaisa Mahe   | 1  |    |    |       |         |        |         | 1      |     |        |    |      |     |
|    | Totals          | 1  | 24 | 36 | 60    | 6-21    | 1-12   | 3-0     | 4      | 7   | 0-0    | 0  | 0    | 0   |
|    | Opponents       | 1  | 38 | 28 | 66    | 3-10    | 0-0    | 0-0     | 5      | 3   | 0-0    | 0  | 0    | 0   |





# 2023-24 BYU Football Team Game-by-Game All games

Page 1/1 **as of Sep 04, 2023** 

|            | Rushing Receiving Passing |     |     |    |    | Kick Returns |     |    | rns | Pur         | nt Re | turns | tot |     |     |    |    |     |     |       |     |
|------------|---------------------------|-----|-----|----|----|--------------|-----|----|-----|-------------|-------|-------|-----|-----|-----|----|----|-----|-----|-------|-----|
| Date       | Opponent                  | no. | yds | td | lg | no.          | yds | td | lg  | cmp-att-int | yds   | td    | lg  | no. | yds | td | lg | no. | yds | td lg | off |
| 09/02/2023 | Sam Houston               | 34  | 112 | 2  | 21 | 20           | 145 | 0  | 18  | 20-33-0     | 145   | 0     | 18  | 1   | 21  | 0  | 21 | 5   | 22  | 0 14  | 257 |
| BYU        |                           | 34  | 112 | 2  | 21 | 20           | 145 | 0  | 18  | 20-33-0     | 145   | 0     | 18  | 1   | 21  | 0  | 21 | 5   | 22  | 0 14  | 257 |
| Opponents  | 6                         | 24  | 38  | 0  | 8  | 18           | 147 | 0  | 24  | 18-33-3     | 147   | 0     | 24  | 0   | 0   | 0  | 0  | 4   | 17  | 0 10  | 185 |

# **BYU Averages**

| Gam | es | Avg/ rush | Avg/ catch | Pass effic | KR avg | PR avg | All purpose avg/game | Total offense avg/game |
|-----|----|-----------|------------|------------|--------|--------|----------------------|------------------------|
|     | 1  | 3.3       | 7.3        | 97.5       | 21.0   | 4.4    | 300.0                | 257.0                  |

| Tackles    |             |    | S  | Sacks | Fumble  |        | Pass Defense |        |         | blkd |      | PAT<br>tempts | off  |          |     |         |
|------------|-------------|----|----|-------|---------|--------|--------------|--------|---------|------|------|---------------|------|----------|-----|---------|
| Date       | Opponent    | ua | a  | total | tfl-yds | no-yds | ff           | fr-yds | int-yds | qbh  | brup | kick          | kick | rush rcv | saf | t/o pts |
| 09/02/2023 | Sam Houston | 24 | 36 | 60    | 6.0-21  | 1-12   | 0            | 0-0    | 3-0     | 7    | 4    | 0             | 2-2  | 0 0      | 0   | 7 14    |
| BYU        |             | 24 | 36 | 60    | 6.0-21  | 1-12   | 0            | 0-0    | 3-0     | 7    | 4    | 0             | 2-2  | 0 0      | 0   | 7 14    |
| Opponents  | <b>.</b>    | 38 | 28 | 66    | 3.0-10  | 0-0    | 0            | 0-0    | 0-0     | 3    | 5    | 0             | 0-0  | 0 0      | 0   | 0 0     |

|            |             |     | Punting |      |      |        |      |     | Field | ls     | Kickoffs |      |     |     |      |      |                |
|------------|-------------|-----|---------|------|------|--------|------|-----|-------|--------|----------|------|-----|-----|------|------|----------------|
| Date       | Opponent    | no. | yds     | avg  | long | blkd t | b fo | 50+ | i20   | md-att | long     | blkd | no. | yds | avg  | tb o | b              |
| 09/02/2023 | Sam Houston | 9   | 479     | 53.2 | 65   | 0      | 1 2  | 7   | 4     | 0-0    | 0        | 0    | 3   | 194 | 64.7 | 2    | $\overline{1}$ |
| BYU        |             | 9   | 479     | 53.2 | 65   | 0      | 1 2  | 7   | 4     | 0-0    | 0        | 0    | 3   | 194 | 64.7 | 2    | 1              |
| Opponents  | }           | 10  | 425     | 42.5 | 60   | 0      | 1 2  | 1   | 3     | 0-0    | 0        | 0    | 1   | 65  | 65.0 | 0    | 0              |





# 2023-24 BYU Football Opponents Game-by-Game All games

Page 1/1 as of Sep 04, 2023

|            |             |     | Rush | ing |    | Receiving |     |    | g  | Pass        | sing |     |      | Kick Returns |     |    |    | Pur | tot |       |     |
|------------|-------------|-----|------|-----|----|-----------|-----|----|----|-------------|------|-----|------|--------------|-----|----|----|-----|-----|-------|-----|
| Date       | Opponent    | no. | yds  | td  | lg | no.       | yds | td | lg | cmp-att-int | yds  | td  | lg r | 10.          | yds | td | lg | no. | yds | td lg | off |
| 09/02/2023 | Sam Houston | 24  | 38   | 0   | 8  | 18        | 147 | 0  | 24 | 18-33-3     | 147  | 0 2 | 24   | 0            | 0   | 0  | 0  | 4   | 17  | 0 10  | 185 |
| Opponents  | 3           | 24  | 38   | 0   | 8  | 18        | 147 | 0  | 24 | 18-33-3     | 147  | 0 2 | 4    | 0            | 0   | 0  | 0  | 4   | 17  | 0 10  | 185 |
| BYU        |             | 34  | 112  | 2   | 21 | 20        | 145 | 0  | 18 | 20-33-0     | 145  | 0 1 | .8   | 1            | 21  | 0  | 21 | 5   | 22  | 0 14  | 257 |

# **Opponents Averages**

| Games | Avg/ rush | Avg/ catch | Pass effic | KR avg | PR avg | All purpose avg/game | Total offense avg/game |
|-------|-----------|------------|------------|--------|--------|----------------------|------------------------|
|       | 1.6       | 8.2        | 73.8       | 0.0    | 4.3    | 202.0                | 185.0                  |

|            |             | Tackles |    |       | Sacks   | Fumble Pass Defense |    |        | blkd    | PAT attempts |      |      | off  |          |     |       |     |
|------------|-------------|---------|----|-------|---------|---------------------|----|--------|---------|--------------|------|------|------|----------|-----|-------|-----|
| Date       | Opponent    | ua      | a  | total | tfl-yds | no-yds              | ff | fr-yds | int-yds | qbh          | brup | kick | kick | rush rcv | saf | t/o p | ots |
| 09/02/2023 | Sam Houston | 38      | 28 | 66    | 3.0-10  | 0-0                 | 0  | 0-0    | 0-0     | 3            | 5    | 0    | 0-0  | 0 0      | 0   | 0     | 0   |
| Opponents  | 5           | 38      | 28 | 66    | 3.0-10  | 0-0                 | 0  | 0-0    | 0-0     | 3            | 5    | 0    | 0-0  | 0 0      | 0   | 0     | 0   |
| BYU        |             | 24      | 36 | 60    | 6.0-21  | 1-12                | 0  | 0-0    | 3-0     | 7            | 4    | 0    | 2-2  | 0 0      | 0   | 7 :   | 14  |

|            |             |     | Punting |      |      |      |    |    | Field | ls  | Kickoffs |      |      |     |     |      |    |    |
|------------|-------------|-----|---------|------|------|------|----|----|-------|-----|----------|------|------|-----|-----|------|----|----|
| Date       | Opponent    | no. | yds     | avg  | long | blkd | tb | fc | 50+   | i20 | md-att   | long | blkd | no. | yds | avg  | tb | ob |
| 09/02/2023 | Sam Houston | 10  | 425     | 42.5 | 60   | 0    | 1  | 2  | 1     | 3   | 0-0      | 0    | 0    | 1   | 65  | 65.0 | 0  | 0  |
| Opponents  | 1           | 10  | 425     | 42.5 | 60   | 0    | 1  | 2  | 1     | 3   | 0-0      | 0    | 0    | 1   | 65  | 65.0 | 0  | 0  |
| BYU        |             | 9   | 479     | 53.2 | 65   | 0    | 1  | 2  | 7     | 4   | 0-0      | 0    | 0    | 3   | 194 | 64.7 | 2  | 1  |





# 2023-24 BYU Football Team Game Highs All games

Page 1/1 as of Sep 04, 2023

# **BYU - Game Highs**

| RUSHES           | 34   | Sam Houston (09/02/2023) |
|------------------|------|--------------------------|
| YARDS RUSHING    | 112  | Sam Houston (09/02/2023) |
| YARDS PER RUSH   | 3.3  | Sam Houston (09/02/2023) |
| TD RUSHES        | 2    | Sam Houston (09/02/2023) |
| PASS ATTEMPTS    | 33   | Sam Houston (09/02/2023) |
| PASS COMPLETIONS | 20   | Sam Houston (09/02/2023) |
| YARDS PASSING    | 145  | Sam Houston (09/02/2023) |
| YARDS PER PASS   | 4.4  | Sam Houston (09/02/2023) |
| TD PASSES        | 0    | Sam Houston (09/02/2023) |
| TOTAL PLAYS      | 67   | Sam Houston (09/02/2023) |
| TOTAL OFFENSE    | 257  | Sam Houston (09/02/2023) |
| YARDS PER PLAY   | 3.8  | Sam Houston (09/02/2023) |
| POINTS           | 14   | Sam Houston (09/02/2023) |
| SACKS BY         | 1    | Sam Houston (09/02/2023) |
| FIRST DOWNS      | 12   | Sam Houston (09/02/2023) |
| PENALTIES        | 8    | Sam Houston (09/02/2023) |
| PENALTY YARDS    | 66   | Sam Houston (09/02/2023) |
| TURNOVERS        | 0    | Sam Houston (09/02/2023) |
| PUNTS            | 9    | Sam Houston (09/02/2023) |
| PUNTING AVG      | 53.2 | Sam Houston (09/02/2023) |
| LONG PUNT        | 65   | Sam Houston (09/02/2023) |
| PUNTS INSIDE 20  | 4    | Sam Houston (09/02/2023) |
| LONG PUNT RETURN | 14   | Sam Houston (09/02/2023) |





# 2023-24 BYU Football Opponent Match Highs All games

Page 1/1 as of Sep 04, 2023

**Opponent - Game Highs** 

| RUSHES         24         Sam Houston (09/02/2023)           YARDS RUSHING         38         Sam Houston (09/02/2023)           YARDS PER RUSH         1.6         Sam Houston (09/02/2023)           TD RUSHES         0         Sam Houston (09/02/2023)           PASS ATTEMPTS         33         Sam Houston (09/02/2023)           PASS COMPLETIONS         18         Sam Houston (09/02/2023)           YARDS PASSING         147         Sam Houston (09/02/2023)           YARDS PER PASS         4.5         Sam Houston (09/02/2023)           TO PASSES         0         Sam Houston (09/02/2023)           TOTAL OFFENSE         185         Sam Houston (09/02/2023)           YARDS PER PLAY         3.2         Sam Houston (09/02/2023)           YARDS PER PLAY         3.2         Sam Houston (09/02/2023)           YARDS PER PLAY         3.2         Sam Houston (09/02/2023)           POINTS         0         Sam Houston (09/02/2023)           SACKS BY         0         Sam Houston (09/02/2023)           PENALTIES         7         Sam Houston (09/02/2023)           PENALTY YARDS         47         Sam Houston (09/02/2023)           PUNTS         10         Sam Houston (09/02/2023)           PUNTS (AVG)         42.5 <th>Opponent Game riighs</th> <th></th> <th></th>                     | Opponent Game riighs |      |                          |
|---|----------------------|------|--------------------------|
| YARDS PER RUSH         1.6         Sam Houston (09/02/2023)           TD RUSHES         0         Sam Houston (09/02/2023)           PASS ATTEMPTS         33         Sam Houston (09/02/2023)           PASS COMPLETIONS         18         Sam Houston (09/02/2023)           YARDS PASSING         147         Sam Houston (09/02/2023)           YARDS PER PASS         4.5         Sam Houston (09/02/2023)           TO PASSES         0         Sam Houston (09/02/2023)           TOTAL PLAYS         57         Sam Houston (09/02/2023)           TOTAL OFFENSE         185         Sam Houston (09/02/2023)           YARDS PER PLAY         3.2         Sam Houston (09/02/2023)           POINTS         0         Sam Houston (09/02/2023)           SACKS BY         0         Sam Houston (09/02/2023)           FIRST DOWNS         10         Sam Houston (09/02/2023)           PENALTIES         7         Sam Houston (09/02/2023)           PENALTY YARDS         47         Sam Houston (09/02/2023)           PUNTS         10         Sam Houston (09/02/2023)           PUNTS         10         Sam Houston (09/02/2023)           PUNTS         10         Sam Houston (09/02/2023)           PUNTS INSIDE 20         3         S   | RUSHES               | 24   | Sam Houston (09/02/2023) |
| TD RUSHES         0         Sam Houston (09/02/2023)           PASS ATTEMPTS         33         Sam Houston (09/02/2023)           PASS COMPLETIONS         18         Sam Houston (09/02/2023)           YARDS PASSING         147         Sam Houston (09/02/2023)           YARDS PER PASS         4.5         Sam Houston (09/02/2023)           TD PASSES         0         Sam Houston (09/02/2023)           TOTAL PLAYS         57         Sam Houston (09/02/2023)           TOTAL OFFENSE         185         Sam Houston (09/02/2023)           YARDS PER PLAY         3.2         Sam Houston (09/02/2023)           POINTS         0         Sam Houston (09/02/2023)           SACKS BY         0         Sam Houston (09/02/2023)           FIRST DOWNS         10         Sam Houston (09/02/2023)           PENALTIES         7         Sam Houston (09/02/2023)           PENALTY YARDS         47         Sam Houston (09/02/2023)           PUNTS         10         Sam Houston (09/02/2023)           PUNTS         10         Sam Houston (09/02/2023)           PUNTING AVG         42.5         Sam Houston (09/02/2023)           LONG PUNT         60         Sam Houston (09/02/2023)           PUNTS INSIDE 20         3 <td< th=""><th>YARDS RUSHING</th><th>38</th><th>Sam Houston (09/02/2023)</th></td<> | YARDS RUSHING        | 38   | Sam Houston (09/02/2023) |
| PASS ATTEMPTS         33         Sam Houston (09/02/2023)           PASS COMPLETIONS         18         Sam Houston (09/02/2023)           YARDS PASSING         147         Sam Houston (09/02/2023)           YARDS PER PASS         4.5         Sam Houston (09/02/2023)           TD PASSES         0         Sam Houston (09/02/2023)           TOTAL PLAYS         57         Sam Houston (09/02/2023)           TOTAL OFFENSE         185         Sam Houston (09/02/2023)           YARDS PER PLAY         3.2         Sam Houston (09/02/2023)           POINTS         0         Sam Houston (09/02/2023)           SACKS BY         0         Sam Houston (09/02/2023)           FIRST DOWNS         10         Sam Houston (09/02/2023)           PENALTIES         7         Sam Houston (09/02/2023)           PENALTY YARDS         47         Sam Houston (09/02/2023)           TURNOVERS         3         Sam Houston (09/02/2023)           PUNTS         10         Sam Houston (09/02/2023)           PUNTS         5         Sam Houston (09/02/2023)           PUNTING AVG         42.5         Sam Houston (09/02/2023)           LONG PUNT         60         Sam Houston (09/02/2023)           LONG PUNT         60         Sam H   | YARDS PER RUSH       | 1.6  | Sam Houston (09/02/2023) |
| PASS COMPLETIONS         18         Sam Houston (09/02/2023)           YARDS PASSING         147         Sam Houston (09/02/2023)           YARDS PER PASS         4.5         Sam Houston (09/02/2023)           TD PASSES         0         Sam Houston (09/02/2023)           TOTAL PLAYS         57         Sam Houston (09/02/2023)           TOTAL OFFENSE         185         Sam Houston (09/02/2023)           YARDS PER PLAY         3.2         Sam Houston (09/02/2023)           POINTS         0         Sam Houston (09/02/2023)           SACKS BY         0         Sam Houston (09/02/2023)           FIRST DOWNS         10         Sam Houston (09/02/2023)           PENALTIES         7         Sam Houston (09/02/2023)           PENALTY YARDS         47         Sam Houston (09/02/2023)           TURNOVERS         3         Sam Houston (09/02/2023)           PUNTS         10         Sam Houston (09/02/2023)           PUNTING AVG         42.5         Sam Houston (09/02/2023)           LONG PUNT         60         Sam Houston (09/02/2023)           PUNTS INSIDE 20         3         Sam Houston (09/02/2023)  | TD RUSHES            | 0    | Sam Houston (09/02/2023) |
| YARDS PASSING         147         Sam Houston (09/02/2023)           YARDS PER PASS         4.5         Sam Houston (09/02/2023)           TD PASSES         0         Sam Houston (09/02/2023)           TOTAL PLAYS         57         Sam Houston (09/02/2023)           TOTAL OFFENSE         185         Sam Houston (09/02/2023)           YARDS PER PLAY         3.2         Sam Houston (09/02/2023)           POINTS         0         Sam Houston (09/02/2023)           SACKS BY         0         Sam Houston (09/02/2023)           FIRST DOWNS         10         Sam Houston (09/02/2023)           PENALTIES         7         Sam Houston (09/02/2023)           PENALTY YARDS         47         Sam Houston (09/02/2023)           TURNOVERS         3         Sam Houston (09/02/2023)           PUNTS         10         Sam Houston (09/02/2023)           PUNTING AVG         42.5         Sam Houston (09/02/2023)           LONG PUNT         60         Sam Houston (09/02/2023)           PUNTS INSIDE 20         3         Sam Houston (09/02/2023)   | PASS ATTEMPTS        | 33   | Sam Houston (09/02/2023) |
| YARDS PER PASS       4.5       Sam Houston (09/02/2023)         TD PASSES       0       Sam Houston (09/02/2023)         TOTAL PLAYS       57       Sam Houston (09/02/2023)         TOTAL OFFENSE       185       Sam Houston (09/02/2023)         YARDS PER PLAY       3.2       Sam Houston (09/02/2023)         POINTS       0       Sam Houston (09/02/2023)         SACKS BY       0       Sam Houston (09/02/2023)         FIRST DOWNS       10       Sam Houston (09/02/2023)         PENALTIES       7       Sam Houston (09/02/2023)         PENALTY YARDS       47       Sam Houston (09/02/2023)         TURNOVERS       3       Sam Houston (09/02/2023)         PUNTS       10       Sam Houston (09/02/2023)         PUNTING AVG       42.5       Sam Houston (09/02/2023)         LONG PUNT       60       Sam Houston (09/02/2023)         PUNTS INSIDE 20       3       Sam Houston (09/02/2023)  | PASS COMPLETIONS     | 18   | Sam Houston (09/02/2023) |
| TD PASSES         0 Sam Houston (09/02/2023)           TOTAL PLAYS         57 Sam Houston (09/02/2023)           TOTAL OFFENSE         185 Sam Houston (09/02/2023)           YARDS PER PLAY         3.2 Sam Houston (09/02/2023)           POINTS         0 Sam Houston (09/02/2023)           SACKS BY         0 Sam Houston (09/02/2023)           FIRST DOWNS         10 Sam Houston (09/02/2023)           PENALTIES         7 Sam Houston (09/02/2023)           PENALTY YARDS         47 Sam Houston (09/02/2023)           TURNOVERS         3 Sam Houston (09/02/2023)           PUNTS         10 Sam Houston (09/02/2023)           PUNTING AVG         42.5 Sam Houston (09/02/2023)           LONG PUNT         60 Sam Houston (09/02/2023)           PUNTS INSIDE 20         3 Sam Houston (09/02/2023)  | YARDS PASSING        | 147  | Sam Houston (09/02/2023) |
| TOTAL PLAYS         57         Sam Houston (09/02/2023)           TOTAL OFFENSE         185         Sam Houston (09/02/2023)           YARDS PER PLAY         3.2         Sam Houston (09/02/2023)           POINTS         0         Sam Houston (09/02/2023)           SACKS BY         0         Sam Houston (09/02/2023)           FIRST DOWNS         10         Sam Houston (09/02/2023)           PENALTIES         7         Sam Houston (09/02/2023)           PENALTY YARDS         47         Sam Houston (09/02/2023)           TURNOVERS         3         Sam Houston (09/02/2023)           PUNTS         10         Sam Houston (09/02/2023)           PUNTING AVG         42.5         Sam Houston (09/02/2023)           LONG PUNT         60         Sam Houston (09/02/2023)           PUNTS INSIDE 20         3         Sam Houston (09/02/2023)   | YARDS PER PASS       | 4.5  | Sam Houston (09/02/2023) |
| TOTAL OFFENSE         185         Sam Houston (09/02/2023)           YARDS PER PLAY         3.2         Sam Houston (09/02/2023)           POINTS         0         Sam Houston (09/02/2023)           SACKS BY         0         Sam Houston (09/02/2023)           FIRST DOWNS         10         Sam Houston (09/02/2023)           PENALTIES         7         Sam Houston (09/02/2023)           PENALTY YARDS         47         Sam Houston (09/02/2023)           TURNOVERS         3         Sam Houston (09/02/2023)           PUNTS         10         Sam Houston (09/02/2023)           PUNTING AVG         42.5         Sam Houston (09/02/2023)           LONG PUNT         60         Sam Houston (09/02/2023)           PUNTS INSIDE 20         3         Sam Houston (09/02/2023)   | TD PASSES            | 0    | Sam Houston (09/02/2023) |
| YARDS PER PLAY       3.2       Sam Houston (09/02/2023)         POINTS       0       Sam Houston (09/02/2023)         SACKS BY       0       Sam Houston (09/02/2023)         FIRST DOWNS       10       Sam Houston (09/02/2023)         PENALTIES       7       Sam Houston (09/02/2023)         PENALTY YARDS       47       Sam Houston (09/02/2023)         TURNOVERS       3       Sam Houston (09/02/2023)         PUNTS       10       Sam Houston (09/02/2023)         PUNTING AVG       42.5       Sam Houston (09/02/2023)         LONG PUNT       60       Sam Houston (09/02/2023)         PUNTS INSIDE 20       3       Sam Houston (09/02/2023)  | TOTAL PLAYS          | 57   | Sam Houston (09/02/2023) |
| POINTS         0 Sam Houston (09/02/2023)           SACKS BY         0 Sam Houston (09/02/2023)           FIRST DOWNS         10 Sam Houston (09/02/2023)           PENALTIES         7 Sam Houston (09/02/2023)           PENALTY YARDS         47 Sam Houston (09/02/2023)           TURNOVERS         3 Sam Houston (09/02/2023)           PUNTS         10 Sam Houston (09/02/2023)           PUNTING AVG         42.5 Sam Houston (09/02/2023)           LONG PUNT         60 Sam Houston (09/02/2023)           PUNTS INSIDE 20         3 Sam Houston (09/02/2023)  | TOTAL OFFENSE        | 185  | Sam Houston (09/02/2023) |
| SACKS BY         0         Sam Houston (09/02/2023)           FIRST DOWNS         10         Sam Houston (09/02/2023)           PENALTIES         7         Sam Houston (09/02/2023)           PENALTY YARDS         47         Sam Houston (09/02/2023)           TURNOVERS         3         Sam Houston (09/02/2023)           PUNTS         10         Sam Houston (09/02/2023)           PUNTING AVG         42.5         Sam Houston (09/02/2023)           LONG PUNT         60         Sam Houston (09/02/2023)           PUNTS INSIDE 20         3         Sam Houston (09/02/2023)  | YARDS PER PLAY       | 3.2  | Sam Houston (09/02/2023) |
| FIRST DOWNS         10         Sam Houston (09/02/2023)           PENALTIES         7         Sam Houston (09/02/2023)           PENALTY YARDS         47         Sam Houston (09/02/2023)           TURNOVERS         3         Sam Houston (09/02/2023)           PUNTS         10         Sam Houston (09/02/2023)           PUNTING AVG         42.5         Sam Houston (09/02/2023)           LONG PUNT         60         Sam Houston (09/02/2023)           PUNTS INSIDE 20         3         Sam Houston (09/02/2023)  | POINTS               | 0    | Sam Houston (09/02/2023) |
| PENALTIES         7         Sam Houston (09/02/2023)           PENALTY YARDS         47         Sam Houston (09/02/2023)           TURNOVERS         3         Sam Houston (09/02/2023)           PUNTS         10         Sam Houston (09/02/2023)           PUNTING AVG         42.5         Sam Houston (09/02/2023)           LONG PUNT         60         Sam Houston (09/02/2023)           PUNTS INSIDE 20         3         Sam Houston (09/02/2023)  | SACKS BY             | 0    | Sam Houston (09/02/2023) |
| PENALTY YARDS         47         Sam Houston (09/02/2023)           TURNOVERS         3         Sam Houston (09/02/2023)           PUNTS         10         Sam Houston (09/02/2023)           PUNTING AVG         42.5         Sam Houston (09/02/2023)           LONG PUNT         60         Sam Houston (09/02/2023)           PUNTS INSIDE 20         3         Sam Houston (09/02/2023)   | FIRST DOWNS          | 10   | Sam Houston (09/02/2023) |
| TURNOVERS         3         Sam Houston (09/02/2023)           PUNTS         10         Sam Houston (09/02/2023)           PUNTING AVG         42.5         Sam Houston (09/02/2023)           LONG PUNT         60         Sam Houston (09/02/2023)           PUNTS INSIDE 20         3         Sam Houston (09/02/2023)   | PENALTIES            | 7    | Sam Houston (09/02/2023) |
| PUNTS         10         Sam Houston (09/02/2023)           PUNTING AVG         42.5         Sam Houston (09/02/2023)           LONG PUNT         60         Sam Houston (09/02/2023)           PUNTS INSIDE 20         3         Sam Houston (09/02/2023)  | PENALTY YARDS        | 47   | Sam Houston (09/02/2023) |
| PUNTING AVG         42.5         Sam Houston (09/02/2023)           LONG PUNT         60         Sam Houston (09/02/2023)           PUNTS INSIDE 20         3         Sam Houston (09/02/2023)  | TURNOVERS            | 3    | Sam Houston (09/02/2023) |
| LONG PUNT         60 Sam Houston (09/02/2023)           PUNTS INSIDE 20         3 Sam Houston (09/02/2023)  | PUNTS                | 10   | Sam Houston (09/02/2023) |
| PUNTS INSIDE 20 3 Sam Houston (09/02/2023)  | PUNTING AVG          | 42.5 | Sam Houston (09/02/2023) |
|   | LONG PUNT            | 60   | Sam Houston (09/02/2023) |
| LONG PUNT RETURN 10 Sam Houston (09/02/2023)  | PUNTS INSIDE 20      | 3    | Sam Houston (09/02/2023) |
|   | LONG PUNT RETURN     | 10   | Sam Houston (09/02/2023) |





# 2023-24 BYU Football Team Match Lows All games

Page 1/1 as of Sep 04, 2023

### **BYU - Game Lows**

| RUSHES           | 34   | Sam Houston (09/02/2023) |
|------------------|------|--------------------------|
| YARDS RUSHING    | 112  | Sam Houston (09/02/2023) |
| YARDS PER RUSH   | 3.3  | Sam Houston (09/02/2023) |
| TD RUSHES        | 2    | Sam Houston (09/02/2023) |
| PASS ATTEMPTS    | 33   | Sam Houston (09/02/2023) |
| PASS COMPLETIONS | 20   | Sam Houston (09/02/2023) |
| YARDS PASSING    | 145  | Sam Houston (09/02/2023) |
| YARDS PER PASS   | 4.4  | Sam Houston (09/02/2023) |
| TD PASSES        | 0    | Sam Houston (09/02/2023) |
| TOTAL PLAYS      | 67   | Sam Houston (09/02/2023) |
| TOTAL OFFENSE    | 257  | Sam Houston (09/02/2023) |
| YARDS PER PLAY   | 3.8  | Sam Houston (09/02/2023) |
| POINTS           | 14   | Sam Houston (09/02/2023) |
| SACKS BY         | 1    | Sam Houston (09/02/2023) |
| FIRST DOWNS      | 12   | Sam Houston (09/02/2023) |
| PENALTIES        | 8    | Sam Houston (09/02/2023) |
| PENALTY YARDS    | 66   | Sam Houston (09/02/2023) |
| INTERCEPTIONS BY | 3    | Sam Houston (09/02/2023) |
| PUNTS            | 9    | Sam Houston (09/02/2023) |
| PUNTING AVG      | 53.2 | Sam Houston (09/02/2023) |
| LONG PUNT        | 65   | Sam Houston (09/02/2023) |
| PUNTS INSIDE 20  | 4    | Sam Houston (09/02/2023) |
| LONG PUNT RETURN | 14   | Sam Houston (09/02/2023) |
|                  |      |                          |





# 2023-24 BYU Football Opponent Match Lows All games

Page 1/1 as of Sep 04, 2023

**Opponent - Game Lows** 

| Opponent - dame Lows |      |                          |
|----------------------|------|--------------------------|
| RUSHES               | 24   | Sam Houston (09/02/2023) |
| YARDS RUSHING        | 38   | Sam Houston (09/02/2023) |
| YARDS PER RUSH       | 1.6  | Sam Houston (09/02/2023) |
| TD RUSHES            | 0    | Sam Houston (09/02/2023) |
| PASS ATTEMPTS        | 33   | Sam Houston (09/02/2023) |
| PASS COMPLETIONS     | 18   | Sam Houston (09/02/2023) |
| YARDS PASSING        | 147  | Sam Houston (09/02/2023) |
| YARDS PER PASS       | 4.5  | Sam Houston (09/02/2023) |
| TD PASSES            | 0    | Sam Houston (09/02/2023) |
| TOTAL PLAYS          | 57   | Sam Houston (09/02/2023) |
| TOTAL OFFENSE        | 185  | Sam Houston (09/02/2023) |
| YARDS PER PLAY       | 3.2  | Sam Houston (09/02/2023) |
| POINTS               | 0    | Sam Houston (09/02/2023) |
| SACKS BY             | 0    | Sam Houston (09/02/2023) |
| FIRST DOWNS          | 10   | Sam Houston (09/02/2023) |
| PENALTIES            | 7    | Sam Houston (09/02/2023) |
| PENALTY YARDS        | 47   | Sam Houston (09/02/2023) |
| INTERCEPTIONS BY     | 0    | Sam Houston (09/02/2023) |
| PUNTS                | 10   | Sam Houston (09/02/2023) |
| PUNTING AVG          | 42.5 | Sam Houston (09/02/2023) |
| LONG PUNT            | 60   | (,- ,,                   |
| PUNTS INSIDE 20      | 3    | Sam Houston (09/02/2023) |
| LONG PUNT RETURN     | 10   | Sam Houston (09/02/2023) |





# 2023-24 BYU Football Individual Game Highs All games

Page 1/1 as of Sep 04, 2023

# **BYU - Individual Game Highs**

| RUSHES         16         LJ Martin vs Sam Houston (09/02/2023)           YARDS RUSHING         91         LJ Martin vs Sam Houston (09/02/2023)           TD RUSHES         2         Kedon Slovis vs Sam Houston (09/02/2023)           LONG RUSH         21         LJ Martin vs Sam Houston (09/02/2023) |  |
|--|--|
| TD RUSHES 2 Kedon Slovis vs Sam Houston (09/02/2023)   |  |
|  |  |
| LONG RUSH 21 LJ Martin vs Sam Houston (09/02/2023)   |  |
|  |  |
| PASS ATTEMPTS33Kedon Slovis vs Sam Houston (09/02/2023)  |  |
| PASS COMPLETIONS20Kedon Slovis vs Sam Houston (09/02/2023)   |  |
| YARDS PASSING 145 Kedon Slovis vs Sam Houston (09/02/2023)   |  |
| TD PASSES none   |  |
| LONG PASS 18 Kedon Slovis vs Sam Houston (09/02/2023)  |  |
| RECEPTIONS 5 Chase Roberts vs Sam Houston (09/02/2023)   |  |
| YARDS RECEIVING 43 Darius Lassiter vs Sam Houston (09/02/2023)   |  |
| TD RECEPTIONS none   |  |
| LONG RECEPTION18Darius Lassiter vs Sam Houston (09/02/2023)  |  |
| PUNTS 9 Ryan Rehkow vs Sam Houston (09/02/2023)  |  |
| PUNTING AVG53.2Ryan Rehkow vs Sam Houston (09/02/2023)   |  |
| LONG PUNT 65 Ryan Rehkow vs Sam Houston (09/02/2023)   |  |
| PUNTS INSIDE 204Ryan Rehkow vs Sam Houston (09/02/2023)  |  |
| LONG PUNT RETURN14Hobbs Nyberg vs Sam Houston (09/02/2023)   |  |
| LONG KICKOFF RETURN21Parker Kingston vs Sam Houston (09/02/2023)   |  |
| TACKLES9 Max Tooley vs Sam Houston (09/02/2023)  |  |
| 9 Ben Bywater vs Sam Houston (09/02/2023)  |  |
| SACKS 1 Tyler Batty vs Sam Houston (09/02/2023)  |  |
| TACKLES FOR LOSS1.5Tyler Batty vs Sam Houston (09/02/2023)   |  |





# 2023-24 BYU Football Opponent Individual Match Highs All games

Page 1/1 as of Sep 04, 2023

**Opponent - Individual Game Highs** 

| RUSHES         8         John Gentry vs Sam Houston (09/02/2023)           YARDS RUSHING         19         John Gentry vs Sam Houston (09/02/2023)           TOR RUSHES         none         Keegan Shoemaker vs Sam Houston (09/02/2023)           PASS ATTEMPTS         33         Keegan Shoemaker vs Sam Houston (09/02/2023)           PASS COMPLETIONS         18         Keegan Shoemaker vs Sam Houston (09/02/2023)           YARDS PASSING         147         Keegan Shoemaker vs Sam Houston (09/02/2023)           TOP ASSES         none         LONG PASS         24         Keegan Shoemaker vs Sam Houston (09/02/2023)           RECEPTIONS         3         John Gentry vs Sam Houston (09/02/2023)         John Gentry vs Sam Houston (09/02/2023)           YARDS RECEIVING         44         Noah Smith vs Sam Houston (09/02/2023)           YARDS RECEPTIONS         44         Noah Smith vs Sam Houston (09/02/2023)           YARDS RECEPTIONS         10         Houston (09/02/2023)           PUNTS         10         John Gentry vs Sam Houston (09/02/2023)           FIELD GOALS         none         PUNTING AVG           LONG FIELD GOALS         none         PUNTING AVG         42.5         Jadon Cardell vs Sam Houston (09/02/2023)           LONG PUNT         60         Jadon Cardell vs Sam Houston (09/02/2023)         PUNTING AVG<  | Opponent - Individual Game righs |      |  |
|--|----------------------------------|------|--|
| TD RUSHES  | RUSHES                           | 8    | John Gentry vs Sam Houston (09/02/2023)      |
| B   Keegan Shoemaker vs Sam Houston (09/02/2023)   | YARDS RUSHING                    | 19   | John Gentry vs Sam Houston (09/02/2023)      |
| PASS ATTEMPTS         33         Keegan Shoemaker vs Sam Houston (09/02/2023)           PASS COMPLETIONS         18         Keegan Shoemaker vs Sam Houston (09/02/2023)           YARDS PASSING         147         Keegan Shoemaker vs Sam Houston (09/02/2023)           TD PASSES         none         100 Mg PASS         24         Keegan Shoemaker vs Sam Houston (09/02/2023)           RECEPTIONS         3         John Gentry vs Sam Houston (09/02/2023)         John Gentry vs Sam Houston (09/02/2023)           YARDS RECEIVING         44         Noah Smith vs Sam Houston (09/02/2023)         John Smith vs Sam Houston (09/02/2023)           YARDS RECEPTIONS         none         Ione  | TD RUSHES                        | none |  |
| PASS COMPLETIONS         18         Keegan Shoemaker vs Sam Houston (09/02/2023)           YARDS PASSING         147         Keegan Shoemaker vs Sam Houston (09/02/2023)           TD PASSES         none         24         Keegan Shoemaker vs Sam Houston (09/02/2023)           LONG PASS         24         Keegan Shoemaker vs Sam Houston (09/02/2023)           RECEPTIONS         3         John Gentry vs Sam Houston (09/02/2023)           YARDS RECEIVING         44         Noah Smith vs Sam Houston (09/02/2023)           YARDS RECEPTIONS         none           LONG RECEPTION         24         Noah Smith vs Sam Houston (09/02/2023)           FIELD GOALS         none           LONG FIELD GOALS         none           PUNTS         10         Jadon Cardell vs Sam Houston (09/02/2023)           LONG PUNT         60         Jadon Cardell vs Sam Houston (09/02/2023)           LONG PUNT RETURN         10         Noah Smith vs Sam Houston (09/02/2023)           LONG KICKOFF RETURN         10         Noah Smith vs Sam Houston (09/02/2023)           LONG KICKOFF RETURN         none         Trevor Williams vs Sam Houston (09/02/2023)           SACKS         none         Trevor Williams vs Sam Houston (09/02/2023)           TACKLES FOR LOSS         1         Flias Escobar vs Sam Houston (09/02/2023) <th>LONG RUSH</th> <th>8</th> <th>Keegan Shoemaker vs Sam Houston (09/02/2023)</th>  | LONG RUSH                        | 8    | Keegan Shoemaker vs Sam Houston (09/02/2023) |
| YARDS PASSING         147         Keegan Shoemaker vs Sam Houston (09/02/2023)           TD PASSES         none         Keegan Shoemaker vs Sam Houston (09/02/2023)           LONG PASS         24         Keegan Shoemaker vs Sam Houston (09/02/2023)           RECEPTIONS         3 John Gentry vs Sam Houston (09/02/2023)           YARDS RECEIVING         44 Noah Smith vs Sam Houston (09/02/2023)           TD RECEPTIONS         none           LONG RECEPTION         24 Noah Smith vs Sam Houston (09/02/2023)           FIELD GOALS         none           LONG FIELD GOALS         none           PUNTS         10 Jadon Cardell vs Sam Houston (09/02/2023)           PUNTING AVG         42.5 Jadon Cardell vs Sam Houston (09/02/2023)           LONG PUNT         60 Jadon Cardell vs Sam Houston (09/02/2023)           LONG PUNT RETURN         10 Noah Smith vs Sam Houston (09/02/2023)           LONG WIKCKOFF RETURN         10 Noah Smith vs Sam Houston (09/02/2023)           LONG KICKOFF RETURN         10 Noah Smith vs Sam Houston (09/02/2023)           SACKS         none           TACKLES FOR LOSS         1 Trevor Williams vs Sam Houston (09/02/2023)           Elias Escobar vs Sam Houston (09/02/2023)         1 Elias Escobar vs Sam Houston (09/02/2023)  | PASS ATTEMPTS                    | 33   | Keegan Shoemaker vs Sam Houston (09/02/2023) |
| TD PASSES  | PASS COMPLETIONS                 | 18   | Keegan Shoemaker vs Sam Houston (09/02/2023) |
| LONG PASS   24   Keegan Shoemaker vs Sam Houston (09/02/2023)  | YARDS PASSING                    | 147  | Keegan Shoemaker vs Sam Houston (09/02/2023) |
| Secretions   3   John Gentry vs Sam Houston (09/02/2023)   Ife Adeyi vs Sam Houston (09/02/2023)   Ife Adeyi vs Sam Houston (09/02/2023)   Noah Smith vs Sam H | TD PASSES                        | none |  |
| 3   Ife Adeyi vs Sam Houston (09/02/2023)   3   Noah Smith vs Sam Houston (09/02/2023)   YARDS RECEIVING   | LONG PASS                        | 24   | Keegan Shoemaker vs Sam Houston (09/02/2023) |
| YARDS RECEIVING         44         Noah Smith vs Sam Houston (09/02/2023)           TD RECEPTIONS         none         LONG RECEPTION         24         Noah Smith vs Sam Houston (09/02/2023)           FIELD GOALS         none         LONG FIELD GOALS         none           PUNTS         10         Jadon Cardell vs Sam Houston (09/02/2023)           PUNTING AVG         42.5         Jadon Cardell vs Sam Houston (09/02/2023)           LONG PUNT         60         Jadon Cardell vs Sam Houston (09/02/2023)           PUNTS INSIDE 20         3         Jadon Cardell vs Sam Houston (09/02/2023)           LONG PUNT RETURN         10         Noah Smith vs Sam Houston (09/02/2023)           LONG KICKOFF RETURN         none         Trevor Williams vs Sam Houston (09/02/2023)           SACKS         none         Trevor Williams vs Sam Houston (09/02/2023)           TACKLES FOR LOSS         1         Trevor Williams vs Sam Houston (09/02/2023)           Elias Escobar vs Sam Houston (09/02/2023)         Elias Escobar vs Sam Houston (09/02/2023)           Daniel Tupuola vs Sam Houston (09/02/2023)   | RECEPTIONS                       | 3    | John Gentry vs Sam Houston (09/02/2023)      |
| YARDS RECEIVING         44         Noah Smith vs Sam Houston (09/02/2023)           TD RECEPTIONS         none         10         Noah Smith vs Sam Houston (09/02/2023)           LONG RECEPTION         24         Noah Smith vs Sam Houston (09/02/2023)         10           LONG FIELD GOALS         none         10         Jadon Cardell vs Sam Houston (09/02/2023)         10           PUNTS         10         Jadon Cardell vs Sam Houston (09/02/2023)         10         Jadon Cardell vs Sam Houston (09/02/2023)           LONG PUNT         60         Jadon Cardell vs Sam Houston (09/02/2023)         10         Noah Smith vs Sam Houston (09/02/2023)           LONG PUNT RETURN         10         Noah Smith vs Sam Houston (09/02/2023)         10           LONG KICKOFF RETURN         none         11         Trevor Williams vs Sam Houston (09/02/2023)           SACKS         none         11         Trevor Williams vs Sam Houston (09/02/2023)           TACKLES FOR LOSS         11         Trevor Williams vs Sam Houston (09/02/2023)           Elias Escobar vs Sam Houston (09/02/2023)         12           Daniel Tupuola vs Sam Houston (09/02/2023)  |                                  | 3    | lfe Adeyi vs Sam Houston (09/02/2023)        |
| TD RECEPTIONS  |                                  | 3    | Noah Smith vs Sam Houston (09/02/2023)       |
| Noah Smith vs Sam Houston (09/02/2023)   FIELD GOALS   | YARDS RECEIVING                  | 44   | Noah Smith vs Sam Houston (09/02/2023)       |
| FIELD GOALSnoneLONG FIELD GOALSnonePUNTS10Jadon Cardell vs Sam Houston (09/02/2023)PUNTING AVG42.5Jadon Cardell vs Sam Houston (09/02/2023)LONG PUNT60Jadon Cardell vs Sam Houston (09/02/2023)PUNTS INSIDE 203Jadon Cardell vs Sam Houston (09/02/2023)LONG PUNT RETURN10Noah Smith vs Sam Houston (09/02/2023)LONG KICKOFF RETURNnoneTACKLES13Trevor Williams vs Sam Houston (09/02/2023)SACKSnoneTACKLES FOR LOSS1Trevor Williams vs Sam Houston (09/02/2023)1Elias Escobar vs Sam Houston (09/02/2023)1Elias Escobar vs Sam Houston (09/02/2023)1Daniel Tupuola vs Sam Houston (09/02/2023)  | TD RECEPTIONS                    | none |  |
| None   PUNTS   10   Jadon Cardell vs Sam Houston (09/02/2023)  | LONG RECEPTION                   | 24   | Noah Smith vs Sam Houston (09/02/2023)       |
| PUNTS  10 Jadon Cardell vs Sam Houston (09/02/2023)  PUNTING AVG  42.5 Jadon Cardell vs Sam Houston (09/02/2023)  LONG PUNT  60 Jadon Cardell vs Sam Houston (09/02/2023)  PUNTS INSIDE 20  3 Jadon Cardell vs Sam Houston (09/02/2023)  LONG PUNT RETURN  10 Noah Smith vs Sam Houston (09/02/2023)  LONG KICKOFF RETURN  none  TACKLES  13 Trevor Williams vs Sam Houston (09/02/2023)  SACKS  none  TACKLES FOR LOSS  1 Trevor Williams vs Sam Houston (09/02/2023)  Elias Escobar vs Sam Houston (09/02/2023)  Daniel Tupuola vs Sam Houston (09/02/2023)  | FIELD GOALS                      | none |  |
| PUNTING AVG  42.5 Jadon Cardell vs Sam Houston (09/02/2023)  LONG PUNT  60 Jadon Cardell vs Sam Houston (09/02/2023)  PUNTS INSIDE 20  3 Jadon Cardell vs Sam Houston (09/02/2023)  LONG PUNT RETURN  10 Noah Smith vs Sam Houston (09/02/2023)  LONG KICKOFF RETURN  none  TACKLES  13 Trevor Williams vs Sam Houston (09/02/2023)  SACKS  none  TACKLES FOR LOSS  1 Trevor Williams vs Sam Houston (09/02/2023)  Elias Escobar vs Sam Houston (09/02/2023)  1 Elias Escobar vs Sam Houston (09/02/2023)  Daniel Tupuola vs Sam Houston (09/02/2023)  | LONG FIELD GOALS                 | none |  |
| LONG PUNT  60 Jadon Cardell vs Sam Houston (09/02/2023)  PUNTS INSIDE 20  3 Jadon Cardell vs Sam Houston (09/02/2023)  LONG PUNT RETURN  10 Noah Smith vs Sam Houston (09/02/2023)  LONG KICKOFF RETURN  none  TACKLES  13 Trevor Williams vs Sam Houston (09/02/2023)  SACKS  none  TACKLES FOR LOSS  1 Trevor Williams vs Sam Houston (09/02/2023)  Elias Escobar vs Sam Houston (09/02/2023)  Elias Escobar vs Sam Houston (09/02/2023)  Daniel Tupuola vs Sam Houston (09/02/2023)   | PUNTS                            | 10   | Jadon Cardell vs Sam Houston (09/02/2023)    |
| PUNTS INSIDE 20         3 Jadon Cardell vs Sam Houston (09/02/2023)           LONG PUNT RETURN         10 Noah Smith vs Sam Houston (09/02/2023)           LONG KICKOFF RETURN         none           TACKLES         13 Trevor Williams vs Sam Houston (09/02/2023)           SACKS         none           TACKLES FOR LOSS         1 Trevor Williams vs Sam Houston (09/02/2023)           Elias Escobar vs Sam Houston (09/02/2023)         Elias Escobar vs Sam Houston (09/02/2023)           Daniel Tupuola vs Sam Houston (09/02/2023)  | PUNTING AVG                      | 42.5 | Jadon Cardell vs Sam Houston (09/02/2023)    |
| LONG PUNT RETURN  10 Noah Smith vs Sam Houston (09/02/2023)  LONG KICKOFF RETURN  13 Trevor Williams vs Sam Houston (09/02/2023)  SACKS  10 Trevor Williams vs Sam Houston (09/02/2023)  TACKLES FOR LOSS  1 Trevor Williams vs Sam Houston (09/02/2023)  1 Elias Escobar vs Sam Houston (09/02/2023)  1 Daniel Tupuola vs Sam Houston (09/02/2023)  | LONG PUNT                        | 60   | Jadon Cardell vs Sam Houston (09/02/2023)    |
| LONG KICKOFF RETURN  TACKLES  13 Trevor Williams vs Sam Houston (09/02/2023)  SACKS  none  TACKLES FOR LOSS  1 Trevor Williams vs Sam Houston (09/02/2023)  Elias Escobar vs Sam Houston (09/02/2023)  Daniel Tupuola vs Sam Houston (09/02/2023)  | PUNTS INSIDE 20                  | 3    | Jadon Cardell vs Sam Houston (09/02/2023)    |
| TACKLES  13 Trevor Williams vs Sam Houston (09/02/2023)  SACKS  none  TACKLES FOR LOSS  1 Trevor Williams vs Sam Houston (09/02/2023)  1 Elias Escobar vs Sam Houston (09/02/2023)  1 Daniel Tupuola vs Sam Houston (09/02/2023)   | LONG PUNT RETURN                 | 10   | Noah Smith vs Sam Houston (09/02/2023)       |
| SACKSnoneTACKLES FOR LOSS1Trevor Williams vs Sam Houston (09/02/2023)1Elias Escobar vs Sam Houston (09/02/2023)1Daniel Tupuola vs Sam Houston (09/02/2023)   | LONG KICKOFF RETURN              | none |  |
| TACKLES FOR LOSS  1 Trevor Williams vs Sam Houston (09/02/2023) 1 Elias Escobar vs Sam Houston (09/02/2023) 2 Daniel Tupuola vs Sam Houston (09/02/2023)   | TACKLES                          | 13   | Trevor Williams vs Sam Houston (09/02/2023)  |
| 1 Elias Escobar vs Sam Houston (09/02/2023) 1 Daniel Tupuola vs Sam Houston (09/02/2023)   | SACKS                            | none |  |
| Daniel Tupuola vs Sam Houston (09/02/2023)   | TACKLES FOR LOSS                 | 1    | · · · · · · · · · · · · · · · · · · ·        |
|  |                                  | 1    |  |
| INTERCEPTIONS none   |                                  | 1    | Daniel Tupuola vs Sam Houston (09/02/2023)   |
|  | INTERCEPTIONS                    | none |  |



# 2023-24 BYU Football Games Played All games

| _  | Player            | GP-GS   | SHSU    |
|----|-------------------|---|---------|
| 0  | Kody Epps         | 0/0   |         |
| 0  | Jakob Robinson    | 1/1   | START   |
| 1  | Keanu Hill        | 0/0   |         |
| 1  | Micah Harper      | 0/0   |         |
| 2  | Ben Bywater       | 1/1   | START   |
| 2  | Chase Roberts     | 1/1   | START   |
| 3  | Chaz Ah You       | 1/0   | XXX     |
| 3  | Aidan Robbins     | 1/1   | START   |
| 4  | Miles Davis       | 0/0   |         |
| 4  | Caleb Christensen | 0/0   |         |
| 5  | Eddie Heckard     | 1/1   | START   |
| 5  | Darius Lassiter   | 1/1   | START   |
| 7  | Kamden Garrett    | 1/1   | START   |
| 7  | Hinckley Ropati   | 0/0   |         |
| 10 | Kedon Slovis      | 1/1   | START   |
| 10 | AJ Vongphachanh   | 1/1   | START   |
| 11 | Cade Fennegan     | 0/0   |         |
| 11 | Harrison Taggart  | 1/0   | XXX     |
| 12 | Malik Moore       | 1/1   | START   |
| 12 | Jake Retzlaff     | 0/0   |         |
| 13 | Isaiah Bagnah     | 1/1   | START   |
| 13 | Jojo Phillips     | 0/0   |         |
| 15 | Nick Billoups     | 0/0   |         |
| 15 | Chika Ebunoha     | 0/0   |         |
| 16 | Cole Hagen        | 0/0   |         |
| 16 | Isaiah Glasker    | 1/0   | XXX     |
| 17 | Keelan Marion     | 1/1   | START   |
| 17 | Preston Rex       | 1/0   | XXX     |
| 18 | Ryder Burton      | 0/0   |         |
| 18 | Ace Kaufusi       | 1/0   | XXX     |
| 19 | Mory Bamba        | 0/0   |         |
| 19 | Jackson Bowers    | 0/0   |         |
| 20 | Deion Smith       | 1/0   | XXX     |
| 20 | Jacob Boren       | 1/0   | XXX     |
| 21 | Dylan Flowers     | 0/0   |         |
| 21 | Enoch Nawahine    | 1/0   | <br>XXX |
| 22 | Ammon Hannemann   |   |         |
|    |                   | 0/0<br>1/0  | XXX     |
| 22 | Mason Fakahua     |   |         |
| 23 | Hobbs Nyberg      | 1/0   | XXX     |
|    | Ryan Rehkow       | 1/0   | XXX     |
| 25 | Talan Alfrey      | 0/0   |         |
| 26 | Ethan Slade       | 1/1   | START   |
| 27 | LJ Martin         | 1/0   | XXX     |
| 28 | Tanner Wall       | 1/0   | XXX     |
|    | Jayden Dunlap     | 0/0   |         |
| 29 | Jake Hill         | 0/0   |         |
| 30 | Miles Hall        | 0/0   |         |
| 30 | Nukuluve Helu     | 0/0   |         |
|    | Max Tooley        | 1/0   | XXX     |
| 31 | Kevin Doe         | 0/0   |         |
| 32 | Ty Burke          | 0/0   |         |
| 32 | Marcus McKenzie   | 1/0   | XXX     |
| 33 | Raider Damuni     | 1/0   | XXX     |
| 34 | Maika Kaufusi     | 0/0   |         |
| 35 | Zion Allen        | 0/0   |         |
| 35 | Bentley Redden    | 0/0   |         |
| 36 | Talmage Gunther   | 1/0   | XXX     |
| 36 | Evan Johnson      | 1/0 1/0 0/0 0/0 0/0 0/0 0/0 1/0 0/0 1/0 0/0 1/0 0/0 0 |         |
| 37 | Malae Tanuvasa    | 0/0   |         |
|    | :                 | 0/0   |         |



# 2023-24 BYU Football Games Played All games

|    | Player                                | GP-GS      | SHSU  |
|----|---------------------------------------|------------|-------|
| 38 | Crew Wakley                           | 1/0        | XXX   |
| 39 | Landon Rehkow                         | 1/0        | XXX   |
| 41 | Sione Moa                             | 0/0        |       |
| 42 | Ray Paulo                             | 0/0        |       |
|    | Peter Tuipulotu                       | 0/0        |       |
| 43 | Naseri Danielson                      | 0/0        |       |
| 44 | Will Ferrin                           | 1/0        | XXX   |
| 45 | Michael Daley                         | 1/0        | XXX   |
|    | John Henry Daley                      | 0/0        |       |
| 47 | Dalton Riggs                          | 0/0        |       |
| 48 | Bodie Schoonover                      | 0/0        |       |
| 49 | Nason Coleman                         | 0/0        |       |
| 49 | Lucky Finau                           | 0/0        |       |
| 50 | Kason Krebs                           | 0/0        |       |
|    | Sonny Makasini                        | 0/0        |       |
| 52 | Ben Ward                              | 0/0        |       |
| 53 | Fisher Jackson                        | 1/0        | XXX   |
| 54 | Paul Maile                            | 1/1        | START |
|    | Siale Esera                           | 0/0        |       |
|    | Joseph Paulo                          | 0/0        |       |
| 56 |                                       | 1/0        | XXX   |
| 56 | Jake Eichorn                          | 0/0        |       |
|    | Aisea Moa                             | 0/0        |       |
|    | Logan Lutui                           | 0/0        |       |
| 60 |                                       | 0/0        |       |
| 61 | Weylin Lapuaho                        | 1/1        | START |
| 62 | Atunaisa Mahe                         | 1/1        | START |
| 64 | Braden Keim                           | 1/0        | XXX   |
| 65 | lan Fitzgerald                        | 1/0        | XXX   |
| 68 | Peter Falaniko                        | 0/0        |       |
| 69 | Simi Moala                            | 1/0        | XXX   |
| 70 | Connor Pay                            | 0/0        |       |
| 73 | Weston Jones                          | 0/0        |       |
| 74 |                                       | 0/0        |       |
| 75 | Sam Dawe                              | 0/0        |       |
| 76 | Caleb Etienne                         | 0/0        |       |
| 77 | lake Griffin                          | 0/0        |       |
|    |                                       |            | START |
| 79 | Kingsley Suamataia<br>Kaden Chidester | 1/1        |       |
| 80 | :                                     | 0/0        |       |
|    |                                       | 0/0        |       |
| 82 | Parker Kingston                       | 1/0        | XXX   |
| 83 | Isaac Rex                             | 1/1        | START |
| 84 | Austin Riggs                          | 1/0        |       |
| 85 | Anthony Olsen                         | 0/0        |       |
| 86 | Dom Henry                             | 0/0        |       |
| 87 | Ethan Erickson                        | 1/0        | XXX   |
| 88 | Devin Downing                         | 0/0        |       |
| 89 | Kade Moore                            | 0/0        |       |
| 90 | David Latu                            | 1/0        | CTART |
| 91 | Jackson Cravens                       | 1/1        | START |
| 92 | Tyler Batty                           | 1/1        | START |
| 93 | Blake Mangelson                       | 1/0        | XXX   |
| 94 | John Nelson                           | 1/0        | XXX   |
| 95 | Caden Haws                            | 1/0        | XXX   |
| 96 | Bruce Mitchell                        | 0/0        |       |
| 97 | Matthias Dunn                         | 0/0        |       |
| 98 | Wyatt Dawe                            | 0/0        |       |
| 99 | Mata'ava Ta'ase                       | 1/0<br>0/0 | XXX   |
| 99 | Joshua Singh                          | 0/0        |       |

