

# BYU FOOTBALL XXX

GAME 7 | BYU vs. TEXAS TECH | Saturday, Oct. 21 | 5:00 p.m. MT | Provo, UT | LaVell Edwards Stadium | FS1 | BYU Radio | www.BYUCougars.com

# **TEXAS TECH RED RAIDERS**

		Ü
TT	<b></b>	BYU
32.3	Scoring Offense	27.7
25.1	Scoring Defense	26.0
22.9	First Downs	17.0
179.3	Rushing Offense	67.5
146.9	Rushing Defense	149.8
230.7	Passing Offense	238.5
232.4	Passing Defense	248.2
410.0	Total Offense	306.0
379.3	Total Defense	398.0
25.9	Kickoff Return	22.9
18.4	Punt Return	3.2
49.1	Penalties (YPG)	40.2
43.3	Net Punting	42.7
26:56	Time of Possession	28:15
40.8	3rd Down %	30.3
68.2	4th Down %	50.0
15-92	Sacks-Yards	7-59
16-112	Sacks Allowed	9-67
83.9	Red Zone %	90.0
TEXAS TECH	HISTORICAL	BYU
1925	First Year of Football	1922
593	Wins	615
6	10-Win Seasons	18
40	Bowl Games	40
11	Conference Titles	23
0	National Titles	1
141	Weeks in AP Poll	279
0	Weeks at No. 1	4
12	Consensus All-Americans	14
0	Heisman Winners	1
100	NFL Draft Picks	152
166	INI L DIAIL FICKS	102

# **運THE BIG 12**

Entering its 28th year, the Big 12 is comprised of 14 institutions after welcoming BYU, UCF, Cincinnati and Houston on July 1, 2023. TCU and West Virginia were the first new additions since inception when they joined the league on July 1, 2012. Baylor, Iowa State, Kansas, Kansas State, Oklahoma, Oklahoma State, Texas and Texas Tech are legacy members.

# X GAME NOTES TWITTER

For a live feed of in-game notes follow @BYUGameNotes on X (Twitter) throughout gameday. Track milestones, news, notes and more.



# **GO DIGITAL**

This document is "interactive", featuring clickable links
throughout. BYU Football Game Notes iare
available in a digital format on the go, along
with additional gameday info by scanning the
QR code to the left.

# BROADCAST INFO

Kickoff 5 p.m. MT
TVFS1
Alex Faust (play-by-play), Petros Papadakis (analyst),
Radio BYUradio SiriusXM 143/BYURadio.org,
BYU Radio App/KSL 1160 AM/102.7 FM,
Greg Wrubell (play-by-play), Hans Olsen (analyst),
Mitchell Juergens (sideline)
Radio start 3:00 p.m. MT
Pregame show BYUtv, 3:00 p.m. MT

## **STORYLINES**



**THE SERIES.** BYU is 0-1 against Texas Tech with the only previous matchup coming in 1940, just before the Cougars didn't play from 42-45 during WWII. The Red Raiders edged BYU 21-20 in Lubbock.

**HOMECOMING WEEK.** It is Homecoming Week on BYU's campus. For a full list of the univesities' activities, visit homecoming.byu.edu. The Big 12 is also highlighting BYU's Homecoming as part of its Big 12 Homecoming Tour. On Thursday, Oct. 19, BYU and the Big 12 will host a Women's Empowerment Event at the Marriott Center. Later that evening, BYU's men's and women's basketball team host Midnight Madness to launch the season at 11:30 p.m. in the Marriott Center. Visit BYUCougars.com for more information on Homecoming events for BYU Athletics.

TEXAS TECH CONNECTIONS. Among Hall of Fame head coach LaVell Edwards impact in coaching was both Spike Dykes, Texas Tech head coach from 1986 to 1999 and his successor, Mike Leach (2000-09). Dykes came to regard Edwards among his best friends in the business. They died less than four months apart. The two coaches helped pioneer much of today's passing game in college football, LaVell and his wife Patti, along with Spike and his wife Sharon often vacationed together. Leach was a student at BYU from 1979 to 1983. Though he never played or coached for the Cougars, he was an avid student of the game and often was around Coach Edwards' program. Leach looked up to Edwards as a mentor. even sitting in on meetings and film sessions to learn the Xs and Os on BYU's passing attack from Edwards and his staff.

# **☆** TABLE OF CONTENTS

Martin Information	0
Media Information	2
Opponent Info	6 3
About the Program	3
Faith, Football & Missions	4 5
Big 12/Polls	5
Opponent Info	6
Roster/Pronunciation	7
Depth Chart	8
Scoring Drives/Superlatives	9
Stat Rankings/By the Numbers	10
Offensive Player Notes	11-14
Defensive Player Notes	15-18
Kalani Sitake	19
Coaching Staff	20
The Last Time	21-22
Box Scores	23-26
2023 Season Stats	27-50

# **BYU COUGARS**

4-2 OVERALL 1-2 BIG 12 (3-0 HOME, 1-2 AWAY, 0-0 NEUTRAL)

Head Coach		Sitake (8th vear)
Alma Mater	ME	BYU, 2000
Alma Mater		60-36
Sitake vs. Texas Tech .		First Meeting

# 2023 SCHEDULE (local times)

DATE	OPPONENT	TIME/RESULT	TV
9/2	Sam Houston	W 14-0	FS1

BYU shutout the Bearkats 14-0 in a season opener highlighed by Jakob Robinson and the defense. Robinson had two interceptions and Eddie Robinson grabbed another. Quarterback Kedon Slovis rushed for two touchdowns in his Cougar debut.

### 9/9 Southern Utah W 41-16 ESPN+

Kedon Slovis threw for 348 yards and four touchdowns along with running for another to lead a 41-16 win over Southern Utah. Tight end Isaac Rex had four receptions for 112 yards and a score in the victory.

### 9/16 at Arkansas W 38-31 ESPN2

Despite going down 14-0 in the first five minutes, BYU battled back to win 38-31 on the road at Arkansas. The Razorbacks scored the first 14, then BYU scored 21 straight, Arkansas came back with 17 consecutive and BYU closed it out with 17 in a row.

### 9/23 at Kansas L 27-38 ESPN

Too many mistakes doomed the Cougars in their Big 12 debut. BYU surrendered 21 points off of turnovers to the opportunistic Jayhawks. Despite outgaining Kansas, BYU came up short in a 38-27 loss to the home team.

### 9/29 Cincinnati W 35-27 ESPN

Trailing 10-7, Kedon Slovis sliced through the Cincinnati defense for a 3-play, 82-yard touchdown drive in 30 seconds to end the first half 14-10. BYU never trailed again and won 35-27 over the Bearcats to earn its first Big 12 victory.

### 10/14 at TCU L 44-11 ESPN

After a bye week, BYU suffered from some sluggishness and turnovers, losing to TCU 44-11 on the road. The Horned Frogs took to the air to beat up the Cougars, throwing for more than 400 vards and slowed the BYU offensive attack all game.

### 10/21 Texas Tech (Homecoming) 5 p.m. FS1

The Cougars' first Homecoming game of the Big 12 era will feature the visiting Texas Tech Red Raiders. BYU and Texas Tech have only met one time in football, way back in 1940. The Red Raiders won a close one 21-20.

### 10/28 at Texas 2:30 p.m. ABC/ESPN

Texas last go around in the Big 12 will put BYU, a recent foe back on its schedule. The Cougars have had the Longhorns number the last two meetings, thanks to Taysom Hill. Former BYU QB Steve Sarkisian leads Texas in its final Big 12 year.

### 11/4 at West Virginia TBA TBA

Its longest road trip of the year, BYU takes on West Virginia and Milan Puskar Field to start November. The Cougars and Mountaineers met previously at FedEx Field in Washington in 2016 where West Virginia held on for a 35-32 win.

### 11/11 Iowa State

TBA TBA

The Cougars return home to host lowa State. The two schools will match up for the first time in about a half century with BYU looking for its first win after a four-game series from 1968-1974

### 11/18 Oklahoma TBA TBA

Senior night will have a different feel in 2023 with Oklahoma coming to Provo for the first time ever. The Cougars own a 2-0 record against the Sooners, with the most recent win in 2009 at Dallas Cowboys Stadium.

### 11/25 at Oklahoma State TBA TBA

BYU will end the regular season after Thanksgiving by heading to Boone Pickens Stadium to face Oklahoma State. The Cougars played the Cowboys in BYU's first bowl game and again in 1976, dropping both contests to Oklahoma State.



### Assistant AD—Strategic Football Communications . . . . . . . Brett Pyne Email . . . . brett\_pyne@byu.edu Director of Football Media Relations (Interviews, Credentials) . Kenny Cox Email ...... kenny\_cox@byu.edu Sr. Assistant AD—Broadcast Relations (Sideline) . . . . . . Duff Tittle

ATHLETIC COMMUNICATIONS CONTACTS

Associate AD - Commuications and Medi	ia Strategy
(Athletic Director, Administration Request	
Email	ionathanmchride@hvu.edu
LaVell Edwards Stadium Press Box	901 422 2600
Website	
Twitter @BYUcougars, @BYUg	amenotes, @BYUCougarsPR
Facebook	facebook.com/byufootball
Address	SAB 331, Provo, UT 84602
2023 QUICK FA	ACTS
Address	
Elevation	4 553 feet
Enrollment	
Founded	
Owned	The Church of Jacus Christ of
Nickname	Latter-day Sairts
NICKNAME	Cougars
Mascot	
Colors	
Stadium	LaVell Edwards Stadium
Surface	
BYU President	Shane Reese (BYU, 1994)
Athletics Director	Tom Holmoe (BYU, 1983)
Head Coach	Kalani Sitake (BYU, 2000)
Seasons	8th year
Career Record	60-36 ( 625)
Record at BYU	
Assoc. HC/DC/S	lav Hill
OC/QB	Agron Poderiols
PGC/WR	Adı UII NÜÜETICK
PUU/WH	resi sitake
SP Teams/DE	
0L	Darrell Funk
TE	
RB	
DT	
LB	
CB	Jernaro Gilford
Defensive Set	
Offensive Set	
2023 Record	
2023 National Ranking/high	Not ranked/RV
2022 Record	8-5
Total Lettermen Ret./Lost	
Offensive Lettermen Ret./Lost	
Defensive Lettermen Ret./Lost	
Specialist Lettermen Ret./Lost	
Total Starters Ret./Lost	
Offensive Starters Ret./Lost	
Defensive Starters Ret./Lost	8/3
Kicker/Punter Starters Ret./Lost	1/1
National Championships	1 /109/\
Conference Championships	(1304)
Dowl Apparences	23 (last 2007)
Bowl Appearances	
Bowl Record	
Last Bowl Appearance	
Last Bowl Victory	
	24-23 vs. SMU
First Year of Football	
Total games played	1,079
All-time Record	615-438-26 (.582)
Total home games	
All-time Home Record	
Total games at Edwards Stadium	
Stadium Record	
Total road games	529
Total road gamesAll-time Road Record	529
Total road gamesAll-time Road Record Total neutral games	
Total road gamesAll-time Road Record	

Independent Record.......99-56 (.639)



### **BRETT PYNE**

Assistant AD—Stratenic Football Communications (Coach Sitake, Visiting Team) Office: (801) 422-4912 Cell: (801) 367-1631



### KENNY COX

Director of Football Media Relations & Communiccations (Interview Requests Credentials) Office: (801) 422-5202 Cell: (801) 420-7703 Email: kenny cox@byu.edu



### DUFF TITTLE

(Sideline) Office: (801) 422-4910 Cell: (801) 372-4401 Email: duff\_tittle@byu.edu @dufftittle

### MEDIA AVAILABILITY — SUBJECT TO CHANGE

### MON 10/16 12:00 p.m. MT Head coach Kalani Sitake and select players media

availability via Zoom Coordinators' Corner Show BYUtv.org, BYUtv App, BYUradio App, Big 12 Now on ESPN

### TUE 10/17 5:20 p.m. MT Defense Coaches and Players available after practice

6:30 p.m. MT BYU Football with Kalani Sitake BYUtv App, BYUtv.org, Big 12 Now on FSPN+

### **WED 10/18** THU 10/19 5:00 p.m. MT Offense Coaches and Players

available after práctice

FRI 10/20

### SAT 10/21 BYU vs. Texas Tecl LaVell Edwards Stadium

Head coach Kalani Sitake and selectplayers available at postgame press conference



View the 2023 BYU FOOTBALL ALMANAC

### WEEKLY GAME NOTES

Thank you for your coverage of BYU football for the 2023 season. These game notes have been designed to provide local, regional and national media with useful information about the BYU football program, specific to this week's game. Additional information on BYU's history and tradition, along with much more in-depth team information can be found at BYUCougars.com. Should you need additional information such as photographs, video or other inquiries, please contact a member of the BYU Athletic Communications staff.

### SOCIAL MEDIA

BYU AthleticsTwitter: @BYUcougars BYU Football Twitter: @BYUFootball

BYU Game Notes Twitter: @BYUgamenotes (Follow this account for the most up-to-date notes and milestones

during games)

BYU Athletic Communications: @BYUCougarsPR (Follow this account for news and press releases)

Instagram: BYUcougars, BYUfootball

Facebook: BYU Football

Head coach Kalani Sitake: @kalanifsitake Use the hashtags: #BYUFootball #GoCougs

### BYUCOUGARS.COM

Please visit byucougars.com for press releases, updated player and coach bios, statistics, game notes, press conference transcripts and schedules. In addition, the site features numerous video highlights, interviews and features posted daily. On game day, use BYUCougars.com/pressbox

Collegepressbox.com is the official media website for BYU football and all FBS schools. Users may access and download weekly game notes, quotes, statistics, media guides, headshots, logos and more for BYU and other FBS schools. Login information will be distributed to accredited media or you can apply for a password by sending an email to password@collegepressbox.com.

### LIVE RADIO AND STREAMING

Listen to Greg Wrubell, Hans Olsen and Mitchell Juergens as they present radio play-by-play on BYU Radio. Broadcasts can be heard via BYU Radio SiriusXM 143/KSL Newsradio 1160 AM/102.7 FM and network affiliates in Utah and Idaho. Live audio is also streamed at BYURadio.org and on the BYU Radio App.

### BYUTV PREGAME AND POSTGAME SHOWS

Watch the football pregame show Countdown to Kickoff two hours before every kickoff and after the game tune into BYU Football Postgame on BYUtv and byutv.org.

### MEDIA AVAILABILITY

If you have a specific interview request for the week's availability sessions for defense and offense send to Kenny Cox (kenny cox@byu.edu) no later than 24 hours before each media availability session. The requests help determine the interviews for the week in the general zoom or smaller group or individual Zoom depending on the requests and the player/coach availability.

### ATHLETIC STAFF INTERVIEWS

Interview requests for director of athletics Tom Holmoe or any other member of the athletic administration should be directed to associate director of athletics for communications Jon McBride at jonathanmcbride@byu.edu.

### POSTGAME MEDIA AVAILABILITY

After home games, postgame press conference will be conducted in person at LaVell Edwards Stadium. At the discretion of the visiting team, opponent interviews will be conducted in person in the visiting media room. Coach Sitake and select players will be available following the NCAA mandatory cooling off period. A direct video feed will also be sent to the press box from the BYU postgame press conference. A basic transcript of Sitake's comments from the postgame press conference will be provided with additional player quotes upon availability. For road games, BYU will conduct interviews in-person as directed by site host.


### POLICY REMINDERS

Other than during the recognized interview times indicated, interviews and information inquiries must be initiated and arranged through the Athletic Communications office prior to being conducted. Media members should not contact directly BYU players, coaches, support staff or other athletic department personnel for any reason. Some players may not be available depending on circumstances such as classes, exams or other obligations. We support and maintain the philosophy that reports submitted via blog, Twitter or any other form of social media or mass communication should maintain the same standards of professional conduct, judgment and ethics as would any reports broadcast or published by your organization under the scrutiny of standard professional editorial guidelines and principles. We request your cooperation in our efforts to maintain a professional environment.



### THIS IS COUGAR COUNTRY

- Entering 2023, the Cougars rank **No. 8 in total wins over the past 50 seasons**, winning 431 games. Only Ohio State, Oklahoma, Alabama, Georgia, Nebraska, Michigan and Penn State have won more. Over the past 11 seasons during BYU's run as an independent, the Cougars went 99-56, **ranking No. 18 in college football in total wins the last 11 years**.
- After attending its 40th bowl game last season, **BYU ranks No. 20 in bowl invitations.**
- The Cougars have also spent 266 weeks in the Associated Press Top 25, ranking No. 36 overall in college football.
- BYU boasts 23 total conference championships in its history, which ranks No. 15 in college football history.
- Players at BYU have won the Heisman Trophy, Maxwell Award, Doak Walker Award, Outland Trophy, Sammy Baugh and Davey O'Brien Awards.
- BYU has had 14 consensus All-Americans and touts seven College Football Hall of Fame members, including legendary head coach LaVell Edwards.
- BYU won the 1984 National Championship, one of just 42 schools to claim a title.



### REMEMBERING LAVELL EDWARDS

Legendary BYU head football coach LaVell Edwards passed away Dec. 29, 2016 at the age of 86 surrounded by his wife Patti and their family.

Edwards, a coaching icon in college football, led the Cougars for 29 seasons from 1972 to 2000. He amassed 257 victories, which ranks eighth in NCAA Division I history. In addition, Edwards led BYU to the 1984 National Championship and was inducted into the College Football Hall of Fame in 2004. Before Edwards, BYU had won just 173 games in over 49 seasons and had never been to a bowl game. Since Edwards, the Cougars have won 438 games and attended 40 bowl games.

Known for his stoic sideline demeanor and quick-witted humor, Edwards was once labeled by USA Today as a "national coaching treasure." Beloved not only in coaching circles and all of Cougar Nation, but especially by the many hundreds of players under his tutelage, including current head coach Kalani Sitake who was a fullback and team captain for the Cougars.

### POLYNESIAN PIPELINE

The Polynesian Islands have become a hotbed for recruiting in recent years, but BYU has been one of the pioneers in bringing these players from Tonga, Samoa, the Hawaiian Islands and all of Polynesia to the forefront of college football since the early 1950s. About 40 members of the current roster are of Polynesian descent.

Kalani Sitake was named BYU's 14th head coach on Dec. 19, 2015, becoming the first Tongan head football coach in the NCAA. His staff includes Polynesians Fesi Sitake Harvey Unga, Justin Ena, Jack Damuni, Al Pupunu and Vince Feula.

### FORMER PLAYERS ON STAFF

There are 17 former BYU football players on the football and athletic administration staff. Members of the staff were part of Cougar teams that won the 1980 "Miracle Bowl," the 1984 National Championship, 1996 Cotton Bowl along with many other accolades.

1904 National Gran	npionanip,	1990 CULLUII DUWI	along with many other accolates.
Tom Holmoe	DB	1978-82	Athletic Director
Kalani Sitake	RB/FB	1994, 97-00	Head Football Coach
Chad Lewis	TE	1993-96	Associate AD/Development
Lee Johnson	Р	1980-84	Assistant Development Director
Robbie Bosco	QB	1981-85	Varsity Club/Development
Fui Vakapuna	RB	2002-03, 06-08	Assistant to the AD
Aaron Roderick	WR	1996-98	Pass Game Coordinator/Quarterbacks
Jernaro Gilford	DB	1999-03	Cornerbacks
Justin Ena	LB	1997-01	Linebackers
Kelly Poppinga	LB	2006-07	Special Teams Coordinator/DE
Harvey Unga	RB	2006-09	Running backs
Jack Damuni	DB	1993-94	Director of Football Relations
Vince Feula	DL	2004-05	Director of Recruiting
Jan Jorgensen	DL	2005-2009	Football Analyst
Gavin Fowler	DB	2011, 14-18	Football Analyst
Coleby Clawson	LB	2008-09	Director of FB Athletic Performance
Terrance Motley	0L	2011	Director of FB Rehabilitation



### LAVELL EDWARDS STADIUM

LaVell Edwards Stadium with its 63,470-seat capacity is home to BYU football. Originally Cougar Stadium, it was built in 1964 and seated 30,000. It was expanded in 1982 to seat 65,000 permanent seats before official capacity became 63,470 after various refurbishments. It was renamed LaVell Edwards Stadium in 2000 at Coach Edwards' final home game of his career. Stadium record: 259-83 (.757) 2023: 3-0

### FAMILY AFFAIR

### FATHERS AND SONS

BYU has a family legacy unique to many other institutions. This year's squad features 12 players with fathers who also played football at BYU.

Raider Damuni, S	Jack Damuni
	S (1993-94)
Cade Fennegen, QB	Garth Fennegan
	DB (1990-93)
Brayden Keim, OL	Mike Keim
	OL (1987-90)
Marcus McKenzie, C	B Brian McKenzie
	RB (1996-97)
Hobbs Nyberg, WR	Brent Nyberg
	WR (1989-90)
Connor Pay, OL	Garry Pay,
	OL (1986, 89-92)
Bentley Redden, TE	Matt Redden
	DE (1989-92095)

# Isaac, Preston Rex, TE (1986, 89-92) Quenton Rice, DB Rodney Rice DB (1986-88) Chase Roberts, WR Kyle Roberts DB (1987, 90-93)

Peter Tuipulotu RB (1987-91)

Petey Tuipulotu, S

### **BROTHERS IN ARMS**

BYU also has five sets of brothers on the current roster

Daley	Michael and John Henry
<sub>i</sub> Moa	Aisea and Sione
Rehkow	Ryan and Landon
Rex	Isaac and Preston
Riggs	Austin and Dalton

### MARRIED PLAYERS

There are 31 members of the team that are married and 10 have children.

### **AVERAGE AGE**

Garry Pay, The average age of BYU's player is
OL (1986, 89-92) 21.7 years old entering the 2023
Matt Redden season. BYU's youngest player was 17
DE (1989-92095) during fall camp and turned 18 just beByron Rex fore the season started while its oldest
TE (1986, 89-92) will turn 27 during the season.

### HONORING SIONE VEIKOSO

BYU offensive lineman Sione Veikoso passed away Dec. 30, 2022 in a tragic construction accident in his hometown of Kailua., Hawai'i. Sione, a 6-foot-7, 305-pound offensive lineman, played in one game in 2022 as a redshirt freshman after transferring from Arizona State. He played in one game for the Sun Devils during a redshirt 2021 season. Sione, 22 years old, prepped at Kailua High School in Hawai'i, and later served a full-time mission for The Church of Jesus Christ of Latter-day Saints in Manaus, Brazil, from 2018-20. The team honors him for the 2023 season with a special "72" helmet sticker, a flag carried by a member of the team each game and with a "72" jersey graphic on the lower wall of the stands in the southeast corner of LaVell Edwards Stadium by the BYU tunnel to the locker room. The team will also keep his locker open, with his name and equipment in it for the 2023 season.

### **FAITH, FOOTBALL, MISSIONS - 4**

### THE CHURCH OF JESUS CHRIST OF LATTER-DAY SAINTS

The Church of Jesus Christ of Latter-day Saints is a worldwide faith of over 17 million members centered on the belief that everyone on earth is a son or daughter of a loving God and that His Son, Jesus Christ, saved the world from sin and death. Jesus Christ invites all of God's children to come unto, follow, and become more like Him. The Church has over 30,000 congregations in more than 160 countries and territories.

### RVII'S HISTORY

The establishment of the Brigham Young Academy in 1875 offered an academically stimulating and gospel-oriented education to 29 students. The one-acre school grounds presided over by Karl G. Maeser have since developed into nearly 600 acres and more than 300 buildings. Today, BYU provides an outstanding education in an atmosphere consistent with the standards and principles of its sponsor, The Church of Jesus Christ of Latter-day Saints. The University is widely recognized for its deep commitments to inspired religious values and rigorous intellectual learning.

### MISSINNS

Missionary service has been a staple within the BYU football program since its inception. Nearly half of all current BYU football players have served full-time, voluntary missions for The Church of Jesus Christ of Latter-day Saints. That is routinely the case. While those within the Church understand the details of what a mission entails, they can be foreign to those not of the faith.

The Church's missionary program is one of its most recognized characteristics. Latter-day Saint missionaries can be seen on the streets of hundreds of major cities in the world as well as in thousands of smaller communities. Missions last 18 months to two years. They are voluntary and self-funded. BYU student-athletes who chose to serve missions do so out of a love for Jesus Christ and a desire to serve others. Some BYU student-athletes elect to fulfill their missionary service after they graduate high school and defer their enrollment to BYU. Others take a break from studying and competing at BYU and perform their missionary service partway through their time as a student-athlete. Missionaries receive their assignment from Church headquarters and are sent to countries all throughout the world where governments allow the Church to operate. Missionaries do not request their area of assignment and do not know beforehand whether they will be required to learn a language. Due in part to the many international missionary service experiences among BYU students, more than 60 percent of the BYU student body speaks a second language.

- 65 players on the current roster served missions
- They served in 29 different countries
- They speak 16 different languages
- 54 players speak a language other than English

We request that those referring to missions use terms such as "serving a mission," "full-time mission," "two-year mission," "missionary service," "Latter-day Saint mission," and "a mission for The Church of Jesus Christ of Latter-day Saints." We request that those referring to missions do not refer to missions as "mission trips," "Mormon missions" or "LDS missions." More information about using the full name of The Church of Jesus Christ of Latter-day Saints in the Church's style guide.

### HONOR CODE

The Honor Code helps maintain this learning environment. Initiated by students in 1949, the Honor Code helps accomplish the mission to build disciples of Jesus Christ. As faculty, administration, staff, and students voluntarily commit to conduct their lives in accordance with the principles of the gospel of Jesus Christ, they strive to maintain the highest standards in their personal conduct regarding honor, integrity, morality, and consideration of others.



Wide receiver Koa Eldredge served in Milwaukee, Wisconsin, but served in a Hmong community learning the language and culture.



Running back Enoch Nawahine spent his service in Zambia (Africa) and learned to speak Chichewa.



Linebacker Ace Kaufusi served in San Jose, California, speaking English.



Linebacker Max Tooley went to the London, England mission but served among the Chinese, learning the language.

### Players on the 2023 team who have served missions

Chaz Ah You Rancho Cucamonga, California Talan Alfrey Uruguay - Spanish Madrid, Spain - Spanish Tyler Batty Pittsburgh, Pennsylvania Jacob Boren Ty Burke Neuquen, Argentina - Spanish Guatamala City - Spanish Ben Bywater John Henry Daley Brasilia, Brazil - Portuguese Montevideo, Uruguay - Spanish Michael Daley Oakland, California - Tongan Raider Damuni Sam Dawe Singapore and Malaysia - Malay and Chinese Birmingham, Alabama Wyatt Dawe Devin Downing Eugene, Oregon Matthias Dunn Cordoba, Argentina - Spanish Koa Eldridge Milwaukee, Wisconsin - Hmong Ethan Erickson Tokyo, Japan - Japanese Mason Fakahua Auckland New Zealand - Tongan Cade Fennegan Rosario, Argentina - Spanish Will Ferrin Vancouver, Canada Lucky Finau Birmingham, Alabama Montevideo, Uruguay - Spanish Isaiah Glasker Talmage Gunther Harare, Zimbabwe - Shona and Ndebele Durban, South Africa Jake Griffin Cole Hagen Washington, DC - Spanish Ammon Hannemann Roseville, California Caden Haws St. George, Utah Nukuluve Helu Fresno, California - Tongan Weston Jones San Diego, California - Spanish Ace Kaufusi San Jose, California Scotland and Ireland Bravden Keim Kasen Krebs Boston, Massachusetts - Portuguese San Jose, California David Latu Tyler Little Conception, Chile - Spanish Logan Lutui Auckland, New Zealand - Tongan Atunaisa Mahe Nuku'alofa, Tonga - Tongan Sonny Makasini Nuku'alofa, Tonga - Tongan Marcus McKenzie Little Rock, Arkansas Bruce Mitchell Seattle, Washington Sione Moa Kingston, Jamaica - Patwa Nuku'alofa, Tonga - Tongan Simi Moala Kade Moore Phnom Penh, Cambodia - Cambodian **Enoch Nawahine** Lusaka, Zambia - Chichewa Washington, DC Connor Pay Ray Paulo Atlanta, Georgia Morgan Pyper Milan, Italy - Italian Bentley Redden Tokyo, Japan - Japanese Landon Rehkow Las Vegas, Nevada Ryan Rehkow London, England Isaac Rex Samoa - Samoan Preston Rex Osorno, Chile - Spanish Austin Riggs Zimbabwe - Ndeble, Xhosa and Shona Nuku'alofa, Tonga - Tongan Dalton Riggs Chase Roberts Calgary, Canada - Tagalog Quezon City, Phillippines - Tagalog Hinckley Ropati **Bodie Schoonover** Cape Town, South Africa Nuuletau Sellesin Houston, Texas - Spanish Ethan Slade Santiago, Chile - Spanish Justen Smith Buenos Aires, Argentina - Spanish Mata'ava Ta'ase Tokyo, Japan - Japanese Malae Tanuvasa Reno. Nevada Max Tooley London, England - Cantonese Petey Tuipulotu San José, Costa Rica - Spanish Maceio, Brazil - Portuguese Tanner Wall Crew Wakely Dallas, Texas Ben Ward Cordoba, Argentina - Spanish

### Coaches who have served missions

Kalani Sitake Oakland, California
Jay Hill Puerto Rico - Spanish
Aaron Roderick Bogata, Colombia - Spanish
Fesi Sitake Riverside, California
Kelly Popinga Ecuador - Spanish
Sione Po'uha Pittsburgh, Pennsylvania
Steve Clark Lima, Peru - Spanish



	BIG 12 STANDINGS											
TEAM BIG 12 PCT. HOME AWAY NEUTRAL STREAK OVERALL PCT. HOME AWAY NEUTRAL S											STREAK	
Oklahoma	3-0	1.000	1-0	1-0	1-0	W3	6-0	1.000	3-0	2-0	1-0	W6
Iowa State	3-1	.750	2-0	1-1	0-0	W2	4-3	.571	3-1	1-2	0-0	W2
Texas	2-1	.667	1-0	1-0	0-1	L1	5-1	.833	3-0	2-0	0-1	L1
Oklahoma State	2-1	.667	2-0	0-1	0-0	W2	4-2	.667	3-1	1-1	0-0	W2
Kansas State	2-1	.667	1-0	1-1	0-0	W1	4-2	.667	3-0	1-2	0-0	W1
West Virginia	2-1	.667	1-0	1-1	0-0	L1	4-2	.667	3-0	1-2	0-0	L1
Kansas	2-2	.500	2-0	0-2	0-0	L1	5-2	.714	4-0	1-2	0-0	L1
TCU	2-2	.500	1-1	1-1	0-0	W1	4-3	.571	3-2	1-1	0-0	W1
Texas Tech	2-2	.500	1-1	1-1	0-0	L1	3-4	.429	2-2	1-2	0-0	L1
BYU	1-2	.333	1-0	0-2	0-0	L1	4-2	.667	3-0	1-2	0-0	L1
Houston	1-2	.333	1-1	0-1	0-0	W1	3-3	.500	3-1	0-2	0-0	W1
Baylor	1-2	.333	0-2	1-0	0-0	L1	2-4	.333	1-4	1-0	0-0	L1
UCF	0-3	.000	0-1	0-2	0-0	L3	3-3	.500	2-1	1-2	0-0	L3
Cincinnati	0-3	.000	0-2	0-1	0-0	L3	2-4	.333	1-3	1-1	0-0	L4

### FIRST YEAR IN THE BIG 12 CONFERENCE

BYU embarks on its inaugural season as a member of the Big 12 Conference after 12 years as an independent program. The Cougars finished the Independence Era with a record of 99-56. The 99 wins tied for No. 18 in college football over those 11 seasons. The Cougars enter the league, along with newcomers Cincinnati, Houston and UCF, looking to make an immediate competitive impact. BYU has faced every member of the current Big 12 makeup, with an all-time record of 24-23 against members of the conference (entering 2023).

### **BIG 12 BIOGRAPHY**

The Big 12 enters its 28th year as one of the nation's premier athletic conferences under the direction of Commissioner Brett Yormark. In his brief time at the helm, Yormark has elevated the Conference to new heights, placing an emphasis on marketing, brand building and storytelling that has resonated across the college athletics landscape. The Big 12 is comprised of 14 institutions after welcoming BYU, UCF, Cincinnati and Houston on July 1, 2023. TCU and West Virginia were the first new additions since inception when they joined the league on July 1, 2012. Baylor, Iowa State, Kansas, Kansas State, Oklahoma, Oklahoma State, Texas and Texas Tech are legacy members. In 2024, the Big 12 will add Utah, Colorado, Arizona and Arizona State as Texas and Oklahoma will depart for the SEC, giving the Big 12 a total of 16 member institutions for the 2024 season.

The 2022-23 academic year saw the Conference reach new frontiers with TCU becoming the first league school to reach the College Football Playoff National Championship game. Texas captured the NCAA Women's Volleyball title as well as the Women's Outdoor Track & Field national championship. Oklahoma earned its second straight NCAA Women's Gymnastics trophy and was crowned Women's College World Series champions for the third consecutive season. NCAA Championship runner-up finishes were notched by Oklahoma State Men's Cross Country, Texas Women's Swimming & Diving and UT Women's Indoor Track & Field. NCAA individual titles were collected by 23 student-athletes. The Big 12 tied its own record as the only league to place 70 percent of men's basketball teams in the NCAA Championship and 80 percent of football squads in bowl games in the same academic year, also accomplishing the feat in 2017-18.

BIG 12 COMPOSITE SCHEDULE														
	9/02	9/09	9/16	9/23	9/30	10/07	10/14	10/21	10/28	11/04	11/11	11/18	11/25	12/02
昼	*	뱅	*	~	The state of the s	T	BYE	<u> </u>	STATE OF	H	<b>*</b>	TCU	*	
<b>3</b>	SH			<b>%</b>	<b>Č</b>	BYE	TCU	T	~	*	STATE	<b>@</b>	<u>A</u>	
U.	(Thurs)	•	V	R.	퇀	<b>\$</b>	BYE	Ð	*	<u>Ë</u>	<u> </u>	Ŧ	ų,	DR I
<u><b>Ë</b></u>	<u>EKU</u>	Patt	M	Q	(Fri)	BYE	STATE	퇀	<u>Æ</u>	Up	Ч	*	\$	PEPPER BIG
H	*	R	TCU	SH	Ŧ	BYE	(Thurs)	*	7	퇀	Ë	<u> </u>	U.	PER B
STATE		<b>7</b> 26		<u> </u>	Ð	TCU	<u>Č</u>	BYE	昼	\$	€	*	7	
	(Thurs)	I	EVADA	•	*	U.	<u>Æ</u>	BYE	Q	STATE	Ŧ	<b>*</b>	Ë	12 FOOTBALL
C	SELO	T	<b>®</b>	Te <sub>F</sub>	BYE	(Fri)	Ŧ	TCU	Ч	*	퇀	\$	STATE	ОТВА
Q	*	- A.	Tulsa	<u>Ë</u>	STATE	(Dalias)	BYE	U.	<b>\$</b>	<u>Æ</u>	*	₩	TCU	רר כו
	6	*	<b>@</b>	STATE OF THE PERSON NAMED IN	BYE	(71)	\$	*	<u>É</u>	Ð	U.	H	•	НАМІ
TCU	P	·N	ų,	þ	<b>&gt;&gt;</b>	87.00	•	(C	BYE	Tr (Thurs)	~	啣	<b>Q</b>	CHAMPIONSHIP
*	R	<b>(3</b> )	*	野	\$	(Collas)	BYE	Ч	•	<b>*</b>	TCU		T	HIP
T	**	0	<b>T</b>	*	¥	野	<b>R</b>	€	BYE	TCU (Thurs)	\$	Up.	(PH)	
*		p	Patt	T	TCU	BYE	TH.	<u> </u>	The state of the s	•	Ð	<u>Ĉ</u>	퇀	

RK	TEAM	1	REC	PTS	TREND
1	G	Georgia (43)	7-0	1541	-
2	M	Michigan (16)	7-0	1492	
3	<b>O</b>	Ohio State (1)	6-0	1393	
4	0	Florida State (1)	6-0	1388	
5	W	Washington (2)	6-0	1355	12
6	Q	Oklahoma	6-0	1277	<b>↓1</b>
7	<b>(2)</b>	Penn State	6-0	1253	↓1
8	~	Texas	5-1	1098	11
9	O	Oregon	5-1	1034	↓1
10	<b>(E)</b>	North Carolina	6-0	1011	12
11	A	Alabama	6-1	987	15
12		Oregon State	6-1	834	13
13	06 700	Ole Miss	5-1	825	-
14	屻	Utah	5-1	695	12
15	弹	Notre Dame	6-2	664	16
16	I	Duke	5-1	593	1
17	T	Tennessee	5-1	557	12
18	S	USC	6-1	530	<b>√8</b>
19	LSU	LSU	5-2	493	13
20		Missouri	6-1	365	NR
21		Louisville	6-1	309	<b>↓</b> 7
22	AF	Air Force	6-0	245	NR
23	of	Tulane	5-1	137	NR
24	-	lowa	6-1	125	NR
25	Uela	UCLA	4-2	122	47

### Complete Rankings

Others receiving votes: James Madison 70, Clemson 35, Florida 12, Washington State 11, Fresno State 6, Liberty 5, Wyoming 4, Kentucky 4, Kansas 2, Miami 1, West Virginia 1, Oklahoma State 1

Dropped from rankings: Washington State 19, Kansas 23, Kentucky 24, Miami 25

### AFCA Coaches Poll

RK	TEAN	1	REC	PTS	TREND
1	G	Georgia (58)	7-0	1590	-
2	M	Michigan (4)	7-0	1516	-
3	pi Gr	Ohio State (1)	6-0	1429	-
4	0	Florida State	6-0	1390	-
5	W	Washington	6-0	1325	1
6	•	Penn State	6-0	1302	√1
7	Q	Oklahoma (1)	6-0	1260	-
8	~	Texas	5-1	1078	13
	A	Alabama	6-1	1078	12
10	<b>E</b>	North Carolina	6-0	1038	12
11	O	Oregon	5-1	989	√3
12	OL MEAN	Ole Miss	5-1	849	1
13		Oregon State	6-1	809	1
14	W	Utah	5-1	704	12
15	T	Tennessee	5-1	663	12
16	S	USC	6-1	606	47
17	I	Duke	5-1	590	11
18	₩	Notre Dame	6-2	572	1 ↑3
19	LSU	LSU	5-2	482	1
20		Missouri	6-1	368	15
21	•	Louisville	6-1	309	46
22	AF	Air Force	6-0	196	NR
23	60	lowa	6-1	192	NR
24	<b>A</b>	Tulane	5-1	112	NR
25	Ucla	UCLA	4-2	70	<b>√</b> 3

### Complete Rankings

Others receiving votes: James Madison 67, Clemson 54, Florida 29, Fresno State 21, Washington State 20, Arizona 13, Wyoming 12, Miamil 12, Oklahoma State 12, Maryland 11, Kentucky 9, Liberty 5, Kansas State 5, UNLV 4, Texas A&M 4, West Virginia 3, Kansas 1, Memphis 1

Dropped from rankings: Washington State 19, Kentucky 23, Kansas 24



# TEXAS TECH RED RAIDERS

### **GENERAL INFO**

University Established: 1923

Enrollment: 40,666

Home: Jones AT&T Stadium (60,454) | Lubbock, Texas

2022 Season: 8-5 (5-4) With a victory over Ole Miss in the Taxact Texas Bowl, the Red Raiders finished 2022 with four straight wins and eight total for the first time since 2013. The season also included marquee wins over No. 25 Houston and No. 22 Texas.

Conference Championships: 11 National Championships: none Bowl Game Appearances: 40 All-Time Record: 593-479-32 (.552)

### **COACHING STAFF**

Head Coach: Joey McGuire

Second season at Texas Tech (2022-present)

Associate Head Coach/Special Teams Coordinator/Running Backs: Kenny Perry

Defensive Coordinator: Tim DeRuyter

Offensive Coordinator/Quarterbacks: Zach Kittley

Assistant Head Coach/Passing Game Coordinator/Wide Receivers: Justin Johnson

Outside Linebacker: C.J. Ah You Inside Linebackers: Josh Bookbinder

Tight Ends: Josh Cochran Defensive Line: Zarnell Fitch Offensive Line: Stephen Hamby

Passing Game Coordinator/Secondary: Marcel Yates

### **BYU-TEXAS TECH SERIES**

• 2023 marks the second all-time meeting between the Cougars and Red Raiders with the last coming in a 21-20 win for Texas Tech on Oct. 18, 1940 in Lubbock.

### Did you know?

Texas Tech Outside Linebackers Coach C.J. Ah You began his playing career at BYU before transferring to Snow College (Ephraim, Utah) and then Oklahoma (2005-06). C.J.'s brother Jasen is BYU's Assistant Athletic Director for Football Academics, and his nephew is BYU linebacker Chaz Ah You.

# Saturday, Oct. 21 | FS1 LaVell Edwards Stadium (63,470) | Provo, UT

Statistic	National Co	Value	
Statistic	Rank	Rank	value
3rd Down Conversion Pct (130 ranked)	64	9	0.408
3rd Down Conversion Pct Defense (130 ranked)	87	10	0.410
4th Down Conversion Pct (130 ranked)	26	4	0.682
4th Down Conversion Pct Defense (130 ranked)	48	5	0.438
Blocked Kicks (27 ranked)	6	2	2
Blocked Kicks Allowed (130 ranked)	70	5	
Blocked Punts (6 ranked)	6	2	
Blocked Punts Allowed (128 ranked)	1	1	(
Completion Percentage (130 ranked)	86	10	0.58
Defensive TDs (28 ranked)	28	3	
Fewest Penalties (129 ranked)	44	9	34
Fewest Penalties Per Game (130 ranked)	31	5	4.86
Fewest Penalty Yards (130 ranked)	69	12	344
Fewest Penalty Yards Per Game (130 ranked)	53	9	49.14
First Downs Defense (130 ranked)	110	13	147
First Downs Offense (130 ranked)	15	3	160
Fumbles Lost (130 ranked)	21	5	2
Fumbles Recovered (113 ranked)	66	3	
Kickoff Return Defense (130 ranked)	36	4	17.1
Kickoff Returns (130 ranked)	11	2	25.94
Net Punting (130 ranked)	26	6	41.30
Passes Had Intercepted (128 ranked)	116	13	9
Passes Intercepted (127 ranked)	66	9	
Passing Offense (130 ranked)	72	12	230.7
Passing Yards Allowed (130 ranked)	79	8	232.4
Passing Yards per Completion (130 ranked)	110	13	10.7
Punt Return Defense (130 ranked)	84	12	9.20
Punt Returns (130 ranked)	8	2	18.4
Red Zone Defense (128 ranked)	95	11	0.88
Red Zone Offense (130 ranked)	69	7	0.839
Rushing Defense (130 ranked)	74	9	146.
Rushing Offense (130 ranked)	43	8	179.
Sacks Allowed (130 ranked)	83	11	2.29
Scoring Defense (130 ranked)	64	9	25.
Scoring Offense (130 ranked)	41	7	32.
Tackles for Loss Allowed (130 ranked)	13	1	3.8
Team Passing Efficiency (130 ranked)	96	12	124.60
Team Passing Efficiency Defense (130 ranked)	58	8	129.20
Team Sacks (129 ranked)	72	10	2.14
Team Tackles for Loss (130 ranked)	54	7	6.0
Time of Possession (130 ranked)	120	14	26:56
Total Defense (130 ranked)	69	8	379.3
Total Offense (130 ranked)	58	9	410.
Turnover Margin (130 ranked) Turnovers Gained (130 ranked)	96 77	11	-0.43
Turnovers Lost (129 ranked)	89	13	1
Winning Percentage (130 ranked)	87	12	0.429

### **TEXAS TECH 2023 SCHEDULE**

Date	Opponent	Result/Location
Sept. 2	at Wyoming	Laramie, Wyo.
Sept. 9	vs. Oregon	Lubbock, Texas
Sept. 16	vs. Tarleton	Lubbock, Texas
Sept. 23	at West Virginia	Morgantown, W.V.
Sept. 30	vs. Houston	Lubbock, Texas
Oct. 7	at Baylor	Waco, Texas
Oct. 14	vs. Kansas State	Lubbock, Texas
Oct. 21	at BYU	Provo, Utah
Nov. 2	vs. TCU	Lubbock, Texas
Nov. 11	at Kansas	Lawrence, Ks.
Nov. 18	vs. UCF	Lubbock, Texas
Nov. 24	at Texas	Austin, Texas

	•								
	MERICAL ROSTER	Dan	# 3	NAME Ah You, Chaz	POS.	<b>нт.</b> 6-2	<b>WT.</b> 220	YR. R-Sr.	HOMETOWN/LAST SCHOOL Saratoga Springs, UT/Westlake HS
0	. Name Epps, Kody	Pos. WR	25	Alfrey, Talan	S	6-2	205	R-So.	Auburn, WA / Auburn Mountainview HS
0	Robinson, Jakob Harper, Micah	CB S	35 13	Allen, Zion Bagnah, Isaiah	CB DE	6-1 6-4	160 235	R-Fr. R-Jr.	Stockton, CA / Manteca HS Lethbridge, Can. / Boise State
1 2	Hill, Keanu Bywater, Ben	WR LB	19 92	Bamba, Mory Batty, Tyler	CB DE	6-3 6-5	185 270	R-Jr. Jr.	Menomonee Falls, WI / Tyler JC Payson, UT / Payson HS
2	Roberts, Chase Ah You, Chaz	WR LB	15 20	Billoups, Nick Boren, Jacob	QB CB	6-1 5-9	200 175	R-So. Sr.	Menomonee Falls, WI / Tyler JC Payson, UT / Payson HS San Clemente, CA / San Clemente HS Salt Lake City, UT / Highland HS Alex City, UT / Highland HS
2 3 4 4 5 7	Robbins, Aidan	RB	19	Bowers, Jackson	TE	6-5	245	Fr.	Mesa, AZ / Mountainview HS
4	Christensen, Caleb Davis, Miles	CB RB	32 18	Burke, Ty Burton, Ryder	S QB	6-1 6-2	180 205	Fr. Fr.	Mesa, AZ / Mountainview HS Syracuse, UT / Syracuse HS Springville, UT / Springville HS Salt Lake City, UT / Olympus HS Salt Lake City, UT / Olympus HS Sichfield, UT / Sky View HS Chandler, AZ / Chandler HS Provo, UT / Bloise State Alpine, UT / Lone Peak HS Provo, UT / Timpview HS Stockton, CA / St. Mary's HS Las Vegas, NV / Las Vegas HS Spanish Fork, UT / Spanish Fork HS Pleasant Grove, UT / Southern Utah Salt Lake City, UT / East HS American Fork, UT / American Fork HS Carson, OA / Cerrilos College
5	Heckard, Eddie Lassiter, Darius	CB WR	2 79	Bywater, Ben Chidester, Kaden	LB OL	6-3 6-8	235 300	R-Jr. Fr.	Salt Lake City, UT / Olympus HS Richfield, UT / Richfield HS
7	Garrett, Kamden Ropati, Hinckley	CB RB	4 49	Christensen, Caleb Coleman, Nason	CB TE	5-10 6-2	183 225	Jr. Fr.	Smithfield, UT / Sky View HS Chandler A7 / Chandler HS
10	Slovis, Kedon Vongphachanh, AJ	QB LB	91 46	Cravens, Jackson	DT DE	6-2 6-5	305 230	R-Sr. Fr.	Provo, UT / Boise State
11	Fennegan, Cade	QB	45	Daley, John Henry Daley, Michael	DE	6-2	235	R-So.	Alpine, UT / Lone Peak HS
11 12	Taggart, Harrison Moore, Malik	LB S	33 43	Damuni, Raider Danielson, Naseri	S LB	6-1 6-0	210 205	Fr. Fr.	Stockton, CA / St. Mary's HS
12 13	Retzlaff, Jake Bagnah, Isaiah	QB DE	4 75	Davis, Miles Dawe, Sam	RB OL	6-0 6-3	215 305	R-So. R-Fr.	Las Vegas, NV / Las Vegas HS Spanish Fork, UT /Spanish Fork HS
13 15	Phillips, Jojo Billoups, Nick	WR QB	98 31	Dawe, Sam Dawe, Wyatt Doe, Kevin	DT WR	6-0 6-3	295 190	So. Fr.	Pleasant Grove, UT / Southern Utah
15 16	Ebunoha, Chika Glasker, Isaiah	S LB	88 29	Downing, Devin	WR	6-1 6-0	190 173	Fr.	American Fork, UT / American Fork HS
16 17	Hagen, Cole Marion, Keelan	QB WR	97	Dunlap, Jayden Dunn, Matthias	CB K	6-0	200	Jr. Fr.	Heber City, UT/ Wasatch HS
18	Burton, Ryder	QB	15 56	Ebunoha, Chika Eichorn, Jake	S OL	6-0 6-5	185 295	R-Fr. R-So.	Allientant For, 07 7 Allientant For Ris Carson, CA / Cerritos College Heber City, UT/ Wasatch HS Tucson, AZ / Marana HS Beaver, UT/ Weber State Honolulu, HI / Punahou HS
18 19	Kaufusi, Ace Bamba, Mory	LB CB	80	Eldredge, Koa Epps, Kody	WR WR	5-11 5-11	195 187	Fr. R-So.	LOS ANGEIES, CA / IVIATER DEL HS
19 20	Bowers, Jackson Boren, Jacob	TE CB	87 54	Erickson, Ethan Esera, Siale	TE LB	6-5 6-3	235 245	R-So. Fr.	Laie, HI / Kahuku HS Provo, UT / Timpview HS
20 21	Smith, Deion Flowers, Dylan	RB CB	76	Etienne, Caleb	0L	6-8	330	R-Jr.	New Orleans, LA / Oklahoma State Cedar City, UT / Cedar City HS
21 22 22	Nawahine, Enoch Fakahua, Mason	RB TE	22 68	Fakahua, Mason Falaniko, Peter	TE OL	6-2 6-3	240 315	Jr. R-Fr.	St. George, UT / Pine View HS
22	Hannemann, Ammon	LB	11 44	Fennegan, Cade Ferrin, Will	QB K	6-2 6-3	190 175	R-So. R-So.	St. George, UT / Pine View HS Dallas, TX / Woodrow Wilson HS Kaysville, UT / Boise State Sandy, UT / Alta HS
23 24 25	Nyberg, Hobbs Rehkow, Ryan	WR P/K	49 65	Finau, Lucky Fitzgerald, lan	LB OL	5-11 6-6	225 305	Fr. R-Sr.	Sandy, UT / Alta HS Hawthorn Woods II / Missouri State
25	Alfrey, Talan Slade, Ethan	S S	21 7	Flowers, Dylan Garrett, Kamden	CB CB	5-11 5-11	180 185	R-So.	Sandy, UT / Alta HS Hawthorn Woods, IL / Missouri State Playa Del Ray, CA / Southern Utah Las Vegas, NV / Weber State South Jordan, UT/Bingham HS Mesa, AZ / Red Mountain HS Highland, UT / Lone Peak HS Draper, UT / Corner Canyron HS St. George, UT / Skyline HS Highland, UT / Lone Peak HS Chandler, AY / Basha HS
27 27	Martin, LJ Rex, Preston	RB S	16	Glasker, Isaiah	LB	6-5	220	Sr. R-Fr.	South Jordan, UT/Bingham HS
28 29	Wall, Tanner Dunlap, Jayden	S S CB	77 36	Griffin, Jake Gunther, Talmage Hagen, Cole	OL WR	6-5 5-11	285 190	Fr. R-Jr.	Mesa, AZ / Red Mountain HS Highland, UT / Lone Peak HS
29	Hill, Jake	WR	16 30	Hagen, Cole Hall, Miles	QB LB	6-1 6-1	185 205	Fr. Fr.	Draper, UT / Corner Canyon HS St. George, UT / Skyline HS
30 30	Hall, Miles Helu, Nukuluve	LB RB	22	Hannemann, Ammon	LB S	6-2 5-10	218 192	R-Jr. R-So.	Highland, UT / Lone Peak HS
30 31 31	Rice, Quenton Doe, Kevin	CB WR	95	Harper, Micah Haws, Caden	DT	6-2	310	R-Jr.	Little Bock AB / Pulaski Academy
31	Tooley, Max McKenzie, Marcus	LB CB	5 30	Heckard, Eddie Helu, Nukuluve	CB RB	5-10 6-1	190 215	R-Sr. Fr.	Las Vegas, NV / Weber State Tooele, UT / Tooele HS
32	Burke, Ty Damuni, Raider	S S	86 29	Henry, Dom Hill, Jake	WR WR	5-11 6-2	175 190	R-Fr. Fr.	St. Augustine, FL / Nease HS St. George, UT / Snow Canyon HS Euless, TX / Trinity HS
33 34 35	Kaufusi, Maika Allen, Zion	LB CB	1 53	Hill, Keanu Jackson, Fisher	WR LB	6-4 6-5	215 230	R-Jr. Jr.	Euless, TX / Trinity HS South Jordan LIT / Herriman HS
35	Redden, Bentley	TE	36 73	Johnson, Evan	CB OL	6-0 6-5	175 285	R-Fr. Fr.	South Jordan, UT / Herriman HS South Jordan, UT / Herriman HS Monterey, CA / Stevenson HS Romeo, MI / Romeo HS Honolulu, HI / Punahou HS Kahuku, HI / Kahuku HS Cathonyaed Haighba, UT / Alba HS
36 36	Gunther, Talmage Johnson, Evan	WR CB	37	Jones, Weston Kapisi, Jordan	K	6-0	190	Fr.	Honoldy, NIT / Honor HS
37	Kapisi, Jordan Tanuvasa, Malae	K S S	18 34	Kaufusi, Ace Kaufusi, Maika	LB LB	6-4 6-3	218 215	Fr. Fr.	COLLOTIWOOD REIGHTS, OT / ALLA ITS
38 39	Wakley, Crew Rehkow, Landon	S P/K	64 82	Keim, Brayden Kingston, Parker	OL WR	6-9 5-11	310 180	R-Jr. R-Fr.	Sandy, UT / Alta HS Layton, UT / Roy HS
41 42	Moa, Sione	LB TE	50 61	Krebs, Kason Lapuaho, Weylin	LB OL	6-0 6-4	210 305	R-Fr. So.	Layton, UT / Roy HS Sunset Beach, HI / Southern Utah South Jordan, UT / Utah State Chandler, AZ / Eastern Michigan Bountiful, UT / Snow College Gridley, CA / Gridley HS / Butte College West Valley City, UT / West Portal
42	Paulo, Ray Tuipulotu, Petey Danielson, Naseri	S LB	5 90	Lassiter, Darius Latu, David	WR DT	6-3 6-4	210 300	R-Sr. So.	Chandler, AZ / Eastern Michigan
44	Ferrin, Will	K	60	Little, Tyler	0L	6-6	295	R-So.	Gridley, CA / Gridley HS/ Butte College
45 46	Daley, Michael Daley, John Henry	DE DE	59 62	Lutui, Logan Mahe, Atunaisa	DE DT	6-2 6-1	250 315	R-Jr. R-Sr.	West Jordan, UT / West Jordan HS
47 48	Riggs, Dalton Schoonover, Bodie	LS DE TE	54 51	Maile, Paul Makasini, Sonny	OL OL	6-2 6-3	300 320	R-Sr. R-Fr.	Provo IIT /Timpview HS
49 49	Coleman, Nason Finau, Lucky	TE LB	93 17	Mangelson, Blake	DE WR	6-5 6-0	260 200	Jr. R-So.	Nephi, UT / Juab HS Atlanta, GA / Uconn El Paso, TX / Canutillo HS
50 51	Krebs, Kason Makasini, Sonny	LB OL	27 32	Marion, Keelan Martin, LJ McKenzie, Marcus	RB CB	6-2 5-11	205 172	Fr. Fr.	El Paso, TX / Canutillo HS St. George, LIT / Pine View HS
52 53	Ward, Ben Jackson, Fisher	ÖL LB	96 58	Mitchell, Bruce Moa, Aisea	DT DE	6-4 6-2	300 245	So. R-Fr.	St. George, UT / Pine View HS Kamas, UT/South Summit HS North Ogden, UT/Weber HS
54 54	Esera, Siale Maile, Paul	LB OL	41	Moa, Sione	LB	6-1	230	R-Sn	North Ogden, UT/Weber HS North Ogden, UT/Weber HS Inglewood, CA / Utah Lehi, UT / Lehi HS
55 56	Paulo, Joseph	0L	69 89	Moa, Sione Moala, Simi Moore, Kade	OL WR	6-7 5-11	310 185	R-Sr. R-So. R-Sr.	Lehi, UT / Lehi HS
56 58	Eichorn, Jake Sellesin, Nuuletau	OL DE	12 21	Moore, Malik Nawahine, Enoch	S RB	6-0 5-11	195 210	R-Sr. R-So.	San Diego, CA / Point Loma HS Kahuku, HI / Utah State Salem, UT / Salem Hills HS Dixie, UT / Dixie HS
59	Moa, Aisea Lutui, Logan	DE DE	94	Nelson, John Nyberg, Hobbs Olsen, Anthony	DT WR	6-4 5-10	280 195	Jr. Jr.	Salem, UT / Salem Hills HS Dixie, UT / Dixie HS
60 61	Little, Tyler Lapuaho, Weylin	OL OL	85 74	Olsen, Anthony Ostler Trevin	TE OL	6-4 6-4	235 310	R-Fr. R-Fr.	Salt Lake City, UT / Olympus HS  Rountiful LIT / Rountiful HS
62 64	Mahe, Atunaísa Keim, Brayden	DT OL	55 42	Ostler, Trevin Paulo, Joseph Paulo, Ray Pay, Connor	OL TE	6-8	330 255	Jr. R-Jr.	San Mateo, CA / College of San Mateo Pago Pago, Samoa / Allan Hancoock College Highland, Ul / Lone Peak HS Lancaster, CA / Sierra Canyon HS San Clemente, CA / San Clemente HS Veradale, WA / Central Valley HS Spokane, WA / Central Valley HS Corona, CA / Riverside City College San Clemente, CA / San Clemente HS San Clemente, CA / San Clemente HS San Clemente, CA / San Clemente HS Las Vegas, NV / Faith Lutheran HS Eagle, ID / Eagle HS Louisville, KY / UNILV Highland, UT / American Fork HS Orem, UT / Orem HS / Utals State Downey, CA / Cerritos College
65 68	Fitzgerald, lan Falaniko, Peter	OL OL	70	Pay, Connor	OL	6-5	305	Jr.	Highland, UT / Lone Peak HS
69	Moala, Simi	0L	13 35	Phillips, Jojo Redden, Bentley	WR TE	6-5 6-5	195 225	Fr. Fr.	San Clemente, CA / San Clemente HS
70 73 74	Pay, Connor Jones, Weston	OL OL	39 24	Rehkow, Landon Rehkow, Ryan Retzlaff, Jake	P/K P/K	6-1 6-5	178 235	Fr. Jr.	Veradale, WA / Central Valley HS Spokane, WA / Central Valley HS
75	Ostler, Trevin Dawe, Sam	OL OL	12 83	Retzlaff, Jake Rex, Isaac	QB TE	6-1 6-6	205 255	Jr. R-Jr.	Corona, CA / Riverside City College
76 77 78	Etienne, Caleb Griffin, Jake	OL OL	27 30	Rex, Preston Rice, Quenton	S CB	6-0 6-1	193 195	R-Fr. R-So.	San Clemente, CA / San Clemente HS
78 79	Suamataia, Kingsley Chidester, Kaden	OL OL	84	Riggs, Austin Riggs, Dalton	LS	6-4	230	Jr.	Eagle, ID / Eagle HS
80 82	Eldredge, Koa Kingston, Parker	WR WR	47 3	Robbins, Aidan	LS RB	6-3 6-3	225 240	R-Fr. R-Jr.	Louisville, KY / UNLV
83 84	Rex, Isaac	TE LS	2 0	Roberts, Chase Robinson, Jakob	WR CB	6-4 5-11	205 170	R-So. Jr.	Highland, UT / American Fork HS Orem, UT / Orem HS / Utah State
85	Riggs, Austin Olsen, Anthony	TE	7 48	Ropati, Hinckley Schoonover, Bodie	RB DE	5-9 6-3	215 250	Sr.	Downey, CA / Cerritos College
86 87	Henry, Dom Erickson, Ethan	WR TE	56 90	Sellesin Nuuletau	DE DT	6-1 6-0	247 275	R-So. R-So. R-So. R-Sr. R-Sr.	American Fork, UT / American Fork HS Woods Cross, UT / Weber State
88 89	Downing, Devin Moore, Kade	WR WR	26	Slade, Ethan	S	6-0	190	R-So.	Orem, UT / Orem HS
90 91	Latu, David Cravens, Jackson	DT DT	10 20	Singh, Joshua Slade, Ethan Slovis, Kedon Smith, Deion	QB RB	6-3 6-0	215 200	R-Sr. R-Sr.	woods choss, oil / weber state Orem, UT / Orem HS Orem, UT / Orem HS Scottsdale, AZ / USC/Pittsburgh Houston, TX / Colorado Orem, UT/Orem HS
92 93	Batty, Tyler Mangelson, Blake	DE DE	78 99	Suamataia, Kingsley Ta'ase, Mata'ava	OL TE	6-6 6-3	325 255	Jr.	Orem, UT/Orem HS Mesa, AZ / Southern Utah
94	Nelson, John	DT	11 37	Taggart, Harrison Tanuvasa, Malae	LB S	6-1 6-0	235 180	R-Fr. Fr	Draper, UT / Oregon Highland, UT / Skyridge High School
95 96	Haws, Caden Mitchell, Bruce	DT DT	31 42	Tooley, Max	LB	6-2 6-3	225 197	R-Sr.	Bountiful, UT / Bountiful HS
97 98	Dunn, Matthias Dawe, Wyatt	K DT	10	Tuipulotu, Petey Vongphachanh, AJ	S LB	6-3	235	R-Fr. R-Sr.	Orlen, Orlotein III S Mesa, AZ / Southern Utah Draper, UT / Oregon Highland, UT / Skyridge High School Bountiful, UT / Bountiful HS Fort Mill, SC / Nation Ford HS Passo, WA / Utah State
99 99	Singh, Joshua Ta'ase, Mata'ava	DT TE	38 28	Wakley, Crew Wall, Tanner Ward, Ben	S S	6-0 6-1	200 200	R-Sr. R-So. R-So.	Arlington, VA / Yorktown HS
			52	Ward, Ben	0L	6-4	290	R-Jr.	Washington D.C./ Dallastown HS



Chaz Ah You Awe-You
Talan Alfrey Tal-an AL-free
Isaiah Bagnah BAN-Yah
Mory Bamba More-ee BOM-bah
Nick Billoups Bill-ups
Daley Day-lee

Raider Damuni Dah-M00-nee
Chika Ebunoha Chee-kah Eb-oo-no-hah
Jake Eichorn Eye-corn

Siale Esera See-all-ay Es-air-uh
Caleb Etienne Ee-tee-en
Mason Fakahua Peter Falaniko Cade Fennegan
Lucky Finau Fee-now

Ammon Hannemann
Nukuluve Helu
Ace Kaufusi
Maika Kaufusi
Amm-un Hann-uh-man
Noo-koo-loo-vay Hell-oo
Kah-foo-see
Maika Kaufusi
Kah-foo-see

Brayden Keim Kime (Like Dime with a K)
Weylin Lapuaho Way-lin Lah-poo-ah-ho
David Latu Lah-too

Logan Lutui Loo-TOO-ee
Atunaisa Mahe AH-too-Nye-suh
Ma-hay

Sonny Makasini Mah-kah-see-nee Blake Mangelson Keelan Marion Keelan Marry-an Aisea Moa EYE-say-uh Mo-uh Simi Moala See-mee Mo-all-uh

Malik Moore Mah-leek

Enoch Nawahine Ee-nock Nah-wah-hee-nay Hobbs Nyberg Ny (like eye)-berg

Paulo Powl-oo
Morgan Pyper Piper
Ryan Rehkow Ree-co
Jake Retzlaff Retz-Loff
Aidan Robbins A-Den
Hincklon Popeti

Hinckley Ropati ROH-pah-tee Bodie Schoonover Skoo-nover

Nuuletau Sellesin Noo-oo-leh-tau Sell-eh-sin

Joshua Singh Sing

Kedon SlovisKEE-den SLOH-visKingsley SuamataiaSoo-uh-mah-tah-ee-uhMalae TanuvasaMah-lie Tah-noo-vah-suhMata'ava Ta'aseMah-TAH-vah Tah-sayPetey TuipulotuTOO-ee-Poo-loh-tooAJ VongphachanVong-pa-chonCrew WakleyWake-lee

Kalani Sitake kah-lah-nee see-tah-kay
Fesi Sitake FES-ee see-tah-kay

Justin Ena EN-Uh
Jernaro Gilford Jer-nar-oh
Sione Po'uha See-oh-nay Po-00-ha

Harvey Unga Oong-ah

### **CAPTAINS**

BYU will feature eight captains for the 2023 season designated by a "C" on the jersey. Quarterback Kedon Slovis, offensive linemen Connor Pay and Kingsley Suamataia, tight end Isaac Rex, linebackers Ben Bywater and AJ Vongphachanh, defensive end Tyler Batty and cornerback Eddie Heckard were all voted captains by their teammates.

In addition to the eight captains, there will be 10 co-captains, including wideouts Kody Epps, Keanu Hill and Chase Roberts, offensive lineman Paul Maile, running back Aidan Robbins, defensive tackle Atunaisa Mahe, linebacker Max Tooley, safety Malik Moore, cornerback Jakob Robinson and punter Ryan Rehkow



		OFFE	NSE					DEFENS	E		
QB	10 12 11	Kedon Slovis Jake Retzlaff Cade Fennegan	6-3 6-1 6-2	215 205 190	R-Sr. Jr. R-So.	SE	92 93 48	Tyler Batty Blake Mangelson Bodie Schoonover	6-5 6-5 6-3	270 260 250	Jr. Jr. R-Fr.
RB -or-	27 3 20	LJ Martin Aidan Robbins Deion Smith	6-2 6-3 6-0	205 240 200	Fr. R-Jr. R-Sr.	<b>N</b> -or-	62 95 99	Atunaisa Mahe Caden Haws Joshua Singh	6-1 6-2 6-0	315 310 275	R-Sr. R-Jr. R-So.
-or- <b>WR</b> -or- -or-	4 5 0 82	Miles Davis  Darius Lassiter  Kody Epps  Parker Kingston	6-0 6-3 5-11 5-11	215 200 187 180	R-So. R-Sr. R-So. R-Fr.	T	91 94 90	Jackson Cravens John Nelson David Latu	6-2 6-4 6-4	305 280 300	R-Sr. Jr. So.
<b>WR</b> -or-	2 13	Chase Roberts Jojo Phillips	6-4 6-5	205 210	R-So. Fr.	<b>OE</b> -or-	13 46 59	Isaiah Bagnah John Henry Daley Logan Lutui	6-4 6-5 6-2	235 230 250	R-Jr. Fr. R-Jr.
<b>WR</b> -or-	1 17	Keanu Hill Keelan Marion	6-4 6-0	215 200	R-Jr. R-So.	SAM -or-	10 41 53	AJ Vongphachanh Sione Moa Fisher Jackson	6-3 6-1 6-5	235 230 230	R-Sr. R-So. Jr.
TE	83 99 19	Isaac Rex Mata'ava Ta'ase Jackson Bowers	6-6 6-3 6-5	255 255 240	R-Jr. Jr. Fr.	MACK	<b>(</b> 11 54 18	Harrison Taggart Siale Esera Ace Kaufusi	6-1 6-3 6-4	235 245 218	R-Fr. Fr. Fr.
FB	22 42	Mason Fakahua Ray Paulo	6-2 6-3	240 255	Jr. R-Jr.	ROVE		Max Tooley Ammon Hanneman	6-2	225 218	R-Sr. R-Jr.
LT	78 69	Kingsley Suamataia Simi Moala	6-6 6-7	325 310	R-So. R-Sr.		3	Chaz Ah You	6-2	220	R-Sr.
LG	54 65	Paul Maile Ian Fitzgerald	6-2 6-6	300 305	R-Sr R-Sr.	SS	26 33	Ethan Slade Raider Damuni	6-0 6-1	190 210	R-So. Fr.
C	70 54	Connor Pay Paul Maile	6-5 6-2	305 300	Jr. R-Sr	<b>FS</b> -or-	38 27 12 15	Crew Wakley Preston Rex Malik Moore Chika Ebunoha	6-0 6-0 6-0 6-0	200 193 195 185	R-So. R-Fr. R-Sr. R-Fr.
RG	61 76	Weylin Lapuaho Caleb Etienne	6-4 6-8	305 330	So. R-Jr.	СВ	7	Kamden Garrett Caleb Christensen	5-11 5-10	185 183	Sr. Jr.
RT	64 69	Brayden Keim Simi Moala	6-9 6-7	310 310	R-Jr. R-Sr.	СВ	0 36	Jakob Robinson Evan Johnson	5-11 6-0	170 175	Jr. R-Fr.
						СВ	5 19 32	Eddie Heckard Mory Bamba Marcus McKenzie	5-10 6-3 5-11	190 185 172	R-Sr. R-Jr. Fr.
					SPECIAL	ISTS					
P	24 39	Ryan Rehkow Landon Rehkow	6-5 6-1	235 178	Jr. Fr.	Н	24 39	Ryan Rehkow 6- Landon Rehkow 6-			Ir. Fr.
KO	44 97	Will Ferrin Matthias Dunn	6-3 6-0	175 200	R-So Fr.	LS	84 47	Austin Riggs 6-Dalton Riggs 6-			Ir. R-Fr.
PK	44 97	Will Ferrin Matthias Dunn	6-3 6-0	175 200	R-So Fr.	RET	23 82 36 17	Parker Kingston 5- Talmage Gunther 5-	11 1 11 1	80 F 90 F	Ir. R-Fr. R-Jr. R-So.

### **SCORING DRIVES & SUPERLATIVES - 9**

<b>W</b>
----------

0-0

0-0

0-0

1-0

0-0

0-0

0-0

1-0

0-0

0-0

0-0

0-0

1-0

1-0

1-0

0-1

0-1

1-0









MOST PLAYS IN A SCORING DRIVE: 13 (Kansas)
MOST YARDS IN SCORING DRIVE: 85 (Southern Utah)
MOST TIME ELAPSED IN A SCORING DRIVE: 5:34 (Kansas)
FEWEST PLAYS IN A SCORING DRIVE: 1 (Southern Utah, Arkansas)

FEWEST YARDS IN SCORING DRIVE: 20 (Arkansas)

LEAST TIME ELAPSED IN SCORING DRIVE: 0:09 (Southern Utah)

Scoring by quarter	1st	2nd	3rd	4th	OT	Total
BYU	41	53	37	35	0	166
Opponents	45	37	48	26	0	156

### **2023 BYU SUPERLATIVES** Overall record 4-2 Current streak Lost 1 Home record 3-0 Current home streak Won 4 Road record 1-2 Current road streak Lost 2 Neutral record 0-0 Won 1 Current neutral streak Day games 1-2 Lost 2 Current day streak Night games 3-0 Current night streak Won 6 Thursday games 0-0 Current Thursday streak Won 1 Friday games 1-0 Current Friday streak Won 1 BYU wins toss 1-1 BYU loses toss 3-1 BYU scores first 2-0 Opp. scores first 2-2 BYU leads after 1Q 3-0 BYU trails after 1Q 0-2 Tied after 1Q 1-0 BYU leads at half 3-1 BYU trails at half 1-1 Tied at the half 0-0 BYU leads after 3Q 3-0 BYU trails after 3Q 0-2 Tied after 3Q 1-0 OT Games 0-0 BYU has more yards 2-1 Opp. has more yards 2-1 Yards even 0-0 BYU has more turnovers 0-1 Opp. has more turnovers 4-0 Turnovers are equal 0-1 Record in August 0-0 Streak Record in September 4-1 Streak Won 1 Record in October 0-1 Streak Lost 5 Record in November 0-0 Streak Won 8 Vs. top-25 teams 0-0 Streak Lost 1 Vs. non-ranked teams 4-2 Streak Lost 1 On ESPN 1-2 On ESPN2 1-0

On ESPNU

On ESPN3

On ESPN+

On ABC

On NBC

On FOX

On FS1

On FS2

On BYUtv

On CBS Sports

On SEC Network

Royal Jersey/White Pants/Royal Helmet

Navy Jersey/Navy pants/Navy Helmet

White Jersey/Royal Pants/Royal Helmet

White Jersey/White Pants/White Helmet

White Jersey/Royal Pants/Whit Helmet

Royal Jersey/Royal Pants/Royal Helmet

On ESPNWS

Statistic  3rd Down Conversion Pct (130 ranked) 3rd Down Conversion Pct Defense (130 ranked) 4th Down Conversion Pct Defense (130 ranked) 4th Down Conversion Pct Defense (130 ranked) 4th Down Conversion Pct Defense (130 ranked) 5locked Kicks (27 ranked) 5locked Kicks (27 ranked) 6locked Punts (6 ranked) 6locked Punts Allowed (128 ranked) 6locked Punts Allowed (128 ranked) 6unpletion Percentage (130 ranked)	Rank 124 94 64 4 27 1 66 1 99 28 25 34 17 21 63 122 43	Rank 14 11 8 1 7 1 2 1 12 3 4 6 2 3 8 14 9	0.304 0.420 0.500 0.250 1 00 0.572 1 30 5.000 241 40.17
Ath Down Conversion Pct Defense (130 ranked) Ath Down Conversion Pct (130 ranked) Ath Down Conversion Pct Defense (130 ranked) Ath Down Conversion Pct Defense (130 ranked) Allocked Kicks (27 ranked) Allocked Kicks (27 ranked) Allocked Punts (6 ranked) Allocked Punts (10 ranked) Allocked Punts Allowed (128 ranked) Completion Percentage (130 ranked) Defensive TDs (28 ranked) Fewest Penalties (129 ranked) Fewest Penalties (129 ranked) Fewest Penalty Yards (130 ranked) Fewest Penalty Yards Per Game (130 ranked) First Downs Defense (130 ranked) First Downs Offense (130 ranked) Fumbles Lost (130 ranked) Fumbles Recovered (113 ranked) Fumbles Recovered (113 ranked)	94 64 4 27 1 6 1 99 28 25 34 17 21 63 122 43	11 8 1 7 1 2 1 12 3 3 4 6 2 3 8	0.420 0.500 0.250 1 0 0.572 1 30 5.000 241 40.17
Ath Down Conversion Pct (130 ranked) Ath Down Conversion Pct Defense (130 ranked) Ath Down Conversion Pct Defense (130 ranked) Blocked Kicks (27 ranked) Blocked Funts (6 ranked) Blocked Punts (6 ranked) Blocked Punts Allowed (128 ranked) Completion Percentage (130 ranked) Defensive TDs (28 ranked) Fewest Penalties (129 ranked) Fewest Penalties (129 ranked) Fewest Penalty Yards (130 ranked) Fewest Penalty Yards Per Game (130 ranked) First Downs Defense (130 ranked) First Downs Offense (130 ranked) Fumbles Lost (130 ranked) Fumbles Recovered (113 ranked)	64 4 27 1 6 1 99 28 25 34 17 21 63 122 43	8 1 1 7 7 1 2 1 1 1 2 3 3 4 4 6 6 2 3 3 8 1 1 4	0.500 0.250 1 0.572 1 30 5.00 241 40.17
Ath Down Conversion Pct Defense (130 ranked)  Blocked Kicks (27 ranked)  Blocked Kicks Allowed (130 ranked)  Blocked Punts (6 ranked)  Blocked Punts (6 ranked)  Completion Percentage (130 ranked)  Defensive TDs (28 ranked)  Fewest Penalties (129 ranked)  Fewest Penalties (129 ranked)  Fewest Penalty Yards (130 ranked)  Fewest Penalty Yards Per Game (130 ranked)  First Downs Defense (130 ranked)  First Downs Offense (130 ranked)  Fumbles Lost (130 ranked)  Fumbles Recovered (113 ranked)	4 27 1 6 1 99 28 25 34 17 21 63 122 43	1 7 7 1 2 1 1 1 2 3 3 4 4 6 2 2 3 3 8 1 1 4	0.250 1 0.572 1 30 5.00 241 40.17
Blocked Kicks (27 ranked) Blocked Kicks Allowed (130 ranked) Blocked Punts (6 ranked) Blocked Punts Allowed (128 ranked) Completion Percentage (130 ranked) Defensive TDs (28 ranked) Fewest Penalties (129 ranked) Fewest Penalties (129 ranked) Fewest Penalty Yards (130 ranked) Fewest Penalty Yards (130 ranked) Fewest Penalty Yards Per Game (130 ranked) First Downs Defense (130 ranked) First Downs Offense (130 ranked) Fumbles Lost (130 ranked) Fumbles Recovered (113 ranked)	27 1 6 1 99 28 25 34 17 21 63 122 43	7 1 2 1 12 3 4 6 2 3 8	0.572 30 5.00 244 40.17
Blocked Kicks Allowed (130 ranked) Blocked Punts (6 ranked) Blocked Punts (6 ranked) Blocked Punts Allowed (128 ranked) Completion Percentage (130 ranked) Defensive TDs (28 ranked) Fewest Penalties (129 ranked) Fewest Penalties (129 ranked) Fewest Penalty Yards (130 ranked) Fewest Penalty Yards Per Game (130 ranked) First Downs Defense (130 ranked) First Downs Offense (130 ranked) Fumbles Lost (130 ranked) Fumbles Recovered (113 ranked)	1 6 1 99 28 25 34 17 21 63 122 43	1 2 1 12 3 4 6 2 3 8	30 5.00 24 40.17
Blocked Punts (6 ranked) Blocked Punts Allowed (128 ranked) Completion Percentage (130 ranked) Defensive TDs (28 ranked) Fewest Penalties (129 ranked) Fewest Penalties Per Game (130 ranked) Fewest Penalty Yards (130 ranked) Fewest Penalty Yards Per Game (130 ranked) Fewest Penalty Yards Per Game (130 ranked) First Downs Defense (130 ranked) First Downs Offense (130 ranked) Fumbles Lost (130 ranked) Fumbles Recovered (113 ranked)	6 1 99 28 25 34 17 21 63 122 43	2 1 12 3 4 6 2 3 8 14	30 5.00 24 40.17
Blocked Punts (6 ranked) Blocked Punts Allowed (128 ranked) Completion Percentage (130 ranked) Defensive TDs (28 ranked) Fewest Penalties (129 ranked) Fewest Penalties Per Game (130 ranked) Fewest Penalty Yards (130 ranked) Fewest Penalty Yards Per Game (130 ranked) Fewest Penalty Yards Per Game (130 ranked) First Downs Defense (130 ranked) First Downs Offense (130 ranked) Fumbles Lost (130 ranked) Fumbles Recovered (113 ranked)	1 99 28 25 34 17 21 63 122 43	2 1 12 3 4 6 2 3 8 14	30 5.00 24 40.17
Blocked Punts Allowed (128 ranked) Completion Percentage (130 ranked) Defensive TDs (28 ranked) Fewest Penalties (129 ranked) Fewest Penalties Per Game (130 ranked) Fewest Penalty Yards (130 ranked) Fewest Penalty Yards Per Game (130 ranked) First Downs Defense (130 ranked) First Downs Offense (130 ranked) Fumbles Lost (130 ranked) Fumbles Recovered (113 ranked)	1 99 28 25 34 17 21 63 122 43	1 12 3 4 6 2 3 8 14	30 5.00 24 40.17
Completion Percentage (130 ranked) Defensive TDs (28 ranked) Fewest Penalties (129 ranked) Fewest Penalties Per Game (130 ranked) Fewest Penalty Yards (130 ranked) Fewest Penalty Yards Per Game (130 ranked) First Downs Defense (130 ranked) First Downs Offense (130 ranked) Fumbles Lost (130 ranked) Fumbles Recovered (113 ranked)	28 25 34 17 21 63 122 43	12 3 4 6 2 3 8 14	0.572 30 5.00 242 40.17 126
Defensive TDs (28 ranked)  Fewest Penalties (129 ranked)  Fewest Penalties Per Game (130 ranked)  Fewest Penalty Yards (130 ranked)  First Downs Defense (130 ranked)  First Downs Offense (130 ranked)  Fumbles Lost (130 ranked)  Fumbles Recovered (113 ranked)	25 34 17 21 63 122 43	3 4 6 2 3 8 14	5.00 24° 40.17 126
Fewest Penalties Per Game (130 ranked) Fewest Penalty Yards (130 ranked) Fewest Penalty Yards Per Game (130 ranked) First Downs Defense (130 ranked) First Downs Offense (130 ranked) Fumbles Lost (130 ranked) Fumbles Recovered (113 ranked)	34 17 21 63 122 43	6 2 3 8 14	5.00 241 40.17 126
Fewest Penalty Yards (130 ranked) Fewest Penalty Yards Per Game (130 ranked) First Downs Defense (130 ranked) First Downs Offense (130 ranked) Fumbles Lost (130 ranked) Fumbles Recovered (113 ranked)	17 21 63 122 43	2 3 8 14	241 40.17 126
Fewest Penalty Yards (130 ranked) Fewest Penalty Yards Per Game (130 ranked) First Downs Defense (130 ranked) First Downs Offense (130 ranked) Fumbles Lost (130 ranked) Fumbles Recovered (113 ranked)	17 21 63 122 43	2 3 8 14	241 40.17 126
Fewest Penalty Yards Per Game (130 ranked) First Downs Defense (130 ranked) First Downs Offense (130 ranked) Fumbles Lost (130 ranked) Fumbles Recovered (113 ranked)	21 63 122 43	3 8 14	40.17 126
First Downs Defense (130 ranked) First Downs Offense (130 ranked) Fumbles Lost (130 ranked) Fumbles Recovered (113 ranked)	63 122 43	8 14	126
First Downs Offense (130 ranked) Fumbles Lost (130 ranked) Fumbles Recovered (113 ranked)	122 43	14	
Fumbles Lost (130 ranked)  Fumbles Recovered (113 ranked)	43		
Fumbles Recovered (113 ranked)		9	102
	00		3
	00	3	
	58	7	19.00
Kickoff Returns (130 ranked)	36	7	22.92
Net Punting (130 ranked)	11	3	43.00
Passes Had Intercepted (128 ranked)	29	6	4
Passes Intercepted (127 ranked)	17	3	8
Passing Offense (130 ranked)	62	10	238.5
Passing Yards Allowed (130 ranked)	97	11	248.2
Passing Yards per Completion (130 ranked)	61	7	12.44
Punt Return Defense (130 ranked)	68	11	7.67
Punt Returns (130 ranked)	115	14	3.20
Red Zone Defense (128 ranked)	63	8	0.833
Red Zone Offense (130 ranked)	29	3	0.900
Rushing Defense (130 ranked)	80	10	149.8
Rushing Offense (130 ranked)	129	14	67.5
Sacks Allowed (130 ranked)	33	6	1.50
Scoring Defense (130 ranked)	69	10	26.0
Scoring Offense (130 ranked)	75	10	27.7
Tackles for Loss Allowed (130 ranked)	76	12	6.00
Team Passing Efficiency (130 ranked)	79	11	131.10
Team Passing Efficiency Defense (130 ranked)	66	9	130.87
Team Sacks (129 ranked)	122	14	1.17
Team Tackles for Loss (130 ranked)	125	14	3.8
Time of Possession (130 ranked)	107	12	28:15
Total Defense (130 ranked)	96	13	398.0
Total Offense (130 ranked)	121	14	306.0
Turnover Margin (130 ranked) Turnovers Gained (130 ranked)	24 32	3	0.67
F	25		
Turnovers Lost (129 ranked) Ninning Percentage (130 ranked)	35 40	6	0.667

Statistic	Player	National	Conference Rank	Value
All Purpose (200 ranked)		Rank	Rank	Marie Control
Blocked Kicks (1 ranked)				
Combined Kick Returns (200 ranked)	Parker Kingston	74	10	164
***************************************	Keelan Marion	109	17	119
Completion Percentage (111 ranked)	Kedon Slovis	94		0.568
Completions Per Game (100 ranked)	Kedon Slovis	47		18.83
Field Goal Percentage (110 ranked)	Will Ferrin	81	11	0.667
Field Goals Per Game (127 ranked)	Will Ferrin	105	13	0.67
Forced Fumbles (85 ranked)				
Fumbles Recovered (36 ranked)	Tyler Batty Marcus McKenzie Austin Riggs	36 36 36	2	1 1 1
Interceptions Per Game (134 ranked)	Jakob Robinson	11	2	0.5
interceptions Fer Game (134 ranked)	Eddie Heckard Kamden Garrett	46 134	9	0.3
Violent Datum TDa /2 marks d\	Kaniden Garrett	134	24	0.2
Kickoff Return TDs (2 ranked)				
Kickoff Returns (54 ranked)				
Passes Defended (22 ranked)	Kadas Clavia	00	40	100 4
Passing Efficiency (111 ranked)	Kedon Slovis	82		128.1
Passing TDs (123 ranked)	Kedon Slovis	58		10
Passing Yards (130 ranked)	Kedon Slovis	55		1,392
Passing Yards Per Game (130 ranked)	Kedon Slovis	45		232.0
Passing Yards per Completion (111 ranked)	Kedon Slovis	52	-	12.32
Points Responsible For (196 ranked)	Kedon Slovis	53		80
Points Responsible For Per Game (195 ranked)	Kedon Slovis	47	8	13.3
Punt Return TDs (2 ranked)				
Punt Returns (53 ranked)	Hobbs Nyberg	47	8	3.6
Punting (74 ranked)	Ryan Rehkow	6		48.1
Receiving TDs (177 ranked)	Darius Lassiter Chase Roberts	94 94		3
Receiving Yards (198 ranked)	Chase Roberts	68	100	421
Receiving Yards Per Game (199 ranked)	Chase Roberts	61	5	70.2
	Isaac Rex	185	25	45.8
Receptions Per Game (196 ranked)	Chase Roberts	79		4.5
Rush Yards Per Carry (139 ranked)	LJ Martin	111	12	4.01
Rushing TDs (129 ranked)	LJ Martin	73	3.7	4
	Kedon Slovis	129	7.7	3
Rushing Yards (198 ranked)	LJ Martin	111	13	345
Rushing Yards Per Game (199 ranked) Sacks (138 ranked)	LJ Martin Tyler Batty	103		57.5 0.58
Scoring (184 ranked)	Will Ferrin LJ Martin	172 184		5.3 5.0
Solo Tackles (23 ranked)				
Tackles For Loss (29 ranked)				
Total Interceptions (43 ranked)	Jakob Robinson Eddie Heckard	12 43		3 2
Total Offense (199 ranked)	Kedon Slovis	68	8	225.0
Total Points Scored (139 ranked)				
Total Tackles (485 ranked)	Max Tooley AJ Vongphachanh Ethan Slade Jakob Robinson Tyler Batty	90 143 264 316 429	16 28 34	7.3 6.5 5.5 5.2 4.7
Total Touchdowns (139 ranked)	LJ Martin	81		5
Yards per Pass Attempt (111 ranked)	Kedon Slovis	78		6.99
Yards per Reception (199 ranked)	Chase Roberts	92		15.59
	Isaac Rex	128		14.47

# BYU BY THE NUMBERS

- BYU has lost seven turnovers this year, ranking No. 35 overall. The Cougars have finished the season in the top 30 for fewest turnovers allowed each of the past three seasons.
- Thirteen different players have caught at least one pass in a game this season, with 10 of them having multiple receptions. Seven different players have a receiving touchdown.
- 300 Kedon Slovis threw for 357 yards at Kansas, his second 300-yard game as a Cougar and 15th in his college career. He had 2 at Pittsburgh and 11 at USC. He set the USC single-game record with 515 against UCLA in 2019.
- The Cougars are 18 of 20 on scoring opportunities inside the red zone, ranking No. 29 at a 90 percent success rate. BYU has scored touchdowns on 14 of 20 trips inside the red zone, ranking No. 30 with a 70.0 percent TD rate in the red zone.

200+ BYU'S Tooley

BYU's original starting LBs this year all have more than 200 career tackles. Senior Max Tooley has 263, Utah State transfer senior AJ Vongphachanh has 262, and redshirt junior Ben Bywater has 247. Bywater, missed last 2 games with injury, has led BYU in tackles each of the past two seasons. 2023: Tooley, 44, Vongphachanh, 39, Bywater 32.

- 17 BYU ranks No. 17 with 8 interceptions this year. CB Jakob Robinson ranks No. 12 with three picks (two picks in the season opener vs. Sam Houston and 42-yard pick-6 vs. Cincinnati). After Robinson (3), CB Eddie Heckard has two, including one-hander at TCU, and CB Kamden Garrett, LB Max Tooley and freshman LB Siale Esera each have one.
- In last home game vs. Cincinnati, Max Tooley had career-high 16 tackles, Harrison Taggart career-best 10, & AJ Vongphachanh, 10, Last time BYU had 3 double-digit tacklers was in 2013 (Uani Unga 17, Spencer Hadley 12, Alani Fua 12 in 37-20 win vs. Boise State)
  - Punter Ryan Rehkow has booted half (17) of his 34 punts this year more than 50 yards and has had 12 kicks downed inside the 20-yard line. Gunner Marcus McKenzie has played a significant role in downing returners on Rehkow's long punts. His speed has already helped him quickly take down punt returners at the 6-yard line and 2-yard line on punts of 65 and 64 yards this year.



				OFFEN	SIVE P	LAYER	NOTA	BLES (	BY POSITION/ALPHABETICAL ORDER)
Ql	JARTERBACK				Career GP	Career GS	2023 GP	2023 GS	Notes
15	Billoups, Nick	6-1	200	R-So.	-	-	-	-	Transfer from Utah and a scout team quarterback for two seasons
11	Fennegan, Cade	6-2	190	R-So.	4	-	1	-	Transfer from Boise State after 2020 season, played against BYU in 2020
12	Retzlaff, Jake	6-1	205	Jr.	25	25	-	-	No. 1 rated JC quarterback in 2023 class, threw for 4,596 yards and 44 TDs in 2022
10	Slovis, Kedon	6-3	215	R-Sr.	44	43	6	6	Has thrown for 11,365 yards and has 78 passing TDs in collegiate career
Rl	JNNING BACK								
4	Davis, Miles	6-0	215	R-So.	16	-	2	-	Posted a season high 10 carries for 47 yards at TCU
27	Martin, LJ	6-2	205	Fr.	6	4	6	4	Has 4 rushing TDs and 1 receiving TD this year as a true freshman
3	Robbins, Aidan	6-3	240	R-Jr.	25	13	2	2	Led UNLV with 209 carries for 1,011 yards and 9 TDs in 2022
20	Smith, Deion	6-0	200	R-Sr.	39	5	5	-	Led Colorado in rushing in 2022 with 393 yards and two touchdowns
W	IDE RECEIVERS							'	
0	Epps, Kody	5-11	187	R-So.	16	4	2	-	39 catches, 459 yards and 6 TDs in 2022, Freshman All-America honorable mention
36	Gunther, Talmage	5-11	190	R-Jr.	43	-	6	-	Mostly a special teamer, has 3 career KR and 8 career PR
1	Hill, Keanu	6-4	215	R-Jr.	42	16	5	5	Led BYU with 7 touchdowns last year, posted 36 receptions, 572 yards
82	Kingston, Parker	5-11	180	R-Fr.	7	-	6	-	Threw a 37-yard TD pass and caught a 20-yard TD against Arkansas
5	Lassiter, Darius	6-3	205	R-Sr.	19	6	6	6	Tied for the team lead with 3 receiving TDs this season
17	Marion, Keelan	6-0	200	R-So.	23	13	6	1	Leads the Cougars with 16.0 yards per reception; has 2 rushing TDs
23	Nyberg, Hobbs	5-11	195	Jr.	41	-	6	-	Averaged 12.8 yards per punt last season and 22.8 yards per kick return
13	Phillips, Jojo	6-5	190	Fr.	1	-	1	-	Posted 586 yards and five touchdowns as a senior, helping Sierra Canyon to a CIF
2	Roberts, Chase	6-4	205	R-So.	17	9	6	6	Leads BYU in receptions (27), yards (421) and tied for TDs (3)
TI	GHT END/FULLBACK			<u>'</u>		'		'	
22	Fakahua, Mason	6-2	240	Jr.	27	-	6	-	Moving into increased fullback/TE role after being a special teamer in 2022
42	Paulo, Ray	6-3	255	Jr	15	1	4	1	Recorded 26 receptions for 379 yards and four touchdowns in 11 games at Allan
83	Rex, Isaac	6-6	255	R-Jr.	45	36	6	5	Has 22 career receiving touchdowns, tied with Gordon Hudson for most by TE at BYU
99	Ta'ase, Mata'ave	6-3	255	Jr.	22	-	6	-	Posted first reception at BYU at Arkansas (4 yards)
OF	FENSIVE LINE								
68	Falaniko, Peter	6-3	315	R-Fr.	-	-	-	-	Prepped at Pine View HS in St. George and was a member of the scout team last year
65	Fitzgerald, lan	6-6	305	R-Sr.	40	35	6	1	Started 34 games for Missouri State, made first start for BYU against Cincinnati
76	Etienne, Caleb	6-8	330	R-Jr.	22	16	6	3	Started all 13 games for Oklahoma State at left tackle in 2022
64	Keim, Brayden	6-8	310	R-Jr.	22	5	6	3	Played most of the second half at right tackle against Arkansas, started last 3 games
61	Lapuaho, Weylin	6-4	305	So.	18	18	5	5	Started all 13 games at guard for Utah State as a true freshman in 2022
60	Little, Tyler	6-6	295	R-So.	3	-	-	-	Appeared in two games in 2022 on the defensive line, switched from OL to DL back to
54	Maile, Paul	6-2	300	R-Sr.	35	23	6	6	Started at center and guard for Utah, Pac-12 Academic Honor Roll recipient
69	Moala, Simi	6-7	310	R-Sr.	26	18	5	-	Played in 21 games at Utah (2018-21), starting 18
70	Pay, Connor	6-5	305	Jr.	39	28	6	6	Has started at center for the past two seasons, started first 5 games at center
78	Suamataia, Kingsley	6-6	325	R-So.	19	18	6	6	Started 12 games at right tackle in 2022 as a redshirt freshman transfer from Oregon

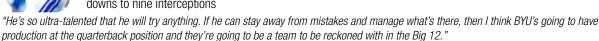
	OFFENSIVE GAME-BY-GAME STARTERS														
GAME	QB	RB/WR	RB/WR/TE	WR/TE	WR/TE	WR/TE	LT	LG	С	RG	RT				
Sam Houston	Slovis	Robbins	Rex	Roberts	Lassiter	Marion	Suamataia	Lapuaho	Maile	Pay	Etienne				
Southern Utah	Slovis	Robbins	Rex	Roberts	Lassiter	Hill	Suamataia	Lapuaho	Maile	Pay	Etienne				
Arkansas	Slovis	Martin	Rex	Roberts	Lassiter	Hill	Suamataia	Lapuaho	Maile	Pay	Etienne				
Cincinnati	Slovis	Martin	Rex	Roberts	Lassiter	Hill	Suamataia	Lapuaho	Maile	Pay	Keim				
Kansas	Slovis	Martin	Rex	Roberts	Lassiter	Hill	Suamataia	Fitzgerald	Maile	Pay	Keim				
TCU	Slovis	Martin	Paulo	Roberts	Lassiter	Hill	Suamataia	Maile	Pay	Lapuaho	Keim				
Texas Tech															
Texas															
West Virginia															
Iowa State															
Oklahoma															
Oklahoma St.															

# **Y**

# #10 | KEDON SLOVIS | QB | 6-3 | 215 | R-SR. | SCOTTSDALE, AZ | PITT/USC



- Parents are Max and Lisa
- Has played in 44 games, starting 43 over five seasons
- Went over 10,000 collegiate passing yards in season opener against Sam Houston
- Scored first two rushing touchdowns of his career against the Bearkats in 2023
- Went 184-of-315 (58%) for 2,397 yards and 10 touchdowns to nine interceptions with Pitt in 2022
- 58 career touchdown passes for USC ranks No. 5 in school history while five 400-yard passing games at USC are a Troian record
- As a freshman at USC in 2019, he completed 282-of-392 passes (72%) for 3,502 yards and 30 touchdowns to nine interceptions



- Heisman Trophy winner and ESPN Analyst Andre Ware

GP	СМР	ATT	CMP%	YDS	YDS/AT	TD	INT	LNG	RTG
6	113	199	56.8	1,392	7.0	10	4	65	128.1

### #27 | LJ MARTIN | RB | 6-2 | 205 | FR. | EL PASO. TX | CANUTILLO HS



- Parents are Genevieve & John Marti and has one sibling
- Hopes to major in biomechanics
- Father, John, played basketball at Western New Mexico
- Mother, Genevieve, played softball at Western New Mexico
- Speaks Spanish
- Ran for 2,137 yards and 23 touchdowns as a senior (2022)
- Led Canutillo to Texas 5A Division II Regional Semifinal (2021)
- Rushed for 2,737 yards and 29 touchdowns, caught 15 passes for 376 yards and six touchdowns, completed two passes for 31 yards and a touchdown and returned a kickoff for a touchdown as a junior at Canutillo (2021)





GP	CAR	YDS	AVG	TD	LNG	REC	YDS	AVG	TD	LNG	FUM	LST
6	86	345	4.0	4	45	9	47	5.2	1	13	0	0

# #83 | ISAAC REX | TE | 6-6 | 255 | R-JR. | SAN CLEMENTE, CA | SAN CLEMENTE HS



- Parents are Byron and Amy
- Father, Byron, was an All-American tight end and two-time All-WAC selection at BYU (1986, 1989-1992) while his brother, Preston, is currently a safety at BYU
- Served mission for The Church of Jesus Christ of Latter-day Saints in Samoa (2017-19)
- Married to Lexi since 2022 and has a son, Luka
- Tied with Gordon Hudson for most TD receptions by a tight end in BYU history (22)
- Started 12 of 13 games in 2022, recording 22 grabs for 320 yards and six touchdowns
- Tied for No. 1 in the nation with All-American Kyle Pitts (Florida) with 12 receiving touchdowns and 72 points scored his freshman year (2020)



"He's a great kid. It was so much fun to work with him this offseason. It's been fun for me. He's probably going to catch a ton of touchdowns this year. I'm proud of him." - Former BYU tight end Dennis Pitta

GP	REC	YDS	AVG	TD	LNG
6	19	275	14.5	1	65





- Parents are Brooke Williams and Norman Epps and has one brother/sister.
- Despite missing last five games with injury, finished the season with the team's second-most receptions, hauling in 39 passes for 459 yards and six touchdowns at 11.8 yards per grab and 57.4 yards per game.
- Named to Phil Steele All-Independent Second Team
- First BYU freshman receiver to ever record consecutive games of 100+ receiving yards (100 vs. Notre Dame, 125 vs. Arkansas)
- Named Honorable Mention Freshman All-American by College Football News
- Named to 2022 mid-season Freshman All-American Team by College Football News





GP	REC	YDS	AVG	TD	LNG
2	2	14	7.0	0	7

# #1 | KEANU HILL | WR | 6-4 | 215 | R-JR. | BEDFORD, TX | TRINITY HS



- Parents are Lloyd and Hannah
- Major: Exercise and Wellness
- Fluent in ASL
- Father was an All-American at Texas Tech and played for the Chicago Bears
- Uncle Roy Williams played for Dallas Cowboys
- Recorded 36 receptions for 572 yards (15.9 per catch) and seven touchdowns as the Cougars' second-leading receiver in 2022.
- Career-high in receptions (six) and touchdowns (three) in 52-26 win over Utah Tech in 2022.
- Career-high 160 receiving yards in 38-24 win over Wyoming in 2022.



140

GP	REC	YDS	AVG	TD	LNG
5	10	118	11.8	1	25

# #2 | CHASE ROBERTS | WR | 6-4 | 205 | R-SO. | AMERICAN FORK, UT | AMERICAN FORK HS



- Parents are Kyle and Jessica
- Dad, Kyle, played football at BYU as a defensive back (1987, 1990-93)
- Served mission for The Church of Jesus Christ of Latter-day Saints in Calgary, Alberta (2019-21)
- Fluent in Tagalog
- Has played in 15 career games for the Cougars, starting seven
- Became the sixth BYU freshman and first since Cody Hoffman (2010) to record a 100-yard receiving game with 122 yards and a touchdown reception in BYU's 26-20 (20T) win over No. 9 Baylor
- Became only the second freshman in BYU history to record 100+ receiving yards and a touchdown against an AP Top 10 team. The other is tight end Daniel Coats (eight receptions, 114 yards and a touchdown at No. 4 USC in 2003).





GP	REC	YDS	AVG	TD	LNG
6	27	421	15.6	3	59

# #78 | KINGSLEY SUAMATAIA | OT | 6-6 | 325 | R-SO. | OREM, UT | OREGON



- Parents are Leroy and Tamara
- Fluent in Samoan
- Preseason All-Big 12 media selection
- Named to the Phil Steele Preseason All-Big 12 Team (fourth-team offense)
- Has started 19 games with BYU
- In 2022, named Second Team Freshman All-American by The Athletic, College Football Network All-Independent First Team, Phil Steele All-Independent Second Team and Midseason Freshman All-American Second Team offense by College Football News





"He is an awesome kid. I think he's a top 10 offensive tackle in the country. This year he's moving to left tackle from right tackle. He looked great last year and I loved watching him in pass protection. He has that mentality ... He fired me up in our interview. He's a phenomenal kid and I think he's by far BYU's best player heading into this season." - Max Chadwick, host of CFB The Preferred Walk-on

# ‡70 | CONNOR PAY | OG/C | 6-5 | 305 | JR. | HIGHLAND, UT | LONE PEAK HS



- Parents are Jeana and Garry
- His father, Garry, played offensive line at BYU (1986, 1989-92)
- Served a full-time mission for The Church of Jesus Christ of Latter-day Saints in Washington, D.C. (2018-20)
- Has played in 39 games, starting 28, for the Cougars
- Played in and started 12 games at center in 2022
- Named to College Network All-Independent First Team in 2022
- Moved to guard for the 2023 season after playing mostly center the past two seasons
- Named to PFF Preseason All-Big 12 Third Team at center







CHART TOPPERS (CAREER AT BYU)
Passing Yards
1. Ty Detmer
*Kedon Slovis
to see where he would rank, but only 2023 will count
towards BYU records
Passing Completions
1. Ty Detmer
Passing Attempts
1. Ty Demter
Passing Touchdowns 1. Ty Detmer
2. Max Hall
3. Jim McMahon
*Kedon Slovis
Rushing Yards
31. Scott Phillips
33. Bryan Kariya
^Aidan Robbins
Louisville to see where he would rank, but only 2023 will
count towards BYU records
Rushing Attempts
38. Marc Wilson.       245         39. Casey Tiumalu       244
40. Riley Nelson
Rushing Touchdowns 24.7 tied
31. 4 tied
35. 5 tied
Receptions 39. Mitchell Juergens
40. Darren Handley
41. Isaac Rex/Chuck Cutler/Fred Whittingham 97
Receiving Yards
42. Curtis Brown
44. Darren Handley 1,259
45. Isaac Rex
55. Keanu Hill
Receiving Touchdowns
4. Phil Odle
6. Mark Bellini/Glen Kozlowski

Rush att Rush yds

Rush TD

Long rush

Rec.

Rec.

Rec. Yds Rec. TD

Long Rec.

Rush yards

Long Rush

Rush TD

Rush

Rec.

Rec. Yds

Rec. TD

Long Rec.

Rec. Yds

Rec. TD Long Rec.

	NOTEABLE OFFENSIVE PLAYERS 2	D23 SEASON/(	CAREER HIGH (@BYU)
	#0 KODY EPPS, WR		#27 LJ MARTIN, RB
Rec.	2, TCU/9, Arkansas (22)	Rec.	4, TCU/same
Rec. Yds	14, TCU/125, Arkansas (22)	Rec. Yds	19, TCU/same
Rec. TD	-/2, Notre Dame (22)	Rec. TD	1, Kansas/same
Long Rec.	7, TCU/53, Notre Dame (22)	Long Rec.	13, TCU/same
		Rush	23, Arkansas/same
	#1 KEANU HILL, WR	Rush yards	91, Sam Houston/same
Rec.	3, three times/6, UTU (22)	Rush TD	2, twice/same
Rec. Yds	41, twice/160, Wyoming (22)	Long Rush	45, Arkansas/same
Rec. TD	1, SUU/3, UTU (22)		
Long Rec.	25, SUU/68, Wyoming (22)		#82 PARKER KINGSTON, WR
		Rec.	3, Arkansas/same
	#2 CHASE ROBERTS, WR	Rec. Yds	46, Arkansas/same
Rec.	6, twice/8, Baylor (22)	Rec. TD	1, Arkansas/same
Rec. Yds	131, Cincinnati/same	Long Rec.	20, Arkansas/same
Rec. TD	1, three times/1, six times		
Long Rec.	59, Cincinnati/twice	_	#83 ISAAC REX, TE
		Rec.	7, Kansas/same
	#3 AIDAN ROBBINS, RB	Rec. Yds	112, SUU/same
Rec.	1, Sam Houston/same	Rec. TD	1, SUU/2, seven times
Rec. Yds	1, Sam Houston/same	Long Rec.	65, SUU/same
Rec. TD	-/-		"00 MATALANE TALAGE TE
Long Rec.	-/-	Dee	#99 MATA'AVE TA'ASE, TE
Rush	7, Sam Houston/same	Rec.	1, Arkansas/same
Rush yards	23 Sam Houston/same	Rec. Yds	4, Arkansas/same
Rush TD	-/-	Rec. TD	-/-
Long Rush	10 Sam Houston/same	Long Rec.	4, Arkansas/same
	#5 DARIUS LASSITER, WR		
Rec.	8, Kansas/same		
Rec. Yds	84, Kansas/same		
Rec. TD	1, three times/same		
Long Rec.	42, SUU/same		
	#10 KEDON SLOVIS, QB	100	
Passing attempts	51, Kansas/same	- 10	
Passing completions	30, Kansas/same		
Passing yards	357, Kansas/same		
Passing TD	4, SUU/same		0.00
Long pass	65, SUU/same		A O C SHIP NO
Rush att	6, TCU/same		

6, SUU/same

2, Sam Houston/same 8, Arkansas/same

2, Kansas/same

47, Kansas/same

37, twice/same

2, Kansas/same

37, Arkansas/same

1, Arkansas/same

37, Arkansasn/-

7, SUU/same

16, SUU/same

1, SUU/same

7, SUU/same

#17 KEELAN MARION, WR

#20 DEION SMITH, RB

#22 MASON FAKAHUA

4, Sam Houston/same

27, Sam Houston/same

11, Sam Houston/same





				DEFEN	ISIVE F	PLAYER	RNOTA	BLES	BY POSITION/ALPHABETICAL ORDER)
DE	FENSIVE ENDS					Career GS		2023 GS	Notes
13	Bagnah, Isaiah	6-4	235	R-Jr.	31	14	6	6	Boise St transferw/59 tkls & 10 sacks at BSU. 2023, season-high 7 tackles vs. Cincy
92	Batty, Tyler	6-5	270	Jr.	34	26	6	6	13 career sacks & 134 tackles; 2023, tops w/5.5 TFL, 3.5 sacks, c-h 9 tckls at ARK
46	Daley, John Henry	6-5	230	Fr.	1	-	1	-	Mission to Brazil, saw first action against TCU
59	Lutui, Logan	6-2	250	R-Jr.	21	5	4	-	Transfer from Weber State, played in 3 games in 2022 and 4 this year
93	Mangelson, Blake	6-5	260	Jr.	22	1	6	-	Had 13 tackles last year; 2023, 11 tkls already with 1.5 TFL, 0.5 sacks and 1 QBH
48	Schoonover, Bodie	6-3	250	R-Fr.	5	-	4	-	Played in 1 game in 2022 in redshirt year; 2023, seeing action mostly on special teams
DE	FENSIVE TACKLES	·	,				,		
91	Cravens, Jackson	6-2	305	R-Sr.	32	19	6	6	2-time Academic All-MWC, w/70 tckls at Boise St; 2023: 7 tkls, 1 TFL, 1 QBH, 3 PBU
95	Haws, Caden	6-2	310	R-Jr.	44	22	6	1	Started all 13 games in 2022, w/40 tackles, 2 TFL, 1 sack; In 2023: 8 tkls & 1.5 TFL
90	Latu, David	6-4	300	R-So.	15	9	6	-	23 total tackles, 4 TFL, 1.5 sacks and a fumble recovery as a freshman at Snow College
62	Mahe, Atunaisa	6-1	315	R-Sr.	40	11	6	5	13 total tackles last season with 1.5 TFL, has 3 career sacks; 2023, 4 tackles, 0.5 TFL
96	Mitchell, Bruce	6-4	300	So.	7	-	-	-	Made 3 total tackles last season, including 1 TFL; has not played in 2023
94	Nelson, John	6-4	280	Jr.	32	11	6	-	Registered 28 tackles last season w/6 TFL & 3 sacks as end; 2023 playing on interior
99	Singh, Joshua	6-0	275	R-So.	11	-	2	-	Appeared in 8 games in 2022, mostly on special teams; 2023, has played in 2 games
LII	NEBACKERS						,	<u>'</u>	
3	Ah You, Chaz	6-2	220	R-Sr.	31	11	2	-	Career 84 total tackles in 31 games, 7.5 TFL and 2 career interceptions
2	Bywater, Ben	6-3	235	R-Jr.	36	24	4	4	Top tackler past two seasons with 98 last year and 102 in 2021; 2023, 32 in four gms
16	Glasker, Isaiah	6-5	220	R-Fr.	2	-	2	-	Tall, athletic defender was on scout team last year; 2023, played 2 games before injury
22	Hannemann, Ammon	6-2	220	R-Jr.	24	8	2	-	Started 4 gms at safety in 2022, w/30 tckls; 2023, back from injury in last 2 games
53	Jackson, Fisher	6-5	230	Jr.	28	-	5	-	Posted 20 tackles last season at DE and mostly as a linebacker with one tackle for loss
11	Taggart, Harrison	6-1	235	R-Fr.	9	1	6	1	Transfer played in 3 games at Oregon after signing as a 4-star recruit Corner Canyon
31	Tooley, Max	6-2	225	R-Sr.	54	25	6	4	4 career picks, including 2 for TDs last year; 2023, 44 tckls, 1 INT, 1 BPU, 1 Sack, 2 TFL
10	Vongphachanh, AJ	6-3	235	R-Sr.	45	38	5	5	Utah St's top tackler in 2022,came to BYU w/233 tackles; 2023, 39 tackles, 4 QBH
CO	RNERBACKS					L			
19	Bamba, Mory	6-3	180	R-Jr.	7	-	2	1	Last year played in 4 regular season games & the bowl game; 2023, started at TCU
7	Garrett, Kamden	5-11	185	Sr.	42	18	5	4	All Big Sky HM Weber St transfer; 2023, 14 tckls, 1 TFL, 1 INT, 2PBU; missed last game
5	Heckard, Eddie	5-10	190	R-Sr.	55	46	6	4	2022 1st-Team All-America at Weber St; 2023, 2 INT, 3 PBU, 19 tkls, 2 TFL, 1 FF sack
36	Johnson, Evan	6-1	175	R-Fr.	4	-	2	-	Appeared in two games last season; saw first action in 2023 vs. SUU and at TCU
32	McKenzie, Marcus	5-11	172	Fr.	6	-	6	-	Coverage gunner already w/4 simultaneous tackles, inlcuding fumble recovery vs. SUU
0	Robinson, Jakob	5-11	170	Jr.	35	17	6	6	7 career picks, including 2 in season opener (Sam Houston) & pick-6 vs Cincy in 2023
SA	FETIES	<u>'</u>					,	<u>'</u>	
25	Alfrey, Talan	6-2	205	R-So.	14	9	-	-	Had 41 tackles, 2 pass breakups and 1 interception last year; out with injury currently
33	Damuni, Raider	6-1	210	Fr.	5	-	5	-	Utah 5A MVP out of Timpview HS where he was a two-time All-State First-Team honoree
15	Ebunoha, Chika	6-0	185	R-Fr.	8	-	3	-	Played in 5 games last season; has played in the last three games this season
12	Moore, Malik	6-0	195	R-Sr.	51	23	4	2	Back after last year started the first 4 games at safety before season-ending injury
26	Slade, Ethan	6-0	190	R-So.	19	6	6	6	Last year had 17 tackles, 3 PBU, 1 TFL; 2023, as starter has 33 tkls, 2 PBU in 6 gms
38	Wakley, Crew	6-0	203	R-So.	10	-	6	1	Played in 4 games at Utah State in 2021; 2023 started at Arkansas but injured first play
8	Wall, Tanner	6-1	200	R-So.	18	3	5	3	Moved from WR to S for 2023; started 3 games, has 22 tackles; currently injured
SP	ECIALISTS	'				<u>'</u>			
97	Dunn, Mathias (K)	6-0	205	Fr.	-	-	-	-	5A First Team All-State at Wasatch HS in 2018
24	Rehkow, Ryan (P)	6-5	235	Jr.	44	-	6	-	Week 1 National Ray Guy Punter of Week, Blg 12 POW; Averaging 48.1 yards per punt
44	Ferrin, Will (K)	6-3	175	R-So.	16	-	6	-	KO specialist at Boise St(61.2 ypk,w/20 TBs); 2023, 1st career FG at Ark (43), now 4-6
84	Riggs, Austin (LS)	6-4	230	Jr.	34	-	6	-	Experienced player who served as primary long snapper for the prior three seasons
	1 -0 :		1	1		1	1	1	DAME OTARTERO

	DEFENSIVE GAME-BY-GAME STARTERS														
GAME SE N T OE SLB MLB RLB/NICKEL CB FS SS															
Sam Houston	Batty	Mahe	Cravens	Bagnah	Vongphachanh	Bywater	Heckard (CB)	Garrett	M. Moore	Slade	Robinson				
Southern Utah	Batty	Mahe	Cravens	Bagnah	Vongphachanh	Bywater	Tooley (RLB)	Garrett	Wall	Slade	Robinson				
at Arkansas	Batty	Haws	Cravens	Bagnah	Vongphachanh	Bywater	Tooley (RLB)	Heckard	Wakley	Slade	Robinson				
at Kansas	Batty	Mahe	Cravens	Bagnah	Vongphachanh	Bywater	Heckard (CB)	Garrett	Wall	Slade	Robinson				
Cincinnati	Batty	Mahe	Cravens	Bagnah	Vongphachanh	Taggart	Tooley (RLB)	Garrett	Wall	Slade	Robinson				
at TCU	Batty	Mahe	Cravens	Bagnah	Tooley	Vongphachanh	Heckard (CB)	Bamba	M.Moore	Slade	Robinson				
Texas Tech															
at Texas															
at West Virginai															
Iowa State															
Oklahoma															
at Okalahoma State															

# MAX TOOLEY | LB | 6-2 | 225 | R-SR. | BOUNTIFUL, UT | BOUNTIFUL HS



- Parents are Jason and Jennifer and wife's name is Jessica (married July 2023)
- Major: Geography
- Missionary Service: served a full-time mission for The Church of Jesus Christ of Latter-day Saints in London, England, Learned and speaks Manderin Chinese on his mission.
- Tied with AJ Vongphachanh as BYU's active career leader in tackles (257), good for 27th nationally
- Joins Jakob Robinson as BYU's active career leader in interceptions (seven)
  - Recorded seventh-career interception in BYU's 38-31 win at Arkansas; now tied for third-most interceptions in BYU history by non-defensive backs. (Others include: Jeff Lyman, Fred Warner, Kyle Van Noy, Carroll Johnson & Larry Miller)
- Phil Steele Preseason All-Big 12 Fourth Team; lead by with career-high 16 tackles in win over Cincy





GP	TOT	SOLO	AST	SACK	FF	FR	YDS	INT	YDS	AVG	TD	LNG	PD
6	44	26	18	1	0	0	0	1	24	24.0	0	24	1

# VONGPHACHANH | LB | 6-3 | 235 | R-SR. | PASCO, WA | UTAH STATE



- Parents are Mireva & Chith Vongphachanh
- Graduated from Utah State with a degree in international business
- Spanish is his first language
- Knows some Laotian
- Led Utah State in tackles in 2022 with 101 stops (36 solo) to go along with two sacks, two forced fumbles and three pass breakups.
- Utah State career stats include 222 tackles (87 solo) with seven sacks, three forced fumbles and four pass breakups.
- Career-high 17 tackles at Nevada (2020).
- Named Honorable Mention All-Mountain West in 2020.
- Six career games with 10 or more tackles, including 10 last game in win over Cincinnati

			-				-					-	4. L
GP	TOT	SOLO	AST	SACK	FF	FR	YDS	INT	YDS	AVG	TD	LNG	PD
6	39	15	24	0	0	0	0	0	0	0.0	0	0	0

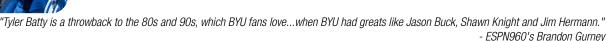




# YLER BATTY | DE | 6-5 | 270 | JR. | PAYSON. UT | PAYSON HS



- Parents are Peg and Layne and has two brothers and four sisters
- Married to Alaina since 2021
- Started an equine therapy nonprofit, Edward's Hands, with teammate Austin Riggs
- Served a mission for The Church of Jesus Christ of Latter-day Saints in Malaga and Madrid Spain
- Entered this season having played in 28 games, starting 19, for the Cougars (2020-22)
- Played in and started 12 games in 2022
- Finished last season as BYU's fifth-leading tackler with 52 (29 solo), seven tackles-for-loss, two sacks, four quarterback hurries and a fumble recovery











# BAGNAH | DE | 6-4 | 235 | R-JR. | CALGARY, AB | BOISE STATE



- Parents are Tracy Thomann & Albert Bagnah
- Business Administration degree from Boise State
- Grew up playing six different instruments (piano, trumpet, drums, bass, electric and acoustic guitar)
- Speaks French
- Played in 25 games over four seasons at Boise State
- Played defensive end and linebacker at Boise State
- Recorded 59 tackles (32 solo) with 10 sacks and a forced fumble during Boise State career
- Made 10 tackles (five solo) and a sack four games played (2022)
- Made 36 tackles (22 solo) with six sacks and a forced fumble (2021)

GP	TOT	SOL0	AST	SACK	FF	FR	YDS	INT	YDS	AVG	TD	LNG	PD
6	21	10	11	0	0	0	0	0	0	0.0	0	0	0





# #5 | EDDIE HECKARD | CB | 5-10 | 190 | R-SR. | LAS VEGAS, NV | WEBER STATE



- Mother is Morrissa Trimble and has five siblings
- Double majored at Weber State in professional sales and mechanical engineering
- Enters 2023 season with third-highest Pro Football Focus grade among returning Big 12 corners.
- Recorded 68 tackles (50 solo), two interceptions, seven pass breakups and a sack for Weber State in
- Career stats at Weber State include 218 tackles (13 for loss), four sacks, seven interceptions, six forced fumbles and 30 pass breakups.
- Second all-time at Weber State in career pass breakups



"Eddie has been outstanding. He brings such a toughness and tenacity that it took only one or two practices in the spring for players to realize why I brought him in. He does things the right way. He's intimidating on the football field, he's disciplined, and he's tough"

- BYU defensive coordinator Jav Hill on Eddie Heckard

GP	TOT	SOLO	AST	SACK	FF	FR	YDS	INT	YDS	AVG	TD	LNG	PD
6	19	11	8	1	1	0	0	2	17	8.5	0	17	3

### JAKOB ROBINSON | CB | 5-11 | 170 | JR. | OREM, UT | UTAH STATE



- Parents are Eric and Janee and has five brothers and one sister
- Had 2 picks vs. Sam Houston in week 1, his second multiple INT game of his career
- Became the first BYU player with multiple interceptions in a game (Nov. 20, 2021 at Georgia Southern) since Davan Ghanwoluku did so in 2017
- Tied for the team lead in interceptions (3) in 2021; already has (3) picks in 2023 to lead team
- In 2022, totaled 51 tackles, 1.5 tackles-for-loss, five pass breakups, a guarterback hurry, 1 INT
- Made game-sealing stop with tackle of SMU guarterback Tanner Mordecai on 2-point conversion attempt in 2022 New Mexico Bowl
- Named Second-Team Freshman All-America by The Athletic (2021).
- Transferred to BYU for the 2021 season, playing in 12 games and starting five

														-
GP	TOT	SOLO	AST	SACK	FF	FR	YDS	INT	YDS	AVG	TD	LNG	PD	
6	31	16	15	0	0	0	0	3	42	14 0	1	42	2	1

# EN GARRETT | CB | 5-11 | 181 | R-SR. | LAS VEGAS, NV | WEBER STATE



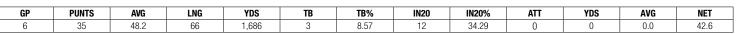
- Parents are Karen Leggett-Gayden & Michael Gayden
- Major: Business
- Weber State transfer
- Played cornerback for the Wildcats for four years (2019-22), appearing in 37 games
- Tallied 75 career tackles with 53 solo tackles, five tackles for loss, one sack and 14 pass breakups
- Helped Weber State to two Big Sky Championships and three trips to the FCS playoffs during his time playing for former head coach Jay Hill
- 2022 All-Big Sky honorable mention while helping Weber State to a 10-win season and FCS playoff berth
- Has started 4 of 5 games played at BYU
- Posted 14 tackles and has 1 interception in 2023

GP	TOT	SOL0	AST	SACK	FF	FR	YDS	INT	YDS	AVG	TD	LNG	PD
5	14	11	3	0	0	0	0	1	0	0.0	0	0	2

# 'AN REHKOW | P | 6-5 | 235 | JR. | SPOKANE. WA | CENTRAL VALLEY HS



- Parents are Kim and Freddie and has three brothers.
- Brother Austin played in the NFL as a kicker with the Buffalo Bills, New York Giants, and Indianapolis
- Younger brother Landon is also a punter on the team
- Married to Hadlee since 2022
- Served a mission for The Church of Jesus Christ of Latter-day Saints in London, England
- Three-time Ray Guy Award Watch List honoree; Ray Guy National Punter of the Week in Week 1 in 2023
- Has played in 38 games, including all games for the past three consecutive seasons (2020-22)
- Played in all 13 games in 2022, posting 12 punts of over 50 yards and 16 placed inside the 20
- Three-time All-Independent selection
- College Football Network All-Independent First Team (2022)



















### DEFENSIVE RECORDS SINCE 2000

(Only defensive statistics since 2000 are officially recognized by the NCAA)

### **Individual Career Sacks**

1.	30	Jan Jorgensen (2006-09) *Now D-analyst
2.	27	Bronson Kaufusi (2012-15)
3.	26	Kyle Van Noy (2010-13)

4. Brady Poppinga (2001-04) 5. Corbin Kaufusi (2016-2018)

### **Individual Career Forced Fumbles**

### Kyle Van Noy (2010-13) 11

2. 6 Andrew Rich (2008-10) Aaron Francisco (2001-04) 6 3. Bronson Kaufusi (2012-2015) 5

Four players tied with 4 4.

### **Individual Career Fumble Recoveries**

1.	7	Dayan Ghanwoloku (2016-19)
0	0	I I (0000 00)

Jan Jorensen (2006-09) 6 Shawn Doman (2006-09) Spencer Hadley (2008, 11-13) 4 5 Fred Warner (2014-2017)

### Individual Career Interceptions

1. 13 Kai Nacua (2013-16) \*older brother of Puka Andrew Rich (2008-10) 10

2. 9 Jernaro Gilford (1999, 2001-03)

### **Individual Career Pass Breakups**

23 Robertson Daniel (2013-14) 23 Daniel Sorensen (2008, 11-13)

3. 21 Brian Logan (2009-10) 4. 20 Preston Hadley (2011-12) 5. 19 Kaleb Hayes (2021-22

6. 17 Michael Davis (2013-16)

### **Individual Career Total Tackles**

Aaron Francisco (2001-04)

Cameron Jensen (2004-06)

3. David Nixon (2003, 06-08) 267 Paul Walkenhorst (2000-05)

Fred Warner (2014-2017)

### BYU SPECIAL TEAMS BY THE NUMBERS

- Punt returner Hobbs Nyberg had a career high five punt returns in the season opener vs. Sam Houston. His long return was 14 yards. Last year he tied his career high was a 42-yard return vs. Notre Dame. He also had a 42 yards return in 2021 vs. South Florida.
- Punter Ryan Rehkow is ranked No. 3 nationally averaging 48.1 yards per punt. He was the Ray Guy Award National Punter of the Week and Big 12 Co-Special Teams Player of the Week in Week 1 and a Ray's 8 Punter honoree each of the first two weeks this season.

60+ Ryan Rehkow's has five kicks over 60 yards this year, 60 last game at TCU, 66 vs. Cincinnati, 65 and 64 vs. Sam Houston and another 64-yarder vs. SUU. Last year his season-long punt was 71 yards vs. ECU. In 2021 against Arizona State, Rehkow set sail with an 83-yarder for a new school record.

### NOTEARLE REFERENCE DI AVERGIOGO CAMEGIOTARTO/OFACON/OAREER LIICLI (ARVIL)

	NUTEABLE DEFENSIVE PL	AYERS 20	123 GAMES/STARTS/SEAS	SUN/CAREE	K HIGH (@BYU)
DEFENS	E			FR	1, at ARK/1 at BSU (22)
#	0 JAKOB ROBINSON DB	——	MMON HANNEMANN LB		
Tackles	10. at Arkansas /same	Tackles	1, Cincy /8, Baylor ('22)		
Solo	4, at TCU, at Arkansas/5, vs.	Solo	-/3, at Boise St., Baylor('22)		AKE MANGELSON DE
0010	ECU, at Oregon (22)	Assisted	1, Cincy/5, Baylor(-22)	Tackles	4, vs. SUU/-
Assisted	6. at Arkansas/same	QBH	- /1, Boise St.('21)	Solo	2, vs. SUU/-
TFL	-/1.5 at Oregon (22)	PBU	- /1, Boise St. ('21)	Assisted	2, at ARK, vs. SUU/-
QBH	1. SUU/ same			TFL	1, at Kansas/-
PBU	1, Cincy, SUU/2, USU (22)		#25 TALAN ALFREY S	Sack	0.5, at ARK/-
INT	2, SH/ same, also 2, at GSU	Tackles	-/10, USU (22)	Fumble recov	ery -
IIVI	('21)	Solo	-/5, USU (22)	INT	-
	(21)	Assisted	-/5, USU (22)	PBU	-
		Fumble red	overy -/1, USU (22)		
	#2 BEN BYWATER LB	INT	-/1, at Liberty (22)	#	#94 JOHN NELSON DT
Tackles	10, at KU /14,Boise St. ('21)	PBU	1,Utah Tech, Arkansas (22)	Tackles	3, Cincy/5, twice
Solo	9, at KU /same			Solo	1, Cincy, at KU/4, twice
Assisted	6, SH/9, twice		#26 ETHAN SLADE S	Assisted	2, Cincy/2, USU (22)
TFL	1.5 at KU /3, Utah State ('21)	Tackles	8, at TCU, at Arkansas/same	Sack	-/1, three times
Sack	1,at KU, SH/same (also Utah	Solo	7, at TCU/same	TFL	0.5, at ARK/1 (6 times)
	St ('21)	Assisted	5, at Arkansas/same	QBH	2, SH/2, Arkansas (22)
QBH	1, SH, SUU /same also Boise	TFL	1, vs. SH/same	PBU	2,at TCU/same
	St. ('21)	Fumble red	overv -		
INT	-/1 three times	INT	-		"OF OADEN HAMO DE
PBU	1, at KU/1, Utah Tech, at USF	PBU	-		#95 CADEN HAWS DT
	(22)				3, Cincy, SUU/8, vs. UAB ('21)
	,		#27 PRESTON REX S	Solo	2, SUU/5, BU
	5 EDDIE HECKARD, CB	Tackles	8 at TCU/ same	Assisted	3, Cincy/6, vs. UAB ('21)
	BYU stats	Solo	5, at TCU/same	TFL	1, SUU/same (four times)
Tackles	5, at Arkansas/-	Assisted	3, at TCU/same	Sack	-/1, BU (22)
Solo	4, at Arkansas/-	QBH	1, at TCU/same	QBH	- /1, Boise St. ('21)
Assisted	2,Cincy, SUU/-	Fumble rec		PBU	-/1, twice
TFL	2. at Arkansas/-	INT	-	FR	-/1, at Liberty
Sack	1, at Arkansas/-	PBU	-		
QBH	-/-			SPECIALIS	18

1. at Arkansas/-#31 MAX TOOLEY LB 1, at TCU, vs. SH/- Tackles 16, Cincy/same PRU 1, Cincy, SH/- Solo 9, Cincy/twice, also at USC

Tackles

Assisted

Fumble recovery

Solo

### #7 KAMDEN GARRETT, CB Assisted

BYU stats- TFL Tackles 4,Cincy, SH/-4, Cincy, SH/-Solo Assisted 2, at Arkansas/-1, SH/- PBU TFL -/-Sack QBH -/-INT 1, SUU/-PBU 1, at KU, SUU/

FF

INT

Solo

### #10 AJ VONGPHACHANH, LB BYU stats Fumble recovery

Tackles 10, Cincy, at Arkansas/-5, at KU/-Solo Assisted 8, Cincy/-1.5,at kU/-TFL Sack 2, SUU/- Solo QBH INT -/-

### **#11 HARRISON TAGGART LB**

INT PRU Tackles Solo Assisted TFI Sack QBH INT 1 at TCU/ Solo PRU

('21)7, Clncy/same 1.5 at Arkansas/2, USU 1, at Arkansas/same (3 times) Sack INT 1, at Arkansas/same (7 times) QBH -/2, UCF ('20) 1. at Arkansas/same (6 times) FF -/1, Arkansas

# **#38 CREW WAKLEY S**

4, at TCU/-

4, at TCU/-

-/-

-/-

1, vs. Cincy/-

PBU #62 ATUNAISA MAHE DT -/- Tackles 2, vs. Cincy/-2, vs. Cincy/-Assisted TFL 0.5, vs. SUU/-

### Tackles 10, vs. Cincy/same

4, vs. Cincy/same

Assisted 6, vs. Cincy/same #91 JACKSON CRAVENS, Fumble recovery **BYU STATS** Tackles 2 at ARK SH/-Solo 1, at KU/-Assisted 2, at ARK, SH/-#13 ISAIAH BAGNAH, DE TFL 0.5, SH/-7, Cincy/-Sack 3, at TCU, vs. Cincy/-ORH 6, at Arkansas/-INT -/-PBU 1, at TCU, at ARK, SUU/--/-1,SH/-**#92 TYLER BATTY DE** -/- Tackles

INT

PBU

9. at Arkansas/same 4, Cincy, at ARK/5, twice, lastvs.

UAB ('21) 5, at Arkansas/same (3 times) Assisted Sack 1.5, at ARK/ 3, LA Tech ('20) TFL 1.5, at ARK, SH/3, LA Tech ('20) QBH 2, SH/twice 1, at ARK /1, Utah St. ('21) F. Fumble

#23 HOBBS NYBERG PR/KR Punt Returns 5, SH /4Same Punt Ret. Yds 22, SH/51, USF ('21) Long Punt Ret 14, SH/42, twice Kick Returns 1 at TCU/4 Utah Tech (22) 15 at TCU/87, Utah Tech (22) Kick Ret. Yards Long Kick Ret 15, at TCU/42, Utah Tech

### **#82 PARKER KINGSTON KR**

Kick Returns 3, SUU/ same Kick Ret. Yards 87, SUU/ same Long Kick Ret 41, SUU/same Punt Returns 1. at TCU/same Punt Ret. Yards (FC) Long Punt Ret (FC)

### **#17 KEELAN MARION KR**

Kick Returns 3, at TCU/ same Kick Ret. Yards 76, at TCU/same /- Long Kick Ret 40, at TCU/same

# **Y**

# KALANI SITAKE - HEAD COACH

YEARS AT BYU: 8th year at BYU (60-36) YEARS OVERALL: 8th year as head coach, 23 years in coaching



Kalani Sitake (pronounced kah-lah-nee see-tah-kay) enters his eighth season overseeing the BYU football program in 2023.

In his 23rd overall season as a coach, Sitake leads the program he once played for under legendary Hall of Fame coach LaVell Edwards. A former Cougar running back (1994, 1997-2000), Sitake is the 14th head coach in BYU history and just the fourth since 1972, when Edwards took over the program. Sitake is the first former player under Edwards to be named head coach at BYU.

With a career record of 58-34, including a 29-9 resume over the past three seasons, Sitake and his program move from the ranks of FBS independents to join the Big 12 Conference in 2023.

During his tenure, Sitake has helped the Cougars achieve notable wins over Baylor, Wisconsin, Michigan State, Mississippi State, Tennessee, USC, Utah, Arizona, Arizona State, Washington State and Boise State, among others. He has also championed BYU's Built4Life career development and NIL program. Built4Life is designed to support BYU student-athletes in developing critical life skills, facilitating professional development opportunities and connecting classroom learning directly to relevant employment opportunities.

During his coaching career, Sitake has helped his teams to 14 bowl games, including last year's New Mexico Bowl victory over SMU. Sitake has been on the winning side 11 times in bowl appearances, including a 4-2 mark as a head coach.

Named BYU's head coach on December 19, 2015, Sitake returned to his alma mater from Oregon State, where he served as assistant head coach and defensive coordinator in 2015 under head coach Gary Andersen. Sitake took the helm at BYU after 15 years in the college coaching profession, which included seven seasons serving as a defensive coordinator and four years as an assistant head coach.

Prior to Oregon State, Sitake spent 10 seasons at the University of Utah under head coach Kyle Whittingham, also a former Cougar. Sitake started at Utah in 2005 as the linebackers coach and was promoted to defensive coordinator in 2009 before also being named assistant head coach in 2012. While at Utah, Sitake coached several Pac-12 and Mountain West Conference honorees, including Morris Trophy winners Star Lotulelei (2011) and Nate Orchard (2014).

During his career, Sitake has helped mentor 32 NFL Draft picks, including nine Cougars since taking over the program in 2016. Last year's draft saw running back Tyler Allgeier go to the Atlanta Falcons, where he set a Falcon's rushing record for a rookie with a 1,000-yard season. Allgeier followed the footsteps of other recent Cougar draft picks under Sitake, such as No. 2 overall pick Zach Wilson and offensive tackle Brady Christensen among five players drafted in the 2021, linebackers Sione Takitaki and Fred Warner in 2019 and 2018 and running back Jamaal Williams in 2017. Among their many accomplishments, Williams, BYU's all-time rushing leader, also rushed for more than 1,000 yards in 2022 while leading the NFL in rushing touchdowns, while Warner again earned All-Pro honors being widely regarded as one of the top linebackers in the NFL.

Sitake began his coaching career in 2001 as the defensive backs and special teams coach at Eastern Arizona before becoming a defensive graduate assistant at BYU in 2002 under Gary Crowton. Sitake then joined the staff at Southern Utah where he coached running backs, tight ends and offensive line during the 2003 and 2004 seasons.

He began his BYU playing career in 1994 prior to serving a two-year mission for The Church of Jesus Christ of Latter-day Saints to Oakland, California. After returning and redshirting in 1997, Sitake was a three-year starter at fullback for the Cougars from 1998-2000 under Edwards. A team captain as a senior, Sitake's last game as a player was also the last game coached by the legendary Edwards, who was a great mentor for Sitake.

Born in Nuku'alofa, Tonga, and raised in Laie, Hawai'i and Provo, Utah, Sitake is the nation's first FBS head football coach of Tongan descent. He graduated from BYU in 2000 with a bachelor's degree in English. Sitake and his wife Timberly have four children.

SITAKE	COACHING EX	PERIENCE
2016-	BYU	Head Coach
2015	Oregon State	Assistant HC/DC
2012-14	Utah	Assistant HC/DC/LB
2009-12	Utah	Def. Coordinator/LB
2005-08	Utah	Linebackers
2004	Southern Utah	Offensive Line/TE
2003	Southern Utah	Running Backs/TE
2002	BYU	GA-Defense
2001	Eastern Arizona	DB/Sp. Teams

### kah-lah-nee see-tah-kav



### **NOTABLES**

- 32 NFL Draft picks
- 12 bowl games
- 7 Freshman All-Americans

### **NFL DRAFT PICKS**

- Zach Wilson (1st Rd (2nd overall, New York)
- Star Lotulelei (1st Rd, Carolina)
- Koa Misi (2nd Rd, Miami)
- Eric Rowe (2nd Rd. Philadelphia)
- Nate Orchard (2nd Rd, Cleveland)
- Paul Kruger (2nd Rd. Baltimore)
- Sean Smith (2nd Rd, Miami)
- Eric Weddle (2nd Rd, San Diego)
- Brady Christensen (3rd Rd. Carolina)
- Fred Warner (3rd Rd, San Francisco)
- Jeremiah Poutasi (3rd Rd, Tennessee)
- Sione Takitaki (3rd Rd, Cleveland)
- Jamaal Williams (4th Rd, Green Bay)
- Keith McGill (4th Rd, Oakland)Paul Soliai (4th Rd, Miami)
- Blake Freeland (4th Rd, Indianapolis)
- Jaren Hall (5th Rd, Minnesota)
- Puka Nacua (5th Rd. LA Rams)
- Tyler Allgeier (5th Rd, Atlanta)
- Treston Decoud (5th Rd, Houston)
- Robert Johnson (5th Rd, Tennessee)
- Stevenson Sylvester (5th Rd, Pittsburgh)
- Brandon Burton (5th Rd, Minnesota)
- Spencer Toone (5th Rd, Tennessee)
- Brice McCain (6th Rd, Houston)
  Kaelin Clay (6th Rd, Tampa Bay)
- Khyiris Tonga (7th Rd, Chicago)
- Kriyiris Toriya (7tir hu, Criicago)
- Chris Wilcox (7th Rd, Tampa Bay)Dax Milne (7th Rd, Washington)
- R.J. Stanford (7th Rd, Carolina)
- Joe Kruger (7th Rd, Philadelphia)
- Trevor Reilly (7th Rd, New York Jets)

### **PLAYING CAREER**

- 1994, 1997-2000 BYU fullback
- Team captain 2000
- Signed with Cincinnati Bengals in 2001

### **EDUCATION/FAMILY**

- Bachelor of Arts English (2000)
- Married to Timberly Friddle
- 4 children: Skye, Sadie, Kelaokalani, Sylvia



# W XIII

# BYU COACHING STAFF

Associate HC/Def. Coord. Jay Hill (Field)

Weber State head coach (2014-22) Utah tight ends coach (2007-09: 2013) Utah running backs coach (2012) Utah cornerbacks coach (2005-06; 2010-11

**OC/Quarterbacks** 

**Aaron Roderick (Booth)** BYU Offensive Coordinator (2018-present) BYU Passing game coordinator (2018-present) Utah Co-offensive coordinator, quarterbacks (2015-16) Utah Passing game coordinator, quarterbacks (2014) Utah Passing game coordinator, wide receivers (2012-13) Utah Co-offensive coordinator, wide receivers (2010) Utah Wide receivers (2005-13) Southern Utah, Offensive coordinator, quarterbacks, recruiting

coordinator (2003-04) Snow College, Running backs (2002)

BYU, Graduate assistant – linebackers (1999), receivers (2000-01, Special TMs Coord./DE Kelly Poppinga (Field)

BYU special teams coordinator and defensive ends (2022-present, Boise State co-special teams coordinator and edge position (2022) Virginia co-defensive coordinator and edge (2018-21)

> Virginia special teams coordinator (2016-17) Virginia outside linebacker coach(2016-20)

BYU special teams coordinator and outside linebackers (2013-15,

BYU outside linebackers (2011-12)

BYU defensive graduate assistant and interim outside LB (2010, BYU defensive intern (2009)

Pass Game Coord./WR Fesi Sitake (Field)

BYU Passing game coordinator, wide receivers (2021-present)

BYU Wide receivers (2018-2020) Weber State Offensive coordinator (2016-17)

Weber State Passing game coordinator, wide receivers (2014-15) Southern Utah Passing game coordinator, wide receivers (2013)

Southern Utah Wide receivers (2012)

Southern Utah Student assistant - wide receivers (2011) Steve Clark (Booth)

**Tight Ends** 

BYU, Tight Ends Coach (2016-present)

Weber State, Offensive Coordinator, Quarterbacks (2014-16)

Southern Utah, Offensive Coordinator, Quarterbacks (2008-13) BYU. Graduate Assistant w/offensive line & special teams (2005-07)

Utah. Defensive assistant (2004)

St. Mary's, Passing Game Coordinator (2003)

Utah, Director of Operations (2002)

Provo High School, Offensive coordinator (1997-2000), assistant (1994-1996)

Linebackers Justin Ena (Booth)

BYU linebackers coach (2023-present)

San Diego State defensive line (2022)

Utah Tech (Dixie State) defensive coordinator and safeties (2021)

Eastern Washington, linebackers (2021)

Utah State, inside linebackers coach (2019-20) and DC (2019)

Utah, co-special teams coordinator (2016-18) and linebackers (2015-18)

Weber State, defensive coordinator and linebackers (2014)

Southern Utah, defensive coordinator (2010-13) and SP Tms coord (2008-09)

**Defensive Tackles** 

Sione Po'uha (Field) BYU defensive tackles (2022-present)

Utah defensive tackles coach (2018-21)

Navy defensive tackles coach (2018)

Utah director of player development (2017)

Utah student assistant (2015-16)

Offensive Line **Darrell Funk (Field)** 

BYU - Offensive Line Coach (2021-present

UTSA - Offensive Line Coach (2018-2019)

Indiana State - Run Game Coordinator/Offensive Line Coach (2017) Purdue - Offensive Line Coach (2016)

Akron – Run Game Coordinator/Offensive Line Coach (2015)

Michigan - Offensive Line Coach (2011-14)

San Diego State - Offensive Line Coach (2009-10

Ball State - Offensive Line Coach (2008)

Colorado Stat - Offensive Line Coach (2004-07)

Colorado State - Special teams Coordinator/Tight End Coach 2003

Northern Illinois - Tight End Coach (2002)

Rhode Island - Defensive Coordinator (2000-01)

Rhode Island - Offensive Line Coach (1998-99) Mesa State College - Offensive Coordinator/Offensive Line Coach (1995-97)

Mesa State College - Offensive Line Coach (1993-94)

Muskingum College - Defensive Coordinator/Defensive Line Coach (1991-92)

Muskingum College - Defensive Line Coach (1990) Illinois - Graduate Assistant Coach (1988-89)

Colorado State - Student Assistant Coach (1987) Cornerbacks

Jernaro Gilford (Field) BYU - Cornerbacks (2016-present,

Southern Utah - Secondary Coach (2014-15)

Whittier College - Graduate Assistant (Cornerbacks/Special Teams (2012-13),

**Running Backs** 

Harvey Unga (Field)

BYU, Running Backs (2020-present) BYU, Graduate Assistant - RB/WR/OL (2016-19)



**KALANI SITAKE** Head Coach BYU. 2000



**JAY HILL** Associate HC/DC/S Utah. 2000



**AARON RODERICK** OC/QB BYU. 1998



**FESI SITAKE** PGC/WR Southern Utah, 2011



**KELLY POPPINGA** Special Teams/DE BYU, 2007



**STEVE CLARK** BYU, 1992



**JUSTIN ENA** LB BYU, 2001



DARRELL FUNK 0L Colorado State, 1988



**JERNARO GILFORD** CB BYU, 2004



SIONE PO'UHA DT Utah, 2016



**HARVEY UNGA** RB BYU, 2012

### **TEAM OFFENSE**

### SCORED 70 POINTS OR MORE:

BYU: 2015, vs. Wagner (W, 70-6) Opp: 2001, vs. Hawaii (L, 72-45)

### **SCORED 60-69 POINTS:**

BYU: 2021, vs. Virginia (W, 66-49) Opp: 2001, Hawai'i (L, 72-45)

**SCORED 50-59 POINTS**: BYU: 2022, vs. Utah Tech (W, 52-26) Opp: 2022, Arkansas (L, 52-35)

### SCORED DOUBLE-DIGITS EVERY QUARTER:

BYU: 2020, 14, 28,14, 10 vs. North Alabama (W, 66-14) Opp: 2007, 14, 17, 14, 10 at Tulsa (L, 47-55)

### TOUCHDOWNS ON THE FIRST TWO DRIVES:

BYU: 2022, at USF (W. 50-21) Opp: 2023, Arkansas (W, 38-31)

### **TOUCHDOWNS ON FIRST MULTIPLE DRIVES:**

BYU: 2020, vs. North Alabama (W, 66-14)--on first 6 drives BYU: 2021, vs. Idaho State (W, 59-14)--on first 5 drives BYU: 2021, vs. Virginia (W, 66-49)--on first 4 drives BYU: 2022, at. USF (W 50-21)—on first 3 drives

### TOUCHDOWNS EACH DRIVE OF 1ST HALF:

BYU: 2020, vs. North Alabama (W 66-14)

# **DID NOT SCORE A TOUCHDOWN:** BYU: 2019, at SDSU (L, 13-3)

Opp: 2020, at Navy (W, 55-3)

### **TOTAL OFFENSE 700 YARDS OR MORE:**

BYU: 2021, 734, Virginia (W, 66-49)

### **TOTAL OFFENSE 600 YARDS OR MORE:**

BYU: 2022, 676, vs. Utah Tech (W, 52-26) Opp: 2022, 644, Arkansas (L, 52-35)

**TOTAL OFFENSE 500-599 YARDS:** BYU: 2022, 525, Wyoming (W, 38-24) Opp: 2023, 584, at TCU (L, 44-11)

### **TOTAL OFFENSE 200 YARDS OR LESS:**

BYU: 2018, 194, at Washington (L, 35-7) Opp: 2020. 185 vs. Sam Houston

### PASSING 500 YARDS OR MORE:

BYU: 2007, 537 at Tulsa (L, 47-55) Opp: 2016, 505 vs. Toledo (W, 55-53)

**PASSING 400-499 YARDS:**BYU: 2022, 456, vs. Utah Tech (W, 52-26)
Opp: 2023, 447, at TCU (L, 44-11)

### PASSING 300-399 YARDS:

BYU: 2023, 357, at Kansas (L, 38-27) Opp: 2022, 340, Utah Tech (W, 52-26)

**PASSING 51-100 YARDS:** BYU: 2016, 96 vs. Wyoming (W, 24-21) Opp: 2019, 72 at USF (L, 27-23)

### PASSING 50 YARDS OR LESS:

BYU: 2022, 47, vs. SMU (W 24-2 Opp: 2020, 30 at Navy (W, 55-3)

# PASSING 10 COMPLETIONS OR LESS: BYU: 2022, 7, vs. SMU (W 24-23)

Opp: 2020, 4 at Navy (W, 55-3)

### PASSING 6 TOUCHDOWNS OR MORE:

BYU: 2012, 6 at New Mexico State (W, 50-14)

### PASSING 5 TOUCHDOWNS:

BYU: 2022, 5, vs. Utah Tech (W, 52-26) BYU: 2021, 5 Idaho State (W, 59-14) BYU: 2020, 5 vs. North Alabama (W, 66-14) Opp: 2022, 5 Arkansas (L, 52-35)

**PASSING 4 TOUCHDOWNS:** BYU: 2023, 4 vs. SUU (W, 41-16) BYU: 2023, 4 at TCU (L, 44-11)

### **RUSHING 300 YARDS OR MORE:**

BYU: 2022, 314, at USF (W, 50-21) Opp: 2022, 300 Liberty (L, 41-14)

### **RUSHING 250-299 YARDS:**

BYU: 2020, 278 vs. North Alabama (W, 66-14) Opp: 2022, 277 Arkansas (L, 52-35)

**RUSHING 200-249 YARDS:** BYU: 2022, 209, vs. SMU (W 24-23) Opp: 2023, 242, vs. Cincinnati (W,35-27)

### **RUSHING 51-100 YARDS:**

BYU: 2023, 91, at TCU (L, 44-11) Opp: 2023, 84, SUU (W, 41-16)

### **RUSHING 50 YARDS OR LESS:**

BYU: 2023, 9, at Kansas (L, 38-27 Opp: 2023, 38, vs. Sam Houston (W 14-0)

**RUSHING ZERO YARDS OR LESS:** BYU: 2017, minus-5 vs. LSU (L, 27-0) Opp: 2012, minus-5 vs. WSU (W, 30-6)

### **RUSHING 60 ATTEMPTS OR MORE:**

BYU: 2014, 62 vs Houston (W, 33-25) Opp: 2010, 65 at Air Force (L, 14-35)

# **RUSHING 50-59 ATTEMPTS:** BYU: 2019, 56 at USF (L, 27-23)

Opp: 2022, 50, vs. SMU (W 24-23)

### **RUSHING 4 TOUCHDOWNS OR MORE:**

BYU: 2021, 6 vs. Virginia (W, 66-49) BYU: 2020, 4 vs. LA Tech (W, 45-14) Opp: 2018, 4 at Washington (L, 35-7)

### FIRST DOWNS 30 OR MORE:

BYU: 2022, 30, vs. Utah Tech (W, 52-26) BYU: 2021, 36 vs. Virginia (W, 66-49) BYU: 2020, 30 vs. Texas State (W, 52-14) Opp: 2022, 34 Arkansas (L, 52-35)

### FIRST DOWNS 10 OR LESS:

BYU: 2018, 7 at Washington (L, 35-7) Opp: 2020, 10, Idaho State (W, 59-14)

### THIRD-DOWN CONVERSION 70-74%:

BYU: 2011, 71% (10/14) vs. New Mexico St (W, 42-7) Opp: 2005, 78% (7/9) at Wyoming (W, 35-21)

**THIRD-DOWN CONVERSION 75-79%:** BYU: 2011, 79% (11/14) at Oregon State (W, 38-28) Opp: 2018, 75% (9/12) at Washington (L, 35-7)

### THIRD-DOWN CONVERSION 80% OR MORE:

BYU: 2015, 89% vs. Wagner (W, 70-6) Opp: 2022, 80% (12-15) Arkansas (L, 52-35)

**THIRD-DOWN CONVERSION 90% OR MORE:** BYU: 2010, 92% (12/13) vs. Colorado State (W, 49-10)

### INDIVIDUAL OFFENSE

**ALL-PURPOSE 200-299 YARDS:**BYU: 2021, T. Allgeier, 204, vs. UAB (Bowl) (L, 23-17)
Opp: 2022, D. Hunter 244, Llberty (L, 41-14)

### ALL-PURPOSE 300 YARDS OR MORE:

BYU: 2007, A. Collie 366 at Tulsa (L, 47-55

**ALL-PURPOSE 3 PLAYERS 100 YARDS OR MORE:** BYU: 2022, C.Brooks, 147; K. Hill, 137; H. Nyberg, 113, Utah Tech (W, 52-26) BYU: 2021, T. Allgeier 291, P.Nacau 135, S.Nacua 114 vs. Virginia (W, 66-49) BYU: 2020, D. Milne 155, G. Romney 138, L. Katoa 111 vs. Troy (W. 48-7) Opp: 2022, B. Battie, 174, X. Weaver, 113, J. Horn Jr., 111 at USF (W, 50-21)

**ALL-PURPOSE 2 PLAYERS 100 YARDS OR MORE:** BYU: 2023, vs. SUU, I.Rex, 112, P.Kingston, 105 (W, 41-16) Opp: 2022, Notre Dame, M. Mayer, 118, A.Estime, 110 (L, 28-20)

### TOUCHDOWNS SCORED 4 OR MORE IN QUARTER:

BYU: 1952, D. Felt (4 rushing) at San Jose State (L, 44-27) NCAA Record

# TOUCHDOWNS SCORED 3 IN QUARTER: BYU: 2022, K. Hill (3 receiving, 20) vs. Utah Tech (W, 52-26)

### **TOUCHDOWNS SCORED 4 OR MORE IN A HALF:** BYU: 2010, L. Ashworth (4 receiving) at CSU (W, 49-10)

### **TOUCHDOWNS SCORED 3 IN A HALF:**

BYU: 2022, K. Hill (3 receiving, 1st Half) vs. Utah Tech (W, 52-26)

### INDIVIDUAL PASSING

### PASSING 600 YARDS OR MORE:

BYU: 1993, J. Walsh 619 at Utah State (L, 56-58)

**PASSING 500-599 YARDS:** BYU: 2007, M. Hall 537 at Tulsa (L, 55-47) Opp: 2016, L. Woodside 505 vs. Toledo (W, 55-53)

### PASSING 400-499 YARDS:

BYU: 2022, J. Hall, 456, vs. Utah Tech (W, 52-26) Opp: 2019, C. McDonald 493 vs. Hawai'i (L, 38-34)

PASSING NO TOUCHDOWNS: BYU: 2023, K. Slovis, vs. Sam Houston (W, 14-0) Opp: 2023, Sam Houston (W, 14-0)

### PASSING 25-29 COMPLETIONS:

BYU: 2022, J. Hall 29, at Boise State (W, 31-28) Opp: 2022, Tanner Mordecai 27, SMU (W 24-23)

# **PASSING 30-39 COMPLETIONS:** BYU: 2023, K. Slovis, 30, at Kansas (L, 38-27)

Opp: 2021, G. Cruz 34 vs. Arizona (W, 24-16)

# PASSING 40-49 COMPLETIONS: BYU: 2005, J. Beck 41 vs. Boston College (L, 3-20)

**PASSING 50-59 ATTEMPTS:**BYU: 2023, K. Slovis 51 at Kansas (L, 38-27)
BYU: 2015, T. Mangum 53 vs. UConn (W, 30-13) Opp: 2022, V. Gabilis, 50, Utah Tech (W, 52-26)

PASSING 60 ATTEMPTS OR MORE: BYU: 2014, C. Stewart 63 vs. NEV (L, 42-35)

# PASSING 7 TOUCHDOWNS OR MORE: BYU: 2008, M. Hall 7 vs. UCLA (W, 59-0)

### **PASSING 6 TOUCHDOWNS:**

BYU: 2012, J. Lark 6 at New Mexico State (W, 50-14)

### PASSING 5 TOUCHDOWNS:

BYU: 2022, J. Hall, vs. Utah Tech (W, 52-26) BYU: 2014, C. Stewart, at California (W, 42-35) Opp: 2022, KJ Jefferson, Arkansas (L, 52-35)

### **PASSING 4 TOUCHDOWNS:**

BYU: 2023, K. Slovis vs. SUU (W, 41-16) BYU: 2022, J. Hall vs. Wyojming (W, 38-24) Opp: 2023, J. Hoover at TCU (L, 44-11)

### **PASSING 3 TOUCHDOWNS:**

BYU: 2021, J. Hall vs. Arkansas (L, 52-35) Opp: 2023, E. Jones, vs. Cincinnati (W, 35-27)

### NON-QB PASSING TOUCHDOWN:

BYU: 2023, P.Kingston 37 yards to D. Smith at Arkansas (W, 38-31) BYU: 2022, C.Roberts 22 yards to J.Hall vs. No. 9 Baylor (W, 26-20) BYU: 2019, M. Simon 44-yards to M. Bushman vs. Liberty (W, 31-24)

### INDIVIDUAL RECEIVING

### RECEIVING 150-199 YARDS:

BYU: 2022, P. Nacua 157 at Boise State (W, 31-28) Opp: 2019, J. Ward 159 vs. Hawai'i (L, 38-34)

### RECEIVING 200 YARDS OR MORE:

BYU: 2008, D. Pitta 213 vs. Northern Iowa (W, 41-17)

### **RECEIVING 10-14 RECEPTIONS:**

BYU: 2022, P. Nacua, 14 (for 157), at Boise State (W, 31-28) Opp: 2022, J. Hobert, 11 (for 100), Utah Tech (W, 52-26) Opp: 2022, M. Mayer, 11 (for 118), Notre Dame (L, 28-20)

### **RECEIVING 15 RECEPTIONS OR MORE:**

BYU: 2014, M. Mathews 16 vs. NEV (L, 42-35)

### 10 or MORE RECEIVERS WITH AT LEAST 1 CATCH:

BYU: 2022, 10 at Oregon (L, 41-20) Opp: 2022, 13, at TCU (L, 44-11)

### RECEIVING 3 TOUCHDOWNS:

BYU: 2022, K. Hill, vs. Utah Tech (W, 52-26) BYU: 2020, D. Milne at Houston (W, 43-26) Opp: 2022, M. Landers, Arkansas (L, 52-35)

### RECEIVING 4 TOUCHDOWNS OR MORE:

BYU: 2012, C. Hoffman 5 at New Mexico State (W. 50-14)

RECEIVING 50-69 YARD TOUCHDOWN:
BYU: 2023, 59, C. Roberts, vs. Cincinnati (W, 35-27)
BYU: 2022, 59, K. Hill, vs. Utah Tech (W, 52-26)
BYU: 2022, 53, K.Epps from J. Hall vs. Notre Dame (L, 28-20)
Opp: 2020, S. Harris 66 yards from L. Anthony vs. LA Tech (W, 45-14)

**RECEIVING 70-79 YARD TOUCHDOWN:** BYU: 2020, D. Milne 78 at Houston (W, 43-26) Opp: 2021, D. Wicks, 70, Virginia (W, 66-49)

RECEIVING 80-YARD or more TOUCHDOWN: BYU: 2015, M. Juergens 84 vs. Boise State (W, 35-24) Opp: 2022, D. Osborne, 80, Utah Tech (W, 52-26)

### **RECEIVING THREE 100-YARD RECEIVERS:**

BYU: 2007, M.Reed 132, A.Collie 121, D.Pitta 113, vs. Tulsa (L, 55-47)

### **RECEIVING TWO 100-YARD RECEIVERS:**

BYU: 2022, P. Nacua 141, K. Epps 125, vs. Arkansas (L, 52-35) BYU: 2021, G. Romney 119, P. Nacua 102 vs. USF (W, 24-16) Opp: 2022, D. Osborne, 138; J. Hobert, 100, Utah Tech (W, 52-26)

### INDIVIDUAL RUSHING

### **RUSHING 20-29 CARRIES:**

BYU: 2023, LJ Martin 22, at Arkansas (W, 38-31) Opp: 2022, Tyler Lavine, 23 vs. SMU (W, 24-23)

**RUSHING 30-34 CARRIES:**BYU: 2021, T. Allgeier 32 at Washington St. (W, 21-19)
Opp: 2016, J. McNichols 20 @ Boise State (L, 28-27)

### **RUSHING 35 CARRIES OR MORE:**

BYU: 1976, J. Blanc 36 vs. Wyoming (L, 29-34) Opp: 2003, J. Jones 35 at Notre Dame (L, 33-14)

**RUSHING 100-149 YARDS:** BYU: 2022, C. Brooks, 102, vs. Utah Tech (W, 52-26) Opp: 2022, C. Lagas, 104 vs. Utah State (W, 38-26)

### RUSHING 150-199 YARDS: BYU: 2021, T. Allgeier 191, at Washington St. (W, 21-19) Opp: 2022, K. Mitchell, 176, ECU (L, 27-24)

**RUSHING 200 YARDS OR MORE:** BYU: 2021, T. Allgeier, 266 vs. Virginia (W, 66-49) BYU: 2021, T. Allgeier, 218 at Utah State (W, 34-20) Opp: 2022, D. Hunter, 213, at Llberty (L, 41-14)

### **RUSHING THREE 100-YARD RUSHERS:**

BYU: 2001, L. Staley 142, B. Doman 116, B. McDonald 110; vs. Tulane (W, 70-35)

### **RUSHING TWO 100-YARD RUSHERS:**

BYU: 2016, J. Williams 170 & T. Hill 101 vs. West Virginia (L, 35-32) Opp: 2017, A. Williams 114 & N. Fitzgerald 103 at Miss. State (L, 35-10)

### **RUSHING 5 TOUCHDOWNS OR MORE:**

BYU: 2016, T. Allgeier, 5 vs. Virginia (W, 66-49) BYU: 2016, J. Williams 5 vs. Toledo (W, 55-53)

RUSHING 4 TOUCHDOWNS: BYU: 2018, Katoa 4 vs. New Mexico State (W 45-10) Opp: 2002, C. Harridge 4 Air Force (L, 52-9)

### **RUSHING 3 TOUCHDOWNS:**

BYU: 2021, T. Allgeier 3 vs. UAB (Bowl) (L, 23-17) Opp: 2014, P. Lynch 3 vs. Memphis (L, 55-48 20T)

**RUSHING 50-69-YARD TOUCHDOWN:** BYU: 2022, C. Brooks, 52 at USF (W, 50-21) Opp: 2022, R. Sanders, 64, Arkansas (L, 52-35)

### **RUSHING 70-YARD TOUCHDOWN OR MORE:**

BYU: 2022, M. Davis 70, Wyoming (W, 38-24) BYU: 2022, P. Nacua, 75, at USF (W, 50-21) Opp: 2022, D. Hunter, 80, at Liberty (L, 41-14) Opp: 2011, P. McCarty 82 yards vs. Idaho (W, 42-7)

### **TEAM DEFENSE**

**TACKLES 90-99:**BYU: 2023, 92 vs. Cincinnati (W, 35-27)
Opp: 2016, 93 at Cincinnati (W, 20-3)

**TACKLES 100 OR MORE:** BYU: 2017, 107 at Mississippi State (L, 35-10) Opp: 2013, 117 at Houston (W, 47-46)

TACKLES 3 WITH DOUBLE-DIGITS:
BYU: 2023, M.Tooley 16, AJ Vongphachanh 10, H. Taggart 10 vs.
Cincinnati (W, 35-27) Opp: 2017, A. Ramseur 12, D. Sutton 10, J. Williams 10 at ECU (L, 33-17)

TACKLES 4 WITH DOUBLE-DIGITS:
BYU: 2009, Denney 13, Johnson 11, Doman 11,
Jorgensen 10 vs. Air Force (W, 38-21)
Opp: 2013, Oliphant 16, Taylor 15, McDonald 13, Mathews 12, Stewart
10, McMillian 10 at HOU (W, 47-46)

### SACKS 5 OR MORE:

BYU: 2020, 5 at Navy (W, 55-3) Opp: 2021, 5 at Baylor (L, 38-24)

### **TURNOVERS CAUSED 4-5:**

BYU: 2019, 4 vs. No. 19 ASU (W, 27-17) Opp: 2019, 4 at SDSU (L, 13-3)

**TURNOVERS CAUSED 6 OR MORE:** BYU: 2016, 6 at Utah (L, 19-20) Opp: 2017, 7 at Utah State (L, 40-24)

### INTERCEPTIONS 4 OR MORE:

BYU: 2006, 4 vs. UNLV (W, 52-7) Opp: 2017, 4 vs. UMass (L, 16-10)

### **FUMBLES RECOVERED 3-4:**

BYU: 2017, 4 vs. San Jose State (W, 41-20) Opp: 2014, 3 at Boise State (L, 21-16)

### **FUMBLES RECOVERED 5 OR MORE:**

Opp: 2011, 6 vs. Utah (L. 54-10)

**FUMBLES FORCED 5 OR MORE:** BYU: 2008, 5 vs. Northern lowa (W, 41-17) Opp: 2011, 7 vs. Utah (L, 54-10)

### SCORED A DEFENSIVE TOUCHDOWN:

BYU: 2023, INT (J. Robinson) vs. Cincinnati (W 35-27) Opp: 2023, INT, at TCU (L, 44-11)

SCORED TWO DEFENSIVE TOUCHDOWNS: BYU: 2016, 2 INT returns at Boise State (L, 27-27) Opp: 2023, FR & INT vs. Kansas (L, 38-27)

**RETURNED AN INT FOR A TOUCHDOWN:** BYU: 2023, INT vs. Cincinnati (W 35-27), J. Robinson 42 yards Opp: 2023, INT at TCU (L, 44-11)

### RETURNED TWO INTS FOR TOUCHDOWNS:

BYU: 2016, Fred Warner & Dayan Lake at Boise State (L, 28-27) Opp: 2019, F. Bernard & J. Blackmon vs. Utah (L, 30-12)

**FUMBLE RECOVERY/RETURN FOR TD:** BYU: 2018, vs. Cal (L, 21-18) Opp: 2023, FR vs. Kansas (L, 38-27)

### **SAFETY WAS SCORED:**

BYU: 2022, at USF, (W, 50-21) Opp: 2022, vs. Notre Dame (L, 28-20))

### INDIVIDUAL DEFENSE

### **TACKLES 15 OR MORE:**

BYU: 2023, M. Tooley, 16 vs. Cincinnati (W, 35-27) Opp: 2021, N. Jackson, 16 Virginia. (W, 66-49)

**TACKLES FOR LOSS 4 OR MORE:** BYU: 2015, B. Kaufusi 4 vs. Fresno State (W 52-10) Opp: 2014, T. Plummer 4.5 at UCF (L, 31-24)

**SACKS 2:**BYU: 2020, E. Tuioti-Mariner vs. N. Alabama (w, 66-14)
Opp: 2019, A. Grier 2 at USF (L, 27-23)

**SACKS 3:**BYU: 2020, T. Batty 3 vs. LA Tech (W, 45-14)
Opp: 2014, M. Brown 3 at Texas (W, 41-7)

**SACKS 4 OR MORE:**BYU: 1999, S. Gali 4 vs. New Mexico (W, 31-7)
Opp: 2008, J. Hughes 4 vs. TCU (L, 32-7)

### INTERCEPTION RETURNED FOR A TD:

BYU: 2023, J.Robinson vs. Cincinnati, 42 yards (W, 35-27) Opp: 2023, K.Logan Jr. at Kansas 30 yards (L, 38-27)

INTERCEPTIONS 2: BYU: 2023, J. Robinson, vs. Sam Houston (W 14-0) Opp: 2019, K. Bethley vs Hawai'i (L, 38-34)

### **INTERCEPTIONS 3 OR MORE:**

BYU: 2015, K. Nacua vs. Boise State (W, 35-24) Opp: 2017, J. Davis at Utah State (L, 40-24)

### FUMBLE WAS RETURNED FOR A TD:

BYU: 2018, D. Ghanwoloku vs. Cal (L, 21-18) Opp: 2023, C.Bryant at Kansas 22 yards (L, 38-27)

### **FUMBLE FORCED 2:**

BYU: 2015, B. Kaufusi 2 at Missouri (L, 20-16) Opp: 2012, K. Smith 2 at San Jose State (L, 20-14)

### **FUMBLE RECOVERIES 3 OR MORE:**

BYU: 2005, J. Luettgerodt at Wyoming (W, 35-21)

### SPECIAL TEAMS

### SCORED 15 OR MORE POINTS KICKING:

BYU: 2013, J. Sorensen 16 vs. Texas (W, 40-21) Opp: 2014, I. Frye 15 vs. UVa (W, 41-33)

### FIELD GOAL 40-49 YARDS:

BYU: 2023, W. Ferrin, 46 at TCU (L, 44-11) Opp: 2023, G. Kell, 47, 40 at TCU (L, 44-11)

**FIELD GOAL 50 YARDS OR MORE:** BYU: 2020, J. Olydroyd 54 yards vs. Troy (W, 48-7) Opp: 2022, C. Coles, 50 vs. Utah State (W, 38-26)

### FIELD GOAL 54 OR YARDS:

BYU: 2020, J. Olydroyd 54 yards vs. Troy (W, 48-7)

### FIELD GOAL BLOCK:

BYU: 2018, C. Kaufusi vs McNeese (W 30-3) Opp: 2016, D. Grant, USF (vs. J. Smith, BYU) (W, 35-27)

# FIELD GOAL BLOCKED FOR A TOUCHDOWN: BYU: 2001, R. Denney at SDSU (W, 59-21)

### FIELD GOALS 4 OR MORE CONVERTED:

BYU: 2018, S. Southam 4 vs. Arizona (W, 28-23) Opp: 2017, M. Gay 4 vs. Utah (L, 19-13)

### FIELD GOAL GAME-WINNING:

BYU: 2018, vs. Wisconsin (W, 24-21) Opp: 2022, vs. ECU (L, 27-24)

### PAT 10 OR MORE CONVERTED:

BYU: 2001, M. Payne 10 vs. Tulane (W, 70-35) 2015, T. Samson 10 vs. Wagner (W, 70-6)

**BLOCKED A PAT:**BYU: 2015, L. Taele, vs. Wagner (W 70-6)
Opp: 2012, B. Yap vs. Hawaii (W, 47-0)

### TWO-POINT CONVERSION SUCCESSFUL:

BYU: 2023, K. Slovis pass to C. Roberts, at TCU (L, 44-11) Opp: 2021, G. Cruz pass to B. Casteel vs. Arizona (W, 24-16)

### KICKOFF RETURN TEAM 150 YARDS OR MORE:

BYU: 2011, 167 vs. TCU (L, 38-28) Opp: 2022, 239, at USF (W, 50-21) Opp: 2014, 166 vs. Memphis (L, 55-48, 2)T)

### KICKOFF RETURN 100 TOTAL YARDS OR MORE:

BYU: 2016, A. Hifo 148 vs. Toledo (W, 55-53) Opp: 2022, B. Battie, 150, at USF (W, 50-21)

**KICKOFF RETURN 100 YARDS:** BYU: 1996, J. Dye vs. UTEP (W, 40-18)

**KICKOFF RETURN 50-99 YARDS:** BYU: 2016, A. Hifo 66 vs. Wyoming (W, 24-21) Opp: 2023, I. Sategna, 88, at Arkanas (W, 38-31)

### KICKOFF RETURN FOR A TOUCHDOWN:

BYU: 2014, A. Hine vs. UVa (W, 41-33) Opp: 2022, J. Horn Jr., 89, at USF (W, 50-21) Opp: 2023, I. Sategna, 88, at Arkanas (W, 38-31

# **PUNT RETURN TEAM 100 YARDS OR MORE:** BYU: 2013, 107 vs. Mid. Tenn. (W, 37-10)

### PUNT RETURN PLAY BY PLAYER OF 40 YARDS +:

BYU: 2022, Hobbs Nyberg, 42 vs. Notre Dame in Vegas (L, 28-20)

PUNT RETURN FOR A TD: BYU: 2013, J. Falslev vs. MTSU (W, 37-10) Opp: 2019, A. Fuller vs. Washington (L, 45-19)

### **PUNT WAS BLOCKED:**

BYU: 2022, by H.Taggart, vs. SUU (W, 41-10) Opp: 2015, by T. Hlcks vs. ECU (W, 45-38)

**PUNT BLOCKED FOR A TOUCHDOWN:**BYU: 2021, by K. Hill, Idaho State (W, 59-14)
Opp: 2015, by T. Hicks (rec. by Y. Bowden for TD) vs. ECU (W, 45-38)

### PUNT 60-69 YARDS:

BYU: 2023, R. Rehkow 60, at TCU (L, 44-11) Opp: 2022, R. Bauer 62, Arkansas (L, 52-35)

### PUNT 70-79 YARDS:

BYU: 2022, R. Rehkow, 71, vs. ECU (L, 27-24). BYU: 2015, J. Linehan 77 at Nebraska (W, 33-28) Opp: 2011, T. Campbell 73 at Ole Miss (W, 14-13)

### **PUNT 80 YARDS OR MORE:**

BYU: 2021, R. Rehkow 83 vs. No. 19 ASU (W, 27-17)

### PUNT AVERAGE 50 OR MORE (min. 3):

BYU: 2023, R. Rehkow 51.0 on 6 punts vs. Cincinnati (W, 35-27) Opp: 2021, J. Finn 53.7 vs. UVa (W, 66-39)

### DID NOT PUNT DURING ENTIRE GAME:

BYU: 2015, vs. Wagner (W 70-6)

### GENERAL

### **DEFEATED A RANKED OPPONENT:**

BYU: 2022, No. 21/25 BYU vs. No. 9/8 Baylor (W, 26-20) Opp: 2022, Notre Dame over No. 16 BYU (L, 28-20)

### THE LAST TIME OVERTIME WAS PLAYED:

BYU: 2022, vs. Baylor (W, 26-20) - 20

**TEAM WAS AHEAD AT HALF AND LOST:** BYU: 2019, at USF (ahead 16-7 and lost 27-23) Opp: 2022, at Arkansas (ahead 24-21 and lost 38-31)

### SHUTOUT BY OPPONENT IN FIRST HALF:

BYU: 2018, at Washington (L, 35-7) Opp: 2023, vs. Sam Houston (W 14-0)

# **SHUTOUT BY OPPONENT IN SECOND HALF:** BYU: 2022, at Liberty, (L, 41-14) Opp: 2023, vs. Sam Houston (W 14-0)

SHUTOUT BY OPPONENT:

# BYU: 2017, vs. LSU (L, 27-0) Opp: 2023, vs. Sam Houston (W 14-0)

PENALTIES 10 OR MORE: BYU: 2022, 11 (132 yds) vs. Utah Tech (W, 52-26) Opp: 2023, 14 at Arkansas (W38-31) Opp: 2022, 14 No. 8/9 Baylor (W, 26-20)

### PENALTY YARDS 100 OR MORE:

BYU: 2022, 132 yds, vs. Utah Tech (W, 52-26) Opp: 2023, 14 for 125 at Arkansas (W, 38-31)

**PENALTIES 1 OR LESS:**BYU: 2022, vs. Notre Dame, 1 (5 yards), (L, 28-20)
Opp: 2022, vs. Notre Dame, 1 (10 yards), (L, 28-20)

### NO TURNOVERS: BYU: 2023, vs. Cincinnati (W, 35-27)

Opp: 2022, Baylor vs. No. 21/25 BYU (W, 26-20)

### 4 TURNOVERS:

BYU: 2021, Boise St. (L, 26-17)

### TIME OF POSSESSION 40 MINUTES OR MORE:

BYU: 2020, 40.07 vs. Troy (W, 48-7) Opp: 2022, 40:55 vs. Notre Dame (L 28-20)

**Sam Houston** 

Rushing Gentry, John Shoemaker, Keegan Smith, Noah

Passing Shoemaker, Keegan

Receiving Smith,Noah Adeyi,Ife Gentry,John Johnson,Shane

Punting Cardell,Jadon

Punt Returns Smith,Noah Fields,Trey Hrbacek,Zach

**Kick Returns** 



	2 1 1		10 9 -2	0 0 0	10 9 0	Nyberg,Hobbs			5		22	0	14
	No.	Ya			Long	Punt Returns			No.	Ya		TD	Long
10	425	42.5	60	3	1	Rehkow,Ryan			479	53.2	65	4	
No.	Yds	Avg	Long	In20	ТВ	Punting		No.	Yds	Avg	Long	In20	ТВ
	3 2	14	0	13	5	Rex,Isaac			2	15	0	12	7
	3	28 6	0	22 8	6 3	Lassiter,Darius Fakahua,Mason			4 4	43 27	0	18 11	6 4
	3	44	0	24	9	Roberts, Chase			5	42	0	16	8
	No.	Yards	TD	Long	Tgt	Receiving		No		Yards	TD	Long	Tgt
	18-33-3	147	0	24	1	Slovis,Kedon	:	20-33-0		145	0	18	0
	C-A-I	Yds			Sack	<u>Passing</u>		C-A-I				Long	Sack
	1	5 (	) 3	0 5	3	Killystoll, Parker		1	7	U	7	0 4	7
	6 2	25 12 5 (		0 8 0 5	2.2 5	Robbins,Aidan Kingston,Parker		7 1	23 4	0	23 4	0 10 0 4	3.3 4
	8 2	20 1		0 7	2.4	Martin,LJ		16	91	0	91	0 21	5.7
N	lo. Gai			TD Lg	Avg	Rushing			Gain	Loss		TD Lg	Avg
						BYU							
	NCG 201	ic ocorco c	indrices				01	2	2 2				
		own conv ne Scores-C					0-1		1-3 2-2				
		own Conve Down Conv					2-14 0-1		·17 L-3				
		ion Time					28:27	31:					
	Penaltie	s-Yards					7-47		-66				
	Fumbles	s-Lost	<b>5</b> ,				0-0	(	0-0				
		Number-Av					10-42.5	10-53					
		otion Retur					0-0		3-0				
		Returns-Yar					0-0		21				
		turns-Yards					4-17		·22				
		OFFENSE Returns-Ya		YAKDS			57-185 0-0	67-2	.57 )-0				
		Att-Comp-I		VADDO			33-18-3	33-20					
		NG-YARDS					147		.45				
	RUSHE	S-YARDS	(NET)				24-38	34-1	.12				
	FIRST	DOWNS					11		12				

Tackles	UA-A	Total	Sacks	TFL
Williams, Trevor	5-8	13	0	1
Weaver, Ćaleb	1-4	5	0	0
Downes, Isaiah	3-2	5	0	0

No.

Yards TD

Score

**FIRST DOWNS** 

<u>Kick Returns</u> Kingston,Parker	<b>No.</b> 1	<b>Yards</b> 21	<b>TD</b>	<b>Long</b> 21
Tackles	UA-A	Total	Sacks	TFL
Bywater,Ben	3-6	9	0	1
Tóoley,Max	7-2	9	0	0
Robinson, Jakob	2-3	5	0	0

BYU

14

12

SAM

0

11

Qt	r Time	Scoring Play	V-H
1s	t 10:39	BYU - Slovis,Kedon 5 yd TD RUSH (PAT Kick by Ferrin,Will GOOD) 8-50 02:54	0-7
4tl	n 14:49	BYU - Slovis,Kedon 1 yd TD RUSH (PAT Kick by Ferrin,Will GOOD) 11-55 04:56	0-14

Long

2nd

3rd

3rd

4th

4th

00:30

11:00

00:36

09:39

05:15



3-27

10-27

10-34 10-41

16-41

	SUU	BYU
Score	16	41
FIRST DOWNS	16	18
RUSHES-YARDS (NET)	27-84	23-46
PASSING-YARDS (NET)	262	348
Passes Att-Comp-Int	33-17-1	32-22-1
TOTAL OFFENSE PLAYS-YARDS	60-346	55-394
Fumble Returns-Yards	0-0	1-0
Punt Returns-Yards	3-2	216
Kickoff Returns-Yards	0-0	3-87
Interception Returns-Yards	1-0	1-0
Punts (Number-Avg)	6-34.2	6-45.0
Fumbles-Lost	2-1	0-0
Penalties-Yards	5-43	3-25
Possession Time	31:19	28:41
Third-Down Conversions	8-16	3-10
Fourth-Down Conversions	0-0	2-2
Red-Zone Scores-Chances	2-2	4-4

		Third-Down Conversions Fourth-Down Conversions		8-16 0-(				
		Red-Zone Scores-Chances		2-2				
South	nern Uta	1		BYU				
Rushin		No. Gain Loss Net TD	Lg Avg	Rushing	No. Gair	ı Loss Net	TD Lg	Avg
	n,Targhee	7 32 0 32 1		Martin,LJ	6 28		0 17	4.5
Wissler,	Braedon	11 25 2 23 0	8 2.1	Smith, Deion	7 2		1 7	
Robison	n,Grady	3 13 0 13 0	11 4.3	Robbins,Aidan	3 6	5 0 6	0 3	2
Passin	g	C-A-I Yds TD Loi	ng Sack	Passing	C-A-I	Yds TD	Long	Sack
Berry,Ja		0-1-0 0 0	0 0	Slovis,Kedon	22-32-1	348 4	65	0
	roke,Ethan		27 0					
Robison Miller,Ju		0-1-0 0 0 16-30-1 235 1	0 0 33 0					
i illici, sc	13(11)	10 30 1 233 1	33 0					
Receiv			<u>ong Tgt</u>	Receiving	No.	Yards TD	Long	Tgt
Mitchell		7 135 0	30 13	Roberts, Chase	6	84 1	39	8
Wooder	n,isaian in,Francisco	6 87 1 2 24 0	33 8 18 2	Lassiter,Darius Rex,Isaac	5 4	73 1 112 1	42 65	7
Patrick .		2 16 0	11 5	Hill,Keanu	3	41 1	25	9
	,			,	_			
<u>Puntin</u>			In20 TB	Punting	No. Yds			
Miller,Ju		1 33 33 33 4 164 41 49	1 0	Rehkow,Ryan	5 225	45 (	54	2 0
Vigil, Aly TEAM	/as	4 164 41 49 1 8 8 8	$\begin{array}{ccc} 1 & 0 \\ 0 & 0 \end{array}$					
	eturns	No. Yards TD		Punt Returns	No		TD	Long
	roke,Ethan	2 3 0		Nyberg,Hobbs		1 0	0	0
Wooder	n,isaian	1 -1 0	0					
Kick Re	eturns	No. Yards TD	Long	Kick Returns	N		TD	Long
				Kingston,Parker		3 87	0	41
<b>Tackle</b>			acks TFL	<b>Tackles</b>	UA-A	Total	Sacks	TFL
	allard,Tre	5-2 7	0 1	Bywater,Ben	2-5	7	0	0.5
	it-Johnson,I	aCarea 2-4 6 0-5 5	0 0	Slade,Ethan	4-3 2-3	7 5	0	0 0.5
Nellenis	s,Aubrey	0-5 5	0 0	Tooley,Max	2-3	5	U	0.5
Qtr	Time	Scoring Play					V	-Н
1st	07:17	SUU - Graham, Tyler 29 yd FG 9-52 04:06					3	-0
1st	01:03	BYU - Rex, Isaac 20 yd TD PASS from Slovis, Ked	don 9-85 04:23				3	-6
2nd	12:36	BYU - Hill, Keanu 8 yd TD PASS from Slovis, Ked	on (PAT Kick by	Ferrin, Will GOOD) 5-36 02:12				13
2nd	05:47	BYU - Lassiter, Darius 42 yd TD PASS from Slovi	s,Kedon (PAT K	ick by Ferrin, Will GOOD) 8-78 04:22			3-	20

BYU - Smith, Deion 2 yd TD RUSH (PAT Kick by Ferrin, Will GOOD) 3-70 00:37 SUU - Wooden, Isaiah 33 yd TD PASS from Miller, Justin (PAT Kick by Graham, Tyler GOOD) 7-75 04:00

BYU - Slovis, Kedon 6 yd TD RUSH (PAT Kick by Ferrin, Will GOOD) 7-72 03:25 BYU - Roberts, Chase 39 yd TD PASS from Slovis, Kedon (PAT Kick by Ferrin, Will GOOD) 1-39 00:09

SUU - Lambson, Targhee 2 yd TD RUSH 8-75 04:24

3rd

3rd

4th

04:43

01:52 08:00 BYU - W.Ferrin 43 yd FG 6-24 2:31

BYU - P.Kingston 20 yd TD PASS from K.Slovis (PAT KICK by W.Ferrin GOOD) 1-20 0:10 BYU - C.Roberts 7 yd TD PASS from K.Slovis (PAT KICK by W.Ferrin GOOD) 9-69 4:46



24-31 31-31

38-31

	BYU	ARK
Score	38	31
FIRST DOWNS	17	21
RUSHES-YARDS (NET)	31-77	39-177
PASSING-YARDS (NET)	204	247
Passes Att-Comp-Int	26-14-0	35-24-1
TOTAL OFFENSE PLAYS-YARDS	57-281	74-424
Fumble Returns-Yards	1-0	1-1
Punt Returns-Yards	2-11	3-95
Kickoff Returns-Yards	2-56	3-49
Interception Returns-Yards	1-24	0-0
Punts (Number-Avg)	7-45.4	7-39.8
Fumbles-Lost	2-1	2-1
Penalties-Yards	7-45	14-125
Possession Time	24:50	33:15
Third-Down Conversions	4-13	2-13
Fourth-Down Conversions	0-0	1-2
Red-Zone Scores-Chances	4-4	3-3

				ssion Tin					24:50	33:15				
					onversions				4-13	2-13				
					Conversions	3			0-0	1-2				
			Red-Z	one Sco	res-Chances	5			4-4	3-3				
BYU								Arkansas						
Rushin	a	No.	Gain	Loss	Net	TD Lg	Ava	Rushing	No.	Gain	Loss	Net	TD La	Avg
L.Martin		23	92	15	77	2 45	3.3	A.Green	9	89	3	86	2 55	
D.Smith		2	5	0	5	0 5	2.5	R.Dubinion	13	47	Õ	47	0 15	
P.Kingst	on	1	3	0	3	0 3	3	K.Jefferson	13	40	19	21	0 19	1.6
Passing	g	C-A-	I	Yds	TD	Long	Sack	Passing	C-A	-I	Yds	TD	Long	Sack
K.Slovis		13-25		167	2	37	3	K.Jefferson	24-35	5-1	247	1	30	4
P.Kingst	on	1-1-0	)	37	1	37	0							
Receiv	ing	No.	Yard		Long	g Tgt	YAC	Receiving	No.	Yard		Lon		YAC
I.Rex		4	5				35	A.Armstrong	9		0 8	2		41
P.Kingst		3	40				34	L.Hasz	4		8 1		0 6	15 21 3
C.Rober L.Martin		2 2	12			7 4 1 2	5 32	I.TeSlaa J.Wilson	4 2		6 0	1		21
Limaiuii		2	1.	1 0	1.	1 2	32	J.VVIISOI1	2	1	.0 0		3 3	3
<u>Punting</u>		No.	Yds	Avg	Long	In2	0 TB	<u>Punting</u>	No.	Yds	Avg	Long	In2	20 TB
R.Rehko	W	7	318	45.4	54		2 0	M.Fletcher	6	239	39.8	54		3 0
Punt R	eturns		No	).	Yards	TD	Long	Punt Returns		No.	i	Yards	TD	Long
H.Nyber	rg		2	2	11	0	7	I.Sategna		3		95	1	88
Kick Re	eturns		No.		Yards	TD	Long	Kick Returns		No.	,	Yards	TD	Long
P.Kingst	on		2	2	56	0	46	I.Sategna		3		49	0	29
Tackles	•		UA-A		Total	Sacks	TFL	Tackles	UA-A		Tota	ı	Sacks	TFL
J.Robins				4-6	10	0	0	J.Thomas	<u> </u>	6-3	1000		0	0
	hachanh			4-6	10	Ŏ	ŏ	C.Paul Jr.		3-4	7		ŏ	
T.Batty			4	4-5	9	1.5	1.5	L.Jackson		4-1	5		1.5	1.5 3.5
Qtr	Time	Scoring Pla	у										v	/-H
1st	13:21	ARK - A.Gree	n 55 vd TI	D RUSH	(PAT KICK	C by C.Little	e GOOD	) 4-75 1:39						0-7
1st	11:29	ARK - I.Sated											0	-14
1st	08:28							y W.Ferrin GOOD) 2-53 0:52						'-14
1st	02:24	BYU - L.Marti												4-14
2nd	12:54	BYU - L.Mart												1-14
2nd	01:43							C.Little GOOD) 10-70 5:32						1-21
2nd	00:00	ARK - C.Little	,				,							1-24
3rd	11:41	ARK - A.Gree	,			by C.Little	GOOD)	4-53 1:57						1-31
3rd	04:42	DVII W Form				-, 0.2.00								1_31

BYU

13:36 08:02

01:33

KAN - Keller, Seth 23 yd FG 12-69 06:29

4th

4th 4th



20-35 27-35

27-38

	BYU	KAN
Score	27	38
FIRST DOWNS	23	23
RUSHES-YARDS (NET)	22-9	37-221
PASSING-YARDS (NET)	357	130
Passes Att-Comp-Int	51-30-2	19-14-0
TOTAL OFFENSE PLAYS-YARDS	73-366	56-351
Fumble Returns-Yards	0-0	1-22
Punt Returns-Yards	0-0	1-13
Kickoff Returns-Yards	1-25	3-47
Interception Returns-Yards	0-0	2-54
Punts (Number-Avg)	1-35.0	1-42.0
Fumbles-Lost	2-1	0-0
Penalties-Yards	3-30	7-70
Possession Time	30:05	29:55
Third-Down Conversions	6-14	4-8
Fourth-Down Conversions	2-4	0-1
Red-Zone Scores-Chances	5-5	4-4

**Kansas** 

010									Kansas						
Rushii		No.	Gain	Loss	Net	TD	Lg	Avg	Rushing N	No.	Gain	Loss	Net	TD Lg	Avg
Martin,		11	30	2	28	0	7	2.5		17	93	2	91	0 21	5.4
Smith,		4	10	0	10	0	6	2.5	Hishaw, Daniel	8	62	2	60	0 24	7.5
Marion	,Keelan	1	6	0	6	1	6	6	Daniels, Jalon	9	66	12	54	0 17	6
<u>Passin</u>		C-A-I			TD	Long		Sack	Passing	C-A-I			D_	Long	Sack
Slovis,	Kedon	30-51-	2	357	2	50	)	3	Daniels, Jalon	14-19-0	)	130	3	24	1
Receiv	_	N	0.	Yards	TD		ng	Tgt	Receiving		No.	Yards	TD	Long	<u>Tgt</u>
	r,Darius		8	84	1		22	11	Arnold, Lawrence		4	34	0	17	5
Rex,Isa	aac s,Chase		/	76 89	0		16 50	13 10	Neal, Devin		3	14 27	0	11 24	3
Hill,Kea			3	34	0		15	7	Casey,Jared Skinner,Quentin		2	22	0	21	3 2 3
i illi,ixcc	ai iu		3	31	U		13	,	Skiriici, Queriuri		2	22	U	21	3
<u>Puntir</u>	ng	No.	Yds	Avg	Lon	<b>g</b> ]	In20	TB	<u>Punting</u>	No.	Yds	Avg	Lon	ig In2	0 TB
Rehkov	v,Ryan	1	35	35	3	5	0	0	Greaves, Damon	2	84	42	2	13	1 0
Punt F	Returns		No.	Y	ards	TD	L	<u>Long</u>	Punt Returns		No.	Ya	rds	TD	Long
									Locklin,Torry		1		13	0	13
	eturns		No.	Y	ards	TD	L	Long	Kick Returns		No.	Ya	rds	TD	Long
Marion	,Keelan		1		25	0		25	Wilson,Trevor		3		47	0	19
Tackle			UA-A		otal	Sac	cks	TFL	<b>Tackles</b>	U	A-A	Tot	al	Sacks	TFL
Bywate				-1	10		1	1.5	Booker, Austin		6-1		7	1.5	2.5
	nachanh,AJ			-2	7		0	1.5	Burroughs, O.J.		5-1		6	0	0.5
Wall, Ta	inner		3	-3	6		0	0	Logan Jr.,Kenny		3-1		4	0	0
Qtr	Time	Scoring Play												V.	·H
1st	10:38	KAN - Bryant,Co	bee 22 y	d TD FUN	4B RET	URN (P	PAT Kic	k by k	(eller,Seth GOOD)					0	-7
1st	05:48	BYU - Lassiter, Da	arius 7 y	d TD PAS	S from	Slovis,	Kedon	(PAT	Kick by Ferrin, Will GOOD) 10-75 04:50					7	-7
1st	01:33	KAN - Kardell, Tre	evor 15	d TD PAS	SS from	Daniel	ls,Jalor	n (PAT	Kick by Keller, Seth GOOD) 8-86 04:10					7-	14
2nd	11:00								by Ferrin, Will GOOD) 13-75 05:25					14	-14
2nd	00:13	BYU - Ferrin, Will				•	,		,					17	-14
3rd	14:38	KAN - 30 yd TD				v Kellei	r.Seth	GOOD	0)						-21
3rd	10:55	BYU - Ferrin, Will				,	,		,						-21
3rd	04:53					aniels.1	alon (F	PAT Ki	ck by Keller,Seth GOOD) 10-75 06:05						-28
4th	13:36								(ick by Kaller Seth COOD) 7-64 03:38						35

KAN - Grimm,Luke 13 yd TD PASS from Daniels,Jalon (PAT Kick by Keller,Seth GOOD) 7-64 03:38 BYU - Marion,Keelan 6 yd TD RUSH (PAT Kick by Ferrin,Will GOOD) 12-75 05:34

Cincinnati

Passing Jones,Emory

Rushing
Jones,Emory
Kiner,Corey
Montgomery,Myles

Receiving Henderson,Xzavier Smith,Braden Metayer,Chamon Kiner,Corey

Punting Fletcher, Mason

Punt Returns Smith,Braden

**Kick Returns** 

Tackles
Pace,Deshawn
Dingle,Jack
Threats,Bryon



		CIN	BYU				
Score		27	35				
FIRST DOWNS		26	17				
RUSHES-YARDS (NET)		47-242	28-70				
PASSING-YARDS (NET)		256	225				
Passes Att-Comp-Int		37-23-1	25-14-0				
TOTAL OFFENSE PLAYS-YARDS		84-498	53-295				
Fumble Returns-Yards		0-0	1-0				
Punt Returns-Yards		2-2	11				
Kickoff Returns-Yards Interception Returns-Yards		0-0 0-0	2-18 1-42				
Punts (Number-Avg)		0-0 3-41.7	3-51.0				
Fumbles-Lost		3-41./ 1-1	2-0				
Penalties-Yards		7-63	4-25				
Possession Time		35:01	24:59				
Third-Down Conversions		9-18	4-11				
Fourth-Down Conversions		1-3	0-0				
Red-Zone Scores-Chances		2-2	1-2				
	BYU						
No. Gain Loss Net TD Lg Avg	Rushing	No.	Gain	Loss	Net	TD L	g Avg
14 104 10 94 0 20 6.7	Martin,LJ	16	73	7	66		9 4.1
19 78 1 77 0 12 4.1	Davis, Miles	4	18	1	17		11 4.3
12 61 0 61 0 11 5.1	Slovis,Kedon	2	4	0	4	0	3 2
C-A-I Yds TD Long Sack	Passing	С	-A-I	Yds	TD	Long	Sack
C-A-I         Yds         TD         Long         Sack           23-37-1         256         3         31         1	Slovis,Kedon	13	-24-0	223	2	59	0
		13					
23-37-1 256 3 31 1	Slovis,Kedon Martin,LJ	13	-24-0 -1-0	223 2	2 0	59 2	0
23-37-1 256 3 31 1  No. Yards TD Long Tgt	Slovis,Kedon Martin,LJ Receiving	13	-24-0 -1-0 <b>No.</b>	223 2 <b>Yards</b>	2 0 <b>TD</b>	59 2 <b>Lo</b> r	0 0 <b>ng Tgt</b>
23-37-1 256 3 31 1  No. Yards TD Long Tgt 7 74 0 23 9 4 72 1 31 6	Slovis, Kedon Martin, LJ <b>Receiving</b> Roberts, Chase	13	-24-0 -1-0	223 2	2 0	59 2 <b>Lo</b> i	0 0 <b>ng Tgt</b>
No.         Yards         TD         Long         Tgt           7         74         0         23         9           4         72         1         31         6           3         59         2         27         4	Slovis,Kedon Martin,LJ Receiving Roberts,Chase Hill,Keanu Lassiter,Darius	13	-24-0 -1-0 <b>No.</b> 6 3 1	223 2 <b>Yards</b> 131 41 22	2 0 <b>TD</b> 1 0 1	59 2 <b>Lo</b> i	0 0 <b>ng Tgt</b> 59 9 23 8 22 2
23-37-1 256 3 31 1  No. Yards TD Long Tgt 7 74 0 23 9 4 72 1 31 6	Slovis,Kedon Martin,LJ Receiving Roberts,Chase Hill,Keanu	13	-24-0 -1-0 <b>No.</b> 6 3	223 2 <b>Yards</b> 131 41	2 0 <b>TD</b> 1 0	59 2 <b>Lo</b> i	0 0 <b>ng Tgt</b>
No.         Yards         TD         Long         Tgt           7         74         0         23         9           4         72         1         31         6           3         59         2         27         4           3         12         0         5         4	Receiving Roberts, Chase Hill, Keanu Lassiter, Darius Rex, Isaac	13	-24-0 -1-0 <b>No.</b> 6 3 1	223 2 <b>Yards</b> 131 41 22 14	2 0 <b>TD</b> 1 0 1	59 2 <b>Lor</b>	0 0 <b>ng Tgt</b> 59 9 23 8 22 2 14 4
No.         Yards         TD         Long         Tgt           7         74         0         23         9           4         72         1         31         6           3         59         2         27         4	Slovis,Kedon Martin,LJ Receiving Roberts,Chase Hill,Keanu Lassiter,Darius	13	-24-0 -1-0 <b>No.</b> 6 3 1	223 2 <b>Yards</b> 131 41 22	2 0 <b>TD</b> 1 0 1 0	59 2 <b>Lor</b>	0 0 <b>ng Tgt</b> 59 9 23 8 22 2
No.   Yards   TD   Long   Tgt	Slovis,Kedon Martin,LJ  Receiving Roberts,Chase Hill,Keanu Lassiter,Darius Rex,Isaac  Punting Rehkow,Ryan	13	-24-0 -1-0 No. 6 3 1 1 0. Yds 6 306	223 2 <b>Yards</b> 131 41 22 14 <b>Avg</b> 51	2 0 <b>TD</b> 1 0 1 0	59 2 <b>Lo</b> i	0 0 <b>ng Tgt</b> 59 9 23 8 22 2 14 4 <b>n20 TB</b> 3 2
No.   Yards   TD   Long   Tqt	Receiving Roberts,Chase Hill,Keanu Lassiter,Darius Rex,Isaac Punting Rehkow,Ryan Punt Returns	13	-24-0 -1-0 No. 6 3 1 1 0. Yds 6 306 No.	223 2 <b>Yards</b> 131 41 22 14 <b>Avg</b> 51	2 0 <b>TD</b> 1 0 1 0 <b>Lon</b>	59 2 <b>Loi</b> <b>19</b> 166 <b>TD</b>	0 0 <b>ng Tgt</b> 59 9 23 8 22 2 14 4 <b>n20 TB</b> 3 2 <b>Long</b>
No.   Yards   TD   Long   Tgt	Slovis,Kedon Martin,LJ  Receiving Roberts,Chase Hill,Keanu Lassiter,Darius Rex,Isaac  Punting Rehkow,Ryan	13	-24-0 -1-0 No. 6 3 1 1 0. Yds 6 306	223 2 <b>Yards</b> 131 41 22 14 <b>Avg</b> 51	2 0 <b>TD</b> 1 0 1 0	59 2 <b>Lo</b> i	0 0 <b>ng Tgt</b> 59 9 23 8 22 2 14 4 <b>n20 TB</b> 3 2
No.   Yards   TD   Long   Tqt	Receiving Roberts,Chase Hill,Keanu Lassiter,Darius Rex,Isaac Punting Rehkow,Ryan Punt Returns	13	-24-0 -1-0 No. 6 3 1 1 0. Yds 6 306 No.	223 2 <b>Yards</b> 131 41 22 14 <b>Avg</b> 51	2 0 <b>TD</b> 1 0 1 0 <b>Lon</b>	59 2 <b>Loi</b> <b>19</b> 166 <b>TD</b>	0 0 <b>ng Tgt</b> 59 9 23 8 22 2 14 4 <b>n20 TB</b> 3 2 <b>Long</b>
No.   Yards   TD   Long   Tqt	Receiving Roberts, Chase Hill, Keanu Lassiter, Darius Rex, Isaac  Punting Rehkow, Ryan  Punt Returns Nyberg, Hobbs  Kick Returns Marion, Keelan	13	-24-0 -1-0 No. 6 3 1 1 0. Yds 6 306 No. 1 No. 1	223 2 <b>Yards</b> 131 41 22 14 <b>Avg</b> 51	2 0 TD 1 0 1 0 Lon 6 (ards -1	59 2 <b>Lor</b> 66 <b>TD</b> 0 <b>TD</b>	0 0 0 <b>ng Tgt</b> 59 9 23 8 22 2 14 4 <b>n20 TB</b> 3 2 <b>Long</b> 0 18
No.   Yards   TD   Long   Tqt	Receiving Roberts, Chase Hill, Keanu Lassiter, Darius Rex, Isaac  Punting Rehkow, Ryan  Punt Returns Nyberg, Hobbs  Kick Returns	13	-24-0 -1-0 No. 6 3 1 1 o. Yds 6 306 No. 1 No.	223 2 <b>Yards</b> 131 41 22 14 <b>Avg</b> 51	2 0 <b>TD</b> 1 0 1 0 <b>Lon</b> 6 (ards -1	59 2 <b>Lor</b> <b>196</b> <b>TD</b> 0	0 0 0 7 7 7 7 8 9 23 8 22 2 14 4 7 7 8 7 7 8 7 9 7 9 7 9 7 1 7 1 7 1 7 1 7 1 7 1 7 1
No.   Yards   TD   Long   Tqt	Receiving Roberts, Chase Hill, Keanu Lassiter, Darius Rex, Isaac  Punting Rehkow, Ryan  Punt Returns Nyberg, Hobbs  Kick Returns Roberts, Chase	13	-24-0 -1-0 No. 6 3 1 1 0. Yds 6 306 No. 1 No. 1	223 2 Yards 131 41 22 14 Avg 51	2 0 TD 1 0 1 0 Lon 6 (ards -1 (ards 1 8	59 2 <b>Lor</b> 66 <b>TD</b> 0 <b>TD</b> 0	0 0 0 159 9 23 8 22 2 14 4 120 TB 3 2 100 Long 18 0
No.   Yards   TD   Long   Tqt	Receiving Roberts, Chase Hill, Keanu Lassiter, Darius Rex, Isaac  Punting Rehkow, Ryan  Punt Returns Nyberg, Hobbs  Kick Returns Marion, Keelan Roberts, Chase  Tackles	13	-24-0 -1-0 No. 6 3 1 1 o. Yds 6 306 No. 1 No. 1 UA-A	223 2 Yards 131 41 22 14 Avg 51	2 0 TD 1 0 1 0 Lon 6 (ards -1 (ards 0	59 2 <b>Lor</b> 66 <b>TD</b> 0 <b>TD</b>	0 0 0 159 9 23 8 22 2 14 4 1020 TB 3 2 1090 1090 1090 1090 1090 1090 1090 1090
No.   Yards   TD   Long   Tgt	Receiving Roberts, Chase Hill, Keanu Lassiter, Darius Rex, Isaac  Punting Rehkow, Ryan  Punt Returns Nyberg, Hobbs  Kick Returns Marion, Keelan Roberts, Chase  Tackles Tooley, Max	13	-24-0 -1-0 No. 6 3 1 1 o. Yds 6 306 No. 1 No. 1 UA-A	223 2 Yards 131 41 22 14 Avg 51	2 0 TD 1 0 1 0 Lon 6 (ards -1 (ards 1 8	59 2 <b>Lor</b> 66 <b>TD</b> 0 <b>TD</b> 0	0 0 0 19 159 9 23 8 22 2 14 4 18 3 2 19 18 0 18 0
No.   Yards   TD   Long   Tqt     7	Receiving Roberts, Chase Hill, Keanu Lassiter, Darius Rex, Isaac  Punting Rehkow, Ryan  Punt Returns Nyberg, Hobbs  Kick Returns Marion, Keelan Roberts, Chase  Tackles	13	-24-0 -1-0 No. 6 3 1 1 o. Yds 6 306 No. 1 No. 1 UA-A	223 2 Yards 131 41 22 14 Avg 51 Y	2 0 TD 1 0 1 0 Lon 6 (ards -1 18 0	59 2 <b>Lor</b> 66 <b>TD</b> 0 <b>TD</b> 0	0 0 0 10 159 9 23 8 22 2 14 4 18 3 2 2 14 14 16 16 17 18 0 18 0 18 0

Qtr	Time	Scoring Play	V-H
1st	08:28	BYU - Robinson,Jakob 42 yd TD INT RETURN (PAT Kick by Ferrin,Will GOOD)	0-7
2nd	10:59	CIN - Metayer, Chamon 27 yd TD PASS from Jones, Emory (PAT Kick by Brown, Carter GOOD) 17-90 06:49	7-7
2nd	00:44	CIN - Brown,Carter 33 yd FG 9-42 02:49	10-7
2nd	00:06	BYU - Lassiter, Darius 22 yd TD PASS from Slovis, Kedon (PAT Kick by Ferrin, Will GOOD) 3-82 00:30	10-14
3rd	11:38	BYU - Martin,LJ 29 yd TD RUSH (PAT Kick by Ferrin,Will GOOD) 5-73 02:02	10-21
3rd	05:24	CIN - Brown,Carter 22 yd FG 14-71 06:14	13-21
3rd	02:53	BYU - Roberts,Chase 59 yd TD PASS from Slovis,Kedon (PAT Kick by Ferrin,Will GOOD) 4-75 02:31	13-28
3rd	00:59	CIN - Metayer,Chamon 23 yd TD PASS from Jones,Emory (PAT Kick by Brown,Carter GOOD) 5-75 01:54	20-28
4th	12:41	BYU - Martin,LJ 1 yd TD RUSH (PAT Kick by Ferrin,Will GOOD) 5-15 02:19	20-35
4th	00:26	CIN - Smith, Braden 31 yd TD PASS from Jones, Emory (PAT Kick by Brown, Carter GOOD) 8-80 01:10	27-35



	BYU	TCU
Score	11	44
FIRST DOWNS	15	30
RUSHES-YARDS (NET)	32-91	27-137
PASSING-YARDS (NET)	152	447
Passes Att-Comp-Int	34-15-1	59-38-2
TOTAL OFFENSE PLAYS-YARDS	66-243	86-584
Fumble Returns-Yards	0-0	1-0
Punt Returns-Yards	1-0	1-2
Kickoff Returns-Yards	4-91	3-50
Interception Returns-Yards	2-17	1-35
Punts (Number-Avg)	7-44.7	7-44.0
Fumbles-Lost	1-1	1-0
Penalties-Yards	5-50	7-59
Possession Time	29:22	30:38
Third-Down Conversions	2-14	12-19
Fourth-Down Conversions	1-3	0-1
Red-Zone Scores-Chances	2-3	4-5

	Red-Z	one Scores-Chances				2-3	4-5			
BYU Rushing Martin,LJ Davis,Miles Lassiter,Darius	No. Gair 14 58 10 47 1	3 2 56 7 0 47	<b>TD Lg</b> 0 19 0 11 0 5	<b>Avg</b> 4 4.7 5	<b>TCU Rushing</b> Bailey,Emani Cook,Cam Hoover,Josh	<b>No.</b> 13 4 1	<b>Gain</b> 62 27 26	1 0	61 0 27 0 26 0	<b>Lg Avg</b> 25 4.7 16 6.8 26 26
Passing Slovis,Kedon	<b>C-A-I</b> 15-34-1	Yds TD 152 0		<b>Sack</b> 3	Passing Hoover,Josh Tisdale,Grant	<b>C-/</b> 37-5 1-1	<b>\-I</b> 8-2	<b>Yds TD</b> 439 4 8 0	<b>Lon</b>	
Receiving Martin,LJ Roberts,Chase Kingston,Parker Epps,Kody	No. 4 3 2 2	Yards         TD           19         0           63         0           49         0           14         0	Long 13 39 42 7	<b>Tgt</b> 5 6 5 4	Receiving Robinson,Jaylon Richardson,JP Williams,Savion Wiley,Jared		<b>No.</b> 7 6 6 4	Yards 68 104 77 20	TD L 0 1 1 1	13 7 42 8 16 11 7 5
<b>Punting</b> Rehkow,Ryan	<b>No. Yds</b> 7 313	<b>Avg Lon</b> 44.7 6		<b>TB</b>	<b>Punting</b> Sandy,Jordy	<b>No.</b> 1	<b>Yds</b> 44	<b>Avg l</b> 44	<b>_ong</b> 44	<b>In20 TB</b> 0 0
Punt Returns Kingston,Parker	No.	1 0	0	<b>ong</b> 0	Punt Returns Richardson,JP		No. 1	Yard	2 0	<b>Long</b> 2
Kick Returns Marion,Keelan Nyberg,Hobbs	No. 3 1	<b>Yards</b> 3 76 15	<b>TD L</b> 0 0	<b>ong</b> 40 15	Kick Returns Everhart,Major		<b>No.</b> 3	Yard	<u>ls TD</u>	<b>Long</b> 19
Tackles Slade,Ethan Rex,Preston Tooley,Max	7-1 5-3 3-3	<b>Total</b> 8  8  6	<b>Sacks</b> 0 0 0 0	<b>TFL</b> 0 0 0	<b>Tackles</b> Banks Jr.,Shad Obiazor,Namdi Perry,Mark		6-1 3-3 4-0	<b>Total</b> 7 6 4	Sa	cks         TFL           0         1           1         1           0         0

Qtr	Time	Scoring Play	V-H
1st	13:40	TCU - Bradford,Millard 35 yd TD INT RETURN (PAT Kick by Kell,Griffin GOOD)	0-7
1st	10:09	TCU - Richardson, JP 42 yd TD PASS from Hoover, Josh (PAT Kick by Kell, Griffin GOOD) 7-68 01:57	0-14
2nd	13:15	TCU - Kell,Griffin 40 yd FG 6-21 01:45	0-17
2nd	08:09	TCU - Wiley, Jared 7 yd TD PASS from Hoover, Josh (PAT Kick by Kell, Griffin GOOD) 5-42 01:49	0-24
2nd	03:15	BYU - Marion, Keelan 3 yd TD RUSH (PAT Pass by Roberts, Chase GOOD) 10-84 04:47	8-24
2nd	00:40	TCU - Williams, Savion 7 yd TD PASS from Hoover, Josh (PAT Kick by Kell, Griffin GOOD) 9-81 02:29	8-31
3rd	12:55	TCU - Thompson, Warren 14 yd TD PASS from Hoover, Josh (PAT Kick by Kell, Griffin GOOD) 8-82 01:59	8-38
3rd	10:29	BYU - Ferrin, Will 46 yd FG 6-30 02:19	11-38
3rd	06:43	TCU - Kell,Griffin 35 yd FG 12-67 03:40	11-41
4th	06:18	TCU - Kell Griffin 47 vd FG 6-34 02:26	11-44



### 2023-24 BYU Football Game Results All games

Page 1/1 **as of Oct 14, 2023** 

### **Team Results**

	Date	Opponent		Score	Overall	Conf	Time	Attend
	09/02/2023	Sam Houston	W	14-0	1-0	0-0	3:20	59006
	09/09/2023	Southern Utah	W	41-16	2-0	0-0	3:13	60834
	09/16/2023	at Arkansas	W	38-31	3-0	0-0	3:40	74821
*	09/23/2023	at Kansas	L	27-38	3-1	0-1	3:14	47233
*	09/29/2023	Cincinnati	W	35-27	4-1	1-1	3:26	63834
*	10/14/2023	at TCU	L	11-44	4-2	1-2	3:28	44599



### 2023-24 BYU Football Overall Team Statistics All games

### **Team Statistics**

	ВҮИ	OPP
Scoring	166	156
Points per game	27.7	26.0
Points Off Turnovers	42	31
First Downs	102	126
Rushing	23	46
Passing	67	75
Penalty	12	5
Rushing Yardage	405	899
Yards gained rushing	565	975
Yards lost rushing	160	76
Rushing attempts	170	201
Average per rush	2.4	4.5
Average per game	67.5	149.8
TDs Rushing	10	3
Passing Yardage	1431	1489
Comp-Att-Int	115-201-4	134-216-8
Average per pass	7.1	6.9
Average per catch	12.4	11.1
Average per game	238.5	248.2
TDs Passing	11	12
Total offense	1836	2388
Total plays	371	417
Average per play	4.9	5.7
Average per game	306.0	398.0
Kick returns: #-Yards	13-298	9-171
Punt returns: #-Yards	10-32	15-115
Int returns: #-Yards	8-83	4-89
Kick return average	22.9	19.0
Punt return average	3.2	7.7
Int return average	10.4	22.3
Fumbles-Lost	7-3	6-3
Penalties-Yards	30-241	47-407
Average per game	40.2	67.8
Punts-Yards	34-1637	28-1122
Average per punt	48.1	40.1
Net punt average	42.7	38.3
Kickoffs-Yards	32-2043	32-1979
Average per kick	63.8	61.8
Net kick average	40.3	37.1
Time of possession / game	28:15	31:45
3rd-down conversion	24/79	37/88
3rd-down pct	30%	42%
4rd-down conversion	6/12	2/8





### 2023-24 BYU Football Overall Team Statistics All games

Page 2/2 as of Oct 14, 2023

	ВҮИ	OPP
4rd-down pct	50%	25%
Sacks by-Yards	7-59	9-67
Misc Yards	0	0
Touchdowns scored	22	19
Field goals - attempts	4-6	8-10
On-Side kicks	0-0	0-1
Red-zone scores	(18-20) 90%	(15-18) 83%
Red-zone touchdowns	(14-20) 70%	(9-18) 50%
PAT-attempts	(20-21) 95%	(18-19) 95%
2-point conversion-attempts	(1-1) 100%	(0-0) 0%
Attendance	183674	166653
Games / Avg per game	3/61225	3/55551
Neutral site games	-	0/0

# **Score by Periods**

Team	1st	2nd	3rd	4th	ОТ	ТОТ
BYU	41	53	37	35	0	166
Opponents	45	37	48	26	0	156



### 2023-24 BYU Football Combined Team Statistics All games

### **Team Results**

	Date	Opponent		Score	Att.
	09/02/2023	Sam Houston	W	14-0	59006
	09/09/2023	Southern Utah	W	41-16	60834
	09/16/2023	at Arkansas	w	38-31	74821
*	09/23/2023	at Kansas	L	27-38	47233
*	09/29/2023	Cincinnati	w	35-27	63834
*	10/14/2023	at TCU	L	11-44	44599

Rushing

Rusning									
Player	gp	att	gain	loss	net	avg	td	lg	avg/g
LJ Martin	6	86	372	27	345	4.0	4	45	57.5
Miles Davis	2	14	65	1	64	4.6	0	11	32.0
Deion Smith	5	18	41	11	30	1.7	1	7	6.0
Aidan Robbins	2	10	29	0	29	2.9	0	10	14.5
Keelan Marion	6	3	9	0	9	3.0	2	6	1.5
Darius Lassiter	6	1	5	0	5	5.0	0	5	0.8
Kody Epps	2	1	2	0	2	2.0	0	2	1.0
Chase Roberts	6	1	1	0	1	1.0	0	1	0.2
Enoch Nawahine	6	1	1	0	1	1.0	0	1	0.2
Ryan Rehkow	6	1	0	5	-5	-5.0	0	0	-0.8
Cade Fennegan	1	2	0	5	-5	-2.5	0	0	-5.0
Parker Kingston	6	4	7	12	-5	-1.3	0	4	-0.8
Kedon Slovis	6	23	33	75	-42	-1.8	3	8	-7.0
Team	6	5	0	24	-24	-4.8	0	0	-4.0
Total	6	170	565	160	405	2.4	10	45	67.5
Opponents	6	201	975	76	899	4.5	3	55	149.8

# **Passing**

Player	gp	effic	comp-att-int	pct	yds	td	lg	avg/g
Kedon Slovis	6	128.1	113-199-4	56.8	1392	10	65	232.0
Parker Kingston	6	740.8	1-1-0	100.0	37	1	37	6.2
LJ Martin	6	116.8	1-1-0	100.0	2	0	2	0.3
Total	6	131.1	115-201-4	57.2	1431	11	65	238.5
Opponents	6	130.9	134-216-8	62.0	1489	12	42	248.2

Receiving

Player	gp	no.	yds	avg	td	lg	avg/g
Chase Roberts	6	27	421	15.6	3	59	70.2
Isaac Rex	6	19	275	14.5	1	65	45.8
Darius Lassiter	6	19	225	11.8	3	42	37.5
Keanu Hill	5	10	118	11.8	1	25	23.6
LJ Martin	6	9	47	5.2	1	13	7.8
Parker Kingston	6	8	127	15.9	1	42	21.2
Keelan Marion	6	7	112	16.0	0	37	18.7
Mason Fakahua	6	6	27	4.5	0	11	4.5
Deion Smith	5	4	55	13.8	1	37	11.0
Kody Epps	2	2	14	7.0	0	7	7.0
Talmage Gunther	6	1	3	3.0	0	3	0.5
Kedon Slovis	6	1	2	2.0	0	2	0.3
Aidan Robbins	2	1	1	1.0	0	1	0.5
Mata'ava Ta'ase	6	1	4	4.0	0	4	0.7
Total	6	115	1431	12.4	11	65	238.5
Opponents	6	134	1489	11.1	12	42	248.2

### **Game Records**

Record	Overall	Home	Away	Neutral
ALL GAMES	4-2	3-0	1-2	0-0
CONFERENCE	1-2	1-0	0-2	0-0
NON-CONFERENCE	3-0	2-0	1-0	0-0

### **Team Statistics**

	BYU	ОРР
First Downs	102	126
Rushing	23	46
Passing	67	75
Penalty	12	5
Rushing Yardage	405	899
Rushing attempts	170	201
Average per rush	2.4	4.5
Average per game	67.5	149.8
TDs Rushing	10	3
Passing Yardage	1431	1489
Comp-Att-Int	115-201-4	134-216-8
Average per pass	7.1	6.9
Average per catch	12.4	11.1
Average per game	238.5	248.2
TDs Passing	11	12
Total offense	1836	2388
Average per play	4.9	5.7
Average per game	306.0	398.0
Kick returns: #-Yards	13-298	9-171
Punt returns: #-Yards	10-32	15-115
Int returns: #-Yards	8-83	4-89
Fumbles-Lost	7-3	6-3
Penalties-Yards	30-241	47-407
Punts-Avg	34-48.1	28-40.1
Time of possession / game	28:15	31:45
3rd-down conversion	24/79	37/88
4rd-down conversion	6/12	2/8
PAT-attempts	(20-21) 95%	(18-19) 95%
2-point conversion-attempts	(1-1) 100%	(0-0) 0%

## Interceptions

e. copanone							
Player	no.	yds	avg	td	lg		
Jakob Robinson	3	42	14.0	1	42		
Eddie Heckard	2	17	8.5	0	17		
Max Tooley	1	24	24.0	0	24		
Kamden Garrett	1	0	0.0	0	0		
Siale Esera	1	0	0.0	0	0		
Total	8	83	10.4	1	42		
Opponents	4	89	22.3	2	35		





### 2023-24 BYU Football **Combined Team Statistics All games**

Page 2/3 as of Oct 14, 2023

Player	Field	Goals
	Playe	er

Player	fg	pct.	01-19	20-29	30-39	40-49	50-99	lg	blk
Will Ferrin	4-6	66.7	0-0	0-0	2-2	2-3	0-1	46	0
Opponents	8-10	80.0	0-0	4-4	2-2	2-4	0-0	47	0

### Scoring

				PAT					
Player	td	fg	kick	rush	rcv	pass	dxp	saf	pts
Will Ferrin	-	4-6	20-21	-	-	-	-	-	32
LJ Martin	5	-	-	-	-	-	-	-	30
Chase Roberts	3	-	-	-	1	-	-	-	20
Kedon Slovis	3	-	-	-	-	1	-	-	18
Darius Lassiter	3	-	-	-	-	-	-	-	18
Deion Smith	2	-	-	-	-	-	-	-	12
Keelan Marion	2	-	-	-	-	-	-	-	12
Keanu Hill	1	-	-	-	-	-	-	-	6
Isaac Rex	1	-	-	-	-	-	-	-	6
Jakob Robinson	1	-	-	-	-	-	-	-	6
Parker Kingston	1	-	-	-	-	-	-	-	6
Total	22	4-6	20-21	0	1	1	0	0	166
Opponents	19	8-10	18-19	0	0	0	0	0	156

### Score by Periods

Team	1st	2nd	3rd	4th	ОТ	тот
BYU	41	53	37	35	0	166
Opponents	45	37	48	26	0	156

### **Punting**

Player	no.	yds	avg	lg	tb	fc	i20	50+	blk
Ryan Rehkow	34	1637	48.1	66	3	5	12	17	0
Total	34	1637	48.1	66	3	5	12	17	0
Opponents	28	1122	40.1	60	1	9	8	3	1

### **Punt Returns**

5	Player	no.	yds	avg	td	lg
1	Hobbs Nyberg	9	32	3.6	0	14
	Parker Kingston	1	0	0.0	0	0
	Total	10	32	3.2	0	14
	Opponents	15	115	7.7	1	88

### Kick Returns

Player	no.	yds	avg	td	lg
Parker Kingston	6	164	27.3	0	46
Keelan Marion	5	119	23.8	0	40
Hobbs Nyberg	1	15	15.0	0	15
Chase Roberts	1	0	0.0	0	0
Total	13	298	22.9	0	46
Opponents	9	171	19.0	0	29

### **All Purpose**

Player	g	rush	rcv	pr	kr	ir	total	avg/g
Chase Roberts	6	1	421	0	0	0	422	70.3
	-	345	421					65.3
LJ Martin	6			0	0	0	392	
Parker Kingston	6	-5	127	0	164	0	286	47.7
Isaac Rex	6	0	275	0	0	0	275	45.8
Keelan Marion	6	9	112	0	119	0	240	40.0
Darius Lassiter	6	5	225	0	0	0	230	38.3
Keanu Hill	5	0	118	0	0	0	118	23.6
Deion Smith	5	30	55	0	0	0	85	17.0
Miles Davis	2	64	0	0	0	0	64	32.0
Hobbs Nyberg	6	0	0	32	15	0	47	7.8
Jakob Robinson	6	0	0	0	0	42	42	7.0
Aidan Robbins	2	29	1	0	0	0	30	15.0
Mason Fakahua	6	0	27	0	0	0	27	4.5
Max Tooley	6	0	0	0	0	24	24	4.0
Eddie Heckard	6	0	0	0	0	17	17	2.8
Kody Epps	2	2	14	0	0	0	16	8.0
Mata'ava Ta'ase	6	0	4	0	0	0	4	0.7
Talmage Gunther	6	0	3	0	0	0	3	0.5
Enoch Nawahine	6	1	0	0	0	0	1	0.2
Ryan Rehkow	6	-5	0	0	0	0	-5	-0.8
Cade Fennegan	1	-5	0	0	0	0	-5	-5.0
Kedon Slovis	6	-42	2	0	0	0	-40	-6.7
Total	6	405	1431	32	298	83	2249	374.8
Opponents	6	899	1489	115	171	89	2763	460.5

### **Total Offense**

Player	g	plays	rush	pass	total	avg/g
Kedon Slovis	6	222	-42	1392	1350	225.0
LJ Martin	6	87	345	2	347	57.8
Miles Davis	2	14	64	0	64	32.0
Parker Kingston	6	5	-5	37	32	5.3
Deion Smith	5	18	30	0	30	6.0
Aidan Robbins	2	10	29	0	29	14.5
Keelan Marion	6	3	9	0	9	1.5
Darius Lassiter	6	1	5	0	5	0.8
Kody Epps	2	1	2	0	2	1.0
Chase Roberts	6	1	1	0	1	0.2
Enoch Nawahine	6	1	1	0	1	0.2
Ryan Rehkow	6	1	-5	0	-5	-0.8
Cade Fennegan	1	2	-5	0	-5	-5.0
Total	6	371	405	1431	1836	306.0
Opponents	6	417	899	1489	2388	398.0



### 2023-24 BYU Football Combined Team Statistics All games

### **Team Defense**

				Ta	ckles		Sacks	Pass	defens	se	Fumbl	es	blk	d
##	Player	gp	ua	a	tot	tfl/yds	no-yds	int-yds	brup	qbh	fr-yds	ff	kick	saf
31	Max Tooley	6	25	19	44	2-10	1-7	1-24	1					
10	AJ Vongphachanh	6	15	24	39	2.5-5				4				
26	Ethan Slade	6	18	15	33	1-1			2					
2	Ben Bywater	4	15	17	32	3-18	1-12		1	2				
0	Jakob Robinson	6	16	15	31			3-42	2					
92	Tyler Batty	6	15	13	28	5.5-33	3.5-32			3	1-0	1		
28	Tanner Wall	5	8	14	22									
13	Isaiah Bagnah	6	10	11	21				1	1				
5	Eddie Heckard	6	11	8	19	2-6	1-4	2-17	3			1		
11	Harrison Taggart	6	8	8	16					1			1	
7	Kamden Garrett	5	11	3	14	1-2		1-0	2					
93	Blake Mangelson	6	4	7	11	1.5-6	0.5-4			1				
33	Raider Damuni	5	6	4	10									
38	Crew Wakley	6	8	1	9				1	1				
27	Preston Rex	3	6	3	9					1				
95	Caden Haws	6	2	6	8	1.5-1								
91	Jackson Cravens	6	1	6	7	1-1			3					
20	Jacob Boren	6	7		7									
32	Marcus McKenzie	6	7		7						1-0			
94	John Nelson	6	2	4	6	0.5-1			2	2				
4	Caleb Christensen	5	5		5	1-1								
62	Atunaisa Mahe	5		4	4	0.5-0			1	1				
12	Malik Moore	4	1	2	3				1					
41	Sione Moa	4	3		3									
19	Mory Bamba	2	2	1	3									
99	Joshua Singh	2	2		2									
54	Siale Esera	1	2		2			1-0						
90	David Latu	6	2		2									
3	Chaz Ah You	2	1		1					1				
22	Ammon Hannemann	2		1	1									
84	Austin Riggs	6		1	1						1-0			
10	Kedon Slovis	6	1		1									
59	Logan Lutui	4		1	1									
56	Nuu Sellesin	2		1	1									
5	Darius Lassiter	6	1		1									
82	Parker Kingston	6		1	1									
21	Enoch Nawahine	6	1		1									
48	Bodie Schoonover	4		1	1									
46	John Henry Daley	1	1		1									
18	Ace Kaufusi	6	1		1									
16	Isaiah Glasker	2		1	1									
	Totals	6	218	192	410	23-85	7-59	8-83	20	18	3-0	2	1	0
	Opponents	6	192	134	326	36-137	9-67	4-89	27	28	3-23	5	0	0

**Rushing** 

Rusilling									
Player	gp	att	gain	loss	net	avg	td	lg	avg/g
LJ Martin	6	86	372	27	345	4.0	4	45	57.5
Miles Davis	2	14	65	1	64	4.6	0	11	32.0
Deion Smith	5	18	41	11	30	1.7	1	7	6.0
Aidan Robbins	2	10	29	0	29	2.9	0	10	14.5
Keelan Marion	6	3	9	0	9	3.0	2	6	1.5
Darius Lassiter	6	1	5	0	5	5.0	0	5	0.8
Kody Epps	2	1	2	0	2	2.0	0	2	1.0
Chase Roberts	6	1	1	0	1	1.0	0	1	0.2
Enoch Nawahine	6	1	1	0	1	1.0	0	1	0.2
Ryan Rehkow	6	1	0	5	-5	-5.0	0	0	-0.8
Cade Fennegan	1	2	0	5	-5	-2.5	0	0	-5.0
Parker Kingston	6	4	7	12	-5	-1.3	0	4	-0.8
Kedon Slovis	6	23	33	75	-42	-1.8	3	8	-7.0
Team	6	5	0	24	-24	-4.8	0	0	-4.0
Total	6	170	565	160	405	2.4	10	45	67.5
Opponents	6	201	975	76	899	4.5	3	55	149.8

# **Passing**

Player	gp	effic	comp-att-int	pct	yds	td	lg	avg/g
Kedon Slovis	6	128.1	113-199-4	56.8	1392	10	65	232.0
Parker Kingston	6	740.8	1-1-0	100.0	37	1	37	6.2
LJ Martin	6	116.8	1-1-0	100.0	2	0	2	0.3
Total	6	131.1	115-201-4	57.2	1431	11	65	238.5
Opponents	6	130.9	134-216-8	62.0	1489	12	42	248.2

Receiving

Player	an	no.	yds	2)/4	td	la	ova/a
Piayei	gp	110.	yus	avg	Lu	lg	avg/g
Chase Roberts	6	27	421	15.6	3	59	70.2
Isaac Rex	6	19	275	14.5	1	65	45.8
Darius Lassiter	6	19	225	11.8	3	42	37.5
Keanu Hill	5	10	118	11.8	1	25	23.6
LJ Martin	6	9	47	5.2	1	13	7.8
Parker Kingston	6	8	127	15.9	1	42	21.2
Keelan Marion	6	7	112	16.0	0	37	18.7
Mason Fakahua	6	6	27	4.5	0	11	4.5
Deion Smith	5	4	55	13.8	1	37	11.0
Kody Epps	2	2	14	7.0	0	7	7.0
Talmage Gunther	6	1	3	3.0	0	3	0.5
Kedon Slovis	6	1	2	2.0	0	2	0.3
Aidan Robbins	2	1	1	1.0	0	1	0.5
Mata'ava Ta'ase	6	1	4	4.0	0	4	0.7
Total	6	115	1431	12.4	11	65	238.5
Opponents	6	134	1489	11.1	12	42	248.2

### **Punt Returns**

Player	no.	yds	avg	td	lg
Hobbs Nyberg	9	32	3.6	0	14
Parker Kingston	1	0	0.0	0	0
Total	10	32	3.2	0	14
Opponents	15	115	7.7	1	88

### Interceptions

no.	yds	avg	td	lg
3	42	14.0	1	42
2	17	8.5	0	17
1	24	24.0	0	24
1	0	0.0	0	0
1	0	0.0	0	0
8	83	10.4	1	42
4	89	22.3	2	35
	3 2 1 1 1 8	3 42 2 17 1 24 1 0 1 0 8 83	3     42     14.0       2     17     8.5       1     24     24.0       1     0     0.0       1     0     0.0       8     83     10.4	3     42     14.0     1       2     17     8.5     0       1     24     24.0     0       1     0     0.0     0       1     0     0.0     0       1     0     0.0     0       8     83     10.4     1

### **Kick Returns**

Diaman				4.4	la.
Player	no.	yds	avg	td	lg
Parker Kingston	6	164	27.3	0	46
Keelan Marion	5	119	23.8	0	40
Hobbs Nyberg	1	15	15.0	0	15
Chase Roberts	1	0	0.0	0	0
Total	13	298	22.9	0	46
Opponents	9	171	19.0	0	29

### **Fumble Returns**

Player	no.	yds	avg	td	lg
Austin Riggs	1	0	0.0	0	0
Tyler Batty	1	0	0.0	0	0
Marcus McKenzie	1	0	0.0	0	0
Total	3	0	0.0	0	0
Opponents	3	23	7.7	1	22





### 2023-24 BYU Football Individual Statistics All games

Page 2/3 as of Oct 14, 2023

### Scoring

			PAT						
Player	td	fg	kick	rush	rcv	pass	dxp	saf	pts
Will Ferrin	-	4-6	20-21	-	-	-	-	-	32
LJ Martin	5	-	-	-	-	-	-	-	30
Chase Roberts	3	-	-	-	1	-	-	-	20
Kedon Slovis	3	-	-	-	-	1	-	-	18
Darius Lassiter	3	-	-	-	-	-	-	-	18
Deion Smith	2	-	-	-	-	-	-	-	12
Keelan Marion	2	-	-	-	-	-	-	-	12
Keanu Hill	1	-	-	-	-	-	-	-	6
Isaac Rex	1	-	-	-	-	-	-	-	6
Jakob Robinson	1	-	-	-	-	-	-	-	6
Parker Kingston	1	-	-	-	-	-	-	-	6
Total	22	4-6	20-21	0	1	1	0	0	166
Opponents	19	8-10	18-19	0	0	0	0	0	156

### **Field Goals**

Player	fg	pct.	01-19	20-29	30-39	40-49	50-99	lg blk
Will Ferrin	4-6	66.7	0-0	0-0	2-2	2-3	0-1	46 0
Opponents	8-10	80.0	0-0	4-4	2-2	2-4	0-0	47 0

### **FG Sequence**

Team Name	BYU	Opponents
Sam Houston		
Arkansas	(43),50	(26),49
Kansas	(33),(34)	(23)
Cincinnati	44	(33),(22)
TCU	(46)	(40),(35),(47)
Southern Utah		(29),45

Numbers in (parentheses) indicate field goal was made

### **Total Offense**

Player	g	plays	rush	pass	total	avg/g
Kedon Slovis	6	222	-42	1392	1350	225.0
LJ Martin	6	87	345	2	347	57.8
Miles Davis	2	14	64	0	64	32.0
Parker Kingston	6	5	-5	37	32	5.3
Deion Smith	5	18	30	0	30	6.0
Aidan Robbins	2	10	29	0	29	14.5
Keelan Marion	6	3	9	0	9	1.5
Darius Lassiter	6	1	5	0	5	0.8
Kody Epps	2	1	2	0	2	1.0
Chase Roberts	6	1	1	0	1	0.2
Enoch Nawahine	6	1	1	0	1	0.2
Ryan Rehkow	6	1	-5	0	-5	-0.8
Cade Fennegan	1	2	-5	0	-5	-5.0
Team	6	0	-24	0	-24	-4.0
Total	6	371	405	1431	1836	306.0
Opponents	6	417	899	1489	2388	398.0

### **Punting**

Player	no.	yds	avg	lg	tb	fc	i20	50+	blk
Ryan Rehkow	34	1637	48.1	66	3	5	12	17	0
Total	34	1637	48.1	66	3	5	12	17	0
Opponents	28	1122	40.1	60	1	9	8	3	1

### **Kickoffs**

Player	no.	yds	avg	tb	ob	retn	net	ydln
Will Ferrin	32	2043	63.8	22	1			
Total	32	2043	63.8	22	1	9	40.3	24
Opponents	32	1979	61.8	18	1	13	37.1	27



### 2023-24 BYU Football Individual Statistics All games

## **All Purpose**

Player	g	rush	rcv	pr	kr	ir	total	avg/g
Chase Roberts	6	1	421	0	0	0	422	70.3
LJ Martin	6	345	47	0	0	0	392	65.3
Parker Kingston	6	-5	127	0	164	0	286	47.7
Isaac Rex	6	0	275	0	0	0	275	45.8
Keelan Marion	6	9	112	0	119	0	240	40.0
Darius Lassiter	6	5	225	0	0	0	230	38.3
Keanu Hill	5	0	118	0	0	0	118	23.6
Deion Smith	5	30	55	0	0	0	85	17.0
Miles Davis	2	64	0	0	0	0	64	32.0
Hobbs Nyberg	6	0	0	32	15	0	47	7.8
Jakob Robinson	6	0	0	0	0	42	42	7.0
Aidan Robbins	2	29	1	0	0	0	30	15.0
Mason Fakahua	6	0	27	0	0	0	27	4.5
Max Tooley	6	0	0	0	0	24	24	4.0
Eddie Heckard	6	0	0	0	0	17	17	2.8
Kody Epps	2	2	14	0	0	0	16	8.0
Mata'ava Ta'ase	6	0	4	0	0	0	4	0.7
Talmage Gunther	6	0	3	0	0	0	3	0.5
Enoch Nawahine	6	1	0	0	0	0	1	0.2
Ryan Rehkow	6	-5	0	0	0	0	-5	-0.8
Cade Fennegan	1	-5	0	0	0	0	-5	-5.0
Kedon Slovis	6	-42	2	0	0	0	-40	-6.7
Team	6	-24	0	0	0	0	-24	-4.0
Total	6	405	1431	32	298	83	2249	374.8
Opponents	6	899	1489	115	171	89	2763	460.5



### 2023-24 BYU Football Overall Defense Statistics All games

#### **Team Defense**

				Tac	kles		Sacks	Pass	defens	se	Fumbl	es	blk	d
##	Player	gp	ua	а	tot	tfl/yds	no-yds				fr-yds	ff	kick	saf
31	Max Tooley	6	25	19	44	2-10	1-7	1-24	1	<u> </u>				
10	AJ Vongphachanh	6	15	24	39	2.5-5				4				
26	Ethan Slade	6	18	15	33	1-1			2					
2	Ben Bywater	4	15	17	32	3-18	1-12		1	2				
0	Jakob Robinson	6	16	15	31			3-42	2					
92	Tyler Batty	6	15	13	28	5.5-33	3.5-32			3	1-0	1		
28	Tanner Wall	5	8	14	22									
13	Isaiah Bagnah	6	10	11	21				1	1				
5	Eddie Heckard	6	11	8	19	2-6	1-4	2-17	3					
11	Harrison Taggart	6	8	8	16					1			1	
7	Kamden Garrett	5	11	3	14	1-2		1-0	2					
93	Blake Mangelson	6	4	7	11	1.5-6	0.5-4			1				
33	Raider Damuni	5	6	4	10									
27	Preston Rex	3	6	3	9					1				
38	Crew Wakley	6	8	1	9				1	1				
95	Caden Haws	6	2	6	8	1.5-1								
32	Marcus McKenzie	6	7		7						1-0			
91	Jackson Cravens	6	1	6	7	1-1			3					
20	Jacob Boren	6	7		7									
94	John Nelson	6	2	4	6	0.5-1			2	2				
4	Caleb Christensen	5	5		5	1-1								
62	Atunaisa Mahe	5		4	4	0.5-0			1	1				
41	Sione Moa	4	3		3									
19	Mory Bamba	2	2	1	3									
12	Malik Moore	4	1	2	3				1					
54	Siale Esera	1	2		2			1-0						
90	David Latu	6	2		2									
99	Joshua Singh	2	2		2									
3	Chaz Ah You	2	1		1					1				
82	Parker Kingston	6		1	1									
48	Bodie Schoonover	4		1	1									
5	Darius Lassiter	6	1		1									
56	Nuu Sellesin	2		1	1									
84	Austin Riggs	6		1	1						1-0			
18	Ace Kaufusi	6	1		1									
22	Ammon Hannemann	2		1	1									
59	Logan Lutui	4		1	1									
46	John Henry Daley	1	1		1									
21	Enoch Nawahine	6	1		1									
10	Kedon Slovis	6	1		1									
16	Isaiah Glasker	2		1	1									





### 2023-24 BYU Football Overall Defense Statistics All games

Page 2/2 as of Oct 14, 2023

				Tac	ckles		Sacks	Pass	defen	se	Fumble	es	blko	d
##	Player	gp	ua	а	tot	tfl/yds	no-yds	int-yds	brup	qbh	fr-yds	ff	kick	saf
	Totals	6	218	192	410	23-85	7-59	8-83	20	18	3-0	2	1	0
	Opponents	6	192	134	326	36-137	9-67	4-89	27	28	3-23	5	0	0



## 2023-24 BYU Football Team Game-by-Game All games

			Rushi	ng		I	Receiv	ing		Pas	ssing			Kid	k Re	tur	ns	Pu	nt Re	turn	5	tot
Date	Opponent	no.	yds	td	lg	no.	yds	td	lg	cmp-att-int	yds	td	lg	no.	yds	td	lg	no.	yds	td	lg	off
09/02/2023	Sam Houston	34	112	2	21	20	145	0	18	20-33-0	145	0	18	1	21	0	21	5	22	0 1	4	257
09/09/2023	Southern Utah	23	46	2	17	22	348	4	65	22-32-1	348	4	65	3	87	0	41	1	0	0	0	394
09/16/2023	at Arkansas	31	77	2	45	14	204	3	37	14-26-0	204	3	37	2	56	0	46	2	11	0	7	281
09/23/2023	at Kansas	22	9	1	7	30	357	2	50	30-51-2	357	2	50	1	25	0	25	0	0	0	0	366
09/29/2023	Cincinnati	28	70	2	29	14	225	2	59	14-25-0	225	2	59	2	18	0	18	1	-1	0	0	295
10/14/2023	at TCU	32	91	1	19	15	152	0	42	15-34-1	152	0	42	4	91	0	40	1	0	0	0	243
BYU		170	405	10	45	115	1431	11	65	115-201-4	1431	11	65	13	298	0	46	10	32	0 1	4 1	1836
Opponents		201	899	3	55	134	1489	12	42	134-216-8	1489	12	42	9	171	0	29	15	115	1 8	8 2	2388

# **BYU Averages**

	Games	Avg/ rush	Avg/ catch	Pass effic	KR avg	PR avg	All purpose avg/game	Total offense avg/game
ſ	6	2.4	12.4	131.1	22.9	3.2	374.8	306.0

			Т	ackle	S	Sacks	Fι	ımble	Pass	Defe	nse	blkd	PAT a	ttemp	ots		off	
Date	Opponent	ua	a	total	tfl-yds	no-yds	ff	fr-yds	int-yds	qbh	brup	kick	kick	rush	rcv	saf	t/o	pts
09/02/2023	Sam Houston	24	36	60	6.0-21	1-12	0	0-0	3-0	7	4	0	2-2	0	0	0	7	14
09/09/2023	Southern Utah	29	28	57	4.0-4	0-0	0	1-0	1-0	7	3	1	5-6	0	0	0	14	41
09/16/2023	at Arkansas	31	50	81	6.0-30	4-25	2	1-0	1-24	1	3	0	5-5	0	0	0	7	38
09/23/2023	at Kansas	43	10	53	4.0-18	1-12	0	0-0	0-0	0	2	0	3-3	0	0	0	0	27
09/29/2023	Cincinnati	38	54	92	2.0-11	1-10	0	1-0	1-42	1	3	0	5-5	0	0	0	14	35
10/14/2023	at TCU	53	14	67	1.0-1	0-0	0	0-0	2-17	2	5	0	0-0	0	1	0	0	11
BYU		218	192	410	23.0-85	7-59	2	3-0	8-83	18	20	1	20-21	0	1	0	42	166
Opponents		192	134	326	36.0-137	9-67	5	3-23	4-89	28	27	0	18-19	0	0	0	31	156

					Punti	ing					Field	d Goa	ls		Kic	koffs		
Date	Opponent	no.	yds	avg	long	blkd	tb	fc	50+	i20	md-att	long	blkd	no.	yds	avg	tb	ob
09/02/2023	Sam Houston	9	479	53.2	65	0	1	2	7	4	0-0	0	0	3	194	64.7	2	1
09/09/2023	Southern Utah	4	186	46.5	64	0	0	0	1	2	0-0	0	0	7	455	65.0	7	0
09/16/2023	at Arkansas	7	318	45.4	54	0	0	2	3	1	1-2	43	0	7	452	64.6	4	0
09/23/2023	at Kansas	1	35	35.0	35	0	0	0	0	0	2-2	34	0	6	360	60.0	3	0
09/29/2023	Cincinnati	6	306	51.0	66	0	2	1	3	3	0-1	0	0	6	390	65.0	6	0
10/14/2023	at TCU	7	313	44.7	60	0	0	0	3	2	1-1	46	0	3	192	64.0	0	0
BYU		34	1637	48.1	66	0	3	5	17	12	4-6	46	0	32	2043	63.8	22	1
Opponents		28	1122	40.1	60	1	1	9	3	8	8-10	47	0	32	1979	61.8	18	1





## 2023-24 BYU Football Opponents Game-by-Game All games

Page 1/1 as of Oct 14, 2023

			Rushi	ng		I	Receiv	ing		Pas	ssing			Kid	k Re	tur	ns	Pu	nt Re	tur	ns	tot
Date	Opponent	no.	yds	td	lg	no.	yds	td	lg	cmp-att-int	yds	td	lg	no.	yds	td	lg	no.	yds	td	lg	off
09/02/2023	Sam Houston	24	38	0	8	18	147	0	24	18-33-3	147	0	24	0	0	0	0	4	17	0	10	185
09/09/2023	Southern Utah	27	84	1	16	17	262	1	33	17-33-1	262	1	33	0	0	0	0	4	-14	0	3	346
09/16/2023	at Arkansas	39	177	2	55	24	247	1	30	24-35-1	247	1	30	3	74	0	29	3	95	1	88	424
09/23/2023	at Kansas	37	221	0	24	14	130	3	24	14-19-0	130	3	24	3	47	0	19	1	13	0	13	351
09/29/2023	Cincinnati	47	242	0	20	23	256	3	31	23-37-1	256	3	31	0	0	0	0	2	2	0	12	498
10/14/2023	at TCU	27	137	0	26	38	447	4	42	38-59-2	447	4	42	3	50	0	19	1	2	0	2	584
Opponents	1	201	899	3	55	134	1489	12	42	134-216-8	1489	12	42	9	171	0	29	15	115	1	88	2388
BYU		170	405	10	45	115	1431	11	65	115-201-4	1431	11	65	13	298	0	46	10	32	0	14	1836

# **Opponents Averages**

	Games	Avg/ rush	Avg/ catch	Pass effic	KR avg	PR avg	All purpose avg/game	Total offense avg/game
Г	6	4.5	11.1	130.9	19.0	7.7	460.5	398.0

			Т	ackle	S	Sacks	Fι	ımble	Pass I	Defe	nse	blkd	PAT a	ttemp	ots		off	
Date	Opponent	ua	a	total	tfl-yds	no-yds	ff	fr-yds	int-yds	qbh	brup	kick	kick	rush	rcv	saf	t/o	pts
09/02/2023	Sam Houston	38	28	66	3.0-10	0-0	0	0-0	0-0	3	5	0	0-0	0	0	0	0	0
09/09/2023	Southern Utah	21	30	51	5.0-12	0-0	0	0-0	1-0	9	1	0	1-2	0	0	0	0	16
09/16/2023	at Arkansas	33	22	55	9.0-33	3-18	2	1-1	0-0	4	5	0	4-4	0	0	0	3	31
09/23/2023	at Kansas	41	10	51	7.0-45	3-26	2	1-22	2-54	2	9	0	5-5	0	0	0	21	38
09/29/2023	Cincinnati	21	30	51	7.0-12	0-0	0	0-0	0-0	5	3	0	3-3	0	0	0	0	27
10/14/2023	at TCU	38	14	52	5.0-25	3-23	1	1-0	1-35	5	4	0	5-5	0	0	0	7	44
Opponents	1	192	134	326	36.0-137	9-67	5	3-23	4-89	28	27	0	18-19	0	0	0	31	156
BYU		218	192	410	23.0-85	7-59	2	3-0	8-83	18	20	1	20-21	0	1	0	42	166

					Punt	ing					Field	d Goa	ls		Kic	koffs		
Date	Opponent	no.	yds	avg	long	blkd	tb	fc	50+	i20	md-att	long	blkd	no.	yds	avg	tb	ob
09/02/2023	Sam Houston	10	425	42.5	60	0	1	2	1	3	0-0	0	0	1	65	65.0	0	0
09/09/2023	Southern Utah	6	205	34.2	49	1	0	1	0	2	1-2	29	0	4	257	64.3	1	0
09/16/2023	at Arkansas	6	239	39.8	54	0	0	2	2	1	1-2	26	0	5	314	62.8	3	0
09/23/2023	at Kansas	2	84	42.0	43	0	0	2	0	1	1-1	23	0	7	455	65.0	6	0
09/29/2023	Cincinnati	3	125	41.7	46	0	0	2	0	1	2-2	33	0	6	333	55.5	3	1
10/14/2023	at TCU	1	44	44.0	44	0	0	0	0	0	3-3	47	0	9	555	61.7	5	0
Opponents		28	1122	40.1	60	1	1	9	3	8	8-10	47	0	32	1979	61.8	18	1
BYU		34	1637	48.1	66	0	3	5	17	12	4-6	46	0	32	2043	63.8	22	1





## 2023-24 BYU Football Team Game Highs All games

Page 1/1 as of Oct 14, 2023

#### **BYU - Game Highs**

RUSHES	34	Sam Houston (09/02/2023)
YARDS RUSHING	112	
YARDS PER RUSH	3.3	
TD RUSHES	2	Cincinnati (09/29/2023)
	2	at Arkansas (09/16/2023)
	2	Southern Utah (09/09/2023)
	2	Sam Houston (09/02/2023)
PASS ATTEMPTS	51	at Kansas (09/23/2023)
PASS COMPLETIONS	30	at Kansas (09/23/2023)
YARDS PASSING	357	at Kansas (09/23/2023)
YARDS PER PASS	10.9	Southern Utah (09/09/2023)
TD PASSES	4	Southern Utah (09/09/2023)
TOTAL PLAYS	73	at Kansas (09/23/2023)
TOTAL OFFENSE	394	Southern Utah (09/09/2023)
YARDS PER PLAY	7.2	Southern Utah (09/09/2023)
POINTS	41	Southern Utah (09/09/2023)
SACKS BY	4	at Arkansas (09/16/2023)
FIRST DOWNS	23	at Kansas (09/23/2023)
PENALTIES	8	Sam Houston (09/02/2023)
PENALTY YARDS	66	Sam Houston (09/02/2023)
TURNOVERS	3	at Kansas (09/23/2023)
PUNTS	9	Sam Houston (09/02/2023)
PUNTING AVG	53.2	Sam Houston (09/02/2023)
LONG PUNT	66	Cincinnati (09/29/2023)
PUNTS INSIDE 20	4	Sam Houston (09/02/2023)
LONG PUNT RETURN	14	Sam Houston (09/02/2023)





## 2023-24 BYU Football Opponent Match Highs All games

Page 1/1 **as of Oct 14, 2023** 

**Opponent - Game Highs** 

Opponent - Game riigiis		
RUSHES	47	Cincinnati (09/29/2023)
YARDS RUSHING	242	Cincinnati (09/29/2023)
YARDS PER RUSH	6.0	at Kansas (09/23/2023)
TD RUSHES	2	at Arkansas (09/16/2023)
PASS ATTEMPTS	59	at TCU (10/14/2023)
PASS COMPLETIONS	38	at TCU (10/14/2023)
YARDS PASSING	447	at TCU (10/14/2023)
YARDS PER PASS	7.9	Southern Utah (09/09/2023)
TD PASSES	4	at TCU (10/14/2023)
TOTAL PLAYS	86	at TCU (10/14/2023)
TOTAL OFFENSE	584	at TCU (10/14/2023)
YARDS PER PLAY	6.8	at TCU (10/14/2023)
POINTS	44	at TCU (10/14/2023)
SACKS BY	3	at TCU (10/14/2023)
	3	at Kansas (09/23/2023)
	3	at Arkansas (09/16/2023)
FIRST DOWNS	30	at TCU (10/14/2023)
PENALTIES	14	at Arkansas (09/16/2023)
PENALTY YARDS	125	at Arkansas (09/16/2023)
TURNOVERS	3	Sam Houston (09/02/2023)
PUNTS	10	Sam Houston (09/02/2023)
PUNTING AVG	44.0	at TCU (10/14/2023)
LONG PUNT	60	Sam Houston (09/02/2023)
PUNTS INSIDE 20	3	Sam Houston (09/02/2023)
LONG PUNT RETURN	88	at Arkansas (09/16/2023)





### 2023-24 BYU Football Team Match Lows All games

Page 1/1 as of Oct 14, 2023

#### **BYU - Game Lows**

RUSHES   22   at Kan	
	sas (09/23/2023)
YARDS RUSHING 9 at Kan	sas (09/23/2023)
YARDS PER RUSH 0.4 at Kan	sas (09/23/2023)
TD RUSHES 1 at TCU	J (10/14/2023)
1 at Kan	sas (09/23/2023)
PASS ATTEMPTS 25 Cincing	nati (09/29/2023)
PASS COMPLETIONS 14 Cincing	nati (09/29/2023)
14 at Arka	ansas (09/16/2023)
YARDS PASSING 145 Sam H	louston (09/02/2023)
YARDS PER PASS 4.4 Sam H	louston (09/02/2023)
TD PASSES 0 at TCU	J (10/14/2023)
0 Sam H	louston (09/02/2023)
TOTAL PLAYS 53 Cincing	nati (09/29/2023)
TOTAL OFFENSE 243 at TCU	J (10/14/2023)
YARDS PER PLAY 3.7 at TCU	J (10/14/2023)
POINTS 11 at TCU	J (10/14/2023)
SACKS BY 0 at TCU	J (10/14/2023)
0 Souther	ern Utah (09/09/2023)
FIRST DOWNS 12 Sam H	louston (09/02/2023)
PENALTIES 3 at Kan	sas (09/23/2023)
3 Souther	ern Utah (09/09/2023)
PENALTY YARDS 25 Cincing	nati (09/29/2023)
25 Souther	ern Utah (09/09/2023)
INTERCEPTIONS BY 0 at Kan	sas (09/23/2023)
PUNTS 1 at Kan	sas (09/23/2023)
PUNTING AVG 35.0 at Kan	sas (09/23/2023)
LONG PUNT 35 at Kan	sas (09/23/2023)
PUNTS INSIDE 20 0 at Kan	sas (09/23/2023)
LONG PUNT RETURN 0 at TCU	J (10/14/2023)
0 Cincini	nati (09/29/2023)
0 at Kan	sas (09/23/2023)
0 South	ern Utah (09/09/2023)





### 2023-24 BYU Football Opponent Match Lows All games

Page 1/1 as of Oct 14, 2023

**Opponent - Game Lows** 

Name	Opponent - Game Lows		
YARDS PER RUSH         1.6         Sam Houston (09/02/2023)           TD RUSHES         0         at TCU (10/14/2023)           0         cincinnati (09/29/2023)           0         at Kansas (09/23/2023)           0         Sam Houston (09/02/2023)           PASS ATTEMPTS         19         at Kansas (09/23/2023)           PASS COMPLETIONS         14         at Kansas (09/23/2023)           YARDS PASSING         130         at Kansas (09/23/2023)           YARDS PER PASS         4.5         Sam Houston (09/02/2023)           TD PASSES         0         Sam Houston (09/02/2023)           TOTAL PLAYS         56         at Kansas (09/23/2023)           TOTAL OFFENSE         185         Sam Houston (09/02/2023)           YARDS PER PLAY         3.2         Sam Houston (09/02/2023)           POINTS         0         Sam Houston (09/02/2023)           SACKS BY         0         Cincinnati (09/29/2023)           SACKS BY         0         Cincinnati (09/29/2023)           FIRST DOWNS         10         Sam Houston (09/02/2023)           FERST DOWNS         10         Sam Houston (09/02/2023)           PENALTY YARDS         43         Southern Utah (09/09/2023)           INTERCEPTIONS BY <t< th=""><th>RUSHES</th><th>24</th><th>Sam Houston (09/02/2023)</th></t<>	RUSHES	24	Sam Houston (09/02/2023)
TD RUSHES    0   at TCU (10/14/2023)	YARDS RUSHING	38	Sam Houston (09/02/2023)
Cincinnati (09/29/2023)   O at Kansas (09/23/2023)   O sam Houston (09/02/2023)   PASS ATTEMPTS   19 at Kansas (09/23/2023)   PASS COMPLETIONS   14 at Kansas (09/23/2023)   YARDS PASSING   130 at Kansas (09/23/2023)   YARDS PASSING   130 at Kansas (09/23/2023)   YARDS PER PASS   4.5 Sam Houston (09/02/2023)   TO PASSES   0 Sam Houston (09/02/2023)   TOTAL PLAYS   56 at Kansas (09/23/2023)   TOTAL OFFENSE   185 Sam Houston (09/02/2023)   YARDS PER PLAY   3.2 Sam Houston (09/02/2023)   YARDS PER PLAY   3.2 Sam Houston (09/02/2023)   YARDS PER PLAY   3.2 Sam Houston (09/02/2023)   SACKS BY   0 Cincinnati (09/02/2023)   SACKS BY   0 Cincinnati (09/09/2023)   5 Southern Utah (09/09/2023)   FIRST DOWNS   10 Sam Houston (09/02/2023)   FIRST DOWNS   10 Sam Houston (09/02/2023)   FIRST DOWNS   10 Sam Houston (09/02/2023)   FIRST PENALTY YARDS   1 Southern Utah (09/09/2023)   TITERCEPTIONS BY   0 Cincinnati (09/29/2023)   0 Sam Houston (09/02/2023)   0 Sam Houston (09/02/2023)   O Sam Houston (0	YARDS PER RUSH	1.6	Sam Houston (09/02/2023)
D	TD RUSHES	0	at TCU (10/14/2023)
PASS ATTEMPTS         19         at Kansas (09/02/2023)           PASS COMPLETIONS         14         at Kansas (09/23/2023)           YARDS PASSING         130         at Kansas (09/23/2023)           YARDS PASSING         4.5         Sam Houston (09/02/2023)           TOPASSES         0         Sam Houston (09/02/2023)           TOTAL PLAYS         56         at Kansas (09/23/2023)           TOTAL OFFENSE         185         Sam Houston (09/02/2023)           YARDS PER PLAY         3.2         Sam Houston (09/02/2023)           POINTS         0         Sam Houston (09/02/2023)           SACKS BY         0         Cincinnati (09/29/2023)           SACKS BY         0         Cincinnati (09/09/2023)           FIRST DOWNS         10         Sam Houston (09/02/2023)           FIRST DOWNS         10         Sam Houston (09/02/2023)           PENALITY YARDS         43         Southern Utah (09/09/2023)           INTERCEPTIONS BY         0         Cincinnati (09/29/2023)           0         Sam Houston (09/02/2023)           0         Sam Houston (09/02/2023)           0         Sam Houston (09/09/2023)           0         Sam Houston (09/09/2023)           0         Sam Houston (09/09/2023)		0	Cincinnati (09/29/2023)
PASS ATTEMPTS         19         at Kansas (09/23/2023)           PASS COMPLETIONS         14         at Kansas (09/23/2023)           YARDS PASSING         130         at Kansas (09/23/2023)           YARDS PER PASS         4.5         Sam Houston (09/02/2023)           TO PASSES         0         Sam Houston (09/02/2023)           TOTAL DEFENSE         185         Sam Houston (09/02/2023)           YARDS PER PLAY         3.2         Sam Houston (09/02/2023)           POINTS         0         Sam Houston (09/02/2023)           SACKS BY         0         Cincinnati (09/29/2023)           S Suthern Utah (09/09/2023)         Southern Utah (09/09/2023)           FIRST DOWNS         10         Sam Houston (09/02/2023)           PENALTIES         5         Southern Utah (09/09/2023)           PENALTY YARDS         43         Southern Utah (09/09/2023)           INTERCEPTIONS BY         0         Cincinnati (09/29/2023)           0         Sam Houston (09/02/2023)           0         Sam Houston (09/02/2023)           1         At Arkansas (09/16/2023)           0         Sam Houston (09/09/2023)           1         Sam Houston (09/09/2023)           0         Sam Houston (09/09/2023)           <		0	at Kansas (09/23/2023)
PASS COMPLETIONS         14         at Kansas (09/23/2023)           YARDS PASSING         130         at Kansas (09/23/2023)           YARDS PER PASS         4.5         Sam Houston (09/02/2023)           TD PASSES         0         Sam Houston (09/02/2023)           TOTAL PLAYS         56         at Kansas (09/23/2023)           TOTAL OFFENSE         185         Sam Houston (09/02/2023)           YARDS PER PLAY         3.2         Sam Houston (09/02/2023)           POINTS         0         Sam Houston (09/02/2023)           SACKS BY         0         Cincinnati (09/29/2023)           Sam Houston (09/02/2023)         Southern Utah (09/09/2023)           FIRST DOWNS         10         Sam Houston (09/02/2023)           PENALTIES         5         Southern Utah (09/09/2023)           PENALTY YARDS         43         Southern Utah (09/09/2023)           INTERCEPTIONS BY         0         Cincinnati (09/29/2023)           0         at Arkansas (09/16/2023)           0         Sam Houston (09/02/2023)           PUNTS         1         at TCU (10/14/2023)           PUNTS         34.2         Southern Utah (09/09/2023)           1         at TCU (10/14/2023)           PUNTS INSIDE 20         0		0	Sam Houston (09/02/2023)
YARDS PASSING         130         at Kansas (09/23/2023)           YARDS PER PASS         4.5         Sam Houston (09/02/2023)           TD PASSES         0         Sam Houston (09/02/2023)           TOTAL PLAYS         56         at Kansas (09/23/2023)           TOTAL OFFENSE         185         Sam Houston (09/02/2023)           YARDS PER PLAY         3.2         Sam Houston (09/02/2023)           POINTS         0         Sam Houston (09/02/2023)           SACKS BY         0         Cincinnati (09/29/2023)           0         Southern Utah (09/09/2023)           0         Sam Houston (09/02/2023)           PENALTIES         5         Southern Utah (09/09/2023)           PENALTY YARDS         43         Southern Utah (09/09/2023)           INTERCEPTIONS BY         0         Cincinnati (09/29/2023)           0         at Arkansas (09/16/2023)           0         at Arkansas (09/16/2023)           0         at TCU (10/14/2023)           PUNTS         1         at TCU (10/14/2023)           PUNTS INSIDE 20         0         at TCU (10/14/2023)	PASS ATTEMPTS	19	at Kansas (09/23/2023)
YARDS PER PASS         4.5         Sam Houston (09/02/2023)           TD PASSES         0         Sam Houston (09/02/2023)           TOTAL PLAYS         56         at Kansas (09/23/2023)           TOTAL OFFENSE         185         Sam Houston (09/02/2023)           YARDS PER PLAY         3.2         Sam Houston (09/02/2023)           POINTS         0         Sam Houston (09/02/2023)           SACKS BY         0         Cincinnati (09/29/2023)           S Southern Utah (09/09/2023)         Southern Utah (09/09/2023)           FIRST DOWNS         10         Sam Houston (09/02/2023)           PENALTIES         5         Southern Utah (09/09/2023)           PENALTY YARDS         43         Southern Utah (09/09/2023)           INTERCEPTIONS BY         0         Cincinnati (09/29/2023)           0         at Arkansas (09/16/2023)           0         at Arkansas (09/16/2023)           0         Sam Houston (09/02/2023)           PUNTS         1         at TCU (10/14/2023)           PUNTING AVG         34.2         Southern Utah (09/09/2023)           LONG PUNT         43         at Kansas (09/23/2023)           PUNTS INSIDE 20         0         at TCU (10/14/2023)	PASS COMPLETIONS	14	at Kansas (09/23/2023)
TD PASSES	YARDS PASSING	130	at Kansas (09/23/2023)
TOTAL PLAYS         56         at Kansas (09/23/2023)           TOTAL OFFENSE         185         Sam Houston (09/02/2023)           YARDS PER PLAY         3.2         Sam Houston (09/02/2023)           POINTS         0         Sam Houston (09/02/2023)           SACKS BY         0         Cincinnati (09/29/2023)           Southern Utah (09/09/2023)         Southern Utah (09/09/2023)           FIRST DOWNS         10         Sam Houston (09/02/2023)           PENALTIES         5         Southern Utah (09/09/2023)           PENALTY YARDS         43         Southern Utah (09/09/2023)           INTERCEPTIONS BY         0         Cincinnati (09/29/2023)           0         at Arkansas (09/16/2023)           0         Sam Houston (09/02/2023)           PUNTS         1         at TCU (10/14/2023)           PUNTING AVG         34.2         Southern Utah (09/09/2023)           LONG PUNT         43         at Kansas (09/23/2023)           PUNTS INSIDE 20         0         at TCU (10/14/2023)	YARDS PER PASS	4.5	Sam Houston (09/02/2023)
TOTAL OFFENSE         185         Sam Houston (09/02/2023)           YARDS PER PLAY         3.2         Sam Houston (09/02/2023)           POINTS         0         Sam Houston (09/02/2023)           SACKS BY         0         Cincinnati (09/29/2023)           Southern Utah (09/09/2023)         Southern Utah (09/02/2023)           FIRST DOWNS         10         Sam Houston (09/02/2023)           PENALTIES         5         Southern Utah (09/09/2023)           PENALTY YARDS         43         Southern Utah (09/09/2023)           INTERCEPTIONS BY         0         Cincinnati (09/29/2023)           0         at Arkansas (09/16/2023)           0         Sam Houston (09/02/2023)           PUNTS         1         at TCU (10/14/2023)           PUNTING AVG         34.2         Southern Utah (09/09/2023)           LONG PUNT         43         at Kansas (09/23/2023)           PUNTS INSIDE 20         0         at TCU (10/14/2023)	TD PASSES	0	Sam Houston (09/02/2023)
YARDS PER PLAY         3.2         Sam Houston (09/02/2023)           POINTS         0         Sam Houston (09/02/2023)           SACKS BY         0         Cincinnati (09/29/2023)           0         Southern Utah (09/09/2023)           0         Sam Houston (09/02/2023)           FIRST DOWNS         10         Sam Houston (09/02/2023)           PENALTIES         5         Southern Utah (09/09/2023)           PENALTY YARDS         43         Southern Utah (09/09/2023)           INTERCEPTIONS BY         0         Cincinnati (09/29/2023)           0         at Arkansas (09/16/2023)           0         Sam Houston (09/02/2023)           PUNTS         1         at TCU (10/14/2023)           PUNTING AVG         34.2         Southern Utah (09/09/2023)           LONG PUNT         43         at Kansas (09/23/2023)           PUNTS INSIDE 20         0         at TCU (10/14/2023)	TOTAL PLAYS	56	at Kansas (09/23/2023)
POINTS         0         Sam Houston (09/02/2023)           SACKS BY         0         Cincinnati (09/29/2023)           0         Southern Utah (09/09/2023)           0         Sam Houston (09/02/2023)           FIRST DOWNS         10         Sam Houston (09/02/2023)           PENALTIES         5         Southern Utah (09/09/2023)           PENALTY YARDS         43         Southern Utah (09/09/2023)           INTERCEPTIONS BY         0         Cincinnati (09/29/2023)           0         at Arkansas (09/16/2023)           0         Sam Houston (09/02/2023)           PUNTS         1         at TCU (10/14/2023)           PUNTING AVG         34.2         Southern Utah (09/09/2023)           LONG PUNT         43         at Kansas (09/23/2023)           PUNTS INSIDE 20         0         at TCU (10/14/2023)	TOTAL OFFENSE	185	Sam Houston (09/02/2023)
SACKS BY       0 Cincinnati (09/29/2023)         0 Southern Utah (09/09/2023)       Southern Utah (09/09/2023)         FIRST DOWNS       10 Sam Houston (09/02/2023)         PENALTIES       5 Southern Utah (09/09/2023)         PENALTY YARDS       43 Southern Utah (09/09/2023)         INTERCEPTIONS BY       0 Cincinnati (09/29/2023)         0 at Arkansas (09/16/2023)       Sam Houston (09/02/2023)         0 Sam Houston (09/02/2023)       Tat TCU (10/14/2023)         PUNTS       1 at TCU (10/14/2023)         PUNTING AVG       34.2 Southern Utah (09/09/2023)         LONG PUNT       43 at Kansas (09/23/2023)         PUNTS INSIDE 20       0 at TCU (10/14/2023)	YARDS PER PLAY	3.2	Sam Houston (09/02/2023)
0   Southern Utah (09/09/2023)   Sam Houston (09/02/2023)   FIRST DOWNS	POINTS	0	Sam Houston (09/02/2023)
0   Sam Houston (09/02/2023)   FIRST DOWNS	SACKS BY	0	Cincinnati (09/29/2023)
FIRST DOWNS         10         Sam Houston (09/02/2023)           PENALTIES         5         Southern Utah (09/09/2023)           PENALTY YARDS         43         Southern Utah (09/09/2023)           INTERCEPTIONS BY         0         Cincinnati (09/29/2023)           0         at Arkansas (09/16/2023)           0         Sam Houston (09/02/2023)           0         Sam Houston (09/02/2023)           2         at TCU (10/14/2023)           2         Southern Utah (09/09/2023)           4         at Kansas (09/23/2023)           2         PUNTS INSIDE 20		0	Southern Utah (09/09/2023)
PENALTIES         5         Southern Utah (09/09/2023)           PENALTY YARDS         43         Southern Utah (09/09/2023)           INTERCEPTIONS BY         0         Cincinnati (09/29/2023)           0         at Arkansas (09/16/2023)           0         Sam Houston (09/02/2023)           0         Sam Houston (09/02/2023)           0         Southern Utah (09/09/2023)           0         Southern Utah (09/09/2023)           1         at Kansas (09/23/2023)           2         Southern Utah (09/09/2023)           2         at Kansas (09/23/2023)           2         O at TCU (10/14/2023)		0	Sam Houston (09/02/2023)
PENALTY YARDS         43         Southern Utah (09/09/2023)           INTERCEPTIONS BY         0         Cincinnati (09/29/2023)           0         at Arkansas (09/16/2023)           0         Sam Houston (09/02/2023)           PUNTS         1         at TCU (10/14/2023)           PUNTING AVG         34.2         Southern Utah (09/09/2023)           LONG PUNT         43         at Kansas (09/23/2023)           PUNTS INSIDE 20         0         at TCU (10/14/2023)	FIRST DOWNS	10	Sam Houston (09/02/2023)
O   Cincinnati (09/29/2023)   O   at Arkansas (09/16/2023)   O   Sam Houston (09/02/2023)   O   Sam Houston (09/02/2023)   O   Sam Houston (09/02/2023)   O   Sam Houston (09/02/2023)   O   O   O   O   O   O   O   O   O	PENALTIES	5	Southern Utah (09/09/2023)
0 at Arkansas (09/16/2023) 0 Sam Houston (09/02/2023)  PUNTS 1 at TCU (10/14/2023)  PUNTING AVG 34.2 Southern Utah (09/09/2023)  LONG PUNT 43 at Kansas (09/23/2023)  PUNTS INSIDE 20 0 at TCU (10/14/2023)	PENALTY YARDS	43	Southern Utah (09/09/2023)
PUNTS       1 at TCU (10/14/2023)         PUNTING AVG       34.2 Southern Utah (09/09/2023)         LONG PUNT       43 at Kansas (09/23/2023)         PUNTS INSIDE 20       0 at TCU (10/14/2023)	INTERCEPTIONS BY	0	Cincinnati (09/29/2023)
PUNTS         1 at TCU (10/14/2023)           PUNTING AVG         34.2 Southern Utah (09/09/2023)           LONG PUNT         43 at Kansas (09/23/2023)           PUNTS INSIDE 20         0 at TCU (10/14/2023)		0	at Arkansas (09/16/2023)
PUNTING AVG         34.2         Southern Utah (09/09/2023)           LONG PUNT         43         at Kansas (09/23/2023)           PUNTS INSIDE 20         0         at TCU (10/14/2023)		0	Sam Houston (09/02/2023)
LONG PUNT       43       at Kansas (09/23/2023)         PUNTS INSIDE 20       0       at TCU (10/14/2023)	PUNTS	1	at TCU (10/14/2023)
PUNTS INSIDE 20 0 at TCU (10/14/2023)	PUNTING AVG	34.2	Southern Utah (09/09/2023)
	LONG PUNT	43	at Kansas (09/23/2023)
<b>LONG PUNT RETURN</b> 2 at TCU (10/14/2023)	PUNTS INSIDE 20	0	at TCU (10/14/2023)
	LONG PUNT RETURN	2	at TCU (10/14/2023)





### 2023-24 BYU Football Individual Game Highs All games

Page 1/1 as of Oct 14, 2023

### **BYU - Individual Game Highs**

RUSHES	23	LI Martin at Arkansas (09/16/2023)
YARDS RUSHING		LJ Martin vs Sam Houston (09/02/2023)
TD RUSHES	2	LI Martin vs Cincinnati (09/29/2023)
	2	LJ Martin at Arkansas (09/16/2023)
	2	Kedon Slovis vs Sam Houston (09/02/2023)
LONG RUSH	45	LJ Martin at Arkansas (09/16/2023)
PASS ATTEMPTS	51	Kedon Slovis at Kansas (09/23/2023)
PASS COMPLETIONS	30	Kedon Slovis at Kansas (09/23/2023)
YARDS PASSING	357	Kedon Slovis at Kansas (09/23/2023)
TD PASSES	4	Kedon Slovis vs Southern Utah (09/09/2023)
LONG PASS	65	Kedon Slovis vs Southern Utah (09/09/2023)
RECEPTIONS	8	Darius Lassiter at Kansas (09/23/2023)
YARDS RECEIVING	131	Chase Roberts vs Cincinnati (09/29/2023)
TD RECEPTIONS	1	Darius Lassiter vs Cincinnati (09/29/2023)
	1	Chase Roberts vs Cincinnati (09/29/2023)
	1	Darius Lassiter at Kansas (09/23/2023)
		LJ Martin at Kansas (09/23/2023)
		Deion Smith at Arkansas (09/16/2023)
		Parker Kingston at Arkansas (09/16/2023)
		Chase Roberts at Arkansas (09/16/2023)
		Keanu Hill vs Southern Utah (09/09/2023)
		Chase Roberts vs Southern Utah (09/09/2023)
		Darius Lassiter vs Southern Utah (09/09/2023)
	1	Isaac Rex vs Southern Utah (09/09/2023)
LONG RECEPTION	65	Isaac Rex vs Southern Utah (09/09/2023)
PUNTS	9	Ryan Rehkow vs Sam Houston (09/02/2023)
PUNTING AVG		Ryan Rehkow vs Sam Houston (09/02/2023)
LONG PUNT	66	Ryan Rehkow vs Cincinnati (09/29/2023)
PUNTS INSIDE 20	4	Ryan Rehkow vs Sam Houston (09/02/2023)
LONG PUNT RETURN	14	Hobbs Nyberg vs Sam Houston (09/02/2023)
LONG KICKOFF RETURN	46	Parker Kingston at Arkansas (09/16/2023)
TACKLES	16	Max Tooley vs Cincinnati (09/29/2023)
SACKS	1.5	Tyler Batty at Arkansas (09/16/2023)
TACKLES FOR LOSS	2	Eddie Heckard at Arkansas (09/16/2023)





## 2023-24 BYU Football Opponent Individual Match Highs All games

Page 1/1 as of Oct 14, 2023

**Opponent - Individual Game Highs** 

YARDS RUSHING         94         Emory Jones vs Cincinnati (09/29/2023)           TD RUSHES         2         AJ Green at Arkansas (09/16/2023)           LONG RUSH         55         AJ Green at Arkansas (09/16/2023)           PASS ATTEMPTS         58         Josh Hoover at TCU (10/14/2023)           PASS COMPLETIONS         37         Josh Hoover at TCU (10/14/2023)           YARDS PASSING         439         Josh Hoover at TCU (10/14/2023)           TD PASSES         42         Josh Hoover at TCU (10/14/2023)           LONG PASS         42         Josh Hoover at TCU (10/14/2023)           RECEPTIONS         9         Andrew Armstrong at Arkansas (09/16/2023)           YARDS RECEIVING         135         Zach Mitchell vs Southern Utah (09/09/2023)           TD RECEPTIONS         2         Chamon Metayer vs Cincinnati (09/29/2023)           LUKE Grimm at Kansas (09/23/2023)         Luke Grimm at Kansas (09/23/2023)           LONG RECEPTION         42         JP Richardson at TCU (10/14/2023)           FIELD GOALS         3         Griffin Kell at TCU (10/14/2023)           LONG FIELD GOALS         47         Griffin Kell at TCU (10/14/2023)           PUNTS         10         Jadon Cardell vs Sam Houston (09/02/2023)           LONG PUNT         60         Jadon Cardell vs Sam Houston (09/02	Opponent - individual Game righs		
TD RUSHES  2 AJ Green at Arkansas (09/16/2023)  LONG RUSH  55 AJ Green at Arkansas (09/16/2023)  PASS ATTEMPTS  58 Josh Hoover at TCU (10/14/2023)  PASS COMPLETIONS  37 Josh Hoover at TCU (10/14/2023)  YARDS PASSING  439 Josh Hoover at TCU (10/14/2023)  TD PASSES  4 Josh Hoover at TCU (10/14/2023)  LONG PASS  42 Josh Hoover at TCU (10/14/2023)  LONG PASS  42 Josh Hoover at TCU (10/14/2023)  RECEPTIONS  9 Andrew Armstrong at Arkansas (09/16/2023)  YARDS RECEIVING  135 Zach Mitchell vs Southern Utah (09/09/2023)  TD RECEPTIONS  2 Chamon Metayer vs Cincinnati (09/29/2023)  LUKE Grimm at Kansas (09/23/2023)  LONG RECEPTION  42 JP Richardson at TCU (10/14/2023)  LONG FIELD GOALS  3 Griffin Kell at TCU (10/14/2023)  PUNTS  10 Jadon Cardell vs Sam Houston (09/02/2023)  PUNTS  10 Jadon Cardell vs Sam Houston (09/02/2023)  LONG PUNT  60 Jadon Cardell vs Sam Houston (09/02/2023)  LONG PUNT 60 Jadon Cardell vs Sam Houston (09/02/2023)  LONG PUNT 70 JORG 18 Jadon Cardell vs Sam Houston (09/02/2023)  LONG PUNT 8 Jadon Cardell vs Sam Houston (09/02/2023)  LONG PUNT 8 Jadon Cardell vs Sam Houston (09/02/2023)  LONG PUNT 8 Jadon Cardell vs Sam Houston (09/02/2023)  LONG PUNT 9 JAGON CARRELL SAM JAGON AT ARKANSAS (09/16/2023)  LONG PUNT 9 JAGON CARRELL SAM JAGON AT ARKANSAS (09/16/2023)  LONG PUNT 9 JAGON CARRELL SAM JAGON AT ARKANSAS (09/16/2023)  LONG PUNT 9 JAGON CARRELL SAM JAGON AT ARKANSAS (09/16/2023)  LONG KICKOFF RETURN 29 JAGON AT ARKANSAS (09/16/2023)  TACKLES 13 TREVOR WIlliams vs Sam Houston (09/02/2023)  TACKLES 13 TREVOR WIlliams vs Sam Houston (09/02/2023)  TACKLES FOR LOSS 1 LANGIN JAGON AT ARKANSAS (09/16/2023)  1 Kenny Logan Jr. at Kansas (09/23/2023)  1 Kenny Logan Jr. at Kansas (09/23/2023)  1 Cobee Bryant at Kansas (09/23/2023)	RUSHES	19	Corey Kiner vs Cincinnati (09/29/2023)
Description	YARDS RUSHING	94	Emory Jones vs Cincinnati (09/29/2023)
PASS ATTEMPTS   58   Josh Hoover at TCU (10/14/2023)	TD RUSHES	2	AJ Green at Arkansas (09/16/2023)
PASS COMPLETIONS   37   Josh Hoover at TCU (10/14/2023)     YARDS PASSING   439   Josh Hoover at TCU (10/14/2023)     TD PASSES   4   Josh Hoover at TCU (10/14/2023)     LONG PASS   42   Josh Hoover at TCU (10/14/2023)     LONG PASS   42   Josh Hoover at TCU (10/14/2023)     RECEPTIONS   9   Andrew Armstrong at Arkansas (09/16/2023)     YARDS RECEIVING   135   Zach Mitchell vs Southern Utah (09/09/2023)     TD RECEPTIONS   2   Chamon Metayer vs Cincinnati (09/29/2023)     LUKE Grimm at Kansas (09/23/2023)     LUKE Grimm at Kansas (09/23/2023)     LONG RECEPTION   42   JP Richardson at TCU (10/14/2023)     LONG FIELD GOALS   3   Griffin Kell at TCU (10/14/2023)     LONG FIELD GOALS   47   Griffin Kell at TCU (10/14/2023)     PUNTS   10   Jadon Cardell vs Sam Houston (09/02/2023)     PUNTING AVG   44.0   Jordy Sandy at TCU (10/14/2023)     LONG PUNT   60   Jadon Cardell vs Sam Houston (09/02/2023)     LONG PUNT   60   Jadon Cardell vs Sam Houston (09/02/2023)     LONG PUNT RETURN   8   Isaiah Sategna at Arkansas (09/16/2023)     LONG KICKOFF RETURN   29   Isaiah Sategna at Arkansas (09/16/2023)     LONG KICKOFF RETURN   29   Isaiah Sategna at Arkansas (09/16/2023)     TACKLES   13   Trevor Williams vs Sam Houston (09/02/2023)     TACKLES   15   Austin Booker at Kansas (09/23/2023)     TACKLES FOR LOSS   1   Millard Bradford at TCU (10/14/2023)     Kenny Logan Jr. at Kansas (09/23/2023)     Kenny Logan Jr. at Kansas (09/23/2023)	LONG RUSH	55	AJ Green at Arkansas (09/16/2023)
YARDS PASSING         439 Josh Hoover at TCU (10/14/2023)           TD PASSES         4 Josh Hoover at TCU (10/14/2023)           LONG PASS         42 Josh Hoover at TCU (10/14/2023)           RECEPTIONS         9 Andrew Armstrong at Arkansas (09/16/2023)           YARDS RECEIVING         135 Zach Mitchell vs Southern Utah (09/09/2023)           TD RECEPTIONS         2 Chamon Metayer vs Cincinnati (09/29/2023)           LUke Grimm at Kansas (09/23/2023)         Luke Grimm at Kansas (09/23/2023)           LONG RECEPTION         42 JP Richardson at TCU (10/14/2023)           FIELD GOALS         3 Griffin Kell at TCU (10/14/2023)           LONG FIELD GOALS         47 Griffin Kell at TCU (10/14/2023)           PUNTS         10 Jadon Cardell vs Sam Houston (09/02/2023)           PUNTS INSIDE 20         3 Jadon Cardell vs Sam Houston (09/02/2023)           LONG PUNT RETURN         88 Isaiah Sategna at Arkansas (09/16/2023)           LONG KICKOFF RETURN         29 Isaiah Sategna at Arkansas (09/16/2023)           TACKLES         13 Trevor Williams vs Sam Houston (09/02/2023)           SACKS         1.5 Austin Booker at Kansas (09/23/2023)           TACKLES FOR LOSS         1 Millard Bradford at TCU (10/14/2023)           INTERCEPTIONS         1 Millard Bradford at TCU (10/14/2023)           INTERCEPTIONS         1 Kenny Logan Jr. at Kansas (09/23/2023)	PASS ATTEMPTS	58	Josh Hoover at TCU (10/14/2023)
Description	PASS COMPLETIONS	37	Josh Hoover at TCU (10/14/2023)
Descriptions   42   Josh Hoover at TCU (10/14/2023)	YARDS PASSING	439	Josh Hoover at TCU (10/14/2023)
Andrew Armstrong at Arkansas (09/16/2023)   YARDS RECEIVING   135   Zach Mitchell vs Southern Utah (09/09/2023)   TO RECEPTIONS   2   Chamon Metayer vs Cincinnati (09/29/2023)   Luke Grimm at Kansas (09/23/2023)   PRICTIONS   19   Richardson at TCU (10/14/2023)   FIELD GOALS   3   Griffin Kell at TCU (10/14/2023)   Long FIELD GOALS   47   Griffin Kell at TCU (10/14/2023)   Long FIELD GOALS   47   Griffin Kell at TCU (10/14/2023)   Long FIELD GOALS   47   Griffin Kell at TCU (10/14/2023)   Long FIELD GOALS   47   Griffin Kell at TCU (10/14/2023)   Long FUNTS   10   Jadon Cardell vs Sam Houston (09/02/2023)   Long FUNT RETURN   88   Isaiah Sategna at Arkansas (09/16/2023)   Long FUNT RETURN   29   Isaiah Sategna at Arkansas (09/16/2023)   Long KICKOFF RETURN   29   Isaiah Sategna at Arkansas (09/16/2023)   Long KICKOFF RETURN   29   Isaiah Sategna at Arkansas (09/16/2023)   Landon Jackson at Arkansas (09/23/2023)   TACKLES FOR LOSS   3   Landon Jackson at Arkansas (09/16/2023)   Landon Jackson at Arkansas (09/23/2023)   Kenny Logan Jr. at Kansas (09/23/2023)   Kenny Logan Jr. at Kansas (09/23/2023)   Cobee Bryant at Kansas (09/23/2023)	TD PASSES	4	Josh Hoover at TCU (10/14/2023)
Table   Tabl	LONG PASS	42	Josh Hoover at TCU (10/14/2023)
Chamon Metayer vs Cincinnati (09/29/2023)   Luke Grimm at Kansas (09/23/2023)   Luke Grimm at Kansas (09/23/2023)   Luke Grimm at Kansas (09/23/2023)   JP Richardson at TCU (10/14/2023)   Je Jong Field Goals	RECEPTIONS	9	Andrew Armstrong at Arkansas (09/16/2023)
2   Luke Grimm at Kansas (09/23/2023)   LONG RECEPTION	YARDS RECEIVING	135	Zach Mitchell vs Southern Utah (09/09/2023)
A	TD RECEPTIONS	2	Chamon Metayer vs Cincinnati (09/29/2023)
Section   Sect		2	Luke Grimm at Kansas (09/23/2023)
A	LONG RECEPTION	42	JP Richardson at TCU (10/14/2023)
PUNTS         10         Jadon Cardell vs Sam Houston (09/02/2023)           PUNTING AVG         44.0         Jordy Sandy at TCU (10/14/2023)           LONG PUNT         60         Jadon Cardell vs Sam Houston (09/02/2023)           PUNTS INSIDE 20         3         Jadon Cardell vs Sam Houston (09/02/2023)           LONG PUNT RETURN         88         Isaiah Sategna at Arkansas (09/16/2023)           LONG KICKOFF RETURN         29         Isaiah Sategna at Arkansas (09/16/2023)           TACKLES         13         Trevor Williams vs Sam Houston (09/02/2023)           SACKS         1.5         Austin Booker at Kansas (09/23/2023)           TACKLES FOR LOSS         3         Landon Jackson at Arkansas (09/16/2023)           INTERCEPTIONS         1         Millard Bradford at TCU (10/14/2023)           Kenny Logan Jr. at Kansas (09/23/2023)         1         Cobee Bryant at Kansas (09/23/2023)	FIELD GOALS	3	Griffin Kell at TCU (10/14/2023)
PUNTING AVG         44.0 Jordy Sandy at TCU (10/14/2023)           LONG PUNT         60 Jadon Cardell vs Sam Houston (09/02/2023)           PUNTS INSIDE 20         3 Jadon Cardell vs Sam Houston (09/02/2023)           LONG PUNT RETURN         88 Isaiah Sategna at Arkansas (09/16/2023)           LONG KICKOFF RETURN         29 Isaiah Sategna at Arkansas (09/16/2023)           TACKLES         13 Trevor Williams vs Sam Houston (09/02/2023)           SACKS         1.5 Austin Booker at Kansas (09/23/2023)           TACKLES FOR LOSS         3 Landon Jackson at Arkansas (09/16/2023)           INTERCEPTIONS         1 Millard Bradford at TCU (10/14/2023)           Kenny Logan Jr. at Kansas (09/23/2023)         1 Cobee Bryant at Kansas (09/23/2023)	LONG FIELD GOALS	47	Griffin Kell at TCU (10/14/2023)
LONG PUNT   60   Jadon Cardell vs Sam Houston (09/02/2023)	PUNTS	10	Jadon Cardell vs Sam Houston (09/02/2023)
PUNTS INSIDE 20   3   Jadon Cardell vs Sam Houston (09/02/2023)	PUNTING AVG	44.0	Jordy Sandy at TCU (10/14/2023)
Section   Sect	LONG PUNT	60	Jadon Cardell vs Sam Houston (09/02/2023)
29   Isaiah Sategna at Arkansas (09/16/2023)   TACKLES   13   Trevor Williams vs Sam Houston (09/02/2023)   SACKS   1.5   Austin Booker at Kansas (09/23/2023)   TACKLES FOR LOSS   3   Landon Jackson at Arkansas (09/16/2023)   INTERCEPTIONS   1   Millard Bradford at TCU (10/14/2023)   Kenny Logan Jr. at Kansas (09/23/2023)   Cobee Bryant at Kansas (09/23/2023)	PUNTS INSIDE 20	3	Jadon Cardell vs Sam Houston (09/02/2023)
TACKLES         13         Trevor Williams vs Sam Houston (09/02/2023)           SACKS         1.5         Austin Booker at Kansas (09/23/2023)           TACKLES FOR LOSS         3         Landon Jackson at Arkansas (09/16/2023)           INTERCEPTIONS         1         Millard Bradford at TCU (10/14/2023)           Kenny Logan Jr. at Kansas (09/23/2023)         1           Cobee Bryant at Kansas (09/23/2023)	LONG PUNT RETURN	88	Isaiah Sategna at Arkansas (09/16/2023)
1.5   Austin Booker at Kansas (09/23/2023)   TACKLES FOR LOSS   3   Landon Jackson at Arkansas (09/16/2023)   INTERCEPTIONS   1   Millard Bradford at TCU (10/14/2023)   1   Kenny Logan Jr. at Kansas (09/23/2023)   1   Cobee Bryant at Kansas (09/23/2023)	LONG KICKOFF RETURN	29	Isaiah Sategna at Arkansas (09/16/2023)
TACKLES FOR LOSS   3   Landon Jackson at Arkansas (09/16/2023)	TACKLES	13	Trevor Williams vs Sam Houston (09/02/2023)
Millard Bradford at TCU (10/14/2023)   1 Kenny Logan Jr. at Kansas (09/23/2023)   1 Cobee Bryant at Kansas (09/23/2023)	SACKS	1.5	Austin Booker at Kansas (09/23/2023)
1 Kenny Logan Jr. at Kansas (09/23/2023) 1 Cobee Bryant at Kansas (09/23/2023)	TACKLES FOR LOSS	3	Landon Jackson at Arkansas (09/16/2023)
1 Cobee Bryant at Kansas (09/23/2023)	INTERCEPTIONS	1	Millard Bradford at TCU (10/14/2023)
		1	, , , , , , ,
1   Quadir Lockett-Smith vs Southern Utah (09/09/2023)		1	Cobee Bryant at Kansas (09/23/2023)
		1	Quadir Lockett-Smith vs Southern Utah (09/09/2023)



## 2023-24 BYU Football Games Played All games

##	Player	GP-GS	SHSU	SUU	Ark	KU	UC	TCU
0	Kody Epps	2/0			XXX			XXX
0	Jakob Robinson	6/6	START	START	START	START	START	START
1	Keanu Hill	5/5		START	START	START	START	START
1	Micah Harper	0/0						
2	Ben Bywater	4/4	START	START	START	START		
2	Chase Roberts	6/6	START	START	START	START	START	START
3	Chaz Ah You	2/0	XXX	XXX				
3	Aidan Robbins	2/2	START	START				
4	Miles Davis	2/0					XXX	XXX
4	Caleb Christensen	5/0		XXX	XXX	XXX	XXX	XXX
5	Eddie Heckard	6/4	START	XXX	START	START	XXX	START
5	Darius Lassiter	6/6	START	START	START	START	START	START
7	Kamden Garrett	5/4	START	START	XXX	START	START	
7	Hinckley Ropati	0/0						
10	Kedon Slovis	6/6	START	START	START	START	START	START
10	AJ Vongphachanh	6/6	START	START	START	START	START	START
11	Cade Fennegan	1/0		XXX				
11	Harrison Taggart	6/1	XXX	XXX	XXX	XXX	START	XXX
12	Malik Moore	4/2	START	XXX	XXX			START
12	Jake Retzlaff	0/0						
13	Isaiah Bagnah	6/6	START	START	START	START	START	START
13	Jojo Phillips	1/0		XXX				
15	Nick Billoups	0/0						
15	Chika Ebunoha	3/0		XXX	XXX			XXX
16	Cole Hagen	0/0						
16	Isaiah Glasker	2/0	XXX		XXX			
17	Keelan Marion	6/1	START	XXX	XXX	XXX	XXX	XXX
18	Ryder Burton	0/0						
18	Ace Kaufusi	6/0	XXX	XXX	XXX	XXX	XXX	XXX
19	Mory Bamba	2/1		XXX				START
19	Jackson Bowers	1/0		XXX				
20	Deion Smith	5/0	XXX	XXX	XXX	XXX	XXX	
20	Jacob Boren	6/0	XXX	XXX	XXX	XXX	XXX	XXX
21	Dylan Flowers	0/0						
21	Enoch Nawahine	6/0	XXX	XXX	XXX	XXX	XXX	XXX
22	Ammon Hannemann	2/0					XXX	XXX
22	Mason Fakahua	6/0	XXX	XXX	XXX	XXX	XXX	XXX
23	Hobbs Nyberg	6/0	XXX	XXX	XXX	XXX	XXX	XXX
24	Ryan Rehkow	6/0	XXX	XXX	XXX	XXX	XXX	XXX
25	Talan Alfrey	0/0						
26	Ethan Slade	6/6	START	START	START	START	START	START
27	Preston Rex	3/0	XXX	XXX				XXX
27	LJ Martin	6/4	XXX	XXX	START	START	START	START
28	Tanner Wall	5/3	XXX	START	XXX	START	START	
29	Jayden Dunlap	1/0		XXX				
29	Jake Hill	0/0						
30	Miles Hall	0/0						
30	Nukuluve Helu	0/0						
31	Max Tooley	6/4	XXX	START	START	XXX	START	START
31	Kevin Doe	0/0						
32	Ty Burke	0/0						
32	Marcus McKenzie	6/0	XXX	XXX	XXX	XXX	XXX	XXX
33	Raider Damuni	5/0	XXX		XXX	XXX	XXX	XXX
34	Maika Kaufusi	0/0						
35	Zion Allen	0/0						
35	Bentley Redden	0/0						
36	Talmage Gunther	6/0	XXX	XXX	XXX	XXX	XXX	XXX
36	Evan Johnson	2/0		XXX				XXX
37	Malae Tanuvasa	0/0						
	:	0/0						



##	Player	GP-GS	SHSU	SUU	Ark	KU	UC	TCU
38	Crew Wakley	6/1	XXX	XXX	START	XXX	XXX	XXX
39	Landon Rehkow	1/0	XXX					
41	Sione Moa	4/0		XXX		XXX	XXX	XXX
42	Ray Paulo	4/1		XXX		XXX	XXX	START
42	Peter Tuipulotu	0/0						
43	Naseri Danielson	0/0					•••	
44	Will Ferrin	6/0	XXX	XXX	XXX	XXX	XXX	XXX
45	Michael Daley	5/0	XXX	XXX	XXX	XXX	XXX	
46	John Henry Daley	1/0						XXX
47	Dalton Riggs	1/0						XXX
48	Bodie Schoonover	4/0		 XXX	•••	 XXX	 XXX	XXX
49	Nason Coleman				•••			
49		0/0						
	Lucky Finau	0/0						
50	Kason Krebs	0/0			•••		•••	
51	Sonny Makasini	0/0						
52	Ben Ward	0/0						
53	Fisher Jackson	5/0	XXX	XXX	XXX	XXX	XXX	
54	Paul Maile	6/6	START	START	START	START	START	START
54	Siale Esera	1/0						XXX
55	Joseph Paulo	0/0						
56	Nuu Sellesin	2/0	XXX	XXX				
56	Jake Eichorn	1/0		XXX				
58	Aisea Moa	1/0		XXX				
59	Logan Lutui	4/0			XXX	XXX	XXX	XXX
60	Tyler Little	0/0						
61	Weylin Lapuaho	4/4	START	START	START			START
62	Atunaisa Mahe	5/4	START	START	XXX		START	START
64	Braden Keim	5/2	XXX	XXX	XXX		START	START
65	lan Fitzgerald	6/1	XXX	XXX	XXX	XXX	START	XXX
68	Peter Falaniko	0/0						
69	Simi Moala	3/0	XXX	XXX				XXX
70	Connor Pay	4/4		START	START		START	START
73	Weston Jones	0/0						
74	Trevin Ostler	0/0						
75	Sam Dawe	0/0						
76	Caleb Etienne	5/2		START	START	XXX	XXX	XXX
77	lake Griffin	0/0						
78	Kingsley Suamataia	5/5	START	START	START		START	START
79	Kaden Chidester	0/0						
80	Koa Eldredge	4/0			XXX	XXX	XXX	XXX
82	Parker Kingston	6/0	XXX	XXX	XXX	XXX	XXX	XXX
83	Isaac Rex	6/5	START	START	START	START	START	XXX
84	Austin Riggs	6/0	XXX	XXX	XXX	XXX	XXX	XXX
85	Anthony Olsen	0/0						
86	Dom Henry							
87	,	0/0						
	Ethan Erickson	3/0	XXX	XXX	XXX		•••	
88	Devin Downing	0/0					•••	
89	Kade Moore	0/0						
90	David Latu	6/0	XXX	XXX	XXX	XXX	XXX	XXX
91	Jackson Cravens	6/6	START	START	START		:	
92	Tyler Batty	6/6	START	START	START	START	START	START
93	Blake Mangelson	6/0	XXX	XXX	XXX	XXX	XXX	XXX
94	John Nelson	6/0	XXX	XXX	XXX	XXX	XXX	XXX
95	Caden Haws	6/1	XXX	XXX	START	XXX	XXX	XXX
96	Bruce Mitchell	0/0						
97	Matthias Dunn	0/0						
98	Wyatt Dawe	0/0						
99	Mata'ava Ta'ase	6/0	XXX	XXX	XXX	XXX	XXX	XXX
	Joshua Singh	2/0		XXX				XXX

