

BYU FOOTBALL



GAME 8 | BYU at TEXAS | Saturday, Oct. 28 | 2:30 p.m. CT | Austin, TX | Darrell K Royal-Texas Memorial Stadium | ABC | BYU Radio | www.BYUCougars.com

No. 7 TEXAS LONGHORNS

 6-1 OVERALL 3-1 BIG 12 (3-0 HOME, 3-0 AWAY, 0-1 NEUTRAL)

 Head Coach.
 Steve Sarkisian (3rd year)

 Alma Mater
 BYU, 1997

 Career Record
 65-48

 Record at Texas
 19-13

 Sarkisian vs. BYU
 0-1

TEXAS	alt_	BYU
34.4	Scoring Offense	27.6
17.4	Scoring Defense	24.3
23.0	First Downs	16.2
179.4	Rushing Offense	79.3
98.3	Rushing Defense	150.3
289.0	Passing Offense	222.6
234.9	Passing Defense	246.4
468.4	Total Offense	301.9
333.1	Total Defense	396.7
19.0	Kickoff Return	21.7
11.9	Punt Return	2.6
43.4	Penalties (YPG)	37.9
45.8	Net Punting	42.9
30:49	Time of Possession	28:22
38.9	3rd Down %	30.1
68.4	4th Down %	50.0
17-103	Sacks-Yards	7-59
17-95	Sacks Allowed	9-67
85.7	Red Zone %	91.3
TEXAS	HISTORICAL	BYU
1893	First Year of Football	1922
942	Wins	616
24	10-Win Seasons	18
58	Bowl Games	40
30	Conference Titles	23
4	National Titles	1
765	Weeks in AP Poll	279
45	Weeks at No. 1	4
62	Consensus All-Americans	14
2	Heisman Winners	1
357	NFL Draft Picks	152
46	First Round Picks	12

運THE BIG 12

Entering its 28th year, the Big 12 is comprised of 14 institutions after welcoming BYU, UCF, Cincinnati and Houston on July 1, 2023. TCU and West Virginia were the first new additions since inception when they joined the league on July 1, 2012. Baylor, lowa State, Kansas, Kansas State, Oklahoma, Oklahoma State, Texas and Texas Tech are legacy members.

X GAME NOTES TWITTER

For a live feed of in-game notes follow @BYUGameNotes on X (Twitter) throughout gameday. Track milestones, news, notes and more.



GO DIGITAL

This document is "interactive", featuring clickable links throughout. BYU Football Game Notes iare available in a digital format on the go, along with additional gameday info by scanning the QR code to the left.

➡ BROADCAST INFO

Kickoff	2:30 p.m. C1
$TV.\ldots\ldots\ldots\ldots$	ABC
Dave Pasch (play-b	y-play), Dusty Dvoracek (analyst),
	Tom Luginbill (sideline)
Radio BYUr	adio SiriusXM 143/BYURadio.org,
BYU Ra	dio App/KSL 1160 AM/102.7 FM,
Greg Wrubell (pl	ay-by-play), Hans Olsen (analyst),
	Mitchell Juergens (sideline)
Radio start	
TV Pregame show	BYUtv, 12:30 p.m. CT

STORYLINES

THE SERIES. BYU is 4-1 against Texas, with the most recent game going in the Cougars' favor with a 41-7 victory over the Longhorns in Austin in 2014. BYU hung 28 points on Texas in the third quarter and Taysom Hill scored three touchdowns. The Longhorn victory in the series came in 2011 with a 17-16 win in Texas.

SARK AND BYU. Texas head coach Steve Sarkisian is part of a BYU legacy of elite quarterback play, leading the Cougars at the position during the 1995 and 1996 seasons. He won the Sammy Baugh Trophy in 1996, was named an All-American and led the Cougars to an NCAA-record 14 wins, including a Cotton Bowl victory and No. 5 ranking to finish the 1996 season, BYU head coach Kalani Sitake and Sarkisian were mentored under College Football Hall of Famer LaVell Edwards at BYU. Sitake and Sarkisian met on a recruiting trip before Sarkisian joined the squad from El Camino College in 1995. Sarkisian has matched up with BYU before, coaching against the Cougars as the head coach of Washington in 2010. BYU won the game 23-17 in Provo. He was also on the USC coaching staff that beat BYU in 2003.

TRIPLE DIGITS. The Cougars have played in some of the top road venues in their history, but have only played in front of 100,000+ twice. BYU's last visit to Austin featured a crowd of 100,995, the second-largest crowd ever for a BYU game (Michigan, 2015, 108,940). The Longhorns are averaging 100,927 in attendance this year.

RANKED TEAMS. BYU is facing its first ranked opponent of the year with No. 7 Texas. The Cougars are 32-65-1 vs. ranked opponents. BYU is 7-9 against ranked teams under Sitake, including a 2-1 mark against top-10 teams. BYU's last win against a ranked team was last season's 26-20 double-overtime win vs. No. 9 Baylor in Provo.

☆ TABLE OF CONTENTS

Media Information	2
Opponent Info	6 3
About the Program	3
Faith, Football & Missions	4
Big 12/Polls	4 5 6
Opponent Info	6
Roster/Pronunciation	7
Depth Chart	8
Scoring Drives/Superlatives	8 9
Stat Rankings/By the Numbers	10
Offensive Player Notes	11-14
Defensive Player Notes	15-18
Kalani Sitake	19
Coaching Staff	20
The Last Time	21-22
Box Scores	23-26
2023 Season Stats	27-50

BYU COUGARS

5-2 OVERALL 2-2 BIG 12 (4-0 HOME, 1-2 AWAY, 0-0 NEUTRAL)

Head Coach	h year)
Alma Mater	J, 2000
Alma Mater	.61-36
Record at BYU	
Sitake vs. Texas First I	Meeting

2023 SCHEDULE (local times)

DATE	OPPONENT	TIME/RESULT	TV
9/2	Sam Houston	W 14-0	FS1

BYU shutout the Bearkats 14-0 in a season opener highlighed by Jakob Robinson and the defense. Robinson had two interceptions and Eddie Robinson grabbed another. Quarterback Kedon Slovis rushed for two touchdowns in his Cougar debut.

9/9 Southern Utah W 41-16 ESPN+

Kedon Slovis threw for 348 yards and four touchdowns along with running for another to lead a 41-16 win over Southern Utah. Tight end Isaac Rex had four receptions for 112 yards and a score in the victory.

9/16 at Arkansas W 38-31 ESPN2

Despite going down 14-0 in the first five minutes, BYU battled back to win 38-31 on the road at Arkansas. The Razorbacks scored the first 14, then BYU scored 21 straight, Arkansas came back with 17 consecutive and BYU closed it out with 17 in a row.

9/23 at Kansas L 27-38 ESPN

Too many mistakes doomed the Cougars in their Big 12 debut. BYU surrendered 21 points off of turnovers to the opportunistic Jayhawks. Despite outgaining Kansas, BYU came up short in a 38-27 loss to the home team.

9/29 Cincinnati W 35-27 ESPN

Trailing 10-7, Kedon Slovis sliced through the Cincinnati defense for a 3-play, 82-yard touchdown drive in 30 seconds to end the first half 14-10. BYU never trailed again and won 35-27 over the Bearcats to earn its first Big 12 victory.

10/14 at TCU L 44-11 ESPN

After a bye week, BYU suffered from some sluggishness and turnovers, losing to TCU 44-11 on the road. The Horned Frogs took to the air to beat up the Cougars, throwing for more than 400 vards and slowed the BYU offensive attack all game.

10/21 Texas Tech (Homecoming) 5 p.m. FS1

An opportunistic BYU defense forced 5 Texas Tech turnovers to propel the Cougars to a 27-14 win over the Red Raiders on Homecoming. LJ Martin ran for 93 yards and Aidan Robbins returned to the lineup to add 49 more.

10/28 at Texas 2:30 p.m. ABC

Texas last go around in the Big 12 will put BYU, a recent foe back on its schedule. The Cougars have had the Longhorns number the last two meetings, thanks to Taysom Hill. Former BYU QB Steve Sarkisian leads Texas in its final Big 12 year.

11/4 at West Virginia TBA TBA

Its longest road trip of the year, BYU takes on West Virginia and Milan Puskar Field to start November. The Cougars and Mountaineers met previously at FedEx Field in Washington in 2016 where West Virginia held on for a 35-32 win.

11/11 Iowa State

ТВА ТВА

The Cougars return home to host lowa State. The two schools will match up for the first time in about a half century with BYU looking for its first win after a four-game series from 1968-1974

11/18 Oklahoma TBA TBA

Senior night will have a different feel in 2023 with Oklahoma coming to Provo for the first time ever. The Cougars own a 2-0 record against the Sooners, with the most recent win in 2009 at Dallas Cowboys Stadium.

11/25 at Oklahoma State TBA TBA

BYU will end the regular season after Thanksgiving by heading to Boone Pickens Stadium to face Oklahoma State. The Cougars played the Cowboys in BYU's first bowl game and again in 1976, dropping both contests to Oklahoma State.



LaVell Edwards Stadium Press Box 801-422-2609
Website
Facebook
Address SAB 331 Provo LIT 84602
Address
Location
Elevation
Enrollment
Founded October 16, 1875
Owned The Church of Jesus Christ of Latter-day Saints
Nickname Cougars
Mascot Cosmo the Cougar
Colors
StadiumLaVell Edwards Stadium
Surface Natural Grass
BYU President Shane Reese (BYU, 1994)
Athletics Director
Seasons
Career Record
Record at BYU
Assoc. HC/DC/S Jay Hill
OC/QB Aaron Roderick
PGC/WR Fesi Sitake
SP Teams/DE
OL
RB Sieve Clark
DT
LBJustin Ena
CB
Defensive Set
Offensive Set
2023 Record
2022 Record8-5
Total Lettermen Ret./Lost
Offensive Lettermen Ret./Lost
Defensive Lettermen Ret./Lost
Specialist Lettermen Ret./Lost
Total Starters Ret./Lost
Offensive Starters Ret./Lost
Kicker/Punter Starters Ret./Lost
National Championships
Conference Championships
Bowl Appearances
Bowl Record
Last Bowl Appearance
Last Bowl Victory
First Year of Football
Total games played
All-time Record
Total home games
All-time Home Record
Total games at LaVell Edwards Stadium
Stadium Record
Total road games
Total neutral games
All-time Neutral Record
Total games as an independent
Independent Record99-56 (.639)
Big 12 Conference record
Total games in conference
All-time Conf. Record



BRETT PYNE
Assistant AD—Strategic Football
Communications
(Coach Sitake, Visiting Team)
Office: (801) 422-4912

Cell: (801) 367-1631



KENNY COX
Director of Football Media Relations
& Communications
(Interview Requests, Credentials)
Office: (801) 422-5202
Cell: (801) 420-7703
Email: kenny cox/82bvu.edu



DUFF TITTLE Sr. Assistant AD—Broadcast Relations (Sideline) Offfice: (801) 422-4910 Cell: (801) 372-4401 Email: duff_tittle@byu.edu @utriffittle

MEDIA AVAILABILITY — SUBJECT TO CHANGE

MON 10/23 12:00 p.m. MT Head coach Kalani Sitake and select players media

availability via Zoom

12 p.m. MT
Coordinators' Corner
Show
BYUtv.org, BYUtv App,
BYUradio App, Big 12
Now on ESPN

TUE 10/24 5:25 p.m. MT Defense Coaches and Players available after practice 6:30 p.m. MT BYU Football with Kalani Sitake BYUW App, BYUW.org, Big

12 Now on FSPN+

WED 10/25 5:10 p.m. MT Offense Coaches and Players available after practice

THU 10/26 No Media Availability FRI 10/27 No Media Availability SAT 10/28 BYU at Texas Darrell K Royal-Texas Memorial Stadium ABC 2:30 p.m. CT Head coach Kalani Sitake and selectplayers available at postgame press conference



View the 2023 BYU FOOTBALL ALMANAC

WEEKLY GAME NOTES

Thank you for your coverage of BYU football for the 2023 season. These game notes have been designed to provide local, regional and national media with useful information about the BYU football program, specific to this week's game. Additional information on BYU's history and tradition, along with much more in-depth team information can be found at BYUCougars.com. Should you need additional information such as photographs, video or other inquiries, please contact a member of the BYU Athletic Communications staff.

SOCIAL MEDIA

BYU Athletics Twitter: @BYUcougars BYU Football Twitter: @BYUFootball

BYU Game Notes Twitter: @BYUgamenotes (Follow this account for the most up-to-date notes and milestones

during games)

BYU Athletic Communications: @BYUCougarsPR (Follow this account for news and press releases)

Instagram: BYUcougars, BYUfootball

Facebook: BYU Football

Head coach Kalani Sitake: @kalanifsitake Use the hashtags: #BYUFootball #GoCougs

BYUCOUGARS.COM

Please visit byucougars.com for press releases, updated player and coach bios, statistics, game notes, press conference transcripts and schedules. In addition, the site features numerous video highlights, interviews and features posted daily. On game day, use BYUCougars.com/pressbox

COLLEGE PRESS BOX

Collegepressbox.com is the official media website for BYU football and all FBS schools. Users may access and download weekly game notes, quotes, statistics, media guides, headshots, logos and more for BYU and other FBS schools. Login information will be distributed to accredited media or you can apply for a password by sending an email to password@collegepressbox.com.

LIVE RADIO AND STREAMING

Listen to Greg Wrubell, Hans Olsen and Mitchell Juergens as they present radio play-by-play on BYU Radio. Broadcasts can be heard via BYU Radio SiriusXM 143/KSL Newsradio 1160 AW/102.7 FM and network affiliates in Utah and Idaho. Live audio is also streamed at BYURadio.org and on the BYU Radio App.

BYUTV PREGAME AND POSTGAME SHOWS

Watch the football pregame show Countdown to Kickoff two hours before every kickoff and after the game tune into BYU Football Postgame on BYUtv and byutv.org.

MEDIA AVAILABILITY

If you have a specific interview request for the week's availability sessions for defense and offense send to Kenny Cox (kenny_cox@byu.edu) no later than 24 hours before each media availability session. The requests help determine the interviews for the week in the general zoom or smaller group or individual Zoom depending on the requests and the player/coach availability.

ATHLETIC STAFF INTERVIEWS

Interview requests for director of athletics Tom Holmoe or any other member of the athletic administration should be directed to associate director of athletics for communications Jon McBride at jonathanmcbride@byu.edu.

POSTGAME MEDIA AVAILABILITY

After home games, postgame press conference will be conducted in person at LaVell Edwards Stadium. At the discretion of the visiting team, opponent interviews will be conducted in person in the visiting media room. Coach Sitake and select players will be available following the NCAA mandatory cooling off period. A direct video feed will also be sent to the press box from the BYU postgame press conference. A basic transcript of Sitake's comments from the postgame press conference will be provided with additional player quotes upon availability. For road games, BYU will conduct interviews in-person as directed by site host.

POLICY REMINDERS

Other than during the recognized interview times indicated, interviews and information inquiries must be initiated and arranged through the Athletic Communications office prior to being conducted. Media members should not contact directly BYU players, coaches, support staff or other athletic department personnel for any reason. Some players may not be available depending on circumstances such as classes, exams or other obligations. We support and maintain the philosophy that reports submitted via blog, Twitter or any other form of social media or mass communication should maintain the same standards of professional conduct, judgment and ethics as would any reports broadcast or published by your organization under the scrutiny of standard professional editorial guidelines and principles. We request your cooperation in our efforts to maintain a professional environment.



THIS IS COUGAR COUNTRY

- Entering 2023, the Cougars rank No. 8 in total wins over the past 50 seasons, winning 431 games. Only Ohio State, Oklahoma, Alabama, Georgia, Nebraska, Michigan and Penn State have won more. Over the past 11 seasons during BYU's run as an independent, the Cougars went 99-56, ranking No. 18 in college football in total wins the last 11 years.
- After attending its 40th bowl game last season, **BYU ranks No. 20 in bowl invitations.**
- The Cougars have also spent 266 weeks in the Associated Press Top 25, ranking No. 36 overall in college football.
- BYU boasts 23 total conference championships in its history, which ranks No. 15 in college football history.
- Players at BYU have won the Heisman Trophy, Maxwell Award, Doak Walker Award, Outland Trophy, Sammy Baugh and Davey O'Brien Awards.
- BYU has had 14 consensus All-Americans and touts seven College Football Hall of Fame members, including legendary head coach LaVell Edwards.
- BYU won the 1984 National Championship, one of just 42 schools to claim a title.



REMEMBERING LAVELL EDWARDS

Legendary BYU head football coach LaVell Edwards passed away Dec. 29, 2016 at the age of 86 surrounded by his wife Patti and their family.

Edwards, a coaching icon in college football, led the Cougars for 29 seasons from 1972 to 2000. He amassed 257 victories, which ranks eighth in NCAA Division I history. In addition, Edwards led BYU to the 1984 National Championship and was inducted into the College Football Hall of Fame in 2004. Before Edwards, BYU had won just 173 games in over 49 seasons and had never been to a bowl game. Since Edwards, the Cougars have won 438 games and attended 40 bowl games.

Known for his stoic sideline demeanor and quick-witted humor, Edwards was once labeled by USA Today as a "national coaching treasure." Beloved not only in coaching circles and all of Cougar Nation, but especially by the many hundreds of players under his tutelage, including current head coach Kalani Sitake who was a fullback and team captain for the Cougars.

POLYNESIAN PIPELINE

The Polynesian Islands have become a hotbed for recruiting in recent years, but BYU has been one of the pioneers in bringing these players from Tonga, Samoa, the Hawaiian Islands and all of Polynesia to the forefront of college football since the early 1950s. About 40 members of the current roster are of Polynesian descent.

Kalani Sitake was named BYU's 14th head coach on Dec. 19, 2015, becoming the first Tongan head football coach in the NCAA. His staff includes Polynesians Fesi Sitake Harvey Unga, Justin Ena, Jack Damuni, Al Pupunu and Vince Feula.

FORMER PLAYERS ON STAFF

There are 17 former BYU football players on the football and athletic administration staff. Members of the staff were part of Cougar teams that won the 1980 "Miracle Bowl." the 1984 National Championship, 1996 Cotton Bowl along with many other accolades.

1904 National Grai	npionanip,	1990 COLLOIT DOWN	along with many other accolates.
Tom Holmoe	DB	1978-82	Athletic Director
Kalani Sitake	RB/FB	1994, 97-00	Head Football Coach
Chad Lewis	TE	1993-96	Associate AD/Development
Lee Johnson	Р	1980-84	Assistant Development Director
Robbie Bosco	QB	1981-85	Varsity Club/Development
Fui Vakapuna	RB	2002-03, 06-08	Assistant to the AD
Aaron Roderick	WR	1996-98	Pass Game Coordinator/Quarterbacks
Jernaro Gilford	DB	1999-03	Cornerbacks
Justin Ena	LB	1997-01	Linebackers
Kelly Poppinga	LB	2006-07	Special Teams Coordinator/DE
Harvey Unga	RB	2006-09	Running backs
Jack Damuni	DB	1993-94	Director of Football Relations
Vince Feula	DL	2004-05	Director of Recruiting
Jan Jorgensen	DL	2005-2009	Football Analyst
Gavin Fowler	DB	2011, 14-18	Football Analyst
Coleby Clawson	LB	2008-09	Director of FB Athletic Performance
Terrance Motley	OL	2011	Director of FB Rehabilitation



LAVELL EDWARDS STADIUM

LaVell Edwards Stadium with its 63,470-seat capacity is home to BYU football. Originally Cougar Stadium, it was built in 1964 and seated 30,000. It was expanded in 1982 to seat 65,000 permanent seats before official capacity became 63,470 after various refurbishments. It was renamed LaVell Edwards Stadium in 2000 at Coach Edwards' final home game of his career. Stadium record: 260-83 (.758) 2023: 4-0

FAMILY AFFAIR

Jack Damuni

DB (1986-88)

Kyle Roberts

FATHERS AND SONS

Raider Damuni, S

BYU has a family legacy unique to many other institutions. This year's squad features 12 players with fathers who also played football at BYU.

	S (1993-94)
Cade Fennegen, QB	Garth Fennegan
	DB (1990-93)
Brayden Keim, OL	Mike Keim
	OL (1987-90)
Marcus McKenzie, CB	Brian McKenzie
	RR (1006-07)

RB (1996-97) Hobbs Nyberg, WR **Brent Nybera** Connor Pay, OL

Isaac, Preston Rex, TE (1986, 89-92) Rodney Rice Quenton Rice, DB

Chase Roberts, WR DB (1987, 90-93)

Bentley Redden, TE

Petey Tuipulotu, S Peter Tuipulotu RB (1987-91)

BROTHERS IN ARMS

BYU also has four sets of brothers on the current roster

Moa Aisea and Sione Ryan and Landon Rehkow Rex Isaac and Preston Austin and Dalton Riggs

MARRIED PLAYERS

There are 31 members of the team that are married and 10 have children.

AVERAGE AGE

WR (1989-90) The average age of BYU's player is Garry Pay, 21.7 years old entering the 2023 OL (1986, 89-92) season. BYU's youngest player was 17 Matt Redden during fall camp and turned 18 just be-DE (1989-92095) fore the season started while its oldest Byron Rex will turn 27 during the season.

HONORING SIONE VEIKOSO

BYU offensive lineman Sione Veikoso passed away Dec. 30, 2022 in a tragic construction accident in his hometown of Kailua., Hawai'i. Sione, a 6-foot-7, 305-pound offensive lineman, played in one game in 2022 as a redshirt freshman after transferring from Arizona State. He played in one game for the Sun Devils during a redshirt 2021 season. Sione, 22 years old, prepped at Kailua High School in Hawai'i, and later served a full-time mission for The Church of Jesus Christ of Latter-day Saints in Manaus, Brazil, from 2018-20. The team honors him for the 2023 season with a special "72" helmet sticker, a flag carried by a member of the team each game and with a "72" jersey graphic on the lower wall of the stands in the southeast corner of LaVell Edwards Stadium by the BYU tunnel to the locker room. The team will also keep his locker open, with his name and equipment in it for the 2023 season.

FAITH, FOOTBALL, MISSIONS - 4

THE CHURCH OF JESUS CHRIST OF LATTER-DAY SAINTS

The Church of Jesus Christ of Latter-day Saints is a worldwide faith of over 17 million members centered on the belief that everyone on earth is a son or daughter of a loving God and that His Son, Jesus Christ, saved the world from sin and death. Jesus Christ invites all of God's children to come unto, follow, and become more like Him. The Church has over 30,000 congregations in more than 160 countries and territories.

The establishment of the Brigham Young Academy in 1875 offered an academically stimulating and gospel-oriented education to 29 students. The one-acre school grounds presided over by Karl G. Maeser have since developed into nearly 600 acres and more than 300 buildings. Today, BYU provides an outstanding education in an atmosphere consistent with the standards and principles of its sponsor, The Church of Jesus Christ of Latter-day Saints. The University is widely recognized for its deep commitments to inspired religious values and rigorous intellectual learning.

Missionary service has been a staple within the BYU football program since its inception. Nearly half of all current BYU football players have served full-time, voluntary missions for The Church of Jesus Christ of Latter-day Saints. That is routinely the case. While those within the Church understand the details of what a mission entails, they can be foreign to those not of the faith.

The Church's missionary program is one of its most recognized characteristics. Latter-day Saint missionaries can be seen on the streets of hundreds of major cities in the world as well as in thousands of smaller communities. Missions last 18 months to two years. They are voluntary and self-funded. BYU student-athletes who chose to serve missions do so out of a love for Jesus Christ and a desire to serve others. Some BYU student-athletes elect to fulfill their missionary service after they graduate high school and defer their enrollment to BYU. Others take a break from studying and competing at BYU and perform their missionary service partway through their time as a student-athlete. Missionaries receive their assignment from Church headquarters and are sent to countries all throughout the world where governments allow the Church to operate. Missionaries do not request their area of assignment and do not know beforehand whether they will be required to learn a language. Due in part to the many international missionary service experiences among BYU students, more than 60 percent of the BYU student body speaks a second language.

- 65 players on the current roster served missions
- They served in 29 different countries
- They speak 16 different languages
- 54 players speak a language other than English

We request that those referring to missions use terms such as "serving a mission," "full-time mission," "two-year mission," "missionary service," "Latter-day Saint mission," and "a mission for The Church of Jesus Christ of Latter-day Saints." We request that those referring to missions do not refer to missions as "mission trips," "Mormon missions" or "LDS missions." More information about using the full name of The Church of Jesus Christ of Latter-day Saints in the Church's style guide.

HONOR CODE

The Honor Code helps maintain this learning environment. Initiated by students in 1949, the Honor Code helps accomplish the mission to build disciples of Jesus Christ. As faculty, administration, staff, and students voluntarily commit to conduct their lives in accordance with the principles of the gospel of Jesus Christ, they strive to maintain the highest standards in their personal conduct regarding honor, integrity, morality, and consideration of others.



Wide receiver Koa Eldredge served in Milwaukee, Wisconsin, but served in a Hmong community learning the language and culture



Running back Enoch Nawahine spent his service in Zambia (Africa) and learned to speak Chichewa.



Linebacker Ace Kaufusi served in San Jose, California, speaking English.



Linebacker Max Tooley went to the London, England mission but served among the Chinese, learning the language.

Players on the 2023 team who have served missions

Chaz Ah You Rancho Cucamonga, California Talan Alfrey Uruguay - Spanish Madrid, Spain - Spanish Tyler Batty Pittsburgh, Pennsylvania Jacob Boren Ty Burke Neuquen, Argentina - Spanish Guatamala City - Spanish Ben Bywater John Henry Daley Brasilia, Brazil - Portuguese Oakland, California - Tongan Raider Damuni Singapore and Malaysia - Malay and Chinese Sam Dawe Wyatt Dawe Birmingham, Alabama **Devin Downing** Eugene, Oregon Matthias Dunn Cordoba, Argentina - Spanish Koa Eldridge Milwaukee, Wisconsin - Hmong Ethan Erickson Tokyo, Japan - Japanese Mason Fakahua Auckland New Zealand - Tongan Cade Fennegan Rosario, Argentina - Spanish Will Ferrin Vancouver, Canada Lucky Finau Birmingham, Alabama Montevideo, Uruguay - Spanish Isaiah Glasker Harare, Zimbabwe - Shona and Ndebele Talmage Gunther Jake Griffin Durban, South Africa Cole Hagen Washington, DC - Spanish Ammon Hannemann Roseville, California Caden Haws St. George, Utah Nukuluve Helu Fresno, California - Tongan Weston Jones San Diego, California - Spanish Ace Kaufusi San Jose, California Scotland and Ireland Brayden Keim Kasen Krebs Boston, Massachusetts - Portuguese David Latu San Jose, California Tyler Little Conception, Chile - Spanish Logan Lutui Auckland, New Zealand - Tongan Atunaisa Mahe Nuku'alofa, Tonga - Tongan Sonny Makasini Nuku'alofa, Tonga - Tongan Marcus McKenzie Little Rock, Arkansas Bruce Mitchell Seattle, Washington Sione Moa Kingston, Jamaica - Patwa Simi Moala Nuku'alofa, Tonga - Tongan Phnom Penh, Cambodia - Cambodian Kade Moore **Enoch Nawahine** Lusaka, Zambia - Chichewa Connor Pay Washington, DC Atlanta, Georgia Ray Paulo Morgan Pyper Milan, Italy - Italian Bentley Redden Tokyo, Japan - Japanese Landon Rehkow Las Vegas, Nevada Ryan Rehkow London, England Isaac Rex Samoa - Samoan Preston Rex Osorno. Chile - Spanish Austin Riggs Zimbabwe - Ndeble, Xhosa and Shona Dalton Riggs Nuku'alofa, Tonga - Tongan Calgary, Canada - Tagalog Chase Roberts Hinckley Ropati Quezon City, Phillippines - Tagalog Bodie Schoonover Cape Town, South Africa Nuuletau Sellesin Houston, Texas - Spanish Ethan Slade Santiago, Chile - Spanish Justen Smith Buenos Aires, Argentina - Spanish Mata'ava Ta'ase Tokyo, Japan - Japanese Malae Tanuvasa Reno, Nevada Max Tooley London, England - Cantonese Petey Tuipulotu San José, Costa Rica - Spanish Tanner Wall Maceio, Brazil - Portuguese Crew Wakely Dallas, Texas Ben Ward Cordoba, Argentina - Spanish

Coaches who have served missions Oakland, California Kalani Sitake Jay Hill Puerto Rico - Spanish Aaron Roderick Bogata, Colombia - Spanish Fesi Sitake Riverside, California Kelly Popinga Ecuador - Spanish Pittsburgh, Pennsylvania Sione Po'uha Steve Clark Lima, Peru - Spanish



	BIG 12 STANDINGS											
TEAM	BIG 12	PCT.	HOME	AWAY	NEUTRAL	STREAK	OVERALL	PCT.	HOME	AWAY	NEUTRAL	STREAK
Oklahoma	4-0	1.000	2-0	1-0	1-0	W4	7-0	1.000	4-0	2-0	1-0	W7
Texas	3-1	.750	1-0	2-0	0-1	W1	6-1	.857	3-0	3-0	0-1	W1
Oklahoma State	3-1	.750	2-0	1-1	0-0	W3	5-2	.714	3-1	2-1	0-0	W3
Kansas State	3-1	.750	2-0	1-1	0-0	W2	5-2	.714	4-0	1-2	0-0	W2
Iowa State	3-1	.750	2-0	1-1	0-0	W2	4-3	.571	3-1	1-2	0-0	W2
Kansas	2-2	.500	2-0	0-2	0-0	L1	5-2	.714	4-0	1-2	0-0	L1
BYU	2-2	.500	2-0	0-2	0-0	W1	5-2	.714	4-0	1-2	0-0	W1
West Virginia	2-2	.500	1-1	1-1	0-0	L2	4-3	.571	3-1	1-2	0-0	L2
Baylor	2-2	.500	0-2	2-0	0-0	W1	3-4	.429	1-4	2-0	0-0	W1
TCU	2-3	.400	1-1	1-2	0-0	L1	4-4	.500	3-2	1-2	0-0	L1
Texas Tech	2-3	.400	1-1	1-2	0-0	L2	3-5	.375	2-2	1-3	0-0	L2
Houston	1-3	.250	1-2	0-1	0-0	L1	3-4	.429	3-2	0-2	0-0	L1
UCF	0-4	.000	0-1	0-3	0-0	L4	3-4	.429	2-1	1-3	0-0	L4
Cincinnati	0-4	.000	0-3	0-1	0-0	L4	2-5	.286	1-4	1-1	0-0	L5

FIRST YEAR IN THE BIG 12 CONFERENCE

BYU embarks on its inaugural season as a member of the Big 12 Conference after 12 years as an independent program. The Cougars finished the Independence Era with a record of 99-56. The 99 wins tied for No. 18 in college football over those 11 seasons. The Cougars enter the league, along with newcomers Cincinnati, Houston and UCF, looking to make an immediate competitive impact. BYU has faced every member of the current Big 12 makeup, with an all-time record of 24-23 against members of the conference (entering 2023).

BIG 12 BIOGRAPHY

The Big 12 enters its 28th year as one of the nation's premier athletic conferences under the direction of Commissioner Brett Yormark. In his brief time at the helm, Yormark has elevated the Conference to new heights, placing an emphasis on marketing, brand building and storytelling that has resonated across the college athletics landscape. The Big 12 is comprised of 14 institutions after welcoming BYU, UCF, Cincinnati and Houston on July 1, 2023. TCU and West Virginia were the first new additions since inception when they joined the league on July 1, 2012. Baylor, Iowa State, Kansas, Kansas State, Oklahoma, Oklahoma State, Texas and Texas Tech are legacy members. In 2024, the Big 12 will add Utah, Colorado, Arizona and Arizona State as Texas and Oklahoma will depart for the SEC, giving the Big 12 a total of 16 member institutions for the 2024 season.

The 2022-23 academic year saw the Conference reach new frontiers with TCU becoming the first league school to reach the College Football Playoff National Championship game. Texas captured the NCAA Women's Volleyball title as well as the Women's Outdoor Track & Field national championship. Oklahoma earned its second straight NCAA Women's Gymnastics trophy and was crowned Women's College World Series champions for the third consecutive season. NCAA Championship runner-up finishes were notched by Oklahoma State Men's Cross Country, Texas Women's Swimming & Diving and UT Women's Indoor Track & Field. NCAA individual titles were collected by 23 student-athletes. The Big 12 tied its own record as the only league to place 70 percent of men's basketball teams in the NCAA Championship and 80 percent of football squads in bowl games in the same academic year, also accomplishing the feat in 2017-18.

				BI	G 12 CO	OMPOS	SITE SO	CHEDU	LE					
	9/02	9/09	9/16	9/23	9/30	10/07	10/14	10/21	10/28	11/04	11/11	11/18	11/25	12/02
野	*	뱅	F	~	Tip-	Ŧ	BYE	<u>Ë</u>	STATE OF	H	**	TCU	*	
3	SH	₽	-	*	<u>Č</u>	BYE	TCU	T	~	*	STATE	Q	<u>F</u>	
	(Thurs)	@	V	7	퇀	<i>\$</i>	BYE	Ð	*	<u>Ë</u>	<u> </u>	T	¥	DR.
<u> </u>	<u>EKU</u>	Patt	M	Q	(Fri)	BYE	STATE	퇀	<u>Æ</u>	Up	Ч	*	\$	PEPPER BIG
H	*	R	TCU	SH	Ŧ	BYE	(Thurs)	*	7	퇀	Ë	<u> A</u>	U.	ĔR B
STATE		7 26			Ð	TCU	<u>Č</u>	BYE	昼	\$	€	*	7	er 918
	(Thurs)	I	WEVADA .	•	*	Up.	<u>A</u>	BYE	Q	STATE	Ŧ	*	<u>Ë</u>	2 FOC
C	SELO	T	®	Up	BYE	(Fri)	Ŧ	TCU	Ч	*	퇀	<i>\$</i>	STATE	FOOTBALL
Q	*	- A.	Tulsa	<u>Č</u>	STATE	(Dalias)	BYE	U.	\$	<u>Æ</u>	*	₩	TCU	
	6	*	@	1	BYE	(71)	\$	*	<u>É</u>	Ð	U.	H	•	НАМІ
TCU	P	·N	H	***	*	STATE	•	*	BYE	Tr (Thurs)	*	聖	9 g	CHAMPIONSHIP
*	R	(4)	*	Ð	\$	(Dafas)	BYE	H	•	7	TCU	STATE OF	T	SHIP
Ŧ	*	O	₩.	*	H	퇀	*	•	BYE	TCU (Thurs)	***	Up	(m)	
*		þ	Patt	T	TCU	BYE	Ч	<u>#</u>	U.	•	Ð	<u>Ĉ</u>	된	

AP Top 25

RK	TEAN	1	REC	PTS	TREND
1	G	Georgia (38)	7-0	1536	+
2	M	Michigan (19)	8-0	1504	+
3	180	Ohio State (3)	7-0	1454	
4	0	Florida State (3)	7-0	1408	
5	W	Washington	7-0	1325	-
6	Ð	Oklahoma	7-0	1267	
7	~	Texas	6-1	1150	1
8	O	Oregon	6-1	1133	1
9	A	Alabama	7-1	1071	^2
10	•	Penn State	6-1	999	√3
11	-	Oregon State	6-1	922	1
12	Ol Miles	Ole Miss	6-1	889	1
13	W	Utah	6-1	868	1
14	啦	Notre Dame	6-2	718	1
15	LSU	LSU	6-2	687	↑4
16	0	Missouri	7-1	594	↑4
17	633	North Carolina	6-1	506	√ 7
18	-	Louisville	6-1	420	13
19	A _F	Air Force	7-0	395	13
20	I	Duke	5-2	371	↓ 4
21	T	Tennessee	5-2	306	↓ 4
22	see	Tulane	6-1	248	1
23	Uela	UCLA	5-2	243	↑2
24	5	USC	6-2	193	√ 6
25	-COMING	James Madison	7-0	167	NR

Complete Ranking

Others receiving votes: Florida 34, Liberty 17, Kansas State 16, Miami 12, Fresno State 8, Oklahoma State 5, Toledo 3, Rutgers 2, Kentucky 2, UNLV 1, Wisconsin 1

Dropped from rankings: lowa 24

AFCA Coaches Poll

RK	TEAN	1	REC	PTS	TREND
1	G	Georgia (58)	7-0	1586	-
2	M	Michigan (4)	8-0	1522	-
3	100	Ohio State (2)	7-0	1459	-
4	0	Florida State	7-0	1426	-
5	W	Washington	7-0	1333	-
6	Q	Oklahoma	7-0	1283	11
7	*	Texas	6-1	1150	1
8	A	Alabama	7-1	1141	-
9	O	Oregon	6-1	1089	12
10	•	Penn State	6-1	1056	V 4
11	Ot Man	Ole Miss	6-1	931	11
12	-	Oregon State	6-1	892	11
13	W	Utah	6-1	866	1
14	藝	Notre Dame	6-2	688	14
15	LSU	LSU	6-2	677	14
16	0	Missouri	7-1	604	14
17	E	North Carolina	6-1	574	√ 7
18	-	Louisville	6-1	451	↑3
19	A _F	Air Force	7-0	374	^3
20	T	Tennessee	5-2	356	√ 5
21	I	Duke	5-2	350	↓ 4
22	듄	USC	6-2	269	√ 6
23	4	Tulane	6-1	202	1
24	Uela	UCLA	5-2	195	1
25	diam	James Madison	7-0	101	NR

Complete Rankings

Others receiving votes: Florida 52, Mlami 27, Kansas State 25, Iowa 24, Fresno State 23, Oklahoma State 13, Kentucky 10, Wyoming 9, SMU 8, Liberty 8, Arizona 7, UNLV 6, Kansas 4, Maryland 4, Toledo 2, Wisconsin 2, Clamon 1

Dropped from rankings: lowa 23



Saturday, Oct. 28 | ABC Darrell K Roval-Texas Memorial Stadium (100.119) | Austin. TX

GENERAL INFO

University Established: 1883

Enrollment: 51,991

2022 Season: 8-5 (6-3) – After a 5-7 campaign in 2021, the Longhorns returned to a winning record and bowl game in 2022. Texas's highlights in 2022 included an upset win at No. 13 Kansas State and a dominant 49-0 victory over rival Oklahoma in the Red River Showdown.

Conference Championships: 30 National Championships: 4 Bowl Game Appearances: 58 All-Time Record: 942-391-33

COACHING STAFF

Head Coach: Steve Sarkisian

- Third season at Texas (2021-present)
- Alabama Offensive Coordinator (2019-20)
- Atlanta Falcons Offensive Coordinator (2017-18)
- USC Head Coach (2014-15)
- Washington Head Coach (2009-13)
- USC Offensive Coordinator: 2007-08
- USC Quarterbacks Coach: 2001-06
- Played quarterback at BYU: 1995-96

Assistant Head Coach/Special Teams Coordinator/Tight Ends: Jeff Banks

Co-Defensive Coordinator/Inside Linebackers: Jeff Choate

Running Backs: Tashard Choice Defensive Line: Bo Davis

Offensive Coordinator/Offensive Line: Kyle Flood

Safeties: Blake Gideon

Passing Game Coordinator/Wide Receivers: Chris Jackson Defensive Passing Game Coordinator/Secondary: Terry Joseph Defensive Coordinator/Outside Linebackers: Pete Kwiatkowski

Quarterbacks: AJ Milwee

BYU-TEXAS TECH SERIES

- 2023 marks the sixth all-time meeting.
- Series Record: 4-1 (BYU leads)
- -2-0 in Provo
- -2-1 in Austin
- Last Meeting: BYU 41, Texas 7 (Sept. 6, 2014)
- First Meeting: BYU 22, Texas 17 (Sept. 12, 1987)

Did you know?

Texas head coach Steve Sarkisian remains a mainstay in BYU's record books. The former BYU signal-caller and 1996 Sammy Baugh recipient ranks second all-time at BYU in career completion percentage (1995-96, .669) and is tied for third all-time in career pass efficiency rating at 161.96.

Statistic	National Co		Value	
	Rank	Rank		
3rd Down Conversion Pct (130 ranked)	78	11	0.389	
3rd Down Conversion Pct Defense (130 ranked)	8 23	3	0.287	
4th Down Conversion Pct (130 ranked)	23	3	0.004	
4th Down Conversion Pct Defense (130 ranked)	32	4	0.400	
Blocked Kicks (30 ranked)	30	7	1	
Blocked Kicks Allowed (130 ranked)	1	1	0	
Blocked Punts (6 ranked)	6	2	1	
Blocked Punts Allowed (128 ranked)	1	1	0	
Completion Percentage (130 ranked)	14	2	0.702	
Defensive TDs (39 ranked)	39	5	1	
Fewest Penalties (128 ranked)	27	6	36	
Fewest Penalties Per Game (129 ranked)	32	6	5.14	
Fewest Penalty Yards (130 ranked)	26	4	304	
Fewest Penalty Yards Per Game (130 ranked)	29	4	43.43	
First Downs Defense (130 ranked)	23	1	121	
First Downs Offense (130 ranked)	38	7	161	
Fumbles Lost (130 ranked)	65	9	4	
Fumbles Recovered (118 ranked)	77	4	3	
Kickoff Return Defense (130 ranked)	24	2	16.36	
Kickoff Returns (130 ranked)	82	12	19.00	
Net Punting (130 ranked)	3	1	45.24	
Passes Had Intercepted (128 ranked)	8	1	3	
Passes Intercepted (130 ranked)	39	4	7	
Passing Offense (130 ranked)	23	4	289.0	
Passing Yards Allowed (130 ranked)	75	7	234.9	
Passing Yards per Completion (130 ranked)	47	6	12.80	
Punt Return Defense (130 ranked)	20	4	2.83	
Punt Returns (130 ranked)	30	3	11.92	
Red Zone Defense (129 ranked)	10	1	0.684	
Red Zone Offense (130 ranked)	58	7	0.857	
Rushing Defense (130 ranked)	16	1	98.3	
Rushing Offense (130 ranked)	36	6	179.4	
Sacks Allowed (130 ranked)	88	12	2.43	
Scoring Defense (130 ranked)	17	2	17.4	
Scoring Offense (130 ranked)	26	4	34.4	
Tackles for Loss Allowed (130 ranked)	60	9	5.43	
Team Passing Efficiency (130 ranked)	16	3	162.15	
Team Passing Efficiency Defense (130 ranked)	32	5	120.71	
Team Sacks (130 ranked)	45	4	2.43	
Team Tackles for Loss (130 ranked)	51	7	6.1	
Time of Possession (130 ranked)	41	5	30:49	
Total Defense (130 ranked)	38	2	333.1	
Total Offense (130 ranked)	15	4	468.4	
	28	5	0.43	
Turnover Margin (130 ranked)	62	5		
Turnovers Gained (129 ranked) Turnovers Lost (130 ranked)	24	4	10 7	
Winning Percentage (128 ranked)	12	2	0.857	

TEXAS 2023 SCHEDULE Result/Location Date **Opponent** Sept. 2 vs. Rice Austin, Texas Sept. 9 at Alabama Tuscaloosa, Ala. Austin, Texas Sept. 16 vs. Wyoming Sept. 23 at Baylor Waco, Texas Sept. 30 vs. Kansas Austin, Texas Oct. 7 vs. Oklahoma Dallas, Texas Oct. 21 at Houston Houston, Texas Oct. 28 vs. BYU Austin, Texas Nov. 4 vs. Kansas State Austin, Texas Nov. 11 at TCU Fort Worth, Texas Nov. 18 at Iowa State Ames, Iowa Lubbock, Texas Nov. 24 vs. Texas Tech

	MERICAL ROSTER	_	#	NAME	POS.	НТ.	WT.	YR.	HOMETOWN/LAST SCHOOL
No.	Name Epps, Kody	Pos. WR	3 25	Ah You, Chaz Alfrey, Talan	LB S	6-2 6-2	220 205	R-Sr. R-So.	Saratoga Springs, UT/Westlake HS Auburn, WA / Auburn Mountainview HS
)	Robinson, Jakob	CB	35 13	Allen, Zion Bagnah, Isaiah	CB DE	6-1 6-4	160 235	R-Fr. R-Jr.	Stockton, CA / Manteca HS Lethbridge, Can. / Boise State
	Harper, Micah Hill, Keanu	S WR	19	Bamba, Mory	CB	6-3	185	R-Jr.	Menomonee Falls, WL / Tyler JC
-	Bywater, Ben Roberts, Chase	LB WR	92 15	Batty, Tyler Billoups, Nick	DE QB	6-5 6-1	270 200	Jr. R-So.	Payson, UT / Payson HS San Clemente, CA / San Clemente HS
3	Ah You, Chaz	LB	20	Boren, Jacob	CB	5-9	175	Sr.	Salt Lake City, UT / Highland HS
}	Robbins, Aidan Christensen, Caleb	RB CB	19 32	Bowers, Jackson Burke, Ty	TE S	6-5 6-1	245 180	Fr. Fr.	Mesa, AZ / Mountainview HS Syracuse, UT / Syracuse HS
ļ	Davis, Miles	RB	18	Burton, Ryder	QB	6-2	205	Fr.	Syracuse, UT / Syracuse HS Syringville, UT / Springville HS Salt Lake City, UT / Olympus HS Richfield, UT / Richfield HS Smithfield, UT / Richfield HS Smithfield, UT / Styling HS
, ,	Heckard, Eddie Lassiter, Darius	CB WR	2 79	Bywater, Ben Chidester, Kaden	LB OL	6-3 6-8	235 300	R-Jr. Fr.	Richfield, UT / Richfield HS
,	Garrett, Kamden Ropati, Hinckley	CB RB	49	Christensen, Caleb Coleman, Nason	CB	5-10 6-2	183	Jr.	SHILLINGIA, OT / SKY VIEW IIS
0	Slovis, Kedon	QB	91	Cravens, Jackson	TE DT	6-2	225 305	Fr. R-Sr.	Chandler, AZ / Chandler HS Provo, UT / Boise State
0	Vongphachanh, AJ Fennegan, Cade	LB QB	46 33	Daley, John Henry Damuni, Raider	DE S	6-5 6-1	230 210	Fr. Fr.	Alpine, UT / Lone Peak HS Provo, UT / Timpview HS
1	Taggart, Harrison	LB	43	Danielson, Naseri	LB	6-0	205	Fr.	Stockton, CA / St. Mary's HS Las Vegas, NV / Las Vegas HS
2	Moore, Malik Retzlaff, Jake	S QB	4 75	Davis, Miles Dawe, Sam	RB OL	6-0 6-3	215 305	R-So. R-Fr.	Las Vegas, NV / Las Vegas HS Spanish Fork, UT /Spanish Fork HS
3	Bagnah, Isaiah	DE	98	Dawe, Sam Dawe, Wyatt	DT	6-0	295	So.	Spanish Fork, UT /Spanish Fork HS Pleasant Grove, UT / Southern Utah
3 5	Phillips, Jojo Billoups, Nick	WR QB	31 88	Doe, Kevin Downing, Devin	WR WR	6-3 6-1	190 190	Fr. Fr.	Salt Lake City, UT / East HS American Fork, UT / American Fork HS
5	Ebunoha, Chika Glasker, Isaiah	S LB	29 97	Dunlap, Jayden	CB	6-0	173	Jr.	Carson, CA / Cerritos College
6	Hagen, Cole	QB	15	Dunn, Matthias Ebunoha, Chika	K S	6-0 6-0	200 185	Fr. R-Fr.	Heber City, UT/ Wasatch HS Tucson, AZ / Marana HS
7	Marion, Keelan Burton, Ryder	WR QB	56 80	Eichorn, Jake	OL WR	6-5 5-11	295 195	R-So.	Beaver, UT / Weber State Honolulu, HI / Punahou HS
8	Kaufusi, Ace	LB	0	Eldredge, Koa Epps, Kody	WR	5-11	187	Fr. R-So.	Los Angeles, CA / Mater Dei HS
9	Bamba, Mory Bowers, Jackson	CB TE	87 54	Erickson, Ethan Esera, Siale	TE LB	6-5 6-3	235 245	R-So. Fr.	Laie, HI / Kahuku HS Provo, UT / Timpview HS
20	Boren, Jacob	CB	76	Etienne, Caleb	0L	6-8	330	R-Jr.	New Orleans, LA / Oklahoma State Cedar City, UT / Cedar City HS
21	Smith, Deion Flowers, Dylan	RB CB	22 68	Fakahua, Mason Falaniko, Peter	TE OL	6-2 6-3	240 315	Jr. R-Fr.	Cedar City, UT / Cedar City HS St George LIT / Pine View HS
21	Nawahine, Enoch Fakahua, Mason	RB TE	11	Fennegan, Cade	QB	6-2	190	R-So.	St. George, UT / Pine View HS Dallas, TX / Woodrow Wilson HS
22	Hannemann, Ammon	LB	44	Ferrin, Will Finau, Lucky	K LB	6-3 5-11	175 225	R-So. Fr.	Kaysville, UT / Boise State Sandy UT / Alta HS
	Nyberg, Hobbs Rehkow, Ryan	WR P/K	65	Fitzgerald, lan	0L	6-6	305	R-Sr.	Hawthorn Woods, IL / Missouri State Playa Del Ray, CA / Southern Utah Las Vegas, NV / Weber State
25	Alfrey, Talan	S	21 7	Flowers, Dylan Garrett, Kamden	CB CB	5-11 5-11	180 185	R-So. Sr.	Playa Del Ray, CA / Southern Utah Las Vegas, NV / Weber State
	Slade, Ethan Martin, LJ	S RB	16	Glasker, Isaiah	LB	6-5	220	R-Fr.	South Jordan, UT/Bingham HS
27	Rex, Preston	S S	77 36	Griffin, Jake Gunther, Talmage	OL WR	6-5 5-11	285 190	Fr. R-Jr.	Mesa, AZ / Red Mountain HS Highland, UT / Lone Peak HS
	Wall, Tanner Dunlap, Jayden	CB	16	Gunther, Talmage Hagen, Cole	QB	6-1	185	Fr.	Draper, UT / Corner Canyon HS
29 30	Hill, Jake Hall, Miles	WR LB	30 22	Hall, Miles Hannemann, Ammon	LB LB	6-1 6-2	205 218	Fr. R-Jr.	St. George, UT / Skyline HS Highland, UT / Lone Peak HS
30	Helu, Nukuluve	RB	1 95	Harper, Micah Haws, Caden	S DT	5-10 6-2	192 310	R-So. R-Jr.	Chandler, AZ / Basha HS Little Rock, AR / Pulaski Academy
	Rice, Quenton Doe, Kevin	CB WR	5	Heckard, Eddie	CB	5-10	190	R-Sr.	Las Vegas, NV / Weber State Tooele, UT / Tooele HS
31	Tooley, Max	LB	30 86	Helu, Nukuluve Henry, Dom	RB WR	6-1 5-11	215 175	Fr. R-Fr.	Tooele, UT / Tooele HS St. Augustine, FL / Nease HS
32 32	McKenzie, Marcus Burke, Ty	CB S	29	Hill, Jake	WR	6-2	190	Fr.	St. George, UT / Snow Canyon HS Euless, TX / Trinity HS
33	Damuni, Raider	S	1 53	Hill, Keanu Jackson, Fisher	WR LB	6-4 6-5	215 230	R-Jr. Jr.	Euless, TX / Trinity HS South Jordan, UT / Herriman HS
84 85	Kaufusi, Maika Allen, Zion	LB CB	36	Johnson, Evan	CB	6-0	175	R-Fr.	Monterey, CA / Stevenson HS
35 36	Redden, Bentley Gunther, Talmage	TE WR	73 37	Jones, Weston Kapisi, Jordan	OL K	6-5 6-0	285 190	Fr. Fr.	Romeo, MI / Romeo HS Honolulu, HI / Punahou HS
36	Johnson, Evan	CB	18	Kaufusi, Ace	LB	6-4	218	Fr.	Kahuku, HI / Kahuku HS
37 37	Kapisi, Jordan Tanuvasa, Malae	K	34 64	Kaufusi, Maika Keim, Brayden	LB OL	6-3 6-9	215 310	Fr. R-Jr.	Cottonwood Heights, UT / Alta HS Sandy, UT / Alta HS
88	Wakley, Crew	S	82 50	Kingston, Parker	WR LB	5-11	180	R-Fr.	Layton, UT / Roy HS
19 11	Rehkow, Landon Moa, Sione	P/K LB	61	Krebs, Kason Lapuaho, Weylin	0L	6-0 6-4	210 305	R-Fr. So.	Sunset Beach, HI / Southern Utah South Jordan, UT / Utah State
2	Paulo, Ray Tuipulotu, Petey	TE	5 90	Lassiter, Darius Latu, David	WR DT	6-3 6-4	210 300	R-Sr. So.	Chandler, AZ / Eastern Michigan Bountiful, UT / Snow College
13	Danielson, Naseri	S LB	60	Little, Tyler	0L	6-6	295	R-So.	Gridley, CA / Gridley HS / Butte College
14 16	Ferrin, Will Daley, John Henry	K DE	59 62	Lutui, Logan Mahe, Atunaisa	DE DT	6-2 6-1	250 315	R-Jr. R-Sr.	Gridley, CA / Gridley HS / Butte College West Valley City, UT / Weber State/Hunter H West Jordan, UT / West Jordan HS
17	Riggs, Dalton	LS	54	Maile, Paul	0L	6-2	300	R-Sr.	Salt Lake City, UT / Utah
18 19	Schoonover, Bodie Coleman, Nason	DE TE	51 93	Makasini, Sonny Mangelson, Blake	OL DE	6-3 6-5	320 260	R-Fr. Jr.	Provo, UT /Timpview HS Nephi, UT / Juab HS
19	Finau, Lucky Krebs, Kason	LB LB	17 27	Marion, Keelan	WR	6-0	200	R-So.	Atlanta, GA / Uconn El Paso, TX / Canutillo HS St. George, UT / Pine View HS Kamas, UT/South Summit HS
51	Makasini, Sonny	OL.	32	Martin, LJ McKenzie, Marcus	RB CB	6-2 5-11	205 172	Fr. Fr.	St. George, UT / Pine View HS
i2 i3	Ward, Ben Jackson, Fisher	OL LB	96 58	Mitchell, Bruce Moa, Aisea	DT DE	6-4 6-2	300 245	So. R-Fr.	Kamas, UT/South Summit HS North Ogden, UT/Weber HS
4	Esera, Siale	LB	41	Moa. Sione	LB	6-1	230	R-So.	North Ogden, UT/Weber HS
	Maile, Paul Paulo, Joseph	OL OL	69 89	Moala, Simi Moore, Kade	OL WR	6-7 5-11	310 185	R-Sr. R-So.	North Ogden, UT/Weber HS Inglewood, CA / Utah Lehi, UT / Lehi HS
6	Eichorn, Jake Sellesin, Nuuletau	0L	12	Moore, Malik	S	6-0	195	R-Sr.	San Diego, CA / Point Loma HS
8	Moa, Aisea	DE DE	21 94	Nawahine, Enoch Nelson, John	RB DT	5-11 6-4	210 280	R-So. Jr.	Kahuku, HI / Utah State Salem, UT / Salem Hills HS
9	Lutui, Logan Little, Tyler	DE OL	23 85	Nyberg, Hobbs Olsen, Anthony	WR	5-10	195	Jr.	Salem, UT / Salem Hills HS Dixie, UT / Dixie HS Salt Leke City, UT / Olympus HS
1	Lapuaho, Weylin	0L	74	Ostler, Trevin	TE OL	6-4 6-4	235 310	R-Fr. R-Fr.	Salt Lake City, UT / Olympus HS Bountiful, UT / Bountiful HS
4	Mahe, Atunaisa Keim, Brayden	DT OL	55 42	Paulo, Joseph Paulo, Ray	OL TE	6-8 6-3	330 255	Jr. R-Jr.	San Mateo, CA / College of San Mateo
5	Fitzgerald, lan	0L	70	Pay, Connor	0L	6-5	305	Jr.	Pago Pago, Samoa / Allan Hancock College Highland, UT / Lone Peak HS
9	Falaniko, Peter Moala, Simi	OL OL	13 35	Phillips, Jojo Redden, Bentley	WR TE	6-5 6-5	195 225	Fr. Fr.	Lancactor CA / Sierra Canyon HS
0	Pay, Connor Jones, Weston	ÖL OL	39	Rehkow, Landon	P/K	6-1	178	Fr.	San Clemente, CA / San Clemente HS Veradale, WA / Central Valley HS Spokane, WA / Central Valley HS
4 5	Ostler, Trevin Dawe, Sam	OL	24 12	Rehkow, Ryan Retzlaff, Jake	P/K QB	6-5 6-1	235 205	Jr. Jr.	
5 6	Dawe, Sam Etienne, Caleb	OL OL	83	Rex, Isaac	TE	6-6	255 193	R-Jr.	San Clemente, CA / San Clemente HS
7	Griffin, Jake	0L	27 30	Rex, Preston Rice, Quenton	S CB	6-0 6-1	195	R-Fr. R-So.	Corona, CA7 Riverside City College San Clemente, CA / San Clemente HS San Clemente, CA / San Clemente HS Las Vegas, NV / Faith Lutheran HS Eagle, ID / Eagle HS Eagle, ID / Eagle HS
8 9	Suamataia, Kingsley Chidester, Kaden	OL OL	84	Riggs, Austin	LS	6-4	230 225	Jr.	Eagle, ID / Eagle HS
0	Eldredge, Koa	WR	47 3	Riggs, Dalton Robbins, Aidan	LS RB	6-3 6-3	240	R-Fr. R-Jr.	Eagle, ID / Eagle HS Louisville, KY / UNLV
3	Kingston, Parker Rex, Isaac	WR TE	2	Roberts, Chase	WR	6-4 5-11	205 170	R-So.	Louisville, KY / UNLV Highland, UT / American Fork HS
4	Riggs, Austin Olsen, Anthony	LS TE	7	Robinson, Jakob Ropati, Hinckley	CB RB	5-9	215 250	Jr. Sr.	Orem, UT / Orem HS / Utah State Downey, CA / Cerritos College
6	Henry, Dom	WR	48 56	Schoonover, Bodie Sellesin, Nuuletau	DE DE	6-3 6-1	250 247	R-Fr. R-So.	American Fork, UT / American Fork HS Woods Cross, UT / Weber State Orem, UT / Orem HS
7	Erickson, Ethan Downing, Devin	TE WR	90	Singh, Joshua Slade, Ethan	DT	6-0	275	R-So.	Orem, UT / Orem HS
39	Moore, Kade	WR	26 10	Slade, Ethan Slovis, Kedon	S QB	6-0 6-3	190 215	R-So. R-Sr.	Orem, UT / Orem HS
90 91	Latu, David Cravens, Jackson	DT DT	20	Smith, Deion	RB	6-0	200	R-Sr.	Houston, TX / Colorado Orem, UT/Orem HS
2	Batty, Tyler	DE	78 99	Suamataia, Kingsley Ta'ase, Mata'ava	OL TE	6-6 6-3	325	R-So. Jr.	Orem, UT/Orem HS Mesa, A7 / Southern Utah
	Mangelson, Blake Nelson, John	DE DT	11	Taggart, Harrison	LB	6-1	255 235	R-Fr.	Mesa, AZ / Southern Utah Draper, UT / Oregon
95	Haws, Caden	DT	37 31	Tanuvasa, Malae Tooley, Max	S LB	6-0 6-2	180 225	Fr. R-Sr.	Highland, UT / Skyridge High School Bountiful, UT / Bountiful HS
6	Mitchell, Bruce Dunn, Matthias	DT K	42	Tuipulotu, Petev	S	6-3	197	R-Fr.	Fort Mill. SC / Nation Ford HS
17	Dawe, Wyatt	K DT	10	Vongphachanh, AJ	LB	6-3	235 200	R-Sr. R-So.	Pasco, WA / Utah State
98	Singh, Joshua	DT	38	Wakley, Crew	S	6-0	/(11)	R-20	Sandy, Utah / Utah State Arlington, VA / Yorktown HS



Chaz Ah You Awe-You Tal-an AL-free Talan Alfrey Isaiah Bagnah BAN-Yah Mory Bamba More-ee BOM-bah Nick Billoups Bill-ups John Henry Daley Day-lee

Raider Damuni

Cade Fennegan

Chika Ebunoha Chee-kah Eb-oo-no-hah Jake Fichorn Eve-corn Siale Esera See-all-ay Es-air-uh Caleb Etienne Fe-tee-en Mason Fakahua FAH-ka-H00-ah Peter Falaniko Fah-la-nee-koh

Dah-MOO-nee

Fenn-uh-gan

Lucky Finau Fee-now Ammon Hannemann Amm-un Hann-uh-man Nukuluve Helu Noo-koo-loo-vay Hell-oo Ace Kaufusi Kah-foo-see

Maika Kaufusi Kah-foo-see Brayden Keim Kime (Like Dime with a K) Weylin Lapuaho Way-lin Lah-poo-ah-ho

David Latu Lah-too Logan Lutui Loo-TOO-ee AH-too-Nye-suh Atunaisa Mahe Ma-hay

Sonny Makasini Mah-kah-see-nee Blake Mangelson Main-gull-son Keel-an Marry-an Keelan Marion Aisea Moa EYE-say-uh Mo-uh Simi Moala See-mee Mo-all-uh

Malik Moore Mah-leek

Enoch Nawahine Ee-nock Nah-wah-hee-nay Ny (like eye)-berg **Hobbs Nyberg**

Powl-oo Paulo Morgan Pyper Piper Ryan Rehkow Ree-co Jake Retzlaff Retz-Loff Aidan Robbins A-Den Hinckley Ropati ROH-pah-tee

Skoo-nover Nuuletau Sellesin Noo-oo-leh-tau Sell-eh-sin

Joshua Singh Sing

Bodie Schoonover

Kedon Slovis KEE-den SLOH-vis Kingsley Suamataia Soo-uh-mah-tah-ee-uh Malae Tanuvasa Mah-lie Tah-noo-vah-suh Mata'ava Ta'ase Mah-TAH-vah Tah-say Petey Tuipulotu TOO-ee-Poo-loh-too AJ Vongphachan Vong-pa-chon Crew Wakley Wake-lee

Kalani Sitake kah-lah-nee see-tah-kay Fesi Sitake FES-ee see-tah-kay

Justin Ena FN-Uh Jernaro Gilford Jer-nar-oh Sione Po'uha See-oh-nay Po-00-ha

Harvey Unga Oong-ah

CAPTAINS

BYU will feature eight captains for the 2023 season designated by a "C" on the jersey. Quarterback Kedon Slovis, offensive linemen Connor Pay and Kingsley Suamataia, tight end Isaac Rex, linebackers Ben Bywater and AJ Vongphachanh, defensive end Tyler Batty and cornerback Eddie Heckard were all voted captains by their teammates.

In addition to the eight captains, there will be 10 co-captains, including wideouts Kody Epps, Keanu Hill and Chase Roberts, offensive lineman Paul Maile, running back Aidan Robbins, defensive tackle Atunaisa Mahe, linebacker Max Tooley, safety Malik Moore, cornerback Jakob Robinson and punter Ryan Rehkow



		OFFE	NSE					DEFENS	E		
QB	10 12 11	Kedon Slovis Jake Retzlaff Cade Fennegan	6-3 6-1 6-2	215 205 190	R-Sr. Jr. R-So.	SE	92 93 48	Tyler Batty Blake Mangelson Bodie Schoonover	6-5 6-5 6-3	270 260 250	Jr. Jr. R-Fr.
RB -or-	27 3 20	LJ Martin Aidan Robbins Deion Smith	6-2 6-3 6-0	205 240 200	Fr. R-Jr. R-Sr.	N -or-	62 95 99	Atunaisa Mahe Caden Haws Joshua Singh	6-1 6-2 6-0	315 310 275	R-Sr. R-Jr. R-So.
-or- WR -or- -or-	4 5 0 82	Miles Davis Darius Lassiter Kody Epps Parker Kingston	6-0 6-3 5-11 5-11	215 200 187 180	R-So. R-Sr. R-So. R-Fr.	T	91 94 90	Jackson Cravens John Nelson David Latu	6-2 6-4 6-4	305 280 300	R-Sr. Jr. So.
WR -or-	2 13	Chase Roberts Jojo Phillips	6-4 6-5	205 210	R-So. Fr.	OE -or-	13 46 59	Isaiah Bagnah John Henry Daley Logan Lutui	6-4 6-5 6-2	235 230 250	R-Jr. Fr. R-Jr.
WR -or-	1 17	Keanu Hill Keelan Marion	6-4 6-0	215 200	R-Jr. R-So.	SAM -or-	10 41 53	AJ Vongphachanh Sione Moa Fisher Jackson	6-3 6-1 6-5	235 230 230	R-Sr. R-So. Jr.
TE	83 99 19	Isaac Rex Mata'ava Ta'ase Jackson Bowers	6-6 6-3 6-5	255 255 240	R-Jr. Jr. Fr.	MACK	(11 54 18	Harrison Taggart Siale Esera Ace Kaufusi	6-1 6-3 6-4	235 245 218	R-Fr. Fr. Fr.
FB	22 42	Mason Fakahua Ray Paulo	6-2 6-3	240 255	Jr. R-Jr.	ROVE		Max Tooley Ammon Hanneman	6-2	225 218	R-Sr. R-Jr.
LT	78 69	Kingsley Suamataia Simi Moala	6-6 6-7	325 310	R-So. R-Sr.		3	Chaz Ah You	6-2	220	R-Sr.
LG	54 65	Paul Maile Ian Fitzgerald	6-2 6-6	300 305	R-Sr R-Sr.	SS	26 33	Ethan Slade Raider Damuni	6-0 6-1	190 210	R-So. Fr.
C	70 54	Connor Pay Paul Maile	6-5 6-2	305 300	Jr. R-Sr	FS -or-	38 27 12 15	Crew Wakley Preston Rex Malik Moore Chika Ebunoha	6-0 6-0 6-0 6-0	200 193 195 185	R-So. R-Fr. R-Sr. R-Fr.
RG	61 76	Weylin Lapuaho Caleb Etienne	6-4 6-8	305 330	So. R-Jr.	СВ	7	Kamden Garrett Caleb Christensen	5-11 5-10	185 183	Sr. Jr.
RT	64 69	Brayden Keim Simi Moala	6-9 6-7	310 310	R-Jr. R-Sr.	СВ	0 36	Jakob Robinson Evan Johnson	5-11 6-0	170 175	Jr. R-Fr.
						СВ	5 19 32	Eddie Heckard Mory Bamba Marcus McKenzie	5-10 6-3 5-11	190 185 172	R-Sr. R-Jr. Fr.
					SPECIAL	ISTS					
P	24 39	Ryan Rehkow Landon Rehkow	6-5 6-1	235 178	Jr. Fr.	Н	24 39	Ryan Rehkow 6- Landon Rehkow 6-			Ir. Fr.
KO	44 97	Will Ferrin Matthias Dunn	6-3 6-0	175 200	R-So Fr.	LS	84 47	Austin Riggs 6-Dalton Riggs 6-			Ir. R-Fr.
PK	44 97	Will Ferrin Matthias Dunn	6-3 6-0	175 200	R-So Fr.	RET	23 82 36 17	Parker Kingston 5- Talmage Gunther 5-	11 1 11 1	80 F 90 F	Ir. R-Fr. R-Jr. R-So.

SCORING DRIVES & SUPERLATIVES - 9

|--|

		2023 SCORING DRIVES	
QTR 1 4 1 2 2 2 2 3 4 4 1 1 2 2 3 3 4 4 1 2 2 3 3 4 4 2 3 3 1 1 1 2 2 2 3 4 4 2 3 3 4 4 2 3 3 1 1 1 2 2 2 3 4 4 2 3 3 4 4 4 2 3 3 4 4 4 4	DPP. SAM HOUSTON SAM HOUSTON SOUTHER UTAH ARANSAS ARANSAS ARANSAS ARANSAS KANSAS CINCINNATI CINCINN	SCORING PLAY Kedon Slovis 5-yard run (Will Ferrin kick) Kedon Slovis 5-yard run (Will Ferrin kick) Isaac Rex 20-yard pass from Kedon Slovis (Will Ferrin kick) Isaac Rex 20-yard pass from Kedon Slovis (Will Ferrin kick) Darius Lassiter 42-yard pass from Kedon Slovis (Will Ferrin kick) Deion Smith 2-yard run (Will Ferrin kick) Kedon Slovis 6-yard run (Will Ferrin kick) Chase Roberts 39-yard pass from Kedon Slovis (Will Ferrin kick) Deion Smith 37-yard pass from Parker Kingsston (Will Ferrin kick) LJ Martin 45-yard run (Will Ferrin kick) LJ Martin 1-yard (Will Ferrin kick) Will Ferrin 43-yard field goal Parker Kingston 20-yard pass from Kedon Slovis (Will Ferrin kick) Darius Lassiter 7-yard pass from Kedon Slovis (Will Ferrin kick) LJ Martin 10-yard pass from Kedon Slovis (Will Ferrin kick) Will Ferrin 33-yard field goal Will Ferrin 34-yard field goal Will Ferrin 34-yard field goal Keelan Marion 6-yard run (Will Ferrin kick) Darius Lassiter 22-yard pass from Kedon Slovis (Will Ferrin kick) LJ Martin 19-yard run (Will Ferrin kick) Darius Lassiter 39-yard pass from Kedon Slovis (Will Ferrin kick) LJ Martin 19-yard run (Will Ferrin kick)	PLAYS-YDS-TI 8-50-2:54 11-55-4:56 9-85-4:23 5-36-2:12 8-78-4:22 3-70-0:37 7-72-3:25 1-39-0:09 2-53-0:53 1-45-0:10 10-70-3:20 6-24-2:31 1-20-0:10 9-69-4:46 10-75-4:50 13-75-5:25 12-68-4:07 8-58-3:46 12-75-5:34 3-82-0:30 5-73-2:02 4-75-2:31 5-15-2:19 10-84-4:47 6-30-2:19 7-75-3:26 7-81-3:03
3	Texas Tech Texas Tech	Will Ferrin 35-yard field goal Will Ferrin 41-yard field goal	6-22-1:34 6-20-2:50









MOST PLAYS IN A SCORING DRIVE: 13 (Kansas)
MOST YARDS IN SCORING DRIVE: 85 (Southern Utah)
MOST TIME ELAPSED IN A SCORING DRIVE: 5:34 (Kansas) FEWEST PLAYS IN A SCORING DRIVE: 1 (Southern Utah, Arkansas) FEWEST YARDS IN SCORING DRIVE: 20 (Arkansas)
LEAST TIME ELAPSED IN SCORING DRIVE: 0:09 (Southern Utah)

Scoring by quarter	1st	2nd	3rd	4th	OT	Total
BYU	55	63	40	35	0	193
Opponents	45	44	48	33	0	170

2023 BYU SUPERLATIVES

Overall record	5-2
Current streak	Won 1
Home record	4-0
Current home streak	Won 5
Road record	1-2
Current road streak	Lost 2
Neutral record	0-0
Current neutral streak	Won 1
Day games	1-2
Current day streak Night games	Lost 2 4-0
Current night streak	Won 7
Thursday games	0-0
Current Thursday streak	Won 1
Friday games	1-0
Current Friday streak	Won 1
BYU wins toss	1-1
BYU loses toss	4-1
BYU scores first	3-0
Opp. scores first	2-2
BYU leads after 1Q	4-0
BYU trails after 1Q	0-2
Tied after 1Q	1-0
BYU leads at half	4-1
BYU trails at half	1-1
Tied at the half	0-0
BYU leads after 3Q	4-0
BYU trails after 3Q	0-2
Tied after 3Q	1-0
OT Games	0-0
BYU has more yards	2-1
Opp. has more yards	3-1
Yards even	0-0
BYU has more turnovers	0-1
Opp. has more turnovers	5-0
Turnovers are equal	0-1
Record in August	0-0
Streak Pagerd in Contember	11
Record in September Streak	4-1 Won 1
Record in October	1-1
Streak	Won 1
Record in November	0-0
Streak	Won 8
Vs. top-25 teams	0-0
Streak	Lost 1
Vs. non-ranked teams	5-2
Streak	Won 1
On ESPN	1-2
On ESPN2	1-0
On ESPNU	0-0
On ESPN3	0-0
On ESPNWS	0-0
On ESPN+	1-0
On ABC	0-0
On NBC	0-0
On FOX	0-0
On FS1	2-0
On FS2	0-0
On CBS Sports	0-0
On SEC Network	0-0
On BYUtv	0-0
Royal Jersey/White Pants/Royal Helmet	1-0
Navy Jersey/Navy pants/Navy Helmet	1-0
White Jersey/Royal Pants/Royal Helmet	1-0
White Jersey/White Pants/White Helmet	0-1
White Jersey/Royal Pants/Whit Helmet	0-1
Royal Jersey/Royal Pants/Royal Helmet	1-0
Royal Jersey/White Pants/White Helmet	1-0

STATISTICAL RANKINGS/BY THE NUMBERS - 10



Statistic	National (Conference	Value	
Statistic	Rank	Rank	Value	
3rd Down Conversion Pct (130 ranked)	124	14	0.301	
Brd Down Conversion Pct Defense (130 ranked)	100	11	0.434	
4th Down Conversion Pct (130 ranked)	60	8	0.500	
4th Down Conversion Pct Defense (130 ranked)	30	3	0.385	
Blocked Kicks (30 ranked)	30	7	1	
Blocked Kicks Allowed (130 ranked)	1	1	(
Blocked Punts (6 ranked)	6	2		
Blocked Punts Allowed (128 ranked)	1	1	(
Completion Percentage (130 ranked)	102	12	0.570	
Defensive TDs (39 ranked)	7	1	2	
Fewest Penalties (128 ranked)	22	5	34	
Fewest Penalties Per Game (129 ranked)	24	5	4.86	
Fewest Penalty Yards (130 ranked)	13	3	265	
Fewest Penalty Yards Per Game (130 ranked)	14	3	37.86	
First Downs Defense (130 ranked)	74	9	145	
First Downs Offense (130 ranked)	123	13	114	
Fumbles Lost (130 ranked)	32	7	3	
Fumbles Recovered (118 ranked)	30	2		
Kickoff Return Defense (130 ranked)	70	7	20.36	
Kickoff Returns (130 ranked)	44	7	21.71	
Net Punting (130 ranked)	22	4	41.50	
Passes Had Intercepted (128 ranked)	22	4	4	
Passes Intercepted (130 ranked)	5	3	11	
Passing Offense (130 ranked)	74	12	222.6	
Passing Yards Allowed (130 ranked)	98	11	246.4	
Passing Yards per Completion (130 ranked)	70	8	11.98	
Punt Return Defense (130 ranked)	94	11	10.42	
Punt Returns (130 ranked)	118	13	2.64	
Red Zone Defense (129 ranked)	50	7	0.800	
Red Zone Offense (130 ranked)	23	3	0.913	
Rushing Defense (130 ranked)	79	9	150.3	
Rushing Offense (130 ranked)	128	14	79.3	
Sacks Allowed (130 ranked)	24	4	1.29	
Scoring Defense (130 ranked)	59	6	24.3	
Scoring Offense (130 ranked)	73	11	27.6	
Tackles for Loss Allowed (130 ranked)	60	9	5.43	
Team Passing Efficiency (130 ranked)	80	11	129.72	
Team Passing Efficiency Defense (130 ranked)	47	7	126.01	
Team Sacks (130 ranked)	124	14	1.00	
Team Tackles for Loss (130 ranked)	127	14	3.7	
Time of Possession (130 ranked)	104	11	28:22	
Total Defense (130 ranked)	95	11	396.7	
, ,		14		
Total Offense (130 ranked)	122		301.9	
Turnover Margin (130 ranked)	3	2	1.29	
Turnovers Gained (129 ranked) Turnovers Lost (130 ranked)	24	1 4	16	
Winning Percentage (128 ranked)	31	3	0.714	

Statistic	Player	National	Conference	Value
	100	Rank	Rank	7
All Purpose (200 ranked) Blocked Kicks (1 ranked)				
Combined Kick Returns (197 ranked)	Parker Kingston	91	14	161
Combined Rick Returns (197 failked)	Keelan Marion	122		125
Completion Percentage (110 ranked)	Kedon Slovis	95	10	0.566
Completions Per Game (100 ranked)	Kedon Slovis	51	6	18.29
Field Goal Percentage (109 ranked)	Will Ferrin	62	8	0.750
Field Goals Per Game (127 ranked)	Will Ferrin	91	13	0.86
Forced Fumbles (74 ranked)	Tyler Batty	21	2	0.29
Fumbles Recovered (47 ranked)	Tyler Batty Eddie Heckard Marcus McKenzie Ryan Rehkow Austin Riggs	47 47 47 47 47	3 3 3 3 3	1 1 1 1
Interceptions Per Game (127 ranked)	Jakob Robinson Eddie Heckard	4 14	2 3	0.6 0.4
Kickoff Return TDs (2 ranked)				
Kickoff Returns (50 ranked)				
Passes Defended (22 ranked)				
Passing Efficiency (110 ranked)	Kedon Slovis	80	9	127.1
Passing TDs (132 ranked)	Kedon Slovis	44	5	12
Passing Yards (130 ranked)	Kedon Slovis	56		1,519
Passing Yards Per Game (130 ranked)	Kedon Slovis	54	5	217.0
Passing Yards per Completion (110 ranked)	Kedon Slovis	59		11.87
Points Responsible For (198 ranked)	Kedon Slovis	45	6	92
Points Responsible For Per Game (200 ranked)	Kedon Slovis	47	8	13.1
Punt Return TDs (2 ranked)				
Punt Returns (49 ranked)	Hobbs Nyberg	45	8	3.6
Punting (75 ranked)	Ryan Rehkow	7	2	47.6
Receiving TDs (193 ranked)	Darius Lassiter Chase Roberts	60 60	5 5	4
Receiving Yards (200 ranked)	Chase Roberts Isaac Rex	90 194		430 316
Receiving Yards Per Game (200 ranked)	Chase Roberts Isaac Rex	86 186		61.4 45.1
Receptions Per Game (197 ranked)	Chase Roberts	105		4.1
Receptions Fer Game (197 Tanked)	Darius Lassiter	197	24	3.3
Duch Verde Des Come (144 england)	Isaac Rex LJ Martin	197 93		3.3 4.56
Rush Yards Per Carry (141 ranked) Rushing TDs (150 ranked)	LJ Martin	93	14	4.50
Rushing TDs (150 fanked)	Kedon Slovis	150		3
Rushing Yards (200 ranked)	LJ Martin	85	11	438
Rushing Yards Per Game (200 ranked)	LJ Martin	82	12	62.6
Sacks (130 ranked)	Tyler Batty	85	10	0.50
Scoring (200 ranked)	Will Ferrin	151	20	5.9
Solo Tackles (21 ranked)		14.0	-	
Tackles For Loss (26 ranked)				
Total Interceptions (51 ranked)	Jakob Robinson Eddie Heckard	4 14	2 3	4
Total Offense (200 ranked)	Kedon Slovis LJ Martin	72 197	9 24	210.0 62.9
Total Points Scored (128 ranked)				
Total Tackles (488 ranked)	Max Tooley AJ Vongphachanh Jakob Robinson Ethan Slade Tyler Batty	94 140 220 282 303	24 30	7.1 6.6 5.9 5.4 5.3
Total Touchdowns (108 ranked)	LJ Martin	108		5.5
Yards per Pass Attempt (110 ranked)	Kedon Slovis	83		6.72
Yards per Reception (200 ranked)	Chase Roberts	114 163	13	14.83

BYU BY THE NUMBERS

- 7 BYU has lost seven turnovers this year, ranking No. 24 overall. The Cougars have finished the season in the top 30 for fewest turnovers allowed each of the past three seasons.
- 14 Thirteen different players have caught at least one pass in a game this season, with 10 of them having multiple receptions. Seven different players have a receiving touchdown.
- 1.29 BYU is allowing 1.29 sacks per game, ranking No. 24 nationally. The Cougars have given up just nine sacks in seven games this year. BYU finished in the top 10 in sacks allowed each of the past three seasons.
- 21-23 The Cougars are 21 of 23 on scoring opportunities inside the red zone, ranking No. 23 at a 91.3 percent success rate. BYU has scored touchdowns on 16 of 23 trips inside the red zone, ranking No. 30 with a 69.57 percent TD rate in the red zone.

- BYU ranks No. 3 in turnover margin (1.29), No. 4 in turnovers gained (16), and No. 24 in turnovers lost (7). BYU's defense has created multiple turnovers in six of the seven games (all except Kansas) while the BYU offense has only committed multiple turnovers in two games (losses at Kansas and TCU).
- BYU has 11 picks this year to rank No. 5. CB Jakob Robinson is No. 4 with 4 picks (1 last week v. TTU, 42-yard pick-6 vs. Cincy & 2 picks in vs. Sam Houston). After Robinson (4), CB Eddie Heckard ranks No. 14 with 3 (including one-hander at TCU and 1 last game).CB Kamden Garrett, LB Max Tooley and freshman LB Siale Esera each have one.
- **50+** Punter Ryan Rehkow has booted 21 of his 43 punts this year more than 50 yards and has had 15 kicks downed inside the 20-yard line.
- B12D CB Eddie Heckard as named the Big 12 Defensive Player of the Week this week after recording his third interception of the year and securing a fumble recovery in the end zone for a touchdown, while adding a PBU and 0.5 TFL. On the year in addition to his 3 INTs, he has 4 PBU, 1 FF, 1 FR, 23 tackles, 2.5 TFL as a consistent playmaker.



				OFFEN	SIVE P	LAYER	NOTA	BLES (E	BY POSITION/ALPHABETICAL ORDER)
QU	JARTERBACK					Career GS		2023 GS	Notes
15	Billoups, Nick	6-1	200	R-So.	-	-	-	-	Transfer from Utah and a scout team quarterback for two seasons
11	Fennegan, Cade	6-2	190	R-So.	4	-	1	-	Transfer from Boise State after 2020 season, played against BYU in 2020
12	Retzlaff, Jake	6-1	205	Jr.	25	25	-	-	No. 1 rated JC quarterback in 2023 class, threw for 4,596 yards and 44 TDs in 2022
10	Slovis, Kedon	6-3	215	R-Sr.	45	44	7	7	Has thrown for 11,492 yards and has 80 passing TDs in collegiate career
Rl	JNNING BACK			<u>'</u>		'	'		
4	Davis, Miles	6-0	215	R-So.	16	-	2	-	Posted a season high 10 carries for 47 yards at TCU
27	Martin, LJ	6-2	205	Fr.	7	5	7	5	Has 4 rushing TDs and 1 receiving TD this year as a true freshman
3	Robbins, Aidan	6-3	240	R-Jr.	26	13	3	2	Led UNLV with 209 carries for 1,011 yards and 9 TDs in 2022
20	Smith, Deion	6-0	200	R-Sr.	40	5	6	-	Led Colorado in rushing in 2022 with 393 yards and two touchdowns
W	IDE RECEIVERS			<u>'</u>		'	'		
0	Epps, Kody	5-11	187	R-So.	17	5	3	1	39 catches, 459 yards and 6 TDs in 2022, Freshman All-America honorable mention
36	Gunther, Talmage	5-11	190	R-Jr.	44	-	7	-	Mostly a special teamer, has 3 career KR and 8 career PR
1	Hill, Keanu	6-4	215	R-Jr.	42	16	5	5	Led BYU with 7 touchdowns last year, posted 36 receptions, 572 yards
82	Kingston, Parker	5-11	180	R-Fr.	8	-	7	-	Threw a 37-yard TD pass and caught a 20-yard TD against Arkansas
5	Lassiter, Darius	6-3	205	R-Sr.	20	7	7	7	Tied for the team lead with 4 receiving TDs this season
17	Marion, Keelan	6-0	200	R-So.	24	14	7	2	Leads the Cougars with 16.0 yards per reception; has 2 rushing TDs
23	Nyberg, Hobbs	5-11	195	Jr.	42	-	7	-	Averaged 12.8 yards per punt last season and 22.8 yards per kick return
13	Phillips, Jojo	6-5	190	Fr.	1	-	1	-	Posted 586 yards and five touchdowns as a senior, helping Sierra Canyon to a CIF
2	Roberts, Chase	6-4	205	R-So.	18	9	7	6	Leads BYU in receptions (29), yards (430) and tied for TDs (4)
TIC	GHT END/FULLBACK								
22	Fakahua, Mason	6-2	240	Jr.	28	-	7	-	Moving into increased fullback/TE role after being a special teamer in 2022
42	Paulo, Ray	6-3	255	Jr	16	1	5	1	Recorded 26 receptions for 379 yards and four touchdowns in 11 games at Allan
83	Rex, Isaac	6-6	255	R-Jr.	46	37	7	6	Has 22 career receiving touchdowns, tied with Gordon Hudson for most by TE at BYU
99	Ta'ase, Mata'ave	6-3	255	Jr.	23	-	7	-	Posted first reception at BYU at Arkansas (4 yards)
OF	FENSIVE LINE								
68	Falaniko, Peter	6-3	315	R-Fr.	-	-	-	-	Prepped at Pine View HS in St. George and was a member of the scout team last year
65	Fitzgerald, lan	6-6	305	R-Sr.	41	35	7	1	Started 34 games for Missouri State, made first start for BYU against Cincinnati
76	Etienne, Caleb	6-8	330	R-Jr.	23	16	7	3	Started all 13 games for Oklahoma State at left tackle in 2022
64	Keim, Brayden	6-8	310	R-Jr.	23	6	7	4	Played most of the second half at right tackle against Arkansas, started last 4 games
61	Lapuaho, Weylin	6-4	305	So.	19	19	6	6	Started all 13 games at guard for Utah State as a true freshman in 2022
60	Little, Tyler	6-6	295	R-So.	4	-	1	-	Appeared in two games in 2022 on the defensive line, switched from OL to DL back to
54	Maile, Paul	6-2	300	R-Sr.	36	24	7	7	Started first five games at center before moving to guard
69	Moala, Simi	6-7	310	R-Sr.	27	18	6	-	Played in 21 games at Utah (2018-21), starting 18
70	Pay, Connor	6-5	305	Jr.	40	29	7	7	Has started at center for the past two seasons, started first 5 games at guard in 2023
78	Suamataia, Kingsley	6-6	325	R-So.	20	19	7	7	Preseason All-Big 12 selection

OFFENSIVE GAME-BY-GAME STARTERS											
GAME	QB	RB/WR	RB/WR/TE	WR/TE	WR/TE	WR/TE	LT	LG	С	RG	RT
Sam Houston	Slovis	Robbins	Rex	Roberts	Lassiter	Marion	Suamataia	Lapuaho	Maile	Pay	Etienne
Southern Utah	Slovis	Robbins	Rex	Roberts	Lassiter	Hill	Suamataia	Lapuaho	Maile	Pay	Etienne
Arkansas	Slovis	Martin	Rex	Roberts	Lassiter	Hill	Suamataia	Lapuaho	Maile	Pay	Etienne
Cincinnati	Slovis	Martin	Rex	Roberts	Lassiter	Hill	Suamataia	Lapuaho	Maile	Pay	Keim
Kansas	Slovis	Martin	Rex	Roberts	Lassiter	Hill	Suamataia	Fitzgerald	Maile	Pay	Keim
TCU	Slovis	Martin	Paulo	Roberts	Lassiter	Hill	Suamataia	Maile	Pay	Lapuaho	Keim
Texas Tech	Slovis	Martin	Rex	Epps	Lassiter	Marion	Suamataia	Maile	Pay	Lapuaho	Keim
Texas											
West Virginia											
Iowa State											
Oklahoma											
Oklahoma St.											

Y

#10 | KEDON SLOVIS | QB | 6-3 | 215 | R-SR. | SCOTTSDALE, AZ | PITT/USC



- Parents are Max and Lisa
- Has played in 45 games, starting 44 over five seasons
- Went over 10,000 collegiate passing yards in season opener against Sam Houston
- Scored first two rushing touchdowns of his career against the Bearkats in 2023
- Went 184-of-315 (58%) for 2,397 yards and 10 touchdowns to nine interceptions with Pitt in 2022
- 58 career touchdown passes for USC ranks No. 5 in school history while five 400-yard passing games at USC are a Troian record
- As a freshman at USC in 2019, he completed 282-of-392 passes (72%) for 3,502 yards and 30 touchdowns to nine interceptions



"He's so ultra-talented that he will try anything. If he can stay away from mistakes and manage what's there, then I think BYU's going to have production at the quarterback position and they're going to be a team to be reckoned with in the Big 12."

- Heisman Trophy winner and ESPN Analyst Andre Ware

GP	CMP	ATT	CMP%	YDS	YDS/AT	TD	INT	LNG	RTG
7	128	226	56.6	1,519	6.7	12	4	65	127.1

#27 | LJ MARTIN | RB | 6-2 | 205 | FR. | EL PASO. TX | CANUTILLO HS



- Parents are Genevieve & John Marti and has one sibling
- Hopes to major in biomechanics
- Father, John, played basketball at Western New Mexico
- Mother, Genevieve, played softball at Western New Mexico
- Speaks Spanish
- Ran for 2,137 yards and 23 touchdowns as a senior (2022)
- Led Canutillo to Texas 5A Division II Regional Semifinal (2021)
- Rushed for 2,737 yards and 29 touchdowns, caught 15 passes for 376 yards and six touchdowns, completed two passes for 31 yards and a touchdown and returned a kickoff for a touchdown as a junior at Canutillo (2021)





GP	CAR	YDS	AVG	TD	LNG	REC	YDS	AVG	TD	LNG	FUM	LST
7	96	438	4.6	4	55	10	44	4.4	1	13	0	0

#83 | ISAAC REX | TE | 6-6 | 255 | R-JR. | SAN CLEMENTE, CA | SAN CLEMENTE HS



- Parents are Byron and Amy
- Father, Byron, was an All-American tight end and two-time All-WAC selection at BYU (1986, 1989-1992) while his brother, Preston, is currently a safety at BYU
- Served mission for The Church of Jesus Christ of Latter-day Saints in Samoa (2017-19)
- Married to Lexi since 2022 and has a son, Luka
- Tied with Gordon Hudson for most TD receptions by a tight end in BYU history (22)
- Started 12 of 13 games in 2022, recording 22 grabs for 320 yards and six touchdowns
- Tied for No. 1 in the nation with All-American Kyle Pitts (Florida) with 12 receiving touchdowns and 72 points scored his freshman year (2020)



"He's a great kid. It was so much fun to work with him this offseason. It's been fun for me. He's probably going to catch a ton of touchdowns this year. I'm proud of him." - Former BYU tight end Dennis Pitta

GP	REC	YDS	AVG	TD	LNG
7	23	316	13.7	1	65





- Parents are Brooke Williams and Norman Epps and has one brother/sister.
- Despite missing last five games with injury, finished the season with the team's second-most receptions, hauling in 39 passes for 459 yards and six touchdowns at 11.8 yards per grab and 57.4 yards per game.
- Named to Phil Steele All-Independent Second Team
- First BYU freshman receiver to ever record consecutive games of 100+ receiving yards (100 vs. Notre Dame, 125 vs. Arkansas)
- Named Honorable Mention Freshman All-American by College Football News
- Named to 2022 mid-season Freshman All-American Team by College Football News





GP	REC	YDS	AVG	TD	LNG
3	5	40	8.0	0	12

W

#1 | KEANU HILL | WR | 6-4 | 215 | R-JR. | BEDFORD, TX | TRINITY HS



- Parents are Lloyd and Hannah
- Major: Exercise and Wellness
- Fluent in ASL
- Father was an All-American at Texas Tech and played for the Chicago Bears
- Uncle Roy Williams played for Dallas Cowboys
- Recorded 36 receptions for 572 yards (15.9 per catch) and seven touchdowns as the Cougars' second-leading receiver in 2022.
- Career-high in receptions (six) and touchdowns (three) in 52-26 win over Utah Tech in 2022.
- Career-high 160 receiving yards in 38-24 win over Wyoming in 2022.



GP	GP REC		AVG	TD	LNG		
5	10	118	11.8	1	25		

#2 | CHASE ROBERTS | WR | 6-4 | 205 | R-SO. | AMERICAN FORK, UT | AMERICAN FORK HS



- Parents are Kyle and Jessica
- Dad, Kyle, played football at BYU as a defensive back (1987, 1990-93)
- Served mission for The Church of Jesus Christ of Latter-day Saints in Calgary, Alberta (2019-21)
- Fluent in Tagalog
- Has played in 18 career games for the Cougars, starting nine
- Became the sixth BYU freshman and first since Cody Hoffman (2010) to record a 100-yard receiving game with 122 yards and a touchdown reception in BYU's 26-20 (20T) win over No. 9 Baylor
- Became only the second freshman in BYU history to record 100+ receiving yards and a touchdown against an AP Top 10 team. The other is tight end Daniel Coats (eight receptions, 114 yards and a touchdown at No. 4 USC in 2003).





GP	REC	YDS	AVG	TD	LNG
7	29	430	14.8	4	59

#78 | KINGSLEY SUAMATAIA | OT | 6-6 | 325 | R-SO. | OREM, UT | OREGON



- Parents are Leroy and Tamara
- Fluent in Samoan
- Preseason All-Big 12 media selection
- Named to the Phil Steele Preseason All-Big 12 Team (fourth-team offense)
- Has started 19 games with BYU
- In 2022, named Second Team Freshman All-American by The Athletic, College Football Network All-Independent First Team, Phil Steele All-Independent Second Team and Midseason Freshman All-American Second Team offense by College Football News





"He is an awesome kid. I think he's a top 10 offensive tackle in the country. This year he's moving to left tackle from right tackle. He looked great last year and I loved watching him in pass protection. He has that mentality ... He fired me up in our interview. He's a phenomenal kid and I think he's by far BYU's best player heading into this season." - Max Chadwick, host of CFB The Preferred Walk-on

#70 | CONNOR PAY | OG/C | 6-5 | 305 | JR. | HIGHLAND, UT | LONE PEAK HS



- Parents are Jeana and Garry
- His father, Garry, played offensive line at BYU (1986, 1989-92)
- Served a full-time mission for The Church of Jesus Christ of Latter-day Saints in Washington, D.C. (2018-20)
- Has played in 40 games, starting 29, for the Cougars
- Played in and started 12 games at center in 2022
- Named to College Network All-Independent First Team in 2022
- Played guard the first give games of 2023 before moving back to center
- Named to PFF Preseason All-Big 12 Third Team at center







CHART TOPPERS (CAREER AT BYU) Passing Yards 1. Ty Detmer
Passing Completions 958 1. Ty Detmer 964
Passing Attempts 1. Ty Demter 1,530 *Kedon Slovis 1,494
Passing Touchdowns 1. Ty Detmer 121 2. Max Hall 94 3. Jim McMahon 84 *Kedon Slovis 80
Rushing Yards 29. Kip Jackson
Rushing Attempts 37. Kevin Feterik 248 38. Marc Wilson 246 39. Casey Tiumalu 244 ^Aidan Robbins 242
Rushing Touchdowns 24.7 tied 14 31.4 tied 13 35.5 tied 11 ^Aidan Robbins 10
Receptions 39. Mitchell Juergens. 100 40. Darren Handley 98 41. Isaac Rex/Chuck Cutler/Fred Whittingham 101
Receiving Yards 40. Aleva Hifo 1,336 41. Jay Miller 1,310 42. Curtis Brown 1,309 45. Isaac Rex 1,279 55. Keanu Hill 1,143
Receiving Touchdowns 25 4. Phil Odle 25 5. Mitch Mathews 24 6. Mark Bellini/Glen Kozlowski 23 8. Isaac Rex/Gordon Hudson. 22

Rec.

Rec. Yds

Rec. TD

Long Rec.

Passing TD

Long pass

Rush att

Rush yds

Rush TD

Long rush

Rec.

Rec.

Rush

Rec.

Rec. TD

Passing attempts

Passing completions
Passing yards

NOTEABLE OFFENSIVE PLAYERS 2023 SEASON/CAREER HIGH (@BYU)

	#0 KODY EPPS, WR		#27 LJ MARTIN, RB
Rec.	3, Texas Tech/9, Arkansas (22)	Rec.	4, TCU/same
Rec. Yds	26, Texas Tech/125, Arkansas (22)	Rec. Yds	19, TCU/same
Rec. TD	-/2, Notre Dame (22)	Rec. TD	1, Kansas/same
Long Rec.	12, Texas Tech/53, Notre Dame (22)	Long Rec.	13, TCU/same
		Rush	23, Arkansas/same
	#1 KEANU HILL, WR	Rush yards	93, Texas Tech/same
Rec.	3, three times/6, UTU (22)	Rush TD	2, twice/same
Rec. Yds	41, twice/160, Wyoming (22)	Long Rush	55, Texas Tech/same
Rec. TD	1, SUU/3, UTU (22)		
Long Rec.	25, SUU/68, Wyoming (22)		#82 PARKER KINGSTON, WR
		Rec.	3, Arkansas/same
	#2 CHASE ROBERTS, WR	Rec. Yds	46, Arkansas/same
Rec.	6, twice/8, Baylor (22)	Rec. TD	1, Arkansas/same
Rec. Yds	131, Cincinnati/same	Long Rec.	20, Arkansas/same
Rec. TD	1, four times/1, six times		
Long Rec.	59, Cincinnati/twice		#83 ISAAC REX, TE
		Rec.	7, Kansas/same
	#3 AIDAN ROBBINS, RB	Rec. Yds	112, SUU/same
Rec.	1, Sam Houston/same	Rec. TD	1, SUU/2, seven times
Rec. Yds	1, Sam Houston/same	Long Rec.	65, SUU/same
Rec. TD	-/-		
Long Rec.	-/-		#99 MATA'AVE TA'ASE, TE
Rush	16, Texas Tech/same	Rec.	1, Arkansas/same
Rush yards	49, Texas Tech/same	Rec. Yds	4, Arkansas/same
Rush TD	-/-	Rec. TD	-/-
Long Rush	13, Texas Tech/same	Long Rec.	4, Arkansas/same
	#5 DARIUS LASSITER, WR		



51, Kansas/same 30, Kansas/same 357, Kansas/same 4, SUU/same 65, SUU/same 6, TCU/same 6, SUU/same 2, Sam Houston/same 8, Arkansas/same

#10 KEDON SLOVIS, QB

8, Kansas/same

84, Kansas/same

1, four times/same

42, SUU/same

#17 KEELAN MARION, WR

2, Kansas/same Rec. Yds 47, Kansas/same Long Rec. 37, twice/same

#20 DEION SMITH, RB

2, Kansas/same 37, Arkansas/same Rec. Yds Rec. TD 1, Arkansas/same Long Rec. 37, Arkansasn/-7, SUU/same Rush yards 16, SUU/same Rush TD 1, SUU/same Long Rush 7, SUU/same

#22 MASON FAKAHUA

4, Sam Houston/same 27, Sam Houston/same Rec. Yds Rec. TD Long Rec. 11, Sam Houston/same



				DEFEN	ISIVE F	LAYEF	ROTA	BLES	BY POSITION/ALPHABETICAL ORDER)
DE	FENSIVE ENDS					Career GS		2023 GS	Notes
13	Bagnah, Isaiah	6-4	235	R-Jr.	31	14	7	6	Boise St transferw/59 tkls & 10 sacks at BSU. 2023, season-high 7 tackles vs. Cincy
92	Batty, Tyler	6-5	270	Jr.	35	27	7	7	13 career sacks &143 tackles; 2023, tops w/5.5 TFL, 3.5 sacks, c-h 9 tckls (ARK, TTU)
46	Daley, John Henry	6-5	230	Fr.	2	-	2	-	Mission to Brazil, saw first action in the last two games, with 2 tackles in win over TTU
59	Lutui, Logan	6-2	250	R-Jr.	22	5	5	-	Transfer from Weber State, played in 3 games in 2022 and 5 this year
93	Mangelson, Blake	6-5	260	Jr.	23	2	7	1	Had 13 tackles last year; 2023, 14 tkls already w/1.5 TFL, 0.5 sacks, 1 QBH, 1 PBU
48	Schoonover, Bodie	6-3	250	R-Fr.	6	-	6	-	Played in 1 game in 2022 in redshirt year; 2023, seeing action mostly on special teams
DE	FENSIVE TACKLES	•			•	•	•		
91	Cravens, Jackson	6-2	305	R-Sr.	33	20	7	7	2-time Academic All-MWC, w/70 tckls at Boise St; 2023: 9 tkls, 1 TFL, 1 QBH, 3 PBU
95	Haws, Caden	6-2	310	R-Jr.	45	22	7	1	Started all 13 games in 2022, w/40 tackles, 2 TFL, 1 sack; In 2023: 9 tkls & 1.5 TFL
90	Latu, David	6-4	300	R-So.	16	9	7	-	23 total tackles, 4 TFL, 1.5 sacks and a fumble recovery as a freshman at Snow College
62	Mahe, Atunaisa	6-1	315	R-Sr.	41	12	7	6	13 total tackles last season with 1.5 TFL, has 3 career sacks; 2023, 5 tackles, 0.5 TFL
96	Mitchell, Bruce	6-4	300	So.	7	-	-	-	Made 3 total tackles last season, including 1 TFL; has not played in 2023
94	Nelson, John	6-4	280	Jr.	33	11	7	-	Registered 28 tackles last season w/6 TFL & 3 sacks as end; 2023 playing on interior
99	Singh, Joshua	6-0	275	R-So.	12	-	3	-	Played in 8 games in 2022, mostly special teams; 2023, has 3 tkles, last game 1 TFL
LIN	NEBACKERS		,	<u>'</u>				'	
3	Ah You, Chaz	6-2	220	R-Sr.	31	11	2	-	Career 84 total tackles in 31 games, 7.5 TFL and 2 career interceptions
2	Bywater, Ben	6-3	235	R-Jr.	36	24	4	4	Top tackler past 2 years (98 in 2022, 102 in 2021); 2023, 32 in 4 gms, but out season
16	Glasker, Isaiah	6-5	220	R-Fr.	3	-	3	-	Tall, athletic defender was on scout team last year; 2023, returned last week after injury
22	Hannemann, Ammon	6-2	220	R-Jr.	24	8	2	-	Started 4 gms at safety in 2022, w/30 tckls; 2023, back from injury in last 2 games
53	Jackson, Fisher	6-5	230	Jr.	29	-	6	-	Posted 20 tackles last season at DE and mostly as a linebacker with one tackle for loss
11	Taggart, Harrison	6-1	235	R-Fr.	10	2	7	2	Transfer played 3 games at Oregon after signing as a 4-star recruit; started last week
31	Tooley, Max	6-2	225	R-Sr.	55	26	7	5	4 career picks, 2 for TDs last year; 2023, 50 tckls tops BYU, 1 INT, 1 BPU, 1 Sack, 2 TFL
10	Vongphachanh, AJ	6-3	235	R-Sr.	47	40	7	7	Utah St's top tackler in 2022,came to BYU w/233 tackles; 2023, 46 tackles, 5 QBH
CO	RNERBACKS					1			
19	Bamba, Mory	6-3	180	R-Jr.	8	-	3	1	Last year played in 4 regular season games & the bowl game; 2023, started at TCU
7	Garrett, Kamden	5-11	185	Sr.	43	19	6	5	All Big Sky HM Weber St transfer; 2023, 18 tckls, 1 TFL, 1 INT, 2PBU; missed TCU game
5	Heckard, Eddie	5-10	190	R-Sr.	56	47	7	5	2022 1st-Tm All-America at Weber St; 2023, 3 INT, 4 PBU, 2.5 TFL, 1 FF sack; 1 FR TD
36	Johnson, Evan	6-1	175	R-Fr.	5	-	3	-	Appeared in two games last season; saw first action in 2023 v. SUU, then at TCU, v.TTU
32	McKenzie, Marcus	5-11	172	Fr.	6	-	6	-	Coverage gunner already w/4 simultaneous tackles, inlcuding fumble recovery vs. SUU
0	Robinson, Jakob	5-11	170	Jr.	36	18	7	7	8 career picks, including 4 in 2023—had one INT last week vs. TTU & pick-6 vs Cincy
SA	FETIES			'		•	'		
25	Alfrey, Talan	6-2	205	R-So.	14	9	-	-	Had 41 tackles, 2 pass breakups and 1 interception last year; out with injury currently
33	Damuni, Raider	6-1	210	Fr.	6	-	6	-	Utah 5A MVP out of Timpview HS where he was a two-time All-State First-Team honoree
15	Ebunoha, Chika	6-0	185	R-Fr.	9	-	4	-	Played in 5 games last season; has played in the last four games this season
12	Moore, Malik	6-0	195	R-Sr.	52	23	5	2	Back after last year started the first 4 games at safety before season-ending injury
26	Slade, Ethan	6-0	190	R-So.	20	7	7	7	Last year 17 tackles, 3 PBU, 1 TFL; 2023, as starter has 38 tkls, had 1st INT last game
38	Wakley, Crew	6-0	203	R-So.	11	2	7	2	Played in 4 games at Utah St in 2021; 2023 had career-high 11 tackles in start vs. TTU
8	Wall, Tanner	6-1	200	R-So.	18	3	5	3	Moved from WR to S for 2023; started 3 games, with 22 tackles; injured out for season
SP	ECIALISTS						<u>'</u>		
97	Dunn, Mathias (K)	6-0	205	Fr.	-	-	-	T -	5A First Team All-State at Wasatch HS in 2018
24	Rehkow, Ryan (P)	6-5	235	Jr.	45	-	7	-	Week 1 National Ray Guy Punter of Week, Blg 12 POW; Avg 49.1 yards per punt is No.3
44 Ferrin, Will (K) 6-3 175 R-So.				17	-	7	-	KO specialist at Boise St(61.2 ypk,w/20 TBs); 2023, 1st career FG at Ark (43), now 6-8	
84	Riggs, Austin (LS)	6-4	230	Jr.	35	-	7	-	Experienced player who served as primary long snapper for the prior three seasons
		'		1				_	PANE OTARTERO

	DEFENSIVE GAME-BY-GAME STARTERS												
GAME		N	T/DE	OE/Nickel	SLB/Nickel	MLB	RLB/NICKEL	CB			CB		
Sam Houston	Batty	Mahe	Cravens	Bagnah	Vongphachanh	Bywater	Heckard (CB)	Garrett	M. Moore	Slade	Robinson		
Southern Utah	Batty	Mahe	Cravens	Bagnah	Vongphachanh	Bywater	Tooley	Garrett	Wall	Slade	Robinson		
at Arkansas	Batty	Haws	Cravens	Bagnah	Vongphachanh	Bywater	Tooley	Heckard	Wakley	Slade	Robinson		
at Kansas	Batty	Mahe	Cravens	Bagnah	Vongphachanh	Bywater	Heckard (CB)	Garrett	Wall	Slade	Robinson		
Cincinnati	Batty	Mahe	Cravens	Bagnah	Vongphachanh	Taggart	Tooley	Garrett	Wall	Slade	Robinson		
at TCU	Batty	Mahe	Cravens	Bagnah	Heckard (CB)	Vongphachanh	Tooley	Bamba	M.Moore	Slade	Robinson		
Texas Tech	Batty Cravens		Mangelson (DE)	Heckard (CB)	Vongphachanh	Taggart	Tooley	Garrett	Wakley	Slade	Robinson		
at Texas													
at West Virginai													
Iowa State													
Oklahoma													
at Okalahoma State													

MAX TOOLEY | LB | 6-2 | 225 | R-SR. | BOUNTIFUL, UT | BOUNTIFUL HS



- Parents are Jason and Jennifer and wife's name is Jessica (married July 2023)
- Major: Geography
- Missionary Service: served a full-time mission for The Church of Jesus Christ of Latter-day Saints in London, England. Learned and speaks Manderin Chinese on his mission.
- Tied with AJ Vongphachanh as BYU's active career leader in tackles (257), good for 27th nationally
- Joins Jakob Robinson as BYU's active career leader in interceptions (seven)
 - Recorded seventh-career interception in BYU's 38-31 win at Arkansas; now tied for third-most interceptions in BYU history by non-defensive backs. (Others include: Jeff Lyman, Fred Warner, Kyle Van Noy, Carroll Johnson & Larry Miller)
- Phil Steele Preseason All-Big 12 Fourth Team; lead by with career-high 16 tackles in win over Cincy





GP	TOT	SOLO	AST	SACK	FF	FR	YDS	INT	YDS	AVG	TD	LNG	PD
7	50	28	22	1	0	0	0	1	24	24.0	0	24	1

VONGPHACHANH | LB | 6-3 | 235 | R-SR. | PASCO, WA | UTAH STATE



- Parents are Mireya & Chith Vongphachanh
- Graduated from Utah State with a degree in international business
- Spanish is his first language
- Knows some Laotian
- Led Utah State in tackles in 2022 with 101 stops (36 solo) to go along with two sacks, two forced fumbles and three pass breakups.
- Utah State career stats include 222 tackles (87 solo) with seven sacks, three forced fumbles and four pass breakups.
- Career-high 17 tackles at Nevada (2020).
- Named Honorable Mention All-Mountain West in 2020.
- Six career games with 10 or more tackles, including 10 in wins over Cincinnati and Arkansas

													a. 6-2
GP	TOT	SOL0	AST	SACK	FF	FR	YDS	INT	YDS	AVG	TD	LNG	PD
7	46	19	27	0	0	0	0	0	0	0.0	0	0	0

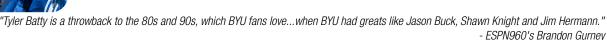





YLER BATTY | DE | 6-5 | 270 | JR. | PAYSON. UT | PAYSON HS



- Parents are Peg and Layne and has two brothers and four sisters
- Married to Alaina since 2021
- Started an equine therapy nonprofit, Edward's Hands, with teammate Austin Riggs
- Served a mission for The Church of Jesus Christ of Latter-day Saints in Malaga and Madrid Spain
- Entered this season having played in 28 games, starting 19, for the Cougars (2020-22)
- Played in and started 12 games in 2022
- Finished last season as BYU's fifth-leading tackler with 52 (29 solo), seven tackles-for-loss, two sacks, four quarterback hurries and a fumble recovery





13 0.0

BAGNAH | DE | 6-4 | 235 | R-JR. | CALGARY, AB | BOISE STATE



- Parents are Tracy Thomann & Albert Bagnah
- Major: Sociology
- Business Administration degree from Boise State
- Grew up playing six different instruments (piano, trumpet, drums, bass, electric and acoustic guitar)
- Speaks French
- Played in 25 games over four seasons at Boise State
- Played defensive end and linebacker at Boise State
- Recorded 59 tackles (32 solo) with 10 sacks and a forced fumble during Boise State career
- Made 10 tackles (five solo) and a sack four games played (2022)
- Made 36 tackles (22 solo) with six sacks and a forced fumble (2021)





												_	
GP	TOT	SOLO	AST	SACK	FF	FR	YDS	INT	YDS	AVG	TD	LNG	PD
7	22	10	12	0	0	0	0	0	0	0.0	0	0	0

#5 | EDDIE HECKARD | CB | 5-10 | 190 | R-SR. | LAS VEGAS, NV | WEBER STATE



- Mother is Morrissa Trimble and has five siblings
- Double majored at Weber State in professional sales and mechanical engineering
- Enters 2023 season with third-highest Pro Football Focus grade among returning Big 12 corners.
- Recorded 68 tackles (50 solo), two interceptions, seven pass breakups and a sack for Weber State in
- Career stats at Weber State include 218 tackles (13 for loss), four sacks, seven interceptions, six forced fumbles and 30 pass breakups.
- Second all-time at Weber State in career pass breakups



"Eddie has been outstanding. He brings such a toughness and tenacity that it took only one or two practices in the spring for players to realize why I brought him in. He does things the right way. He's intimidating on the football field, he's disciplined, and he's tough"

- BYU defensive	coordinator	Jav Hill o	n Eddie	Heckard
DIO UCICIISIVO	coordinator	σαν ι ιιιι σι	I Luuic	Hoonard

GP	TOT	SOLO	AST	SACK	FF	FR	YDS	INT	YDS	AVG	TD	LNG	PD
7	23	13	10	1	1	1	0	3	55	18.3	0	38	4

JAKOB ROBINSON | CB | 5-11 | 170 | JR. | OREM, UT | UTAH STATE



- Parents are Eric and Janee and has five brothers and one sister
- Had 2 picks vs. Sam Houston in week 1, his second multiple INT game of his career
- Became the first BYU player with multiple interceptions in a game (Nov. 20, 2021 at Georgia Southern) since Davan Ghanwoluku did so in 2017
- Tied for the team lead in interceptions (3) in 2021; already has (3) picks in 2023 to lead team
- In 2022, totaled 51 tackles, 1.5 tackles-for-loss, five pass breakups, a guarterback hurry, 1 INT
- Made game-sealing stop with tackle of SMU guarterback Tanner Mordecai on 2-point conversion attempt in 2022 New Mexico Bowl
- Named Second-Team Freshman All-America by The Athletic (2021).
- Transferred to BYU for the 2021 season, playing in 12 games and starting five

														•
GP	TOT	SOLO	AST	SACK	FF	FR	YDS	INT	YDS	AVG	TD	LNG	PD	
7	41	24	17	0	0	0	0	4	74	18.5	1	42	3	1

EN GARRETT | CB | 5-11 | 181 | R-SR. | LAS VEGAS, NV | WEBER STATE



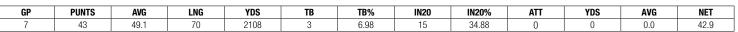
- Parents are Karen Leggett-Gayden & Michael Gayden
- Major: Business
- Weber State transfer
- Played cornerback for the Wildcats for four years (2019-22), appearing in 37 games
- Tallied 75 career tackles with 53 solo tackles, five tackles for loss, one sack and 14 pass breakups
- Helped Weber State to two Big Sky Championships and three trips to the FCS playoffs during his time playing for former head coach Jay Hill
- 2022 All-Big Sky honorable mention while helping Weber State to a 10-win season and FCS playoff berth
- Has started 5 of 6 games played at BYU
- Posted 18 tackles and has 1 interception in 2023

GP	TOT	SOL0	AST	SACK	FF	FR	YDS	INT	YDS	AVG	TD	LNG	PD
6	18	12	6	0	0	0	0	1	0	0.0	0	0	2

'AN REHKOW | P | 6-5 | 235 | JR. | SPOKANE. WA | CENTRAL VALLEY HS



- Parents are Kim and Freddie and has three brothers.
- Brother Austin played in the NFL as a kicker with the Buffalo Bills, New York Giants, and Indianapolis
- Younger brother Landon is also a punter on the team
- Married to Hadlee since 2022
- Served a mission for The Church of Jesus Christ of Latter-day Saints in London, England
- Three-time Ray Guy Award Watch List honoree; Ray Guy National Punter of the Week in Week 1 in 2023
- Has played in 38 games, including all games for the past three consecutive seasons (2020-22)
- Played in all 13 games in 2022, posting 12 punts of over 50 yards and 16 placed inside the 20
- Three-time All-Independent selection
- College Football Network All-Independent First Team (2022)

















DEFENSIVE RECORDS SINCE 2000

(Only defensive statistics since 2000 are officially recognized by the NCAA)

Individual	Career	Sacks

1.	30	Jan Jorgensen (2006-09) *Now D-analyst
2.	27	Bronson Kaufusi (2012-15)
3.	26	Kyle Van Noy (2010-13)

4. 19 Brady Poppinga (2001-04) 5. Corbin Kaufusi (2016-2018)

Individual Career Forced Fumbles

Kyle Van Noy (2010-13) 11

2. 6 Andrew Rich (2008-10) Aaron Francisco (2001-04) 6 3. Bronson Kaufusi (2012-2015) 5

4. Four players tied with 4

Individual Career Fumble Recoveries

Dayan Ghanwoloku (2016-19)

Jan Jorensen (2006-09) 2. 6 Shawn Doman (2006-09) 6 Spencer Hadley (2008, 11-13) 4 5

Fred Warner (2014-2017)

Individual Career Interceptions

1. 13 Kai Nacua (2013-16) *older brother of Puka 1. Andrew Rich (2008-10) 10

2. 3. **4.** Jernaro Gilford (1999, 2001-03) 9

Jakob Robinson (2021-present) 8

Individual Career Pass Breakups

Robertson Daniel (2013-14)

Daniel Sorensen (2008, 11-13)

3. 4. 21 Brian Logan (2009-10) 20 Preston Hadley (2011-12)

5. 19 Kaleb Hayes (2021-22) 6. Michael Ďavis (2013-16)

Individual Career Total Tackles

Aaron Francisco (2001-04)

Cameron Jensen (2004-06)

David Nixon (2003, 06-08)

Paul Walkenhorst (2000-05)

Fred Warner (2014-2017)

BYU SPECIAL TEAMS BY THE NUMBERS

Punt returner Hobbs Nyberg had a career high five punt returns in the season opener vs. Sam Houston. His long return was 14 yards. Last year he tied his career high was a 42-yard return vs. Notre Dame. He also had a 42 yards return in 2021 vs. South Florida.

49.1 Punter Ryan Rehkow is ranked No. 3 nationally averaging 49.1 yards per punt. He was the Ray Guy Award National Punter of the Week and Big 12 Co-Special Teams Player of the Week in Week 1 and a Ray's 8 Punter honoree each of the first two weeks this season. Hit 8 punts for 53.0 avg. last week in win over Texas Tech.

60+ Ryan Rehkow's has seven kicks over 60 yards this year, 70 and 60 last game vs. Texas Tech, 60 at TCU, 66 vs. Cincinnati, 65 and 64 vs. Sam Houston and 64-yarder vs. SUU. Last year his long punt was 71 yards vs. ECU. In 2021 against Arizona State, Rehkow set sail with an 83-yarder for a new school record.

NOTEABLE DEFENSIVE PLAYERS 2023 GAMES/STARTS/SEASON/CAREER HIGH (@BYU)

DEFENSE

DELENSE	=		
#0	JAKOB ROBINSON DB	#22 AMMON HANNEMANN LE	#92 TYLER BATTY DE
		Tackles 1, Cincy /8, Baylor ('22	Tackles 9, TTU, at Arkansas/same
Tackles	10, TTU, at Arkansas /same	Solo -/3, at Boise St., Baylor('22	
Solo	8, TTU/same	Assisted 1, Cincy/5, Baylor(-22	
Assisted	6, at Arkansas/same		
TFL	-/1.5 at Oregon (22)	. ,	
QBH	1, SUU/ same	PBU - /1, Boise St. ('21	
PBU	1, TTU, Cincy, SUU/2, USU		QBH 2, SH/twice
1 00		#25 TALAN ALFREY S	F. Fumble 1, TTU, at ARK /1, Utah St.
INIT	(22)	Tackles -/10, USU (22	('21)
INT	2, SH/ same, also 2, at GSU	Solo -/5, USU (22	FR 1, at ARK/1 at BSU (22)
	('21)	Assisted -/5, USU (22	
		Fumble recovery -/1, USU (22	
	#2 BEN BYWATER LB	INT -/1, at Liberty (22	
Tookloo			
Tackles	10, at KU /14,Boise St. ('21)	PBU 1,Utah Tech, Arkansas (22	
Solo	9, at KU /same		Assisted 2, at ARK, vs. SUU/-
Assisted	6, SH/9, twice	#26 ETHAN SLADE S	
TFL	1.5 at KU /3, Utah State ('21)	Tackles 8, at TCU, at Arkansas/same	Sack 0.5, at ARK/-
Sack	1,at KU, SH/same (also Utah	Solo 7, at TCU/same	Fumble recovery -
	St ('21)	Assisted 5, at Arkansas/same	· INT -
QBH	1, SH, SUU /same also Boise	TFL 1, vs. SH/same	
u D	St. ('21)	Fumble recovery	1,110/
INT	-/1 three times	INT 1, TTU/same	#94 JOHN NELSON DT
PBU			
PBU	1, at KU/1, Utah Tech, at USF	PBU 1, TTU/same	
	(22)		Solo 1, Cincy, at KU/4, twice
		#27 PRESTON REX S	, , , , , , , , , , , , , , , , , , , ,
	5 EDDIE HECKARD, CB	Tackles 8 at TCU/ same	Sack -/1, three times
	BYU stats	Solo 5, at TCU/same	TFL 0.5, at ARK/1 (6 times)
Tackles	5, at Arkansas/-	Assisted 3, at TCU/same	QBH 2, SH/2, Arkansas (22)
Solo	4. at Arkansas/-	QBH 1, at TCU/same	PBU 2,at TCU/same
Assisted	2,TTU, Cincy, SUU/-	Fumble recovery	
TFL	2, at Arkansas/-	INT	
Sack	1, at Arkansas/-	PBU -	#95 CADEN HAWS DT
QBH	-/-	1 50	Tackles 3, Cincy, SUU/8, vs. UAB ('21)
FF	1, at Arkansas/-	#04 MAY TOOL EV LE	Solo 2, SUU/5, BU
		#31 MAX TOOLEY LE	
INT	1, TTU, at TCU, vs. SH/-	Tackles 16, Cincy/same	
PBU	1,TTU, Cincy, SH/-	Solo 9, Cincy/twice, also at USC	Sack -\1. BU (22)
		('21	ORH - /1 Roise St (121)
#7	KAMDEN GARRETT, CB	Assisted 7, Clncy/same	PBU -/1, twice
	BYU stats-	TFL 1.5 at Arkansas/2, USL	FR -/1, at Liberty
Tackles	4,TTU, Cincy, SH/-	Sack 1, at Arkansas/same (3 times	-/ I, at Liberty
Solo	4, Cincy, SH/-	INT 1, at Arkansas/same (7 times	
Assisted	3, TTU/-	QBH -/2, UCF ('20	
TFL	1, SH/-		
Sack	-/-		
QBH	-/-	11 -71, Alkansas	Kick Ret. Yards 76, at TCU/same
		#00 ODE!\\ !\\ E\\ 0	•
INT	1, SUU/-	#38 CREW WAKLEY S	
PBU	1, at KU, SUU/	•	
		Solo 5, TTU/	
#10 A	J VONGPHACHANH, LB	Assisted 6, TTU/-	#23 HOBBS NYBERG PR/KR
	BYU stats	TFL 0.5, TTU/-	Punt Returns 5, SH /4Same
Tackles	10, Cincy, at Arkansas/-	Fumble recovery	Punt Ret. Yds 22, SH/51, USF ('21)
Solo	5, at KU/-	INT -	Long Punt Ret 14, SH/42, twice
Assisted	8, Cincy/-	PBU 1, TTU/-	
TFL	1.5,at kU/-	1,110/	Kick Ret. Yards 15 at TCU/87, Utah Tech (22)
Sack	1.5,at k0/- -/-	#60 ATHAIAICA MALIE DE	
	,	#62 ATUNAISA MAHE DT	, ,
QBH	2, SUU/-	Tackles 2, vs. Cincy/-	
INT	-/-	Solo /-	#82 PARKER KINGSTON KR
PBU	-/	Assisted 2, vs. Cincy/-	Kick Returns 3 SULV same
		TFL 0.5, vs. SUU/	Kick Ret. Yards 87, SUU/ same
#11 H	IARRISON TAGGART LB	Fumble recovery	Long Kick Ret 41, SUU/same
		INT	TUTU NUNDEL 4 L SUU/SAITIE

Tackles 10, vs. Cincy/same INT Solo 4, vs. Cincy/same PBU Assisted 6, vs. Cincy/same Fumble recovery INT PBU

#13 ISAIAH BAGNAH, DE Assisted

Tackles 7, Cincy/-3, at TCU, vs. Cincy/-Solo Assisted 6, at Arkansas/--/- INT TFI -/- PBU Sack QBH 1,SH/-INT 1 at TCU/

PRU

#91 JACKSON CRAVENS.

BYU STATS Tackles 2, TTU, at ARK, SH/-Solo 1, at KU/-2, TTU, at ARK, SH/-TFL 0.5, SH/--/-Sack QBH -/-1, at TCU, at ARK, SUU/-

Punt Returns 1, TTU, at TCU/same Punt Ret. Yards -3, TTU/same Long Punt Ret -3. TTU/same

#24 RYAN REHKOW P

9. SHU/same Punts 479. SHU/same Punt Yards Long Punt 70, TTU/83, ASU (2021) 4, SHU/same Inside 20

#44 WILL FERRIN K

FGM 2, TTU, at KU/same FGA 2, TTU, at KU/same Long FG 46. at TCU/same 5, Cincy, at ARK, SUU/same PATM PATA 6, SUU/same

W

KALANI SITAKE - HEAD COACH

YEARS AT BYU: 8th year at BYU (61-36) YEARS OVERALL: 8th year as head coach, 23 years in coaching



Kalani Sitake (pronounced kah-lah-nee see-tah-kay) enters his eighth season overseeing the BYU football program in 2023.

In his 23rd overall season as a coach, Sitake leads the program he once played for under legendary Hall of Fame coach LaVell Edwards. A former Cougar running back (1994, 1997-2000), Sitake is the 14th head coach in BYU history and just the fourth since 1972, when Edwards took over the program. Sitake is the first former player under Edwards to be named head coach at BYU.

With a career record of 58-34, including a 29-9 resume over the past three seasons, Sitake and his program move from the ranks of FBS independents to join the Big 12 Conference in 2023.

During his tenure, Sitake has helped the Cougars achieve notable wins over Baylor, Wisconsin, Michigan State, Mississippi State, Tennessee, USC, Utah, Arizona, Arizona State, Washington State and Boise State, among others. He has also championed BYU's Built4Life career development and NIL program. Built4Life is designed to support BYU student-athletes in developing critical life skills, facilitating professional development opportunities and connecting classroom learning directly to relevant employment opportunities.

During his coaching career, Sitake has helped his teams to 14 bowl games, including last year's New Mexico Bowl victory over SMU. Sitake has been on the winning side 11 times in bowl appearances, including a 4-2 mark as a head coach.

Named BYU's head coach on December 19, 2015, Sitake returned to his alma mater from Oregon State, where he served as assistant head coach and defensive coordinator in 2015 under head coach Gary Andersen. Sitake took the helm at BYU after 15 years in the college coaching profession, which included seven seasons serving as a defensive coordinator and four years as an assistant head coach.

Prior to Oregon State, Sitake spent 10 seasons at the University of Utah under head coach Kyle Whittingham, also a former Cougar. Sitake started at Utah in 2005 as the linebackers coach and was promoted to defensive coordinator in 2009 before also being named assistant head coach in 2012. While at Utah, Sitake coached several Pac-12 and Mountain West Conference honorees, including Morris Trophy winners Star Lotulelei (2011) and Nate Orchard (2014).

During his career, Sitake has helped mentor 32 NFL Draft picks, including nine Cougars since taking over the program in 2016. Last year's draft saw running back Tyler Allgeier go to the Atlanta Falcons, where he set a Falcon's rushing record for a rookie with a 1,000-yard season. Allgeier followed the footsteps of other recent Cougar draft picks under Sitake, such as No. 2 overall pick Zach Wilson and offensive tackle Brady Christensen among five players drafted in the 2021, linebackers Sione Takitaki and Fred Warner in 2019 and 2018 and running back Jamaal Williams in 2017. Among their many accomplishments, Williams, BYU's all-time rushing leader, also rushed for more than 1,000 yards in 2022 while leading the NFL in rushing touchdowns, while Warner again earned All-Pro honors being widely regarded as one of the top linebackers in the NFL.

Sitake began his coaching career in 2001 as the defensive backs and special teams coach at Eastern Arizona before becoming a defensive graduate assistant at BYU in 2002 under Gary Crowton. Sitake then joined the staff at Southern Utah where he coached running backs, tight ends and offensive line during the 2003 and 2004 seasons.

He began his BYU playing career in 1994 prior to serving a two-year mission for The Church of Jesus Christ of Latter-day Saints to Oakland, California. After returning and redshirting in 1997, Sitake was a three-year starter at fullback for the Cougars from 1998-2000 under Edwards. A team captain as a senior, Sitake's last game as a player was also the last game coached by the legendary Edwards, who was a great mentor for Sitake.

Born in Nuku'alofa, Tonga, and raised in Laie, Hawai'i and Provo, Utah, Sitake is the nation's first FBS head football coach of Tongan descent. He graduated from BYU in 2000 with a bachelor's degree in English. Sitake and his wife Timberly have four children.

SITAKE (COACHING EX	PERIENCE
2016-	BYU	Head Coach
2015	Oregon State	Assistant HC/DC
2012-14	Utah	Assistant HC/DC/LB
2009-12	Utah	Def. Coordinator/LB
2005-08	Utah	Linebackers
2004	Southern Utah	Offensive Line/TE
2003	Southern Utah	Running Backs/TE
2002	BYU	GA-Defense
2001	Eastern Arizona	DB/Sp. Teams

kah-lah-nee see-tah-kav



NOTABLES

- 32 NFL Draft picks
- 12 bowl games
- 7 Freshman All-Americans

NFL DRAFT PICKS

- Zach Wilson (1st Rd (2nd overall, New York)
- Star Lotulelei (1st Rd, Carolina)
- Koa Misi (2nd Rd, Miami)
- Eric Rowe (2nd Rd. Philadelphia)
- Nate Orchard (2nd Rd, Cleveland)
- Paul Kruger (2nd Rd. Baltimore)
- Sean Smith (2nd Rd, Miami)
- Eric Weddle (2nd Rd, San Diego)
- Brady Christensen (3rd Rd. Carolina)
- Fred Warner (3rd Rd, San Francisco)
- Jeremiah Poutasi (3rd Rd, Tennessee)
- Sione Takitaki (3rd Rd, Cleveland)
- Jamaal Williams (4th Rd, Green Bay)
- Keith McGill (4th Rd, Oakland)
- Paul Soliai (4th Rd. Miami)
- Blake Freeland (4th Rd, Indianapolis)
- Jaren Hall (5th Rd, Minnesota)
- Puka Nacua (5th Rd. LA Rams)
- Tyler Allgeier (5th Rd, Atlanta)
- Treston Decoud (5th Rd, Houston)
- Robert Johnson (5th Rd, Tennessee)
- Stevenson Sylvester (5th Rd, Pittsburgh)
- Brandon Burton (5th Rd, Minnesota)
- Spencer Toone (5th Rd, Tennessee)
- Brice McCain (6th Rd, Houston)
 Kaelin Clay (6th Rd, Tampa Bay)
- Khyiris Tonga (7th Rd, Chicago)
- Kilyins longa (7 til nu, Onicago)
- Chris Wilcox (7th Rd, Tampa Bay)Dax Milne (7th Rd, Washington)
- R.J. Stanford (7th Rd, Carolina)
- Joe Kruger (7th Rd, Philadelphia)
- Trevor Reilly (7th Rd, New York Jets)

PLAYING CAREER

- 1994, 1997-2000 BYU fullback
- Team captain 2000
- Signed with Cincinnati Bengals in 2001

EDUCATION/FAMILY

- Bachelor of Arts English (2000)
- Married to Timberly Friddle
- 4 children: Skye, Sadie, Kelaokalani, Sylvia



W XIII

BYU COACHING STAFF

Associate HC/Def. Coord. Jay Hill (Field)

Weber State head coach (2014-22) Utah tight ends coach (2007-09: 2013) Utah running backs coach (2012) Utah cornerbacks coach (2005-06; 2010-11

OC/Quarterbacks

Aaron Roderick (Booth) BYU Offensive Coordinator (2018-present) BYU Passing game coordinator (2018-present) Utah Co-offensive coordinator, quarterbacks (2015-16) Utah Passing game coordinator, quarterbacks (2014) Utah Passing game coordinator, wide receivers (2012-13) Utah Co-offensive coordinator, wide receivers (2010) Utah Wide receivers (2005-13) Southern Utah, Offensive coordinator, quarterbacks, recruiting

coordinator (2003-04) Snow College, Running backs (2002)

BYU, Graduate assistant – linebackers (1999), receivers (2000-01, Special TMs Coord./DE Kelly Poppinga (Field)

BYU special teams coordinator and defensive ends (2022-present, Boise State co-special teams coordinator and edge position (2022) Virginia co-defensive coordinator and edge (2018-21)

> Virginia special teams coordinator (2016-17) Virginia outside linebacker coach(2016-20)

BYU special teams coordinator and outside linebackers (2013-15,

BYU outside linebackers (2011-12)

BYU defensive graduate assistant and interim outside LB (2010, BYU defensive intern (2009)

Pass Game Coord./WR Fesi Sitake (Field)

BYU Passing game coordinator, wide receivers (2021-present)

BYU Wide receivers (2018-2020) Weber State Offensive coordinator (2016-17)

Weber State Passing game coordinator, wide receivers (2014-15) Southern Utah Passing game coordinator, wide receivers (2013)

Southern Utah Wide receivers (2012)

Southern Utah Student assistant - wide receivers (2011) Steve Clark (Booth)

Tight Ends

BYU, Tight Ends Coach (2016-present)

Weber State, Offensive Coordinator, Quarterbacks (2014-16)

Southern Utah, Offensive Coordinator, Quarterbacks (2008-13) BYU. Graduate Assistant w/offensive line & special teams (2005-07)

Utah. Defensive assistant (2004)

St. Mary's, Passing Game Coordinator (2003)

Utah, Director of Operations (2002)

Provo High School, Offensive coordinator (1997-2000), assistant (1994-1996)

Linebackers Justin Ena (Booth)

BYU linebackers coach (2023-present)

San Diego State defensive line (2022)

Utah Tech (Dixie State) defensive coordinator and safeties (2021)

Eastern Washington, linebackers (2021)

Utah State, inside linebackers coach (2019-20) and DC (2019)

Utah, co-special teams coordinator (2016-18) and linebackers (2015-18)

Weber State, defensive coordinator and linebackers (2014)

Southern Utah, defensive coordinator (2010-13) and SP Tms coord (2008-09)

Defensive Tackles

Sione Po'uha (Field) BYU defensive tackles (2022-present)

Utah defensive tackles coach (2018-21)

Navy defensive tackles coach (2018)

Utah director of player development (2017)

Utah student assistant (2015-16)

Offensive Line **Darrell Funk (Field)**

BYU - Offensive Line Coach (2021-present

UTSA - Offensive Line Coach (2018-2019)

Indiana State - Run Game Coordinator/Offensive Line Coach (2017) Purdue - Offensive Line Coach (2016)

Akron – Run Game Coordinator/Offensive Line Coach (2015)

Michigan - Offensive Line Coach (2011-14)

San Diego State - Offensive Line Coach (2009-10

Ball State - Offensive Line Coach (2008)

Colorado Stat – Offensive Line Coach (2004-07)

Colorado State - Special teams Coordinator/Tight End Coach 2003

Northern Illinois - Tight End Coach (2002)

Rhode Island - Defensive Coordinator (2000-01)

Rhode Island - Offensive Line Coach (1998-99)

Mesa State College - Offensive Coordinator/Offensive Line Coach (1995-97) Mesa State College - Offensive Line Coach (1993-94)

Muskingum College - Defensive Coordinator/Defensive Line Coach (1991-92)

Muskingum College - Defensive Line Coach (1990) Illinois - Graduate Assistant Coach (1988-89)

Colorado State - Student Assistant Coach (1987)

Cornerbacks

Jernaro Gilford (Field)

BYU - Cornerbacks (2016-present,

Southern Utah - Secondary Coach (2014-15) Whittier College - Graduate Assistant (Cornerbacks/Special Teams (2012-13),

Running Backs

Harvey Unga (Field)

BYU, Running Backs (2020-present) BYU, Graduate Assistant - RB/WR/OL (2016-19)



KALANI SITAKE Head Coach BYU. 2000



JAY HILL Associate HC/DC/S Utah. 2000



AARON RODERICK OC/QB BYU. 1998



FESI SITAKE PGC/WR Southern Utah, 2011



KELLY POPPINGA Special Teams/DE BYU, 2007



STEVE CLARK BYU, 1992



JUSTIN ENA LB BYU, 2001



DARRELL FUNK 0L Colorado State, 1988



JERNARO GILFORD CB BYU, 2004



SIONE PO'UHA DT Utah, 2016



HARVEY UNGA RB BYU, 2012

TEAM OFFENSE

SCORED 70 POINTS OR MORE:

BYU: 2015, vs. Wagner (W, 70-6) Opp: 2001, vs. Hawaii (L, 72-45)

SCORED 60-69 POINTS:

BYU: 2021, vs. Virginia (W, 66-49) Opp: 2001, Hawai'i (L, 72-45)

SCORED 50-59 POINTS: BYU: 2022, vs. Utah Tech (W, 52-26) Opp: 2022, Arkansas (L, 52-35)

SCORED DOUBLE-DIGITS EVERY QUARTER:

BYU: 2020, 14, 28,14, 10 vs. North Alabama (W, 66-14) Opp: 2007, 14, 17, 14, 10 at Tulsa (L, 47-55)

TOUCHDOWNS ON THE FIRST TWO DRIVES:

BYU: 2022, at USF (W. 50-21) Opp: 2023, Arkansas (W, 38-31)

TOUCHDOWNS ON FIRST MULTIPLE DRIVES:

BYU: 2020, vs. North Alabama (W, 66-14)--on first 6 drives BYU: 2021, vs. Idaho State (W, 59-14)--on first 5 drives BYU: 2021, vs. Virginia (W, 66-49)--on first 4 drives BYU: 2022, at. USF (W 50-21)—on first 3 drives

TOUCHDOWNS EACH DRIVE OF 1ST HALF:

BYU: 2020, vs. North Alabama (W 66-14)

DID NOT SCORE A TOUCHDOWN: BYU: 2019, at SDSU (L, 13-3)

Opp: 2020, at Navy (W, 55-3)

TOTAL OFFENSE 700 YARDS OR MORE:

BYU: 2021, 734, Virginia (W, 66-49)

TOTAL OFFENSE 600 YARDS OR MORE:

BYU: 2022, 676, vs. Utah Tech (W, 52-26) Opp: 2022, 644, Arkansas (L, 52-35)

TOTAL OFFENSE 500-599 YARDS: BYU: 2022, 525, Wyoming (W, 38-24) Opp: 2023, 584, at TCU (L, 44-11)

TOTAL OFFENSE 200 YARDS OR LESS:

BYU: 2018, 194, at Washington (L, 35-7) Opp: 2020. 185 vs. Sam Houston

PASSING 500 YARDS OR MORE:

BYU: 2007, 537 at Tulsa (L, 47-55) Opp: 2016, 505 vs. Toledo (W, 55-53)

PASSING 400-499 YARDS:BYU: 2022, 456, vs. Utah Tech (W, 52-26)
Opp: 2023, 447, at TCU (L, 44-11)

PASSING 300-399 YARDS:

BYU: 2023, 357, at Kansas (L, 38-27) Opp: 2022, 340, Utah Tech (W, 52-26)

PASSING 51-100 YARDS: BYU: 2016, 96 vs. Wyoming (W, 24-21) Opp: 2019, 72 at USF (L, 27-23)

PASSING 50 YARDS OR LESS:

BYU: 2022, 47, vs. SMU (W 24-2 Opp: 2020, 30 at Navy (W, 55-3)

PASSING 10 COMPLETIONS OR LESS: BYU: 2022, 7, vs. SMU (W 24-23)

Opp: 2020, 4 at Navy (W, 55-3)

PASSING 6 TOUCHDOWNS OR MORE:

BYU: 2012, 6 at New Mexico State (W, 50-14)

PASSING 5 TOUCHDOWNS:

BYU: 2022, 5, vs. Utah Tech (W, 52-26) BYU: 2021, 5 Idaho State (W, 59-14) BYU: 2020, 5 vs. North Alabama (W, 66-14) Opp: 2022, 5 Arkansas (L, 52-35)

PASSING 4 TOUCHDOWNS: BYU: 2023, 4 vs. SUU (W, 41-16) BYU: 2023, 4 at TCU (L, 44-11)

RUSHING 300 YARDS OR MORE:

BYU: 2022, 314, at USF (W, 50-21) Opp: 2022, 300 Liberty (L, 41-14)

RUSHING 250-299 YARDS:

BYU: 2020, 278 vs. North Alabama (W, 66-14) Opp: 2022, 277 Arkansas (L, 52-35)

RUSHING 200-249 YARDS: BYU: 2022, 209, vs. SMU (W 24-23) Opp: 2023, 242, vs. Cincinnati (W,35-27)

RUSHING 51-100 YARDS:

BYU: 2023, 91, at TCU (L, 44-11) Opp: 2023, 84, SUU (W, 41-16)

RUSHING 50 YARDS OR LESS:

BYU: 2023, 9, at Kansas (L, 38-27 Opp: 2023, 38, vs. Sam Houston (W 14-0)

RUSHING ZERO YARDS OR LESS: BYU: 2017, minus-5 vs. LSU (L, 27-0) Opp: 2012, minus-5 vs. WSU (W, 30-6)

RUSHING 60 ATTEMPTS OR MORE:

BYU: 2014, 62 vs Houston (W, 33-25) Opp: 2010, 65 at Air Force (L, 14-35)

RUSHING 50-59 ATTEMPTS: BYU: 2019, 56 at USF (L, 27-23)

Opp: 2022, 50, vs. SMU (W 24-23)

RUSHING 4 TOUCHDOWNS OR MORE:

BYU: 2021, 6 vs. Virginia (W, 66-49) BYU: 2020, 4 vs. LA Tech (W, 45-14) Opp: 2018, 4 at Washington (L, 35-7)

FIRST DOWNS 30 OR MORE:

BYU: 2022, 30, vs. Utah Tech (W, 52-26) BYU: 2021, 36 vs. Virginia (W, 66-49) BYU: 2020, 30 vs. Texas State (W, 52-14) Opp: 2022, 34 Arkansas (L, 52-35)

FIRST DOWNS 10 OR LESS:

BYU: 2018, 7 at Washington (L, 35-7) Opp: 2020, 10, Idaho State (W, 59-14)

THIRD-DOWN CONVERSION 70-74%:

BYU: 2011, 71% (10/14) vs. New Mexico St (W, 42-7) Opp: 2005, 78% (7/9) at Wyoming (W, 35-21)

THIRD-DOWN CONVERSION 75-79%: BYU: 2011, 79% (11/14) at Oregon State (W, 38-28) Opp: 2018, 75% (9/12) at Washington (L, 35-7)

THIRD-DOWN CONVERSION 80% OR MORE:

BYU: 2015, 89% vs. Wagner (W, 70-6) Opp: 2022, 80% (12-15) Arkansas (L, 52-35)

THIRD-DOWN CONVERSION 90% OR MORE: BYU: 2010, 92% (12/13) vs. Colorado State (W, 49-10)

INDIVIDUAL OFFENSE

ALL-PURPOSE 200-299 YARDS:BYU: 2021, T. Allgeier, 204, vs. UAB (Bowl) (L, 23-17)
Opp: 2022, D. Hunter 244, Llberty (L, 41-14)

ALL-PURPOSE 300 YARDS OR MORE:

BYU: 2007, A. Collie 366 at Tulsa (L, 47-55

ALL-PURPOSE 3 PLAYERS 100 YARDS OR MORE: BYU: 2022, C.Brooks, 147; K. Hill, 137; H. Nyberg, 113, Utah Tech (W, 52-26) BYU: 2021, T. Allgeier 291, P.Nacau 135, S.Nacua 114 vs. Virginia (W, 66-49) BYU: 2020, D. Milne 155, G. Romney 138, L. Katoa 111 vs. Troy (W. 48-7) Opp: 2022, B. Battie, 174, X. Weaver, 113, J. Horn Jr., 111 at USF (W, 50-21)

ALL-PURPOSE 2 PLAYERS 100 YARDS OR MORE:

BYU: 2023, vs. SUU, I.Rex, 112, P,Kingston, 105 (W, 41-16) Opp: 2023, Texas Tech, T. Brooks, 120; M. Price, 110 (W, 27-14)

TOUCHDOWNS SCORED 4 OR MORE IN QUARTER:

BYU: 1952, D. Felt (4 rushing) at San Jose State (L, 44-27) NCAA Record

TOUCHDOWNS SCORED 3 IN QUARTER: BYU: 2022, K. Hill (3 receiving, 20) vs. Utah Tech (W, 52-26)

TOUCHDOWNS SCORED 4 OR MORE IN A HALF:

BYU: 2010, L. Ashworth (4 receiving) at CSU (W, 49-10)

TOUCHDOWNS SCORED 3 IN A HALF:

BYU: 2022, K. Hill (3 receiving, 1st Half) vs. Utah Tech (W, 52-26)

INDIVIDUAL PASSING

PASSING 600 YARDS OR MORE:

BYU: 1993, J. Walsh 619 at Utah State (L, 56-58)

PASSING 500-599 YARDS: BYU: 2007, M. Hall 537 at Tulsa (L, 55-47) Opp: 2016, L. Woodside 505 vs. Toledo (W, 55-53)

PASSING 400-499 YARDS:

BYU: 2022, J. Hall, 456, vs. Utah Tech (W, 52-26) Opp: 2019, C. McDonald 493 vs. Hawai'i (L, 38-34)

PASSING NO TOUCHDOWNS: BYU: 2023, K. Slovis, vs. Sam Houston (W, 14-0) Opp: 2023, Sam Houston (W, 14-0)

PASSING 25-29 COMPLETIONS:

BYU: 2022, J. Hall 29, at Boise State (W, 31-28) Opp: 2022, Tanner Mordecai 27, SMU (W 24-23)

PASSING 30-39 COMPLETIONS: BYU: 2023, K. Slovis, 30, at Kansas (L, 38-27)

Opp: 2021, G. Cruz 34 vs. Arizona (W, 24-16)

PASSING 40-49 COMPLETIONS: BYU: 2005, J. Beck 41 vs. Boston College (L, 3-20)

PASSING 50-59 ATTEMPTS:BYU: 2023, K. Slovis 51 at Kansas (L, 38-27)
BYU: 2015, T. Mangum 53 vs. UConn (W, 30-13) Opp: 2022, V. Gabilis, 50, Utah Tech (W, 52-26)

PASSING 60 ATTEMPTS OR MORE: BYU: 2014, C. Stewart 63 vs. NEV (L, 42-35)

PASSING 7 TOUCHDOWNS OR MORE: BYU: 2008, M. Hall 7 vs. UCLA (W, 59-0)

PASSING 6 TOUCHDOWNS:

BYU: 2012, J. Lark 6 at New Mexico State (W, 50-14)

PASSING 5 TOUCHDOWNS:

BYU: 2022, J. Hall, vs. Utah Tech (W, 52-26) BYU: 2014, C. Stewart, at California (W, 42-35) Opp: 2022, KJ Jefferson, Arkansas (L, 52-35)

PASSING 4 TOUCHDOWNS:

BYU: 2023, K. Slovis vs. SUU (W, 41-16) BYU: 2022, J. Hall vs. Wyojming (W, 38-24) Opp: 2023, J. Hoover at TCU (L, 44-11)

PASSING 3 TOUCHDOWNS:

BYU: 2021, J. Hall vs. Arkansas (L, 52-35) Opp: 2023, E. Jones, vs. Cincinnati (W, 35-27)

NON-QB PASSING TOUCHDOWN:

BYU: 2023, P.Kingston 37 yards to D. Smith at Arkansas (W, 38-31) BYU: 2022, C.Roberts 22 yards to J.Hall vs. No. 9 Baylor (W, 26-20) BYU: 2019, M. Simon 44-yards to M. Bushman vs. Liberty (W, 31-24)

INDIVIDUAL RECEIVING

RECEIVING 150-199 YARDS:

BYU: 2022, P. Nacua 157 at Boise State (W, 31-28) Opp: 2019, J. Ward 159 vs. Hawai'i (L, 38-34)

RECEIVING 200 YARDS OR MORE:

BYU: 2008, D. Pitta 213 vs. Northern Iowa (W, 41-17)

RECEIVING 10-14 RECEPTIONS:

BYU: 2022, P. Nacua, 14 (for 157), at Boise State (W, 31-28) Opp: 2022, J. Hobert, 11 (for 100), Utah Tech (W, 52-26) Opp: 2022, M. Mayer, 11 (for 118), Notre Dame (L, 28-20)

RECEIVING 15 RECEPTIONS OR MORE:

BYU: 2014, M. Mathews 16 vs. NEV (L, 42-35)

10 or MORE RECEIVERS WITH AT LEAST 1 CATCH:

BYU: 2022, 10 at Oregon (L, 41-20) Opp: 2022, 13, at TCU (L, 44-11)

RECEIVING 3 TOUCHDOWNS:

BYU: 2022, K. Hill, vs. Utah Tech (W, 52-26) BYU: 2020, D. Milne at Houston (W, 43-26) Opp: 2022, M. Landers, Arkansas (L, 52-35)

RECEIVING 4 TOUCHDOWNS OR MORE:

BYU: 2012, C. Hoffman 5 at New Mexico State (W. 50-14)

RECEIVING 50-69 YARD TOUCHDOWN:
BYU: 2023, 59, C. Roberts, vs. Cincinnati (W, 35-27)
BYU: 2022, 59, K. Hill, vs. Utah Tech (W, 52-26)
BYU: 2022, 53, K.Epps from J. Hall vs. Notre Dame (L, 28-20)
Opp: 2020, S. Harris 66 yards from L. Anthony vs. LA Tech (W, 45-14)

RECEIVING 70-79 YARD TOUCHDOWN: BYU: 2020, D. Milne 78 at Houston (W, 43-26) Opp: 2023, X. White, 72, Texas Tech (W, 27-14)

RECEIVING 80-YARD or more TOUCHDOWN: BYU: 2015, M. Juergens 84 vs. Boise State (W, 35-24) Opp: 2022, D. Osborne, 80, Utah Tech (W, 52-26)

RECEIVING THREE 100-YARD RECEIVERS:

BYU: 2007, M.Reed 132, A.Collie 121, D.Pitta 113, vs. Tulsa (L, 55-47)

RECEIVING TWO 100-YARD RECEIVERS:

BYU: 2022, P. Nacua 141, K. Epps 125, vs. Arkansas (L, 52-35) BYU: 2021, G. Romney 119, P. Nacua 102 vs. USF (W, 24-16) Opp: 2022, D. Osborne, 138; J. Hobert, 100, Utah Tech (W, 52-26)

INDIVIDUAL RUSHING

RUSHING 20-29 CARRIES:

BYU: 2023, LJ Martin 22, at Arkansas (W, 38-31) Opp: 2022, Tyler Lavine, 23 vs. SMU (W, 24-23)

RUSHING 30-34 CARRIES:BYU: 2021, T. Allgeier 32 at Washington St. (W, 21-19)
Opp: 2023, T. Brooks, 31, Texas Tech (W, 27-14)

RUSHING 35 CARRIES OR MORE:

BYU: 1976, J. Blanc 36 vs. Wyoming (L, 29-34) Opp: 2003, J. Jones 35 at Notre Dame (L, 33-14)

RUSHING 150-199 YARDS:

RUSHING 100-149 YARDS: BYU: 2022, C. Brooks, 102, vs. Utah Tech (W, 52-26) Opp: 2023, T. Brooks, 105, Texas Tech (W, 27-14)

BYU: 2021, T. Allgeier 191, at Washington St. (W, 21-19) Opp: 2022, K. Mitchell, 176, ECU (L, 27-24) **RUSHING 200 YARDS OR MORE:**

BYU: 2021, T. Allgeier, 266 vs. Virginia (W, 66-49) BYU: 2021, T. Allgeier, 218 at Utah State (W, 34-20) Opp: 2022, D. Hunter, 213, at Llberty (L, 41-14)

RUSHING THREE 100-YARD RUSHERS:

BYU: 2001, L. Staley 142, B. Doman 116, B. McDonald 110; vs. Tulane (W, 70-35)

RUSHING TWO 100-YARD RUSHERS:

BYU: 2016, J. Williams 170 & T. Hill 101 vs. West Virginia (L, 35-32) Opp: 2017, A. Williams 114 & N. Fitzgerald 103 at Miss. State (L, 35-10)

RUSHING 5 TOUCHDOWNS OR MORE:

BYU: 2016, T. Allgeier, 5 vs. Virginia (W, 66-49) BYU: 2016, J. Williams 5 vs. Toledo (W, 55-53)

RUSHING 4 TOUCHDOWNS:

BYU: 2018, Katoa 4 vs. New Mexico State (W 45-10) Opp: 2002, C. Harridge 4 Air Force (L, 52-9)

RUSHING 3 TOUCHDOWNS:

BYU: 2021, T. Allgeier 3 vs. UAB (Bowl) (L, 23-17) Opp: 2014, P. Lynch 3 vs. Memphis (L, 55-48 20T)

RUSHING 50-69-YARD TOUCHDOWN: BYU: 2022, C. Brooks, 52 at USF (W, 50-21) Opp: 2022, R. Sanders, 64, Arkansas (L, 52-35)

RUSHING 70-YARD TOUCHDOWN OR MORE:

BYU: 2022, M. Davis 70, Wyoming (W, 38-24) BYU: 2022, P. Nacua, 75, at USF (W, 50-21) Opp: 2022, D. Hunter, 80, at Liberty (L, 41-14) Opp: 2011, P. McCarty 82 yards vs. Idaho (W, 42-7)

TEAM DEFENSE

TACKLES 90-99:BYU: 2023, 92 vs. Cincinnati (W, 35-27)
Opp: 2016, 93 at Cincinnati (W, 20-3)

TACKLES 100 OR MORE: BYU: 2017, 107 at Mississippi State (L, 35-10) Opp: 2013, 117 at Houston (W, 47-46)

TACKLES 3 WITH DOUBLE-DIGITS:
BYU: 2023, M.Tooley 16, AJ Vongphachanh 10, H. Taggart 10 vs.
Cincinnati (W, 35-27) Opp: 2017, A. Ramseur 12, D. Sutton 10, J. Williams 10 at ECU (L, 33-17)

TACKLES 4 WITH DOUBLE-DIGITS:

PYU: 2009, Denney 13, Johnson 11, Doman 11, Jorgensen 10 vs. Air Force (W, 38-21) Opp: 2013, Oliphant 16, Taylor 15, McDonald 13, Mathews 12, Stewart 10, McMillian 10 at HOU (W, 47-46)

SACKS 5 OR MORE:

BYU: 2020, 5 at Navy (W, 55-3) Opp: 2021, 5 at Baylor (L, 38-24)

TURNOVERS CAUSED 4-5:

BYU: 2023, 5 vs. Texas Tech (W, 27-14) BYU: 2019, 4 vs. No. 19 ASU (W, 27-17) Opp: 2019, 4 at SDSU (L, 13-3)

TURNOVERS CAUSED 6 OR MORE:

BYU: 2016, 6 at Utah (L, 19-20) Opp: 2017, 7 at Utah State (L, 40-24)

INTERCEPTIONS 4 OR MORE:

BYU: 2006, 4 vs. UNLV (W, 52-7) Opp: 2017, 4 vs. UMass (L, 16-10)

FUMBLES RECOVERED 3-4: BYU: 2017, 4 vs. San Jose State (W, 41-20) Opp: 2014, 3 at Boise State (L, 21-16)

FUMBLES RECOVERED 5 OR MORE:

Opp: 2011, 6 vs. Utah (L, 54-10)

FUMBLES FORCED 5 OR MORE:

BYU: 2008, 5 vs. Northern Iowa (W, 41-17) Opp: 2011, 7 vs. Utah (L, 54-10)

SCORED A DEFENSIVE TOUCHDOWN:

BYU: 2023, FR (E. Heckard) vs. Texas Tech (W, 27-14) Opp: 2023, INT, at TCU (L, 44-11)

SCORED TWO DEFENSIVE TOUCHDOWNS:

BYU: 2016, 2 INT returns at Boise State (L, 27-27) Opp: 2023, FR & INT vs. Kansas (L, 38-27)

RETURNED AN INT FOR A TOUCHDOWN:

BYU: 2023, INT vs. Cincinnati (W 35-27), J. Robinson 42 yards Opp: 2023, INT at TCU (L, 44-11)

RETURNED TWO INTS FOR TOUCHDOWNS: BYU: 2016, Fred Warner & Dayan Lake at Boise State (L., 28-27) Opp: 2019, F. Bernard & J. Blackmon vs. Utah (L, 30-12)

FUMBLE RECOVERY/RETURN FOR TD:

BYU: 2023, FR (E. Heckard) vs. Texas Tech (W, 27-14) Opp: 2023, FR vs. Kansas (L, 38-27)

SAFETY WAS SCORED:

BYU: 2022, at USF, (W, 50-21) Opp: 2022, vs. Notre Dame (L, 28-20))

INDIVIDUAL DEFENSE

TACKLES 15 OR MORE:

BYU: 2023, M. Tooley, 16 vs. Cincinnati (W, 35-27) Opp: 2021, N. Jackson, 16 Virginia. (W, 66-49)

TACKLES FOR LOSS 4 OR MORE: BYU: 2015, B. Kaufusi 4 vs. Fresno State (W 52-10) Opp: 2014, T. Plummer 4.5 at UCF (L, 31-24)

SACKS 2: BYU: 2020, E. Tuioti-Mariner vs. N. Alabama (w, 66-14) Opp: 2019, A. Grier 2 at USF (L, 27-23)

SACKS 3:BYU: 2020, T. Batty 3 vs. LA Tech (W, 45-14)
Opp: 2014, M. Brown 3 at Texas (W, 41-7)

SACKS 4 OR MORE:BYU: 1999, S. Gali 4 vs. New Mexico (W, 31-7)
Opp: 2008, J. Hughes 4 vs. TCU (L, 32-7)

INTERCEPTION RETURNED FOR A TD:

BYU: 2023, J.Robinson vs. Cincinnati, 42 yards (W, 35-27) Opp: 2023, K.Logan Jr. at Kansas 30 yards (L, 38-27)

INTERCEPTIONS 2: BYU: 2023, J. Robinson, vs. Sam Houston (W 14-0) Opp: 2019, K. Bethley vs Hawai'i (L, 38-34)

INTERCEPTIONS 3 OR MORE:

BYU: 2015, K. Nacua vs. Boise State (W, 35-24) Opp: 2017, J. Davis at Utah State (L, 40-24)

FUMBLE WAS RETURNED FOR A TD:

BYU: 2023, E. Heckard vs. Texas Tech (W, 27-14) Opp: 2023, C.Bryant at Kansas 22 yards (L, 38-27)

FUMBLE FORCED 2:

BYU: 2015, B. Kaufusi 2 at Missouri (L, 20-16) Opp: 2012, K. Smith 2 at San Jose State (L, 20-14)

FUMBLE RECOVERIES 3 OR MORE:

BYU: 2005, J. Luettgerodt at Wyoming (W, 35-21)

SPECIAL TEAMS

SCORED 15 OR MORE POINTS KICKING:

BYU: 2013, J. Sorensen 16 vs. Texas (W, 40-21) Opp: 2014, I. Frye 15 vs. UVa (W, 41-33)

FIELD GOAL 40-49 YARDS:BYU: 2023, W. Ferrin, 41, Texas Tech (W, 27-14)
BYU: 2023, W. Ferrin, 46 at TCU (L, 44-11)
Opp: 2023, G. Kell, 47, 40 at TCU (L, 44-11)

FIELD GOAL 50 YARDS OR MORE:

BYU: 2020, J. Olydroyd 54 yards vs. Troy (W, 48-7) Opp: 2022, C. Coles, 50 vs. Utah State (W, 38-26)

FIELD GOAL 54 OR YARDS: BYU: 2020, J. Olydroyd 54 yards vs. Troy (W, 48-7)

FIELD GOAL BLOCK:BYU: 2018, C. Kaufusi vs McNeese (W 30-3)
Opp: 2016, D. Grant, USF (vs. J. Smith, BYU) (W, 35-27)

FIELD GOAL BLOCKED FOR A TOUCHDOWN:

BYU: 2001, R. Denney at SDSU (W, 59-21)

FIELD GOALS 4 OR MORE CONVERTED:

BYU: 2018, S. Southam 4 vs. Arizona (W, 28-23) Opp: 2017, M. Gay 4 vs. Utah (L, 19-13)

FIELD GOAL GAME-WINNING:

BYU: 2018, vs. Wisconsin (W, 24-21) Opp: 2022, vs. ECU (L, 27-24)

PAT 10 OR MORE CONVERTED: BYU: 2001, M. Payne 10 vs. Tulane (W, 70-35) 2015, T. Samson 10 vs. Wagner (W, 70-6)

BLOCKED A PAT:

BYU: 2015, L. Taele, vs. Wagner (W 70-6) Opp: 2012, B. Yap vs. Hawaii (W, 47-0)

TWO-POINT CONVERSION SUCCESSFUL:

BYU: 2023, K. Slovis pass to C. Roberts, at TCU (L, 44-11) Opp: 2021, G. Cruz pass to B. Casteel vs. Arizona (W, 24-16)

KICKOFF RETURN TEAM 150 YARDS OR MORE:

BYU: 2011, 167 vs. TCU (L, 38-28) Opp: 2022, 239, at USF (W, 50-21) Opp: 2014, 166 vs. Memphis (L, 55-48, 2)T)

KICKOFF RETURN 100 TOTAL YARDS OR MORE: BYU: 2016, A. Hifo 148 vs. Toledo (W, 55-53) Opp: 2022, B. Battie, 150, at USF (W, 50-21)

KICKOFF RETURN 50-99 YARDS:

BYU: 2016, A. Hifo 66 vs. Wyoming (W, 24-21) Opp: 2023, I. Sategna, 88, at Arkanas (W, 38-31)

KICKOFF RETURN 100 YARDS:

BYU: 1996, J. Dye vs. UTEP (W, 40-18)

KICKOFF RETURN FOR A TOUCHDOWN:

BYU: 2014, A. Hine vs. UVa (W, 41-33) Opp: 2022, J. Horn Jr., 89, at USF (W, 50-21) Opp: 2023, I. Sategna, 88, at Arkanas (W, 38-31

PUNT RETURN TEAM 100 YARDS OR MORE:

PUNT RETURN PLAY BY PLAYER OF 40 YARDS +:

BYU: 2022, Hobbs Nyberg, 42 vs. Notre Dame in Vegas (L, 28-20)

PUNT RETURN FOR A TD:

BYU: 2013, J. Falslev vs. MTSU (W, 37-10) Opp: 2019, A. Fuller vs. Washington (L, 45-19)

PUNT WAS BLOCKED:BYU: 2022, by H.Taggart, vs. SUU (W, 41-10)
Opp: 2015, by T. Hlcks vs. ECU (W, 45-38)

PUNT BLOCKED FOR A TOUCHDOWN:

BYU: 2021, by K. Hill, Idaho State (W, 59-14) Opp: 2015, by T. Hicks (rec. by Y. Bowden for TD) vs. ECU (W, 45-38)

PUNT 60-69 YARDS:

BYU: 2023, R. Rehkow 60, at TCU (L, 44-11) Opp: 2022, R. Bauer 62, Arkansas (L, 52-35)

PUNT 70-79 YARDS:BYU: 2022, R. Rehkow, 71, vs. ECU (L, 27-24).
BYU: 2015, J. Linehan 77 at Nebraska (W, 33-28) Opp: 2011, T. Campbell 73 at Ole Miss (W, 14-13)

PUNT 80 YARDS OR MORE:

BYU: 2021, R. Rehkow 83 vs. No. 19 ASU (W, 27-17)

PUNT AVERAGE 50 OR MORE (min. 3): BYU: 2023, R. Rehkow 51.0 on 6 punts vs. Cincinnati (W, 35-27) Opp: 2021, J. Finn 53.7 vs. UVa (W, 66-39)

DID NOT PUNT DURING ENTIRE GAME:

BYU: 2015, vs. Wagner (W 70-6)

GENERAL

DEFEATED A RANKED OPPONENT:BYU: 2022, No. 21/25 BYU vs. No. 9/8 Baylor (W, 26-20)
Opp: 2022, Notre Dame over No. 16 BYU (L, 28-20)

THE LAST TIME OVERTIME WAS PLAYED:

BYU: 2022, vs. Baylor (W, 26-20) - 20T

TEAM WAS AHEAD AT HALF AND LOST:

BYU: 2019, at USF (ahead 16-7 and lost 27-23) Opp: 2022, at Arkansas (ahead 24-21 and lost 38-31)

SHUTOUT BY OPPONENT IN FIRST HALF: BYU: 2018, at Washington (L, 35-7) Opp: 2023, vs. Sam Houston (W 14-0)

SHUTOUT BY OPPONENT IN SECOND HALF:

BYU: 2022, at Liberty, (L, 41-14) Opp: 2023, vs. Sam Houston (W 14-0)

SHUTOUT BY OPPONENT:

BYU: 2017, vs. LSU (L, 27-0) Opp: 2023, vs. Sam Houston (W 14-0)

PENALTIES 10 OR MORE:BYU: 2022, 11 (132 yds) vs. Utah Tech (W, 52-26)
Opp: 2023, 14 at Arkansas (W38-31) Opp: 2022, 14 No. 8/9 Baylor (W, 26-20)

PENALTY YARDS 100 OR MORE:

BYU: 2022, 132 yds, vs. Utah Tech (W, 52-26) Opp: 2023, 14 for 125 at Arkansas (W, 38-31)

PENALTIES 1 OR LESS:BYU: 2022, vs. Notre Dame, 1 (5 yards), (L, 28-20)
Opp: 2022, vs. Notre Dame, 1 (10 yards), (L, 28-20)

NO TURNOVERS:

BYU: 2023, vs. Cincinnati (W, 35-27) Opp: 2022, Baylor vs. No. 21/25 BYU (W, 26-20)

4 OR MORE TURNOVERS: BYU: 2021, 4, Boise St. (L, 26-17) OPP: 2023, 5, Texas Tech (L, 27-14)

TIME OF POSSESSION 40 MINUTES OR MORE:

BYU: 2020, 40.07 vs. Troy (W, 48-7) Opp: 2022, 40:55 vs. Notre Dame (L 28-20)

Sam Houston

Rushing Gentry, John Shoemaker, Keegan Smith, Noah

Passing Shoemaker, Keegan

Receiving Smith,Noah Adeyi,Ife Gentry,John Johnson,Shane

Punting Cardell,Jadon

Punt Returns Smith,Noah Fields,Trey Hrbacek,Zach

Kick Returns



	2 1 1		10 9 -2	0 0 0	10 9 0	Nyberg,Hobbs			5		22	0	14
	No.	Ya			Long	Punt Returns			No.	Ya		TD	Long
10	425	42.5	60	3	1	Rehkow,Ryan			479	53.2	65	4	
No.	Yds	Avg	Long	In20	ТВ	Punting		No.	Yds	Avg	Long	In20	ТВ
	3 2	14	0	13	5	Rex,Isaac			2	15	0	12	7
	3	28 6	0	22 8	6 3	Lassiter,Darius Fakahua,Mason			4 4	43 27	0	18 11	6 4
	3	44	0	24	9	Roberts, Chase			5	42	0	16	8
	No.	Yards	TD	Long	Tgt	Receiving		No		Yards	TD	Long	Tgt
	18-33-3	147	0	24	1	Slovis,Kedon	:	20-33-0		145	0	18	0
	C-A-I	Yds			Sack	<u>Passing</u>		C-A-I				Long	Sack
	1	5 () 3	0 3	3	Killystoll, Parker		1	7	U	7	0 4	7
	6 2	25 12 5 (0 8 0 5	2.2 5	Robbins,Aidan Kingston,Parker		7 1	23 4	0	23 4	0 10 0 4	3.3 4
	8 2	20 1		0 7	2.4	Martin,LJ		16	91	0	91	0 21	5.7
N	lo. Gai			TD Lg	Avg	Rushing			Gain	Loss		TD Lg	Avg
						BYU							
	NCG 201	ic ocorco c	indrices				01	2	2 2				
		own conv ne Scores-C					0-1		1-3 2-2				
		own Conve Down Conv					2-14 0-1		·17 L-3				
		ion Time					28:27	31:					
	Penaltie	s-Yards					7-47		-66				
	Fumbles	s-Lost	5 ,				0-0	(0-0				
		Number-Av					10-42.5	10-53					
		otion Retur					0-0		3-0				
		Returns-Yar					0-0		21				
		turns-Yards					4-17		·22				
		OFFENSE Returns-Ya		YAKDS			57-185 0-0	67-2	.57)-0				
		Att-Comp-I		VADDO			33-18-3	33-20					
		NG-YARDS					147		.45				
	RUSHE	S-YARDS	(NET)				24-38	34-1	.12				
	FIRST	DOWNS					11		12				

Tackles	UA-A	Total	Sacks	TFL
Williams, Trevor	5-8	13	0	1
Weaver, Ćaleb	1-4	5	0	0
Downes, Isaiah	3-2	5	0	0

No.

Yards TD

Score

FIRST DOWNS

<u>Kick Returns</u> Kingston,Parker	No. 1	Yards 21	TD	Long 21
Tackles	UA-A	Total	Sacks	TFL
Bywater,Ben	3-6	9	0	1
Tóoley,Max	7-2	9	0	0
Robinson, Jakob	2-3	5	0	0

BYU

14

12

SAM

0

11

Qt	r Time	Scoring Play	V-H
1s	t 10:39	BYU - Slovis,Kedon 5 yd TD RUSH (PAT Kick by Ferrin,Will GOOD) 8-50 02:54	0-7
4tl	n 14:49	BYU - Slovis,Kedon 1 yd TD RUSH (PAT Kick by Ferrin,Will GOOD) 11-55 04:56	0-14

Long

2nd

3rd

3rd

4th

4th

00:30

11:00

00:36

09:39

05:15



3-27

10-27

10-34 10-41

16-41

	SUU	BYU
Score	16	41
FIRST DOWNS	16	18
RUSHES-YARDS (NET)	27-84	23-46
PASSING-YARDS (NET)	262	348
Passes Att-Comp-Int	33-17-1	32-22-1
TOTAL OFFENSE PLAYS-YARDS	60-346	55-394
Fumble Returns-Yards	0-0	1-0
Punt Returns-Yards	3-2	216
Kickoff Returns-Yards	0-0	3-87
Interception Returns-Yards	1-0	1-0
Punts (Number-Avg)	6-34.2	6-45.0
Fumbles-Lost	2-1	0-0
Penalties-Yards	5-43	3-25
Possession Time	31:19	28:41
Third-Down Conversions	8-16	3-10
Fourth-Down Conversions	0-0	2-2
Red-Zone Scores-Chances	2-2	4-4

		Third-Down Conversions Fourth-Down Conversions		8-16 0-(
		Red-Zone Scores-Chances		2-2				
South	nern Uta	1		BYU				
Rushin		No. Gain Loss Net TD	Lg Avg	Rushing	No. Gair	ı Loss Net	TD Lg	Avg
	n,Targhee	7 32 0 32 1		Martin,LJ	6 28		0 17	4.5
Wissler,	Braedon	11 25 2 23 0	8 2.1	Smith, Deion	7 2		1 7	
Robison	n,Grady	3 13 0 13 0	11 4.3	Robbins,Aidan	3 6	5 0 6	0 3	2
Passin	g	C-A-I Yds TD Loi	ng Sack	Passing	C-A-I	Yds TD	Long	Sack
Berry,Ja		0-1-0 0 0	0 0	Slovis,Kedon	22-32-1	348 4	65	0
	roke,Ethan		27 0					
Robison Miller,Ju		0-1-0 0 0 16-30-1 235 1	0 0 33 0					
Miller, 30	13(11)	10 30 1 233 1	33 0					
Receiv			<u>ong Tgt</u>	Receiving	No.	Yards TD	Long	Tgt
Mitchell		7 135 0	30 13	Roberts, Chase	6	84 1	39	8
Wooder	n,isaian in,Francisco	6 87 1 2 24 0	33 8 18 2	Lassiter,Darius Rex,Isaac	5 4	73 1 112 1	42 65	7
Patrick .		2 16 0	11 5	Hill,Keanu	3	41 1	25	9
	,			,	_			
<u>Puntin</u>			In20 TB	Punting	No. Yds			
Miller,Ju		1 33 33 33 4 164 41 49	1 0	Rehkow,Ryan	5 225	45 (54	2 0
Vigil, Aly TEAM	/as	4 164 41 49 1 8 8 8	$\begin{array}{ccc} 1 & 0 \\ 0 & 0 \end{array}$					
	eturns	No. Yards TD		Punt Returns	No		TD	Long
	roke,Ethan	2 3 0		Nyberg,Hobbs		1 0	0	0
Wooder	n,isaian	1 -1 0	0					
Kick Re	eturns	No. Yards TD	Long	Kick Returns	N		TD	Long
				Kingston,Parker		3 87	0	41
Tackle			acks TFL	Tackles	UA-A	Total	Sacks	TFL
	allard,Tre	5-2 7	0 1	Bywater,Ben	2-5	7	0	0.5
	it-Johnson,I	aCarea 2-4 6 0-5 5	0 0	Slade,Ethan	4-3 2-3	7 5	0	0 0.5
Nellenis	s,Aubrey	0-5 5	0 0	Tooley,Max	2-3	5	U	0.5
Qtr	Time	Scoring Play					V	-Н
1st	07:17	SUU - Graham, Tyler 29 yd FG 9-52 04:06					3	-0
1st	01:03	BYU - Rex, Isaac 20 yd TD PASS from Slovis, Ked	don 9-85 04:23				3	-6
2nd	12:36	BYU - Hill, Keanu 8 yd TD PASS from Slovis, Ked	on (PAT Kick by	Ferrin, Will GOOD) 5-36 02:12				13
2nd	05:47	BYU - Lassiter, Darius 42 yd TD PASS from Slovi	s,Kedon (PAT K	ick by Ferrin, Will GOOD) 8-78 04:22			3-	20

BYU - Smith, Deion 2 yd TD RUSH (PAT Kick by Ferrin, Will GOOD) 3-70 00:37 SUU - Wooden, Isaiah 33 yd TD PASS from Miller, Justin (PAT Kick by Graham, Tyler GOOD) 7-75 04:00

BYU - Slovis, Kedon 6 yd TD RUSH (PAT Kick by Ferrin, Will GOOD) 7-72 03:25 BYU - Roberts, Chase 39 yd TD PASS from Slovis, Kedon (PAT Kick by Ferrin, Will GOOD) 1-39 00:09

SUU - Lambson, Targhee 2 yd TD RUSH 8-75 04:24

3rd

3rd

4th

04:43

01:52 08:00 BYU - W.Ferrin 43 yd FG 6-24 2:31

BYU - P.Kingston 20 yd TD PASS from K.Slovis (PAT KICK by W.Ferrin GOOD) 1-20 0:10 BYU - C.Roberts 7 yd TD PASS from K.Slovis (PAT KICK by W.Ferrin GOOD) 9-69 4:46



24-31 31-31

38-31

	BYU	ARK
Score	38	31
FIRST DOWNS	17	21
RUSHES-YARDS (NET)	31-77	39-177
PASSING-YARDS (NET)	204	247
Passes Att-Comp-Int	26-14-0	35-24-1
TOTAL OFFENSE PLAYS-YARDS	57-281	74-424
Fumble Returns-Yards	1-0	1-1
Punt Returns-Yards	2-11	3-95
Kickoff Returns-Yards	2-56	3-49
Interception Returns-Yards	1-24	0-0
Punts (Number-Avg)	7-45.4	7-39.8
Fumbles-Lost	2-1	2-1
Penalties-Yards	7-45	14-125
Possession Time	24:50	33:15
Third-Down Conversions	4-13	2-13
Fourth-Down Conversions	0-0	1-2
Red-Zone Scores-Chances	4-4	3-3

				ssion Tin					24:50	33:15				
					onversions				4-13	2-13				
					Conversions	3			0-0	1-2				
			Red-Z	one Sco	res-Chances	5			4-4	3-3				
BYU								Arkansas						
Rushin	a	No.	Gain	Loss	Net	TD Lg	Ava	Rushing	No.	Gain	Loss	Net	TD La	Avg
L.Martin		23	92	15	77	2 45	3.3	A.Green	9	89	3	86	2 55	
D.Smith		2	5	0	5	0 5	2.5	R.Dubinion	13	47	Õ	47	0 15	
P.Kingst	on	1	3	0	3	0 3	3	K.Jefferson	13	40	19	21	0 19	1.6
Passing	g	C-A-	I	Yds	TD	Long	Sack	Passing	C-A	-I	Yds	TD	Long	Sack
K.Slovis		13-25		167	2	37	3	K.Jefferson	24-35	5-1	247	1	30	4
P.Kingst	on	1-1-0)	37	1	37	0							
Receiv	ing	No.	Yard		Long	g Tgt	YAC	Receiving	No.	Yard		Lon		YAC
I.Rex		4	5				35	A.Armstrong	9		0 8	2		41
P.Kingst		3	40				34	L.Hasz	4		8 1		0 6	15 21 3
C.Rober L.Martin		2 2	12			7 4 1 2	5 32	I.TeSlaa J.Wilson	4 2		6 0	1		21
Limaiuii		2	1.	1 0	1.	1 2	32	J.VVIISOI1	2	1	.0 0	1	3 3	3
<u>Punting</u>		No.	Yds	Avg	Long	In2	0 TB	<u>Punting</u>	No.	Yds	Avg	Long	In2	20 TB
R.Rehko	W	7	318	45.4	54		2 0	M.Fletcher	6	239	39.8	54		3 0
Punt R	eturns		No).	Yards	TD	Long	Punt Returns		No.	i	Yards	TD	Long
H.Nyber	rg		2	2	11	0	7	I.Sategna		3		95	1	88
Kick Re	eturns		No.		Yards	TD	Long	Kick Returns		No.	,	Yards	TD	Long
P.Kingst	on		2	2	56	0	46	I.Sategna		3		49	0	29
Tackles	•		UA-A		Total	Sacks	TFL	Tackles	UA-A		Tota	ı	Sacks	TFL
J.Robins				4-6	10	0	0	J.Thomas	<u> </u>	6-3	1000		0	0
	hachanh			4-6	10	Ŏ	ŏ	C.Paul Jr.		3-4	7		ŏ	
T.Batty			4	4-5	9	1.5	1.5	L.Jackson		4-1	5		1.5	1.5 3.5
Qtr	Time	Scoring Pla	у										v	/-H
1st	13:21	ARK - A.Gree	n 55 vd TI	D RUSH	(PAT KICK	C by C.Little	e GOOD) 4-75 1:39						0-7
1st	11:29	ARK - I.Sated											0	-14
1st	08:28							y W.Ferrin GOOD) 2-53 0:52						'-14
1st	02:24	BYU - L.Mart												4-14
2nd	12:54	BYU - L.Mart												1-14
2nd	01:43							C.Little GOOD) 10-70 5:32						1-21
2nd	00:00	ARK - C.Little	,				,							1-24
3rd	11:41	ARK - A.Gree	,			by C.Little	GOOD)	4-53 1:57						1-31
3rd	04:42	DVII W Form				-, 0.2.00								1_31

BYU

13:36 08:02

01:33

KAN - Keller, Seth 23 yd FG 12-69 06:29

4th

4th 4th



20-35 27-35

27-38

	BYU	KAN
Score	27	38
FIRST DOWNS	23	23
RUSHES-YARDS (NET)	22-9	37-221
PASSING-YARDS (NET)	357	130
Passes Att-Comp-Int	51-30-2	19-14-0
TOTAL OFFENSE PLAYS-YARDS	73-366	56-351
Fumble Returns-Yards	0-0	1-22
Punt Returns-Yards	0-0	1-13
Kickoff Returns-Yards	1-25	3-47
Interception Returns-Yards	0-0	2-54
Punts (Number-Avg)	1-35.0	1-42.0
Fumbles-Lost	2-1	0-0
Penalties-Yards	3-30	7-70
Possession Time	30:05	29:55
Third-Down Conversions	6-14	4-8
Fourth-Down Conversions	2-4	0-1
Red-Zone Scores-Chances	5-5	4-4

Kansas

010									Kansas						
Rushii		No.	Gain	Loss	Net	TD	Lg	Avg	Rushing N	No.	Gain	Loss	Net	TD Lg	Avg
Martin,		11	30	2	28	0	7	2.5		17	93	2	91	0 21	5.4
Smith,		4	10	0	10	0	6	2.5	Hishaw, Daniel	8	62	2	60	0 24	7.5
Marion	,Keelan	1	6	0	6	1	6	6	Daniels, Jalon	9	66	12	54	0 17	6
<u>Passin</u>		C-A-I			TD	Long		Sack	Passing	C-A-I			D_	Long	Sack
Slovis,	Kedon	30-51-	2	357	2	50)	3	Daniels, Jalon	14-19-0)	130	3	24	1
Receiv	_	N	0.	Yards	TD		ng	Tgt	Receiving		No.	Yards	TD	Long	<u>Tgt</u>
	r,Darius		8	84	1		22	11	Arnold, Lawrence		4	34	0	17	5
Rex,Isa	aac s,Chase		/	76 89	0		16 50	13 10	Neal, Devin		3	14 27	0	11 24	3
Hill,Kea			3	34	0		15	7	Casey,Jared Skinner,Quentin		2	22	0	21	3 2 3
i illi,ixcc	ai iu		3	31	U		13	,	Skiriici, Queriuri		2	22	U	21	3
<u>Puntir</u>	ng	No.	Yds	Avg	Lon	g]	In20	TB	<u>Punting</u>	No.	Yds	Avg	Lon	ig In2	0 TB
Rehkov	v,Ryan	1	35	35	3	5	0	0	Greaves, Damon	2	84	42	2	13	1 0
Punt F	Returns		No.	Y	ards	TD	L	<u>Long</u>	Punt Returns		No.	Ya	rds	TD	Long
									Locklin,Torry		1		13	0	13
	eturns		No.	Y	ards	TD	L	Long	Kick Returns		No.	Ya	rds	TD	Long
Marion	,Keelan		1		25	0		25	Wilson,Trevor		3		47	0	19
Tackle			UA-A		otal	Sac	cks	TFL	Tackles	U	A-A	Tot	al	Sacks	TFL
Bywate				-1	10		1	1.5	Booker, Austin		6-1		7	1.5	2.5
	nachanh,AJ			-2	7		0	1.5	Burroughs, O.J.		5-1		6	0	0.5
Wall, Ta	inner		3	-3	6		0	0	Logan Jr.,Kenny		3-1		4	0	0
Qtr	Time	Scoring Play												V.	·H
1st	10:38	KAN - Bryant,Co	bee 22 y	d TD FUN	4B RET	URN (P	PAT Kic	k by k	(eller,Seth GOOD)					0	-7
1st	05:48	BYU - Lassiter, Da	arius 7 y	d TD PAS	S from	Slovis,	Kedon	(PAT	Kick by Ferrin, Will GOOD) 10-75 04:50					7	-7
1st	01:33	KAN - Kardell, Tre	evor 15	d TD PAS	SS from	Daniel	ls,Jalor	n (PAT	Kick by Keller, Seth GOOD) 8-86 04:10					7-	14
2nd	11:00								by Ferrin, Will GOOD) 13-75 05:25					14	-14
2nd	00:13	BYU - Ferrin, Will				•	,		,					17	-14
3rd	14:38	KAN - 30 yd TD				v Kellei	r.Seth	GOOD	0)						-21
3rd	10:55	BYU - Ferrin, Will				,	,		,						-21
3rd	04:53					aniels.1	alon (F	PAT Ki	ck by Keller,Seth GOOD) 10-75 06:05						-28
4th	13:36								(ick by Kaller Seth COOD) 7-64 03:38						35

KAN - Grimm,Luke 13 yd TD PASS from Daniels,Jalon (PAT Kick by Keller,Seth GOOD) 7-64 03:38 BYU - Marion,Keelan 6 yd TD RUSH (PAT Kick by Ferrin,Will GOOD) 12-75 05:34

Cincinnati

Passing Jones,Emory

Rushing
Jones,Emory
Kiner,Corey
Montgomery,Myles

Receiving Henderson,Xzavier Smith,Braden Metayer,Chamon Kiner,Corey

Punting Fletcher, Mason

Punt Returns Smith,Braden

Kick Returns

Tackles
Pace,Deshawn
Dingle,Jack
Threats,Bryon



		CIN	BYU				
Score		27	35				
FIRST DOWNS		26	17				
RUSHES-YARDS (NET)		47-242	28-70				
PASSING-YARDS (NET)		256	225				
Passes Att-Comp-Int		37-23-1	25-14-0				
TOTAL OFFENSE PLAYS-YARDS		84-498	53-295				
Fumble Returns-Yards		0-0	1-0				
Punt Returns-Yards		2-2	11				
Kickoff Returns-Yards Interception Returns-Yards		0-0 0-0	2-18 1-42				
Punts (Number-Avg)		0-0 3-41.7	3-51.0				
Fumbles-Lost		3-41./ 1-1	2-0				
Penalties-Yards		7-63	4-25				
Possession Time		35:01	24:59				
Third-Down Conversions		9-18	4-11				
Fourth-Down Conversions		1-3	0-0				
Red-Zone Scores-Chances		2-2	1-2				
	BYU						
No. Gain Loss Net TD Lg Avg	Rushing	No.	Gain	Loss	Net	TD L	g Avg
14 104 10 94 0 20 6.7	Martin,LJ	16	73	7	66		9 4.1
19 78 1 77 0 12 4.1	Davis, Miles	4	18	1	17		11 4.3
12 61 0 61 0 11 5.1	Slovis,Kedon	2	4	0	4	0	3 2
C-A-I Yds TD Long Sack	Passing	С	-A-I	Yds	TD	Long	Sack
C-A-I Yds TD Long Sack 23-37-1 256 3 31 1	Slovis,Kedon	13	-24-0	223	2	59	0
		13					
23-37-1 256 3 31 1	Slovis,Kedon Martin,LJ	13	-24-0 -1-0	223 2	2 0	59 2	0
23-37-1 256 3 31 1 No. Yards TD Long Tgt	Slovis,Kedon Martin,LJ Receiving	13	-24-0 -1-0 No.	223 2 Yards	2 0 TD	59 2 Lo r	0 0 ng Tgt
23-37-1 256 3 31 1 No. Yards TD Long Tgt 7 74 0 23 9 4 72 1 31 6	Slovis,Kedon Martin,LJ Receiving Roberts,Chase	13	-24-0 -1-0	223 2	2 0	59 2 Lo i	0 0 ng Tgt
No. Yards TD Long Tgt 7 74 0 23 9 4 72 1 31 6 3 59 2 27 4	Slovis,Kedon Martin,LJ Receiving Roberts,Chase Hill,Keanu Lassiter,Darius	13	-24-0 -1-0 No. 6 3 1	223 2 Yards 131 41 22	2 0 TD 1 0 1	59 2 Lo i	0 0 ng Tgt 59 9 23 8 22 2
23-37-1 256 3 31 1 No. Yards TD Long Tgt 7 74 0 23 9 4 72 1 31 6	Slovis,Kedon Martin,LJ Receiving Roberts,Chase Hill,Keanu	13	-24-0 -1-0 No. 6 3	223 2 Yards 131 41	2 0 TD 1 0	59 2 Lo i	0 0 ng Tgt
No. Yards TD Long Tgt 7 74 0 23 9 4 72 1 31 6 3 59 2 27 4 3 12 0 5 4	Receiving Roberts, Chase Hill, Keanu Lassiter, Darius Rex, Isaac	13	-24-0 -1-0 No. 6 3 1	223 2 Yards 131 41 22 14	2 0 TD 1 0 1	59 2 Lor	0 0 ng Tgt 59 9 23 8 22 2 14 4
No. Yards TD Long Tgt 7 74 0 23 9 4 72 1 31 6 3 59 2 27 4	Slovis,Kedon Martin,LJ Receiving Roberts,Chase Hill,Keanu Lassiter,Darius	13	-24-0 -1-0 No. 6 3 1	223 2 Yards 131 41 22	2 0 TD 1 0 1 0	59 2 Lor	0 0 ng Tgt 59 9 23 8 22 2
No. Yards TD Long Tgt	Slovis,Kedon Martin,LJ Receiving Roberts,Chase Hill,Keanu Lassiter,Darius Rex,Isaac Punting Rehkow,Ryan	13	-24-0 -1-0 No. 6 3 1 1 0. Yds 6 306	223 2 Yards 131 41 22 14 Avg 51	2 0 TD 1 0 1 0	59 2 Lo i	0 0 ng Tgt 59 9 23 8 22 2 14 4 n20 TB 3 2
No. Yards TD Long Tqt	Receiving Roberts,Chase Hill,Keanu Lassiter,Darius Rex,Isaac Punting Rehkow,Ryan Punt Returns	13	-24-0 -1-0 No. 6 3 1 1 0. Yds 6 306 No.	223 2 Yards 131 41 22 14 Avg 51	2 0 TD 1 0 1 0 Lon	59 2 Loi 19 166 TD	0 0 ng Tgt 59 9 23 8 22 2 14 4 n20 TB 3 2 Long
No. Yards TD Long Tgt	Slovis,Kedon Martin,LJ Receiving Roberts,Chase Hill,Keanu Lassiter,Darius Rex,Isaac Punting Rehkow,Ryan	13	-24-0 -1-0 No. 6 3 1 1 0. Yds 6 306	223 2 Yards 131 41 22 14 Avg 51	2 0 TD 1 0 1 0	59 2 Lo i	0 0 ng Tgt 59 9 23 8 22 2 14 4 n20 TB 3 2
No. Yards TD Long Tqt	Receiving Roberts,Chase Hill,Keanu Lassiter,Darius Rex,Isaac Punting Rehkow,Ryan Punt Returns	13	-24-0 -1-0 No. 6 3 1 1 0. Yds 6 306 No.	223 2 Yards 131 41 22 14 Avg 51	2 0 TD 1 0 1 0 Lon	59 2 Loi 19 166 TD	0 0 ng Tgt 59 9 23 8 22 2 14 4 n20 TB 3 2 Long
No. Yards TD Long Tqt	Receiving Roberts, Chase Hill, Keanu Lassiter, Darius Rex, Isaac Punting Rehkow, Ryan Punt Returns Nyberg, Hobbs Kick Returns Marion, Keelan	13	-24-0 -1-0 No. 6 3 1 1 0. Yds 6 306 No. 1 No. 1	223 2 Yards 131 41 22 14 Avg 51	2 0 TD 1 0 1 0 Lon 6 (ards -1	59 2 Lor 66 TD 0 TD	0 0 0 ng Tgt 59 9 23 8 22 2 14 4 n20 TB 3 2 Long 0 18
No. Yards TD Long Tqt	Receiving Roberts, Chase Hill, Keanu Lassiter, Darius Rex, Isaac Punting Rehkow, Ryan Punt Returns Nyberg, Hobbs Kick Returns	13	-24-0 -1-0 No. 6 3 1 1 o. Yds 6 306 No. 1 No.	223 2 Yards 131 41 22 14 Avg 51	2 0 TD 1 0 1 0 Lon 6 (ards -1	59 2 Lor 196 TD 0	0 0 0 7 7 7 7 8 9 23 8 22 2 14 4 7 7 8 7 7 8 7 9 7 9 7 9 7 1 7 1 7 1 7 1 7 1 7 1 7 1
No. Yards TD Long Tqt	Receiving Roberts, Chase Hill, Keanu Lassiter, Darius Rex, Isaac Punting Rehkow, Ryan Punt Returns Nyberg, Hobbs Kick Returns Roberts, Chase	13	-24-0 -1-0 No. 6 3 1 1 0. Yds 6 306 No. 1 No. 1	223 2 Yards 131 41 22 14 Avg 51	2 0 TD 1 0 1 0 Lon 6 (ards -1 (ards 1 8	59 2 Lor 66 TD 0 TD 0	0 0 0 159 9 23 8 22 2 14 4 120 TB 3 2 100 Long 18 0
No. Yards TD Long Tqt	Receiving Roberts, Chase Hill, Keanu Lassiter, Darius Rex, Isaac Punting Rehkow, Ryan Punt Returns Nyberg, Hobbs Kick Returns Marion, Keelan Roberts, Chase Tackles	13	-24-0 -1-0 No. 6 3 1 1 o. Yds 6 306 No. 1 No. 1 UA-A	223 2 Yards 131 41 22 14 Avg 51	2 0 TD 1 0 1 0 Lon 6 (ards -1 (ards 0	59 2 Lor 66 TD 0 TD	0 0 0 159 9 23 8 22 2 14 4 1020 TB 3 2 1090 1090 1090 1090 1090 1090 1090 1090
No. Yards TD Long Tgt	Receiving Roberts, Chase Hill, Keanu Lassiter, Darius Rex, Isaac Punting Rehkow, Ryan Punt Returns Nyberg, Hobbs Kick Returns Marion, Keelan Roberts, Chase Tackles Tooley, Max	13	-24-0 -1-0 No. 6 3 1 1 o. Yds 6 306 No. 1 No. 1 UA-A	223 2 Yards 131 41 22 14 Avg 51	2 0 TD 1 0 1 0 Lon 6 (ards -1 (ards 1 8	59 2 Lor 66 TD 0 TD 0	0 0 0 10 159 9 23 8 22 2 14 4 18 3 2 10 18 0 18 0
No. Yards TD Long Tqt 7	Receiving Roberts, Chase Hill, Keanu Lassiter, Darius Rex, Isaac Punting Rehkow, Ryan Punt Returns Nyberg, Hobbs Kick Returns Marion, Keelan Roberts, Chase Tackles	13	-24-0 -1-0 No. 6 3 1 1 o. Yds 6 306 No. 1 No. 1 UA-A	223 2 Yards 131 41 22 14 Avg 51 Y	2 0 TD 1 0 1 0 Lon 6 (ards -1 18 0	59 2 Lor 66 TD 0 TD 0	0 0 0 10 159 9 23 8 22 2 14 4 18 3 2 2 14 14 16 16 17 18 0 18 0 18 0

Qtr	Time	Scoring Play	V-H
1st	08:28	BYU - Robinson,Jakob 42 yd TD INT RETURN (PAT Kick by Ferrin,Will GOOD)	0-7
2nd	10:59	CIN - Metayer, Chamon 27 yd TD PASS from Jones, Emory (PAT Kick by Brown, Carter GOOD) 17-90 06:49	7-7
2nd	00:44	CIN - Brown,Carter 33 yd FG 9-42 02:49	10-7
2nd	00:06	BYU - Lassiter, Darius 22 yd TD PASS from Slovis, Kedon (PAT Kick by Ferrin, Will GOOD) 3-82 00:30	10-14
3rd	11:38	BYU - Martin,LJ 29 yd TD RUSH (PAT Kick by Ferrin,Will GOOD) 5-73 02:02	10-21
3rd	05:24	CIN - Brown,Carter 22 yd FG 14-71 06:14	13-21
3rd	02:53	BYU - Roberts,Chase 59 yd TD PASS from Slovis,Kedon (PAT Kick by Ferrin,Will GOOD) 4-75 02:31	13-28
3rd	00:59	CIN - Metayer,Chamon 23 yd TD PASS from Jones,Emory (PAT Kick by Brown,Carter GOOD) 5-75 01:54	20-28
4th	12:41	BYU - Martin,LJ 1 yd TD RUSH (PAT Kick by Ferrin,Will GOOD) 5-15 02:19	20-35
4th	00:26	CIN - Smith, Braden 31 yd TD PASS from Jones, Emory (PAT Kick by Brown, Carter GOOD) 8-80 01:10	27-35



	BYU	TCU
Score	11	44
FIRST DOWNS	15	30
RUSHES-YARDS (NET)	32-91	27-137
PASSING-YARDS (NET)	152	447
Passes Att-Comp-Int	34-15-1	59-38-2
TOTAL OFFENSE PLAYS-YARDS	66-243	86-584
Fumble Returns-Yards	0-0	1-0
Punt Returns-Yards	1-0	1-2
Kickoff Returns-Yards	4-91	3-50
Interception Returns-Yards	2-17	1-35
Punts (Number-Avg)	7-44.7	7-44.0
Fumbles-Lost	1-1	1-0
Penalties-Yards	5-50	7-59
Possession Time	29:22	30:38
Third-Down Conversions	2-14	12-19
Fourth-Down Conversions	1-3	0-1
Red-Zone Scores-Chances	2-3	4-5

	Red-Z	one Scores-Chances				2-3	4-5			
BYU Rushing Martin,LJ Davis,Miles Lassiter,Darius	No. Gair 14 58 10 47 1	3 2 56 7 0 47	TD Lg 0 19 0 11 0 5	Avg 4 4.7 5	TCU Rushing Bailey,Emani Cook,Cam Hoover,Josh	No. 13 4	Gain 62 27 26	1 0	61 0 27 0 26 0	Lg Avg 25 4.7 16 6.8 26 26
Passing Slovis,Kedon	C-A-I 15-34-1	Yds TD 152 0		Sack 3	Passing Hoover,Josh Tisdale,Grant	C-/ 37-5 1-1	\-I 8-2	Yds TD 439 4 8 0	Lon	
Receiving Martin,LJ Roberts,Chase Kingston,Parker Epps,Kody	No. 4 3 2 2	Yards TD 19 0 63 0 49 0 14 0	Long 13 39 42 7	Tgt 5 6 5 4	Receiving Robinson,Jaylon Richardson,JP Williams,Savion Wiley,Jared		No. 7 6 6 4	Yards 68 104 77 20	TD L 0 1 1 1	13 7 42 8 16 11 7 5
Punting Rehkow,Ryan	No. Yds 7 313	Avg Lon 44.7 6		TB	Punting Sandy,Jordy	No. 1	Yds 44	Avg l 44	_ong 44	In20 TB 0 0
Punt Returns Kingston,Parker	No.	1 0	0	ong 0	Punt Returns Richardson,JP		No. 1	Yard	2 0	Long 2
Kick Returns Marion,Keelan Nyberg,Hobbs	No. 3 1	Yards 3 76 15	TD L 0 0	ong 40 15	Kick Returns Everhart,Major		No. 3	Yard	<u>ls TD</u>	Long 19
Tackles Slade,Ethan Rex,Preston Tooley,Max	7-1 5-3 3-3	Total 8 8 6	Sacks 0 0 0 0	TFL 0 0 0	Tackles Banks Jr.,Shad Obiazor,Namdi Perry,Mark		6-1 3-3 4-0	Total 7 6 4	Sa	cks TFL 0 1 1 1 0 0

Qtr	Time	Scoring Play	V-H
1st	13:40	TCU - Bradford,Millard 35 yd TD INT RETURN (PAT Kick by Kell,Griffin GOOD)	0-7
1st	10:09	TCU - Richardson, JP 42 yd TD PASS from Hoover, Josh (PAT Kick by Kell, Griffin GOOD) 7-68 01:57	0-14
2nd	13:15	TCU - Kell,Griffin 40 yd FG 6-21 01:45	0-17
2nd	08:09	TCU - Wiley, Jared 7 yd TD PASS from Hoover, Josh (PAT Kick by Kell, Griffin GOOD) 5-42 01:49	0-24
2nd	03:15	BYU - Marion, Keelan 3 yd TD RUSH (PAT Pass by Roberts, Chase GOOD) 10-84 04:47	8-24
2nd	00:40	TCU - Williams, Savion 7 yd TD PASS from Hoover, Josh (PAT Kick by Kell, Griffin GOOD) 9-81 02:29	8-31
3rd	12:55	TCU - Thompson, Warren 14 yd TD PASS from Hoover, Josh (PAT Kick by Kell, Griffin GOOD) 8-82 01:59	8-38
3rd	10:29	BYU - Ferrin, Will 46 yd FG 6-30 02:19	11-38
3rd	06:43	TCU - Kell,Griffin 35 yd FG 12-67 03:40	11-41
4th	06:18	TCU - Kell Griffin 47 vd FG 6-34 02:26	11-44



	TTU	BYU
Score	14	27
FIRST DOWNS	19	12
RUSHES-YARDS (NET)	43-153	30-150
PASSING-YARDS (NET)	236	127
Passes Att-Comp-Int	37-19-3	27-15-0
TOTAL OFFENSE PLAYS-YARDS	80-389	57-277
Fumble Returns-Yards	0-0	2-0
Punt Returns-Yards	4-83	13
Kickoff Returns-Yards	2-53	1-6
Interception Returns-Yards	0-0	3-92
Punts (Number-Avg)	4-48.0	4-45.5
Fumbles-Lost	3-2	0-0
Penalties-Yards	9-80	4-24
Possession Time	30:55	29:05
Third-Down Conversions	9-18	4-14
Fourth-Down Conversions	3-5	0-0
Red-Zone Scores-Chances	1-2	3-3

Rushin Brooks,	Tahj Cam'Ron	No. 31 5 5	Gain 117 38 10	12 0 3	Net 105 38 7	1 0 0	Lg 18 20 6	3.4 7.6 1.4		Rushing Martin,LJ Robbins,Aidan Smith,Deion	No. 10 16 1	Gain 93 57 9	0 8 0	93 49 9	TD L 0 5 0 1	5 9.3
Passin Strong,		C-A-I 19-37-3		'ds T 1 236) 1	Long 72		Sack 0		Passing Slovis,Kedon	C-A- 1		Yds 127	FD 2	Long 32	Sack 1
Receive White, X McCray, Bradley, Brooks,	(avier ,Drae ,Jerand		3 3 3 3 3	98 22 21 15	1 0 0 0	Lo	72 13 9	Tgt 5 3 5 5		Receiving Lassiter,Darius Rex,Isaac Epps,Kody Roberts,Chase	N	10. 4 4 3 2	Yards 47 41 26 9	1 0 0 1	Lon 3 2 1	2 <u>10</u> 7 5
Puntin McNam	g ara,Austin	No.	. Yds	Avg 48	Lor !	1g 57	In20			Punting Rehkow,Ryan	No.	Yds 364	Avg 45.5	Long 70		20 TB 3 0
Punt R Price,M	eturns yles		No. 4	Ya	rds 83	TD		Long 35		Punt Returns Kingston,Parker		No.	Y	ards -3	TD	Long
Kick Re McCray			No.	Ya	rds 53	TD		Long 33		Kick Returns Marion, Keelan		No.	Ya	ards 6	TD	Long 6
Tackle Roberts Ramirez	s s,Ben	Dadrion	_	A-A 5-5 3-4 3-2	Total 10 7 5	Sa	0 0 0	TFL 0 0 0		Tackles Wakley,Crew Robinson,Jakob Batty,Tyler	l	UA-A 5-6 8-2 6-3		ŭ	Sack	
Qtr	Time	Scoring Play													,	V-H
1st 1st 2nd 2nd 2nd 3rd 4th	11:34 02:10 09:19 06:11 00:59 01:19 08:41	BYU - Heckard,Ed TTU - White,Xavie	die 0 yd r 72 yd T ius 4 yd 35 yd FG I1 yd FG	TD FUMI TD PASS TD PASS 6-22 01: 6-20 02:	RETU from S from S :34 :50	IRN (P strong, Slovis,	AT Kio Jake (Kedon	ck by F (PAT K I (PAT	errin,Wi ick by G Kick by	arcia,Gino GOOD) 4-66 01:13 Ferrin,Will GOOD) 7-81 03:03						0-7)-14 7-14 7-21 7-24 7-27



2023-24 BYU Football Game Results All games

Page 1/1 **as of Oct 23, 2023**

Team Results

	Date	Opponent		Score	Overall	Conf	Time	Attend
	09/02/2023	Sam Houston	W	14-0	1-0	0-0	3:20	59006
	09/09/2023	Southern Utah	W	41-16	2-0	0-0	3:13	60834
	09/16/2023	at Arkansas	W	38-31	3-0	0-0	3:40	74821
*	09/23/2023	at Kansas	L	27-38	3-1	0-1	3:14	47233
*	09/29/2023	Cincinnati	W	35-27	4-1	1-1	3:26	63834
*	10/14/2023	at TCU	L	11-44	4-2	1-2	3:28	44599
*	10/21/2023	Texas Tech	W	27-14	5-2	2-2	3:29	63523



2023-24 BYU Football Overall Team Statistics All games

Team Statistics

	вуи	OPP
Scoring	193	170
Points per game	27.6	24.3
Points Off Turnovers	55	31
First Downs	114	145
Rushing	31	56
Passing	71	83
Penalty	12	6
Rushing Yardage	555	1052
Yards gained rushing	730	1144
Yards lost rushing	175	92
Rushing attempts	200	244
Average per rush	2.8	4.3
Average per game	79.3	150.3
TDs Rushing	10	4
Passing Yardage	1558	1725
Comp-Att-Int	130-228-4	153-253-11
Average per pass	6.8	6.8
Average per catch	12.0	11.3
Average per game	222.6	246.4
TDs Passing	13	13
Total offense	2113	2777
Total plays	428	497
Average per play	4.9	5.6
Average per game	301.9	396.7
Kick returns: #-Yards	14-304	11-224
Punt returns: #-Yards	11-29	19-208
Int returns: #-Yards	11-175	4-89
Kick return average	21.7	20.4
Punt return average	2.6	10.9
Int return average	15.9	22.3
Fumbles-Lost	7-3	9-5
Penalties-Yards	34-265	56-487
Average per game	37.9	69.6
Punts-Yards	43-2110	32-1314
Average per punt	49.1	41.1
Net punt average	43.2	39.6
Kickoffs-Yards	38-2433	35-2176
Average per kick	64.0	62.2
Net kick average	40.1	38.0
Time of possession / game	28:22	31:38
3rd-down conversion	28/93	46/106
3rd-down pct	30%	43%
4rd-down conversion	6/12	5/13



2023-24 BYU Football Overall Team Statistics All games

Page 2/2 **as of Oct 23, 2023**

	BYU	OPP
4rd-down pct	50%	38%
Sacks by-Yards	7-59	10-74
Misc Yards	0	0
Touchdowns scored	25	21
Field goals - attempts	6-8	8-10
On-Side kicks	0-0	0-1
Red-zone scores	(21-23) 91%	(16-20) 80%
Red-zone touchdowns	(16-23) 70%	(10-20) 50%
PAT-attempts	(23-24) 96%	(20-21) 95%
2-point conversion-attempts	(1-1) 100%	(0-0) 0%
Attendance	247197	166653
Games / Avg per game	4/61799	3/55551
Neutral site games	-	0/0

Score by Periods

Team	1st	2nd	3rd	4th	ОТ	ТОТ
BYU	55	63	40	35	0	193
Opponents	45	44	48	33	0	170



2023-24 BYU Football Combined Team Statistics All games

Team Results

	Date	Opponent		Score	Att.
	09/02/2023	Sam Houston	w	14-0	59006
	09/09/2023	Southern Utah	w	41-16	60834
	09/16/2023	at Arkansas	w	38-31	74821
*	09/23/2023	at Kansas	L	27-38	47233
*	09/29/2023	Cincinnati	w	35-27	63834
*	10/14/2023	at TCU	L	11-44	44599
*	10/21/2023	Texas Tech	w	27-14	63523

Rushing

Rusiiiig									
Player	gp	att	gain	loss	net	avg	td	lg	avg/g
LJ Martin	7	96	465	27	438	4.6	4	55	62.6
Aidan Robbins	3	26	86	8	78	3.0	0	13	26.0
Miles Davis	2	14	65	1	64	4.6	0	11	32.0
Deion Smith	6	19	50	11	39	2.1	1	9	6.5
Keelan Marion	7	4	13	0	13	3.3	2	6	1.9
Darius Lassiter	7	1	5	0	5	5.0	0	5	0.7
Kody Epps	3	1	2	0	2	2.0	0	2	0.7
Chase Roberts	7	1	1	0	1	1.0	0	1	0.1
Enoch Nawahine	7	1	1	0	1	1.0	0	1	0.1
Parker Kingston	7	5	9	12	-3	-0.6	0	4	-0.4
Ryan Rehkow	7	1	0	5	-5	-5.0	0	0	-0.7
Cade Fennegan	1	2	0	5	-5	-2.5	0	0	-5.0
Kedon Slovis	7	24	33	82	-49	-2.0	3	8	-7.0
Team	7	5	0	24	-24	-4.8	0	0	-3.4
Total	7	200	730	175	555	2.8	10	55	79.3
Opponents	7	244	1144	92	1052	4.3	4	55	150.3

Passing

Player	gp	effic	comp-att-int	pct	yds	td	lg	avg/g
Kedon Slovis	7	127.1	128-226-4	56.6	1519	12	65	217.0
Parker Kingston	7	740.8	1-1-0	100.0	37	1	37	5.3
LJ Martin	7	116.8	1-1-0	100.0	2	0	2	0.3
Total	7	129.7	130-228-4	57.0	1558	13	65	222.6
Opponents	7	126.0	153-253-11	60.5	1725	13	72	246.4

Receiving

Player	gp	no.	yds	avg	td	lg	avg/g
Chase Roberts	7	29	430	14.8	4	59	61.4
Isaac Rex	7	23	316	13.7	1	65	45.1
Darius Lassiter	7	23	272	11.8	4	42	38.9
Keanu Hill	5	10	118	11.8	1	25	23.6
LJ Martin	7	10	44	4.4	1	13	6.3
Parker Kingston	7	8	127	15.9	1	42	18.1
Keelan Marion	7	7	112	16.0	0	37	16.0
Mason Fakahua	7	6	27	4.5	0	11	3.9
Kody Epps	3	5	40	8.0	0	12	13.3
Deion Smith	6	5	62	12.4	1	37	10.3
Talmage Gunther	6	1	3	3.0	0	3	0.5
Kedon Slovis	7	1	2	2.0	0	2	0.3
Aidan Robbins	3	1	1	1.0	0	1	0.3
Mata'ava Ta'ase	7	1	4	4.0	0	4	0.6
Total	7	130	1558	12.0	13	65	222.6
Opponents	7	153	1725	11.3	13	72	246.4

Game Records

Record	Overall	Home	Away	Neutral
ALL GAMES	5-2	4-0	1-2	0-0
CONFERENCE	2-2	2-0	0-2	0-0
NON-CONFERENCE	3-0	2-0	1-0	0-0

Team Statistics

	BYU	OPP
First Downs	114	145
Rushing	31	56
Passing	71	83
Penalty	12	6
Rushing Yardage	555	1052
Rushing attempts	200	244
Average per rush	2.8	4.3
Average per game	79.3	150.3
TDs Rushing	10	4
Passing Yardage	1558	1725
Comp-Att-Int	130-228-4	153-253-11
Average per pass	6.8	6.8
Average per catch	12.0	11.3
Average per game	222.6	246.4
TDs Passing	13	13
Total offense	2113	2777
Average per play	4.9	5.6
Average per game	301.9	396.7
Kick returns: #-Yards	14-304	11-224
Punt returns: #-Yards	11-29	19-208
Int returns: #-Yards	11-175	4-89
Fumbles-Lost	7-3	9-5
Penalties-Yards	34-265	56-487
Punts-Avg	43-49.1	32-41.1
Time of possession / game	28:22	31:38
3rd-down conversion	28/93	46/106
4rd-down conversion	6/12	5/13
PAT-attempts	(23-24) 96%	(20-21) 95%
2-point conversion-attempts	(1-1) 100%	(0-0) 0%

Interceptions

Player	no.	yds	avg	td	lg
Jakob Robinson	4	74	18.5	1	42
Eddie Heckard	3	55	18.3	0	38
Max Tooley	1	24	24.0	0	24
Kamden Garrett	1	0	0.0	0	0
Ethan Slade	1	22	22.0	0	22
Siale Esera	1	0	0.0	0	0
Total	11	175	15.9	1	42
Opponents	4	89	22.3	2	35





2023-24 BYU Football Combined Team Statistics All games

Page 2/3 as of Oct 23, 2023

Field Goals									
Player	fg	pct.	01-19	20-29	30-39	40-49	50-99	lg	blk
Will Ferrin	6-8	75.0	0-0	0-0	3-3	3-4	0-1	46	0
Opponents	8-10	80.0	0-0	4-4	2-2	2-4	0-0	47	0

c	-		₽:.	-	-
3	u	u	11	ш	u

				PAT					
Player	td	fg	kick	rush	rcv	pass	dxp	saf	pts
Will Ferrin	-	6-8	23-24	-	-	-	-	-	41
LJ Martin	5	-	-	-	-	-	-	-	30
Chase Roberts	4	-	-	-	1	-	-	-	26
Darius Lassiter	4	-	-	-	-	-	-	-	24
Kedon Slovis	3	-	-	-	-	1	-	-	18
Deion Smith	2	-	-	-	-	-	-	-	12
Keelan Marion	2	-	-	-	-	-	-	-	12
Keanu Hill	1	-	-	-	-	-	-	-	6
Isaac Rex	1	-	-	-	-	-	-	-	6
Eddie Heckard	1	-	-	-	-	-	-	-	6
Jakob Robinson	1	-	-	-	-	-	-	-	6
Parker Kingston	1	-	-	-	-	-	-	-	6
Total	25	6-8	23-24	0	1	1	0	0	193
Opponents	21	8-10	20-21	0	0	0	0	0	170

Score by Periods	
------------------	--

Team	1st	2nd	3rd	4th	ОТ	TOT
BYU	55	63	40	35	0	193
Opponents	45	44	48	33	0	170

u	nti	ng

Player	no.	yds	avg	lg	tb	fc	i20	50+	blk
Ryan Rehkow	43	2110	49.1	70	3	6	15	21	0
Total	43	2110	49.1	70	3	6	15	21	0
Opponents	32	1314	41.1	60	1	11	11	5	1

Punt Returns

	Player	no.	yds	avg	td	lg
1	Hobbs Nyberg	9	32	3.6	0	14
ı	Parker Kingston	2	-3	-1.5	0	0
1	Total	11	29	2.6	0	14
1	Opponents	19	208	10.9	1	88

Kick Returns

Player	no.	yds	avg	td	lg
Keelan Marion	6	125	20.8	0	40
Parker Kingston	6	164	27.3	0	46
Hobbs Nyberg	1	15	15.0	0	15
Chase Roberts	1	0	0.0	0	0
Total	14	304	21.7	0	46
Opponents	11	224	20.4	0	33

All Purpose

All Purpose	_							
Player	g	rush	rcv	pr	kr	ir	total	avg/g
LJ Martin	7	438	44	0	0	0	482	68.9
Chase Roberts	7	1	430	0	0	0	431	61.6
Isaac Rex	7	0	316	0	0	0	316	45.1
Parker Kingston	7	-3	127	-3	164	0	285	40.7
Darius Lassiter	7	5	272	0	0	0	277	39.6
Keelan Marion	7	13	112	0	125	0	250	35.7
Keanu Hill	5	0	118	0	0	0	118	23.6
Deion Smith	6	39	62	0	0	0	101	16.8
Aidan Robbins	3	78	1	0	0	0	79	26.3
Jakob Robinson	7	0	0	0	0	74	74	10.6
Miles Davis	2	64	0	0	0	0	64	32.0
Eddie Heckard	7	0	0	0	0	55	55	7.9
Hobbs Nyberg	7	0	0	32	15	0	47	6.7
Kody Epps	3	2	40	0	0	0	42	14.0
Mason Fakahua	7	0	27	0	0	0	27	3.9
Max Tooley	7	0	0	0	0	24	24	3.4
Ethan Slade	7	0	0	0	0	22	22	3.1
Mata'ava Ta'ase	7	0	4	0	0	0	4	0.6
Talmage Gunther	6	0	3	0	0	0	3	0.5
Enoch Nawahine	7	1	0	0	0	0	1	0.1
Ryan Rehkow	7	-5	0	0	0	0	-5	-0.7
Cade Fennegan	1	-5	0	0	0	0	-5	-5.0
Kedon Slovis	7	-49	2	0	0	0	-47	-6.7
Total	7	555	1558	29	304	175	2621	374.4
Opponents	7	1052	1725	208	224	89	3298	471.1

Total Offense

Player	g	plays	rush	pass	total	avg/g
Kedon Slovis	7	250	-49	1519	1470	210.0
LJ Martin	7	97	438	2	440	62.9
Aidan Robbins	3	26	78	0	78	26.0
Miles Davis	2	14	64	0	64	32.0
Deion Smith	6	19	39	0	39	6.5
Parker Kingston	7	6	-3	37	34	4.9
Keelan Marion	7	4	13	0	13	1.9
Darius Lassiter	7	1	5	0	5	0.7
Kody Epps	3	1	2	0	2	0.7
Chase Roberts	7	1	1	0	1	0.1
Enoch Nawahine	7	1	1	0	1	0.1
Ryan Rehkow	7	1	-5	0	-5	-0.7
Cade Fennegan	1	2	-5	0	-5	-5.0
Total	7	428	555	1558	2113	301.9
Opponents	7	497	1052	1725	2777	396.7





2023-24 BYU Football Combined Team Statistics All games

Page 3/3 **as of Oct 23, 2023**

Team Defense

			Tackles			Sacks Pass defense			Fumbles		blkd			
##	Player	gp	ua	а	tot	tfl/yds	no-yds	int-yds	brup	qbh	fr-yds	ff	kick	saf
31	Max Tooley	7	27	23	50	2-10	1-7	1-24	1					
10	AJ Vongphachanh	7	19	27	46	3.5-6				5				
0	Jakob Robinson	7	24	17	41			4-74	3					
26	Ethan Slade	7	22	16	38	1-1		1-22	3					
92	Tyler Batty	7	21	16	37	5.5-33	3.5-32			4	1-0	2		
2	Ben Bywater	4	15	17	32	3-18	1-12		1	2				
5	Eddie Heckard	7	13	10	23	2.5-7	1-4	3-55	4		1-0	1		
13	Isaiah Bagnah	7	10	12	22				1	1				
28	Tanner Wall	5	8	14	22									
38	Crew Wakley	7	13	7	20	0.5-1			2	1				
7	Kamden Garrett	6	12	6	18	1-2		1-0	2					
11	Harrison Taggart	7	9	8	17					1			1	
93	Blake Mangelson	7	6	8	14	1.5-6	0.5-4		1	1				-
27	Preston Rex	4	8	3	11					1				
33	Raider Damuni	6	6	4	10									
91	Jackson Cravens	7	1	8	9	1-1			3					
95	Caden Haws	7	2	7	9	1.5-1								
20	Jacob Boren	7	8		8									
32	Marcus McKenzie	6	7		7						1-0			
94	John Nelson	7	2	4	6	0.5-1			2	2				
62	Atunaisa Mahe	6		5	5	0.5-0			1	2				
4	Caleb Christensen	5	5		5	1-1								
54	Siale Esera	2	4	1	5			1-0						
12	Malik Moore	5	1	2	3				1					
41	Sione Moa	5	3		3									
99	Joshua Singh	3	3		3	1-2								
19	Mory Bamba	3	2	1	3									
46	John Henry Daley	2	2	1	3									
90	David Latu	7	2	1	3									
16	Isaiah Glasker	3	1	1	2									
3	Chaz Ah You	2	1		1					1				
22	Ammon Hannemann	2		1	1									
84	Austin Riggs	7		1	1						1-0			
10	Kedon Slovis	7	1		1									
59	Logan Lutui	5		1	1									
56	Nuu Sellesin	2		1	1									
5	Darius Lassiter	7	1		1									
36	Evan Johnson	3		1	1									
82	Parker Kingston	7		1	1									-
21	Enoch Nawahine	7	1		1									
48	Bodie Schoonover	5		1	1									-
18	Ace Kaufusi	7	1		1									
24	Ryan Rehkow	7									1-0			
	Totals	7	261	226	487	26-90	7-59	11-175	25	21	5-0	3	1	0
	Opponents	7	221	164	385	39-155	10-74	4-89	30	33	3-23	5	0	0



2023-24 BYU Football Individual Statistics All games

Rushing

Rusiiiig									
Player	gp	att	gain	loss	net	avg	td	lg	avg/g
LJ Martin	7	96	465	27	438	4.6	4	55	62.6
Aidan Robbins	3	26	86	8	78	3.0	0	13	26.0
Miles Davis	2	14	65	1	64	4.6	0	11	32.0
Deion Smith	6	19	50	11	39	2.1	1	9	6.5
Keelan Marion	7	4	13	0	13	3.3	2	6	1.9
Darius Lassiter	7	1	5	0	5	5.0	0	5	0.7
Kody Epps	3	1	2	0	2	2.0	0	2	0.7
Chase Roberts	7	1	1	0	1	1.0	0	1	0.1
Enoch Nawahine	7	1	1	0	1	1.0	0	1	0.1
Parker Kingston	7	5	9	12	-3	-0.6	0	4	-0.4
Ryan Rehkow	7	1	0	5	-5	-5.0	0	0	-0.7
Cade Fennegan	1	2	0	5	-5	-2.5	0	0	-5.0
Kedon Slovis	7	24	33	82	-49	-2.0	3	8	-7.0
Team	7	5	0	24	-24	-4.8	0	0	-3.4
Total	7	200	730	175	555	2.8	10	55	79.3
Opponents	7	244	1144	92	1052	4.3	4	55	150.3

Passing

Player	gp	effic	comp-att-int	pct	yds	td	lg	avg/g
Kedon Slovis	7	127.1	128-226-4	56.6	1519	12	65	217.0
Parker Kingston	7	740.8	1-1-0	100.0	37	1	37	5.3
LJ Martin	7	116.8	1-1-0	100.0	2	0	2	0.3
Total	7	129.7	130-228-4	57.0	1558	13	65	222.6
Opponents	7	126.0	153-253-11	60.5	1725	13	72	246.4

Receiving

Player	gp	no.	yds	avg	td	lg	avg/g
Chase Roberts	7	29	430	14.8	4	59	61.4
Isaac Rex	7	23	316	13.7	1	65	45.1
Darius Lassiter	7	23	272	11.8	4	42	38.9
Keanu Hill	5	10	118	11.8	1	25	23.6
LJ Martin	7	10	44	4.4	1	13	6.3
Parker Kingston	7	8	127	15.9	1	42	18.1
Keelan Marion	7	7	112	16.0	0	37	16.0
Mason Fakahua	7	6	27	4.5	0	11	3.9
Kody Epps	3	5	40	8.0	0	12	13.3
Deion Smith	6	5	62	12.4	1	37	10.3
Talmage Gunther	6	1	3	3.0	0	3	0.5
Kedon Slovis	7	1	2	2.0	0	2	0.3
Aidan Robbins	3	1	1	1.0	0	1	0.3
Mata'ava Ta'ase	7	1	4	4.0	0	4	0.6
Total	7	130	1558	12.0	13	65	222.6
Opponents	7	153	1725	11.3	13	72	246.4

Punt Returns

Player	no.	yds	avg	td	lg
Hobbs Nyberg	9	32	3.6	0	14
Parker Kingston	2	-3	-1.5	0	0
Total	11	29	2.6	0	14
Opponents	19	208	10.9	1	88

Interceptions

Player	no.	yds	avg	td	lg
Jakob Robinson	4	74	18.5	1	42
Eddie Heckard	3	55	18.3	0	38
Max Tooley	1	24	24.0	0	24
Kamden Garrett	1	0	0.0	0	0
Ethan Slade	1	22	22.0	0	22
Siale Esera	1	0	0.0	0	0
Total	11	175	15.9	1	42
Opponents	4	89	22.3	2	35

Kick Returns

Player	no.	yds	avg	td	lg
Keelan Marion	6	125	20.8	0	40
Parker Kingston	6	164	27.3	0	46
Hobbs Nyberg	1	15	15.0	0	15
Chase Roberts	1	0	0.0	0	0
Total	14	304	21.7	0	46
Opponents	11	224	20.4	0	33

Fumble Returns

Player	no.	yds	avg	td	lg
Eddie Heckard	1	0	0.0	1	0
Ryan Rehkow	1	0	0.0	0	0
Austin Riggs	1	0	0.0	0	0
Tyler Batty	1	0	0.0	0	0
Marcus McKenzie	1	0	0.0	0	0
Total	5	0	0.0	1	0
Opponents	3	23	7.7	1	22





2023-24 BYU Football Individual Statistics All games

Page 2/3 as of Oct 23, 2023

Scoring

Scoring							1		
				PAT					
Player	td	fg	kick	rush	rcv	pass	dxp	saf	pts
Will Ferrin	-	6-8	23-24	-	-	-	-	-	41
LJ Martin	5	-	-	-	-	-	-	-	30
Chase Roberts	4	-	-	-	1	-	-	-	26
Darius Lassiter	4	-	-	-	-	-	-	-	24
Kedon Slovis	3	-	-	-	-	1	-	-	18
Deion Smith	2	-	-	-	-	-	-	-	12
Keelan Marion	2	-	-	-	-	-	-	-	12
Keanu Hill	1	-	-	-	-	-	-	-	6
Isaac Rex	1	-	-	-	-	-	-	-	6
Eddie Heckard	1	-	-	-	-	-	-	-	6
Jakob Robinson	1	-	-	-	-	-	-	-	6
Parker Kingston	1	-	-	-	-	-	-	-	6
Total	25	6-8	23-24	0	1	1	0	0	193
Opponents	21	8-10	20-21	0	0	0	0	0	170

Total Offense

Player	g	plays	rush	pass	total	avg/g
Kedon Slovis	7	250	-49	1519	1470	210.0
LJ Martin	7	97	438	2	440	62.9
Aidan Robbins	3	26	78	0	78	26.0
Miles Davis	2	14	64	0	64	32.0
Deion Smith	6	19	39	0	39	6.5
Parker Kingston	7	6	-3	37	34	4.9
Keelan Marion	7	4	13	0	13	1.9
Darius Lassiter	7	1	5	0	5	0.7
Kody Epps	3	1	2	0	2	0.7
Chase Roberts	7	1	1	0	1	0.1
Enoch Nawahine	7	1	1	0	1	0.1
Ryan Rehkow	7	1	-5	0	-5	-0.7
Cade Fennegan	1	2	-5	0	-5	-5.0
Team	7	0	-24	0	-24	-3.4
Total	7	428	555	1558	2113	301.9
Opponents	7	497	1052	1725	2777	396.7

Field Goals

Player	fg	pct.	01-19	20-29	30-39	40-49	50-99	lg	blk
Will Ferrin	6-8	75.0	0-0	0-0	3-3	3-4	0-1	46	0
Opponents	8-10	80.0	0-0	4-4	2-2	2-4	0-0	47	0

Punting

Player	no.	yds	avg	lg	tb	fc	i20	50+	blk
Ryan Rehkow	43	2110	49.1	70	3	6	15	21	0
Total	43	2110	49.1	70	3	6	15	21	0
Opponents	32	1314	41.1	60	1	11	11	5	1

FG Sequence

Team Name	BYU	Opponents
Sam Houston		
Arkansas	(43),50	(26),49
Kansas	(33),(34)	(23)
Cincinnati	44	(33),(22)
TCU	(46)	(40),(35),(47)
Texas Tech	(35),(41)	
Southern Utah		(29),45

Kickoffs

Player	no.	yds	avg	tb	ob	retn	net	ydln
Will Ferrin	38	2433	64.0	26	1			
Total	38	2433	64.0	26	1	11	40.1	24
Opponents	35	2176	62.2	20	1	14	38	27

Numbers in (parentheses) indicate field goal was made



2023-24 BYU Football Individual Statistics All games

All Purpose

Player	g	rush	rcv	pr	kr	ir	total	avg/g
LJ Martin	7	438	44	0	0	0	482	68.9
Chase Roberts	7	1	430	0	0	0	431	61.6
Isaac Rex	7	0	316	0	0	0	316	45.1
Parker Kingston	7	-3	127	-3	164	0	285	40.7
Darius Lassiter	7	5	272	0	0	0	277	39.6
Keelan Marion	7	13	112	0	125	0	250	35.7
Keanu Hill	5	0	118	0	0	0	118	23.6
Deion Smith	6	39	62	0	0	0	101	16.8
Aidan Robbins	3	78	1	0	0	0	79	26.3
Jakob Robinson	7	0	0	0	0	74	74	10.6
Miles Davis	2	64	0	0	0	0	64	32.0
Eddie Heckard	7	0	0	0	0	55	55	7.9
Hobbs Nyberg	7	0	0	32	15	0	47	6.7
Kody Epps	3	2	40	0	0	0	42	14.0
Mason Fakahua	7	0	27	0	0	0	27	3.9
Max Tooley	7	0	0	0	0	24	24	3.4
Ethan Slade	7	0	0	0	0	22	22	3.1
Mata'ava Ta'ase	7	0	4	0	0	0	4	0.6
Talmage Gunther	6	0	3	0	0	0	3	0.5
Enoch Nawahine	7	1	0	0	0	0	1	0.1
Ryan Rehkow	7	-5	0	0	0	0	-5	-0.7
Cade Fennegan	1	-5	0	0	0	0	-5	-5.0
Kedon Slovis	7	-49	2	0	0	0	-47	-6.7
Team	7	-24	0	0	0	0	-24	-3.4
Total	7	555	1558	29	304	175	2621	374.4
Opponents	7	1052	1725	208	224	89	3298	471.1



2023-24 BYU Football Overall Defense Statistics All games

Team Defense

- Cu	m Detense			Tac	kles		Sacks	Pass (defens	ie .	Fumble	es	blkd
##	Player	gp	ua	a	tot	tfl/yds							kick saf
31	Max Tooley	7	27	23	50	2-10	1-7	1-24	1		. , ,		
10	AJ Vongphachanh	7	19	27	46	3.5-6				5			
0	Jakob Robinson	7	24	17	41			4-74	3				
26	Ethan Slade	7	22	16	38	1-1		1-22	3				
92	Tyler Batty	7	21	16	37	5.5-33	3.5-32			4	1-0	2	
2	Ben Bywater	4	15	17	32	3-18	1-12		1	2		_	
5	Eddie Heckard	7	13	10	23	2.5-7	1-4	3-55	4		1-0	1	
13	Isaiah Bagnah	7	10	12	22				1	1			
28	Tanner Wall	5	8	14	22								
38	Crew Wakley	7	13	7	20	0.5-1			2	1			
7	Kamden Garrett	6	12	6	18	1-2		1-0	2			_	
11	Harrison Taggart	7	9	8	17					1			1 .
93	Blake Mangelson	7	6	8	14	1.5-6	0.5-4		1	1			
27	Preston Rex	4	8	3	11					1			
33	Raider Damuni	6	6	4	10								
91	Jackson Cravens	7	1	8	9	1-1			3				
95	Caden Haws	7	2	7	9	1.5-1							
20	Jacob Boren	7	8		8								
32	Marcus McKenzie	6	7		7						1-0		
94	John Nelson	7	2	4	6	0.5-1			2	2			
62	Atunaisa Mahe	6		5	5	0.5-0			1	2			
54	Siale Esera	2	4	1	5			1-0					
4	Caleb Christensen	5	5		5	1-1						_	
99	Joshua Singh	3	3		3	1-2							
41	Sione Moa	5	3		3								
90	David Latu	7	2	1	3								
12	Malik Moore	5	1	2	3				1				
19	Mory Bamba	3	2	1	3								
46	John Henry Daley	2	2	1	3								
16	Isaiah Glasker	3	1	1	2								
3	Chaz Ah You	2	1		1					1			
36	Evan Johnson	3		1	1								
21	Enoch Nawahine	7	1		1								
56	Nuu Sellesin	2		1	1								
82	Parker Kingston	7		1	1								
48	Bodie Schoonover	5		1	1								
5	Darius Lassiter	7	1		1								
84	Austin Riggs	7		1	1						1-0		
22	Ammon Hannemann	2		1	1								
59	Logan Lutui	5		1	1								
18	Ace Kaufusi	7	1		1								
	<u> </u>												





2023-24 BYU Football Overall Defense Statistics All games

Page 2/2 **as of Oct 23, 2023**

				Ta	ckles		Sacks	Pass	defens	se	Fumble	es	blk	(d
##	Player	gp	ua	a	tot	tfl/yds	no-yds	int-yds	brup	qbh	fr-yds	ff	kick	saf
10	Kedon Slovis	7	1		1									
24	Ryan Rehkow	7									1-0			
	Totals	7	261	226	487	26-90	7-59	11-175	25	21	5-0	3	1	0
	Opponents	7	221	164	385	39-155	10-74	4-89	30	33	3-23	5	0	0



2023-24 BYU Football Team Game-by-Game All games

			Rushii	ng		ı	Receiv	ing		Pas	sing			Kic	k Re	turr	าร	Pui	nt Ret	urns	tot
Date	Opponent	no.	yds	td	lg	no.	yds	td	lg	cmp-att-int	yds	td	lg	no.	yds	td	lg	no.	yds t	d Ig	off
09/02/2023	Sam Houston	34	112	2	21	20	145	0	18	20-33-0	145	0	18	1	21	0	21	5	22 (14	257
09/09/2023	Southern Utah	23	46	2	17	22	348	4	65	22-32-1	348	4	65	3	87	0	41	1	0 (0 (394
09/16/2023	at Arkansas	31	77	2	45	14	204	3	37	14-26-0	204	3	37	2	56	0	46	2	11 (7	281
09/23/2023	at Kansas	22	9	1	7	30	357	2	50	30-51-2	357	2	50	1	25	0	25	0	0 (0 (366
09/29/2023	Cincinnati	28	70	2	29	14	225	2	59	14-25-0	225	2	59	2	18	0	18	1	-1 (0	295
10/14/2023	at TCU	32	91	1	19	15	152	0	42	15-34-1	152	0	42	4	91	0	40	1	0 (0 (243
10/21/2023	Texas Tech	30	150	0	55	15	127	2	32	15-27-0	127	2	32	1	6	0	6	1	-3 (0	277
BYU		200	555	10	55	130	1558	13	65	130-228-4	1558	13	65	14	304	0	46	11	29 (14	2113
Opponents	i	244	1052	4	55	153	1725	13	72	153-253-11	1725	13	72	11	224	0	33	19	208	L 88	2777

BYU Averages

Games	Avg/ rush	Avg/ catch	Pass effic	KR avg	PR avg	All purpose avg/game	Total offense avg/game
7	2.8	12.0	129.7	21.7	2.6	374.4	301.9

			Т	ackle	S	Sacks	Fu	ımble	Pass D)efe	nse	blkd	PAT at	ttemp	ts		off	
Date	Opponent	ua	a	total	tfl-yds	no-yds	ff	fr-yds	int-yds	qbh	brup	kick	kick	rush	rcv	saf	t/o	pts
09/02/2023	Sam Houston	24	36	60	6.0-21	1-12	0	0-0	3-0	7	4	0	2-2	0	0	0	7	14
09/09/2023	Southern Utah	29	28	57	4.0-4	0-0	0	1-0	1-0	7	3	1	5-6	0	0	0	14	41
09/16/2023	at Arkansas	31	50	81	6.0-30	4-25	2	1-0	1-24	1	3	0	5-5	0	0	0	7	38
09/23/2023	at Kansas	43	10	53	4.0-18	1-12	0	0-0	0-0	0	2	0	3-3	0	0	0	0	27
09/29/2023	Cincinnati	38	54	92	2.0-11	1-10	0	1-0	1-42	1	3	0	5-5	0	0	0	14	35
10/14/2023	at TCU	53	14	67	1.0-1	0-0	0	0-0	2-17	2	5	0	0-0	0	1	0	0	11
10/21/2023	Texas Tech	43	34	77	3.0-5	0-0	1	2-0	3-92	3	5	0	3-3	0	0	0	13	27
BYU		261	226	487	26.0-90	7-59	3	5-0	11-175	21	25	1	23-24	0	1	0	55	193
Opponents		221	164	385	39.0-155	10-74	5	3-23	4-89	33	30	0	20-21	0	0	0	31	170

		Punting							Field	l Goa	ls	Kickoffs						
Date	Opponent	no.	yds	avg	long	blkd	tb	fc	50+	i20	md-att	long	blkd	no.	yds	avg	tb	ob
09/02/2023	Sam Houston	9	479	53.2	65	0	1	2	7	4	0-0	0	0	3	194	64.7	2	1
09/09/2023	Southern Utah	5	235	47.0	64	0	0	0	1	2	0-0	0	0	7	455	65.0	7	0
09/16/2023	at Arkansas	7	318	45.4	54	0	0	2	3	1	1-2	43	0	7	452	64.6	4	0
09/23/2023	at Kansas	1	35	35.0	35	0	0	0	0	0	2-2	34	0	6	360	60.0	3	0
09/29/2023	Cincinnati	6	306	51.0	66	0	2	1	3	3	0-1	0	0	6	390	65.0	6	0
10/14/2023	at TCU	7	313	44.7	60	0	0	0	3	2	1-1	46	0	3	192	64.0	0	0
10/21/2023	Texas Tech	8	424	53.0	70	0	0	1	4	3	2-2	41	0	6	390	65.0	4	0
BYU		43	2110	49.1	70	0	3	6	21	15	6-8	46	0	38	2433	64.0	26	1
Opponents	1	32	1314	41.1	60	1	1	11	5	11	8-10	47	0	35	2176	62.2	20	1





2023-24 BYU Football Opponents Game-by-Game All games

Page 1/1 as of Oct 23, 2023

			Rushii	ng		Receiving				Pas	sing			Kic	k Re	tur	ns	Pu	tot		
Date	Opponent	no.	yds	td	lg	no.	yds	td	lg	cmp-att-int	yds	td	lg	no.	yds	td	lg	no.	yds t	d Ig	off
09/02/2023	Sam Houston	24	38	0	8	18	147	0	24	18-33-3	147	0	24	0	0	0	0	4	17	0 10	185
09/09/2023	Southern Utah	27	84	1	16	17	262	1	33	17-33-1	262	1	33	0	0	0	0	4	-4	0 3	346
09/16/2023	at Arkansas	39	177	2	55	24	247	1	30	24-35-1	247	1	30	3	74	0	29	3	95	1 88	424
09/23/2023	at Kansas	37	221	0	24	14	130	3	24	14-19-0	130	3	24	3	47	0	19	1	13	0 13	351
09/29/2023	Cincinnati	47	242	0	20	23	256	3	31	23-37-1	256	3	31	0	0	0	0	2	2	0 12	498
10/14/2023	at TCU	27	137	0	26	38	447	4	42	38-59-2	447	4	42	3	50	0	19	1	2	0 2	584
10/21/2023	Texas Tech	43	153	1	20	19	236	1	72	19-37-3	236	1	72	2	53	0	33	4	83	0 35	389
Opponents		244	1052	4	55	153	1725	13	72	153-253-11	1725	13	72	11	224	0	33	19	208	1 88	2777
BYU		200	555	10	55	130	1558	13	65	130-228-4	1558	13	65	14	304	0	46	11	29	0 14	2113

Opponents Averages

	Games	Avg/ rush	Avg/ catch	Pass effic	KR avg	PR avg	All purpose avg/game	Total offense avg/game
ĺ	7	4.3	11.3	126.0	20.4	10.9	471.1	396.7

		Tackles			Sacks	Fι	ımble	Pass D	Pass Defense blkd PAT attempt					ts	off			
Date	Opponent	ua	a	total	tfl-yds	no-yds	ff	fr-yds	int-yds	qbh	brup	kick	kick	rush	rcv	saf	t/o	pts
09/02/2023	Sam Houston	38	28	66	3.0-10	0-0	0	0-0	0-0	3	5	0	0-0	0	0	0	0	0
09/09/2023	Southern Utah	21	30	51	5.0-12	0-0	0	0-0	1-0	9	1	0	1-2	0	0	0	0	16
09/16/2023	at Arkansas	33	22	55	9.0-33	3-18	2	1-1	0-0	4	5	0	4-4	0	0	0	3	31
09/23/2023	at Kansas	41	10	51	7.0-45	3-26	2	1-22	2-54	2	9	0	5-5	0	0	0	21	38
09/29/2023	Cincinnati	21	30	51	7.0-12	0-0	0	0-0	0-0	5	3	0	3-3	0	0	0	0	27
10/14/2023	at TCU	38	14	52	5.0-25	3-23	1	1-0	1-35	5	4	0	5-5	0	0	0	7	44
10/21/2023	Texas Tech	29	30	59	3.0-18	1-7	0	0-0	0-0	5	3	0	2-2	0	0	0	0	14
Opponents		221	164	385	39.0-155	10-74	5	3-23	4-89	33	30	0	20-21	0	0	0	31	170
BYU		261	226	487	26.0-90	7-59	3	5-0	11-175	21	25	1	23-24	0	1	0	55	193

					Punt	ing					Field	l Goa	ls	Kickoffs				
Date	Opponent	no.	yds	avg	long	blkd	tb	fc	50+	i20	md-att	long	blkd	no.	yds	avg	tb	ob
09/02/2023	Sam Houston	10	425	42.5	60	0	1	2	1	3	0-0	0	0	1	65	65.0	0	0
09/09/2023	Southern Utah	6	205	34.2	49	1	0	1	0	2	1-2	29	0	4	257	64.3	1	0
09/16/2023	at Arkansas	6	239	39.8	54	0	0	2	2	1	1-2	26	0	5	314	62.8	3	0
09/23/2023	at Kansas	2	84	42.0	43	0	0	2	0	1	1-1	23	0	7	455	65.0	6	0
09/29/2023	Cincinnati	3	125	41.7	46	0	0	2	0	1	2-2	33	0	6	333	55.5	3	1
10/14/2023	at TCU	1	44	44.0	44	0	0	0	0	0	3-3	47	0	9	555	61.7	5	0
10/21/2023	Texas Tech	4	192	48.0	57	0	0	2	2	3	0-0	0	0	3	197	65.7	2	0
Opponents		32	1314	41.1	60	1	1	11	5	11	8-10	47	0	35	2176	62.2	20	1
BYU		43	2110	49.1	70	0	3	6	21	15	6-8	46	0	38	2433	64.0	26	1





2023-24 BYU Football Team Game Highs All games

Page 1/1 as of Oct 23, 2023

BYU - Game Highs

BTO - Game Highs		
RUSHES	34	Sam Houston (09/02/2023)
YARDS RUSHING	150	Texas Tech (10/21/2023)
YARDS PER RUSH	5.0	Texas Tech (10/21/2023)
TD RUSHES	2	Cincinnati (09/29/2023)
	2	at Arkansas (09/16/2023)
	2	Southern Utah (09/09/2023)
	2	Sam Houston (09/02/2023)
PASS ATTEMPTS	51	at Kansas (09/23/2023)
PASS COMPLETIONS	30	at Kansas (09/23/2023)
YARDS PASSING	357	at Kansas (09/23/2023)
YARDS PER PASS	10.9	Southern Utah (09/09/2023)
TD PASSES	4	Southern Utah (09/09/2023)
TOTAL PLAYS	73	at Kansas (09/23/2023)
TOTAL OFFENSE	394	Southern Utah (09/09/2023)
YARDS PER PLAY	7.2	Southern Utah (09/09/2023)
POINTS	41	Southern Utah (09/09/2023)
SACKS BY	4	at Arkansas (09/16/2023)
FIRST DOWNS	23	at Kansas (09/23/2023)
PENALTIES	8	Sam Houston (09/02/2023)
PENALTY YARDS	66	Sam Houston (09/02/2023)
TURNOVERS	3	at Kansas (09/23/2023)
PUNTS	9	Sam Houston (09/02/2023)
PUNTING AVG	53.2	Sam Houston (09/02/2023)
LONG PUNT	70	Texas Tech (10/21/2023)
PUNTS INSIDE 20	4	Sam Houston (09/02/2023)
LONG PUNT RETURN	14	Sam Houston (09/02/2023)





2023-24 BYU Football Opponent Match Highs All games

Page 1/1 **as of Oct 23, 2023**

Opponent - Game Highs

opponent - dame riigns		
RUSHES	47	Cincinnati (09/29/2023)
YARDS RUSHING	242	Cincinnati (09/29/2023)
YARDS PER RUSH	6.0	at Kansas (09/23/2023)
TD RUSHES	2	at Arkansas (09/16/2023)
PASS ATTEMPTS	59	at TCU (10/14/2023)
PASS COMPLETIONS	38	at TCU (10/14/2023)
YARDS PASSING	447	at TCU (10/14/2023)
YARDS PER PASS	7.9	Southern Utah (09/09/2023)
TD PASSES	4	at TCU (10/14/2023)
TOTAL PLAYS	86	at TCU (10/14/2023)
TOTAL OFFENSE	584	at TCU (10/14/2023)
YARDS PER PLAY	6.8	at TCU (10/14/2023)
POINTS	44	at TCU (10/14/2023)
SACKS BY	3	at TCU (10/14/2023)
	3	at Kansas (09/23/2023)
	3	at Arkansas (09/16/2023)
FIRST DOWNS	30	at TCU (10/14/2023)
PENALTIES	14	at Arkansas (09/16/2023)
PENALTY YARDS	125	at Arkansas (09/16/2023)
TURNOVERS	5	Texas Tech (10/21/2023)
PUNTS	10	Sam Houston (09/02/2023)
PUNTING AVG	48.0	Texas Tech (10/21/2023)
LONG PUNT	60	Sam Houston (09/02/2023)
PUNTS INSIDE 20	3	Texas Tech (10/21/2023)
	3	Sam Houston (09/02/2023)
LONG PUNT RETURN	88	at Arkansas (09/16/2023)





2023-24 BYU Football Team Match Lows All games

Page 1/1 as of Oct 23, 2023

BYU - Game Lows

DIO - Gaille LOWS		
RUSHES	22	at Kansas (09/23/2023)
YARDS RUSHING	9	at Kansas (09/23/2023)
YARDS PER RUSH	0.4	at Kansas (09/23/2023)
TD RUSHES	0	Texas Tech (10/21/2023)
PASS ATTEMPTS	25	Cincinnati (09/29/2023)
PASS COMPLETIONS	14	Cincinnati (09/29/2023)
	14	at Arkansas (09/16/2023)
YARDS PASSING	127	Texas Tech (10/21/2023)
YARDS PER PASS	4.4	Sam Houston (09/02/2023)
TD PASSES	0	at TCU (10/14/2023)
	0	Sam Houston (09/02/2023)
TOTAL PLAYS		Cincinnati (09/29/2023)
TOTAL OFFENSE	243	at TCU (10/14/2023)
YARDS PER PLAY	3.7	at TCU (10/14/2023)
POINTS	11	at TCU (10/14/2023)
SACKS BY	0	Texas Tech (10/21/2023)
	0	at TCU (10/14/2023)
FIRST DOWNS	12	Texas Tech (10/21/2023)
	12	Sam Houston (09/02/2023)
PENALTIES	3	00 / 10/10/10 (00 / 20 / 20 / 20 / 20 / 20 / 20 / 20
		Southern Utah (09/09/2023)
PENALTY YARDS		Texas Tech (10/21/2023)
INTERCEPTIONS BY	0	at Kansas (09/23/2023)
PUNTS	1	at Kansas (09/23/2023)
PUNTING AVG	35.0	at Kansas (09/23/2023)
LONG PUNT		at Kansas (09/23/2023)
PUNTS INSIDE 20	0	at Kansas (09/23/2023)
LONG PUNT RETURN	0	
	0	== -== (=====)
	0	
	0	at Kansas (09/23/2023)
	0	Southern Utah (09/09/2023)





2023-24 BYU Football Opponent Match Lows All games

Page 1/1 **as of Oct 23, 2023**

Opponent - Game Lows

Opponent - dame Lows		
RUSHES	24	Sam Houston (09/02/2023)
YARDS RUSHING	38	Sam Houston (09/02/2023)
YARDS PER RUSH	1.6	Sam Houston (09/02/2023)
TD RUSHES	0	at TCU (10/14/2023)
	0	Cincinnati (09/29/2023)
	0	at Kansas (09/23/2023)
	0	Sam Houston (09/02/2023)
PASS ATTEMPTS	19	at Kansas (09/23/2023)
PASS COMPLETIONS	14	at Kansas (09/23/2023)
YARDS PASSING	130	
YARDS PER PASS	4.5	Sam Houston (09/02/2023)
TD PASSES	0	Sam Houston (09/02/2023)
TOTAL PLAYS	56	at Kansas (09/23/2023)
TOTAL OFFENSE	185	Sam Houston (09/02/2023)
YARDS PER PLAY	3.2	Sam Houston (09/02/2023)
POINTS	0	Sam Houston (09/02/2023)
SACKS BY	0	Cincinnati (09/29/2023)
	0	Southern Utah (09/09/2023)
	0	
FIRST DOWNS		Sam Houston (09/02/2023)
PENALTIES	5	Southern Utah (09/09/2023)
PENALTY YARDS	43	000000000000000000000000000000000000000
INTERCEPTIONS BY	0	
	0	Cincinnati (09/29/2023)
	0	at Arkansas (09/16/2023)
	0	
PUNTS	1	at 100 (20/21/2020)
PUNTING AVG	34.2	
LONG PUNT	43	
PUNTS INSIDE 20	0	
LONG PUNT RETURN	2	at TCU (10/14/2023)





2023-24 BYU Football Individual Game Highs All games

Page 1/1 **as of Oct 23, 2023**

BYU - Individual Game Highs

DIGUES		11 M
RUSHES		LJ Martin at Arkansas (09/16/2023)
YARDS RUSHING		LJ Martin vs Texas Tech (10/21/2023)
TD RUSHES		LJ Martin vs Cincinnati (09/29/2023)
	2	, , , , , , , , , , , , , , , , , , , ,
	2	110 0011 010 110 00111 110 001111 (007 007 100007)
LONG RUSH		LJ Martin vs Texas Tech (10/21/2023)
PASS ATTEMPTS	_	Kedon Slovis at Kansas (09/23/2023)
PASS COMPLETIONS	30	Kedon Slovis at Kansas (09/23/2023)
YARDS PASSING	357	Kedon Slovis at Kansas (09/23/2023)
TD PASSES	4	Kedon Slovis vs Southern Utah (09/09/2023)
LONG PASS	65	Kedon Slovis vs Southern Utah (09/09/2023)
RECEPTIONS	8	Darius Lassiter at Kansas (09/23/2023)
YARDS RECEIVING	131	Chase Roberts vs Cincinnati (09/29/2023)
TD RECEPTIONS	1	Chase Roberts vs Texas Tech (10/21/2023)
	1	Darius Lassiter vs Texas Tech (10/21/2023)
	1	Darius Lassiter vs Cincinnati (09/29/2023)
	1	Chase Roberts vs Cincinnati (09/29/2023)
	1	Darius Lassiter at Kansas (09/23/2023)
	1	LJ Martin at Kansas (09/23/2023)
	1	Deion Smith at Arkansas (09/16/2023)
	1	Parker Kingston at Arkansas (09/16/2023)
	1	Chase Roberts at Arkansas (09/16/2023)
	1	Keanu Hill vs Southern Utah (09/09/2023)
	1	Chase Roberts vs Southern Utah (09/09/2023)
	1	Darius Lassiter vs Southern Utah (09/09/2023)
	1	Isaac Rex vs Southern Utah (09/09/2023)
LONG RECEPTION		Isaac Rex vs Southern Utah (09/09/2023)
PUNTS	9	Ryan Rehkow vs Sam Houston (09/02/2023)
PUNTING AVG		Ryan Rehkow vs Sam Houston (09/02/2023)
LONG PUNT	70	Ryan Rehkow vs Texas Tech (10/21/2023)
PUNTS INSIDE 20	4	Ryan Rehkow vs Sam Houston (09/02/2023)
LONG PUNT RETURN	14	Hobbs Nyberg vs Sam Houston (09/02/2023)
LONG KICKOFF RETURN	46	Parker Kingston at Arkansas (09/16/2023)
TACKLES	16	Max Tooley vs Cincinnati (09/29/2023)
SACKS	1.5	Tyler Batty at Arkansas (09/16/2023)
TACKLES FOR LOSS	2	Eddie Heckard at Arkansas (09/16/2023)





2023-24 BYU Football Opponent Individual Match Highs All games

Page 1/1 **as of Oct 23, 2023**

Opponent - Individual Game Highs

Opponent - maividual Game riigns		
RUSHES	30	Tahj Brooks vs Texas Tech (10/21/2023)
YARDS RUSHING	101	Tahj Brooks vs Texas Tech (10/21/2023)
TD RUSHES	2	AJ Green at Arkansas (09/16/2023)
LONG RUSH	55	AJ Green at Arkansas (09/16/2023)
PASS ATTEMPTS	58	Josh Hoover at TCU (10/14/2023)
PASS COMPLETIONS	37	Josh Hoover at TCU (10/14/2023)
YARDS PASSING	439	Josh Hoover at TCU (10/14/2023)
TD PASSES	4	Josh Hoover at TCU (10/14/2023)
LONG PASS	72	Jake Strong vs Texas Tech (10/21/2023)
RECEPTIONS	9	Andrew Armstrong at Arkansas (09/16/2023)
YARDS RECEIVING	135	Zach Mitchell vs Southern Utah (09/09/2023)
TD RECEPTIONS	2	Chamon Metayer vs Cincinnati (09/29/2023)
	2	Luke Grimm at Kansas (09/23/2023)
LONG RECEPTION	72	Xavier White vs Texas Tech (10/21/2023)
FIELD GOALS	3	Griffin Kell at TCU (10/14/2023)
LONG FIELD GOALS	47	Griffin Kell at TCU (10/14/2023)
PUNTS	10	Jadon Cardell vs Sam Houston (09/02/2023)
PUNTING AVG	48.0	Austin McNamara vs Texas Tech (10/21/2023)
LONG PUNT	60	Jadon Cardell vs Sam Houston (09/02/2023)
PUNTS INSIDE 20	3	Austin McNamara vs Texas Tech (10/21/2023)
	3	Jadon Cardell vs Sam Houston (09/02/2023)
LONG PUNT RETURN	88	Isaiah Sategna at Arkansas (09/16/2023)
LONG KICKOFF RETURN	33	
TACKLES	13	Trevor Williams vs Sam Houston (09/02/2023)
SACKS	1.5	Austin Booker at Kansas (09/23/2023)
TACKLES FOR LOSS	3	Myles Cole vs Texas Tech (10/21/2023)
	3	Landon Jackson at Arkansas (09/16/2023)
INTERCEPTIONS	1	Millard Bradford at TCU (10/14/2023)
	1	Cobee Bryant at Kansas (09/23/2023)
	1	Kenny Logan Jr. at Kansas (09/23/2023)
	1	Quadir Lockett-Smith vs Southern Utah (09/09/2023)



2023-24 BYU Football Games Played All games

##	Player	GP-GS	SHSU	SUU	Ark	KU	UC	TCU	TTU
0	Kody Epps	3/1			XXX			XXX	START
0	Jakob Robinson	7/7	START						
1	Keanu Hill	5/5		START	START	START	START	START	
1	Micah Harper	0/0							
2	Ben Bywater	4/4	START	START	START	START			
2	Chase Roberts	7/6	START	START	START	START	START	START	XXX
3	Chaz Ah You	2/0	XXX	XXX					
3	Aidan Robbins	3/2	START	START					XXX
4	Miles Davis	2/0					XXX	XXX	
4	Caleb Christensen	5/0		XXX	XXX	XXX	XXX	XXX	
5	Eddie Heckard	7/5	START	XXX	START	START	XXX	START	START
5	Darius Lassiter	7/7	START						
7	Kamden Garrett	6/5	START	START	XXX	START	START		START
7	Hinckley Ropati	0/0							
10	Kedon Slovis	7/7	START						
10	AJ Vongphachanh	7/7	START						
11	Cade Fennegan	1/0		XXX					
11	Harrison Taggart	7/2	XXX	XXX	XXX	XXX	START	XXX	START
12	Malik Moore	5/2	START	XXX	XXX			START	XXX
12	Jake Retzlaff	0/0							
13	Isaiah Bagnah	7/6	START	START	START	START	START	START	XXX
13	Jojo Phillips	1/0		XXX					
15	Nick Billoups	0/0							
15	Chika Ebunoha	3/0		XXX	XXX			XXX	
16	Cole Hagen	0/0							
16	Isaiah Glasker	3/0	XXX		XXX				XXX
17	Keelan Marion	7/2	START	XXX	XXX	XXX	XXX	XXX	START
18	Ryder Burton	0/0							
18	Ace Kaufusi	7/0	XXX						
19	Mory Bamba	3/1		XXX				START	XXX
19	Jackson Bowers	1/0		XXX					
20	Deion Smith	6/0	XXX	XXX	XXX	XXX	XXX		XXX
20	Jacob Boren	7/0	XXX						
21	Dylan Flowers	0/0							
21	Enoch Nawahine	7/0	XXX						
22	Ammon Hannemann	2/0					XXX	XXX	
22	Mason Fakahua	7/0	XXX						
23	Hobbs Nyberg	7/0	XXX						
24	Ryan Rehkow	7/0	XXX						
25	Talan Alfrey	0/0							
	Ethan Slade	7/7	START						
27	Preston Rex	4/0	XXX	XXX				XXX	XXX
27	LJ Martin	7/5	XXX	XXX	START	START	0.7	START	START
28	Tanner Wall	5/3	XXX	START	XXX	START	START		
29	Jayden Dunlap	1/0		XXX					
29	Jake Hill	0/0							
30	Miles Hall	1/0							XXX
30	Nukuluve Helu	0/0							
31	Max Tooley	7/5	XXX	START	START	XXX	START	START	START
31	Kevin Doe	0/0							
32	Ty Burke	0/0							
32	Marcus McKenzie	6/0	XXX	XXX	XXX	XXX	XXX	XXX	
33	Raider Damuni	6/0	XXX		XXX	XXX	XXX	XXX	XXX
34	Maika Kaufusi	0/0					•••		
35	Zion Allen	0/0							
35	Bentley Redden	0/0							
36	Talmage Gunther	6/0	XXX	XXX	XXX	XXX	XXX	XXX	
36	Evan Johnson	3/0		XXX				XXX	XXX
37	Malae Tanuvasa	0/0							
37	Jordan Kapisi	0/0							



2023-24 BYU Football Games Played All games

##	Player	GP-GS	SHSU	SUU	Ark	KU	UC	TCU	TTU
38	Crew Wakley	7/2	XXX	XXX	START	XXX	XXX	XXX	START
39	Landon Rehkow	1/0	XXX						
41	Sione Moa	5/0		XXX		XXX	XXX	XXX	XXX
42	Ray Paulo	5/1		XXX		XXX	XXX	START	XXX
42	Peter Tuipulotu	1/0							XXX
43	Naseri Danielson	0/0							
44	Will Ferrin	7/0	XXX	XXX	XXX	XXX	XXX	XXX	XXX
45	Michael Daley	5/0	XXX	XXX	XXX	XXX	XXX		
46	John Henry Daley	2/0						XXX	XXX
47	Dalton Riggs	1/0						XXX	
48	Bodie Schoonover	5/0		XXX		XXX	XXX	XXX	XXX
49	Nason Coleman	0/0							
49	Lucky Finau	0/0							
50	Kason Krebs	0/0							
51	Sonny Makasini	0/0							
52	Ben Ward	0/0							
53	Fisher Jackson	6/0	XXX	XXX	XXX	XXX	XXX		XXX
54	Paul Maile	7/7	START	START	START	START	START	START	START
54	Siale Esera	2/0						XXX	XXX
55	Joseph Paulo	0/0							
56	Nuu Sellesin	2/0	XXX	XXX					
56	Jake Eichorn	1/0		XXX					
58	Aisea Moa	1/0		XXX					
59	Logan Lutui	5/0			XXX	XXX	XXX	XXX	XXX
60	Tyler Little	1/0	•••		^^^			^^^	XXX
					CTART				START
61	Weylin Lapuaho	5/5	START	START START	START XXX			START	
62	Atunaisa Mahe	6/4	START				START	START	XXX
64	Braden Keim	6/3	XXX	XXX	XXX		START	START	START
65	lan Fitzgerald	7/1	XXX	XXX	XXX	XXX	START	XXX	XXX
68	Peter Falaniko	0/0							
69	Simi Moala	3/0	XXX	XXX				XXX	
70	Connor Pay	5/5		START	START		START	START	START
73	Weston Jones	0/0							
74	Trevin Ostler	0/0							
75	Sam Dawe	0/0							
76	Caleb Etienne	6/2		START	START	XXX	XXX	XXX	XXX
77	Jake Griffin	0/0							
78	Kingsley Suamataia	6/6	START	START	START		START	START	START
79	Kaden Chidester	0/0							
80	Koa Eldredge	5/0			XXX	XXX	XXX	XXX	XXX
82	Parker Kingston	7/0	XXX	XXX	XXX	XXX	XXX	XXX	XXX
83	Isaac Rex	7/6	START	START	START		START	XXX	START
84	Austin Riggs	7/0	XXX	XXX	XXX	XXX	XXX	XXX	XXX
85	Anthony Olsen	0/0							
86	Dom Henry	0/0							
87	Ethan Erickson	3/0	XXX	XXX	XXX				
88	Devin Downing	0/0							
89	Kade Moore	0/0							
90	David Latu	7/0	XXX	XXX	XXX	XXX	XXX	XXX	XXX
91	Jackson Cravens	7/7	START	START	START	START	START	START	START
92	Tyler Batty	7/7	START	START	START	START	START	START	START
93	Blake Mangelson	7/1	XXX	XXX	XXX	XXX	XXX	XXX	START
94	John Nelson	7/0	XXX	XXX	XXX	XXX	XXX	XXX	XXX
95	Caden Haws	7/1	XXX	XXX	START	XXX	XXX	XXX	XXX
96	Bruce Mitchell	0/0							
97	Matthias Dunn	0/0							
98	Wyatt Dawe	0/0							
99	Mata'ava Ta'ase	7/0	XXX	XXX	XXX	XXX	XXX	XXX	XXX
99		3/0		XXX				XXX	XXX

