

BYU FOOTBALL



GAME 11 | BYU vs. No. 14 Oklahoma | Saturday, Nov. 18 | 10:00 a.m. MT | Provo, UT | LaVell Edwards Stadium | ESPN | BYU Radio | www.BYUCougars.com

14OKLAHOMA SOONERS

OIZI ALIOM	A	חעוו		
OKLAHOM	A IIII	BYU		
41.8	Scoring Offense	21.9		
19.8	Scoring Defense	28.7		
25.9	First Downs	16.9		
181.6	Rushing Offense	90.5		
137.9	Rushing Defense	180.6		
323.8	Passing Offense	208.5		
238.9	Passing Defense	233.5		
505.4	Total Offense	300.0		
376.8	Total Defense	414.1		
20.4	Kickoff Return	20.4		
8.5	Punt Return	3.2		
59.3	Penalties (YPG)	42.0		
38.7	Net Punting	41.6		
29:04	Time of Possession	28:19		
48.1	3rd Down %	27.1		
68.8	4th Down %	40.9		
17-100	Sacks-Yards	9-86		
13-74	Sacks Allowed	18-127		
88.4	Red Zone %	80.6		
OKLAHOMA	HISTORICAL	BYU		
1895	First Year of Football	1922		
942	Wins	616		
41	10-Win Seasons	18		
56	Bowl Games	40		
50	Conference Titles	23		
7	National Titles	1		
894	Weeks in AP Poll	279		
101	Weeks at No. 1	4		
82	Consensus All-Americans	14		
7	Heisman Winners	1		
414	NFL Draft Picks	152		
50	First Round Picks	12		

SENIOR DAY

There are 14 seniors finishing their collegiate eligibility, along with another 16 players that will be recognized with college eligibility remaining. Those 16 players have the option to return in 2024. A total 30 players are expected to be recognized.

Chaz Ah YouLBIsaiah BagnahDEJacob BorenCBTyler BattyDEJackson CravensDTBenjamin BywaterLE
0.0000 20.011 02 1,111 2011,
Jackson Cravens DT Benjamin Bywater LE
lan Fitzgerald OL Caleb Christensen CE
Kamden Garrett CB Caleb Etienne OL
Eddie Heckard CB Talmage Gunther W
Atunaisa Mahe DT Ammon Hannemann LE
Paul Maile OL Caden Haws D7
Simi Moala OL Keanu Hill W
Malik Moore S Brayden Keim OL
Kedon Slovis QB Connor Pay OL
Deion Smith RB Ryan Rehkow P
Max Tooley LB Isaac Rex TE
A.I Vongnhachanh I.B. Austin Riggs LS
Aldan Robbins RE
Kingsley Suamataia OL

X GAME NOTES TWITTER

For a live feed of in-game notes follow @BYUGameNotes on X (Twitter) throughout gameday. Track milestones, news, notes and more.



➡ BROADCAST INFO

Kickoff	
TVESPN	
Mark Jones (play-by-play), Louis Riddick (analyst),	
Quint Kessenich (sideline)	
Radio BYUradio SiriusXM 143/BYURadio.org,	
BYU Radio App/KSL 1160 AM/102.7 FM,	
Greg Wrubell (play-by-play), Hans Olsen (analyst),	
Mitchell Juergens (sideline)	
Radio start8:00 a.m. MT	
TV Pregame show BYUtv, 8:00 a.m. MT	

STORYLINES

THE SERIES. BYU is 2-0 against Oklahoma, with both wins coming at neutral sites. Most recently, BYU defeated Oklahoma in 2009's season opener at Dallas Cowboys Stadium. The No. 3 Sooners entered the game heavy favorites but the No. 20 Cougars played with an edge and beat Oklahoma 14-13 to kick off the season in style. Quarterback Max Hall was 26 of 38 for 329 yards and two touchdowns, including a 4th-quarter strike with 3 minutes left to McKay Jacobson for the game-winner. BYU also beat Oklahoma 31-6 in the 1994 Copper Bowl.

OH WHAT A BEAUTIFUL MORNING. BYU and Oklahoma are playing a 10 a.m. MT kickoff, just the first 10 a.m. MT start at LaVell Edwards Stadium in 20 years with the last time coming Nov. 13, 2004, against New Mexico (21-14 loss).

MORE ON LAST TIME. The 2009 upset of the Sooners on paper was one of the more improbable games, with Oklahoma having 16 NFL Draft picks playing on both sides of the ball (7 offense, 9 defense), including the Heisman Winner and the No. 1 overall pick in 2010, QB Sam Bradford and No. 3 overall pick DT Gerald McCoy on the defensive side. Bradford was injured near the end of the first half but only had 94 passing yards heading into the locker room. His replacement, Landry Jones was taken in the 4th round in 2013. BYU had one NFL Draft pick in the game, TE Dennis Pitta (4th round, 2010). Another first-round pick for the Sooners, TE Jermaine Gresham didn't play due to an injury while the Cougars were without star RB Harvey Unga in the game. Current Oklahoma head coach Brent Venables was also the Sooners defensive coordinator and assistant head coach in 2009

RANKED OPPONENTS. The Cougars are 32-66-1 vs. ranked opponents. BYU is 7-10 against ranked teams under Sitake. BYU's last win against a ranked team was last season's 26-20 double-overtime win vs. No. 9 Baylor in Provo.

LOOKING TO GET BOWL ELIGIBLE. A win for the Cougars would mark bowl eligibility with a sixth win. BYU has gone to five consecutive bowl

games and six in seven years under Sitake.

* TABLE OF CONTENTS

Media Information	2	By the Numbers	10
Opponent Info	6	Offensive Player Notes	11-14
About the Program	3	Defensive Player Notes	15-18
Faith, Football & Missions	4	Kalani Sitake	19
Big 12/Polls	5	Coaching Staff	20
Opponent Info	6	The Last Time	21-22
Roster/Pronunciation	7	Box Scores	23-26
Depth Chart	8	2023 Season Stats	27-50
Scoring Drives/Superlatives	9		

BYU COUGARS

5-5 OVERALL 2-5 BIG 12 (4-1 HOME, 1-4 AWAY, 0-0 NEUTRAL)

Head Coach	Kalani S	Sitake (8th year)
Alma Mater		BYU, 2000
Alma Mater		61-39
Record at BYU	TES EST	same
Sitake vs. Oklahoma		First Meeting

2023 SCHEDULE (local times)

DATE	OPPONENT	TIME/RESULT	TV
9/2	Sam Houston	W 14-0	FS1

BYU shutout the Bearkats 14-0 in a season opener highlighed by Jakob Robinson and the defense. Robinson had two interceptions and Eddie Robinson grabbed another. Quarterback Kedon Slovis rushed for two touchdowns in his Cougar debut.

9/9 Southern Utah W 41-16 ESPN+

Kedon Slovis threw for 348 yards and four touchdowns along with running for another to lead a 41-16 win over Southern Utah. Tight end Isaac Rex had four receptions for 112 yards and a score in the victory.

9/16 at Arkansas W 38-31 ESPN2

Despite going down 14-0 in the first five minutes, BYU battled back to win 38-31 on the road at Arkansas. The Razorbacks scored the first 14, then BYU scored 21 straight, Arkansas came back with 17 consecutive and BYU closed it out with 17 in a row.

9/23 at Kansas L 38-27 ESPN

Too many mistakes doomed the Cougars in their Big 12 debut. BYU surrendered 21 points off of turnovers to the opportunistic Jayhawks. Despite outgaining Kansas, BYU came up short in a 38-27 loss to the home team.

9/29 Cincinnati W 35-27 ESPN

Trailing 10-7, Kedon Slovis sliced through the Cincinnati defense for a 3-play, 82-yard touchdown drive in 30 seconds to end the first half 14-10. BYU never trailed again and won 35-27 over the Bearcats to earn its first Big 12 victory.

10/14 at TCU L 44-11 ESPN

After a bye week, BYU suffered from some sluggishness and turnovers, losing to TCU 44-11 on the road. The Horned Frogs took to the air to beat up the Cougars, throwing for more than 400 yards and slowed the BYU offensive attack all game.

10/21 Texas Tech (Homecoming) W 27-14 FS1

An opportunistic BYU defense forced 5 Texas Tech turnovers to propel the Cougars to a 27-14 win over the Red Raiders on Homecoming. LJ Martin ran for 93 yards and Aidan Robbins returned to the lineup to add 49 more.

10/28 at Texas L 35-6 ABC

The Longhorns stifled the Cougar offense and did just enough on offense to keep BYU out of it. Despite a 35-6 final score, the Cougars were in the hunt late in the second half but could never string together enough big plays to keep the momentum.

11/4 at West Virginia L 37-7 FS1

BYU struggled to stop the Mountaineers running game and never could sustain drives in a 37-7 loss. Jake Retzlaff made his first career start at quarterback and despite providing a spark, the offense was only able to find the end zone one time.

11/11 Iowa State

After surrendering 10 points off of turnovers, BYU answered with a touchdown drive but it was all Cyclones after that, pulling away with a 45-13 win. TE Isaac Rex broke Gordon Hudson's career record for receiving touchdowns as a tight end with his 23rd.

L 45-13

11/18 Oklahoma 10 a.m. ESPN

Senior day will have a different feel in 2023 with Oklahoma coming to Provo for the first time ever. The Cougars own a 2-0 record against the Sooners, with the most recent win in 2009 at Dallas Cowboys Stadium.

11/25 at Oklahoma State TBA TBA

BYU will end the regular season after Thanksgiving by heading to Boone Pickens Stadium to face Oklahoma State. The Cougars played the Cowboys in BYU's first bowl game and again in 1976, dropping both contests to Oklahoma State.



ATHLETIC COMMUNICATIONS CONTACTS Assistant AD—Strategic Football Communications Brett Pyne Email brett_pyne@byu.edu

Director of Football Media Relations (Interviews, Credentials) . Kenny Cox Email kenny_cox@byu.edu Sr. Assistant AD—Broadcast Relations (Sideline) Duff Tittle

Associate AD - Commuications and Media Strategy (Athletic Director, Administration Requests). .Ion McBride

(Athletic Director, Administration Requests) Jon McBride
Emailjonathanmcbride@byu.edu
LaVell Edwards Stadium Press Box 801-422-2609
Website www.byucougars.com
Twitter @BYUcougars, @BYUgamenotes, @BYUCougarsPR
Facebook
Address
Address
Location
Elevation
Enrollment
Founded October 16, 1875
Owned The Church of Jesus Christ of
Latter-day Saints
Latter-day Saints Nickname
Mascot
Colors
StadiumLaVell Edwards Stadium
Surface Natural Grass
BYU President
Athletics Director
Head Coach Kalani Sitake (BYU, 2000)
Seasons
Career Record
Record at BYU
OC/QB Aaron Roderick
PGC/WR Fesi Sitake
SP Teams/DE
OL
TESteve Clark
RB Harvey Unga
DTSione Po'uha
LB Justin Ena
CBJernaro Gilford
Defensive Set
Offensive Set
2023 National Ranking/high Not ranked/RV
2022 Record 8-5 Total Lettermen Ret./Lost 41/35
Offensive Lettermen Ret./Lost
Defensive Lettermen Ret./Lost
Specialist Lettermen Ret./Lost
Total Starters Ret./Lost
Offensive Starters Ret./Lost
Defensive Starters Ret./Lost
Kicker/Punter Starters Ret./Lost
National Championships
Conference Championships
Conference Championships 23 (last 2007)* Bowl Appearances 40
Powl Poperd 17.22.1
Bowl Record
Last Bowl Appearance
Last Bowl victory
First Year of Football
Total games played
All-time Record
Total home games
All-time Home Record 338-148-6 (693'



BRETT PYNE Assistant AD—Strategic Football Communications (Coach Sitake, Visiting Team) Office: (801) 422-4912

Cell: (801) 367-1631

KENNY COX Director of Football Media Relations & Communications (Interview Bequests Credentials) Office: (801) 422-5202 Cell: (801) 420-7703 Email: kenny cox@byu.edu



DUFF TITTLE

(Sideline) Office: (801) 422-4910 Cell: (801) 372-4401 Email: duff_tittle@byu.edu @dufftittle

MEDIA AVAILABILITY — SUBJECT TO CHANGE

MON 11/13 12:00 p.m. MT Head coach Kalani Sitake availability via Zoom

12 p.m. MT Coordinators' Corner Show BYUtv.org, BYUtv App, BYUradio App, Big 12 Now on ESPN

TUE 11/14 5:20 p.m. MT Defense Coaches and Players available after practice

Sitake

available after práctice 6:30 p.m. MT BYU Football with Kalani BYUtv App, BYUtv.org, Big 12 Now on FSPN+

WED 11/15 THU 11/16 5:10 p.m. MT Offense Coaches and Players

FRI 11/17 No Media Availability

SAT 11/18

BYU vs. Oklahoma LaVell Edwards Stadium 10 a.m. MT ESPN

Head coach Kalani Sitake and selectplayers available at postgame press conference



View the 2023 BYU FOOTBALL ALMANAC

WEEKLY GAME NOTES

Thank you for your coverage of BYU football for the 2023 season. These game notes have been designed to provide local, regional and national media with useful information about the BYU football program, specific to this week's game. Additional information on BYU's history and tradition, along with much more in-depth team information can be found at BYUCougars.com. Should you need additional information such as photographs, video or other inquiries, please contact a member of the BYU Athletic Communications staff.

SOCIAL MEDIA

BYU AthleticsTwitter: @BYUcougars BYU Football Twitter: @BYUFootball

BYU Game Notes Twitter: @BYUgamenotes (Follow this account for the most up-to-date notes and milestones

during games)

BYU Athletic Communications: @BYUCougarsPR (Follow this account for news and press releases)

Instagram: BYUcougars, BYUfootball

Facebook: BYU Football

Head coach Kalani Sitake: @kalanifsitake Use the hashtags: #BYUFootball #GoCougs

BYUCOUGARS.COM

Please visit byucougars.com for press releases, updated player and coach bios, statistics, game notes, press conference transcripts and schedules. In addition, the site features numerous video highlights, interviews and features posted daily. On game day, use BYUCougars.com/pressbox

Collegepressbox.com is the official media website for BYU football and all FBS schools. Users may access and download weekly game notes, quotes, statistics, media guides, headshots, logos and more for BYU and other FBS schools. Login information will be distributed to accredited media or you can apply for a password by sending an email to password@collegepressbox.com.

LIVE RADIO AND STREAMING

Listen to Greg Wrubell, Hans Olsen and Mitchell Juergens as they present radio play-by-play on BYU Radio. Broadcasts can be heard via BYU Radio SiriusXM 143/KSL Newsradio 1160 AM/102.7 FM and network affiliates in Utah and Idaho. Live audio is also streamed at BYURadio.org and on the BYU Radio App.

BYUTV PREGAME AND POSTGAME SHOWS

Watch the football pregame show Countdown to Kickoff two hours before every kickoff and after the game tune into BYU Football Postgame on BYUtv and byutv.org.

MEDIA AVAILABILITY

If you have a specific interview request for the week's availability sessions for defense and offense send to Kenny Cox (kenny cox@byu.edu) no later than 24 hours before each media availability session. The requests help determine the interviews for the week in the general zoom or smaller group or individual Zoom depending on the requests and the player/coach availability.

ATHLETIC STAFF INTERVIEWS

Interview requests for director of athletics Tom Holmoe or any other member of the athletic administration should be directed to associate director of athletics for communications Jon McBride at jonathanmcbride@byu.edu.

POSTGAME MEDIA AVAILABILITY

After home games, postgame press conference will be conducted in person at LaVell Edwards Stadium. At the discretion of the visiting team, opponent interviews will be conducted in person in the visiting media room. Coach Sitake and select players will be available following the NCAA mandatory cooling off period. A direct video feed will also be sent to the press box from the BYU postgame press conference. A basic transcript of Sitake's comments from the postgame press conference will be provided with additional player quotes upon availability. For road games, BYU will conduct interviews in-person as directed by site host.

POLICY REMINDERS

Other than during the recognized interview times indicated, interviews and information inquiries must be initiated and arranged through the Athletic Communications office prior to being conducted. Media members should not contact directly BYU players, coaches, support staff or other athletic department personnel for any reason. Some players may not be available depending on circumstances such as classes, exams or other obligations. We support and maintain the philosophy that reports submitted via blog, Twitter or any other form of social media or mass communication should maintain the same standards of professional conduct, judgment and ethics as would any reports broadcast or published by your organization under the scrutiny of standard professional editorial guidelines and principles. We request your cooperation in our efforts to maintain a professional environment.



THIS IS COUGAR COUNTRY

- Entering 2023, the Cougars rank No. 8 in total wins over the past 50 seasons, winning 431 games. Only Ohio State, Oklahoma, Alabama, Georgia, Nebraska, Michigan and Penn State have won more. Over the past 11 seasons during BYU's run as an independent, the Cougars went 99-56, ranking No. 18 in college football in total wins the last 11 years.
- After attending its 40th bowl game last season, **BYU ranks No. 20 in bowl invitations.**
- The Cougars have also spent 266 weeks in the Associated Press Top 25, ranking No. 36 overall in college football.
- BYU boasts 23 total conference championships in its history, which ranks No. 15 in college football history.
- Players at BYU have won the Heisman Trophy, Maxwell Award, Doak Walker Award, Outland Trophy, Sammy Baugh and Davey O'Brien Awards.
- BYU has had 14 consensus All-Americans and touts seven College Football Hall of Fame members, including legendary head coach LaVell Edwards.
- BYU won the 1984 National Championship, one of just 42 schools to claim a title.



REMEMBERING LAVELL EDWARDS

Legendary BYU head football coach LaVell Edwards passed away Dec. 29, 2016 at the age of 86 surrounded by his wife Patti and their family.

Edwards, a coaching icon in college football, led the Cougars for 29 seasons from 1972 to 2000. He amassed 257 victories, which ranks eighth in NCAA Division I history. In addition, Edwards led BYU to the 1984 National Championship and was inducted into the College Football Hall of Fame in 2004. Before Edwards, BYU had won just 173 games in over 49 seasons and had never been to a bowl game. Since Edwards, the Cougars have won 438 games and attended 40 bowl games.

Known for his stoic sideline demeanor and quick-witted humor, Edwards was once labeled by USA Today as a "national coaching treasure." Beloved not only in coaching circles and all of Cougar Nation, but especially by the many hundreds of players under his tutelage, including current head coach Kalani Sitake who was a fullback and team captain for the Cougars.

POLYNESIAN PIPELINE

The Polynesian Islands have become a hotbed for recruiting in recent years, but BYU has been one of the pioneers in bringing these players from Tonga, Samoa, the Hawaiian Islands and all of Polynesia to the forefront of college football since the early 1950s. About 40 members of the current roster are of Polynesian descent.

Kalani Sitake was named BYU's 14th head coach on Dec. 19, 2015, becoming the first Tongan head football coach in the NCAA. His staff includes Polynesians Fesi Sitake Harvey Unga, Justin Ena, Jack Damuni, Al Pupunu and Vince Feula.

FORMER PLAYERS ON STAFF

There are 17 former BYU football players on the football and athletic administration staff. Members of the staff were part of Cougar teams that won the 1980 "Miracle Bowl," the 1984 National Championship, 1996 Cotton Bowl along with many other accolades

1904 National Gran	nhionanih,	1990 COLLOIT DOWN	along with many other accolates.
Tom Holmoe	DB	1978-82	Athletic Director
Kalani Sitake	RB/FB	1994, 97-00	Head Football Coach
Chad Lewis	TE	1993-96	Associate AD/Development
Lee Johnson	Р	1980-84	Assistant Development Director
Robbie Bosco	QB	1981-85	Varsity Club/Development
Fui Vakapuna	RB	2002-03, 06-08	Assistant to the AD
Aaron Roderick	WR	1996-98	Pass Game Coordinator/Quarterbacks
Jernaro Gilford	DB	1999-03	Cornerbacks
Justin Ena	LB	1997-01	Linebackers
Kelly Poppinga	LB	2006-07	Special Teams Coordinator/DE
Harvey Unga	RB	2006-09	Running backs
Jack Damuni	DB	1993-94	Director of Football Relations
Vince Feula	DL	2004-05	Director of Recruiting
Jan Jorgensen	DL	2005-2009	Football Analyst
Gavin Fowler	DB	2011, 14-18	Football Analyst
Coleby Clawson	LB	2008-09	Director of FB Athletic Performance
Terrance Motley	OL	2011	Director of FB Rehabilitation
•			



LAVELL EDWARDS STADIUM

LaVell Edwards Stadium with its 63,470-seat capacity is home to BYU football. Originally Cougar Stadium, it was built in 1964 and seated 30,000. It was expanded in 1982 to seat 65,000 permanent seats before official capacity became 63,470 after various refurbishments. It was renamed LaVell Edwards Stadium in 2000 at Coach Edwards' final home game of his career. Stadium record: 260-84 (.756) 2023: 4-0

FAMILY AFFAIR

Jack Damuni

DB (1986-88)

Kyle Roberts DB (1987, 90-93)

FATHERS AND SONS

Raider Damuni, S

BYU has a family legacy unique to many other institutions. This year's squad features 12 players with fathers who also played football at BYU.

	S (1993-94)
Cade Fennegen, QB	Garth Fennegan
	DB (1990-93)
Brayden Keim, OL	Mike Keim
	OL (1987-90)
Marcus McKenzie, CB	Brian McKenzie
	RB (1996-97)

Brent Nyberg AVERAGE AGE Hobbs Nybera, WR Connor Pay, OL

Isaac, Preston Rex, TE (1986, 89-92) Rodney Rice

Chase Roberts, WR

Quenton Rice, DB

Bentley Redden, TE

Petey Tuipulotu, S Peter Tuipulotu RB (1987-91)

BROTHERS IN ARMS

BYU also has four sets of brothers on the current roster

Moa Aisea and Sione Rehkow Ryan and Landon Isaac and Preston Rex Austin and Dalton Riggs

MARRIED PLAYERS

There are 31 members of the team that are married and 10 have children.

WR (1989-90) The average age of BYU's player is Garry Pay, 21.7 years old entering the 2023 OL (1986, 89-92) season. BYU's youngest player was 17 Matt Redden during fall camp and turned 18 just be-DE (1989-92095) fore the season started while its oldest Byron Rex will turn 27 during the season.

HONORING SIONE VEIKOSO

BYU offensive lineman Sione Veikoso passed away Dec. 30, 2022 in a tragic construction accident in his hometown of Kailua., Hawai'i. Sione, a 6-foot-7, 305-pound offensive lineman, played in one game in 2022 as a redshirt freshman after transferring from Arizona State. He played in one game for the Sun Devils during a redshirt 2021 season. Sione, 22 years old, prepped at Kailua High School in Hawai'i, and later served a full-time mission for The Church of Jesus Christ of Latter-day Saints in Manaus, Brazil, from 2018-20. The team honors him for the 2023 season with a special "72" helmet sticker, a flag carried by a member of the team each game and with a "72" jersey graphic on the lower wall of the stands in the southeast corner of LaVell Edwards Stadium by the BYU tunnel to the locker room. The team will also keep his locker open, with his name and equipment in it for the 2023 season.

FAITH, FOOTBALL, MISSIONS - 4

THE CHURCH OF JESUS CHRIST OF LATTER-DAY SAINTS

The Church of Jesus Christ of Latter-day Saints is a worldwide faith of over 17 million members centered on the belief that everyone on earth is a son or daughter of a loving God and that His Son, Jesus Christ, saved the world from sin and death. Jesus Christ invites all of God's children to come unto, follow, and become more like Him. The Church has over 30,000 congregations in more than 160 countries and territories.

The establishment of the Brigham Young Academy in 1875 offered an academically stimulating and gospel-oriented education to 29 students. The one-acre school grounds presided over by Karl G. Maeser have since developed into nearly 600 acres and more than 300 buildings. Today, BYU provides an outstanding education in an atmosphere consistent with the standards and principles of its sponsor, The Church of Jesus Christ of Latter-day Saints. The University is widely recognized for its deep commitments to inspired religious values and rigorous intellectual learning.

Missionary service has been a staple within the BYU football program since its inception. Nearly half of all current BYU football players have served full-time, voluntary missions for The Church of Jesus Christ of Latter-day Saints. That is routinely the case. While those within the Church understand the details of what a mission entails, they can be foreign to those not of the faith.

The Church's missionary program is one of its most recognized characteristics. Latter-day Saint missionaries can be seen on the streets of hundreds of major cities in the world as well as in thousands of smaller communities. Missions last 18 months to two years. They are voluntary and self-funded. BYU student-athletes who chose to serve missions do so out of a love for Jesus Christ and a desire to serve others. Some BYU student-athletes elect to fulfill their missionary service after they graduate high school and defer their enrollment to BYU. Others take a break from studying and competing at BYU and perform their missionary service partway through their time as a student-athlete. Missionaries receive their assignment from Church headquarters and are sent to countries all throughout the world where governments allow the Church to operate. Missionaries do not request their area of assignment and do not know beforehand whether they will be required to learn a language. Due in part to the many international missionary service experiences among BYU students, more than 60 percent of the BYU student body speaks a second language.

- 65 players on the current roster served missions
- They served in 29 different countries
- They speak 16 different languages
- 54 players speak a language other than English

We request that those referring to missions use terms such as "serving a mission," "full-time mission," "two-year mission," "missionary service," "Latter-day Saint mission," and "a mission for The Church of Jesus Christ of Latter-day Saints." We request that those referring to missions do not refer to missions as "mission trips," "Mormon missions" or "LDS missions." More information about using the full name of The Church of Jesus Christ of Latter-day Saints in the Church's style guide.

HONOR CODE

The Honor Code helps maintain this learning environment. Initiated by students in 1949, the Honor Code helps accomplish the mission to build disciples of Jesus Christ. As faculty, administration, staff, and students voluntarily commit to conduct their lives in accordance with the principles of the gospel of Jesus Christ, they strive to maintain the highest standards in their personal conduct regarding honor, integrity, morality, and consideration of others.



Wide receiver Koa Eldredge served in Milwaukee, Wisconsin, but served in a Hmong community learning the language and culture



Running back Enoch Nawahine spent his service in Zambia (Africa) and learned to speak Chichewa.



Linebacker Ace Kaufusi served in San Jose, California, speaking English.



Linebacker Max Tooley went to the London, England mission but served among the Chinese, learning the language.

Players on the 2023 team who have served missions

Chaz Ah You Rancho Cucamonga, California Talan Alfrey Uruguay - Spanish Madrid, Spain - Spanish Tyler Batty Pittsburgh, Pennsylvania Jacob Boren Ty Burke Neuquen, Argentina - Spanish Guatamala City - Spanish Ben Bywater John Henry Daley Brasilia, Brazil - Portuguese Oakland, California - Tongan Raider Damuni Singapore and Malaysia - Malay and Chinese Sam Dawe Wyatt Dawe Birmingham, Alabama **Devin Downing** Eugene, Oregon Matthias Dunn Cordoba, Argentina - Spanish Koa Eldridge Milwaukee, Wisconsin - Hmong Ethan Erickson Tokyo, Japan - Japanese Mason Fakahua Auckland New Zealand - Tongan Cade Fennegan Rosario, Argentina - Spanish Will Ferrin Vancouver, Canada Lucky Finau Birmingham, Alabama Montevideo, Uruguay - Spanish Isaiah Glasker Harare, Zimbabwe - Shona and Ndebele Talmage Gunther Jake Griffin Durban, South Africa Cole Hagen Washington, DC - Spanish Ammon Hannemann Roseville, California Caden Haws St. George, Utah Nukuluve Helu Fresno, California - Tongan Weston Jones San Diego, California - Spanish Ace Kaufusi San Jose, California Scotland and Ireland Brayden Keim Kasen Krebs Boston, Massachusetts - Portuguese David Latu San Jose, California Tyler Little Conception, Chile - Spanish Logan Lutui Auckland, New Zealand - Tongan Atunaisa Mahe Nuku'alofa, Tonga - Tongan Sonny Makasini Nuku'alofa, Tonga - Tongan Marcus McKenzie Little Rock, Arkansas Bruce Mitchell Seattle, Washington Sione Moa Kingston, Jamaica - Patwa Simi Moala Nuku'alofa, Tonga - Tongan Phnom Penh, Cambodia - Cambodian Kade Moore **Enoch Nawahine** Lusaka, Zambia - Chichewa Connor Pay Washington, DC Atlanta, Georgia Ray Paulo Morgan Pyper Milan, Italy - Italian Bentley Redden Tokyo, Japan - Japanese Landon Rehkow Las Vegas, Nevada Ryan Rehkow London, England Isaac Rex Samoa - Samoan Preston Rex Osorno. Chile - Spanish Austin Riggs Zimbabwe - Ndeble, Xhosa and Shona Dalton Riggs Nuku'alofa, Tonga - Tongan Calgary, Canada - Tagalog Chase Roberts Hinckley Ropati Quezon City, Phillippines - Tagalog Bodie Schoonover Cape Town, South Africa Nuuletau Sellesin Houston, Texas - Spanish Ethan Slade Santiago, Chile - Spanish Justen Smith Buenos Aires, Argentina - Spanish Mata'ava Ta'ase Tokyo, Japan - Japanese Malae Tanuvasa Reno, Nevada Max Tooley London, England - Cantonese Petey Tuipulotu San José, Costa Rica - Spanish Tanner Wall Maceio, Brazil - Portuguese Crew Wakely Dallas, Texas Ben Ward Cordoba, Argentina - Spanish

Coaches who have served missions Oakland, California Kalani Sitake Jay Hill Puerto Rico - Spanish Aaron Roderick Bogata, Colombia - Spanish Fesi Sitake Riverside, California Kelly Popinga Ecuador - Spanish Pittsburgh, Pennsylvania Sione Po'uha Steve Clark Lima, Peru - Spanish



	BIG 12 STANDINGS											
TEAM	BIG 12	PCT.	HOME	AWAY	NEUTRAL	STREAK	OVERALL	PCT.	HOME	AWAY	NEUTRAL	STREAK
Texas	6-1	.857	3-0	3-0	0-1	W4	9-1	.900	5-0	4-0	0-1	W4
Oklahoma State	5-2	.714	4-0	1-2	0-0	L1	7-3	.700	5-1	2-2	0-0	L1
Oklahoma	5-2	.714	3-0	1-2	1-0	W1	8-2	.800	5-0	2-2	1-0	W1
Kansas State	5-2	.714	4-0	1-2	0-0	W1	7-3	.700	6-0	1-3	0-0	W1
Iowa State	5-2	.714	2-1	3-1	0-0	W1	6-4	.600	3-2	3-2	0-0	W1
West Virginia	4-3	.571	2-1	2-2	0-0	L1	6-4	.600	4-1	2-3	0-0	L1
Texas Tech	4-3	.571	2-1	2-2	0-0	W2	5-5	.500	3-2	2-3	0-0	W2
Kansas	4-3	.571	3-1	1-2	0-0	L1	7-3	.700	5-1	2-2	0-0	L1
BYU	2-5	.286	2-1	0-4	0-0	L3	5-5	.500	4-1	1-4	0-0	L3
TCU	2-5	.286	1-2	1-3	0-0	L3	4-6	.400	3-3	1-3	0-0	L3
Houston	2-5	.286	1-3	1-2	0-0	L1	4-6	.400	3-3	1-3	0-0	L1
Baylor	2-5	.286	0-4	2-1	0-0	L3	3-7	.300	1-6	2-1	0-0	L3
UCF	2-5	.286	1-2	1-3	0-0	W2	5-5	.500	3-2	2-3	0-0	W2
Cincinnati	1-6	.143	0-4	1-2	0-0	W1	3-7	.300	1-5	2-2	0-0	W1

FIRST YEAR IN THE BIG 12 CONFERENCE

BYU embarks on its inaugural season as a member of the Big 12 Conference after 12 years as an independent program. The Cougars finished the Independence Era with a record of 99-56. The 99 wins tied for No. 18 in college football over those 11 seasons. The Cougars enter the league, along with newcomers Cincinnati, Houston and UCF, looking to make an immediate competitive impact. BYU has faced every member of the current Big 12 makeup, with an all-time record of 24-23 against members of the conference (entering 2023).

BIG 12 BIOGRAPHY

The Big 12 enters its 28th year as one of the nation's premier athletic conferences under the direction of Commissioner Brett Yormark. In his brief time at the helm, Yormark has elevated the Conference to new heights, placing an emphasis on marketing, brand building and storytelling that has resonated across the college athletics landscape. The Big 12 is comprised of 14 institutions after welcoming BYU, UCF, Cincinnati and Houston on July 1, 2023. TCU and West Virginia were the first new additions since inception when they joined the league on July 1, 2012. Baylor, Iowa State, Kansas, Kansas State, Oklahoma, Oklahoma State, Texas and Texas Tech are legacy members. In 2024, the Big 12 will add Utah, Colorado, Arizona and Arizona State as Texas and Oklahoma will depart for the SEC, giving the Big 12 a total of 16 member institutions for the 2024 season.

The 2022-23 academic year saw the Conference reach new frontiers with TCU becoming the first league school to reach the College Football Playoff National Championship game. Texas captured the NCAA Women's Volleyball title as well as the Women's Outdoor Track & Field national championship. Oklahoma earned its second straight NCAA Women's Gymnastics trophy and was crowned Women's College World Series champions for the third consecutive season. NCAA Championship runner-up finishes were notched by Oklahoma State Men's Cross Country, Texas Women's Swimming & Diving and UT Women's Indoor Track & Field. NCAA individual titles were collected by 23 student-athletes. The Big 12 tied its own record as the only league to place 70 percent of men's basketball teams in the NCAA Championship and 80 percent of football squads in bowl games in the same academic year, also accomplishing the feat in 2017-18.

				BI	G 12 C(OMPOS	SITE SO	CHEDU	LE					
	9/02	9/09	9/16	9/23	9/30	10/07	10/14	10/21	10/28	11/04	11/11	11/18	11/25	12/02
野	*	뱅	F	~	The state of the s	Ŧ	BYE	<u>Č</u>	21.Marie	H	**	TCU	*	
3	SH	₽	-	\$	Č	BYE	TCU	T	~	*	STATE	ම	<u> A</u>	
U.	(Thurs)	•	V	R.	퇀		BYE	Ð	*	<u>Ë</u>	<u> </u>	Ħ	ų,	DR.
<u> </u>	<u>EKU</u>	Patt	M	9	(Fri)	BYE	STATE	퇀		Up	ų,	>>	\$	PEPPER BIG
H	*	R	TCU	SH	Ŧ	BYE	(Thurs)	*	7	퇀	Ë	<u> </u>	U _F	Ĕ,
STATE		2 8			Đ	TCU	Ë	BYE	昼	\$	€	*	*	
*	(Thurs)	I	WEVADA .	•	*	Up.	<u> </u>	BYE	Q	STATE	Ŧ	€.	Ë	12 FOOTBALL
~	SELO	T	®	Te _F	BYE	(Fri)	Ŧ	TCU	Ч	*	퇀	\$	STATE	ОТВА
ø	*	*	Tulsa	<u>Ĉ</u>	giAir	(Dallas)	BYE	U.	\$	<u> </u>	*	②	TCU	
4	6	*	@	534 03	BYE	(711)	\$	*	<u>Č</u>	Ð	The second	H	•	HAMI
TCU	P	·N	H	*	*	STATE	•	**	BYE	Tr (Thurs)	*	町	Q	CHAMPIONSHIP
*	R	(4)	*	Đ	\$	(Dafas)	BYE	H	•	7	TCU		T	HIP
Ŧ	*	0	₽	≫	H	町	€.	•	BYE	TCU (Thurs)	\$	T.	(Pri)	
*		p	Patt	T	TCU	BYE	H (Dura)	<u> </u>	Up-	•	Ð	<u>Č</u>	퇀	

RK	TEAN	4	REC	PTS	TREND
1	G	Georgia (54)	10-0	1540	1.21
2	M	Michigan (7)	10-0	1464	+
3	pi S ite	Ohio State (1)	10-0	1433	-
4	0	Florida State	10-0	1366	-
5	W	Washington	10-0	1322	11.5
6	O	Oregon	9-1	1218	-
7	~	Texas	9-1	1180	
8	A	Alabama	9-1	1141	-
9	•	Louisville	9-1	1002	12
10	-	Oregon State	8-2	934	12
11	0	Missouri	8-2	917	↑5
12	•	Penn State	8-2	857	√ 3
13	Ob Mas	Ole Miss	8-2	810	√ 3
14	Q	Oklahoma	8-2	733	13
15	LSU	LSU	7-3	703	13
16	じ	Utah	7-3	543	√ 3
17		Tulane	9-1	412	13
18	-	James Madison	10-0	405	13
19	A	Arizona	7-3	387	14
20	*	Notre Dame	7-3	359	12
21	T	Tennessee	7-3	333	√ 7
22	63	North Carolina	8-2	265	12
23	*	Kansas State	7-3	240	NR
24	180	Oklahoma State	7-3	178	√ 9
25	1	Liberty	10-0	133	_

Complete Rankings

Others receiving votes: Iowa 111, Kansas 83, Toledo 51, Fresno State 13, USC 5, SMU 4, UNLV 4, NC State 2, Texas A&M 1, Miami (OH) 1

Dropped from rankings: Kansas 19

AFCA Coaches Poll

RK	TEAM	4	REC	PTS	TREND
1	G	Georgia (58)	10-0	1591	-
2	M	Michigan (3)	10-0	1479	-
3	pi S re	Ohio State (3)	10-0	1467	-
4	0	Florida State	10-0	1428	-
5	W	Washington	10-0	1358	4
6	O	Oregon	9-1	1256	-
7	~	Texas	9-1	1207	-
8	A	Alabama	9-1	1197	-
9		Louisville	9-1	1042	1 2
10	-	Oregon State	8-2	945	13
11	1	Missouri	8-2	937	1 4
12	(Penn State	8-2	890	√ 3
13	Q	Oklahoma	8-2	817	13
14	06 704	Ole Miss	8-2	815	↓ 4
15	LSU	LSU	7-3	667	^4
16	낻	Utah	7-3	531	↓ 2
17		Tulane	9-1	434	13
18	1	Notre Dame	7-3	424	14
19	T	Tennessee	7-3	401	↓ 7
20	6	North Carolina	8-2	387	13
21	dimu	James Madison	10-0	343	-
22	A	Arizona	7-3	295	1 2
23	*	Iowa	8-2	252	NR
24	~	Kansas State	7-3	216	NR
25	1130	Oklahoma State	7-3	145	√ 8

Complete Rankings

Others receiving votes: Kansas 90, Liberty 79, SMU 27, UNLV 24, Toledo 16, NC State 16, USC 7, Fresno State 6, Troy 5, Air Force 5, Memphis 1

Dropped from rankings: Kansas 18, Fresno State 25



GENERAL INFO

University Established: 1890

Enrollment: 31,655

Home: Gaylord Family Oklahoma Memorial Stadium (86,112) | Norman, Okla. 2022 Season: 6-7 (3-6) — Oklahoma opened the season with three dominant wins including a 49-14 victory at Nebraska. The Sooners then lost three-straight and stumbled

in a 35-32 Cheez-It Bowl thriller versus No. 13 Florida State.

Conference Championships: 50 National Championships: 7 Bowl Game Appearances: 56 All-Time Record: 934-338-53 (.725)

Weeks in AP Poll: 882 Consensus All-Americans: 82

Heisman Winners: 7

COACHING STAFF

Head Coach: Brent Venables

- Second season at Oklahoma (2022-)
- Clemson defensive coordinator (2012-21)
- Oklahoma defensive coordinator (2004-11)
- Oklahoma co-defensive coordinator (1999-2003)
- Kansas State linebackers coach (1996-98)
- Played linebacker at Kansas State (1991-92)
 Offensive Coordinator/Quarterbacks: Jeff Lebby

Defensive Coordinator: Ted Roof

Associate Head Coach/Co-Defensive Coordinator: Todd Bates

Offensive Line: Bill Bedenbaugh Defensive Ends: Miguel Chavis Tight Ends: Joe Jon Finley Safeties: Brandon Hall

Running Backs: DeMarco Murray

Co-Defensive Coordinator/Cornerbacks/Nickels: Jay Valai

BYU-Oklahoma Series

- 2023 marks the third all-time meeting.
- Series Record: 2-0 (BYU leads)
- Last Meeting: No. 20 BYU 14, No. 3 Oklahoma 13 (Sept. 5, 2009, Arlington, Texas)
- First Meeting: No. 22 BYU 31, Oklahoma 6 (Dec. 29, 1994, Tucson, Arizona) Copper Bowl

Did you know?

Oklahoma head coach Brent Venables has coached against BYU twice before, losing both meetings. Venables coached linebackers at Kansas State when the Cougars beat the Wildcats 19-15 to win the Cotton Bowl Classic on New Year's Day 1997. Most recently, Venables was the Sooners' defensive coordinator when No. 20 BYU upset No. 3 Oklahoma 14-13 in Arlington, Texas on Sept. 5, 2009.



Saturday, Nov. 18 | ESPN LaVell Edwards Stadium (63,470) | Provo, UT

Statistic	National Conference			
Statistic	Rank	Rank	Value	
3rd Down Conversion Pct (130 ranked)	94	13	0.364	
3rd Down Conversion Pct Defense (130 ranked)	31	4	0.346	
4th Down Conversion Pct (130 ranked)	5	1	0.750	
4th Down Conversion Pct Defense (129 ranked)	101	11	0.591	
Blocked Kicks (46 ranked)	46	8	1	
Blocked Kicks Allowed (130 ranked)	99	11	2	
Blocked Punts (14 ranked)	14	2	1	
Blocked Punts Allowed (129 ranked)	82	7	1	
Completion Percentage (130 ranked)	53	8	0.629	
Defensive TDs (46 ranked)	46	5	1	
Fewest Penalties (130 ranked)	22	3	44	
Fewest Penalties Per Game (130 ranked)	22	3	4.89	
Fewest Penalty Yards (130 ranked)	27	5	389	
Fewest Penalty Yards Per Game (130 ranked)	27	5	43.22	
First Downs Defense (129 ranked)	42	3	165	
First Downs Offense (130 ranked)	121	14	146	
Fumbles Lost (130 ranked)	2	1	1	
Fumbles Recovered (126 ranked)	126	14	1	
Kickoff Return Defense (130 ranked)	71	8	20.11	
Kickoff Returns (130 ranked)	2	1	32.00	
Net Punting (130 ranked)	69	10	38.96	
Passes Had Intercepted (130 ranked)	53	7	7	
Passes Intercepted (130 ranked)	5	2	13	
Passing Offense (130 ranked)	75	12	219.7	
Passing Yards Allowed (130 ranked)	49	3	212.6	
Passing Yards per Completion (130 ranked)	78	9	11.56	
Punt Return Defense (130 ranked)	56	9	6.83	
Punt Returns (130 ranked)	84	9	6.83	
Red Zone Defense (130 ranked)	49	7	0.808	
Red Zone Offense (130 ranked)	19	1	0.920	
Rushing Defense (130 ranked)	29	2	117.7	
Rushing Offense (130 ranked)	106	12	117.6	
Sacks Allowed (130 ranked)	6	1	0.89	
Scoring Defense (130 ranked)	31	4	20.7	
Scoring Offense (130 ranked)	88	12	23.6	
Tackles for Loss Allowed (128 ranked)	44	8	5.00	
Team Passing Efficiency (130 ranked)	64	7	134.55	
Team Passing Efficiency Defense (130 ranked)	14	1	112.23	
Team Sacks (129 ranked)	112	13	1.56	
Team Tackles for Loss (130 ranked)	93	11	5.1	
Time of Possession (130 ranked)	55	7	30:26	
Total Defense (130 ranked)	28	1	330.2	
Total Offense (130 ranked)	102	13	337.2	
	102	3	0.67	
Turnover Margin (130 ranked)	19	6	0.67	
Turnovers Gained (130 ranked) Turnovers Lost (130 ranked)	14	1	8	
	52	7	0.556	

IOWA STATE 2023 SCHEDULE Date Opponent Result/Location Sept. 2 vs. Northern Iowa Ames. Iowa

Sept. 2	vs. Northern Iowa	Ames, Iowa
Sept. 9	vs. lowa	Ames, Iowa
Sept. 16	at Ohio	Athens, Ohio
Sept. 23	vs. Oklahoma State	Ames, Iowa
Sept. 30	at Oklahoma	Norman, Okla.
Oct. 7	vs. TCU	Ames, Iowa
Oct. 14	at Cincinnati	Cincinnati, Ohio
Oct. 28	at Baylor	Waco, Texas
Nov. 4	vs. Kansas	Ames, Iowa
Nov. 11	at BYU	Provo, Utah
Nov. 18	vs. Texas	Ames, Iowa
Nov. 25	at Kansas State	Manhattan, Ks.

	MERICAL ROSTER	_	#	NAME	POS.	НТ.	WT.	YR.	HOMETOWN/LAST SCHOOL
No.	Name Epps, Kody	Pos. WR	3 25	Ah You, Chaz Alfrey, Talan	LB S	6-2 6-2	220 205	R-Sr. R-So.	Saratoga Springs, UT/Westlake HS Auburn, WA / Auburn Mountainview HS
)	Robinson, Jakob	CB	35 13	Allen, Zion Bagnah, Isaiah	CB DE	6-1 6-4	160 235	R-Fr. R-Jr.	Stockton, CA / Manteca HS Lethbridge, Can. / Boise State
	Harper, Micah Hill, Keanu	S WR	19	Bamba, Mory	CB	6-3	185	R-Jr.	Menomonee Falls, WL / Tyler JC
-	Bywater, Ben Roberts, Chase	LB WR	92 15	Batty, Tyler Billoups, Nick	DE QB	6-5 6-1	270 200	Jr. R-So.	Payson, UT / Payson HS San Clemente, CA / San Clemente HS
3	Ah You, Chaz	LB	20	Boren, Jacob	CB	5-9	175	Sr.	Salt Lake City, UT / Highland HS
}	Robbins, Aidan Christensen, Caleb	RB CB	19 32	Bowers, Jackson Burke, Ty	TE S	6-5 6-1	245 180	Fr. Fr.	Mesa, AZ / Mountainview HS Syracuse, UT / Syracuse HS
ļ	Davis, Miles	RB	18	Burton, Ryder	QB	6-2	205	Fr.	Syracuse, UT / Syracuse HS Syringville, UT / Springville HS Salt Lake City, UT / Olympus HS Richfield, UT / Richfield HS Smithfield, UT / Richfield HS Smithfield, UT / Struck HS
, ,	Heckard, Eddie Lassiter, Darius	CB WR	2 79	Bywater, Ben Chidester, Kaden	LB OL	6-3 6-8	235 300	R-Jr. Fr.	Richfield, UT / Richfield HS
,	Garrett, Kamden Ropati, Hinckley	CB RB	49	Christensen, Caleb Coleman, Nason	CB	5-10 6-2	183	Jr.	SHILLINGIA, OT / SKY VIEW IIS
0	Slovis, Kedon	QB	91	Cravens, Jackson	TE DT	6-2	225 305	Fr. R-Sr.	Chandler, AZ / Chandler HS Provo, UT / Boise State
0	Vongphachanh, AJ Fennegan, Cade	LB QB	46 33	Daley, John Henry Damuni, Raider	DE S	6-5 6-1	230 210	Fr. Fr.	Alpine, UT / Lone Peak HS Provo, UT / Timpview HS
1	Taggart, Harrison	LB	43	Danielson, Naseri	LB	6-0	205	Fr.	Stockton, CA / St. Mary's HS Las Vegas, NV / Las Vegas HS
2	Moore, Malik Retzlaff, Jake	S QB	4 75	Davis, Miles Dawe, Sam	RB OL	6-0 6-3	215 305	R-So. R-Fr.	Las Vegas, NV / Las Vegas HS Spanish Fork, UT /Spanish Fork HS
3	Bagnah, Isaiah	DE	98	Dawe, Sam Dawe, Wyatt	DT	6-0	295	So.	Spanish Fork, UT /Spanish Fork HS Pleasant Grove, UT / Southern Utah
3 5	Phillips, Jojo Billoups, Nick	WR QB	31 88	Doe, Kevin Downing, Devin	WR WR	6-3 6-1	190 190	Fr. Fr.	Salt Lake City, UT / East HS American Fork, UT / American Fork HS
5	Ebunoha, Chika Glasker, Isaiah	S LB	29 97	Dunlap, Jayden	CB	6-0	173	Jr.	Carson, CA / Cerritos College
6	Hagen, Cole	QB	15	Dunn, Matthias Ebunoha, Chika	K S	6-0 6-0	200 185	Fr. R-Fr.	Heber City, UT/ Wasatch HS Tucson, AZ / Marana HS
7	Marion, Keelan Burton, Ryder	WR QB	56 80	Eichorn, Jake	OL WR	6-5 5-11	295 195	R-So.	Beaver, UT / Weber State Honolulu, HI / Punahou HS
8	Kaufusi, Ace	LB	0	Eldredge, Koa Epps, Kody	WR	5-11	187	Fr. R-So.	Los Angeles, CA / Mater Dei HS
9	Bamba, Mory Bowers, Jackson	CB TE	87 54	Erickson, Ethan Esera, Siale	TE LB	6-5 6-3	235 245	R-So. Fr.	Laie, HI / Kahuku HS Provo, UT / Timpview HS
20	Boren, Jacob	CB	76	Etienne, Caleb	0L	6-8	330	R-Jr.	New Orleans, LA / Oklahoma State Cedar City, UT / Cedar City HS
21	Smith, Deion Flowers, Dylan	RB CB	22 68	Fakahua, Mason Falaniko, Peter	TE OL	6-2 6-3	240 315	Jr. R-Fr.	Cedar City, UT / Cedar City HS St George LIT / Pine View HS
21	Nawahine, Enoch Fakahua, Mason	RB TE	11	Fennegan, Cade	QB	6-2	190	R-So.	St. George, UT / Pine View HS Dallas, TX / Woodrow Wilson HS
22	Hannemann, Ammon	LB	44	Ferrin, Will Finau, Lucky	K LB	6-3 5-11	175 225	R-So. Fr.	Kaysville, UT / Boise State Sandy UT / Alta HS
	Nyberg, Hobbs Rehkow, Ryan	WR P/K	65	Fitzgerald, lan	0L	6-6	305	R-Sr.	Hawthorn Woods, IL / Missouri State Playa Del Ray, CA / Southern Utah Las Vegas, NV / Weber State
25	Alfrey, Talan	S	21 7	Flowers, Dylan Garrett, Kamden	CB CB	5-11 5-11	180 185	R-So. Sr.	Playa Del Ray, CA / Southern Utah Las Vegas, NV / Weber State
	Slade, Ethan Martin, LJ	S RB	16	Glasker, Isaiah	LB	6-5	220	R-Fr.	South Jordan, UT/Bingham HS
27	Rex, Preston	S S	77 36	Griffin, Jake Gunther, Talmage	OL WR	6-5 5-11	285 190	Fr. R-Jr.	Mesa, AZ / Red Mountain HS Highland, UT / Lone Peak HS
	Wall, Tanner Dunlap, Jayden	CB	16	Gunther, Talmage Hagen, Cole	QB	6-1	185	Fr.	Draper, UT / Corner Canyon HS
29 30	Hill, Jake Hall, Miles	WR LB	30 22	Hall, Miles Hannemann, Ammon	LB LB	6-1 6-2	205 218	Fr. R-Jr.	St. George, UT / Skyline HS Highland, UT / Lone Peak HS
30	Helu, Nukuluve	RB	1 95	Harper, Micah Haws, Caden	S DT	5-10 6-2	192 310	R-So. R-Jr.	Chandler, AZ / Basha HS Little Rock, AR / Pulaski Academy
	Rice, Quenton Doe, Kevin	CB WR	5	Heckard, Eddie	CB	5-10	190	R-Sr.	Las Vegas, NV / Weber State Tooele, UT / Tooele HS
31	Tooley, Max	LB	30 86	Helu, Nukuluve Henry, Dom	RB WR	6-1 5-11	215 175	Fr. R-Fr.	Tooele, UT / Tooele HS St. Augustine, FL / Nease HS
32 32	McKenzie, Marcus Burke, Ty	CB S	29	Hill, Jake	WR	6-2	190	Fr.	St. George, UT / Snow Canyon HS Euless, TX / Trinity HS
33	Damuni, Raider	S	1 53	Hill, Keanu Jackson, Fisher	WR LB	6-4 6-5	215 230	R-Jr. Jr.	Euless, TX / Trinity HS South Jordan, UT / Herriman HS
84 85	Kaufusi, Maika Allen, Zion	LB CB	36	Johnson, Evan	CB	6-0	175	R-Fr.	Monterey, CA / Stevenson HS
35 36	Redden, Bentley Gunther, Talmage	TE WR	73 37	Jones, Weston Kapisi, Jordan	OL K	6-5 6-0	285 190	Fr. Fr.	Romeo, MI / Romeo HS Honolulu, HI / Punahou HS
36	Johnson, Evan	CB	18	Kaufusi, Ace	LB	6-4	218	Fr.	Kahuku, HI / Kahuku HS
37 37	Kapisi, Jordan Tanuvasa, Malae	K	34 64	Kaufusi, Maika Keim, Brayden	LB OL	6-3 6-9	215 310	Fr. R-Jr.	Cottonwood Heights, UT / Alta HS Sandy, UT / Alta HS
88	Wakley, Crew	S	82 50	Kingston, Parker	WR LB	5-11	180	R-Fr.	Layton, UT / Roy HS
19 11	Rehkow, Landon Moa, Sione	P/K LB	61	Krebs, Kason Lapuaho, Weylin	0L	6-0 6-4	210 305	R-Fr. So.	Sunset Beach, HI / Southern Utah South Jordan, UT / Utah State
2	Paulo, Ray Tuipulotu, Petey	TE	5 90	Lassiter, Darius Latu, David	WR DT	6-3 6-4	210 300	R-Sr. So.	Chandler, AZ / Eastern Michigan Bountiful, UT / Snow College
13	Danielson, Naseri	S LB	60	Little, Tyler	0L	6-6	295	R-So.	Gridley, CA / Gridley HS / Butte College
14 16	Ferrin, Will Daley, John Henry	K DE	59 62	Lutui, Logan Mahe, Atunaisa	DE DT	6-2 6-1	250 315	R-Jr. R-Sr.	Gridley, CA / Gridley HS / Butte College West Valley City, UT / Weber State/Hunter H West Jordan, UT / West Jordan HS
17	Riggs, Dalton	LS	54	Maile, Paul	0L	6-2	300	R-Sr.	Salt Lake City, UT / Utah
18 19	Schoonover, Bodie Coleman, Nason	DE TE	51 93	Makasini, Sonny Mangelson, Blake	OL DE	6-3 6-5	320 260	R-Fr. Jr.	Provo, UT /Timpview HS Nephi, UT / Juab HS
19	Finau, Lucky Krebs, Kason	LB LB	17 27	Marion, Keelan	WR	6-0	200	R-So.	Atlanta, GA / Uconn El Paso, TX / Canutillo HS St. George, UT / Pine View HS Kamas, UT/South Summit HS
51	Makasini, Sonny	OL.	32	Martin, LJ McKenzie, Marcus	RB CB	6-2 5-11	205 172	Fr. Fr.	St. George, UT / Pine View HS
i2 i3	Ward, Ben Jackson, Fisher	OL LB	96 58	Mitchell, Bruce Moa, Aisea	DT DE	6-4 6-2	300 245	So. R-Fr.	Kamas, UT/South Summit HS North Ogden, UT/Weber HS
4	Esera, Siale	LB	41	Moa. Sione	LB	6-1	230	R-So.	North Ogden, UT/Weber HS
	Maile, Paul Paulo, Joseph	OL OL	69 89	Moala, Simi Moore, Kade	OL WR	6-7 5-11	310 185	R-Sr. R-So.	North Ogden, UT/Weber HS Inglewood, CA / Utah Lehi, UT / Lehi HS
6	Eichorn, Jake Sellesin, Nuuletau	0L	12	Moore, Malik	S	6-0	195	R-Sr.	San Diego, CA / Point Loma HS
8	Moa, Aisea	DE DE	21 94	Nawahine, Enoch Nelson, John	RB DT	5-11 6-4	210 280	R-So. Jr.	Kahuku, HI / Utah State Salem, UT / Salem Hills HS
9	Lutui, Logan Little, Tyler	DE OL	23 85	Nyberg, Hobbs Olsen, Anthony	WR	5-10	195	Jr.	Salem, UT / Salem Hills HS Dixie, UT / Dixie HS Salt Leke City, UT / Olympus HS
1	Lapuaho, Weylin	0L	74	Ostler, Trevin	TE OL	6-4 6-4	235 310	R-Fr. R-Fr.	Salt Lake City, UT / Olympus HS Bountiful, UT / Bountiful HS
4	Mahe, Atunaisa Keim, Brayden	DT OL	55 42	Paulo, Joseph Paulo, Ray	OL TE	6-8 6-3	330 255	Jr. R-Jr.	San Mateo, CA / College of San Mateo
5	Fitzgerald, lan	0L	70	Pay, Connor	0L	6-5	305	Jr.	Pago Pago, Samoa / Allan Hancock College Highland, UT / Lone Peak HS
9	Falaniko, Peter Moala, Simi	OL OL	13 35	Phillips, Jojo Redden, Bentley	WR TE	6-5 6-5	195 225	Fr. Fr.	Lancactor CA / Sierra Canyon HS
0	Pay, Connor Jones, Weston	ÖL OL	39	Rehkow, Landon	P/K	6-1	178	Fr.	San Clemente, CA / San Clemente HS Veradale, WA / Central Valley HS Spokane, WA / Central Valley HS
4 5	Ostler, Trevin Dawe, Sam	OL	24 12	Rehkow, Ryan Retzlaff, Jake	P/K QB	6-5 6-1	235 205	Jr. Jr.	
5 6	Dawe, Sam Etienne, Caleb	OL OL	83	Rex, Isaac	TE	6-6	255 193	R-Jr.	San Clemente, CA / San Clemente HS
7	Griffin, Jake	0L	27 30	Rex, Preston Rice, Quenton	S CB	6-0 6-1	195	R-Fr. R-So.	Corona, CA7 Riverside City College San Clemente, CA / San Clemente HS San Clemente, CA / San Clemente HS Las Vegas, NV / Faith Lutheran HS Eagle, ID / Eagle HS Eagle, ID / Eagle HS
8 9	Suamataia, Kingsley Chidester, Kaden	OL OL	84	Riggs, Austin	LS	6-4	230 225	Jr.	Eagle, ID / Eagle HS
0	Eldredge, Koa	WR	47 3	Riggs, Dalton Robbins, Aidan	LS RB	6-3 6-3	240	R-Fr. R-Jr.	Eagle, ID / Eagle HS Louisville, KY / UNLV
3	Kingston, Parker Rex, Isaac	WR TE	2	Roberts, Chase	WR	6-4 5-11	205 170	R-So.	Louisville, KY / UNLV Highland, UT / American Fork HS Orom, UT / Orom, HS / Utah, State
4	Riggs, Austin Olsen, Anthony	LS TE	7	Robinson, Jakob Ropati, Hinckley	CB RB	5-9	215 250	Jr. Sr.	Orem, UT / Orem HS / Utah State Downey, CA / Cerritos College
6	Henry, Dom	WR	48 56	Schoonover, Bodie Sellesin, Nuuletau	DE DE	6-3 6-1	250 247	R-Fr. R-So.	American Fork, UT / American Fork HS Woods Cross, UT / Weber State Orem, UT / Orem HS
7	Erickson, Ethan Downing, Devin	TE WR	90	Singh, Joshua Slade, Ethan	DT	6-0	275	R-So.	Orem, UT / Orem HS
39	Moore, Kade	WR	26 10	Slade, Ethan Slovis, Kedon	S QB	6-0 6-3	190 215	R-So. R-Sr.	Orem, UT / Orem HS
90 91	Latu, David Cravens, Jackson	DT DT	20	Smith, Deion	RB	6-0	200	R-Sr.	Houston, TX / Colorado Orem, UT/Orem HS
2	Batty, Tyler	DE	78 99	Suamataia, Kingsley Ta'ase, Mata'ava	OL TE	6-6 6-3	325	R-So. Jr.	Orem, UT/Orem HS Mesa, A7 / Southern Utah
	Mangelson, Blake Nelson, John	DE DT	11	Taggart, Harrison	LB	6-1	255 235	R-Fr.	Mesa, AZ / Southern Utah Draper, UT / Oregon
95	Haws, Caden	DT	37 31	Tanuvasa, Malae Tooley, Max	S LB	6-0 6-2	180 225	Fr. R-Sr.	Highland, UT / Skyridge High School Bountiful, UT / Bountiful HS
6	Mitchell, Bruce Dunn, Matthias	DT K	42	Tuipulotu, Petev	S	6-3	197	R-Fr.	Fort Mill. SC / Nation Ford HS
17	Dawe, Wyatt	K DT	10	Vongphachanh, AJ	LB	6-3	235 200	R-Sr. R-So.	Pasco, WA / Utah State
98	Singh, Joshua	DT	38	Wakley, Crew	S	6-0	/(11)	R-20	Sandy, Utah / Utah State Arlington, VA / Yorktown HS



Chaz Ah You Awe-You Tal-an AL-free Talan Alfrey Isaiah Bagnah BAN-Yah Mory Bamba More-ee BOM-bah Nick Billoups Bill-ups John Henry Daley Day-lee

Raider Damuni

Cade Fennegan

Chika Ebunoha Chee-kah Eb-oo-no-hah Jake Fichorn Eve-corn Siale Esera See-all-ay Es-air-uh Caleb Etienne Fe-tee-en Mason Fakahua FAH-ka-H00-ah Peter Falaniko Fah-la-nee-koh

Dah-MOO-nee

Fenn-uh-gan

Lucky Finau Fee-now Ammon Hannemann Amm-un Hann-uh-man Nukuluve Helu Noo-koo-loo-vay Hell-oo Ace Kaufusi Kah-foo-see

Maika Kaufusi Kah-foo-see Brayden Keim Kime (Like Dime with a K) Weylin Lapuaho Way-lin Lah-poo-ah-ho

David Latu Lah-too Logan Lutui Loo-TOO-ee AH-too-Nye-suh Atunaisa Mahe Ma-hay

Sonny Makasini Mah-kah-see-nee Blake Mangelson Main-gull-son Keel-an Marry-an Keelan Marion Aisea Moa EYE-say-uh Mo-uh Simi Moala See-mee Mo-all-uh

Malik Moore Mah-leek

Enoch Nawahine Ee-nock Nah-wah-hee-nay Ny (like eye)-berg **Hobbs Nyberg**

Powl-oo Paulo Morgan Pyper Piper Ryan Rehkow Ree-co Jake Retzlaff Retz-Loff Aidan Robbins A-Den Hinckley Ropati ROH-pah-tee

Skoo-nover Nuuletau Sellesin Noo-oo-leh-tau Sell-eh-sin

Joshua Singh Sing

Bodie Schoonover

Kedon Slovis KEE-den SLOH-vis Kingsley Suamataia Soo-uh-mah-tah-ee-uh Malae Tanuvasa Mah-lie Tah-noo-vah-suh Mata'ava Ta'ase Mah-TAH-vah Tah-say Petey Tuipulotu TOO-ee-Poo-loh-too AJ Vongphachan Vong-pa-chon Crew Wakley Wake-lee

Kalani Sitake kah-lah-nee see-tah-kay Fesi Sitake FES-ee see-tah-kay

Justin Ena FN-Uh Jernaro Gilford Jer-nar-oh Sione Po'uha See-oh-nay Po-00-ha

Harvey Unga Oong-ah

CAPTAINS

BYU will feature eight captains for the 2023 season designated by a "C" on the jersey. Quarterback Kedon Slovis, offensive linemen Connor Pay and Kingsley Suamataia, tight end Isaac Rex, linebackers Ben Bywater and AJ Vongphachanh, defensive end Tyler Batty and cornerback Eddie Heckard were all voted captains by their teammates.

In addition to the eight captains, there will be 10 co-captains, including wideouts Kody Epps, Keanu Hill and Chase Roberts, offensive lineman Paul Maile, running back Aidan Robbins, defensive tackle Atunaisa Mahe, linebacker Max Tooley, safety Malik Moore, cornerback Jakob Robinson and punter Ryan Rehkow



		OFFEI	NSE					DEFENS	E			
QB -or-	10 12 11	Kedon Slovis Jake Retzlaff Cade Fennegan	6-3 6-1 6-2	215 205 190	R-Sr. Jr. R-So.	SE	92 93 48	Tyler Batty Blake Mangelson Bodie Schoonover	6-5 6-5 6-3)	270 260 250	Jr. Jr. R-Fr.
RB -or-	3 27 20 4	Aidan Robbins LJ Martin Deion Smith	6-3 6-2 6-0 6-0	240 205 200 215	R-Jr. Fr. R-Sr. R-So.	N	62 95 99	Atunaisa Mahe Caden Haws Joshua Singh	6-1 6-2 6-0) -	315 310 275	R-Sr. R-Jr. R-So.
-or- WR -or-	5 0	Miles Davis Darius Lassiter Kody Epps	6-3 5-11	200 187	R-Sr. R-So.	T	91 90	Jackson Cravens David Latu	6-2 6-4	ļ	305 300	R-Sr. So.
-or- WR -or-	82 2 13	Parker Kingston Chase Roberts Jojo Phillips	5-11 6-4 6-5	180 205 210	R-Fr. R-So. Fr.	OE SAM	13 59 10	Isaiah Bagnah Logan Lutui AJ Vongphachanh	6-4 6-2 6-3	-	235 250 235	R-Jr. R-Jr. R-Sr.
WR -or-	1 1 17	Keanu Hill Keelan Marion	6-4 6-0	215 200	R-Jr. R-So.	-or-	41 53	Sione Moa Fisher Jackson	6-1 6-5)	230 230	R-So. Jr.
TE	83 99 19	Isaac Rex Mata'ava Ta'ase Jackson Bowers	6-6 6-3 6-5	255 255 240	R-Jr. Jr. Fr.	-or-	(11 54 18	Harrison Taggart Siale Esera Ace Kaufusi	6-1 6-3 6-4	}	235 245 218	R-Fr. Fr. Fr.
FB	22 42	Mason Fakahua Ray Paulo	6-2 6-3	240 255	Jr. R-Jr.	ROVE	R 31 22 3	Max Tooley Ammon Hannema Chaz Ah You	6-2 nn 6-2 6-2) -	225 218 220	R-Sr. R-Jr. R-Sr.
LT	78 69	Kingsley Suamataia Simi Moala	6-6 6-7	325 310	R-So. R-Sr.	SS -or-	38 25 33	Crew Wakley Talan Alfrey Raider Damuni	6-0 6-2 6-1) -	200 205 210	R-So. R-So. Fr.
LG	54 65	Paul Maile Ian Fitzgerald	6-2 6-6	300 305	R-Sr R-Sr.	FS	26 27	Ethan Slade Preston Rex	6-0 6-0))	190 193	R-So. R-Fr.
C	70 54	Connor Pay Paul Maile	6-5 6-2	305 300	Jr. R-Sr	-or-	12 15	Malik Moore Chika Ebunoha	6-0 6-0)	195 185	R-Sr. R-Fr.
RG	61 76	Weylin Lapuaho Caleb Etienne	6-4 6-8	305 330	So. R-Jr.	СВ	7 4	Kamden Garrett Caleb Christensen	5-1 5-1	0	185 183	Sr. Jr.
RT	64 69	Brayden Keim Simi Moala	6-9 6-7	310 310	R-Jr. R-Sr.	СВ	0 36	Jakob Robinson Evan Johnson	5-1 6-0		170 175	Jr. R-Fr.
						СВ	5 19 32	Eddie Heckard Mory Bamba Marcus McKenzie	5-1 6-3 5-1	}	190 185 172	R-Sr. R-Jr. Fr.
					SPECIAL							
Р	24 39	Ryan Rehkow Landon Rehkow	6-5 6-1	235 178	Jr. Fr.	Н	24 39		-5 -1	235 178		
K0	44 97	Will Ferrin Matthias Dunn	6-3 6-0	175 200	R-So Fr.	LS	84 47		-4 -3	230 225		: -Fr.
PK	44 97	Will Ferrin Matthias Dunn	6-3 6-0	175 200	R-So Fr.	RET	23 82 36 17	Parker Kingston 5 Talmage Gunther 5	-10 -11 -11 -0	195 180 190 200) R.) R.	: -Fr. -Jr. -So.

SCORING DRIVES & SUPERLATIVES - 9

TIK Y

		ZUZ3 SCUKING DKIVES	
QTR	OPP.	SCORING PLAY	PLAYS-YDS-TOP
i	SAM HOUSTON	Kedon Slovis 5-yard run (Will Ferrin kick)	8-50-2:54
4	SAM HOUSTON	Kedon Slovis 1-yard run (Will Ferrin kick)	11-55-4:56
4 1	Southern Utah	Isaac Rex 20-yard pass from Kedon Slovis (Will Ferrin kick missed)	9-85-4:23
2	Southern Utah	Keanu Hill 8-yard pass from Kedon Slovis (Will Ferrin kick)	5-36-2:12
2	Southern Utah	Darius Lassiter 42-yard pass from Kedon Slovis (Will Ferrin kick)	8-78-4:22
2 2 2 3	Southern Utah	Deion Smith 2-yard run (Will Ferrin kick)	3-70-0:37
3	Southern Utah	Kedon Slovis 6-yard run (Will Ferrin kick)	7-72-3:25
4	Southern Utah	Chase Roberts 39-yard pass from Kedon Slovis (Will Ferrin kick)	1-39-0:09
1	Arkansas	Deion Smith 37-yard pass from Parker Kingsston (Will Ferrin kick)	2-53-0:53
1	Arkansas	LJ Martin 45-yard run (Will Ferrin kick)	1-45-0:10
1 2 3 3	Arkansas	LJ Martin 1-yard (Will Ferrin kick)	10-70-3:20
3	Arkansas	Will Ferrin 43-yard field goal	6-24-2:31
3	Arkansas	Parker Kingston 20-yard pass from Kedon Slovis (Will Ferrin kick)	1-20-0:10
4	Arkansas	Chase Roberts 7-yard pass from Kedon Slovis (Will Ferrin kick)	9-69-4:46
1	Kansas	Darius Lassiter 7-yard pass from Kedon Slovis (Will Ferrin kick)	10-75-4:50
2	Kansas	LJ Martin 10-yard pass from Kedon Slovis (Will Ferrin kick)	13-75-5:25
2	Kansas	Will Ferrin 33-yard field goal	12-68-4:07
3	Kansas	Will Ferrin 34-yard field goal	8-58-3:46
4	Kansas	Keelan Marion 6-yard run (Will Ferrin kick)	12-75-5:34
1 2 3 3 4 2	Cincinnati	Jakob Robinson 42-yard interception return (Will Ferrin kick)	
2	Cincinnati	Darius Lassiter 22-yard pass from Kedon Slovis (Will Ferrin kick)	3-82-0:30
3	Cincinnati	LJ Martin 29-yard run (Will Ferrin kick)	5-73-2:02
3	Cincinnati	Chase Roberts 59-yard pass from Kedon Slovis (Will Ferrin kick)	4-75-2:31
4	Cincinnati	LJ Martin 1-yard run (Will Ferrin kick)	5-15-2:19 10-84-4:47
3	TCU TCU	Keelan Marion 3-yard run (Chase Roberts pass from Kedon Slovis) Will Ferrin 46-yard FG	6-30-2:19
ა 1	Texas Tech	Chase Roberts 3-yard pass from Kedon Slovis (Will Ferrin kick)	7-75-3:26
1	Texas Tech	Eddie Heckard O-yard fumble return (Will Ferrin kick)	7-75-5.20
	Texas Tech	Darius Lassiter 4-yard pass from Kedon Slovis (Will Ferrin kick)	7-81-3:03
2	Texas Tech	Will Ferrin 35-yard field goal	6-22-1:34
3	Texas Tech	Will Ferrin 41-yard field goal	6-20-2:50
2	Texas	Will Ferrin 24-yard field goal	16-64-9:57
2	Texas	Will Ferrin 32-yard field goal	7-68-3:43
4	West Virginia	Aidan Robbins 10-yard run (Will Ferrin kick)	8-62-2:57
1	lowa State	Jojo Phillips 5-yard pass from Jake Retzlaff (Will Ferrin kick)	7-75-2:47
3	lowa State	Isaac Rex 26-yard pass from Parker Kingston (pass failed)	7-65-3:31
-			. 55 5.5









MOST PLAYS IN A SCORING DRIVE: 16 (Texas)
MOST YARDS IN SCORING DRIVE: 85 (Southern Utah)
MOST TIME ELAPSED IN A SCORING DRIVE: 9:57 (Texas)
FEWEST PLAYS IN A SCORING DRIVE: 1 (Southern Utah, Arkansas)
FEWEST YARDS IN SCORING DRIVE: 20 (Arkansas)

LEAST TIME ELAPSED IN SCORING DRIVE: 0:09 (Southern Utah)

Scoring by quarter	1st	2nd	3rd	4th	OT	Total
BYU	62	66	49	42	0	219
Opponents	90	78	72	47	0	287

2023 BYU SUPERLATIVES Overall record 5-4 Current streak Lost 2 Home record 4-0 Current home streak Won 5 Road record 1-4 Current road streak Lost 4 Neutral record 0-0 Current neutral streak Won 1 Day games 1-3 Current day streak Lost 3 Night games 4-1 Current night streak Lost 1 Thursday games 0-0 Current Thursday streak Won 1 Friday games 1-0 Current Friday streak Won 1 BYU wins toss 1-2 BYU loses toss BYU scores first 3-0 Opp. scores first 2-4 BYU leads after 1Q 4-0 BYU trails after 1Q 0-4 Tied after 1Q 1-0 BYU leads at half 4-1 BYU trails at half 1-3 Tied at the half 0-0 BYU leads after 3Q 4-0 BYU trails after 3Q 0-4 Tied after 3Q 1-0 OT Games 0-0 BYU has more yards 2-1 Opp. has more yards 3-3 Yards even 0-0 BYU has more turnovers 0-3 Opp. has more turnovers 5-0 Turnovers are equal 0-1 Record in August 0-0 Streak Record in September 4-1 Streak Won 1 Record in October 1-2 Streak Lost 1 Record in November 0-1 Streak Lost 1 Vs. top-25 teams 0-1 Streak Lost 2 Vs. non-ranked teams 5-3 Streak Lost 1 On ESPN 1-2 On ESPN2 1-0 On ESPNU 0-0On ESPN3 0-0 On ESPNWS 0-0 On ESPN+ 1-0 On ABC 0-1

0-0

0-1

2-0

0-0

0-0

0-0

0-0

1-0

1-0

1-0

0-1

1-0

1-0

0-1

On NBC

On FOX

On FS1

On FS2

On BYUtv

On CBS Sports

On SEC Network

Royal Jersey/White Pants/Royal Helmet

Navy Jersey/Navy pants/Navy Helmet

White Jersey/Royal Pants/Royal Helmet

White Jersey/Royal Pants/White Helmet

Royal Jersey/Royal Pants/Royal Helmet

Royal Jersey/White Pants/White Helmet

White Jersey/Navy Pants/Navy Helmet

White Jersey/White Pants/White Helmet (navy) 0-1

White Jersey/White Pants/White Helmet (royal) 0-1 Black Jersey/Black Pants/Black Helmet 0-1

STATISTICAL RANKINGS/BY THE NUMBERS - 10

TIK W

04-41-41-	National Co	nference	1/-1
Statistic	Rank	Rank	Value
3rd Down Conversion Pct (130 ranked)	128	14	0.271
3rd Down Conversion Pct Defense (130 ranked)	112	13	0.44
4th Down Conversion Pct (130 ranked)	100	11	0.409
4th Down Conversion Pct Defense (130 ranked)	14	3	0.350
Blocked Kicks (47 ranked)	47	8	
Blocked Kicks Allowed (130 ranked)	1	1	(
Blocked Punts (15 ranked)	15	2	1
Blocked Punts Allowed (129 ranked)	1	1	(
Completion Percentage (130 ranked)	107	13	0.56
Defensive TDs (50 ranked)	18	2	
Fewest Penalties (130 ranked)	30	6	51
Fewest Penalties Per Game (130 ranked)	29	6	5.10
Fewest Penalty Yards (130 ranked)	19	3	420
Fewest Penalty Yards Per Game (130 ranked)	20	3	42.00
First Downs Defense (130 ranked)	92	12	212
First Downs Offense (130 ranked)	111	13	169
Fumbles Lost (130 ranked)	68	8	6
Fumbles Recovered (128 ranked)	46	4	6
Kickoff Return Defense (130 ranked)	75	10	20.42
Kickoff Returns (130 ranked)	58	7	20.45
Net Punting (130 ranked)	20	3	41.30
Passes Had Intercepted (130 ranked)-	57	7	8
Passes Intercepted (128 ranked)	10	3	12
Passing Offense (130 ranked)	85	13	209.5
Passing Yards Allowed (130 ranked)	76	7	233.5
Passing Yards per Completion (130 ranked)	100	12	11.03
Punt Return Defense (130 ranked)	120	13	14.87
Punt Returns (130 ranked)	117	13	3.24
Red Zone Defense (130 ranked)	49	6	0.80
Red Zone Offense (130 ranked)	85	9	0.80
Rushing Defense (130 ranked)	114	12	180.6
Rushing Offense (130 ranked)	124	14	90.5
Sacks Allowed (130 ranked)	51	8	1.80
Scoring Defense (130 ranked)	91	12	28.7
Scoring Offense (130 ranked)	104	14	21.9
Tackles for Loss Allowed (130 ranked)	99	13	6.50
Team Passing Efficiency (130 ranked)	107	13	118.19
Team Passing Efficiency Defense (130 ranked)	62	8	131.67
Team Sacks (130 ranked)	130	14	0.90
Team Tackles for Loss (130 ranked)	121	14	4.2
Time of Possession (130 ranked)	105	12	28:1
Total Defense (130 ranked)	103	13	414.
Total Offense (130 ranked)	123	14	300.0
Turnover Margin (130 ranked)	31	4	0.40
Turnovers Gained (130 ranked)	18	2	18
Turnovers Lost (130 ranked)	62	8	14
Winning Percentage (129 ranked)	59	8	0.500

Statistic	Player	National	Conference	Value
All D (000 l 1)		Rank	Rank	
All Purpose (200 ranked)				
Blocked Kicks (3 ranked)				
Combined Kick Returns (199 ranked)	Keelan Marion	32	3	374
	Parker Kingston	118	18	184
Completion Percentage (108 ranked)	Kedon Slovis	90	10	0.575
Completions Per Game (100 ranked)	Kedon Slovis	40	4	19.12
Field Goal Percentage (114 ranked)	Will Ferrin	73	10	0.727
Field Goals Per Game (135 ranked)	Will Ferrin	101	13	0.80
Forced Fumbles (29 ranked)				
Fumbles Recovered (86 ranked)	Isaiah Bagnah	86	7	1
	Tyler Batty Eddie Heckard	86 86	7	1
	Marcus McKenzie	86	7	1
	Ryan Rehkow	86	7	1
	Austin Riggs	86	7	1
Interceptions Per Game (120 ranked)	Jakob Robinson	12	2	0.4
	Eddie Heckard	38	9	0.3
Kickoff Return TDs (3 ranked)				
Kickoff Returns (61 ranked)	Keelan Marion	43	5	20.8
Passes Defended (17 ranked)				
Passing Efficiency (108 ranked)	Kedon Slovis	87	10	122.1
Passing TDs (142 ranked)	Kedon Slovis	69	7	12
Passing Yards (130 ranked)	Kedon Slovis	77	9	1,716
Passing Yards Per Game (130 ranked)	Kedon Slovis	51	5	214.5
Passing Yards per Completion (108 ranked)	Kedon Slovis	79	10	11.22
Points Responsible For (200 ranked)	Kedon Slovis	80	10	92
Points Responsible For Per Game (200 ranked)	Kedon Slovis	58	6	11.5
Punt Return TDs (2 ranked)				
Punt Returns (53 ranked)				
Punting (86 ranked)	Ryan Rehkow	2	1	48.8
Receiving TDs (185 ranked)	Darius Lassiter	109	12	4
	Chase Roberts	109	12	4
Receiving Yards (200 ranked)	Chase Roberts	124	17	524
Receiving Yards Per Game (200 ranked)	Chase Roberts Darius Lassiter	130 197	20 27	52.4 43.4
Receptions Per Game (191 ranked)	Chase Roberts	124	14	3.9
recognising to Camb (10 Frankea)	Darius Lassiter	170	18	3.5
Rush Yards Per Carry (143 ranked)	LJ Martin	85	12	4.75
Rushing TDs (152 ranked)	LJ Martin	152	20	4
Rushing Yards (200 ranked)	LJ Martin	123	13	494
Rushing Yards (200 ranked) Rushing Yards Per Game (200 ranked)	LJ Martin	85	10	61.8
			10	0.45
Sacks (139 ranked)	Tyler Batty	105 187	26	4.9
Scoring (193 ranked)	Will Ferrin	107	20	4.9
Solo Tackles (23 ranked)				
Tackles For Loss (23 ranked) Total Interceptions (88 ranked)	Jakob Robinson	q	2	4
Total Interceptions (66 ranked)	Eddie Heckard	31	6	3
Total Offense (200 ranked)	Kedon Slovis	74	9	209.4
Total Points Scored (145 ranked)	TOGOTI CIOTIO			200.1
Total Tackles (490 ranked)	Max Tooley	78	8	7.4
(100 1011100)	AJ Vongphachanh	162	18	6.4
	Ethan Slade	225	23	5.9
	Jakob Robinson	301	34	5.3
T. 1. 1. 1	Tyler Batty	416	41	4.7
Total Touchdowns (143 ranked)				
Yards per Pass Attempt (108 ranked)	Kedon Slovis	91	11	6.45
Yards per Reception (200 ranked)	Chase Roberts	171	20	13.44
	Isaac Rex	180	21	13.28

BYU BY THE NUMBERS

- 18 Eighteen different players have caught at least one pass in a game this season, with 12 of them having multiple receptions. Eight different players have a receiving touchdown.
- 42 BYU has committed just 51 penalties this season, ranking No. 30 overall. The Cougars have suffered 420 yards of penalties this year, an average of only 42 yards per game to rank No. 20 nationally in fewest penalty yards per game.

11,689 Quarterback Kedon Slovis is No. 7 among active quarterbacks in the FBS with 11,689 passing yards in his collegiate career. At BYU, only Ty Detmer threw for more yards in college at 15,031. Only Detmer, Max Hall and John Beck topped 11,000 yards.

- 18 BYU ranks No. 18 in turnovers gained with 18 takeways. BYU's defense has created multiple turnovers in seven games (all except lowa State, West Virginia and Kansas). The BYU offense, meanwhile, has committed multiple turnovers in four games—all losses (home to Iowa State and road defeats at Kansas, TCU and No. 7 Texas).
- 10 BYU ranks No. 10 with 12 picks this year. Individually, CB Jakob Robinson ranks No. 9 with 4 picks (1 v. TTU, 42-yard pick-6 vs. Cincy & 2 picks in vs. Sam Houston). After Robinson (4), CB Eddie Heckard ranks No. 31 with 3 (including one-hander at TCU). CB Kamden Garrett, LB Max Tooley and freshman LB Siale Esera each have one.
- **50+** Punter Ryan Rehkow has booted 28 of his 56 punts this year more than 50 yards and has had 18 kicks downed inside the 20-yard line. He averaged 54.5 yards on four punts last week vs. lowa State with punts of 61, 57, 52 and 48 yards.

BYU CB Jakob Robinson is one of 15 semifinalists for the 2023 Jim Thorpe Award. He is the only DB to receive the National Defensive Back of the Week honor twice this year. He was honored after BYU's 27-14 victory over Texas Tech on Oct. 21 and also received the Jim Thorpe weekly award on Sept. 30 after a 35-27 win over Cincy.



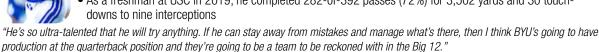
				OFFEN	SIVE P	LAYER	NOTA	BLES (E	BY POSITION/ALPHABETICAL ORDER)
QU	JARTERBACK				Career GP	Career GS	2023 GP	2023 GS	Notes
15	Billoups, Nick	6-1	200	R-So.	-	-	-	-	Transfer from Utah and a scout team quarterback for two seasons
11	Fennegan, Cade	6-2	190	R-So.	4	-	1	-	Transfer from Boise State after 2020 season, played against BYU in 2020
12	Retzlaff, Jake	6-1	205	Jr.	2	2	2	2	No. 1 rated JC quarterback in 2023 class, threw for 4,596 yards and 44 TDs in 2022
10	Slovis, Kedon	6-3	215	R-Sr.	46	45	8	8	Has thrown for 11,689 yards and has 80 passing TDs in collegiate career
Rl	JNNING BACK			<u>'</u>		'	'		
4	Davis, Miles	6-0	215	R-So.	19	-	5	-	Posted a season high 10 carries for 47 yards at TCU
27	Martin, LJ	6-2	205	Fr.	8	5	8	5	Has 4 rushing TDs and 1 receiving TD this year as a true freshman
3	Robbins, Aidan	6-3	240	R-Jr.	29	16	6	5	Led UNLV with 209 carries for 1,011 yards and 9 TDs in 2022
20	Smith, Deion	6-0	200	R-Sr.	43	5	9	-	Led Colorado in rushing in 2022 with 393 yards and two touchdowns
W	IDE RECEIVERS								
0	Epps, Kody	5-11	187	R-So.	20	7	6	4	39 catches, 459 yards and 6 TDs in 2022, Freshman All-America honorable mention
36	Gunther, Talmage	5-11	190	R-Jr.	47	-	10	-	Mostly a special teamer, has 3 career KR and 8 career PR
1	Hill, Keanu	6-4	215	R-Jr.	43	16	6	5	Led BYU with 7 touchdowns last year, posted 36 receptions, 572 yards
82	Kingston, Parker	5-11	180	R-Fr.	11	-	10	-	Threw a 37-yard TD pass and caught a 20-yard TD against Arkansas
5	Lassiter, Darius	6-3	205	R-Sr.	21	8	8	8	Tied for the team lead with 4 receiving TDs this season
17	Marion, Keelan	6-0	200	R-So.	27	16	10	4	Leads the Cougars with 14.2 yards per reception; has 2 rushing TDs
23	Nyberg, Hobbs	5-11	195	Jr.	45	-	10	-	Averaged 12.8 yards per punt last season and 22.8 yards per kick return
13	Phillips, Jojo	6-5	190	Fr.	3	-	3	-	First career reception was a 5-yard TD vs. Iowa State, prepped at Sierra Canyon
2	Roberts, Chase	6-4	205	R-So.	21	12	10	9	Leads BYU in receptions (39), yards (524) and tied for TDs (4)
TIC	GHT END/FULLBACK								
22	Fakahua, Mason	6-2	240	Jr.	31	-	10	-	Moving into increased fullback/TE role after being a special teamer in 2022
42	Paulo, Ray	6-3	255	Jr	19	2	8	2	Recorded 26 receptions for 379 yards and four touchdowns in 11 games at Allan
83	Rex, Isaac	6-6	255	R-Jr.	49	37	10	6	Set the BYU TE record for receiving touchdowns with his 23rd career vs. lowa State
99	Ta'ase, Mata'ave	6-3	255	Jr.	26	-	10	-	Posted first reception at BYU at Arkansas (4 yards)
OF	FENSIVE LINE								
68	Falaniko, Peter	6-3	315	R-Fr.	-	-	-	-	Prepped at Pine View HS in St. George and was a member of the scout team last year
65	Fitzgerald, lan	6-6	305	R-Sr.	43	35	9	1	Started 34 games for Missouri State, made first start for BYU against Cincinnati
76	Etienne, Caleb	6-8	330	R-Jr.	26	17	10	4	Started all 13 games for Oklahoma State at left tackle in 2022
64	Keim, Brayden	6-8	310	R-Jr.	26	9	10	7	Played most of the second half at right tackle against Arkansas, started last 7 games
61	Lapuaho, Weylin	6-4	305	So.	22	22	9	9	Started all 13 games at guard for Utah State as a true freshman in 2022
60	Little, Tyler	6-6	295	R-So.	6	-	3	-	Appeared in two games in 2022 on the defensive line, switched from OL to DL back to
54	Maile, Paul	6-2	300	R-Sr.	38	26	9	9	Started first five games at center before moving to guard
69	Moala, Simi	6-7	310	R-Sr.	30	18	9	-	Played in 21 games at Utah (2018-21), starting 18
70	Pay, Connor	6-5	305	Jr.	43	32	10	10	Has started at center for the past two seasons, started first 5 games at guard in 2023
78	Suamataia, Kingsley	6-6	325	R-So.	23	22	10	10	Preseason All-Big 12 selection

	OFFENSIVE GAME-BY-GAME STARTERS													
GAME	QB	RB/WR	RB/WR/TE	WR/TE	WR/TE	WR/TE	LT	LG	С	RG	RT			
Sam Houston	Slovis	Robbins	Rex	Roberts	Lassiter	Marion	Suamataia	Lapuaho	Maile	Pay	Etienne			
Southern Utah	Slovis	Robbins	Rex	Roberts	Lassiter	Hill	Suamataia	Lapuaho	Maile	Pay	Etienne			
Arkansas	Slovis	Martin	Rex	Roberts	Lassiter	Hill	Suamataia	Lapuaho	Maile	Pay	Etienne			
Cincinnati	Slovis	Martin	Rex	Roberts	Lassiter	Hill	Suamataia	Lapuaho	Maile	Pay	Keim			
Kansas	Slovis	Martin	Rex	Roberts	Lassiter	Hill	Suamataia	Fitzgerald	Maile	Pay	Keim			
TCU	Slovis	Martin	Paulo	Roberts	Lassiter	Hill	Suamataia	Maile	Pay	Lapuaho	Keim			
Texas Tech	Slovis	Martin	Rex	Epps	Lassiter	Marion	Suamataia	Maile	Pay	Lapuaho	Keim			
Texas	Slovis	Robbins	Paulo	Roberts	Lassiter	Epps	Suamataia	Maile	Pay	Lapuaho	Keim			
West Virginia	Retzlaff	Robbins	Erickson	Roberts	Marion	Epps	Suamataia	Lapuaho	Pay	Etienne	Keim			
Iowa State	Retzaff	Robbins	Erickson	Roberts	Marion	Epps	Suamataia	Maile	Pay	Lapuaho	Keim			
Oklahoma														
Oklahoma St.														

#10 | KEDON SLOVIS | QB | 6-3 | 215 | R-SR. | SCOTTSDALE, AZ | PITT/USC



- Parents are Max and Lisa
- Has played in 46 games, starting 45 over five seasons
- Went over 10,000 collegiate passing yards in season opener against Sam Houston
- Scored first two rushing touchdowns of his career against the Bearkats in 2023
- Went 184-of-315 (58%) for 2,397 yards and 10 touchdowns to nine interceptions with Pitt in 2022
- 58 career touchdown passes for USC ranks No. 5 in school history while five 400-yard passing games at USC are a Troian record
- As a freshman at USC in 2019, he completed 282-of-392 passes (72%) for 3,502 yards and 30 touch-



- Heisman Trophy winner and ESPN Analyst Andre Ware


GP	CMP	ATT	CMP%	YDS	YDS/AT	TD	INT	LNG	RTG
8	153	266	57.5	1,716	6.5	12	6	65	122.1

RETZLAFF | QB | 6-1 | 205 | JR. | CORONA, CA | RIVERSIDE CITY COLLEGE



- Parents are Steve and Max Retzlaff
- Major: Exercise Science
- Brother played WR at Riverside City College with him
- Ranked No. 1 quarterback in ESPN's Junior College 50 for 2023 and No. 46 overall
- Completed 312 of 493 passes for 4,596 yards and 44 touchdowns with an efficiency rating of 165.4 in 2022
- Also ran for 515 yards and six touchdowns in 2022
- Named All-California First-Team Offense at Riverside City College
- Posted nine games with 300+ passing yards, including six 400-yard games and two with 500+
- Threw for five or more touchdowns in six games at RCC
- Broke RCC record passing for 529 yards and six touchdowns in 59-36 win over Mt. San Jacinto (2022)
- Led RCC to California Community College State Championship game and a 12-1 record in 2022

GP	CMP	ATT	CMP%	YDS	YDS/AT	TD	INT	LNG	RTG
2	34	69	49.3	314	4.6	1	2	30	86.5



<u>aidan Robbins | RB | 6-3 | 240 | R-JR.</u> | Louisville, ky | Unlv



- Parents are Ron Robbins and Twylia Robbins
- Graduated from Louisville with degree in business marketing
- Pursuing MBA at BYU
- Father, Ron, played running back at Western Kentucky, Mount San Antonio Junior College and UCLA
- Transfer from UNLV
- Led UNLV in rushing with 209 carries for 1,011 yards and nine touchdowns in 2022
- Averaged 4.8 yards per carry, while also catching 23 passes for 125 yards and a touchdown in 2022
- Named to Phil Steele Preseason All-Big 12 First Team
- Named to Athlon Sports Preseason All-Big 12 Second Team
- Named to 2023 Maxwell Award Watch List and 2023 Doak Walker Award Watch List

GP	CAR	YDS	AVG	TD	LNG	REC	YDS	AVG	TD	LNG	FUM	LST
6	63	229	3.6	1	36	6	36	6.0	0	12	0	0

ARTIN | RB | 6-2 | 205 | FR. | EL PASO. TX | CANUTILLO HS



- Parents are Genevieve & John Marti and has one sibling
- Hopes to major in biomechanics
- Father, John, played basketball at Western New Mexico
- Mother, Genevieve, played softball at Western New Mexico
- Speaks Spanish
- Ran for 2,137 yards and 23 touchdowns as a senior (2022)
- Led Canutillo to Texas 5A Division II Regional Semifinal (2021)
- Rushed for 2,737 yards and 29 touchdowns, caught 15 passes for 376 yards and six touchdowns, completed two passes for 31 yards and a touchdown and returned a kickoff for a touchdown as a junior at Canutillo (2021)





GP	CAR	YDS	AVG	TD	LNG	REC	YDS	AVG	TD	LNG	FUM	LST
8	104	494	4.8	4	55	11	45	4.1	1	13	0	0

W

#83 | ISAAC REX | TE | 6-6 | 255 | R-JR. | SAN CLEMENTE, CA | SAN CLEMENTE HS



- Parents are Byron and Amy
- Father, Byron, was an All-American tight end and two-time All-WAC selection at BYU (1986, 1989-1992) while his brother, Preston, is currently a safety at BYU
- Served mission for The Church of Jesus Christ of Latter-day Saints in Samoa (2017-19)
- Married to Lexi since 2022 and has a son, Luka
- Passed Gordon Hudson for most TD receptions by a tight end in BYU history (23)
- Started 12 of 13 games in 2022, recording 22 grabs for 320 yards and six touchdowns
- Tied for No. 1 in the nation with All-American Kyle Pitts (Florida) with 12 receiving touchdowns and 72 points scored his freshman year (2020)



"He's a great kid. It was so much fun to work with him this offseason. It's been fun for me. He's probably going to catch a ton of touchdowns this year. I'm proud of him." - Former BYU tight end Dennis Pitta

GP	REC	YDS	AVG	TD	LNG
10	29	385	13.3	2	65

#1 | KEANU HILL | WR | 6-4 | 215 | R-JR. | BEDFORD, TX | TRINITY HS



- Parents are Lloyd and Hannah
- Major: Exercise and Wellness
- Fluent in ASL
- Father was an All-American at Texas Tech and played for the Chicago Bears
- Uncle Roy Williams played for Dallas Cowboys
- Recorded 36 receptions for 572 yards (15.9 per catch) and seven touchdowns as the Cougars' second-leading receiver in 2022.
- Career-high in receptions (six) and touchdowns (three) in 52-26 win over Utah Tech in 2022.
- Career-high 160 receiving yards in 38-24 win over Wyoming in 2022.





GP	REC	YDS	AVG	TD	LNG
6	10	118	11.8	1	25

#2 | CHASE ROBERTS | WR | 6-4 | 205 | R-SO. | AMERICAN FORK, UT | AMERICAN FORK HS



- Parents are Kyle and Jessica
- Dad, Kyle, played football at BYU as a defensive back (1987, 1990-93)
- Served mission for The Church of Jesus Christ of Latter-day Saints in Calgary, Alberta (2019-21)
- Fluent in Tagalog
- Has played in 18 career games for the Cougars, starting nine
- Became the sixth BYU freshman and first since Cody Hoffman (2010) to record a 100-yard receiving game with 122 yards and a touchdown reception in BYU's 26-20 (20T) win over No. 9 Baylor
- Became only the second freshman in BYU history to record 100+ receiving yards and a touchdown against an AP Top 10 team. The other is tight end Daniel Coats (eight receptions, 114 yards and a touchdown at No. 4 USC in 2003).





GP	REC	YDS	AVG	TD	LNG
10	39	524	13.4	4	59

#78 | KINGSLEY SUAMATAIA | OT | 6-6 | 325 | R-SO. | OREM, UT | OREGON



- Parents are Leroy and Tamara
- Fluent in Samoan
- Preseason All-Big 12 media selection
- Named to the Phil Steele Preseason All-Big 12 Team (fourth-team offense)
- Has started 19 games with BYU
- In 2022, named Second Team Freshman All-American by The Athletic, College Football Network All-Independent First Team, Phil Steele All-Independent Second Team and Midseason Freshman All-American Second Team offense by College Football News





"He is an awesome kid. I think he's a top 10 offensive tackle in the country. This year he's moving to left tackle from right tackle. He looked great last year and I loved watching him in pass protection. He has that mentality ... He fired me up in our interview. He's a phenomenal kid and I think he's by far BYU's best player heading into this season." - Max Chadwick, host of CFB The Preferred Walk-on



#27 LJ MARTIN, RB 4, TCU/same 19, TCU/same 1, Kansas/same 13, TCU/same 23, Arkansas/same 93, Texas Tech/same 2, twice/same 55, Texas Tech/same

#82 PARKER KINGSTON, WR

#99 MATA'AVE TA'ASE, TE

6, WVU/same 57, WVU/same 1, Arkansas/same 42, TCU/same

#83 ISAAC REX, TE 7, Kansas/same 112, SUU/same 1, twice/2, seven times 65, SUU/same

> 1, Arkansas/same 4, Arkansas/same 4, Arkansas/same

CHART TOPPERS (CAREER AT BYU)		NOTEABLE OFFENSIVE PLAYERS 21	D23 SEASON	/CAREER HIGH (@BYU)
Passing Yards				
1. Ty Detmer	Rec.	#0 KODY EPPS, WR	Rec.	#27 L
*Kedon Slovis	Rec. Yds	3, Texas Tech/9, Arkansas (22) 35, Iowa State/125, Arkansas (22)	Rec. Yds	
*Slovis career stats include all NCAA stats at Pitt/USC	Rec. TD	-/2, Notre Dame (22)	Rec. TD	
to see where he would rank, but only 2023 will count	Long Rec.	30, Iowa State/53, Notre Dame (22)	Long Rec.	
towards BYU records	Lulig nec.	30, IOWA SIAIE/33, NOTE DATTE (22)	Rush	
		#1 KEANU HILL, WR		9:
Passing Completions	Rec.	3, three times/6, UTU (22)	Rush TD	9.
1. Ty Detmer	Rec. Yds	41, twice/160, Wyoming (22)	Long Rush	5
*Kedon Slovis	Rec. TD	1, SUU/3, UTU (22)	Long Huan	5.
	Long Rec.	25, SUU/68, Wyoming (22)		#82 PARKER I
Passing Attempts	Long Hoo.	20, 000, 00, W yoninig (22)	Rec.	#62 174 Ht211 1
1. Ty Demter		#2 CHASE ROBERTS, WR	Rec. Yds	
Kedon Slovis	Rec.	6, twice/8, Baylor (22)	Rec. TD	
	Rec. Yds	131, Cincinnati/same		
Passing Touchdowns	Rec. TD	1, four times/1, six times		
1. Ty Detmer	Long Rec.	59, Cincinnati/twice		#83
2. Max Hall	3	,.	Rec.	
3. Jim McMahon		#3 AIDAN ROBBINS, RB (at BYU)	Rec. Yds	
*Kedon Slovis	Rec.	3, WVU/same	Rec. TD	1, t
	Rec. Yds	31, WVU/same	Long Rec.	
Rushing Yards	Rec. TD	-/-	· ·	
23. Fahu Tahi	Long Rec.	12, WVU/-		#99 MATA'A
24. Algernon Brown	Rush	17, Texas/same	Rec.	
25. Kalin Hall	Rush yards	58, lowa State/same	Rec. Yds	
^Aidan Robbins	Rush TD	1, WVU/same	Rec. TD	
^Robbins career stats include all NCAA stats at UNLV/	Long Rush	36, Iowa State/same	Long Rec.	
Louisville to see where he would rank, but only 2023 will				
count towards BYU records	#	5 DARIUS LASSITER, WR (at BYU)		
Ducking Attomato	Rec.	8, Kansas/same		
Rushing Attempts	Rec. Yds	84, Kansas/same		
22. Mark Atuaia301 23. Weldon Jackson292	Rec. TD	1, four times/same		
24. Squally Canada	Long Rec.	47, Texas/same		
^Aidan Robbins				
Aluan hobbins		#10 KEDON SLOVIS, QB (at BYU)		
Rushing Touchdowns	Passing attempts	51, Kansas/same		
24. 7 tied	Passing completions	30, Kansas/same		
31. 4 tied	Passing yards Passing TD	357, Kansas/same 4, SUU/same		
^Aidan Robbins11	Long pass	4, 300/same	11 4	
Alduli Hobbilo	Rush att	6, TCU/same		ATT.
Danautiana	Rush yds	6, SUU/same	100	
Receptions	Rush TD	2, Sam Houston/same	- 600	
30. Jay Miller/John VanderWouden	Long rush	21, Texas/same		
31. McKay Jacobson				
32. Chad Lewis		#12 JAKE RETZLAFF, QB (at BYU)	10.00	
33. Isaac Rex107	Passing attempts	42, WVU/same	-0.0	H C -
	Passing completions	24, WVU/same		
Receiving Yards	Passing yards	210, WVU/same		45
37. Chad Lewis	Passing TD	1, Iowa State/-		
38. Casey Boyette	Long pass	30, lowa State/same		
39. Trevor Molini	Rush att Rush yds	17, Iowa State/same 64, Iowa State/same		
	Rush TD	04, IUWA State/Same -/-		
40 Isaac Rex	Long rush	19. lowa State/same		
55. Keanu Hill	Long raon	13, lowa otato/same		
	#	17 KEELAN MARION, WR (at BYU)		
Receiving Touchdowns	Rec.	6, WVU/same		
4 Dbit Odla 00		5,5/64/116		

Rec.

Rec. Yds

Rec. TD Long Rec.

Rush

Rec.

Rec. Yds

Rec. TD

Long Rec.

Rush yards

Rush TD

Long Rush

Rec. Yds

Rec. TD

Long Rec.



53, WVU/same

37, twice/same

3, Texas/same

37, Arkansas/same 1, Arkansas/same

37, Arkansasn/-

18, Texas/same

18, Texas/same

#22 MASON FAKAHUA

4, Sam Houston/same

27, Sam Houston/same

11, Sam Houston/same

7, SUU/same

1, SUU/same

-/-

#20 DEION SMITH, RB (at BYU)



				DEFEN	ISIVE F	LAYEF	RNOTA	BLES (BY POSITION/ALPHABETICAL ORDER)
DE	FENSIVE ENDS				Career GP	Career GS	2023 GP	2023 GS	Notes
13	Bagnah, Isaiah	6-4	235	R-Jr.	34	16	10	8	Boise St transferw/59 tkls & 10 sacks at BSU. 2023, 26 tckls, had strip sack at Texas
92	Batty, Tyler	6-5	270	Jr.	38	30	10	10	14 career sacks &150 tackles; 2023, tops w/7 TFL, 4.5 sacks, c-h 9 tckls (ARK, TTU)
46	Daley, John Henry	6-5	230	Fr.	3	-	3	-	Mission to Brazil, saw action in the three games, with 2 tackles in win over TTU
59	Lutui, Logan	6-2	250	R-Jr.	25	5	8	-	Transfer from Weber State, played in 3 games in 2022 and 7 this year, 1 tackle vs. ISU
93	Mangelson, Blake	6-5	260	Jr.	26	3	10	2	Started two games, including posting career-high 7 tackles at Texas. Has 2 TFL this year
48	Schoonover, Bodie	6-3	250	R-Fr.	8	-	8	-	Played in 1 game in 2022 in redshirt year; 2023, seeing action mostly on special teams
DE	FENSIVE TACKLES		,		,	•	,		
91	Cravens, Jackson	6-2	305	R-Sr.	36	23	10	10	2-time Academic All-MWC, w/70 tckls at Boise St; 2023: 15 tkls, 3 TFL, 1QBH, 3 PBU
95	Haws, Caden	6-2	310	R-Jr.	46	22	8	1	Started all 13 games in 2022; In 2023: 10 tkls & 1.5 TFL, missed last 2 games w/injury
90	Latu, David	6-4	300	R-So.	19	9	10	-	Snow College transfer had 23 total tackles, 4 TFL, 1.5 sacks at Snow; 2023, 5 tckls
62	Mahe, Atunaisa	6-1	315	R-Sr.	44	15	10	9	13 total tackles last season with 1.5 TFL, has 3 career sacks; 2023, 7 tackles, 1 TFL
96	Mitchell, Bruce	6-4	300	So.	9	-	2	-	Made 3 tackles last season, including 1 TFL; 2023, saw first action the last two weeks
94	Nelson, John	6-4	280	Jr.	33	11	7	-	Registered 28 tackles last season w/6 TFL & 3 sacks; 2023, missed last 3 gms w/injury
99	Singh, Joshua	6-0	275	R-So.	14	-	5	-	Played in 8 games in 2022, mostly special teams; 2023, has 3 tkles, 1 TFL
LIN	NEBACKERS								
3	Ah You, Chaz	6-2	220	R-Sr.	31	11	2	-	Career 84 total tackles in 31 games, 7.5 TFL and 2 career interceptions
2	Bywater, Ben	6-3	235	R-Jr.	36	24	4	4	Top tackler past 2 years (98 in 2022, 102 in 2021); 2023, 32 in 4 gms, but out/season
16	Glasker, Isaiah	6-5	220	R-Fr.	6	-	6	-	Tall, athletic defender on scout team last year; 2023, returned last 4 weeks after injury
22	Hannemann, Ammon	6-2	220	R-Jr.	24	8	2	-	Started 4 gms at safety in 2022, w/30 tckls; 2023, missed several weeks with injury
53	Jackson, Fisher	6-5	230	Jr.	29	-	6	-	Posted 20 tackles last season at DE/LB with one tackle for loss; 2023, limited action
11	Taggart, Harrison	6-1	235	R-Fr.	13	4	10	4	Transfer played 3 games at Oregon after signing as a 4-star recruit; has 4 starts at MLB
31	Tooley, Max	6-2	225	R-Sr.	58	29	10	8	4 career picks, 2 for TDs last year;2023, 74 tckls tops BYU, 1 INT, 1BPU, 1Sack, 4.5 TFL
10	Vongphachanh, AJ	6-3	235	R-Sr.	50	43	10	10	Utah St's top tackler in 2022,came to BYU w/233 tckls; 2023, 64 tckls, 4, TFL, 5 QBH
CO	RNERBACKS	-							
19	Bamba, Mory	6-3	180	R-Jr.	11	-	6	1	Last year played in 4 regular season games & the bowl game; 2023, one start at TCU
7	Garrett, Kamden	5-11	185	Sr.	46	20	9	6	All Big Sky HM Weber St transfer; 2023, 21 tckls, 1 TFL, 1 INT, 4PBU; missed TCU game
5	Heckard, Eddie	5-10	190	R-Sr.	59	50	10	8	2022 1st-Tm All-America at Weber St; 2023, 3 INT, 5 PBU, 3 TFL, 1 sack; 2 FF, 1 FR TD
36	Johnson, Evan	6-1	175	R-Fr.	6	-	4	-	Appeared in two games last season; 2023, played vs. SUU, at TCU, vs.TTU, vs. lowa St.
32	McKenzie, Marcus	5-11	172	Fr.	6	-	6	-	Coverage gunner w/4 simultaneous tackles & fumble recovery; Injured out last 4 games
0	Robinson, Jakob	5-11	170	Jr.	39	21	10	10	8 career picks, including 4 in 2023—had one INT vs. TTU, pick-6 vs Cincy, 2 vs. SHou.
SA	FETIES	1				1			
25	Alfrey, Talan	6-2	205	R-So.	15	9	1	-	41 tckls, 2 PBU, 1 INT last year; 2023, fallcamp starter injured,saw first action last week
33	Damuni, Raider	6-1	210	Fr.	9	-	9	-	Utah 5A MVP/Timpview HS two-time All-State First-Team honoree; 2023, 19 tackles
15	Ebunoha, Chika	6-0	185	R-Fr.	10	-	5	-	Played in 5 games last season; has played in the five games this season w/ 2 tackles
12	Moore, Malik	6-0	195	R-Sr.	53	23	6	2	Back after last year started the first 4 games at safety before season-ending injury
26	Slade, Ethan	6-0	190	R-So.	23	10	10	10	Last year 17 tackles, 3 PBU, 1 TFL; 2023, as starter has 59 tkls, had 1st INT vs. TTU
38	Wakley, Crew	6-0	203	R-So.	14	5	10	5	Played 4 gms at Utah St in 2021; 2023 career-high 11 tckls vs. TTU; pick at Texas
8	Wall, Tanner	6-1	200	R-So.	18	3	5	3	Moved from WR to S for 2023; started 3 games, with 22 tackles; injured out for season
	ECIALISTS								
97	Dunn, Mathias (K)	6-0	205	Fr.	_	-	-	-	5A First Team All-State at Wasatch HS in 2018
24	Rehkow, Ryan (P)	6-5	235	Jr.	48	-	10	-	No. 2 in nation averaging 48.8/punt; Had four kicks with 54.5 average last week
44	Ferrin, Will (K)	6-3	175	R-So.	20	-	10	-	KO specialist at Boise St(61.2 ypk,w/20 TBs); 2023,1st career FG at Ark (43), now 8-11
84	Riggs, Austin (LS)	6-4	230	Jr.	38	_	10	-	Experienced player serving as primary long snapper now in fourth straight season
∪ T	1 11990, 7 taotii (LO)	0 7		J 01.			1 10		Experiences player our ring as primary long shapper flow in fourth straight season

	DEFENSIVE GAME-BY-GAME STARTERS													
GAME	SE	N	T/DE	OE/Nickel	SLB/Nickel	MLB	RLB/NICKEL	CB	FS	SS	CB			
Sam Houston	Batty	Mahe	Cravens	Bagnah	Vongphachanh	Bywater	Heckard (CB)	Garrett	M. Moore	Slade	Robinson			
Southern Utah	Batty	Mahe	Cravens	Bagnah	Vongphachanh	Bywater	Tooley	Garrett	Wall	Slade	Robinson			
at Arkansas	Batty	Haws	Cravens	Bagnah	Vongphachanh	Bywater	Tooley	Heckard	Wakley	Slade	Robinson			
at Kansas	Batty	Mahe	Cravens	Bagnah	Vongphachanh	Bywater	Heckard (CB)	Garrett	Wall	Slade	Robinson			
Cincinnati	Batty	Mahe	Cravens	Bagnah	Vongphachanh	Taggart	Tooley	Garrett	Wall	Slade	Robinson			
at TCU	Batty	Mahe	Cravens	Bagnah	Heckard (CB)	Vongphachanh	Tooley	Bamba	M.Moore	Slade	Robinson			
Texas Tech	Batty	Cravens	Mangelson (DE)	Heckard (CB)	Vongphachanh	Taggart	Tooley	Garrett	Wakley	Slade	Robinson			
at Texas	Batty	Mahe	Cravens	Mangelson (OE)	Vongphachanh	Taggart	Tooley	Heckard	Wakley	Slade	Robinson			
at West Virginai	Batty	Mahe	Cravens	Bagnah	Heckard (CB)	Vongphachanh	Tooley	Garrett	Wakley	Slade	Robinson			
Iowa State	Batty	Mahe	Cravens	Bagnah	Vongphachanh	Taggart	Tooley	Heckard	Wakley	Slade	Robinson			
Oklahoma														
at Okalahoma State														

W

#31 | MAX TOOLEY | LB | 6-2 | 225 | R-SR. | BOUNTIFUL, UT | BOUNTIFUL HS



- Parents are Jason and Jennifer and wife's name is Jessica (married July 2023)
- Major: Geography
- Missionary Service: served a full-time mission for The Church of Jesus Christ of Latter-day Saints in London, England, Learned and speaks Manderin Chinese on his mission.
- BYU's active career leader in tackles (293), good for 23rd nationally
- Ranks 28th among active career leader nationally with seven career interceptions
- Recorded seventh-career interception in BYU's 38-31 win at Arkansas; now tied for third-most interceptions in BYU history by non-defensive backs. (Others include: Fred Warner, Kyle Van Noy, Jeff Lyman, Carroll Johnson & Larry Miller)
- Phil Steele Preseason All-Big 12 Fourth Team; had career-high 16 tackles in win over Cincy; 12 at WVU





GP	TOT	SOLO	AST	SACK	FF	FR	YDS	INT	YDS	AVG	TD	LNG	PD
10	74	44	30	1	0	0	0	1	24	24.0	0	24	1

#10 | AJ VONGPHACHANH | LB | 6-3 | 235 | R-SR. | PASCO, WA | UTAH STATE



- Parents are Mireya & Chith Vongphachanh
- Graduated from Utah State with a degree in international business
- Spanish is his first language: Also knows some Laotian
- Led Utah State in tackles in 2022 with 101 stops (36 solo) to go along with two sacks, two forced fumbles and three pass breakups.
- Utah State career stats include 222 tackles (87 solo) with seven sacks, three forced fumbles and four pass breakups.
- Career-high 17 tackles at Nevada (2020); Named Honorable Mention All-Mountain West in 2020.
- Six career games with 10 or more tackles, including 10 in wins over Cincinnati and Arkansas
- His 287 career tackles ranks No. 29 nationally among all active FBS players





GP	TOT	SOLO	AST	SACK	FF	FR	YDS	INT	YDS	AVG	TD	LNG	PD
10	64	26	38	0	0	0	0	0	0	0.0	0	0	0

#92 | TYLER BATTY | DE | 6-5 | 270 | JR. | PAYSON, UT | PAYSON HS



- Parents are Peg and Layne and has two brothers and four sisters
- Married to Alaina since 2021
- Started an equine therapy nonprofit, Edward's Hands, with teammate Austin Riggs
- Served a mission for The Church of Jesus Christ of Latter-day Saints in Malaga and Madrid Spain
- Entered this season having played in 28 games, starting 19, for the Cougars (2020-22)
- Played in and started 12 games in 2022
- Finished last season as BYU's fifth-leading tackler with 52 (29 solo), seven tackles-for-loss, two sacks, four quarterback hurries and a fumble recovery





"Tyler Batty is a throwback to the 80s and 90s, which BYU fans love...when BYU had greats like Jason Buck, Shawn Knight and Jim Hermann." - ESPN960's Brandon Gurney

GP	TOT	SOLO	AST	SACK	FF	FR	YDS	INT	YDS	AVG	TD	LNG	PD
10	44	25	19	4.5	2	1	0	0	0	0.0	0	0	0

#13 | ISAIAH BAGNAH | DE | 6-4 | 235 | R-JR. | CALGARY, AB| BOISE STATE



- Parents are Tracy Thomann & Albert Bagnah
- Major: Sociology
- Business Administration degree from Boise State
- Grew up playing six different instruments (piano, trumpet, drums, bass, electric and acoustic guitar)
- Speaks French
- Played in 25 games over four seasons at Boise State
- Played defensive end and linebacker at Boise State
- Recorded 59 tackles (32 solo) with 10 sacks and a forced fumble during Boise State career
- Made 10 tackles (five solo) and a sack four games played (2022)
- Made 36 tackles (22 solo) with six sacks and a forced fumble (2021)





												_	
GP	TOT	SOL0	AST	SACK	FF	FR	YDS	INT	YDS	AVG	TD	LNG	PD
10	26	12	14	1	1	1	0	0	0	0.0	0	0	0

W

#5 | EDDIE HECKARD | CB | 5-10 | 190 | R-SR. | LAS VEGAS, NV | WEBER STATE



- Mother is Morrissa Trimble and has five siblings
- Double majored at Weber State in professional sales and mechanical engineering
- Enters 2023 season with third-highest Pro Football Focus grade among returning Big 12 corners.
- Recorded 68 tackles (50 solo), two interceptions, seven pass breakups and a sack for Weber State in 2022.
- Career stats at Weber State include 218 tackles (13 for loss), four sacks, seven interceptions, six forced fumbles and 30 pass breakups.
- Second all-time at Weber State in career pass breakups



"Eddie has been outstanding. He brings such a toughness and tenacity that it took only one or two practices in the spring for players to realize why I brought him in. He does things the right way. He's intimidating on the football field, he's disciplined, and he's tough"

- BYU defensive coordinator Jay Hill on Eddie Heckard

GP	TOT	SOLO	AST	SACK	FF	FR	YDS	INT	YDS	AVG	TD	LNG	PD
10	37	21	16	1	1	1	0	3	55	18.3	0	38	5

#O | JAKOB ROBINSON | CB | 5-11 | 170 | JR. | OREM, UT | UTAH STATE



- Parents are Eric and Janee and has five brothers and one sister
- Had 2 picks vs. Sam Houston in week 1, his second multiple INT game of his career
- Became the first BYU player with multiple interceptions in a game (Nov. 20, 2021 at Georgia Southern) since Davan Ghanwoluku did so in 2017
- Tied for the team lead in interceptions (3) in 2021; already has (4) picks in 2023 to lead team
- Ranks No. 16 in FBS among active career leaders with 8 career picks
- In 2022, totaled 51 tackles, 1.5 tackles-for-loss, five pass breakups, a quarterback hurry, 1 INT
- Made game-sealing stop with tackle of SMU quarterback Tanner Mordecai on 2-point conversion attempt in 2022 New Mexico Bowl
- Named Second-Team Freshman All-America by The Athletic (2021). Transferred to BYU in 2021






G	P	TOT	SOLO	AST	SACK	FF	FR	YDS	INT	YDS	AVG	TD	LNG	PD
1	0	53	34	19	0	0	0	0	4	74	18.5	1	42	4

#7 | KAMDEN GARRETT | CB | 5-11 | 181 | R-SR. | LAS VEGAS, NV | WEBER STATE



- Parents are Karen Leggett-Gayden & Michael Gayden
- Major: Business
- · Weber State transfer
- Played cornerback for the Wildcats for four years (2019-22), appearing in 37 games
- Tallied 75 career tackles with 53 solo tackles, five tackles for loss, one sack and 14 pass breakups
- Helped Weber State to two Big Sky Championships and three trips to the FCS playoffs during his time playing for former head coach Jay Hill
- 2022 All-Big Sky honorable mention while helping Weber State to a 10-win season and FCS playoff berth
- Has started 6 of 9 games played at BYU
- Posted 21 tackles, 3 PBU and 1 interception in 2023





GP	TOT	SOLO	AST	SACK	FF	FR	YDS	INT	YDS	AVG	TD	LNG	PD	
9	21	12	9	0	0	0	0	1	0	0.0	0	0	3	

‡24 | RYAN REHKOW | P | 6-5 | 235 | JR. | SPOKANE, WA | CENTRAL VALLEY HS



- Parents are Kim and Freddie and has three brothers,
- Brother Austin played in the NFL as kicker with the Buffalo Bills, New York Giants, and Indianapolis Colts
- Younger brother Landon is also a punter on the team
- Married to Hadlee since 2022
- Served a mission for The Church of Jesus Christ of Latter-day Saints in London, England
- Three-time Ray Guy Award Watch List honoree; Ray Guy National Punter of the Week in Week 1 in 2023
- Has played in 38 games, including all games for the past three consecutive seasons (2020-22)
- Played in all 13 games in 2022, posting 12 punts of over 50 yards and 16 placed inside the 20
- Three-time All-Independent selection
- College Football Network All-Independent First Team (2022)
- Ray Guy National Punter of the Week once this season and three-time Rays 8 honoree for his punting



GP	PUNTS	AVG	LNG	YDS	TB	TB%	IN20	IN20%	ATT	YDS	AVG	NET
10	56	48.8	70	2,735	4	7.14	18	32.14	0	0	0.0	41.6



DEFENSIVE RECORDS SINCE 2000

(Only defensive statistics since 2000 are officially recognized by the NCAA

Individual Career Sacks

1.	30	Jan Jorgensen (2006-09) *Now D-analyst
2.	27	Bronson Kaufusi (2012-15)
3.	26	Kyle Van Noy (2010-13)

4. Brady Poppinga (2001-04) 5. Corbin Kaufusi (2016-2018)

Individual Career Forced Fumbles

Kyle Van Noy (2010-13) 2.

6 Andrew Rich (2008-10) Aaron Francisco (2001-04) 3. Bronson Kaufusi (2012-2015) 5

Four players tied with 4 4

Individual Career Fumble Recoveries

1.	7	Dayan Ghanwoloku (2016-19)
0	0	I I (0000 00)

Jan Jorensen (2006-09) Shawn Doman (2006-09) 6 Spencer Hadley (2008, 11-13) 4 5 Fred Warner (2014-2017) 5

Individual Career Interceptions

Kai Nacua (2013-16) *older brother of Puka

Andrew Rich (2008-10) 2. 10 3 Jernaro Gilford (1999, 2001-03) 9

4. 8 Jakob Robinson (2021-present)

Individual Career Pass Breakups

Robertson Daniel (2013-14)

23 Daniel Sorensen (2008, 11-13) 3. 4. 21 Brian Logan (2009-10)

20 Preston Hadley (2011-12) 19 Kaleb Hayes (2021-22) 6. Michael Ďavis (2013-16)

Individual Career Total Tackles

Aaron Francisco (2001-04)

Cameron Jensen (2004-06) 275 David Nixon (2003, 06-08)

Paul Walkenhorst (2000-05)

Fred Warner (2014-2017)

BYU SPECIAL TEAMS BY THE NUMBERS

2 Placekicker Will Ferrin has made multiple field goals in three games this year. He was 2 for 2 against Texas, Texas Tech and Kansas this year. He is 8 of 11 overall on the year. He is 5 for 5 below 40 yards 3 of 4 from 40-50 and 0-2 over 50 yards.

48.8 Punter Ryan Rehkow is ranked No. 2 nationally averaging 48.8 vards per punt. He was the Ray Guy Award National Punter of the Week and Big 12 Co-Special Teams Player of the Week in Week 1 and is a three-time Ray's 8 Punter honoree this season for his weekly performances.

60+ Ryan Rehkow's has eight kicks over 60 yards this year, 61 vs. lowa St, 70 and 60 vs. Texas Tech, 60 at TCU, 66 vs. Cincinnati, 64 vs. SUU and 65 and 64 vs. Sam Houston. Last year his long punt was 71 yards vs. ECU. In 2021 against Arizona State, Rehkow set sail with an 83-yarder for a new school record.

NOTEABLE DEFENSIVE PLAYERS 2023 GAMES/STARTS/SEASON/CAREER HIGH (@BYU)

DEFENSE **#22 AMMON HANNEMANN LB**

#0 JAKOB ROBINSON DB Tackles 10 TTU at Arkansas /same Assisted Solo 8 TTU/same OBH Assisted 6, at Arkansas/same PRU -/1.5 at Oregon (22) TFL OBH 1, SUU/ same 1, at Texas, TTU, Cincy, PBU Tackles SUU/2, USU (22) Solo INT 2, SH/ same, also 2, at GSU

#2 BEN BYWATER LB

10, at KU /14, Boise St. ('21) Tackles Solo 9, at KU /same Assisted 6 SH/9 twice TFI 1.5 at KU /3. Utah State ('21) Sack 1,at KU, SH/same (also Utah St ('21) QBH 1, SH, SUU /same also Boise

St. ('21) -/1 three times INT PRU

1, at KU/1, Utah Tech, at USF (22)

> **5 EDDIE HECKARD. CB BYU** stats 10 .at WVU/-

Tackles Solo 5 at WVU/-Assisted 5 at WVU/-TFL 2, at Arkansas/-1. at Arkansas/-Sack

ORH FF 1, at Texas, at Arkansas/-INT 1, TTU, at TCU, vs. SH/-

PRU

#7 KAMDEN GARRETT, CB Assisted

1,TTU, Cincy, SH/- Solo

BYU stats-Tackles 4,TTU, Cincy, SH/-Solo 4, Cincy, SH/-Assisted 3, TTU/-

TFL 1, SH/- QBH -/-Sack -/-QBH INT 1, SUU/-1, at Texas, at KU, SUU/

#10 AJ VONGPHACHANH, LB **BYU** stats

Tackles 10, Cincy, at Arkansas/-5, at KU/-Solo Assisted 8, Cincy/-1.5,at kU/-TFL -/-Sack 2, SUU/-**ORH** INT -/-

#11 HARRISON TAGGART LB

Tackles 10, vs. Cincy/same Solo 4, vs. Cincy/same Assisted 6, vs. Cincy/same TFL 0.5, at WVU/same Fumble recovery INT PRU

#13 ISAIAH BAGNAH, DE

Tackles 7. Cincy/-3, at TCU, vs. Cincy/-Solo Assisted 6. at Arkansas/-TFL 1. at Texas/-1, at Texas/-Sack QBH 1,SH/-INT 1 at TCU/ PRU FF 1. at Texas/-FR 1, at Texas/-

1, Cincy /8, Baylor ('22) Tackles -/3, at Boise St., Baylor('22) 1, Cincy/5, Baylor(-22) - /1 Boise St ('21) - /1, Boise St. ('21)

#25 TALAN ALFREY S

1, Iowa St/10, USU (22) -/5. USU (22) 1, Iowa St/5, USU (22) Assisted Fumble recovery -/1, USU (22) -/1, at Liberty (22) PBU 1, Utah Tech, Arkansas (22)

#26 ETHAN SLADE S

1, TTU/same

1, TTU/same

Tackles 8, at WV, at TCU, at Arkansas/ same Solo 7, at TCU/same Assisted 5, at Arkansas/same 1, vs. SH/same TFI Fumble recovery

PBU

#27 PRESTON REX S Tackles 8 at TCU/ same 5. at TCU/same Solo

Assisted 3, at TCU/same QBH 1, at TCU/same Fumble recovery INT

PRH

TFL

Sack

INT

PRU

FF

PRU

#31 MAX TOOLEY LB 16, Cincy/same

9, at WVU, Cincy/three times, also at USC ('21) 7, Clncy/same

1.5, Iowa St, at Arkansas/2 USU 1, at Arkansas/same (3 times) 1, at Arkansas/same (7 times)

-/2, UCF ('20) 1, at Arkansas/same (6 times) -/1, Arkansas

#38 CREW WAKLEY S

Tackles 11. TTU/-5, TTU/-Solo Assisted 6, at Texas, TTU/-1.5, at Texas/-Fumble recovery INT 1, at Texas/-PRU 1, Iowa St, atWVU, at Texas, TTU/-

#54 SIALE ESERA LB 8 at Texas/same

Tackles 2 Iowa St. TTU at TCU/same Solo Assisted 8 at Texas/same 1, at Texas/same

#62 ATUNAISA MAHE DT 2, at Texas, vs. Cincy/-

Tackles Solo Assisted 2, at Texas, vs. Cincy/-0.5, at Texas, vs. SUU/-TFL Fumble recovery

#91 JACKSON CRAVENS,

BYU STATS Tackles 3, Iowa St/-Solo 1, Iowa St, at Texas, at KU/-2, Iowa St, TTU, at ARK, SH/-Assisted TFL 1, Iowa St/-Sack QBH -/-INT 1, at TCU, at ARK, SUU/-PBU

#92 TYLER BATTY DE

Tackles 9, TTU, at Arkansas/same Solo Assisted 5, at Arkansas/same (3 times) 1.5. at ARK/ 3. LA Tech ('20) Sack 1.5, at ARK, SH/3, LA Tech ('20) TFI ORL 2, SH/twice F. Fumble 1, TTU, at ARK /1, Utah St.

('21)1. at ARK/1 at BSU (22)

#93 BLAKE MANGELSON DE

Tackles 7, at Texas/-Solo 2, at Texas, TTU, vs. SUU/-Assisted 5, at Texas/-TFI 1. at Kansas/-0.5, at ARK/-Sack Fumble recovery INT PRU 1, at Texas, TTU/-

#94 JOHN NELSON DT

Tackles 3, Cincy/5, twice Solo 1, Cincy, at KU/4, twice 2, Cincy/2, USU (22) Assisted Sack -/1, three times 0.5. at ARK/1 (6 times) TFL 2, SH/2, Arkansas (22) ORF PBU 2,at TCU/same

#95 CADEN HAWS DT

Tackles 3, Cincy, SUU/8, vs. UAB ('21) Solo 2, SUU/5, BU Assisted 3, Cincy/6, vs. UAB ('21) TFL 1, SUU/same (four times) -/1, BU (22) Sack - /1, Boise St. ('21) QBH **PBU** -/1, twice -/1, at Liberty

SPECIALISTS

#17 KEELAN MARION KR

Kick Returns 5. at Texas/ same Kick Ret Yards 105, at Texas/same Long Kick Ret 40, at TCU/same

#23 HOBBS NYBERG PR/KR

Punt Returns 5. SH /4Same 22, SH/51, USF ('21) Punt Ret, Yds 14, SH/42, twice Long Punt Ret Kick Returns 1, at WVU, at TCU/4, Utah Tech (22) Kick Ret. Yards 29 at WVU/87, Utah Tech (22)

Long Kick Ret 29, at WVU/42, Utah Tech

#82 PARKER KINGSTON KR

Kick Returns 3 SULI/ same Kick Ret Yards 87 SULL/same Long Kick Ret 41, SUU/same Punt Returns 2, at Texas/same Punt Ret. Yrds 18, at Texas/same Long Punt Ret 12. at Texas/same

#24 RYAN REHKOW P

9. SHU/same Punts Punt Yards 479 SHU/same Long Punt 70, TTU/83, ASU (2021) 4, SHU/same Inside 20 Punt Avg./game (min3) 54.5 on 4, lowa St / 58.75 on 4. SMU New Mexico Bowl (2022)

#44 WILL FERRIN K

FGM 2. at Texas, TTU, at KU/same FGA 2, at Texas, TTU, at KU/same Long FG 46, at TCU/same PATM 5, Cincy, at ARK, SUU/same PATA 6. SUU/same

W

KALANI SITAKE - HEAD COACH

YEARS AT BYU: 8th year at BYU (61-39) YEARS OVERALL: 8th year as head coach, 23 years in coaching



Kalani Sitake (pronounced kah-lah-nee see-tah-kay) is in his eighth season overseeing the BYU football program in 2023.

In his 23rd overall season as a coach, Sitake leads the program he once played for under legendary Hall of Fame coach LaVell Edwards. A former Cougar running back (1994, 1997-2000), Sitake is the 14th head coach in BYU history and just the fourth since 1972, when Edwards took over the program. Sitake is the first former player under Edwards to be named head coach at BYU.

Entering the year with a record of 56-34, including a 29-9 resume over the prior three seasons, Sitake and his program moved from the ranks of FBS independents to join the Big 12 Conference in 2023.

During his tenure, Sitake has helped the Cougars achieve notable wins over Baylor, Wisconsin, Michigan State, Mississippi State, Tennessee, USC, Utah, Arizona, Arizona State, Washington State and Boise State, among others. He has also championed BYU's Built4Life career development and NIL program. Built4Life is designed to support BYU student-athletes in developing critical life skills, facilitating professional development opportunities and connecting classroom learning directly to relevant employment opportunities.

During his coaching career, Sitake has helped his teams to 14 bowl games, including last year's New Mexico Bowl victory over SMU. Sitake has been on the winning side 11 times in bowl appearances, including a 4-2 mark as a head coach.

Named BYU's head coach on December 19, 2015, Sitake returned to his alma mater from Oregon State, where he served as assistant head coach and defensive coordinator in 2015 under head coach Gary Andersen. Sitake took the helm at BYU after 15 years in the college coaching profession, which included seven seasons serving as a defensive coordinator and four years as an assistant head coach.

Prior to Oregon State, Sitake spent 10 seasons at the University of Utah under head coach Kyle Whittingham, also a former Cougar. Sitake started at Utah in 2005 as the linebackers coach and was promoted to defensive coordinator in 2009 before also being named assistant head coach in 2012. While at Utah, Sitake coached several Pac-12 and Mountain West Conference honorees, including Morris Trophy winners Star Lotulelei (2011) and Nate Orchard (2014).

During his career, Sitake has helped mentor 32 NFL Draft picks, including nine Cougars since taking over the program in 2016. Last year's draft saw running back Tyler Allgeier go to the Atlanta Falcons, where he set a Falcon's rushing record for a rookie with a 1,000-yard season. Allgeier followed the footsteps of other recent Cougar draft picks under Sitake, such as No. 2 overall pick Zach Wilson and offensive tackle Brady Christensen among five players drafted in the 2021, linebackers Sione Takitaki and Fred Warner in 2019 and 2018 and running back Jamaal Williams in 2017. Among their many accomplishments, Williams, BYU's all-time rushing leader, also rushed for more than 1,000 yards in 2022 while leading the NFL in rushing touchdowns, while Warner again earned All-Pro honors being widely regarded as one of the top linebackers in the NFL.

Sitake began his coaching career in 2001 as the defensive backs and special teams coach at Eastern Arizona before becoming a defensive graduate assistant at BYU in 2002 under Gary Crowton. Sitake then joined the staff at Southern Utah where he coached running backs, tight ends and offensive line during the 2003 and 2004 seasons.

He began his BYU playing career in 1994 prior to serving a two-year mission for The Church of Jesus Christ of Latter-day Saints to Oakland, California. After returning and redshirting in 1997, Sitake was a three-year starter at fullback for the Cougars from 1998-2000 under Edwards. A team captain as a senior, Sitake's last game as a player was also the last game coached by the legendary Edwards, who was a great mentor for Sitake.

Born in Nuku'alofa, Tonga, and raised in Laie, Hawai'i and Provo, Utah, Sitake is the nation's first FBS head football coach of Tongan descent. He graduated from BYU in 2000 with a bachelor's degree in English. Sitake and his wife Timberly have four children.

SITAKE	COACHING EX	PERIENCE
2016-	BYU	Head Coach
2015	Oregon State	Assistant HC/DC
2012-14	Utah	Assistant HC/DC/LB
2009-12	Utah	Def. Coordinator/LB
2005-08	Utah	Linebackers
2004	Southern Utah	Offensive Line/TE
2003	Southern Utah	Running Backs/TE
2002	BYU	GA-Defense
2001	Eastern Arizona	DB/Sp. Teams

kah-lah-nee see-tah-kav



NOTABLES

- 32 NFL Draft picks
- 12 bowl games
- 7 Freshman All-Americans

NFL DRAFT PICKS

- Zach Wilson (1st Rd (2nd overall, New York)
- Star Lotulelei (1st Rd, Carolina)
- Koa Misi (2nd Rd, Miami)
- Eric Rowe (2nd Rd. Philadelphia)
- Nate Orchard (2nd Rd, Cleveland)
- Paul Kruger (2nd Rd. Baltimore)
- Sean Smith (2nd Rd, Miami)
- Eric Weddle (2nd Rd, San Diego)
- Brady Christensen (3rd Rd. Carolina)
- Fred Warner (3rd Rd, San Francisco)
- Jeremiah Poutasi (3rd Rd, Tennessee)
- Sione Takitaki (3rd Rd, Cleveland)
- Jamaal Williams (4th Rd, Green Bay)
- Keith McGill (4th Rd, Oakland)
- Paul Soliai (4th Rd, Miami)
- Blake Freeland (4th Rd, Indianapolis)
- Jaren Hall (5th Rd, Minnesota)
- Puka Nacua (5th Rd, LA Rams)
- Tyler Allgeier (5th Rd, Atlanta)
- Treston Decoud (5th Rd, Houston)
- Robert Johnson (5th Rd, Tennessee)
- Stevenson Sylvester (5th Rd, Pittsburgh)
- Brandon Burton (5th Rd, Minnesota)
- Spencer Toone (5th Rd, Tennessee)
- Brice McCain (6th Rd, Houston)
 Kaelin Clay (6th Rd, Tampa Bay)
- Khyiris Tonga (7th Rd, Chicago)
- Chris Wilcox (7th Rd, Tampa Bay)
- Dax Milne (7th Rd, Washington)
- R.J. Stanford (7th Rd, Carolina)
- Joe Kruger (7th Rd, Philadelphia)
- Trevor Reilly (7th Rd, New York Jets)

PLAYING CAREER

- 1994, 1997-2000 BYU fullback
- Team captain 2000
- Signed with Cincinnati Bengals in 2001

EDUCATION/FAMILY

- Bachelor of Arts English (2000)
- Married to Timberly Friddle
- 4 children: Skye, Sadie, Kelaokalani, Sylvia





BYU COACHING STAFF

Associate HC/Def. Coord. Jay Hill (Field)

Weber State head coach (2014-22) Utah tight ends coach (2007-09: 2013) Utah running backs coach (2012) Utah cornerbacks coach (2005-06; 2010-11

OC/Quarterbacks

Aaron Roderick (Booth) BYU Offensive Coordinator (2018-present) BYU Passing game coordinator (2018-present) Utah Co-offensive coordinator, quarterbacks (2015-16) Utah Passing game coordinator, quarterbacks (2014) Utah Passing game coordinator, wide receivers (2012-13) Utah Co-offensive coordinator, wide receivers (2010) Utah Wide receivers (2005-13)

Southern Utah, Offensive coordinator, quarterbacks, recruiting coordinator (2003-04) Snow College, Running backs (2002)

BYU, Graduate assistant – linebackers (1999), receivers (2000-01, Special TMs Coord./DE Kelly Poppinga (Field)

BYU special teams coordinator and defensive ends (2022-present, Boise State co-special teams coordinator and edge position (2022) Virginia co-defensive coordinator and edge (2018-21)

Virginia special teams coordinator (2016-17) Virginia outside linebacker coach(2016-20)

BYU special teams coordinator and outside linebackers (2013-15,

BYU outside linebackers (2011-12)

BYU defensive graduate assistant and interim outside LB (2010, BYU defensive intern (2009)

Pass Game Coord./WR

Fesi Sitake (Field)

BYU Passing game coordinator, wide receivers (2021-present) BYU Wide receivers (2018-2020)

Weber State Offensive coordinator (2016-17)

Weber State Passing game coordinator, wide receivers (2014-15) Southern Utah Passing game coordinator, wide receivers (2013) Southern Utah Wide receivers (2012)

Southern Utah Student assistant - wide receivers (2011)

Tight Ends

Steve Clark (Booth) BYU, Tight Ends Coach (2016-present)

Weber State, Offensive Coordinator, Quarterbacks (2014-16)

Southern Utah, Offensive Coordinator, Quarterbacks (2008-13) BYU. Graduate Assistant w/offensive line & special teams (2005-07)

Utah. Defensive assistant (2004)

St. Mary's, Passing Game Coordinator (2003)

Utah, Director of Operations (2002)

Provo High School, Offensive coordinator (1997-2000), assistant (1994-1996)

Linebackers Justin Ena (Booth) BYU linebackers coach (2023-present)

San Diego State defensive line (2022)

Utah Tech (Dixie State) defensive coordinator and safeties (2021)

Eastern Washington, linebackers (2021)

Utah State, inside linebackers coach (2019-20) and DC (2019)

Utah, co-special teams coordinator (2016-18) and linebackers (2015-18)

Weber State, defensive coordinator and linebackers (2014)

Southern Utah, defensive coordinator (2010-13) and SP Tms coord (2008-09)

Defensive Tackles

Offensive Line

Sione Po'uha (Field)

BYU defensive tackles (2022-present) Utah defensive tackles coach (2018-21) Navy defensive tackles coach (2018)

Utah director of player development (2017)

Utah student assistant (2015-16)

Darrell Funk (Field)

BYU - Offensive Line Coach (2021-present

UTSA - Offensive Line Coach (2018-2019)

Indiana State - Run Game Coordinator/Offensive Line Coach (2017) Purdue - Offensive Line Coach (2016)

Akron – Run Game Coordinator/Offensive Line Coach (2015)

Michigan - Offensive Line Coach (2011-14)

San Diego State - Offensive Line Coach (2009-10

Ball State - Offensive Line Coach (2008)

Colorado Stat - Offensive Line Coach (2004-07) Colorado State - Special teams Coordinator/Tight End Coach 2003

Northern Illinois - Tight End Coach (2002)

Rhode Island - Defensive Coordinator (2000-01)

Rhode Island - Offensive Line Coach (1998-99)

Mesa State College - Offensive Coordinator/Offensive Line Coach (1995-97) Mesa State College - Offensive Line Coach (1993-94)

Muskingum College - Defensive Coordinator/Defensive Line Coach (1991-92)

Muskingum College - Defensive Line Coach (1990)

Illinois - Graduate Assistant Coach (1988-89) Colorado State - Student Assistant Coach (1987)

Cornerbacks

Jernaro Gilford (Field)

BYU - Cornerbacks (2016-present,

Southern Utah - Secondary Coach (2014-15) Whittier College - Graduate Assistant (Cornerbacks/Special Teams (2012-13),

Running Backs

Harvey Unga (Field)

BYU, Running Backs (2020-present) BYU, Graduate Assistant - RB/WR/OL (2016-19)



KALANI SITAKE Head Coach BYU. 2000



JAY HILL Associate HC/DC/S Utah. 2000



AARON RODERICK OC/QB BYU. 1998



FESI SITAKE PGC/WR Southern Utah, 2011



KELLY POPPINGA Special Teams/DE BYU, 2007



STEVE CLARK BYU, 1992



JUSTIN ENA LB BYU, 2001



DARRELL FUNK 0L Colorado State, 1988



JERNARO GILFORD CB BYU, 2004



SIONE PO'UHA DT Utah, 2016



HARVEY UNGA RB BYU, 2012

TEAM OFFENSE

SCORED 70 POINTS OR MORE:

BYU: 2015, vs. Wagner (W, 70-6) Opp: 2001, vs. Hawaii (L, 72-45)

SCORED 60-69 POINTS:

BYU: 2021, vs. Virginia (W, 66-49) Opp: 2001, Hawai'i (L, 72-45)

SCORED 50-59 POINTS: BYU: 2022, vs. Utah Tech (W, 52-26) Opp: 2022, Arkansas (L, 52-35)

SCORED DOUBLE-DIGITS EVERY QUARTER:

BYU: 2020, 14, 28,14, 10 vs. North Alabama (W, 66-14) Opp: 2007, 14, 17, 14, 10 at Tulsa (L, 47-55)

TOUCHDOWNS ON THE FIRST TWO DRIVES:

BYU: 2022, at USF (W. 50-21) Opp: 2023, at West Virginia (L, 37-7)

TOUCHDOWNS ON FIRST MULTIPLE DRIVES:

BYU: 2020, vs. North Alabama (W, 66-14)--on first 6 drives BYU: 2021, vs. Idaho State (W, 59-14)--on first 5 drives BYU: 2021, vs. Virginia (W, 66-49)--on first 4 drives BYU: 2022, at. USF (W 50-21)—on first 3 drives

TOUCHDOWNS EACH DRIVE OF 1ST HALF:

BYU: 2020, vs. North Alabama (W 66-14)

DID NOT SCORE A TOUCHDOWN: BYU: 2023, at No. 7 Texas (L, 35-6) Opp: 2020, at Navy (W, 55-3)

TOTAL OFFENSE 700 YARDS OR MORE:

BYU: 2021, 734, Virginia (W, 66-49)

TOTAL OFFENSE 600 YARDS OR MORE:

BYU: 2022, 676, vs. Utah Tech (W, 52-26) Opp: 2022, 644, Arkansas (L, 52-35)

TOTAL OFFENSE 500-599 YARDS:

BYU: 2022, 525, Wyoming (W, 38-24) Opp: 2023, 567, at West Virginia (L, 37-7)

TOTAL OFFENSE 200 YARDS OR LESS:

BYU: 2018, 194, at Washington (L, 35-7) Opp: 2020. 185 vs. Sam Houston

PASSING 500 YARDS OR MORE:

BYU: 2007, 537 at Tulsa (L, 47-55) Opp: 2016, 505 vs. Toledo (W, 55-53)

PASSING 400-499 YARDS:BYU: 2022, 456, vs. Utah Tech (W, 52-26)
Opp: 2023, 447, at TCU (L, 44-11)

PASSING 300-399 YARDS:

BYU: 2023, 357, at Kansas (L, 38-27) Opp: 2022, 340, Utah Tech (W, 52-26)

PASSING 51-100 YARDS: BYU: 2016, 96 vs. Wyoming (W, 24-21) Opp: 2019, 72 at USF (L, 27-23)

PASSING 50 YARDS OR LESS:

BYU: 2022, 47, vs. SMU (W 24-2 Opp: 2020, 30 at Navy (W, 55-3)

PASSING 10 COMPLETIONS OR LESS: BYU: 2022, 7, vs. SMU (W 24-23)

Opp: 2020, 4 at Navy (W, 55-3)

PASSING 6 TOUCHDOWNS OR MORE:

BYU: 2012, 6 at New Mexico State (W, 50-14)

PASSING 5 TOUCHDOWNS:

BYU: 2022, 5, vs. Utah Tech (W, 52-26) BYU: 2021, 5 Idaho State (W, 59-14) BYU: 2020, 5 vs. North Alabama (W, 66-14) Opp: 2022, 5 Arkansas (L, 52-35)

PASSING 4 TOUCHDOWNS: BYU: 2023, 4 vs. SUU (W, 41-16) BYU: 2023, 4 at TCU (L, 44-11)

RUSHING 300 YARDS OR MORE:

BYU: 2022, 314, at USF (W, 50-21) Opp: 2023, 336, at West Virginia (L, 37-7)

RUSHING 250-299 YARDS:

BYU: 2020, 278 vs. North Alabama (W, 66-14) Opp: 2022, 277 Arkansas (L, 52-35)

RUSHING 200-249 YARDS: BYU: 2022, 209, vs. SMU (W 24-23) Opp: 2023, 234, vs. lowa State (L, 45-13)

RUSHING 51-100 YARDS:

BYU: 2023, 67 at West Virginia (L, 37-7) Opp: 2023, 84, SUU (W, 41-16)

RUSHING 50 YARDS OR LESS:

BYU: 2023, 9, at Kansas (L, 38-27) Opp: 2023, 38, vs. Sam Houston (W 14-0)

RUSHING ZERO YARDS OR LESS: BYU: 2017, minus-5 vs. LSU (L, 27-0) Opp: 2012, minus-5 vs. WSU (W, 30-6)

RUSHING 60 ATTEMPTS OR MORE:

BYU: 2014, 62 vs Houston (W, 33-25) Opp: 2010, 65 at Air Force (L, 14-35)

RUSHING 50-59 ATTEMPTS: BYU: 2019, 56 at USF (L, 27-23)

Opp: 2022, 50, vs. SMU (W 24-23)

RUSHING 4 TOUCHDOWNS OR MORE:

BYU: 2021, 6 vs. Virginia (W, 66-49) BYU: 2020, 4 vs. LA Tech (W, 45-14) Opp: 2018, 4 at Washington (L, 35-7)

FIRST DOWNS 30 OR MORE:

BYU: 2022, 30, vs. Utah Tech (W, 52-26) BYU: 2021, 36 vs. Virginia (W, 66-49) BYU: 2020, 30 vs. Texas State (W, 52-14) Opp: 2023, 30 at West Virginia (L, 37-7)

FIRST DOWNS 10 OR LESS:

BYU: 2018, 7 at Washington (L, 35-7) Opp: 2020, 10, Idaho State (W, 59-14)

THIRD-DOWN CONVERSION 70-74%:

BYU: 2011, 71% (10/14) vs. New Mexico St (W, 42-7) Opp: 2005, 78% (7/9) at Wyoming (W, 35-21)

THIRD-DOWN CONVERSION 75-79%: BYU: 2011, 79% (11/14) at Oregon State (W, 38-28) Opp: 2018, 75% (9/12) at Washington (L, 35-7)

THIRD-DOWN CONVERSION 80% OR MORE:

BYU: 2015, 89% vs. Wagner (W, 70-6) Opp: 2022, 80% (12-15) Arkansas (L, 52-35)

THIRD-DOWN CONVERSION 90% OR MORE: BYU: 2010, 92% (12/13) vs. Colorado State (W, 49-10)

INDIVIDUAL OFFENSE

ALL-PURPOSE 200-299 YARDS:BYU: 2021, T. Allgeier, 204, vs. UAB (Bowl) (L, 23-17)
Opp: 2022, D. Hunter 244, Llberty (L, 41-14)

ALL-PURPOSE 300 YARDS OR MORE:

BYU: 2007, A. Collie 366 at Tulsa (L, 47-55

ALL-PURPOSE 3 PLAYERS 100 YARDS OR MORE: BYU: 2022, C.Brooks, 147; K. Hill, 137; H. Nyberg, 113, Utah Tech (W, 52-26) BYU: 2021, T. Allgeier 291, P.Nacau 135, S.Nacua 114 vs. Virginia (W, 66-49) BYU: 2020, D. Milne 155, G. Romney 138, L. Katoa 111 vs. Troy (W, 48-7) Opp; 2022, B. Battie, 174, X. Weaver, 113, J. Horn Jr., 111 at USF (W. 50-21)

ALL-PURPOSE 2 PLAYERS 100 YARDS OR MORE: BYU: 2023, vs. SUU, I.Rex, 112, P.Kingston, 105 (W, 41-16) Opp: 2023, vs. lowa State, J. Noel, 142; A. Sama, 110 (L, 45-13)

TOUCHDOWNS SCORED 4 OR MORE IN QUARTER:

BYU: 1952, D. Felt (4 rushing) at San Jose State (L, 44-27) NCAA Record

TOUCHDOWNS SCORED 3 IN QUARTER: BYU: 2022, K. Hill (3 receiving, 20) vs. Utah Tech (W, 52-26)

TOUCHDOWNS SCORED 4 OR MORE IN A HALF:

BYU: 2010, L. Ashworth (4 receiving) at CSU (W, 49-10)

TOUCHDOWNS SCORED 3 IN A HALF:

BYU: 2022, K. Hill (3 receiving, 1st Half) vs. Utah Tech (W, 52-26)

INDIVIDUAL PASSING

PASSING 600 YARDS OR MORE:

BYU: 1993, J. Walsh 619 at Utah State (L, 56-58) Opp: Never

PASSING 500-599 YARDS: BYU: 2007, M. Hall 537 at Tulsa (L, 55-47) Opp: 2016, L. Woodside 505 vs. Toledo (W, 55-53)

PASSING 400-499 YARDS:

BYU: 2022, J. Hall, 456, vs. Utah Tech (W, 52-26) Opp: 2019, C. McDonald 493 vs. Hawai'i (L, 38-34)

PASSING NO TOUCHDOWNS: BYU: 2023, J., Retzlaff, at West Virginia (L, 37-7) Opp: 2023, Sam Houston (W, 14-0)

PASSING 25-29 COMPLETIONS:

BYU: 2022, J. Hall 29, at Boise State (W, 31-28) Opp: 2022, Tanner Mordecai 27, SMU (W 24-23)

PASSING 30-39 COMPLETIONS: BYU: 2023, K. Slovis, 30, at Kansas (L, 38-27)

Opp: 2021, G. Cruz 34 vs. Arizona (W, 24-16)

PASSING 40-49 COMPLETIONS: BYU: 2005, J. Beck 41 vs. Boston College (L, 3-20)

PASSING 50-59 ATTEMPTS:BYU: 2023, K. Slovis 51 at Kansas (L, 38-27)
BYU: 2015, T. Mangum 53 vs. UConn (W, 30-13) Opp: 2022, V. Gabilis, 50, Utah Tech (W, 52-26)

PASSING 60 ATTEMPTS OR MORE: BYU: 2014, C. Stewart 63 vs. NEV (L, 42-35)

PASSING 7 TOUCHDOWNS OR MORE:

BYU: 2008, M. Hall 7 vs. UCLA (W, 59-0)

PASSING 6 TOUCHDOWNS:

BYU: 2012, J. Lark 6 at New Mexico State (W, 50-14)

PASSING 5 TOUCHDOWNS:

BYU: 2022, J. Hall, vs. Utah Tech (W, 52-26) BYU: 2014, C. Stewart, at California (W, 42-35) Opp: 2022, KJ Jefferson, Arkansas (L, 52-35)

PASSING 4 TOUCHDOWNS:

BYU: 2023, K. Slovis vs. SUU (W, 41-16) BYU: 2022, J. Hall vs. Wyojming (W, 38-24) Opp: 2023, J. Hoover at TCU (L, 44-11)

PASSING 3 TOUCHDOWNS:

BYU: 2021, J. Hall vs. Arkansas (L, 52-35) Opp: 2023, E. Jones, vs. Cincinnati (W, 35-27)

NON-QB PASSING TOUCHDOWN:

BYU: 2023, P.Kingston 26 yards to I. Rex vs. Iowa State (L, 45-13) BYU: 2023, P.Kingston 37 yards to D. Smith at Arkansas (W, 38-31) BYU: 2022, C.Roberts 22 yards to J.Hall vs. No. 9 Baylor (W, 26-20) BYU: 2019, M. Simon 44-yards to M. Bushman vs. Liberty (W, 31-24)

INDIVIDUAL RECEIVING

RECEIVING 150-199 YARDS:BYU: 2022, P. Nacua 157 at Boise State (W, 31-28) Opp: 2019, J. Ward 159 vs. Hawai'i (L, 38-34)

RECEIVING 200 YARDS OR MORE:

BYU: 2008, D. Pitta 213 vs. Northern Iowa (W, 41-17)

RECEIVING 10-14 RECEPTIONS:

BYU: 2022, P. Nacua, 14 (for 157), at Boise State (W, 31-28) Opp: 2022, J. Hobert, 11 (for 100), Utah Tech (W, 52-26) Opp: 2022, M. Mayer, 11 (for 118), Notre Dame (L, 28-20)

RECEIVING 15 RECEPTIONS OR MORE:

BYU: 2014, M. Mathews 16 vs. NEV (L, 42-35

10 or MORE RECEIVERS WITH AT LEAST 1 CATCH:

BYU: 2022, 10 at Oregon (L, 41-20) Opp: 2022, 13, at TCU (L, 44-11)

RECEIVING 3 TOUCHDOWNS:

BYU: 2022, K. Hill, vs. Utah Tech (W, 52-26) BYU: 2020. D. Milne at Houston (W. 43-26) Opp: 2022, M. Landers, Arkansas (L, 52-35)

RECEIVING 4 TOUCHDOWNS OR MORE:

BYU: 2012, C. Hoffman 5 at New Mexico State (W, 50-14)

RECEIVING 50-69 YARD TOUCHDOWN:

BYU: 2023, 59, C.Roberts, vs. Cincinnati (W, 35-27) BYU: 2022, 59, K. Hill, vs. Utah Tech (W, 52-26) BYU: 2022, 53, K.Epps from J. Hall vs. Notre Dame (L, 28-20) Opp: 2023, J. Noel 66 yards from R. Becht vs. Iowa State (L, 45-13)

RECEIVING 70-79 YARD TOUCHDOWN:

BYU: 2020, D. Milne 78 at Houston (W, 43-26) Opp: 2023, X. White, 72, Texas Tech (W, 27-14)

RECEIVING 80-YARD or more TOUCHDOWN: BYU: 2015, M. Juergens 84 vs. Boise State (W, 35-24) Opp: 2022, D. Osborne, 80, Utah Tech (W, 52-26)

RECEIVING THREE 100-YARD RECEIVERS:

BYU: 2007, M.Reed 132, A.Collie 121, D.Pitta 113, vs. Tulsa (L, 55-47)

RECEIVING TWO 100-YARD RECEIVERS:

BYU: 2022, P. Nacua 141, K. Epps 125, vs. Arkansas (L, 52-35) BYU: 2021, G. Romney 119, P. Nacua 102 vs. USF (W, 24-16) Opp: 2022, D. Osborne, 138; J. Hobert, 100, Utah Tech (W, 52-26)

INDIVIDUAL RUSHING

RUSHING 20-29 CARRIES:BYU: 2023, LJ Martin 22, at Arkansas (W, 38-31)
Opp: 2022, Tyler Lavine, 23 vs. SMU (W, 24-23)

RUSHING 30-34 CARRIES:

BYU: 2021, T. Allgeier 32 at Washington St. (W, 21-19) Opp: 2023, T. Brooks, 31, Texas Tech (W, 27-14)

RUSHING 35 CARRIES OR MORE:

BYU: 1976, J. Blanc 36 vs. Wyoming (L, 29-34) Opp: 2003, J. Jones 35 at Notre Dame (L, 33-14)

RUSHING 100-149 YARDS: BYU: 2022, C. Brooks, 102, vs. Utah Tech (W, 52-26) Opp: 2023, A. Sama, 110, vs. Iowa State (L, 45-13)

RUSHING 150-199 YARDS:BYU: 2021, T. Allgeier 191, at Washington St. (W, 21-19)
Opp: 2022, K. Mitchell, 176, ECU (L, 27-24)

RUSHING 200 YARDS OR MORE:

BYU: 2021, T. Allgeier, 266 vs. Virginia (W, 66-49) BYU: 2021, T. Allgeier, 218 at Utah State (W, 34-20) Opp: 2022, D. Hunter, 213, at Llberty (L, 41-14)

RUSHING THREE 100-YARD RUSHERS:

BYU: 2001, L. Staley 142, B. Doman 116, B. McDonald 110; vs. Tulane (W, 70-35)

RUSHING TWO 100-YARD RUSHERS:

PVI: 2016, J. Williams 170 & T. Hill 101 vs. West Virginia (L, 35-32) Opp: 2023, J. White, 146, CJ Donaldson, 102, at West Virginia (L, 37-7))

RUSHING 5 TOUCHDOWNS OR MORE:

BYU: 2016, T. Allgeier, 5 vs. Virginia (W, 66-49) BYU: 2016, J. Williams 5 vs. Toledo (W, 55-53)

RUSHING 4 TOUCHDOWNS:

BYU: 2018, Katoa 4 vs. New Mexico State (W 45-10) Opp: 2002, C. Harridge 4 Air Force (L, 52-9)

RUSHING 3 TOUCHDOWNS:

BYU: 2021, T. Allgeier 3 vs. UAB (Bowl) (L, 23-17) Opp: 2014, P. Lynch 3 vs. Memphis (L, 55-48 20T)

RUSHING 50-69-YARD TOUCHDOWN:

BYU: 2022, C. Brooks, 52 at USF (W, 50-21) Opp: 2023, A. Sama, 59, vs. Iowa State (L, 45-13)

RUSHING 70-YARD TOUCHDOWN OR MORE:

BYU: 2022, M. Davis 70, Wyoming (W, 38-24) BYU: 2022, P. Nacua, 75, at USF (W, 50-21) Opp: 2022, D. Hunter, 80, at Liberty (L, 41-14) Opp: 2011, P. McCarty 82 yards vs. Idaho (W, 42-7)

TEAM DEFENSE

TACKLES 90-99:

BYU: 2023, 92 vs. Cincinnati (W, 35-27) Opp: 2016, 93 at Cincinnati (W, 20-3)

TACKLES 100 OR MORE:BYU: 2017, 107 at Mississippi State (L, 35-10)
Opp: 2013, 117 at Houston (W, 47-46)

TACKLES 3 WITH DOUBLE-DIGITS:

BYU: 2023, M.Tooley 16, AJ Vongphachanh 10, H. Taggart 10 vs. Cincinnati (W, 35-27) Opp: 2017, A. Ramseur 12, D. Sutton 10, J. Williams 10 at ECU (L,

TACKLES 4 WITH DOUBLE-DIGITS:

BYU: 2009, Denney 13, Johnson 11, Doman 11, Jorgensen 10 vs. Air Force (W, 38-21) Opp: 2013, Oliphant 16, Taylor 15, McDonald 13, Mathews 12, Stewart 10, McMillian 10 at HOU (W, 47-46)

SACKS 5 OR MORE:

BYU: 2020, 5 at Navy (W, 55-3) Opp: 2021, 5 at Baylor (L, 38-24)

TURNOVERS CAUSED 4-5:

BYU: 2023, 5 vs. Texas Tech (W, 27-14) BYU: 2019, 4 vs. No. 19 ASU (W, 27-17) Opp: 2019, 4 at SDSU (L, 13-3)

TURNOVERS CAUSED 6 OR MORE:

BYU: 2016, 6 at Utah (L, 19-20) Opp: 2017, 7 at Utah State (L, 40-24)

INTERCEPTIONS 4 OR MORE: BYU: 2006, 4 vs. UNLV (W, 52-7) Opp: 2017, 4 vs. UMass (L, 16-10)

FUMBLES RECOVERED 3-4:

BYU: 2017, 4 vs. San Jose State (W, 41-20) Opp: 2014, 3 at Boise State (L, 21-16)

FUMBLES RECOVERED 5 OR MORE:

Opp: 2011, 6 vs. Utah (L, 54-10)

FUMBLES FORCED 5 OR MORE:

BYU: 2008, 5 vs. Northern Iowa (W, 41-17) Opp: 2011, 7 vs. Utah (L, 54-10)

SCORED A DEFENSIVE TOUCHDOWN: BYU: 2023, FR (E. Heckard) vs. Texas Tech (W, 27-14) Opp: 2023, INT, at TCU (L, 44-11)

SCORED TWO DEFENSIVE TOUCHDOWNS:

BYU: 2016, 2 INT returns at Boise State (L, 27-27) Opp: 2023, FR & INT vs. Kansas (L, 38-27)

RETURNED AN INT FOR A TOUCHDOWN:BYU: 2023, INT vs. Cincinnati (W 35-27), J. Robinson 42 yards
Opp: 2023, INT at TCU (L, 44-11)

RETURNED TWO INTS FOR TOUCHDOWNS:

BYU: 2016, Fred Warner & Dayan Lake at Boise State (L, 28-27) Opp: 2019, F. Bernard & J. Blackmon vs. Utah (L, 30-12)

FUMBLE RECOVERY/RETURN FOR TD:

BYU: 2023, FR (E. Heckard) vs. Texas Tech (W, 27-14) Opp: 2023, FR vs. Kansas (L, 38-27)

SAFETY WAS SCORED:

BYU: 2022, at USF, (W, 50-21) Opp: 2022, vs. Notre Dame (L, 28-20))

INDIVIDUAL DEFENSE

TACKLES 15 OR MORE: BYU: 2023, M. Tooley, 16 vs. Cincinnati (W, 35-27) Opp: 2021, N. Jackson, 16 Virginia. (W, 66-49)

TACKLES FOR LOSS 4 OR MORE:

BYU: 2015, B. Kaufusi 4 vs. Fresno State (W 52-10) Opp: 2014, T. Plummer 4.5 at UCF (L, 31-24)

SACKS 2:BYU: 2020, E. Tuioti-Mariner vs. N. Alabama (w, 66-14)
Opp: 2019, A. Grier 2 at USF (L, 27-23)

SACKS 3: BYU: 2020, T. Batty 3 vs. LA Tech (W, 45-14) Opp: 2014, M. Brown 3 at Texas (W, 41-7)

SACKS 4 OR MORE:BYU: 1999, S. Gali 4 vs. New Mexico (W, 31-7)
Opp: 2008, J. Hughes 4 vs. TCU (L, 32-7)

INTERCEPTION RETURNED FOR A TD: BYU: 2023, J.Robinson vs. Cincinnati, 42 yards (W, 35-27) Opp: 2023, m. Bradford at TCU, 35 yards (L, 44-11)

INTERCEPTIONS 2:

BYU: 2023, J. Robinson, vs. Sam Houston (W 14-0) Opp: 2019, K. Bethley vs Hawai'i (L, 38-34)

INTERCEPTIONS 3 OR MORE:

BYU: 2015, K. Nacua vs. Boise State (W, 35-24) Opp: 2017, J. Davis at Utah State (L, 40-24)

FUMBLE WAS RETURNED FOR A TD:

BYU: 2023, E. Heckard vs. Texas Tech (W, 27-14) Opp: 2023, C.Bryant at Kansas 22 yards (L, 38-27)

FUMBLE FORCED 2:BYU: 2015, B. Kaufusi 2 at Missouri (L, 20-16)
Opp: 2012, K. Smith 2 at San Jose State (L, 20-14)

FUMBLE RECOVERIES 3 OR MORE: BYU: 2005, J. Luettgerodt at Wyoming (W, 35-21)

SPECIAL TEAMS

SCORED 15 OR MORE POINTS KICKING:

BYU: 2013, J. Sorensen 16 vs. Texas (W, 40-21) Opp: 2014, I. Frye 15 vs. UVa (W, 41-33)

FIELD GOAL 40-49 YARDS:BYU: 2023, W. Ferrin, 41, Texas Tech (W, 27-14)
BYU: 2023, W. Ferrin, 46 at TCU (L, 44-11)
Opp: 2023, M. Hayes, 46 at WVU (L, 37-7)

FIELD GOAL 50 YARDS OR MORE: BYU: 2020, J. Olydroyd 54 yards vs. Troy (W, 48-7) Opp: 2022, C. Coles, 50 vs. Utah State (W, 38-26)

FIELD GOAL 54 OR YARDS:

BYU: 2020, J. Olydroyd 54 yards vs. Troy (W, 48-7)

FIELD GOAL BLOCK:

BYU: 2018, C. Kaufusi vs McNeese (W 30-3) Opp: 2016, D. Grant, USF (vs. J. Smith, BYU) (W, 35-27)

FIELD GOAL BLOCKED FOR A TOUCHDOWN:

BYU: 2001, R. Denney at SDSU (W, 59-21)

FIELD GOALS 4 OR MORE CONVERTED:

BYU: 2018, S. Southam 4 vs. Arizona (W, 28-23) Opp: 2017, M. Gay 4 vs. Utah (L, 19-13)

FIELD GOAL GAME-WINNING: BYU: 2018, vs. Wisconsin (W, 24-21)

Opp: 2022, vs. ECU (L, 27-24)

PAT 10 OR MORE CONVERTED:

BYU: 2001, M. Payne 10 vs. Tulane (W, 70-35) 2015, T. Samson 10 vs. Wagner (W, 70-6)

BLOCKED A PAT:BYU: 2015, L. Taele, vs. Wagner (W 70-6)
Opp: 2012, B. Yap vs. Hawaii (W, 47-0)

TWO-POINT CONVERSION SUCCESSFUL: BYU: 2023, K. Slovis pass to C. Roberts, at TCU (L, 44-

Opp: 2021, G. Cruz pass to B. Casteel vs. Arizona (W, 24-16)

KICKOFF RETURN TEAM 150 YARDS OR MORE:

BYU: 2011, 167 vs. TCU (L, 38-28) Opp: 2022, 239, at USF (W, 50-21) Opp: 2014, 166 vs. Memphis (L, 55-48, 2)T)

KICKOFF RETURN 100 TOTAL YARDS OR MORE:

BYU: 2023, K. Marion 105 on 5 returns at No. 7 Texas (L, 35-6) Opp: 2022, B. Battie, 150, at USF (W, 50-21)

KICKOFF RETURN 50-99 YARDS:

BYU: 2016, A. Hifo 66 vs. Wyoming (W, 24-21) Opp: 2023, I. Sategna, 88, at Arkanas (W, 38-31)

KICKOFF RETURN 100 YARDS: BYU: 1996, J. Dye vs. UTEP (W, 40-18)

KICKOFF RETURN FOR A TOUCHDOWN:

BYU: 2014, A. Hine vs. UVa (W, 41-33) Opp: 2022, J. Horn Jr., 89, at USF (W, 50-21) Opp: 2023, I. Sategna, 88, at Arkanas (W, 38-31

PUNT RETURN TEAM 100 YARDS OR MORE:

BYU: 2013, 107 vs. Mid. Tenn. (W, 37-10)

PUNT RETURN PLAY BY PLAYER OF 40 YARDS +: BYU: 2022, Hobbs Nyberg, 42 vs. Notre Dame in Vegas (L, 28-20) Opp: 2023: Xavier Worthey, 74 for TD, at No. 7 Texas (L, 35-6)

PUNT RETURN FOR A TD: BYU: 2013, J. Falslev vs. MTSU (W, 37-10) Opp: 2023: Xavier Worthey, 74 for TD, at No. 7 Texas (L, 35-6)

PUNT WAS BLOCKED:BYU: 2022, by H.Taggart, vs. SUU (W, 41-10)
Opp: 2015, by T. Hicks vs. ECU (W, 45-38)

PUNT BLOCKED FOR A TOUCHDOWN:BYU: 2021, by K. Hill, Idaho State (W, 59-14)
Opp: 2015, by T. Hicks (rec. by Y. Bowden for TD) vs. ECU (W, 45-38)

PUNT 60-69 YARDS:

BYU: 2023, R. Rehkow 60, at TCU (L, 44-11) Opp: 2023, R. Sanborn 64, at No. 7 Texas (L, 35-6)

PUNT 70-79 YARDS:

BYU: 2022, R. Rehkow, 71, vs. ECU (L, 27-24). BYU: 2015, J. Linehan 77 at Nebraska (W, 33-28) Opp: 2011, T. Campbell 73 at Ole Miss (W, 14-13)

PUNT 80 YARDS OR MORE:

BYU: 2021, R. Rehkow 83 vs. No. 19 ASU (W, 27-17)

PUNT AVERAGE 50 OR MORE (min. 3):

BYU: 2023, R. Rehkow 54.5 on 4 punts vs. Iowa State (L, 45-13) Opp: 2023, R. Sanborn 54.0 at No. 7 Texas (L, 35-6)

DID NOT PUNT DURING ENTIRE GAME:

BYU: 2015, vs. Wagner (W 70-6)

GENERAL

DEFEATED A RANKED OPPONENT:BYU: 2022, No. 21/25 BYU vs. No. 9/8 Baylor (W, 26-20)
Opp: 2022, Notre Dame over No. 16 BYU (L, 28-20)

THE LAST TIME OVERTIME WAS PLAYED:

BYU: 2022, vs. Baylor (W, 26-20) - 20

TEAM WAS AHEAD AT HALF AND LOST: BYU: 2019, at USF (ahead 16-7 and lost 27-23) Opp: 2022, at Arkansas (ahead 24-21 and lost 38-31)

SHUTOUT BY OPPONENT IN FIRST HALF:

BYU: 2023, at West Virginia (L, 37-7) Opp: 2023, vs. Sam Houston (W 14-0)

SHUTOUT BY OPPONENT IN SECOND HALF: BYU: 2022, at Liberty, (L, 41-14) Opp: 2023, vs. Sam Houston (W 14-0)

SHUTOUT BY OPPONENT:

BYU: 2017, vs. LSU (L, 27-0) Opp: 2023, vs. Sam Houston (W 14-0)

PENALTIES 10 OR MORE:

BYU: 2023: 10 (98 yards) at WVU (L, 37-7) BYU 2022, 11 (132 yds) vs. Utah Tech (W, 52-26) Opp: 2023, 10 (78 yards) at WVU (L, 37-7) Opp: 14 at Arkansas (W38-31) Opp: 2022, 14 No. 8/9 Baylor (W, 26-20)

PENALTY YARDS 100 OR MORE: BYU: 2022, 132 yds, vs. Utah Tech (W, 52-26) Opp: 2023, 14 for 125 at Arkansas (W, 38-31)

PENALTIES 1 OR LESS: BYU: 2022, vs. Notre Dame, 1 (5 yards), (L, 28-20) Opp: 2022, vs. Notre Dame, 1 (10 yards), (L, 28-20)

NO TURNOVERS:BYU: 2023, vs. Cincinnati (W, 35-27)
Opp: 2022, Baylor vs. No. 21/25 BYU (W, 26-20)

4 OR MORE TURNOVERS:

BYU: 2021, 4, Boise St. (L, 26-17) OPP: 2023, 5, Texas Tech (L, 27-14)

TIME OF POSSESSION 40 MINUTES OR MORE:

BYU: 2020, 40.07 vs. Troy (W, 48-7) Opp: 2022, 40:55 vs. Notre Dame (L 28-20)

MULTIPLE PUNT RETURNS FOR TD ALLOWED/

BYU: 2023, 2 (at Arkansas 88 yards; at No. 7 Texas, 74 yards)

Sam Houston

Rushing Gentry, John Shoemaker, Keegan Smith, Noah

Passing Shoemaker, Keegan

Receiving Smith,Noah Adeyi,Ife Gentry,John Johnson,Shane

Punting Cardell,Jadon

Punt Returns Smith,Noah Fields,Trey Hrbacek,Zach

Kick Returns



	2 1 1		10 9 -2	0 0 0	10 9 0	Nyberg,Hobbs			5		22	0	14
	No.	Ya			Long	Punt Returns			No.	Ya		TD	Long
10	425	42.5	60	3	1	Rehkow,Ryan			479	53.2	65	4	
No.	Yds	Avg	Long	In20	ТВ	Punting		No.	Yds	Avg	Long	In20	ТВ
	3 2	14	0	13	5	Rex,Isaac			2	15	0	12	7
	3	28 6	0	22 8	6 3	Lassiter,Darius Fakahua,Mason			4 4	43 27	0	18 11	6 4
	3	44	0	24	9	Roberts, Chase			5	42	0	16	8
	No.	Yards	TD	Long	Tgt	Receiving		No		Yards	TD	Long	Tgt
	18-33-3	147	0	24	1	Slovis,Kedon	:	20-33-0		145	0	18	0
	C-A-I	Yds			Sack	<u>Passing</u>		C-A-I				Long	Sack
	1	5 () 3	0 5	3	Killystoll, Parker		1	7	U	7	0 4	7
	6 2	25 12 5 (0 8 0 5	2.2 5	Robbins,Aidan Kingston,Parker		7 1	23 4	0	23 4	0 10 0 4	3.3 4
	8 2	20 1		0 7	2.4	Martin,LJ		16	91	0	91	0 21	5.7
N	lo. Gai			TD Lg	Avg	Rushing			Gain	Loss		TD Lg	Avg
						BYU							
	NCG 201	ic ocorco c	indrices				01	2	2 2				
		own conv ne Scores-C					0-1		1-3 2-2				
		own Conve Down Conv					2-14 0-1		·17 L-3				
		ion Time					28:27	31:					
	Penaltie	s-Yards					7-47		-66				
	Fumbles	s-Lost	5 ,				0-0	(0-0				
		Number-Av					10-42.5	10-53					
		otion Retur					0-0		3-0				
		Returns-Yar					0-0		21				
		turns-Yards					4-17		·22				
		OFFENSE Returns-Ya		YAKDS			57-185 0-0	67-2	.57)-0				
		Att-Comp-I		VADDO			33-18-3	33-20					
		NG-YARDS					147		.45				
	RUSHE	S-YARDS	(NET)				24-38	34-1	.12				
	FIRST	DOWNS					11		12				

Tackles	UA-A	Total	Sacks	TFL
Williams, Trevor	5-8	13	0	1
Weaver, Ćaleb	1-4	5	0	0
Downes, Isaiah	3-2	5	0	0

No.

Yards TD

Score

FIRST DOWNS

<u>Kick Returns</u> Kingston,Parker	No. 1	Yards 21	TD	Long 21
Tackles	UA-A	Total	Sacks	TFL
Bywater,Ben	3-6	9	0	1
Tóoley,Max	7-2	9	0	0
Robinson, Jakob	2-3	5	0	0

BYU

14

12

SAM

0

11

Qt	r Time	Scoring Play	V-H
1s	t 10:39	BYU - Slovis,Kedon 5 yd TD RUSH (PAT Kick by Ferrin,Will GOOD) 8-50 02:54	0-7
4tl	n 14:49	BYU - Slovis,Kedon 1 yd TD RUSH (PAT Kick by Ferrin,Will GOOD) 11-55 04:56	0-14

Long

2nd

3rd

3rd

4th

4th

00:30

11:00

00:36

09:39

05:15



3-27

10-27

10-34 10-41

16-41

	SUU	BYU
Score	16	41
FIRST DOWNS	16	18
RUSHES-YARDS (NET)	27-84	23-46
PASSING-YARDS (NET)	262	348
Passes Att-Comp-Int	33-17-1	32-22-1
TOTAL OFFENSE PLAYS-YARDS	60-346	55-394
Fumble Returns-Yards	0-0	1-0
Punt Returns-Yards	3-2	216
Kickoff Returns-Yards	0-0	3-87
Interception Returns-Yards	1-0	1-0
Punts (Number-Avg)	6-34.2	6-45.0
Fumbles-Lost	2-1	0-0
Penalties-Yards	5-43	3-25
Possession Time	31:19	28:41
Third-Down Conversions	8-16	3-10
Fourth-Down Conversions	0-0	2-2
Red-Zone Scores-Chances	2-2	4-4

		Third-Down Conversions Fourth-Down Conversions		8-16 0-(
		Red-Zone Scores-Chances		2-2				
South	nern Uta	1		BYU				
Rushin		No. Gain Loss Net TD	Lg Avg	Rushing	No. Gair	ı Loss Net	TD Lg	Avg
	n,Targhee	7 32 0 32 1		Martin,LJ	6 28		0 17	4.5
Wissler,	Braedon	11 25 2 23 0	8 2.1	Smith, Deion	7 2		1 7	
Robison	n,Grady	3 13 0 13 0	11 4.3	Robbins,Aidan	3 6	5 0 6	0 3	2
Passin	g	C-A-I Yds TD Loi	ng Sack	Passing	C-A-I	Yds TD	Long	Sack
Berry,Ja		0-1-0 0 0	0 0	Slovis,Kedon	22-32-1	348 4	65	0
	roke,Ethan		27 0					
Robison Miller,Ju		0-1-0 0 0 16-30-1 235 1	0 0 33 0					
Miller, 30	13(11)	10 30 1 233 1	33 0					
Receiv			<u>ong Tgt</u>	Receiving	No.	Yards TD	Long	Tgt
Mitchell		7 135 0	30 13	Roberts, Chase	6	84 1	39	8
Wooder	n,isaian in,Francisco	6 87 1 2 24 0	33 8 18 2	Lassiter,Darius Rex,Isaac	5 4	73 1 112 1	42 65	7
Patrick .		2 16 0	11 5	Hill,Keanu	3	41 1	25	9
	,			,	_			
<u>Puntin</u>			In20 TB	Punting	No. Yds			
Miller,Ju		1 33 33 33 4 164 41 49	1 0	Rehkow,Ryan	5 225	45 (54	2 0
Vigil, Aly TEAM	/as	4 164 41 49 1 8 8 8	$\begin{array}{ccc} 1 & 0 \\ 0 & 0 \end{array}$					
	eturns	No. Yards TD		Punt Returns	No		TD	Long
	roke,Ethan	2 3 0		Nyberg,Hobbs		1 0	0	0
Wooder	n,isaian	1 -1 0	0					
Kick Re	eturns	No. Yards TD	Long	Kick Returns	N		TD	Long
				Kingston,Parker		3 87	0	41
Tackle			acks TFL	Tackles	UA-A	Total	Sacks	TFL
	allard,Tre	5-2 7	0 1	Bywater,Ben	2-5	7	0	0.5
	it-Johnson,I	aCarea 2-4 6 0-5 5	0 0	Slade,Ethan	4-3 2-3	7 5	0	0 0.5
Nellenis	s,Aubrey	0-5 5	0 0	Tooley,Max	2-3	5	U	0.5
Qtr	Time	Scoring Play					V	-Н
1st	07:17	SUU - Graham, Tyler 29 yd FG 9-52 04:06					3	-0
1st	01:03	BYU - Rex, Isaac 20 yd TD PASS from Slovis, Ked	don 9-85 04:23				3	-6
2nd	12:36	BYU - Hill, Keanu 8 yd TD PASS from Slovis, Ked	on (PAT Kick by	Ferrin, Will GOOD) 5-36 02:12				13
2nd	05:47	BYU - Lassiter, Darius 42 yd TD PASS from Slovi	s,Kedon (PAT K	ick by Ferrin, Will GOOD) 8-78 04:22			3-	20

BYU - Smith, Deion 2 yd TD RUSH (PAT Kick by Ferrin, Will GOOD) 3-70 00:37 SUU - Wooden, Isaiah 33 yd TD PASS from Miller, Justin (PAT Kick by Graham, Tyler GOOD) 7-75 04:00

BYU - Slovis, Kedon 6 yd TD RUSH (PAT Kick by Ferrin, Will GOOD) 7-72 03:25 BYU - Roberts, Chase 39 yd TD PASS from Slovis, Kedon (PAT Kick by Ferrin, Will GOOD) 1-39 00:09

SUU - Lambson, Targhee 2 yd TD RUSH 8-75 04:24

3rd

3rd

4th

04:43

01:52 08:00 BYU - W.Ferrin 43 yd FG 6-24 2:31

BYU - P.Kingston 20 yd TD PASS from K.Slovis (PAT KICK by W.Ferrin GOOD) 1-20 0:10 BYU - C.Roberts 7 yd TD PASS from K.Slovis (PAT KICK by W.Ferrin GOOD) 9-69 4:46



24-31 31-31

38-31

	BYU	ARK
Score	38	31
FIRST DOWNS	17	21
RUSHES-YARDS (NET)	31-77	39-177
PASSING-YARDS (NET)	204	247
Passes Att-Comp-Int	26-14-0	35-24-1
TOTAL OFFENSE PLAYS-YARDS	57-281	74-424
Fumble Returns-Yards	1-0	1-1
Punt Returns-Yards	2-11	3-95
Kickoff Returns-Yards	2-56	3-49
Interception Returns-Yards	1-24	0-0
Punts (Number-Avg)	7-45.4	7-39.8
Fumbles-Lost	2-1	2-1
Penalties-Yards	7-45	14-125
Possession Time	24:50	33:15
Third-Down Conversions	4-13	2-13
Fourth-Down Conversions	0-0	1-2
Red-Zone Scores-Chances	4-4	3-3

				ssion Tin					24:50	33:15				
					onversions				4-13	2-13				
					Conversions	3			0-0	1-2				
			Red-Z	one Sco	res-Chances	5			4-4	3-3				
BYU								Arkansas						
Rushin	a	No.	Gain	Loss	Net	TD Lg	Ava	Rushing	No.	Gain	Loss	Net	TD La	Avg
L.Martin		23	92	15	77	2 45	3.3	A.Green	9	89	3	86	2 55	
D.Smith		2	5	0	5	0 5	2.5	R.Dubinion	13	47	Õ	47	0 15	
P.Kingst	on	1	3	0	3	0 3	3	K.Jefferson	13	40	19	21	0 19	1.6
Passing	g	C-A-	I	Yds	TD	Long	Sack	Passing	C-A	-I	Yds	TD	Long	Sack
K.Slovis		13-25		167	2	37	3	K.Jefferson	24-35	5-1	247	1	30	4
P.Kingst	on	1-1-0)	37	1	37	0							
Receiv	ing	No.	Yard		Long	g Tgt	YAC	Receiving	No.	Yard		Lon		YAC
I.Rex		4	5				35	A.Armstrong	9		0 8	2		41
P.Kingst		3	40				34	L.Hasz	4		8 1		0 6	15 21 3
C.Rober L.Martin		2 2	12			7 4 1 2	5 32	I.TeSlaa J.Wilson	4 2		6 0	1		21
Limaiuii		2	1.	1 0	1.	1 2	32	J.VVIISOI1	2	1	.0 0	1	3 3	3
<u>Punting</u>		No.	Yds	Avg	Long	In2	0 TB	<u>Punting</u>	No.	Yds	Avg	Long	In2	20 TB
R.Rehko	W	7	318	45.4	54		2 0	M.Fletcher	6	239	39.8	54		3 0
Punt R	eturns		No).	Yards	TD	Long	Punt Returns		No.	i	Yards	TD	Long
H.Nyber	rg		2	2	11	0	7	I.Sategna		3		95	1	88
Kick Re	eturns		No.		Yards	TD	Long	Kick Returns		No.	,	Yards	TD	Long
P.Kingst	on		2	2	56	0	46	I.Sategna		3		49	0	29
Tackles	•		UA-A		Total	Sacks	TFL	Tackles	UA-		Tota	ı	Sacks	TFL
J.Robins				4-6	10	0	0	J.Thomas	<u> </u>	6-3	1000		0	0
	hachanh			4-6	10	Ŏ	ŏ	C.Paul Jr.		3-4	7		ŏ	
T.Batty			4	4-5	9	1.5	1.5	L.Jackson		4-1	5		1.5	1.5 3.5
Qtr	Time	Scoring Pla	у										v	/-H
1st	13:21	ARK - A.Gree	n 55 vd TI	D RUSH	(PAT KICK	C by C.Little	e GOOD) 4-75 1:39						0-7
1st	11:29	ARK - I.Sated											0	-14
1st	08:28							y W.Ferrin GOOD) 2-53 0:52						'-14
1st	02:24	BYU - L.Mart												4-14
2nd	12:54	BYU - L.Mart												1-14
2nd	01:43							C.Little GOOD) 10-70 5:32						1-21
2nd	00:00	ARK - C.Little	,				,							1-24
3rd	11:41	ARK - A.Gree	,			by C.Little	GOOD)	4-53 1:57						1-31
3rd	04:42	DVII W Form				-, 0.2.00								1_31

BYU

13:36 08:02

01:33

KAN - Keller, Seth 23 yd FG 12-69 06:29

4th

4th 4th



20-35 27-35

27-38

	BYU	KAN
Score	27	38
FIRST DOWNS	23	23
RUSHES-YARDS (NET)	22-9	37-221
PASSING-YARDS (NET)	357	130
Passes Att-Comp-Int	51-30-2	19-14-0
TOTAL OFFENSE PLAYS-YARDS	73-366	56-351
Fumble Returns-Yards	0-0	1-22
Punt Returns-Yards	0-0	1-13
Kickoff Returns-Yards	1-25	3-47
Interception Returns-Yards	0-0	2-54
Punts (Number-Avg)	1-35.0	1-42.0
Fumbles-Lost	2-1	0-0
Penalties-Yards	3-30	7-70
Possession Time	30:05	29:55
Third-Down Conversions	6-14	4-8
Fourth-Down Conversions	2-4	0-1
Red-Zone Scores-Chances	5-5	4-4

Kansas

010									Kansas						
Rushii		No.	Gain	Loss	Net	TD	Lg	Avg	Rushing N	No.	Gain	Loss	Net	TD Lg	Avg
Martin,		11	30	2	28	0	7	2.5		17	93	2	91	0 21	5.4
Smith,		4	10	0	10	0	6	2.5	Hishaw, Daniel	8	62	2	60	0 24	7.5
Marion	,Keelan	1	6	0	6	1	6	6	Daniels, Jalon	9	66	12	54	0 17	6
<u>Passin</u>		C-A-I			TD	Long		Sack	Passing	C-A-I			D_	Long	Sack
Slovis,	Kedon	30-51-	2	357	2	50)	3	Daniels, Jalon	14-19-0)	130	3	24	1
Receiv	_	N	0.	Yards	TD		ng	Tgt	Receiving		No.	Yards	TD	Long	<u>Tgt</u>
	r,Darius		8	84	1		22	11	Arnold, Lawrence		4	34	0	17	5
Rex,Isa	aac s,Chase		/	76 89	0		16 50	13 10	Neal, Devin		3	14 27	0	11 24	3
Hill,Kea			3	34	0		15	7	Casey,Jared Skinner,Quentin		2	22	0	21	3 2 3
i illi,ixcc	ai iu		3	31	U		13	,	Skiriici, Queriuri		2	22	U	21	3
<u>Puntir</u>	ng	No.	Yds	Avg	Lon	g]	In20	TB	<u>Punting</u>	No.	Yds	Avg	Lon	ig In2	0 TB
Rehkov	v,Ryan	1	35	35	3	5	0	0	Greaves, Damon	2	84	42	2	13	1 0
Punt F	Returns		No.	Y	ards	TD	L	<u>Long</u>	Punt Returns		No.	Ya	rds	TD	Long
									Locklin,Torry		1		13	0	13
	eturns		No.	Y	ards	TD	L	Long	Kick Returns		No.	Ya	rds	TD	Long
Marion	,Keelan		1		25	0		25	Wilson,Trevor		3		47	0	19
Tackle			UA-A		otal	Sac	cks	TFL	Tackles	U	A-A	Tot	al	Sacks	TFL
Bywate				-1	10		1	1.5	Booker, Austin		6-1		7	1.5	2.5
	nachanh,AJ			-2	7		0	1.5	Burroughs, O.J.		5-1		6	0	0.5
Wall, Ta	inner		3	-3	6		0	0	Logan Jr.,Kenny		3-1		4	0	0
Qtr	Time	Scoring Play												V.	·H
1st	10:38	KAN - Bryant,Co	bee 22 y	d TD FUN	4B RET	URN (P	PAT Kic	k by k	(eller,Seth GOOD)					0	-7
1st	05:48	BYU - Lassiter, Da	arius 7 y	d TD PAS	S from	Slovis,	Kedon	(PAT	Kick by Ferrin, Will GOOD) 10-75 04:50					7	-7
1st	01:33	KAN - Kardell, Tre	evor 15	d TD PAS	SS from	Daniel	ls,Jalor	n (PAT	Kick by Keller, Seth GOOD) 8-86 04:10					7-	14
2nd	11:00								by Ferrin, Will GOOD) 13-75 05:25					14	-14
2nd	00:13	BYU - Ferrin, Will				•	,		,					17	-14
3rd	14:38	KAN - 30 yd TD				v Kellei	r.Seth	GOOD	0)						-21
3rd	10:55	BYU - Ferrin, Will				,	,		,						-21
3rd	04:53					aniels.1	alon (F	PAT Ki	ck by Keller,Seth GOOD) 10-75 06:05						-28
4th	13:36								(ick by Kaller Seth COOD) 7-64 03:38						35

KAN - Grimm,Luke 13 yd TD PASS from Daniels,Jalon (PAT Kick by Keller,Seth GOOD) 7-64 03:38 BYU - Marion,Keelan 6 yd TD RUSH (PAT Kick by Ferrin,Will GOOD) 12-75 05:34

Cincinnati

Passing Jones,Emory

Rushing
Jones,Emory
Kiner,Corey
Montgomery,Myles

Receiving Henderson,Xzavier Smith,Braden Metayer,Chamon Kiner,Corey

Punting Fletcher, Mason

Punt Returns Smith,Braden

Kick Returns

Tackles
Pace,Deshawn
Dingle,Jack
Threats,Bryon



		CIN	BYU				
Score		27	35				
FIRST DOWNS		26	17				
RUSHES-YARDS (NET)		47-242	28-70				
PASSING-YARDS (NET)		256	225				
Passes Att-Comp-Int		37-23-1	25-14-0				
TOTAL OFFENSE PLAYS-YARDS		84-498	53-295				
Fumble Returns-Yards		0-0	1-0				
Punt Returns-Yards		2-2	11				
Kickoff Returns-Yards Interception Returns-Yards		0-0 0-0	2-18 1-42				
Punts (Number-Avg)		0-0 3-41.7	3-51.0				
Fumbles-Lost		3-41./ 1-1	2-0				
Penalties-Yards		7-63	4-25				
Possession Time		35:01	24:59				
Third-Down Conversions		9-18	4-11				
Fourth-Down Conversions		1-3	0-0				
Red-Zone Scores-Chances		2-2	1-2				
	BYU						
No. Gain Loss Net TD Lg Avg	Rushing	No.	Gain	Loss	Net	TD L	g Avg
14 104 10 94 0 20 6.7	Martin,LJ	16	73	7	66		9 4.1
19 78 1 77 0 12 4.1	Davis, Miles	4	18	1	17		11 4.3
12 61 0 61 0 11 5.1	Slovis,Kedon	2	4	0	4	0	3 2
C-A-I Yds TD Long Sack	Passing	С	-A-I	Yds	TD	Long	Sack
C-A-I Yds TD Long Sack 23-37-1 256 3 31 1	Slovis,Kedon	13	-24-0	223	2	59	0
		13					
23-37-1 256 3 31 1	Slovis,Kedon Martin,LJ	13	-24-0 -1-0	223 2	2 0	59 2	0
23-37-1 256 3 31 1 No. Yards TD Long Tgt	Slovis,Kedon Martin,LJ Receiving	13	-24-0 -1-0 No.	223 2 Yards	2 0 TD	59 2 Lo r	0 0 ng Tgt
23-37-1 256 3 31 1 No. Yards TD Long Tgt 7 74 0 23 9 4 72 1 31 6	Slovis,Kedon Martin,LJ Receiving Roberts,Chase	13	-24-0 -1-0	223 2	2 0	59 2 Lo i	0 0 ng Tgt
No. Yards TD Long Tgt 7 74 0 23 9 4 72 1 31 6 3 59 2 27 4	Slovis,Kedon Martin,LJ Receiving Roberts,Chase Hill,Keanu Lassiter,Darius	13	-24-0 -1-0 No. 6 3 1	223 2 Yards 131 41 22	2 0 TD 1 0 1	59 2 Lo i	0 0 ng Tgt 59 9 23 8 22 2
23-37-1 256 3 31 1 No. Yards TD Long Tgt 7 74 0 23 9 4 72 1 31 6	Slovis,Kedon Martin,LJ Receiving Roberts,Chase Hill,Keanu	13	-24-0 -1-0 No. 6 3	223 2 Yards 131 41	2 0 TD 1 0	59 2 Lo i	0 0 ng Tgt
No. Yards TD Long Tgt 7 74 0 23 9 4 72 1 31 6 3 59 2 27 4 3 12 0 5 4	Receiving Roberts, Chase Hill, Keanu Lassiter, Darius Rex, Isaac	13	-24-0 -1-0 No. 6 3 1	223 2 Yards 131 41 22 14	2 0 TD 1 0 1	59 2 Lor	0 0 ng Tgt 59 9 23 8 22 2 14 4
No. Yards TD Long Tgt 7 74 0 23 9 4 72 1 31 6 3 59 2 27 4	Slovis,Kedon Martin,LJ Receiving Roberts,Chase Hill,Keanu Lassiter,Darius	13	-24-0 -1-0 No. 6 3 1	223 2 Yards 131 41 22	2 0 TD 1 0 1 0	59 2 Lor	0 0 ng Tgt 59 9 23 8 22 2
No. Yards TD Long Tgt	Slovis,Kedon Martin,LJ Receiving Roberts,Chase Hill,Keanu Lassiter,Darius Rex,Isaac Punting Rehkow,Ryan	13	-24-0 -1-0 No. 6 3 1 1 0. Yds 6 306	223 2 Yards 131 41 22 14 Avg 51	2 0 TD 1 0 1 0	59 2 Lo i	0 0 ng Tgt 59 9 23 8 22 2 14 4 n20 TB 3 2
No. Yards TD Long Tqt	Receiving Roberts,Chase Hill,Keanu Lassiter,Darius Rex,Isaac Punting Rehkow,Ryan Punt Returns	13	-24-0 -1-0 No. 6 3 1 1 0. Yds 6 306 No.	223 2 Yards 131 41 22 14 Avg 51	2 0 TD 1 0 1 0 Lon	59 2 Loi 19 166 TD	0 0 ng Tgt 59 9 23 8 22 2 14 4 n20 TB 3 2 Long
No. Yards TD Long Tgt	Slovis,Kedon Martin,LJ Receiving Roberts,Chase Hill,Keanu Lassiter,Darius Rex,Isaac Punting Rehkow,Ryan	13	-24-0 -1-0 No. 6 3 1 1 0. Yds 6 306	223 2 Yards 131 41 22 14 Avg 51	2 0 TD 1 0 1 0	59 2 Lo i	0 0 ng Tgt 59 9 23 8 22 2 14 4 n20 TB 3 2
No. Yards TD Long Tqt	Receiving Roberts,Chase Hill,Keanu Lassiter,Darius Rex,Isaac Punting Rehkow,Ryan Punt Returns	13	-24-0 -1-0 No. 6 3 1 1 0. Yds 6 306 No.	223 2 Yards 131 41 22 14 Avg 51	2 0 TD 1 0 1 0 Lon	59 2 Loi 19 166 TD	0 0 ng Tgt 59 9 23 8 22 2 14 4 n20 TB 3 2 Long
No. Yards TD Long Tqt	Receiving Roberts, Chase Hill, Keanu Lassiter, Darius Rex, Isaac Punting Rehkow, Ryan Punt Returns Nyberg, Hobbs Kick Returns Marion, Keelan	13	-24-0 -1-0 No. 6 3 1 1 0. Yds 6 306 No. 1 No. 1	223 2 Yards 131 41 22 14 Avg 51	2 0 TD 1 0 1 0 Lon 6 (ards -1	59 2 Lor 66 TD 0 TD	0 0 0 ng Tgt 59 9 23 8 22 2 14 4 n20 TB 3 2 Long 0 18
No. Yards TD Long Tqt	Receiving Roberts, Chase Hill, Keanu Lassiter, Darius Rex, Isaac Punting Rehkow, Ryan Punt Returns Nyberg, Hobbs Kick Returns	13	-24-0 -1-0 No. 6 3 1 1 o. Yds 6 306 No. 1 No.	223 2 Yards 131 41 22 14 Avg 51	2 0 TD 1 0 1 0 Lon 6 (ards -1	59 2 Lor 196 TD 0	0 0 0 7 7 7 7 8 9 23 8 22 2 14 4 7 7 8 7 7 8 7 9 7 9 7 1 7 8 7 1 7 1 7 1 7 1 7 1 7 1 7 1 7 1
No. Yards TD Long Tqt	Receiving Roberts, Chase Hill, Keanu Lassiter, Darius Rex, Isaac Punting Rehkow, Ryan Punt Returns Nyberg, Hobbs Kick Returns Roberts, Chase	13	-24-0 -1-0 No. 6 3 1 1 0. Yds 6 306 No. 1 No. 1	223 2 Yards 131 41 22 14 Avg 51	2 0 TD 1 0 1 0 Lon 6 (ards -1 (ards 1 8	59 2 Lor 66 TD 0 TD 0	0 0 0 159 9 23 8 22 2 14 4 120 TB 3 2 100 Long 18 0
No. Yards TD Long Tqt	Receiving Roberts, Chase Hill, Keanu Lassiter, Darius Rex, Isaac Punting Rehkow, Ryan Punt Returns Nyberg, Hobbs Kick Returns Marion, Keelan Roberts, Chase Tackles	13	-24-0 -1-0 No. 6 3 1 1 o. Yds 6 306 No. 1 No. 1 UA-A	223 2 Yards 131 41 22 14 Avg 51	2 0 TD 1 0 1 0 Lon 6 (ards -1 (ards 0	59 2 Lor 66 TD 0 TD	0 0 0 159 9 23 8 22 2 14 4 1020 TB 3 2 1090 1090 1090 1090 1090 1090 1090 1090
No. Yards TD Long Tgt	Receiving Roberts, Chase Hill, Keanu Lassiter, Darius Rex, Isaac Punting Rehkow, Ryan Punt Returns Nyberg, Hobbs Kick Returns Marion, Keelan Roberts, Chase Tackles Tooley, Max	13	-24-0 -1-0 No. 6 3 1 1 o. Yds 6 306 No. 1 No. 1 UA-A	223 2 Yards 131 41 22 14 Avg 51	2 0 TD 1 0 1 0 Lon 6 (ards -1 (ards 1 8	59 2 Lor 66 TD 0 TD 0	0 0 0 10 159 9 23 8 22 2 14 4 18 3 2 10 18 0 18 0
No. Yards TD Long Tqt 7	Receiving Roberts, Chase Hill, Keanu Lassiter, Darius Rex, Isaac Punting Rehkow, Ryan Punt Returns Nyberg, Hobbs Kick Returns Marion, Keelan Roberts, Chase Tackles	13	-24-0 -1-0 No. 6 3 1 1 o. Yds 6 306 No. 1 No. 1 UA-A	223 2 Yards 131 41 22 14 Avg 51 Y	2 0 TD 1 0 1 0 Lon 6 (ards -1 18 0	59 2 Lor 66 TD 0 TD 0	0 0 0 10 159 9 23 8 22 2 14 4 18 3 2 2 14 14 16 16 17 18 0 18 0 18 0

Qtr	Time	Scoring Play	V-H
1st	08:28	BYU - Robinson,Jakob 42 yd TD INT RETURN (PAT Kick by Ferrin,Will GOOD)	0-7
2nd	10:59	CIN - Metayer, Chamon 27 yd TD PASS from Jones, Emory (PAT Kick by Brown, Carter GOOD) 17-90 06:49	7-7
2nd	00:44	CIN - Brown,Carter 33 yd FG 9-42 02:49	10-7
2nd	00:06	BYU - Lassiter, Darius 22 yd TD PASS from Slovis, Kedon (PAT Kick by Ferrin, Will GOOD) 3-82 00:30	10-14
3rd	11:38	BYU - Martin,LJ 29 yd TD RUSH (PAT Kick by Ferrin,Will GOOD) 5-73 02:02	10-21
3rd	05:24	CIN - Brown,Carter 22 yd FG 14-71 06:14	13-21
3rd	02:53	BYU - Roberts,Chase 59 yd TD PASS from Slovis,Kedon (PAT Kick by Ferrin,Will GOOD) 4-75 02:31	13-28
3rd	00:59	CIN - Metayer,Chamon 23 yd TD PASS from Jones,Emory (PAT Kick by Brown,Carter GOOD) 5-75 01:54	20-28
4th	12:41	BYU - Martin,LJ 1 yd TD RUSH (PAT Kick by Ferrin,Will GOOD) 5-15 02:19	20-35
4th	00:26	CIN - Smith, Braden 31 yd TD PASS from Jones, Emory (PAT Kick by Brown, Carter GOOD) 8-80 01:10	27-35



	BYU	TCU
Score	11	44
FIRST DOWNS	15	30
RUSHES-YARDS (NET)	32-91	27-137
PASSING-YARDS (NET)	152	447
Passes Att-Comp-Int	34-15-1	59-38-2
TOTAL OFFENSE PLAYS-YARDS	66-243	86-584
Fumble Returns-Yards	0-0	1-0
Punt Returns-Yards	1-0	1-2
Kickoff Returns-Yards	4-91	3-50
Interception Returns-Yards	2-17	1-35
Punts (Number-Avg)	7-44.7	7-44.0
Fumbles-Lost	1-1	1-0
Penalties-Yards	5-50	7-59
Possession Time	29:22	30:38
Third-Down Conversions	2-14	12-19
Fourth-Down Conversions	1-3	0-1
Red-Zone Scores-Chances	2-3	4-5

	Red-Z	one Scores-Chances				2-3	4-5			
BYU Rushing Martin,LJ Davis,Miles Lassiter,Darius	No. Gair 14 58 10 47 1	3 2 56 7 0 47	TD Lg 0 19 0 11 0 5	Avg 4 4.7 5	TCU Rushing Bailey,Emani Cook,Cam Hoover,Josh	No. 13 4	Gain 62 27 26	1 0	61 0 27 0 26 0	Lg Avg 25 4.7 16 6.8 26 26
Passing Slovis,Kedon	C-A-I 15-34-1	Yds TD 152 0		Sack 3	Passing Hoover,Josh Tisdale,Grant	C-/ 37-5 1-1	\-I 8-2	Yds TD 439 4 8 0	Lon	
Receiving Martin,LJ Roberts,Chase Kingston,Parker Epps,Kody	No. 4 3 2 2	Yards TD 19 0 63 0 49 0 14 0	Long 13 39 42 7	Tgt 5 6 5 4	Receiving Robinson,Jaylon Richardson,JP Williams,Savion Wiley,Jared		No. 7 6 6 4	Yards 68 104 77 20	TD L 0 1 1 1	13 7 42 8 16 11 7 5
Punting Rehkow,Ryan	No. Yds 7 313	Avg Lon 44.7 6		TB	Punting Sandy,Jordy	No. 1	Yds 44	Avg l 44	_ong 44	In20 TB 0 0
Punt Returns Kingston,Parker	No.	1 0	0	ong 0	Punt Returns Richardson,JP		No. 1	Yard	2 0	Long 2
Kick Returns Marion,Keelan Nyberg,Hobbs	No. 3 1	Yards 3 76 15	TD L 0 0	ong 40 15	Kick Returns Everhart,Major		No. 3	Yard	<u>ls TD</u>	Long 19
Tackles Slade,Ethan Rex,Preston Tooley,Max	7-1 5-3 3-3	Total 8 8 6	Sacks 0 0 0 0	TFL 0 0 0	Tackles Banks Jr.,Shad Obiazor,Namdi Perry,Mark		6-1 3-3 4-0	Total 7 6 4	Sa	cks TFL 0 1 1 1 0 0

Qtr	Time	Scoring Play	V-H
1st	13:40	TCU - Bradford,Millard 35 yd TD INT RETURN (PAT Kick by Kell,Griffin GOOD)	0-7
1st	10:09	TCU - Richardson, JP 42 yd TD PASS from Hoover, Josh (PAT Kick by Kell, Griffin GOOD) 7-68 01:57	0-14
2nd	13:15	TCU - Kell,Griffin 40 yd FG 6-21 01:45	0-17
2nd	08:09	TCU - Wiley, Jared 7 yd TD PASS from Hoover, Josh (PAT Kick by Kell, Griffin GOOD) 5-42 01:49	0-24
2nd	03:15	BYU - Marion, Keelan 3 yd TD RUSH (PAT Pass by Roberts, Chase GOOD) 10-84 04:47	8-24
2nd	00:40	TCU - Williams, Savion 7 yd TD PASS from Hoover, Josh (PAT Kick by Kell, Griffin GOOD) 9-81 02:29	8-31
3rd	12:55	TCU - Thompson, Warren 14 yd TD PASS from Hoover, Josh (PAT Kick by Kell, Griffin GOOD) 8-82 01:59	8-38
3rd	10:29	BYU - Ferrin, Will 46 yd FG 6-30 02:19	11-38
3rd	06:43	TCU - Kell,Griffin 35 yd FG 12-67 03:40	11-41
4th	06:18	TCU - Kell Griffin 47 vd FG 6-34 02:26	11-44



	TTU	BYU
Score	14	27
FIRST DOWNS	19	12
RUSHES-YARDS (NET)	43-153	30-150
PASSING-YARDS (NET)	236	127
Passes Att-Comp-Int	37-19-3	27-15-0
TOTAL OFFENSE PLAYS-YARDS	80-389	57-277
Fumble Returns-Yards	0-0	2-0
Punt Returns-Yards	4-83	13
Kickoff Returns-Yards	2-53	1-6
Interception Returns-Yards	0-0	3-92
Punts (Number-Avg)	4-48.0	4-45.5
Fumbles-Lost	3-2	0-0
Penalties-Yards	9-80	4-24
Possession Time	30:55	29:05
Third-Down Conversions	9-18	4-14
Fourth-Down Conversions	3-5	0-0
Red-Zone Scores-Chances	1-2	3-3

Rushin Brooks,	Tahj Cam'Ron	No. 31 5 5	Gain 117 38 10	12 0 3	Net 105 38 7	1 0 0	Lg 18 20 6	3.4 7.6 1.4		Rushing Martin,LJ Robbins,Aidan Smith,Deion	No. 10 16 1	Gain 93 57 9	0 8 0	93 49 9	TD L 0 5 0 1	5 9.3
Passin Strong,		C-A-I 19-37-3		'ds T 1 236) 1	Long 72		Sack 0		Passing Slovis,Kedon	C-A- 1		Yds 127	FD 2	Long 32	Sack 1
Receive White, X McCray, Bradley, Brooks,	(avier ,Drae ,Jerand		3 3 3 3 3	98 22 21 15	1 0 0 0	Lo	72 13 9	Tgt 5 3 5 5		Receiving Lassiter,Darius Rex,Isaac Epps,Kody Roberts,Chase	N	10. 4 4 3 2	Yards 47 41 26 9	1 0 0 1	Lon 3 2 1	2 <u>10</u> 7 5
Puntin McNam	g ara,Austin	No.	. Yds	Avg 48	Lor !	1g 57	In20			Punting Rehkow,Ryan	No.	Yds 364	Avg 45.5	Long 70		20 TB 3 0
Punt R Price,M	eturns yles		No. 4	Ya	rds 83	TD		Long 35		Punt Returns Kingston,Parker		No.	Y	ards -3	TD	Long
Kick Re McCray			No.	Ya	rds 53	TD		Long 33		Kick Returns Marion, Keelan		No.	Ya	ards 6	TD	Long 6
Tackle Roberts Ramirez	s s,Ben	Dadrion	_	A-A 5-5 3-4 3-2	Total 10 7 5	Sa	0 0 0	TFL 0 0 0		Tackles Wakley,Crew Robinson,Jakob Batty,Tyler	l	UA-A 5-6 8-2 6-3		ŭ	Sack	
Qtr	Time	Scoring Play													,	V-H
1st 1st 2nd 2nd 2nd 3rd 4th	11:34 02:10 09:19 06:11 00:59 01:19 08:41	BYU - Heckard,Ed TTU - White,Xavie	die 0 yd r 72 yd T ius 4 yd 35 yd FG I1 yd FG	TD FUMI TD PASS TD PASS 6-22 01: 6-20 02:	RETU from S from S :34 :50	IRN (P strong, Slovis,	AT Kio Jake (Kedon	ck by F (PAT K I (PAT	errin,Wi ick by G Kick by	arcia,Gino GOOD) 4-66 01:13 Ferrin,Will GOOD) 7-81 03:03						0-7)-14 7-14 7-21 7-24 7-27

BYU



	BYU	TEX
Score	6	35
FIRST DOWNS	17	17
RUSHES-YARDS (NET)	26-95	35-184
PASSING-YARDS (NET)	197	170
Passes Att-Comp-Int	39-24-2	25-16-1
TOTAL OFFENSE PLAYS-YARDS	65-292	60-354
Fumble Returns-Yards	1-0	1-0
Punt Returns-Yards	2-18	2-89
Kickoff Returns-Yards	5-105	1-21
Interception Returns-Yards	1-20	2-85
Punts (Number-Avg)	5-45.2	5-54.0
Fumbles-Lost	1-1	2-1
Penalties-Yards	3-20	6-40
Possession Time	33:06	26:54
Third-Down Conversions	2-13	6-11
Fourth-Down Conversions	2-3	0-2
Red-Zone Scores-Chances	2-3	2-5

Texas

טוט									I CAGS						
Rushir	ng	No.	Gain	Loss	Net	TD	Lg	Avg	Rushing	No.	Gain	Loss	Net	TD Lg	Avg
A.Robb	ins	17	60	4	56	0	11	3.3	J.Brooks	16	99	1	98	1 38	
D.Smith		1	18 13	0	18 13	0	18	18	J.Blue	4	46 23	2	44 23	1 34	11 23
M.Davis	S	1	13	0	13	0	13	13	K.Robinson	1	23	0	23	0 23	23
Passin	ıg	C-A-I		Yds	TD	Lone		Sack	Passing	C-A-I		Yds	TD	Long	Sack
K.Slovis	S	24-39-2		197	0	4	7	2	M.Murphy	16-25-1	•	170	2	30	1
Receiv		No.	Yard				Tgt	YAC	Receiving	No.	Yards		Lon		YAC
D.Lassi		5		75 C		47	8	30	J.Brooks	4	40	0		.7 4	40
C.Robe		4	-	29 0		11	7	26	J.Sanders	4	37	0		20 5	8
K.Mario		3		30 C		19	3	16	X.Worthy	4	27	0		.4 10	38
P.Kings	ton	3		20 C)	8	6	27	A.Mitchell	3	59	2	3	30 4	11
Puntin	ıg	No.	Yds	Avg	Lon	g	In20	TB	Punting	No.	Yds 162	Avg 54	Long	j In2	20 TB
R.Rehk	ow	5	226	45.2	5	5	0	0	R.Sanborn	3	162	54	64	1	1 1
Punt R	Returns		N		Yards	TD		Long	Punt Returns		No.		Yards	TD	Long
P.Kings	ton			2	18	0)	12	X.Worthy		2		89	1	74
	eturns		No		Yards	TD		Long	Kick Returns		No.		Yards	TD	Long
K.Mario	on			5	105	0		38	S.Red		1		21	0	21
Tackle			UA-A		Total	S	acks	TFL	Tackles	ι	JA-A	Т	otal	Sacks	TFL
C.Wakl				3-6	9		0	1.5	J.Ford		4-7		11	0	
S.Esera				0-8	8		0	1	D.Williams Jr.		3-4		7	0	1
A.Vong	phachanh			2-5	7		0	0.5	T.Sweat		3-4		7	0	1.5
Qtr	Time	Scoring Play	1											\	/-H
1st	12:08	TEX - X.Worth	hy 74 yd	TD PUN	IT RETURI	N (PAT	KICK I	by B.Aub	urn GOOD)					(0-7
1st	04:10	TEX - J.Brook												0	-14
2nd	04:57	BYU - W.Ferri				-, -		,	-						-14
	00:58					Murnh	ν (ΡΔΤ	KICK hv	B.Auburn GOOD) 10-75 3:59						-21
2nd				10173	, III III I'I	iuipi	וא (וייאו	KICK Dy	D./ (dbd/11 d00D) 10 /3 3.33					J	
2nd				C 7-68	3.43									6	_21
3rd	07:58	BYU - W.Ferri	n 32 yd I			Murch	w /DAT	KICK by	R Auburn COOD) 1-9 0-04						5-21 29
		BYU - W.Ferri	n 32 yd I Iell 13 yd	TD PAS	S from M				B.Auburn GOOD) 1-8 0:04					6	-21 -28 -35

BYU



	BYU	WVU
Score	7	37
FIRST DOWNS	20	30
RUSHES-YARDS (NET)	21-67	48-336
PASSING-YARDS (NET)	210	231
Passes Att-Comp-Int	42-24-0	28-16-0
TOTAL OFFENSE PLAYS-YARDS	63-277	76-567
Fumble Returns-Yards	0-0	1-0
Punt Returns-Yards	0-0	0-0
Kickoff Returns-Yards	5-184	0-0
Interception Returns-Yards	0-0	0-0
Punts (Number-Avg)	4-45.3	4-37.0
Fumbles-Lost	1-1	0-0
Penalties-Yards	10-98	10-71
Possession Time	24:33	35:27
Third-Down Conversions	3-11	3-10
Fourth-Down Conversions	0-3	2-4
Red-Zone Scores-Chances	1-1	5-5

BIU								
Rushing	No.	Gain	L	oss	Net	TD	Lg	Avg
A.Robbins	10	41		4	37	1	10	3.7
J.Retzlaff	10	48		22	26	0	10	2.6
D.Smith	1	4		0	4	0	4	4
Passing	C-A-I		Yd	ls	TD	Lon	g	Sack
J.Retzlaff	24-42-0)	21	.0	0	2	3	3
Receiving	No.	Ya	rds	TD	Lor	ıa	Tgt	YAC
P.Kingston	6	IU	57	0		23	7	14
K.Marion	6		53	Õ		.5 17	12	25
C.Roberts	4		53	Õ		15	8	17
A.Robbins	3		31	Ō		ĺ2	3	48
			_		_			
Punting	No.	Yds	A	vg	Long	1	In20	TB
TEAM	1	44		44	4		1	0
R.Rehkow	3	137	41	5.7	50)	2	0

Punt Returns	No.	Yards	TD	Long
Kick Returns	No.	Yards	TD	Long
K.Marion	4	155	0	91
H.Nyberg	1	29	0	29

Tackles	UA-A	Total	Sacks	TFL
M.Tooley	9-3	12	0	1
E.Heckard	5-5	10	0	0
E.Slade	6-2	8	0	0

Rushing	No.	Gain	Loss	Net	TD	Lg	Avg
J.White	16	148	2	146	0	32	9.1
C.Donaldson	14	102	0	102	2	23	7.3
N.Marchiol	3	36	0	36	0	22	12

Passing	C-A-I	Yds	TD	Long	Sack
G.Greene	12-24-0	205	2	43	0
N.Marchiol	4-4-0	26	0	23	0

Receiving	No.	Yards	TD	Long	Tgt	YAC
D.Carter	3	56	0	38	4	0
T.Ray	3	42	0	30	3	17
E.Horton	3	39	0	23	4	21
P.Fox	3	33	1	12	4	2

Punting	No.	Yds	Avg	Long	In20	TB
O.Straw	1	37	37	37	1	0

Punt Returns	No.	Yards	TD	Long
Kick Returns	No.	Yards	TD	Long

Tackles	UA-A	Total	Sacks	TFL
L.Kpogba	4-4	8	0	1.5
L.Kpogba M.Floyd	5-2	7	0	1
R Cutter	3-3	6	1	2

Qtr	Time	Scoring Play	V-H
1st	09:59	WVU - C.Donaldson 2 yd TD RUSH (PAT KICK by M.Hayes GOOD) 11-75 5:01	0-7
1st	06:17	WVU - C.Donaldson 1 yd TD RUSH (PAT KICK by M.Hayes GOOD) 5-52 1:50	0-14
2nd	10:47	WVU - M.Hayes 46 yd FG 6-37 3:03	0-17
2nd	02:18	WVU - P.Fox 12 yd TD PASS from G.Greene (PAT KICK by M.Hayes GOOD) 10-93 5:35	0-24
2nd	00:00	WVU - M.Hayes 22 yd FG 9-78 1:05	0-27
3rd	10:35	WVU - M.Hayes 23 yd FG 8-53 2:44	0-30
3rd	01:09	WVU - K.Taylor 43 yd TD PASS from G.Greene (PAT KICK by M.Hayes GOOD) 7-85 4:14	0-37
4th	06:24	BYLL - A Robbins 10 vd TD RUSH (PAT KICK by W Ferrin GOOD) 8-62 2:57	7-37

1st

1st 2nd

2nd

3rd

3rd

3rd

08:47

01:03

08:02

01:28

10:05

08:27

05:36



10-7

17-7

24-7

31-7

31-13

38-13

45-13

	ISU	BYU
Score	45	13
FIRST DOWNS	21	18
RUSHES-YARDS (NET)	37-234	38-188
PASSING-YARDS (NET)	209	130
Passes Att-Comp-Int	25-16-0	28-11-2
TOTAL OFFENSE PLAYS-YARDS	62-443	66-318
Fumble Returns-Yards	1-6	0-0
Punt Returns-Yards	2-45	4-8
Kickoff Returns-Yards	0-0	5-80
Interception Returns-Yards	2-34	0-0
Punts (Number-Avg)	4-45.8	4-54.5
Fumbles-Lost	0-0	2-1
Penalties-Yards	6-53	4-37
Possession Time	33:01	26:59
Third-Down Conversions	8-14	1-11
Fourth-Down Conversions	0-1	1-4
Red-Zone Scores-Chances	5-5	1-3

Iowa Rushin Sama,A Sanders Norton,	i g lbu		8 11	2	ss Ne 2 110 1 57 0 42	7 1	Lg 59 15 23	Avg 13.8 6.3 7		BYU Rushing Retzlaff,Jake Robbins,Aidan Martin,LJ	No. 17 10 8	Gain 85 60 57	Loss 21 2 1	Net 64 58 56	TD 0 0 0	Lg 19 36 17	Avg 3.8 5.8 7
Passine Becht,R Kohl,J.J	g locco	C-A-I 15-23- 1-2-0	0	Yds 203 6	TD 2 0	Long 66	5	Sack 1 0		Passing Retzlaff, Jake Kingston, Parker	10-	- A-I -27-2 -1-0	Yds 104 26	TD 1 1		g 0 6	Sack 3 0
Jackson	ylin ,Jayden		No. 5 4 2 2	2	1s TD 98 2 12 0 27 0 16 0		66 15 16 11	Tgt 6 6 2 7		Receiving Rex,Isaac Epps,Kody Roberts,Chase Erickson,Ethan		No. 3 2 2 1	Yards 52 35 12 19	1 0 0 0	Lo	26 30 11 19	Tgt 4 4 5 3
Puntin Perkins,		No. 4	Yds 183	Avg 45.8	Lon :	g 0	<u>In20</u>	TB		Punting Rehkow,Ryan	No. 4	Yds 218	Avg 54.5	Long		In20	TB
Punt R Noel,Ja	<u>leturns</u> ylin		No. 2		/ards 45	TD		Long 33		Punt Returns Kingston,Parker Nyberg,Hobbs		No. 3 1	Y	ards 5 3	TD 0 0		Long 3 3
Kick R	eturns		No.	Y	ards_	TD		Long		Kick Returns Marion,Keelan Paulo,Ray		No. 3 2	Ya	69 11	TD 0 0		Long 37 12
Tackle: Peterse Freyler, Verdon,	n,Joey Beau	U,	2-6 5-2 3-3	Tot	8 7 6	Sac	0.5 0 0	TFL 0.5 0		Tackles Vongphachanh,AJ Slade,Ethan Tooley,Max		UA-A 3- 3- 4-	·5 ·4	otal 8 7 7	Sa	0 0 0	7FL 0 0.5 1.5
Qtr	Time	Scoring Play					/5									V-H	
1st 1st	13:32 11:34	ISU - Noel, Jaylin ISU - Contreraz,	Chase 31	l yd FG 4	1-4 01:5	0	`		•	reraz,Chase GOOD) 3-28 01:1	6					7-0	0

BYU - Phillips, Jojo 5 yd TD PASS from Retzlaff, Jake (PAT Kick by Ferrin, Will GOOD) 7-75 02:47 ISU - Sanders, Eli 4 yd TD RUSH (PAT Kick by Contreraz, Chase GOOD) 9-72 04:49

ISU - Noel, Jaylin 66 yd TD PASS from Becht, Rocco (PAT Kick by Contreraz, Chase GOOD) 3-75 01:38 ISU - Sama, Abu 59 yd TD RUSH (PAT Kick by Contreraz, Chase GOOD) 2-64 00:16

ISU - Norton, Cartevious 11 yd TD RUSH (PAT Kick by Contreraz, Chase GOOD) 11-80 05:27

ISU - Sama,Abu 13 yd TD RUSH (PAT Kick by Contreraz,Chase GOOD) 9-66 05:14 BYU - Rex,Isaac 26 yd TD PASS from Kingston,Parker 7-65 03:31



2023-24 BYU Football Game Results All games

Page 1/1 **as of Nov 12, 2023**

Team Results

	Date	Opponent		Score	Overall	Conf	Time	Attend
	09/02/2023	Sam Houston	W	14-0	1-0	0-0	3:20	59006
	09/09/2023	Southern Utah	W	41-16	2-0	0-0	3:13	60834
	09/16/2023	at Arkansas	W	38-31	3-0	0-0	3:40	74821
*	09/23/2023	at Kansas	L	27-38	3-1	0-1	3:14	47233
*	09/29/2023	Cincinnati	W	35-27	4-1	1-1	3:26	63834
*	10/14/2023	at TCU	L	11-44	4-2	1-2	3:28	44599
*	10/21/2023	Texas Tech	W	27-14	5-2	2-2	3:29	63523
*	10/28/2023	at Texas	L	6-35	5-3	2-3	3:15	101670
*	11/04/2023	at West Virginia	L	7-37	5-4	2-4	3:27	50266
*	11/11/2023	Iowa St.	L	13-45	5-5	2-5	3:10	60754



2023-24 BYU Football Overall Team Statistics All games

Team Statistics

	BYU	OPP
Scoring	219	287
Points per game	21.9	28.7
Points Off Turnovers	58	65
First Downs	169	212
Rushing	54	90
Passing	98	110
Penalty	17	12
Rushing Yardage	905	1806
Yards gained rushing	1159	1940
Yards lost rushing	254	134
Rushing attempts	285	364
Average per rush	3.2	5.0
Average per game	90.5	180.6
TDs Rushing	11	12
Passing Yardage	2095	2335
Comp-Att-Int	190-338-8	201-331-12
Average per pass	6.2	7.1
Average per catch	11.0	11.6
Average per game	209.5	233.5
TDs Passing	15	19
Total offense	3000	4141
Total plays	623	695
Average per play	4.8	6.0
Average per game	300.0	414.1
Kick returns: #-Yards	29-593	12-245
Punt returns: #-Yards	17-55	23-342
Int returns: #-Yards	12-195	8-208
Kick return average	20.4	20.4
Punt return average	3.2	14.9
Int return average	16.3	26.0
Fumbles-Lost	11-6	11-6
Penalties-Yards	51-420	78-651
Average per game	42.0	65.1
Punts-Yards	56-2735	40-1696
Average per punt	48.8	42.4
Net punt average	41.6	40.1
Kickoffs-Yards	46-2926	56-3424
Average per kick	63.6	61.1
Net kick average	40.2	38.4
Time of possession / game	28:19	31:41
3rd-down conversion	35/129	63/141
3rd-down pct	27%	45%
4rd-down conversion	9/22	7/20





2023-24 BYU Football Overall Team Statistics All games

Page 2/2 as of Nov 12, 2023

	ВҮИ	OPP
4rd-down pct	41%	35%
Sacks by-Yards	9-86	18-127
Misc Yards	0	0
Touchdowns scored	28	36
Field goals - attempts	8-11	12-14
On-Side kicks	0-0	0-1
Red-zone scores	(25-31) 81%	(29-36) 81%
Red-zone touchdowns	(18-31) 58%	(19-36) 53%
PAT-attempts	(25-26) 96%	(35-36) 97%
2-point conversion-attempts	(1-2) 50%	(0-0) 0%
Attendance	307951	318589
Games / Avg per game	5/61590	5/63718
Neutral site games	-	0/0

Score by Periods

Team	1st	2nd	3rd	4th	ОТ	ТОТ
BYU	62	66	49	42	0	219
Opponents	90	78	72	47	0	287



2023-24 BYU Football Combined Team Statistics All games

Team Results

	Date	Opponent		Score	Att.
	09/02/2023	Sam Houston	W	14-0	59006
	09/09/2023	Southern Utah	W	41-16	60834
	09/16/2023	at Arkansas	w	38-31	74821
*	09/23/2023	at Kansas	L	27-38	47233
*	09/29/2023	Cincinnati	w	35-27	63834
*	10/14/2023	at TCU	L	11-44	44599
*	10/21/2023	Texas Tech	w	27-14	63523
*	10/28/2023	at Texas	L	6-35	101670
*	11/04/2023	at West Virginia	L	7-37	50266
*	11/11/2023	Iowa St.	L	13-45	60754

Rushing

Kusning									
Player	gp	att	gain	loss	net	avg	td	lg	avg/g
LJ Martin	8	104	522	28	494	4.8	4	55	61.8
Aidan Robbins	6	63	247	18	229	3.6	1	36	38.2
Jake Retzlaff	2	27	133	43	90	3.3	0	19	45.0
Miles Davis	4	16	79	1	78	4.9	0	13	19.5
Deion Smith	9	21	72	11	61	2.9	1	18	6.8
Keelan Marion	10	6	16	3	13	2.2	2	6	1.3
Chase Roberts	10	2	12	0	12	6.0	0	11	1.2
Darius Lassiter	8	1	5	0	5	5.0	0	5	0.6
Kody Epps	6	1	2	0	2	2.0	0	2	0.3
Enoch Nawahine	9	1	1	0	1	1.0	0	1	0.1
Ray Paulo	8	1	0	2	-2	-2.0	0	0	-0.3
Parker Kingston	10	5	9	12	-3	-0.6	0	4	-0.3
Ryan Rehkow	10	1	0	5	-5	-5.0	0	0	-0.5
Cade Fennegan	1	2	0	5	-5	-2.5	0	0	-5.0
Kedon Slovis	8	29	61	102	-41	-1.4	3	21	-5.1
Team	10	5	0	24	-24	-4.8	0	0	-2.4
Total	10	285	1159	254	905	3.2	11	55	90.5
Opponents	10	364	1940	134	1806	5.0	12	59	180.6

Passing

3								
Player	gp	effic	comp-att-int	pct	yds	td	lg	avg/g
Kedon Slovis	8	122.1	153-266-6	57.5	1716	12	65	214.5
Jake Retzlaff	2	86.5	34-69-2	49.3	314	1	30	157.0
Parker Kingston	10	694.6	2-2-0	100.0	63	2	37	6.3
LJ Martin	8	116.8	1-1-0	100.0	2	0	2	0.3
Total	10	118.2	190-338-8	56.2	2095	15	65	209.5
Opponents	10	131.7	201-331-12	60.7	2335	19	72	233.5

Receiving

Player	gp	no.	yds	avg	td	lg	avg/g
Chase Roberts	10	39	524	13.4	4	59	52.4
Isaac Rex	10	29	385	13.3	2	65	38.5
Darius Lassiter	8	28	347	12.4	4	47	43.4
Parker Kingston	10	18	211	11.7	1	42	21.1
Keelan Marion	10	17	201	11.8	0	37	20.1
LJ Martin	8	11	45	4.1	1	13	5.6
Keanu Hill	6	10	118	11.8	1	25	19.7
Kody Epps	6	10	116	11.6	0	30	19.3
Deion Smith	9	8	55	6.9	1	37	6.1
Aidan Robbins	6	6	36	6.0	0	12	6.0
Mason Fakahua	10	6	27	4.5	0	11	2.7
Ethan Erickson	5	2	24	12.0	0	19	4.8
Talmage Gunther	9	1	3	3.0	0	3	0.3
Miles Davis	4	1	-7	-7.0	0	0	-1.8
Kedon Slovis	8	1	2	2.0	0	2	0.3
Mata'ava Ta'ase	10	1	4	4.0	0	4	0.4
Ray Paulo	8	1	-1	-1.0	0	0	-0.1
Jojo Phillips	3	1	5	5.0	1	5	1.7
Total	10	190	2095	11.0	15	65	209.5
Opponents	10	201	2335	11.6	19	72	233.5

Game Records

Record	Overall	Home	Away	Neutral
ALL GAMES	5-5	4-1	1-4	0-0
CONFERENCE	2-5	2-1	0-4	0-0
NON-CONFERENCE	3-0	2-0	1-0	0-0

Team Statistics

	BYU	ОРР
First Downs	169	212
Rushing	54	90
Passing	98	110
Penalty	17	12
Rushing Yardage	905	1806
Rushing attempts	285	364
Average per rush	3.2	5.0
Average per game	90.5	180.6
TDs Rushing	11	12
Passing Yardage	2095	2335
Comp-Att-Int	190-338-8	201-331-12
Average per pass	6.2	7.1
Average per catch	11.0	11.6
Average per game	209.5	233.5
TDs Passing	15	19
Total offense	3000	4141
Average per play	4.8	6.0
Average per game	300.0	414.1
Kick returns: #-Yards	29-593	12-245
Punt returns: #-Yards	17-55	23-342
Int returns: #-Yards	12-195	8-208
Fumbles-Lost	11-6	11-6
Penalties-Yards	51-420	78-651
Punts-Avg	56-48.8	40-42.4
Time of possession / game	28:19	31:41
3rd-down conversion	35/129	63/141
4rd-down conversion	9/22	7/20
PAT-attempts	(25-26) 96%	(35-36) 97%
2-point conversion-attempts	(1-2) 50%	(0-0) 0%

Interceptions

Player	no.	yds	avg	td	lg
Jakob Robinson	4	74	18.5	1	42
Eddie Heckard	3	55	18.3	0	38
Max Tooley	1	24	24.0	0	24
Kamden Garrett	1	0	0.0	0	0
Crew Wakley	1	20	20.0	0	20
Ethan Slade	1	22	22.0	0	22
Siale Esera	1	0	0.0	0	0
Total	12	195	16.3	1	42
Opponents	8	208	26.0	2	45





2023-24 BYU Football **Combined Team Statistics** All games

Punt Returns Player

Chase Roberts

Opponents

Total

Page 2/3 as of Nov 12, 2023

td

lg

0

46 33

0 0

Field Goals									
Player	fg	pct.	01-19	20-29	30-39	40-49	50-99	lg	blk
Will Ferrin	8-11	72.7	0-0	1-1	4-4	3-4	0-2	46	0
Opponents	12-14	85.7	0-0	6-6	3-3	3-5	0-0	47	0

Player	rg	pcτ.	01-19	20-29	30-39	40-49	50-99	ig	DII
Will Ferrin	8-11	72.7	0-0	1-1	4-4	3-4	0-2	46	0
Opponents	12-14	85.7	0-0	6-6	3-3	3-5	0-0	47	0
Scoring									

				PAT					
Player	td	fg	kick	rush	rcv	pass	dxp	saf	pts
Will Ferrin	-	8-11	25-26	-	-	-	-	-	49
LJ Martin	5	-	-	-	-	-	-	-	30
Chase Roberts	4	-	-	-	1	-	-	-	26
Darius Lassiter	4	-	-	-	-	-	-	-	24
Kedon Slovis	3	-	-	-	-	1	-	-	18
Isaac Rex	2	-	-	-	-	-	-	-	12
Deion Smith	2	-	-	-	-	-	-	-	12
Keelan Marion	2	-	-	-	-	-	-	-	12
Keanu Hill	1	-	-	-	-	-	-	-	6
Eddie Heckard	1	-	-	-	-	-	-	-	6
Aidan Robbins	1	-	-	-	-	-	-	-	6
Jakob Robinson	1	-	-	-	-	-	-	-	6
Parker Kingston	1	-	-	-	-	-	-	-	6
Jojo Phillips	1	-	-	-	-	-	-	-	6
Total	28	8-11	25-26	0	1	1	0	0	219
Opponents	36	12-14	35-36	0	0	0	0	0	287

Score by Periods						
Team	1st	2nd	3rd	4th	ОТ	тот
BYU	62	66	49	42	0	219
Opponents	90	78	72	47	0	287

Punting									
Player	no.	yds	avg	lg	tb	fc	i20	50+	blk
Ryan Rehkow	56	2735	48.8	70	4	11	18	28	0
Total	56	2735	48.8	70	4	11	18	28	0
Opponents	40	1696	42.4	64	2	12	15	8	1

yds

avg

0.0

20.4

20.4

49	Hobbs Nyberg	10	35	3.5	0	14
30	Parker Kingston	7	20	2.9	0	12
26	Total	17	55	3.2	0	14
24	Opponents	23	342	14.9	2	88
18						
-	Kick Returns					
12	Kick Returns Player	no.	yds	avg	td	lg
12		no.	yds 374	avg 20.8	td	Ig
12	Player					
12 12 12	Player Keelan Marion	18	374	20.8	0	40

593

245

29 12

no.

Player	g	rush	rcv	pr	kr	ir	total	avg/g
Keelan Marion	10	13	201	0	374	0	588	58.8
LJ Martin	8	494	45	0	0	0	539	67.4
Chase Roberts	10	12	524	0	0	0	536	53.6
Parker Kingston	10	-3	211	20	164	0	392	39.2
Isaac Rex	10	0	385	0	0	0	385	38.5
Darius Lassiter	8	5	347	0	0	0	352	44.0
Aidan Robbins	6	229	36	0	0	0	265	44.2
Keanu Hill	6	0	118	0	0	0	118	19.7
Kody Epps	6	2	116	0	0	0	118	19.7
Deion Smith	9	61	55	0	0	0	116	12.9
Jake Retzlaff	2	90	0	0	0	0	90	45.0
Hobbs Nyberg	10	0	0	35	44	0	79	7.9
Jakob Robinson	10	0	0	0	0	74	74	7.4
Miles Davis	4	78	-7	0	0	0	71	17.8
Eddie Heckard	10	0	0	0	0	55	55	5.5
Mason Fakahua	10	0	27	0	0	0	27	2.7
Max Tooley	10	0	0	0	0	24	24	2.4
Ethan Erickson	5	0	24	0	0	0	24	4.8
Ethan Slade	10	0	0	0	0	22	22	2.2
Crew Wakley	10	0	0	0	0	20	20	2.0
Ray Paulo	8	-2	-1	0	11	0	8	1.0
Jojo Phillips	3	0	5	0	0	0	5	1.7
Mata'ava Ta'ase	10	0	4	0	0	0	4	0.4
Talmage Gunther	9	0	3	0	0	0	3	0.3
Enoch Nawahine	9	1	0	0	0	0	1	0.1
Ryan Rehkow	10	-5	0	0	0	0	-5	-0.5
Cade Fennegan	1	-5	0	0	0	0	-5	-5.0
Kedon Slovis	8	-41	2	0	0	0	-39	-4.9
Total	10	905	2095	55	593	195	3843	384.3
Opponents	10	1806	2335	342	245	208	4936	493.6

Player	g	plays	rush	pass	total	avg/g
Kedon Slovis	8	295	-41	1716	1675	209.4
LJ Martin	8	105	494	2	496	62.0
Jake Retzlaff	2	96	90	314	404	202.0
Aidan Robbins	6	63	229	0	229	38.2
Miles Davis	4	16	78	0	78	19.5
Deion Smith	9	21	61	0	61	6.8
Parker Kingston	10	7	-3	63	60	6.0
Keelan Marion	10	6	13	0	13	1.3
Chase Roberts	10	2	12	0	12	1.2
Darius Lassiter	8	1	5	0	5	0.6
Kody Epps	6	1	2	0	2	0.3
Enoch Nawahine	9	1	1	0	1	0.1
Ray Paulo	8	1	-2	0	-2	-0.3
Ryan Rehkow	10	1	-5	0	-5	-0.5
Cade Fennegan	1	2	-5	0	-5	-5.0
Total	10	623	905	2095	3000	300.0
Opponents	10	695	1806	2335	4141	414.1





2023-24 BYU Football Combined Team Statistics All games

Page 3/3 as of Nov 12, 2023

Team Defense

	-			Tac			Sacks		defense		Fumble	$\overline{}$	blkd	
##	Player	gp	ua	а	tot	tfl/yds	no-yds	int-yds	brup	qbh	fr-yds	ff	kick	saf
31	Max Tooley	10	43	31	74	4.5-14	1-7	1-24	1			•		
10	AJ Vongphachanh	10	26	38	64	4-7				5				
26	Ethan Slade	10	35	24	59	1.5-1		1-22	3					
0	Jakob Robinson	10	34	19	53			4-74	4					
92	Tyler Batty	10	25	22	47	7-43	4.5-41			7	1-0	2		
38	Crew Wakley	10	24	19	43	3.5-5		1-20	5	1				
5	Eddie Heckard	10	21	16	37	3-7	1-4	3-55	5		1-0	2		
2	Ben Bywater	4	15	17	32	3-18	1-12		1	2				
11	Harrison Taggart	10	14	13	27	0.5-1				1			1	
13	Isaiah Bagnah	10	12	14	26	1.5-18	1-18		1	1	1-0	1		
93	Blake Mangelson	10	8	14	22	2-7	0.5-4		2	1				
28	Tanner Wall	5	8	14	22									
7	Kamden Garrett	9	12	9	21	1-2		1-0	4					
54	Siale Esera	5	6	13	19	1-1		1-0						
33	Raider Damuni	9	8	11	19				1					
91	Jackson Cravens	10	3	12	15	3-4			3					
27	Preston Rex	7	11	4	15					1				_
95	Caden Haws	8	2	8	10	1.5-1	·			-				·
20	Jacob Boren	10	9	1	10	1.5 1	•		•	- 1	•	- 1	•	•
62	Atunaisa Mahe	9		7	7	1-0			1	2	•	-	•	
4	Caleb Christensen	8	5	2	7	1.5-2			-		•	•	•	•
32	Marcus McKenzie	6	7		7	1.5-2					1-0	•	•	
94	John Nelson	7	2	4	6	0.5-1	•		2	2		•	•	
19		6		2	6	0.5-1	•		1			- 1	•	
	Mory Bamba		4			•	•			•	•	•	•	
90	David Latu	10	3	2	5							•	•	
59	Logan Lutui	8		4	4	0.5-0						•	•	
12	Malik Moore	6	1	2	3				1				•	
41	Sione Moa	6	3		3				•	•	•		•	
99	Joshua Singh	5	3		3	1-2							•	
96	Bruce Mitchell	2		3	3								•	
46	John Henry Daley	3	2	1	3									
18	Ace Kaufusi	10	2	1	3									
61	Weylin Lapuaho	8	2		2									
15	Chika Ebunoha	5	1	1	2									
36	Evan Johnson	4		2	2									
48	Bodie Schoonover	8		2	2	0.5-0								
16	Isaiah Glasker	6	1	1	2									
3	Chaz Ah You	2	1		1					1				
22	Ammon Hannemann	2		1	1									
83	Isaac Rex	10	1		1									
84	Austin Riggs	10		1	1						1-0			
10	Kedon Slovis	8	1		1									
56	Nuu Sellesin	2		1	1									
17	Keelan Marion	10	1		1									
25	Talan Alfrey	1		1	1									
5	Darius Lassiter	8	1		1									
82	Parker Kingston	10		1	1	•			•		•			
58	Aisea Moa	3	1	-	1	•		•	•	•	•		•	
21	Enoch Nawahine	9	1	•	1	•	•			•				
29	Jayden Dunlap	2	1	•	1					•	•	•	•	•
				•		•	•		•	•	•	•	•	
80	Koa Eldredge	8	1		1							•	•	
13	Jojo Phillips	3	1		1							•	•	
24	Ryan Rehkow	10									1-0	•	· .	
	Totals	10	362	338	700	42-134	9-86	12-195	35	24	6-0	5	1	0



Rushing

Rusillig									
Player	gp	att	gain	loss	net	avg	td	lg	avg/g
LJ Martin	8	104	522	28	494	4.8	4	55	61.8
Aidan Robbins	6	63	247	18	229	3.6	1	36	38.2
Jake Retzlaff	2	27	133	43	90	3.3	0	19	45.0
Miles Davis	4	16	79	1	78	4.9	0	13	19.5
Deion Smith	9	21	72	11	61	2.9	1	18	6.8
Keelan Marion	10	6	16	3	13	2.2	2	6	1.3
Chase Roberts	10	2	12	0	12	6.0	0	11	1.2
Darius Lassiter	8	1	5	0	5	5.0	0	5	0.6
Kody Epps	6	1	2	0	2	2.0	0	2	0.3
Enoch Nawahine	9	1	1	0	1	1.0	0	1	0.1
Ray Paulo	8	1	0	2	-2	-2.0	0	0	-0.3
Parker Kingston	10	5	9	12	-3	-0.6	0	4	-0.3
Ryan Rehkow	10	1	0	5	-5	-5.0	0	0	-0.5
Cade Fennegan	1	2	0	5	-5	-2.5	0	0	-5.0
Kedon Slovis	8	29	61	102	-41	-1.4	3	21	-5.1
Team	10	5	0	24	-24	-4.8	0	0	-2.4
Total	10	285	1159	254	905	3.2	11	55	90.5
Opponents	10	364	1940	134	1806	5.0	12	59	180.6

Passing

Player	gp	effic	comp-att-int	pct	yds	td	lg	avg/g
Kedon Slovis	8	122.1	153-266-6	57.5	1716	12	65	214.5
Jake Retzlaff	2	86.5	34-69-2	49.3	314	1	30	157.0
Parker Kingston	10	694.6	2-2-0	100.0	63	2	37	6.3
LJ Martin	8	116.8	1-1-0	100.0	2	0	2	0.3
Total	10	118.2	190-338-8	56.2	2095	15	65	209.5
Opponents	10	131.7	201-331-12	60.7	2335	19	72	233.5

Receiving

Receiving	_						
Player	gp	no.	yds	avg	td	lg	avg/g
Chase Roberts	10	39	524	13.4	4	59	52.4
Isaac Rex	10	29	385	13.3	2	65	38.5
Darius Lassiter	8	28	347	12.4	4	47	43.4
Parker Kingston	10	18	211	11.7	1	42	21.1
Keelan Marion	10	17	201	11.8	0	37	20.1
LJ Martin	8	11	45	4.1	1	13	5.6
Keanu Hill	6	10	118	11.8	1	25	19.7
Kody Epps	6	10	116	11.6	0	30	19.3
Deion Smith	9	8	55	6.9	1	37	6.1
Aidan Robbins	6	6	36	6.0	0	12	6.0
Mason Fakahua	10	6	27	4.5	0	11	2.7
Ethan Erickson	5	2	24	12.0	0	19	4.8
Talmage Gunther	9	1	3	3.0	0	3	0.3
Miles Davis	4	1	-7	-7.0	0	0	-1.8
Kedon Slovis	8	1	2	2.0	0	2	0.3
Mata'ava Ta'ase	10	1	4	4.0	0	4	0.4
Ray Paulo	8	1	-1	-1.0	0	0	-0.1
Jojo Phillips	3	1	5	5.0	1	5	1.7
Total	10	190	2095	11.0	15	65	209.5
Opponents	10	201	2335	11.6	19	72	233.5

Punt Returns

Player	no.	yds	avg	td	lg
Hobbs Nyberg	10	35	3.5	0	14
Parker Kingston	7	20	2.9	0	12
Total	17	55	3.2	0	14
Opponents	23	342	14.9	2	88

Interceptions

Player	no.	yds	avg	td	lg
Jakob Robinson	4	74	18.5	1	42
Eddie Heckard	3	55	18.3	0	38
Max Tooley	1	24	24.0	0	24
Kamden Garrett	1	0	0.0	0	0
Crew Wakley	1	20	20.0	0	20
Ethan Slade	1	22	22.0	0	22
Siale Esera	1	0	0.0	0	0
Total	12	195	16.3	1	42
Opponents	8	208	26.0	2	45

Kick Returns

Player	no.	yds	avg	td	lg
Keelan Marion	18	374	20.8	0	40
Parker Kingston	6	164	27.3	0	46
Hobbs Nyberg	2	44	22.0	0	29
Ray Paulo	2	11	5.5	0	12
Chase Roberts	1	0	0.0	0	0
Total	29	593	20.4	0	46
Opponents	12	245	20.4	0	33

Fumble Returns

Player	no.	yds	avg	td	lg
Eddie Heckard	1	0	0.0	1	0
Isaiah Bagnah	1	0	0.0	0	0
Ryan Rehkow	1	0	0.0	0	0
Austin Riggs	1	0	0.0	0	0
Tyler Batty	1	0	0.0	0	0
Marcus McKenzie	1	0	0.0	0	0
Total	6	0	0.0	1	0
Opponents	6	29	4.8	1	22





2023-24 BYU Football Individual Statistics All games

Page 2/3 as of Nov 12, 2023

Scoring

				PAT	•				
Player	td	fg	kick	rush	rcv	pass	dxp	saf	pts
Will Ferrin	-	8-11	25-26	-	-	-	-	-	49
LJ Martin	5	-	-	-	-	-	-	-	30
Chase Roberts	4	-	-	-	1	-	-	-	26
Darius Lassiter	4	-	-	-	-	-	-	-	24
Kedon Slovis	3	-	-	-	-	1	-	-	18
Isaac Rex	2	-	-	-	-	-	-	-	12
Deion Smith	2	-	-	-	-	-	-	-	12
Keelan Marion	2	-	-	-	-	-	-	-	12
Keanu Hill	1	-	-	-	-	-	-	-	6
Eddie Heckard	1	-	-	-	-	-	-	-	6
Aidan Robbins	1	-	-	-	-	-	-	-	6
Jakob Robinson	1	-	-	-	-	-	-	-	6
Parker Kingston	1	-	-	-	-	-	-	-	6
Jojo Phillips	1	-	-	-	-	-	-	-	6
Total	28	8-11	25-26	0	1	1	0	0	219
Opponents	36	12-14	35-36	0	0	0	0	0	287

Field Goals

Player	fg	pct.	01-19	20-29	30-39	40-49	50-99	lg	blk
Will Ferrin	8-11	72.7	0-0	1-1	4-4	3-4	0-2	46	0
Opponents	12-14	85.7	0-0	6-6	3-3	3-5	0-0	47	0

FG Sequence

Team Name	BYU	Opponents
Sam Houston		
Arkansas	(43),50	(26),49
Kansas	(33),(34)	(23)
Cincinnati	44	(33),(22)
TCU	(46)	(40),(35),(47)
Texas Tech	(35),(41)	
Texas	(24),(32)	
West Virginia	50	(46),(22),(23)
Southern Utah		(29),45
Iowa St.		(31)

Numbers in (parentheses) indicate field goal was made

Total Offense

Player	g	plays	rush	pass	total	avg/g
Kedon Slovis	8	295	-41	1716	1675	209.4
LJ Martin	8	105	494	2	496	62.0
Jake Retzlaff	2	96	90	314	404	202.0
Aidan Robbins	6	63	229	0	229	38.2
Miles Davis	4	16	78	0	78	19.5
Deion Smith	9	21	61	0	61	6.8
Parker Kingston	10	7	-3	63	60	6.0
Keelan Marion	10	6	13	0	13	1.3
Chase Roberts	10	2	12	0	12	1.2
Darius Lassiter	8	1	5	0	5	0.6
Kody Epps	6	1	2	0	2	0.3
Enoch Nawahine	9	1	1	0	1	0.1
Ray Paulo	8	1	-2	0	-2	-0.3
Ryan Rehkow	10	1	-5	0	-5	-0.5
Cade Fennegan	1	2	-5	0	-5	-5.0
Team	10	0	-24	0	-24	-2.4
Total	10	623	905	2095	3000	300.0
Opponents	10	695	1806	2335	4141	414.1

Punting

Player	no.	yds	avg	lg	tb	fc	i20	50+	blk
Ryan Rehkow	56	2735	48.8	70	4	11	18	28	0
Total	56	2735	48.8	70	4	11	18	28	0
Opponents	40	1696	42.4	64	2	12	15	8	1

Kickoffs

Player	no.	yds	avg	tb	ob	retn	net	ydln
Will Ferrin	46	2926	63.6	32	1			
Total	46	2926	63.6	32	1	12	40.2	24
Opponents	56	3424	61.1	21	2	29	38.4	26



2023-24 BYU Football Individual Statistics All games

All Purpose

Player	g	rush	rcv	pr	kr	ir	total	avg/g
Keelan Marion	10	13	201	0	374	0	588	58.8
LJ Martin	8	494	45	0	0	0	539	67.4
Chase Roberts	10	12	524	0	0	0	536	53.6
Parker Kingston	10	-3	211	20	164	0	392	39.2
Isaac Rex	10	0	385	0	0	0	385	38.5
Darius Lassiter	8	5	347	0	0	0	352	44.0
Aidan Robbins	6	229	36	0	0	0	265	44.2
Keanu Hill	6	0	118	0	0	0	118	19.7
Kody Epps	6	2	116	0	0	0	118	19.7
Deion Smith	9	61	55	0	0	0	116	12.9
Jake Retzlaff	2	90	0	0	0	0	90	45.0
Hobbs Nyberg	10	0	0	35	44	0	79	7.9
Jakob Robinson	10	0	0	0	0	74	74	7.4
Miles Davis	4	78	-7	0	0	0	71	17.8
Eddie Heckard	10	0	0	0	0	55	55	5.5
Mason Fakahua	10	0	27	0	0	0	27	2.7
Max Tooley	10	0	0	0	0	24	24	2.4
Ethan Erickson	5	0	24	0	0	0	24	4.8
Ethan Slade	10	0	0	0	0	22	22	2.2
Crew Wakley	10	0	0	0	0	20	20	2.0
Ray Paulo	8	-2	-1	0	11	0	8	1.0
Jojo Phillips	3	0	5	0	0	0	5	1.7
Mata'ava Ta'ase	10	0	4	0	0	0	4	0.4
Talmage Gunther	9	0	3	0	0	0	3	0.3
Enoch Nawahine	9	1	0	0	0	0	1	0.1
Ryan Rehkow	10	-5	0	0	0	0	-5	-0.5
Cade Fennegan	1	-5	0	0	0	0	-5	-5.0
Kedon Slovis	8	-41	2	0	0	0	-39	-4.9
Team	10	-24	0	0	0	0	-24	-2.4
Total	10	905	2095	55	593	195	3843	384.3
Opponents	10	1806	2335	342	245	208	4936	493.6



2023-24 BYU Football Overall Defense Statistics All games

Team Defense

Team Defense			Tackles			Sacks	Pass o	defens	se	Fumbles		blkd	
##	Player	gp	ua	а	tot	tfl/yds	no-yds						kick saf
31	Max Tooley	10	43	31	74	4.5-14	1-7	1-24	1		. ,		
10	AJ Vongphachanh	10	26	38	64	4-7				5			
26	Ethan Slade	10	35	24	59	1.5-1		1-22	3				
0	Jakob Robinson	10	34	19	53			4-74	4				
92	Tyler Batty	10	25	22	47	7-43	4.5-41			7	1-0	2	
38	Crew Wakley	10	24	19	43	3.5-5		1-20	5	1			
5	Eddie Heckard	10	21	16	37	3-7	1-4	3-55	5		1-0	2	
2	Ben Bywater	4	15	17	32	3-18	1-12		1	2			
11	Harrison Taggart	10	14	13	27	0.5-1				1			1 .
13	Isaiah Bagnah	10	12	14	26	1.5-18	1-18		1		1-0	1	
93	Blake Mangelson	10	8	14	22	2-7	0.5-4		2	1			
28	Tanner Wall	5	8	14	22								
7	Kamden Garrett	9	12	9	21	1-2		1-0	4				
54	Siale Esera	5	6	13	19	1-1		1-0					
33	Raider Damuni	9	8	11	19				1				
91	Jackson Cravens	10	3	12	15	3-4			3				
27	Preston Rex	7	11	4	15					1		_	
20	Jacob Boren	10	9	1	10								
95	Caden Haws	8	2	8	10	1.5-1							
62	Atunaisa Mahe	9		7	7	1-0			1	2			
32	Marcus McKenzie	6	7		7						1-0		
4	Caleb Christensen	8	5	2	7	1.5-2							
19	Mory Bamba	6	4	2	6				1				
94	John Nelson	7	2	4	6	0.5-1			2	2			
90	David Latu	10	3	2	5								
59	Logan Lutui	8		4	4	0.5-0							
41	Sione Moa	6	3		3								
99	Joshua Singh	5	3		3	1-2							
96	Bruce Mitchell	2		3	3								
46	John Henry Daley	3	2	1	3								
18	Ace Kaufusi	10	2	1	3								
12	Malik Moore	6	1	2	3				1				
48	Bodie Schoonover	8		2	2	0.5-0							
15	Chika Ebunoha	5	1	1	2								
61	Weylin Lapuaho	8	2		2								
36	Evan Johnson	4		2	2								
16	Isaiah Glasker	6	1	1	2								
3	Chaz Ah You	2	1		1					1			
56	Nuu Sellesin	2		1	1								
84	Austin Riggs	10		1	1						1-0		
22	Ammon Hannemann	2		1	1								





2023-24 BYU Football Overall Defense Statistics All games

Page 2/2 as of Nov 12, 2023

				Ta	ckles		Sacks	Pass (defens	se	Fumble	es	blkd	ı
##	Player	gp	ua	a	tot	tfl/yds	no-yds	int-yds	brup	qbh	fr-yds	ff	kick s	saf
5	Darius Lassiter	8	1		1									
29	Jayden Dunlap	2	1		1									
82	Parker Kingston	10		1	1									
13	Jojo Phillips	3	1		1									
83	Isaac Rex	10	1		1									
25	Talan Alfrey	1		1	1									
21	Enoch Nawahine	9	1		1									
17	Keelan Marion	10	1		1									
80	Koa Eldredge	8	1		1									
58	Aisea Moa	3	1		1									
10	Kedon Slovis	8	1		1									
24	Ryan Rehkow	10									1-0			$\overline{\ }$
	Totals	10	362	338	700	42-134	9-86	12-195	35	24	6-0	5	1	0
	Opponents	10	328	262	590	65-251	18-127	8-208	50	49	6-29	9	0	0



2023-24 BYU Football Team Game-by-Game All games

Page 1/1 **as of Nov 12, 2023**

			Rushir	ng			Receiv	ing		Pas	sing			Kid	k Re	tur	ns	Pui	nt Re	tur	ns	tot
Date	Opponent	no.	yds	td	lg	no.	yds	td	lg	cmp-att-int	yds	td	lg	no.	yds	td	lg	no.	yds	td	lg	off
09/02/2023	Sam Houston	34	112	2	21	20	145	0	18	20-33-0	145	0	18	1	21	0	21	5	22	0	14	257
09/09/2023	Southern Utah	23	46	2	17	22	348	4	65	22-32-1	348	4	65	3	87	0	41	1	0	0	0	394
09/16/2023	at Arkansas	31	77	2	45	14	204	3	37	14-26-0	204	3	37	2	56	0	46	2	11	0	7	281
09/23/2023	at Kansas	22	9	1	7	30	357	2	50	30-51-2	357	2	50	1	25	0	25	0	0	0	0	366
09/29/2023	Cincinnati	28	70	2	29	14	225	2	59	14-25-0	225	2	59	2	18	0	18	1	-1	0	0	295
10/14/2023	at TCU	32	91	1	19	15	152	0	42	15-34-1	152	0	42	4	91	0	40	1	0	0	0	243
10/21/2023	Texas Tech	30	150	0	55	15	127	2	32	15-27-0	127	2	32	1	6	0	6	1	-3	0	0	277
10/28/2023	at Texas	26	95	0	21	25	197	0	47	25-40-2	197	0	47	5	105	0	38	2	18	0	12	292
11/04/2023	at West Virginia	21	67	1	10	24	210	0	23	24-42-0	210	0	23	5	104	0	31	0	0	0	0	277
11/11/2023	Iowa St.	38	188	0	36	11	130	2	30	11-28-2	130	2	30	5	80	0	37	4	8	0	3	318
BYU		285	905	11	55	190	2095	15	65	190-338-8	2095	15	65	29	593	0	46	17	55	0	14	3000
Opponents		364	1806	12	59	201	2335	19	72	201-331-12	2335	19	72	12	245	0	33	23	342	2	88	4141

BYU Averages

Games	Avg/ rush	Avg/ catch	Pass effic	KR avg	PR avg	All purpose avg/game	Total offense avg/game
10	3.2	11.0	118.2	20.4	3.2	384.3	300.0

			Т	ackle	s	Sacks	Fı	umble	Pass D	efen	se	blkd	PAT at	ttemp	ots		off	
Date	Opponent	ua	a	total	tfl-yds	no-yds	ff	fr-yds	int-yds	qbh l	brup	kick	kick	rush	rcv	saf	t/o	pts
09/02/2023	Sam Houston	24	36	60	6.0-21	1-12	0	0-0	3-0	7	4	0	2-2	0	0	0	7	14
09/09/2023	Southern Utah	29	28	57	4.0-4	0-0	0	1-0	1-0	7	3	1	5-6	0	0	0	14	41
09/16/2023	at Arkansas	31	50	81	6.0-30	4-25	2	1-0	1-24	1	3	0	5-5	0	0	0	7	38
09/23/2023	at Kansas	43	10	53	4.0-18	1-12	0	0-0	0-0	0	2	0	3-3	0	0	0	0	27
09/29/2023	Cincinnati	38	54	92	2.0-11	1-10	0	1-0	1-42	1	3	0	5-5	0	0	0	14	35
10/14/2023	at TCU	53	14	67	1.0-1	0-0	0	0-0	2-17	2	5	0	0-0	0	1	0	0	11
10/21/2023	Texas Tech	43	34	77	3.0-5	0-0	1	2-0	3-92	3	5	0	3-3	0	0	0	13	27
10/28/2023	at Texas	28	42	70	7.0-26	1-18	2	1-0	1-20	1	6	0	0-0	0	0	0	3	6
11/04/2023	at West Virginia	40	36	76	4.0-5	0-0	0	0-0	0-0	1	2	0	1-1	0	0	0	0	7
11/11/2023	Iowa St.	33	34	67	5.0-13	1-9	0	0-0	0-0	1	2	0	1-1	0	0	0	0	13
BYU		362	338	700	42.0-134	9-86	5	6-0	12-195	24	35	1	25-26	0	1	0	58	219
Opponents		328	262	590	65.0-251	18-127	9	6-29	8-208	49	50	0	35-36	0	0	0	65	287

					Punt	ting					Field	l Goa	ils		Kic	koffs		
Date	Opponent	no.	yds	avg	long	blkd	tb	fc	50+	i20	md-att	long	blkd	no.	yds	avg	tb	ob
09/02/2023	Sam Houston	9	479	53.2	65	0	1	2	7	4	0-0	0	0	3	194	64.7	2	1
09/09/2023	Southern Utah	5	235	47.0	64	0	0	0	1	2	0-0	0	0	7	455	65.0	7	0
09/16/2023	at Arkansas	7	318	45.4	54	0	0	2	3	1	1-2	43	0	7	452	64.6	4	0
09/23/2023	at Kansas	1	35	35.0	35	0	0	0	0	0	2-2	34	0	6	360	60.0	3	0
09/29/2023	Cincinnati	6	306	51.0	66	0	2	1	3	3	0-1	0	0	6	390	65.0	6	0
10/14/2023	at TCU	7	313	44.7	60	0	0	0	3	2	1-1	46	0	3	192	64.0	0	0
10/21/2023	Texas Tech	8	424	53.0	70	0	0	1	4	3	2-2	41	0	6	390	65.0	4	0
10/28/2023	at Texas	5	226	45.2	55	0	0	1	3	0	2-2	32	0	3	195	65.0	2	0
11/04/2023	at West Virginia	4	181	45.3	50	0	0	4	1	3	0-1	0	0	2	103	51.5	1	0
11/11/2023	Iowa St.	4	218	54.5	61	0	1	0	3	0	0-0	0	0	3	195	65.0	3	0
BYU		56	2735	48.8	70	0	4	11	28	18	8-11	46	0	46	2926	63.6	32	1
Opponents		40	1696	42.4	64	1	2	12	8	15	12-14	47	0	56	3424	61.1	21	2



2023-24 BYU Football Opponents Game-by-Game All games

			Rushii	ng		ı	Receiv	ing		Pas	sing			Kid	k Re	tur	ns	Pu	nt Re	tur	ns	tot
Date	Opponent	no.	yds	td	lg	no.	yds	td	lg	cmp-att-int	yds	td	lg	no.	yds	td	lg	no.	yds	td	lg	off
09/02/2023	Sam Houston	24	38	0	8	18	147	0	24	18-33-3	147	0	24	0	0	0	0	4	17	0	10	185
09/09/2023	Southern Utah	27	84	1	16	17	262	1	33	17-33-1	262	1	33	0	0	0	0	4	-4	0	3	346
09/16/2023	at Arkansas	39	177	2	55	24	247	1	30	24-35-1	247	1	30	3	74	0	29	3	95	1	88	424
09/23/2023	at Kansas	37	221	0	24	14	130	3	24	14-19-0	130	3	24	3	47	0	19	1	13	0	13	351
09/29/2023	Cincinnati	47	242	0	20	23	256	3	31	23-37-1	256	3	31	0	0	0	0	2	2	0	12	498
10/14/2023	at TCU	27	137	0	26	38	447	4	42	38-59-2	447	4	42	3	50	0	19	1	2	0	2	584
10/21/2023	Texas Tech	43	153	1	20	19	236	1	72	19-37-3	236	1	72	2	53	0	33	4	83	0	35	389
10/28/2023	at Texas	35	184	2	38	16	170	2	30	16-25-1	170	2	30	1	21	0	21	2	89	1	74	354
11/04/2023	at West Virginia	48	336	2	32	16	231	2	43	16-28-0	231	2	43	0	0	0	0	0	0	0	0	567
11/11/2023	Iowa St.	37	234	4	59	16	209	2	66	16-25-0	209	2	66	0	0	0	0	2	45	0	33	443
Opponents		364	1806	12	59	201	2335	19	72	201-331-12	2335	19	72	12	245	0	33	23	342	2	88	4141
BYU		285	905	11	55	190	2095	15	65	190-338-8	2095	15	65	29	593	0	46	17	55	0	14	3000

Opponents Averages

Ì	Games	Avg/ rush	Avg/ catch	Pass effic	KR avg	PR avg	All purpose avg/game	Total offense avg/game
	10	5.0	11.6	131.7	20.4	14.9	493.6	414.1

			Т	ackle	s	Sacks	Fι	ımble	Pass D	efen	se	blkd	PAT at	ttemp	ots		off	
Date	Opponent	ua	a	total	tfl-yds	no-yds	ff	fr-yds	int-yds	qbh l	brup	kick	kick	rush	rcv	saf	t/o	pts
09/02/2023	Sam Houston	38	28	66	3.0-10	0-0	0	0-0	0-0	3	5	0	0-0	0	0	0	0	0
09/09/2023	Southern Utah	21	30	51	5.0-12	0-0	0	0-0	1-0	9	1	0	1-2	0	0	0	0	16
09/16/2023	at Arkansas	33	22	55	9.0-33	3-18	2	1-1	0-0	4	5	0	4-4	0	0	0	3	31
09/23/2023	at Kansas	41	10	51	7.0-45	3-26	2	1-22	2-54	2	9	0	5-5	0	0	0	21	38
09/29/2023	Cincinnati	21	30	51	7.0-12	0-0	0	0-0	0-0	5	3	0	3-3	0	0	0	0	27
10/14/2023	at TCU	38	14	52	5.0-25	3-23	1	1-0	1-35	5	4	0	5-5	0	0	0	7	44
10/21/2023	Texas Tech	29	30	59	3.0-18	1-7	0	0-0	0-0	5	3	0	2-2	0	0	0	0	14
10/28/2023	at Texas	35	48	83	12.0-39	2-17	1	1-0	2-85	10	6	0	5-5	0	0	0	21	35
11/04/2023	at West Virginia	36	20	56	8.0-40	3-22	1	1-0	0-0	4	8	0	4-4	0	0	0	3	37
11/11/2023	Iowa St.	36	30	66	6.0-17	3-14	2	1-6	2-34	2	6	0	6-6	0	0	0	10	45
Opponents		328	262	590	65.0-251	18-127	9	6-29	8-208	49	50	0	35-36	0	0	0	65	287
BYU		362	338	700	42.0-134	9-86	5	6-0	12-195	24	35	1	25-26	0	1	0	58	219

					Punt	ting					Field	l Goa	ils		Kic	koffs		
Date	Opponent	no.	yds	avg	long	blkd t	tb	fc	50+	i20	md-att	long	blkd	no.	yds	avg	tb	ob
09/02/2023	Sam Houston	10	425	42.5	60	0	1	2	1	3	0-0	0	0	1	65	65.0	0	0
09/09/2023	Southern Utah	6	205	34.2	49	1	0	1	0	2	1-2	29	0	4	257	64.3	1	0
09/16/2023	at Arkansas	6	239	39.8	54	0	0	2	2	1	1-2	26	0	5	314	62.8	3	0
09/23/2023	at Kansas	2	84	42.0	43	0	0	2	0	1	1-1	23	0	7	455	65.0	6	0
09/29/2023	Cincinnati	3	125	41.7	46	0	0	2	0	1	2-2	33	0	6	333	55.5	3	1
10/14/2023	at TCU	1	44	44.0	44	0	0	0	0	0	3-3	47	0	9	555	61.7	5	0
10/21/2023	Texas Tech	4	192	48.0	57	0	0	2	2	3	0-0	0	0	3	197	65.7	2	0
10/28/2023	at Texas	3	162	54.0	64	0	1	0	2	1	0-0	0	0	6	387	64.5	0	0
11/04/2023	at West Virginia	1	37	37.0	37	0	0	1	0	1	3-3	46	0	7	419	59.9	0	0
11/11/2023	Iowa St.	4	183	45.8	50	0	0	0	1	2	1-1	31	0	8	442	55.3	1	1
Opponents		40	1696	42.4	64	1	2	12	8	15	12-14	47	0	56	3424	61.1	21	2
BYU		56	2735	48.8	70	0	4	11	28	18	8-11	46	0	46	2926	63.6	32	1





2023-24 BYU Football Team Game Highs All games

Page 1/1 as of Nov 12, 2023

BYU - Game Highs

38	lowa St. (11/11/2023)
188	lowa St. (11/11/2023)
5.0	Texas Tech (10/21/2023)
2	Cincinnati (09/29/2023)
2	at Arkansas (09/16/2023)
2	Southern Utah (09/09/2023)
2	Sam Houston (09/02/2023)
51	at Kansas (09/23/2023)
30	at Kansas (09/23/2023)
357	at Kansas (09/23/2023)
10.9	Southern Utah (09/09/2023)
4	Southern Utah (09/09/2023)
73	at Kansas (09/23/2023)
394	Southern Utah (09/09/2023)
7.2	Southern Utah (09/09/2023)
41	Southern Utah (09/09/2023)
4	at Arkansas (09/16/2023)
23	at Kansas (09/23/2023)
10	at West Virginia (11/04/2023)
98	at West Virginia (11/04/2023)
3	lowa St. (11/11/2023)
3	at Texas (10/28/2023)
3	at Kansas (09/23/2023)
9	Sam Houston (09/02/2023)
54.5	
70	Texas Tech (10/21/2023)
4	Sam Houston (09/02/2023)
14	Sam Houston (09/02/2023)
	188 5.0 2 2 2 2 2 51 30 357 10.9 4 73 394 7.2 41 4 23 10 98 3 3 3 9 54.5 70 4





2023-24 BYU Football Opponent Match Highs All games

Page 1/1 **as of Nov 12, 2023**

Opponent - Game Highs

RUSHES	Opponent - dame nighs		
YARDS PER RUSH 7.0 at West Virginia (11/04/2023) TD RUSHES 4 lowa St. (11/11/2023) PASS ATTEMPTS 59 at TCU (10/14/2023) PASS COMPLETIONS 38 at TCU (10/14/2023) YARDS PASSING 447 at TCU (10/14/2023) YARDS PER PASS 8.4 lowa St. (11/11/2023) TD PASSES 4 at TCU (10/14/2023) TOTAL PLAYS 86 at TCU (10/14/2023) TOTAL OFFENSE 584 at TCU (10/14/2023) YARDS PER PLAY 7.5 at West Virginia (11/04/2023) POINTS 45 lowa St. (11/11/2023) SACKS BY 3 lowa St. (11/11/2023) 3 at West Virginia (11/04/2023) 3 at Kansas (09/16/2023) 4 FIRST DOWNS 30 at West Virginia (11/04/2023) 5 FIRST DOWNS 30 at West Virginia (11/04/2023) 6 At TCU (10/14/2023) 3 at Arkansas (09/16/2023) 7 FIRST DOWNS 30 at West Virginia (11/04/2023) 8 FIRST DOWNS 30 at West Virginia (11/04/2023) 9 FENALTIES 14 at Arkansas (09/16/2023) 12 STATAS ARKANSAS (10/14/2023) 3 at Arkansas (09/16/2023) 12 STATAS ARKANSAS (10/14/2023) 3 at Arkansas (10/14/2023)	RUSHES	48	at West Virginia (11/04/2023)
TD RUSHES	YARDS RUSHING	336	at West Virginia (11/04/2023)
PASS ATTEMPTS 59 at TCU (10/14/2023) PASS COMPLETIONS 38 at TCU (10/14/2023) YARDS PASSING 447 at TCU (10/14/2023) YARDS PER PASS 8.4 lows St. (11/11/2023) TO PASSES 4 at TCU (10/14/2023) TOTAL PLAYS 86 at TCU (10/14/2023) TOTAL OFFENSE 584 at TCU (10/14/2023) YARDS PER PLAY 7.5 at West Virginia (11/04/2023) POINTS 45 lows St. (11/11/2023) SACKS BY 3 lows St. (11/11/2023) 3 at West Virginia (11/04/2023) 3 at TCU (10/14/2023) 4 at Arkansas (09/23/2023) 3 at TCU (10/14/2023) 5 FIRST DOWNS 30 at West Virginia (11/04/2023) 6 AT TCU (10/14/2023) 3 at TCU (10/14/2023) 7 AT AR	YARDS PER RUSH	7.0	at West Virginia (11/04/2023)
PASS COMPLETIONS 38 at TCU (10/14/2023) YARDS PASSING 447 at TCU (10/14/2023) YARDS PER PASS 8.4 lows 5t. (11/11/2023) TOTAL PLAYS 58 at TCU (10/14/2023) TOTAL OFFENSE 584 at TCU (10/14/2023) TOTAL OFFENSE 585 at TCU (10/14/2023) TOTAL OFFENSE 585 at TCU (10/14/2023) TOTAL OFFENSE 586 at TCU (10/14/2023) TOTAL OFFENSE 587 at West Virginia (11/04/2023) TOTAL OFFENSE 588 at TCU (10/14/2023) TOTAL OFFENSE 589 at TCU (10/14/2023) TOTAL OFFENSE 580 at TCU (10/14/2023) TOTAL OFFENSE 590 at West Virginia (11/04/2023) TOTAL OFFENSE 500 at West Virginia (11/04/2023) TOTAL OFFENSE 500 at TCU (10/14/2023) TOTAL OFFENSE 500 at TCU	TD RUSHES	4	lowa St. (11/11/2023)
YARDS PASSING 447 at TCU (10/14/2023) YARDS PER PASS 8.4 lowa St. (11/11/2023) TD PASSES 4 at TCU (10/14/2023) TOTAL PLAYS 86 at TCU (10/14/2023) TOTAL OFFENSE 584 at TCU (10/14/2023) YARDS PER PLAY 7.5 at West Virginia (11/04/2023) POINTS 45 lowa St. (11/11/2023) SACKS BY 3 lowa St. (11/11/2023) 3 at West Virginia (11/04/2023) 3 at Kansas (09/23/2023) 3 at Arkansas (09/16/2023) FIRST DOWNS 30 at West Virginia (11/04/2023) 9ENALTIES 14 at Arkansas (09/16/2023) PENALTY YARDS 125 at Arkansas (09/16/2023) TURNOVERS 5 Texas Tech (10/21/2023) PUNTS 10 Sam Houston (09/02/2023) PUNTING AVG 54.0 at Texas (10/28/2023) LONG PUNT 64 at Texas (10/28/2023) PUNTS INSIDE 20 3 Texas Tech (10/02/2023) 3 Sam Houston (09/02/2023)	PASS ATTEMPTS	59	at TCU (10/14/2023)
YARDS PER PASS 8.4 lowa St. (11/11/2023) TD PASSES 4 at TCU (10/14/2023) TOTAL PLAYS 86 at TCU (10/14/2023) TOTAL OFFENSE 584 at TCU (10/14/2023) YARDS PER PLAY 7.5 at West Virginia (11/04/2023) POINTS 45 lowa St. (11/11/2023) SACKS BY 3 lowa St. (11/11/2023) 3 at West Virginia (11/04/2023) 3 at Xensas (09/23/2023) 3 at Arkansas (09/16/2023) 3 at Arkansas (09/16/2023) FIRST DOWNS 30 at West Virginia (11/04/2023) 9 ENALTIES 14 at Arkansas (09/16/2023) PENALTY YARDS 125 at Arkansas (09/16/2023) TURNOVERS 5 Texas Tech (10/21/2023) PUNTS 10 Sam Houston (09/02/2023) PUNTING AVG 54. at Texas (10/28/2023) LONG PUNT 64 at Texas (10/21/2023) PUNTS INSIDE 20 3 Texas Tech (10/21/2023) 3 Sam Houston (09/02/2023) 3 Texas Tech (10/21/2023) 3 Sam Houston (09/02/2023) 3 Texas Tech (10/21/2023) 3 Sam Houston (09/02/2023) 3 Texas Tech (10/21/2023)	PASS COMPLETIONS	38	at TCU (10/14/2023)
TD PASSES 4 at TCU (10/14/2023) TOTAL PLAYS 86 at TCU (10/14/2023) TOTAL OFFENSE 584 at TCU (10/14/2023) YARDS PER PLAY 7.5 at West Virginia (11/04/2023) POINTS 584 bt Virginia (11/04/2023) 1 lowa St. (11/11/2023) 3 at West Virginia (11/04/2023) 3 at Arkansas (09/13/2023) 3 at Arkansas (09/16/2023) FIRST DOWNS 30 at West Virginia (11/04/2023) 30 at TCU (10/14/2023) 30 at TCU (10/14/2023) 4 at Arkansas (09/16/2023) PENALTIES 14 at Arkansas (09/16/2023) TURNOVERS 5 to Exas Tech (10/21/2023) PUNTS 10 Sam Houston (09/02/2023) PUNTS INSIDE 20 3 Texas Tech (10/21/2023) PUNTS INSIDE 20 3 Texas Tech (10/21/2023) 3 Sam Houston (09/02/2023)	YARDS PASSING	447	at TCU (10/14/2023)
TOTAL PLAYS 86 at TCU (10/14/2023) TOTAL OFFENSE 584 at TCU (10/14/2023) YARDS PER PLAY 7.5 at West Virginia (11/04/2023) POINTS 45 lowa St. (11/11/2023) \$ at West Virginia (11/04/2023) \$ at Kansas (09/23/2023) \$ at Kansas (09/23/2023) \$ at Kansas (09/16/2023) FIRST DOWNS \$ 30 at West Virginia (11/04/2023) \$ at Arkansas (09/16/2023) PENALTIES \$ 14 at Arkansas (09/16/2023) TURNOVERS \$ 5 Texas Tech (10/21/2023) PUNTS \$ 10 Sam Houston (09/02/2023) LONG PUNT \$ 64 at Texas (10/28/2023) PUNTS INSIDE 20 \$ 3 Texas Tech (10/21/2023) S am Houston (09/02/2023)	YARDS PER PASS	8.4	lowa St. (11/11/2023)
TOTAL OFFENSE YARDS PER PLAY 7.5 at West Virginia (11/04/2023) POINTS 45 lowa St. (11/11/2023) SACKS BY 3 lowa St. (11/11/2023) 3 at West Virginia (11/04/2023) 3 at West Virginia (11/04/2023) 3 at Kansas (09/23/2023) 3 at Kansas (09/23/2023) 3 at Arkansas (09/16/2023) FIRST DOWNS 30 at West Virginia (11/04/2023) 3 at Arkansas (09/16/2023) PENALTIES 41 at Arkansas (09/16/2023) PENALTY YARDS 5 Texas Tech (10/21/2023) PUNTS 10 Sam Houston (09/02/2023) PUNTS INSIDE 20 3 Texas Tech (10/21/2023) PUNTS INSIDE 20 3 Texas Tech (10/21/2023) Sam Houston (09/02/2023)	TD PASSES	4	at TCU (10/14/2023)
YARDS PER PLAY 7.5 at West Virginia (11/04/2023) POINTS 45 lowa St. (11/11/2023) SACKS BY 3 lowa St. (11/11/2023) 3 at West Virginia (11/04/2023) 4 at TCU (10/14/2023) 3 at Kansas (09/23/2023) 3 at West Virginia (11/04/2023) 4 at TCU (10/14/2023) 3 at TCU (10/14/2023) 4 at Arkansas (09/16/2023) PENALTIES 14 at Arkansas (09/16/2023) PENALTY YARDS 125 at Arkansas (09/16/2023) TURNOVERS 5 Texas Tech (10/21/2023) PUNTS 10 Sam Houston (09/02/2023) PUNTING AVG 54.0 at Texas (10/28/2023) LONG PUNT 64 at Texas (10/28/2023) PUNTS INSIDE 20 3 Texas Tech (10/21/2023) 3 Sam Houston (09/02/2023)	TOTAL PLAYS	86	at TCU (10/14/2023)
POINTS 45 lowa St. (11/11/2023) SACKS BY 3 lowa St. (11/11/2023) 3 at West Virginia (11/04/2023) 3 at TCU (10/14/2023) 3 at Xensas (09/23/2023) 3 at Arkansas (09/16/2023) FIRST DOWNS 30 at West Virginia (11/04/2023) PENALTIES 14 at Arkansas (09/16/2023) PENALTY YARDS 125 at Arkansas (09/16/2023) TURNOVERS 5 Texas Tech (10/21/2023) PUNTS 10 Sam Houston (09/02/2023) PUNTING AVG 54.0 at Texas (10/28/2023) LONG PUNT 64 at Texas (10/28/2023) PUNTS INSIDE 20 3 Texas Tech (10/21/2023) 3 Sam Houston (09/02/2023)	TOTAL OFFENSE	584	at TCU (10/14/2023)
SACKS BY 3 lowa St. (11/11/2023) 3 at West Virginia (11/04/2023) 3 at TCU (10/14/2023) 3 at Kansas (09/23/2023) 3 at Arkansas (09/16/2023) FIRST DOWNS 30 at West Virginia (11/04/2023) 30 at TCU (10/14/2023) 31 at TCU (10/14/2023) 32 at TCU (10/14/2023) 33 at TCU (10/14/2023) 34 at Arkansas (09/16/2023) PENALTIES 14 at Arkansas (09/16/2023) TURNOVERS 15 at Arkansas (09/16/2023) TURNOVERS 5 Texas Tech (10/21/2023) PUNTS 10 Sam Houston (09/02/2023) LONG PUNT 64 at Texas (10/28/2023) PUNTS INSIDE 20 3 Texas Tech (10/21/2023) 3 Sam Houston (09/02/2023)	YARDS PER PLAY	7.5	at West Virginia (11/04/2023)
3 at West Virginia (11/04/2023) 3 at TCU (10/14/2023) 3 at Kansas (09/23/2023) 3 at Kansas (09/16/2023) 4 at Arkansas (09/16/2023) FIRST DOWNS 30 at West Virginia (11/04/2023) 30 at TCU (10/14/2023) 4 at Arkansas (09/16/2023) PENALTIES 14 at Arkansas (09/16/2023) PENALTY YARDS 125 at Arkansas (09/16/2023) TURNOVERS 5 Texas Tech (10/21/2023) PUNTS 10 Sam Houston (09/02/2023) PUNTING AVG 54.0 at Texas (10/28/2023) LONG PUNT 64 at Texas (10/28/2023) PUNTS INSIDE 20 3 Texas Tech (10/21/2023) Sam Houston (09/02/2023) Sam Houston (09/02/2023)	POINTS	45	lowa St. (11/11/2023)
at TCU (10/14/2023) at Kansas (09/23/2023) at Kansas (09/16/2023) FIRST DOWNS 30 at West Virginia (11/04/2023) at TCU (10/14/2023) at TCU (10/14/2023) PENALTIES 14 at Arkansas (09/16/2023) PENALTY YARDS 125 at Arkansas (09/16/2023) TURNOVERS 5 Texas Tech (10/21/2023) PUNTS 10 Sam Houston (09/02/2023) PUNTING AVG 54.0 at Texas (10/28/2023) LONG PUNT 64 at Texas (10/28/2023) PUNTS INSIDE 20 3 Texas Tech (10/21/2023) Sam Houston (09/02/2023) Sam Houston (09/02/2023)	SACKS BY	3	lowa St. (11/11/2023)
3 at Kansas (09/23/2023) 3 at Arkansas (09/16/2023) 5 at West Virginia (11/04/2023) 3 at TCU (10/14/2023) 3 at TCU (10/14/2023) 3 at TCU (10/14/2023) 4 at Arkansas (09/16/2023) 5 at Arkansas (09/16/2023) 6 at Arkansas (09/16/2023) 7 URNOVERS		3	at West Virginia (11/04/2023)
3 at Arkansas (09/16/2023) FIRST DOWNS		3	at TCU (10/14/2023)
FIRST DOWNS 30 at West Virginia (11/04/2023) 30 at TCU (10/14/2023) PENALTIES 14 at Arkansas (09/16/2023) PENALTY YARDS 125 at Arkansas (09/16/2023) TURNOVERS 5 Texas Tech (10/21/2023) PUNTS 10 Sam Houston (09/02/2023) PUNTING AVG 54.0 at Texas (10/28/2023) LONG PUNT 64 at Texas (10/28/2023) PUNTS INSIDE 20 3 Texas Tech (10/21/2023) 3 Sam Houston (09/02/2023)		3	
30 at TCU (10/14/2023) PENALTIES		3	
PENALTIES 14 at Arkansas (09/16/2023) PENALTY YARDS 125 at Arkansas (09/16/2023) TURNOVERS 5 Texas Tech (10/21/2023) PUNTS 10 Sam Houston (09/02/2023) PUNTING AVG 54.0 at Texas (10/28/2023) LONG PUNT 64 at Texas (10/28/2023) PUNTS INSIDE 20 3 Texas Tech (10/21/2023) 3 Sam Houston (09/02/2023) 3 Sam Houston (09/02/2023)	FIRST DOWNS		
PENALTY YARDS 125 at Arkansas (09/16/2023) TURNOVERS 5 Texas Tech (10/21/2023) PUNTS 10 Sam Houston (09/02/2023) PUNTING AVG 54.0 at Texas (10/28/2023) LONG PUNT 64 at Texas (10/28/2023) PUNTS INSIDE 20 3 Texas Tech (10/21/2023) 3 Sam Houston (09/02/2023)		30	,
TURNOVERS 5 Texas Tech (10/21/2023) PUNTS 10 Sam Houston (09/02/2023) PUNTING AVG 54.0 at Texas (10/28/2023) LONG PUNT 64 at Texas (10/28/2023) PUNTS INSIDE 20 3 Texas Tech (10/21/2023) 3 Sam Houston (09/02/2023)	1.200.0000	14	· · · · · · · · · · · · · · · · · · ·
PUNTS 10 Sam Houston (09/02/2023) PUNTING AVG 54.0 at Texas (10/28/2023) LONG PUNT 64 at Texas (10/28/2023) PUNTS INSIDE 20 3 Texas Tech (10/21/2023) 3 Sam Houston (09/02/2023)		125	, , , , ,
PUNTING AVG 54.0 at Texas (10/28/2023) LONG PUNT 64 at Texas (10/28/2023) PUNTS INSIDE 20 3 Texas Tech (10/21/2023) 3 Sam Houston (09/02/2023)	TURNOVERS	5	Texas Tech (10/21/2023)
LONG PUNT 64 at Texas (10/28/2023) PUNTS INSIDE 20 3 Texas Tech (10/21/2023) 3 Sam Houston (09/02/2023)		10	, , , , , , , , , , , , , , , , , , ,
PUNTS INSIDE 20 3 Texas Tech (10/21/2023) 3 Sam Houston (09/02/2023)	PUNTING AVG	54.0	at Texas (10/28/2023)
3 Sam Houston (09/02/2023)	LONG PUNT	64	, , , , ,
· · · · · · ·	PUNTS INSIDE 20	3	
LONG PUNT RETURN 88 at Arkansas (09/16/2023)		3	, , , , , , , , , , , , , , , , , , ,
	LONG PUNT RETURN	88	at Arkansas (09/16/2023)





2023-24 BYU Football Team Match Lows All games

Page 1/1 as of Nov 12, 2023

BYU - Game Lows

RUSHES	21	at West Virginia (11/04/2023)
YARDS RUSHING		3
		at Kansas (09/23/2023)
YARDS PER RUSH		at Kansas (09/23/2023)
TD RUSHES		lowa St. (11/11/2023)
		33 1 3330 (23,23,23,23,23,23,
		Texas Tech (10/21/2023)
PASS ATTEMPTS		Cincinnati (09/29/2023)
PASS COMPLETIONS		lowa St. (11/11/2023)
YARDS PASSING		Texas Tech (10/21/2023)
YARDS PER PASS	4.4	Sam Houston (09/02/2023)
TD PASSES	0	at West Virginia (11/04/2023)
	0	at Texas (10/28/2023)
	0	at TCU (10/14/2023)
	0	Sam Houston (09/02/2023)
TOTAL PLAYS	53	Cincinnati (09/29/2023)
TOTAL OFFENSE	243	at TCU (10/14/2023)
YARDS PER PLAY	3.7	at TCU (10/14/2023)
POINTS	6	at Texas (10/28/2023)
SACKS BY	0	at West Virginia (11/04/2023)
	0	Texas Tech (10/21/2023)
	0	at TCU (10/14/2023)
	0	Southern Utah (09/09/2023)
FIRST DOWNS	12	Texas Tech (10/21/2023)
	12	Sam Houston (09/02/2023)
PENALTIES	3	at Texas (10/28/2023)
	3	at Kansas (09/23/2023)
	3	Southern Utah (09/09/2023)
PENALTY YARDS	20	at Texas (10/28/2023)
INTERCEPTIONS BY	0	lowa St. (11/11/2023)
	0	at West Virginia (11/04/2023)
	0	at Kansas (09/23/2023)
PUNTS	1	at Kansas (09/23/2023)
PUNTING AVG	35.0	at Kansas (09/23/2023)
LONG PUNT	35	at Kansas (09/23/2023)
PUNTS INSIDE 20	0	lowa St. (11/11/2023)
	0	at Texas (10/28/2023)
	0	at Kansas (09/23/2023)
LONG PUNT RETURN	0	at West Virginia (11/04/2023)
	1	Texas Tech (10/21/2023)
	0	at TCU (10/14/2023)
	0	Cincinnati (09/29/2023)
	0	at Kansas (09/23/2023)
		Southern Utah (09/09/2023)
		, , , , , , , , , , , , , , , , , , , ,





2023-24 BYU Football Opponent Match Lows All games

Page 1/1 **as of Nov 12, 2023**

Opponent - Game Lows

24	Sam Houston (09/02/2023)
38	Sam Houston (09/02/2023)
1.6	Sam Houston (09/02/2023)
0	at TCU (10/14/2023)
0	Cincinnati (09/29/2023)
0	at Kansas (09/23/2023)
0	Sam Houston (09/02/2023)
19	at Kansas (09/23/2023)
14	at Kansas (09/23/2023)
130	at Kansas (09/23/2023)
4.5	Sam Houston (09/02/2023)
0	Sam Houston (09/02/2023)
56	at Kansas (09/23/2023)
3.2	Sam Houston (09/02/2023)
0	Sam Houston (09/02/2023)
0	Cincinnati (09/29/2023)
0	Southern Utah (09/09/2023)
0	Sam Houston (09/02/2023)
10	Sam Houston (09/02/2023)
5	Southern Utah (09/09/2023)
40	at Texas (10/28/2023)
0	at West Virginia (11/04/2023)
0	Texas Tech (10/21/2023)
0	Cincinnati (09/29/2023)
0	at Arkansas (09/16/2023)
0	Sam Houston (09/02/2023)
1	at West Virginia (11/04/2023)
1	at TCU (10/14/2023)
	Southern Utah (09/09/2023)
37	at West Virginia (11/04/2023)
	at TCU (10/14/2023)
0	at West Virginia (11/04/2023)
	1.6 0 0 0 19 14 130 4.5 0 56 185 3.2 0 0 0 0 0 0 10 5 40 0 0 0 1 1 34.2 37 0





2023-24 BYU Football Individual Game Highs All games

Page 1/1 as of Nov 12, 2023

BYU - Individual Game Highs

RUSHES		LJ Martin at Arkansas (09/16/2023)
YARDS RUSHING		LJ Martin vs Texas Tech (10/21/2023)
TD RUSHES	2	LJ Martin vs Cincinnati (09/29/2023)
	2	LJ Martin at Arkansas (09/16/2023)
	2	(00,00,000,000,000,000,000,000,000,000,
LONG RUSH	55	LJ Martin vs Texas Tech (10/21/2023)
PASS ATTEMPTS	51	Kedon Slovis at Kansas (09/23/2023)
PASS COMPLETIONS	30	Kedon Slovis at Kansas (09/23/2023)
YARDS PASSING	357	Kedon Slovis at Kansas (09/23/2023)
TD PASSES	4	Kedon Slovis vs Southern Utah (09/09/2023)
LONG PASS	65	Kedon Slovis vs Southern Utah (09/09/2023)
RECEPTIONS	8	
YARDS RECEIVING	131	Chase Roberts vs Cincinnati (09/29/2023)
TD RECEPTIONS	1	Jojo Phillips vs Iowa St. (11/11/2023)
	1	Isaac Rex vs Iowa St. (11/11/2023)
	1	Chase Roberts vs Texas Tech (10/21/2023)
	1	Darius Lassiter vs Texas Tech (10/21/2023)
	1	Darius Lassiter vs Cincinnati (09/29/2023)
	1	Chase Roberts vs Cincinnati (09/29/2023)
	1	Darius Lassiter at Kansas (09/23/2023)
	1	LJ Martin at Kansas (09/23/2023)
	1	20.01.01.11.1.1.10.10.00 (05,10,1010)
	1	· · · · · · · · · · · · · · · · · · ·
	1	Chase Roberts at Arkansas (09/16/2023)
	1	Keanu Hill vs Southern Utah (09/09/2023)
	1	Chase Roberts vs Southern Utah (09/09/2023)
	1	Darius Lassiter vs Southern Utah (09/09/2023)
	1	Isaac Rex vs Southern Utah (09/09/2023)
LONG RECEPTION	65	
PUNTS		Ryan Rehkow vs Sam Houston (09/02/2023)
PUNTING AVG		Ryan Rehkow vs Iowa St. (11/11/2023)
LONG PUNT		Ryan Rehkow vs Texas Tech (10/21/2023)
PUNTS INSIDE 20		Ryan Rehkow vs Sam Houston (09/02/2023)
LONG PUNT RETURN		Hobbs Nyberg vs Sam Houston (09/02/2023)
LONG KICKOFF RETURN		Parker Kingston at Arkansas (09/16/2023)
TACKLES	16	Max Tooley vs Cincinnati (09/29/2023)
SACKS	1.5	Tyler Batty at Arkansas (09/16/2023)
TACKLES FOR LOSS	2	Eddie Heckard at Arkansas (09/16/2023)





2023-24 BYU Football Opponent Individual Match Highs All games

Page 1/1 **as of Nov 12, 2023**

Opponent - Individual Game Highs

Disponent - Individual Game Highs	1 22	T D T T (10/21/2022)
RUSHES		Tahj Brooks vs Texas Tech (10/21/2023)
YARDS RUSHING		Jahiem White at West Virginia (11/04/2023)
TD RUSHES		Abu Sama vs Iowa St. (11/11/2023)
	2] , , , , , , , , , , , , , , , , , , ,
	2	,
LONG RUSH		Abu Sama vs Iowa St. (11/11/2023)
PASS ATTEMPTS		Josh Hoover at TCU (10/14/2023)
PASS COMPLETIONS	37	Josh Hoover at TCU (10/14/2023)
YARDS PASSING	439	Josh Hoover at TCU (10/14/2023)
TD PASSES	4	Josh Hoover at TCU (10/14/2023)
LONG PASS	72	Jake Strong vs Texas Tech (10/21/2023)
RECEPTIONS	9	Andrew Armstrong at Arkansas (09/16/2023)
YARDS RECEIVING	135	Zach Mitchell vs Southern Utah (09/09/2023)
TD RECEPTIONS	2	Jaylin Noel vs Iowa St. (11/11/2023)
	2	Adonai Mitchell at Texas (10/28/2023)
	2	Chamon Metayer vs Cincinnati (09/29/2023)
	2	Luke Grimm at Kansas (09/23/2023)
LONG RECEPTION	72	Xavier White vs Texas Tech (10/21/2023)
FIELD GOALS	3	Michael Hayes at West Virginia (11/04/2023)
	3	Griffin Kell at TCU (10/14/2023)
LONG FIELD GOALS	47	Griffin Kell at TCU (10/14/2023)
PUNTS	10	Jadon Cardell vs Sam Houston (09/02/2023)
PUNTING AVG	54.0	Ryan Sanborn at Texas (10/28/2023)
LONG PUNT	64	Ryan Sanborn at Texas (10/28/2023)
PUNTS INSIDE 20	3	Austin McNamara vs Texas Tech (10/21/2023)
	3	Jadon Cardell vs Sam Houston (09/02/2023)
LONG PUNT RETURN	88	Isaiah Sategna at Arkansas (09/16/2023)
LONG KICKOFF RETURN	33	Drae McCray vs Texas Tech (10/21/2023)
TACKLES	13	Trevor Williams vs Sam Houston (09/02/2023)
SACKS	1.5	Austin Booker at Kansas (09/23/2023)
TACKLES FOR LOSS	3	Myles Cole vs Texas Tech (10/21/2023)
	3	Landon Jackson at Arkansas (09/16/2023)
INTERCEPTIONS	1	Will McLaughlin vs Iowa St. (11/11/2023)
	1	Jamison Patton vs Iowa St. (11/11/2023)
	1	Michael Taaffe at Texas (10/28/2023)
	1	Terrance Brooks at Texas (10/28/2023)
	1	Millard Bradford at TCU (10/14/2023)
	1	Cobee Bryant at Kansas (09/23/2023)
	1	Kenny Logan Jr. at Kansas (09/23/2023)
	1	Quadir Lockett-Smith vs Southern Utah (09/09/2023)



2023-24 BYU Football Games Played All games

##	Player	GP-GS	SHSU	SUU	Ark	KU	UC	TCU	TTU	UT	WVU	IowaSt
0	Kody Epps	6/4			XXX			XXX	START	START	START	START
0	Jakob Robinson	10/10	START									
1	Keanu Hill	6/5		START	START	START	START	START				XXX
1	Micah Harper	0/0										
2	Ben Bywater	4/4	START	START	START	START						
2	Chase Roberts	10/9	START	START	START	START	START	START	XXX	START	START	START
3	Chaz Ah You	2/0	XXX	XXX								
3	Aidan Robbins	6/5	START	START					XXX	START	START	START
4	Miles Davis	4/0					XXX	XXX		XXX		XXX
4	Caleb Christensen	8/0		XXX	XXX	XXX	XXX	XXX		XXX	XXX	XXX
5	Eddie Heckard	10/8	START	XXX	START	START	XXX	START	START	START	START	START
5	Darius Lassiter	8/8	START									
7	Kamden Garrett	9/6	START	START	XXX	START	START		START	XXX	START	XXX
7	Hinckley Ropati	0/0										
10	Kedon Slovis	8/8	START									
10	AJ Vongphachanh	10/10	START									
11	Cade Fennegan	1/0		XXX								
11	Harrison Taggart	10/4	XXX	XXX	XXX	XXX	START	XXX	START	START	XXX	START
12	Malik Moore	6/2	START	XXX	XXX			START	XXX	XXX		
12	lake Retzlaff	2/2									START	START
13	Isaiah Bagnah	10/8	START	START	START	START	START	START	XXX	XXX	START	START
13	lojo Phillips	3/0		XXX							XXX	XXX
15	Nick Billoups	0/0										
15	Chika Ebunoha	5/0		XXX	XXX			XXX			XXX	XXX
16	Cole Hagen	0/0										
16	Isaiah Glasker	6/0	XXX		XXX				XXX	XXX	XXX	XXX
17	Keelan Marion	10/4	START	 XXX	XXX	 XXX	 XXX	XXX	START	XXX	START	START
18	Ryder Burton	0/0										
18	Ace Kaufusi	10/0	 XXX									
19	Mory Bamba	6/1		XXX				START	XXX	XXX	XXX	XXX
				XXX	•••	•••						
19	Jackson Bowers	1/0						•••				
20	Deion Smith	9/0	XXX	XXX	XXX	XXX	XXX		XXX	XXX	XXX	XXX
20	Jacob Boren	10/0	XXX									
21	Dylan Flowers	0/0									•••	
21	Enoch Nawahine	9/0	XXX		XXX							
22	Ammon Hannemann	2/0					XXX	XXX				
22	Mason Fakahua	10/0	XXX									
23	Hobbs Nyberg	10/0	XXX									
24	Ryan Rehkow	10/0	XXX									
25	Talan Alfrey	1/0										XXX
26	Ethan Slade	10/10	START	START	START	START	START		START	START	START	START
27	Preston Rex	7/0	XXX	XXX				XXX	XXX	XXX	XXX	XXX
27	LJ Martin	8/5	XXX	XXX	START	START	START	START	START			XXX
28	Tanner Wall	5/3	XXX	START	XXX	START	START					
29	Jayden Dunlap	2/0		XXX							XXX	
29	Jake Hill	0/0										
30	Miles Hall	1/0							XXX			
30	Nukuluve Helu	0/0										
31	Max Tooley	10/8	XXX	START	START	XXX	START	START	START	START	START	START
31	Kevin Doe	0/0										
32	Ty Burke	0/0										
32	Marcus McKenzie	6/0	XXX	XXX	XXX	XXX	XXX	XXX				
33	Raider Damuni	9/0	XXX		XXX							
34	Maika Kaufusi	0/0										
35	Zion Allen	0/0										
35	Bentley Redden	0/0										
36	Talmage Gunther	9/0	XXX	XXX	XXX	XXX	XXX	XXX		XXX	XXX	XXX
36	Evan Johnson	4/0		XXX				XXX	XXX			XXX
37	Malae Tanuvasa	0/0										
37	Jordan Kapisi	0/0										



##	Player	GP-GS	SHSU	SUU	Ark	KU	UC	TCU	TTU	UT	WVU	IowaSt
38	Crew Wakley	10/5	XXX	XXX	START	XXX	XXX	XXX	START	START	START	START
39	Landon Rehkow	1/0	XXX									
41	Sione Moa	6/0		XXX		XXX	XXX	XXX	XXX			XXX
42	Ray Paulo	8/2		XXX		XXX	XXX	START	XXX	START	XXX	XXX
42	Peter Tuipulotu	1/0							XXX			
43	Naseri Danielson	0/0										
44	Will Ferrin	10/0	XXX	XXX	XXX	XXX	XXX	XXX	XXX	XXX	XXX	XXX
45	Michael Daley	5/0	XXX	XXX	XXX	XXX	XXX					
46	John Henry Daley	3/0						XXX	XXX	XXX		
47	Dalton Riggs	1/0						XXX				
48	Bodie Schoonover	8/0		 XXX		 XXX	XXX	XXX	XXX	 XXX	XXX	 XXX
49	Nason Coleman	0/0										
49	Lucky Finau	0/0										
50	Kason Krebs	:		•••	•••			•••		•••		
	:	0/0					•••					
51	Sonny Makasini	0/0										
52	Ben Ward	0/0								•••		
53	Fisher Jackson	6/0	XXX	XXX	XXX	XXX	XXX		XXX			
54	Paul Maile	9/9	START	START	START	START	START	START	START	START		START
54	Siale Esera	5/0						XXX	XXX	XXX	XXX	XXX
55	Joseph Paulo	0/0										
56	Nuu Sellesin	2/0	XXX	XXX								
56	Jake Eichorn	2/0		XXX								XXX
58	Aisea Moa	3/0		XXX							XXX	XXX
59	Logan Lutui	8/0			XXX	XXX	XXX	XXX	XXX	XXX	XXX	XXX
60	Tyler Little	3/0							XXX		XXX	XXX
61	Weylin Lapuaho	8/8	START	START	START			START	START	START	START	START
62	Atunaisa Mahe	9/7	START	START	XXX		START	START	XXX	START	START	START
64	Braden Keim	9/6	XXX	XXX	XXX		START	START	START	START	START	START
65	lan Fitzgerald	8/1	XXX	XXX	XXX	XXX	START	XXX	XXX	XXX		
68	Peter Falaniko	0/0										
69	Simi Moala	5/0	XXX	XXX				XXX			XXX	XXX
70	Connor Pay	8/8		START	START		START	START	START	START	START	START
73	Weston Jones	0/0										
74	Trevin Ostler	0/0										
75	Sam Dawe	0/0										
76	Caleb Etienne	9/3		START	START	XXX	XXX	XXX	XXX	XXX	START	XXX
77	Jake Griffin	0/0										
78	Kingsley Suamataia	9/9	START	START	START		START	START	START	START	START	START
79	Kaden Chidester	0/0										
80	Koa Eldredge	8/0			XXX	XXX	XXX	XXX	XXX	XXX	XXX	XXX
82	Parker Kingston	10/0	XXX	XXX	XXX	XXX	XXX	XXX	XXX	XXX	XXX	XXX
83	Isaac Rex	10/6	START	START	START	START	START	XXX	START	XXX	XXX	XXX
84	Austin Riggs	10/0	XXX	XXX	XXX	XXX	XXX	XXX	XXX	XXX	XXX	XXX
85	Anthony Olsen	0/0										
86	Dom Henry	1/0										XXX
87	Ethan Erickson	5/2	XXX	XXX	XXX						START	START
88	Devin Downing	0/0										
89	Kade Moore	0/0										
90	David Latu	10/0	XXX	XXX	XXX	XXX	XXX	XXX	XXX	XXX	XXX	XXX
91	Jackson Cravens	10/10	START	START	START	START	START	START	START	START	START	START
92	Tyler Batty	10/10	START	START	START	START	START	START	START	START	START	START
93	Blake Mangelson	10/2	XXX	XXX	XXX	XXX	XXX	XXX	START	START	XXX	XXX
94	John Nelson	7/0	XXX	XXX	XXX	XXX	XXX	XXX	XXX			
95	Caden Haws	8/1	XXX	XXX	START	XXX	XXX	XXX	XXX	XXX		
96	Bruce Mitchell	2/0									XXX	XXX
97	Matthias Dunn	0/0										
98	Wyatt Dawe	0/0										
99	Mata'ava Ta'ase	10/0	XXX	XXX	XXX	XXX	XXX	XXX	XXX	XXX	XXX	XXX
99	i	5/0		:				i	XXX	XXX	XXX	:
שט	; justiua sitiyil	ارد :		XXX				XXX	: ^^^	. ^^^	: ^^^	

