GAME 11 | BYU vs. No. 14 Oklahoma | Saturday, Nov. 18 | 10:00 a.m. MT | Provo, UT | LaVell Edwards Stadium | ESPN | BYU Radio | www.BYUCougars.com

14OKLAHOMA SOONERS

8-2 OVERALL 5-2 BIG	12 (5	5-0 Ho	ME,	2	-21	iway, 1-0 neutral)
Head Coach		. <u></u> .			Bre	nt Venables (2nd year)
Alma Mater						Kansas State (1992)
Career Record		V V				
Record at Oklahom	а.		<i>.</i>			same
Venables vs. BYU		ι		/		First meeting

OKLAHOM	A 📊	BYU
41.8	Scoring Offense	21.9
19.8	Scoring Defense	28.7
25.9	First Downs	16.9
181.6	Rushing Offense	90.5
137.9	Rushing Defense	180.6
323.8	Passing Offense	208.5
238.9	Passing Defense	233.5
505.4	Total Offense	300.0
376.8	Total Defense	414.1
20.4	Kickoff Return	20.4
8.5	Punt Return	3.2
59.3	Penalties (YPG)	42.0
38.7	Net Punting	41.6
29:04	Time of Possession	28:19
48.1	3rd Down %	27.1
68.8	4th Down %	40.9
17-100	Sacks-Yards	9-86
13-74	Sacks Allowed	18-127
88.4	Red Zone %	80.6
OKLAHOMA	HISTORICAL	BYU
1895	First Year of Football	1922
942	Wins	616
41	10-Win Seasons	18
56	Bowl Games	40
50	Conference Titles	23
7	National Titles	1
894	Weeks in AP Poll	279
101	Weeks at No. 1	4
82	Consensus All-Americans	14
7	Heisman Winners	1
414	NFL Draft Picks	152
50	First Round Picks	12

SENIOR DAY

There are 14 seniors finishing their collegiate eligibility, along with another 17 players that will be recognized with college eligibility remaining. Those 16 players have the option to return in 2024. A total 31 players are expected to be recognized.

Seniors Chaz Ah You Jacob Boren Jackson Cravens Ian Fitzgerald Kamden Garrett Eddie Heckard Atunaisa Mahe Paul Maile Simi Moala Malik Moore Kedon Slovis Deion Smith Max Tooley	LB CB DT OL CB CB DT OL OL S QB RB LB	Others being honore Isaiah Bagnah Tyler Batty Benjamin Bywater Caleb Christensen Caleb Etienne Talmage Gunther Ammon Hannemann Caden Haws Keanu Hill Fisher Jackson Brayden Keim Connor Pay Ryan Rehkow Isaac Rex Austin Riggs	DE LB CB OL WR LB DT WR LB OL OL P TE LS
Max Tooley AJ Vongphachanh	LB LB		
		Kingslev Suamataia	0L

X GAME NOTES TWITTER

For a live feed of in-game notes follow @BYUGameNotes on X (Twitter) throughout gameday. Track milestones, news, notes and more.



Media

Oppon

About t

Faith, F

Big 12/

Oppon

Roster

Depth

Scorin

🛅 BROADCAST INFO

🛿 STORYLINES

THE SERIES. BYU is 2-0 against Oklahoma, with both wins coming at neutral sites. Most recently, BYU defeated Oklahoma in 2009's season opener at Dallas Cowboys Stadium. The No. 3 Sooners entered the game heavy favorites but the No. 20 Cougars played with an edge and beat Oklahoma 14-13 to kick off the season in style. Quarterback Max Hall was 26 of 38 for 329 yards and two touchdowns, including a 4th-quarter strike with 3 minutes left to McKay Jacobson for the game-winner. BYU also beat Oklahoma 31-6 in the 1994 Copper Bowl.

OH WHAT A BEAUTIFUL MORNING. BYU and Oklahoma are playing a 10 a.m. MT kickoff, just the first 10 a.m. MT start at LaVell Edwards Stadium in 20 years with the last time coming Nov. 13, 2004, against New Mexico (21-14 loss).

STRENGTH OF SCHEDULE. BYU is playing one of its toughest schedules in history in its inaugural year as member of the Big 12 Conference. USA Today's Jeff Sagarin ratings have the Cougars' schedule currently ranked No. 26, with the probability to move up with games against No. 14 Oklahoma (8-2) and No. 23 Oklahoma State (7-3) remaining. Last season, BYU's schedule ranked No. 66. Through the 12 seasons as an independent, BYU's schedule ranked an average of 71 per season. The last time the Cougars faced a schedule tougher according to the Sagarin ratings than this year was 2004 at No. 11. BYU also will face 10 Power 5 opponents, all consecutively, the most in a single season in school history. During the Independence Era, BYU the most Power 5 teams faced in a season was seven (twice-2021, 2013) and only faced more than five three times. The Cougars never played more than four consecutive Power 5 teams before 2023.

RANKED OPPONENTS. The Cougars are 32-66-1 vs. ranked opponents. BYU is 7-10 against ranked teams under Sitake. BYU's last win against a ranked team was last season's 26-20 double-overtime win vs. No. 9 Baylor in Provo.

LOOKING TO GET BOWL ELIGIBLE. A win for the Cougars would mark bowl eligibility with a sixth win. BYU has gone to five consecutive bowl games and six in seven years under Sitake.

* TABLE OF CONTENTS

Information	2	By the Numbers	10
ent Info	6	Offensive Player Notes	11-14
the Program	3	Defensive Player Notes	15-18
Football & Missions	4	Kalani Sitake	19
/Polls	5	Coaching Staff	20
ent Info	6	The Last Time	21-22
/Pronunciation	7	Box Scores	23-26
Chart	8	2023 Season Stats	27-50
g Drives/Superlatives	9		

BYU COUGARS

5-5 OVERALL 2-5 BIG 12 (4-1 HOME, 1-4 AWAY, 0-0 NEUTRAL)

Head Coach	Kalani	Sitake (8th year)
Alma Mater		BYU, 2000
Alma Mater		61-39
Record at BYU		
Sitake vs. Oklahoma		First Meeting

2023 SCHEDULE (local times)

DATE	OPPONENT	TIME/RESULT	TV
9/2	Sam Houston	W 14-0	FS1

BYU shutout the Bearkats 14-0 in a season opener highlighed by Jakob Robinson and the defense. Robinson had two interceptions and Eddie Robinson grabbed another. Quarterback Kedon Slovis rushed for two touchdowns in his Cougar debut.

|--|

Kedon Slovis threw for 348 yards and four touchdowns along with running for another to lead a 41-16 win over Southern Utah. Tight end Isaac Rex had four receptions for 112 yards and a score in the victory.

9/16	at Arkansas	W 38-31	ESPN2
Desnite	aoina down $1/1-0$ in the first	five minutes RV	I I hattled

Despite going down 14-0 in the first five minutes, BYU battled back to win 38-31 on the road at Arkansas. The Razorbacks scored the first 14, then BYU scored 21 straight, Arkansas came back with 17 consecutive and BYU closed it out with 17 in a row.

at Kansas L 38-27 ESPN

Too many mistakes doomed the Cougars in their Big 12 debut. BYU surrendered 21 points off of turnovers to the opportunistic Jayhawks. Despite outgaining Kansas, BYU came up short in a 38-27 loss to the home team.

9/29 Cincinnati

9/23

W 35-27 ESPN

Trailing 10-7, Kedon Slovis sliced through the Cincinnati defense for a 3-play, 82-yard touchdown drive in 30 seconds to end the first half 14-10. BYU never trailed again and won 35-27 over the Bearcats to earn its first Big 12 victory.

10/14 at TCU L 44-11 ESPN

After a bye week, BYU suffered from some sluggishness and turnovers, losing to TCU 44-11 on the road. The Horned Frogs took to the air to beat up the Cougars, throwing for more than 400 yards and slowed the BYU offensive attack all game.

10/21 Texas Tech (Homecoming) W 27-14 FS1

An opportunistic BYU defense forced 5 Texas Tech turnovers to propel the Cougars to a 27-14 win over the Red Raiders on Homecoming. LJ Martin ran for 93 yards and Aidan Robbins returned to the lineup to add 49 more.

10/28 at Texas L 35-6 ABC

The Longhorns stifled the Cougar offense and did just enough on offense to keep BYU out of it. Despite a 35-6 final score, the Cougars were in the hunt late in the second half but could never string together enough big plays to keep the momentum.

11/4 at West Virginia L 37-7 FS1

BYU struggled to stop the Mountaineers running game and never could sustain drives in a 37-7 loss. Jake Retzlaff made his first career start at quarterback and despite providing a spark, the offense was only able to find the end zone one time.

11/11 Iowa State L 45-13 ESPN

After surrendering 10 points off of turnovers, BYU answered with a touchdown drive but it was all Cyclones after that, pulling away with a 45-13 win. TE Isaac Rex broke Gordon Hudson's career record for receiving touchdowns as a tight end with his 23rd.

11/18 Oklahoma 10 a.m. ESPN

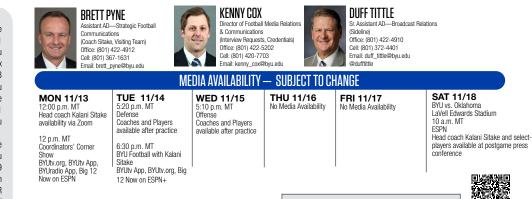
Senior day will have a different feel in 2023 with Oklahoma coming to Provo for the first time ever. The Cougars own a 2-0 record against the Sooners, with the most recent win in 2009 at Dallas Cowboys Stadium.

11/25 at Oklahoma State TBA TBA

BYU will end the regular season after Thanksgiving by heading to Boone Pickens Stadium to face Oklahoma State. The Cougars played the Cowboys in BYU's first bowl game and again in 1976, dropping both contests to Oklahoma State.

MEDIA INFORMATION - 2





WEEKLY GAME NOTES

Thank you for your coverage of BYU football for the 2023 season. These game notes have been designed to provide local, regional and national media with useful information about the BYU football program, specific to this week's game. Additional information on BYU's history and tradition, along with much more in-depth team information can be found at BYUCougars.com. Should you need additional information such as photographs, video or other inquiries, please contact a member of the BYU Athletic Communications staff.

SOCIAL MEDIA

BYU AthleticsTwitter : @BYUcougars

BYU Football Twitter: @BYUFootball

BYU Game Notes Twitter: @BYUgamenotes (Follow this account for the most up-to-date notes and milestones during games)

BYU Athletic Communications: @BYUCougarsPR (Follow this account for news and press releases)

Instagram: BYUcougars, BYUfootball

Facebook: BYU Football

Head coach Kalani Sitake: @kalanifsitake Use the hashtags: #BYUFootball #GoCougs

BYUCOUGARS.COM

Please visit byucougars.com for press releases, updated player and coach bios, statistics, game notes, press conference transcripts and schedules. In addition, the site features numerous video highlights, interviews and features posted daily. On game day, use BYUCougars.com/pressbox

COLLEGE PRESS BOX

Collegepressbox.com is the official media website for BYU football and all FBS schools. Users may access and download weekly game notes, quotes, statistics, media guides, headshots, logos and more for BYU and other FBS schools. Login information will be distributed to accredited media or you can apply for a password by sending an email to password@collegepressbox.com.

LIVE RADIO AND STREAMING

Listen to Greg Wrubell, Hans Olsen and Mitchell Juergens as they present radio play-by-play on BYU Radio. Broadcasts can be heard via BYU Radio SiriusXM 143/KSL Newsradio 1160 AM/102.7 FM and network affiliates in Utah and Idaho. Live audio is also streamed at BYURadio.org and on the BYU Radio App.

BYUTV PREGAME AND POSTGAME SHOWS

Watch the football pregame show Countdown to Kickoff two hours before every kickoff and after the game tune into BYU Football Postgame on BYUtv and byutv.org.

MEDIA AVAILABILITY

If you have a specific interview request for the week's availability sessions for defense and offense send to Kenny Cox (kenny cox@byu.edu) no later than 24 hours before each media availability session. The requests help determine the interviews for the week in the general zoom or smaller group or individual Zoom depending on the requests and the player/coach availability.

ATHLETIC STAFF INTERVIEWS

Interview requests for director of athletics Tom Holmoe or any other member of the athletic administration should be directed to associate director of athletics for communications Jon McBride at jonathanmcbride@byu.edu.

POSTGAME MEDIA AVAILABILITY

After home games, postgame press conference will be conducted in person at LaVell Edwards Stadium. At the discretion of the visiting team, opponent interviews will be conducted in person in the visiting media room. Coach Sitake and select players will be available following the NCAA mandatory cooling off period. A direct video feed will also be sent to the press box from the BYU postgame press conference. A basic transcript of Sitake's comments from the postgame press conference will be provided with additional player quotes upon availability. For road games, BYU will conduct interviews in-person as directed by site host.

POLICY REMINDERS

Other than during the recognized interview times indicated, interviews and information inquiries must be initiated and arranged through the Athletic Communications office prior to being conducted. Media members should not contact directly BYU players, coaches, support staff or other athletic department personnel for any reason. Some players may not be available depending on circumstances such as classes, exams or other obligations. We sup-port and maintain the philosophy that reports submitted via blog, Twitter or any other form of social media or mass communication should maintain the same standards of professional conduct, judgment and ethics as would any reports broadcast or published by your organization under the scrutiny of standard professional editorial guidelines and principles. We request your cooperation in our efforts to maintain a professional environment.



View the 2023 BYU FOOTBALL ALMANAC






ABOUT THE PROGRAM - 3

THIS IS COUGAR COUNTRY

- Entering 2023, the Cougars rank **No. 8 in total wins over the past 50 seasons**, winning 431 games. Only Ohio State, Oklahoma, Alabama, Georgia, Nebraska, Michigan and Penn State have won more. Over the past 11 seasons during BYU's run as an independent, the Cougars went 99-56, **ranking No. 18 in college football in total wins the last 11 years**.
- After attending its 40th bowl game last season, BYU ranks No. 20 in bowl invitations.
- The Cougars have also spent 266 weeks in the Associated Press Top 25, ranking No. 36 overall in college football.
- BYU boasts 23 total conference championships in its history, which ranks No. 15 in college football history.
- Players at BYU have won the Heisman Trophy, Maxwell Award, Doak Walker Award, Outland Trophy, Sammy Baugh and Davey O'Brien Awards.
- BYU has had 14 consensus All-Americans and touts seven College Football Hall of Fame members, including legendary head coach LaVell Edwards.
- BYU won the 1984 National Championship, one of just 42 schools to claim a title.



REMEMBERING LAVELL EDWARDS

Legendary BYU head football coach LaVell Edwards passed away Dec. 29, 2016 at the age of 86 surrounded by his wife Patti and their family.

Edwards, a coaching icon in college football, led the Cougars for 29 seasons from 1972 to 2000. He amassed 257 victories, which ranks eighth in NCAA Division I history. In addition, Edwards led BYU to the 1984 National Championship and was inducted into the College Football Hall of Fame in 2004. Before Edwards, BYU had won just 173 games in over 49 seasons and had never been to a bowl game. Since Edwards, the Cougars have won 438 games and attended 40 bowl games.

Known for his stoic sideline demeanor and quick-witted humor, Edwards was once labeled by USA Today as a "national coaching treasure." Beloved not only in coaching circles and all of Cougar Nation, but especially by the many hundreds of players under his tutelage, including current head coach Kalani Sitake who was a fullback and team captain for the Cougars.

POLYNESIAN PIPELINE

The Polynesian Islands have become a hotbed for recruiting in recent years, but BYU has been one of the pioneers in bringing these players from Tonga, Samoa, the Hawaiian Islands and all of Polynesia to the forefront of college football since the early 1950s. About 40 members of the current roster are of Polynesian descent.

Kalani Sitake was named BYU's 14th head coach on Dec. 19, 2015, becoming the first Tongan head football coach in the NCAA. His staff includes Polynesians Fesi Sitake Harvey Unga, Justin Ena, Jack Damuni, Al Pupunu and Vince Feula.

FORMER PLAYERS ON STAFF

There are 17 former BYU football players on the football and athletic administration staff. Members of the staff were part of Cougar teams that won the 1980 "Miracle Bowl," the 1984 National Championship, 1996 Cotton Bowl along with many other accolades.

Tom Holmoe	DB DB	1978-82	Athletic Director
Kalani Sitake	RB/FB	1994, 97-00	Head Football Coach
Chad Lewis	TE	1993-96	Associate AD/Development
Lee Johnson	Р	1980-84	Assistant Development Director
Robbie Bosco	QB	1981-85	Varsity Club/Development
Fui Vakapuna	RB	2002-03, 06-08	Assistant to the AD
Aaron Roderick	WR	1996-98	Pass Game Coordinator/Quarterbacks
Jernaro Gilford	DB	1999-03	Cornerbacks
Justin Ena	LB	1997-01	Linebackers
Kelly Poppinga	LB	2006-07	Special Teams Coordinator/DE
Harvey Unga	RB	2006-09	Running backs
Jack Damuni	DB	1993-94	Director of Football Relations
Vince Feula	DL	2004-05	Director of Recruiting
Jan Jorgensen	DL	2005-2009	Football Analyst
Gavin Fowler	DB	2011, 14-18	Football Analyst
Coleby Clawson	LB	2008-09	Director of FB Athletic Performance
Terrance Motley	OL	2011	Director of FB Rehabilitation



LAVELL EDWARDS STADIUM

LaVell Edwards Stadium with its 63,470-seat capacity is home to BYU football. Originally Cougar Stadium, it was built in 1964 and seated 30,000. It was expanded in 1982 to seat 65,000 permanent seats before official capacity became 63,470 after various refurbishments. It was renamed LaVell Edwards Stadium in 2000 at Coach Edwards' final home game of his career. *Stadium record: 260-84 (.756) 2023: 4-0*

FAMILY AFFAIR

FATHERS AND SONS **BROTHERS IN ARMS** BYU has a family legacy unique to many BYU also has four sets of brothers on other institutions. This year's squad the current roster features 12 players with fathers who also played football at BYU. Moa Aisea and Sione Ryan and Landon Rehkow Raider Damuni, S Jack Damuni Rex Isaac and Preston S (1993-94) Austin and Dalton Riggs Cade Fennegen, QB Garth Fennegan DB (1990-93) Brayden Keim, OL Mike Keim MARRIED PLAYERS There are 31 members of the team OL (1987-90) that are married and 10 have children. Marcus McKenzie, CB Brian McKenzie RB (1996-97) Brent Nyberg AVERAGE AGE Hobbs Nybera, WR WR (1989-90) The average age of BYU's player is Connor Pay, OL Garry Pay, 21.7 years old entering the 2023 OL (1986, 89-92) season. BYU's youngest player was 17 Bentley Redden, TE Matt Redden during fall camp and turned 18 just be-DE (1989-92095) fore the season started while its oldest Isaac, Preston Rex, Byron Rex will turn 27 during the season. TE (1986, 89-92) Rodney Rice Quenton Rice, DB DB (1986-88) Chase Roberts, WR **Kyle Roberts** DB (1987, 90-93)

Peter Tuipulotu RB (1987-91)

HONORING SIONE VEIKOSO

BYU offensive lineman Sione Veikoso passed away Dec. 30, 2022 in a tragic construction accident in his hometown of Kailua., Hawai'i. Sione, a 6-foot-7, 305-pound offensive lineman, played in one game in 2022 as a redshirt freshman after transferring from Arizona State. He played in one game for the Sun Devils during a redshirt 2021 season. Sione, 22 years old, prepped at Kailua High School in Hawai'i, and later served a full-time mission for The Church of Jesus Christ of Latter-day Saints in Manaus, Brazil, from 2018-20. The team honors him for the 2023 season with a special "72" helmet sticker, a flag carried by a member of the team each game and with a "72" jersey graphic on the lower wall of the stands in the southeast corner of LaVell Edwards Stadium by the BYU tunnel to the locker room. The team will also keep his locker open, with his name and equipment in it for the 2023 season.

Petey Tuipulotu, S

FAITH, FOOTBALL, MISSIONS - 4

THE CHURCH OF JESUS CHRIST OF LATTER-DAY SAINTS

The Church of Jesus Christ of Latter-day Saints is a worldwide faith of over 17 million members centered on the belief that everyone on earth is a son or daughter of a loving God and that His Son, Jesus Christ, saved the world from sin and death. Jesus Christ invites all of God's children to come unto, follow, and become more like Him. The Church has over 30,000 congregations in more than 160 countries and territories.

BYU'S HISTORY

The establishment of the Brigham Young Academy in 1875 offered an academically stimulating and gospel-oriented education to 29 students. The one-acre school grounds presided over by Karl G. Maeser have since developed into nearly 600 acres and more than 300 buildings. Today, BYU provides an outstanding education in an atmosphere consistent with the standards and principles of its sponsor, The Church of Jesus Christ of Latter-day Saints. The University is widely recognized for its deep commitments to inspired religious values and rigorous intellectual learning.

MISSIONS

Missionary service has been a staple within the BYU football program since its inception. Nearly half of all current BYU football players have served full-time, voluntary missions for The Church of Jesus Christ of Latter-day Saints. That is routinely the case. While those within the Church understand the details of what a mission entails, they can be foreign to those not of the faith.

The Church's missionary program is one of its most recognized characteristics. Latter-day Saint missionaries can be seen on the streets of hundreds of major cities in the world as well as in thousands of smaller communities. Missions last 18 months to two years. They are voluntary and self-funded. BYU student-athletes who chose to serve missionary service after they graduate high school and defer their enrollment to BYU. Others take a break from studying and competing at BYU and perform their missionary service partway through their time as a student-athlete. Missionaries receive their assignment from Church headquarters and are sent to countries all throughout the world where governments allow the Church to operate. Missionaries do not request their area of assignment and do not know beforehand whether they will be required to learn a language. Due in part to the many international missionary service experiences among BYU students, more than 60 percent of the BYU student body speaks a second language.

- 65 players on the current roster served missions
- They served in 29 different countries
- They speak 16 different languages
- 54 players speak a language other than English

We request that those referring to missions use terms such as "serving a mission," "full-time mission," "two-year mission," "missionary service," "Latter-day Saint mission," and "a mission for The Church of Jesus Christ of Latter-day Saints." We request that those referring to missions do not refer to missions as "mission trips," "Mormon missions" or "LDS missions." More information about using the full name of The Church of Jesus Christ of Latter-day Saints in the Church's style guide.

HONOR CODE

The Honor Code helps maintain this learning environment. Initiated by students in 1949, the Honor Code helps accomplish the mission to build disciples of Jesus Christ. As faculty, administration, staff, and students voluntarily commit to conduct their lives in accordance with the principles of the gospel of Jesus Christ, they strive to maintain the highest standards in their personal conduct regarding honor, integrity, morality, and consideration of others.



Wide receiver Koa Eldredge served in Milwaukee, Wisconsin, but served in a Hmong community learning the language and culture.



Running back Enoch Nawahine spent his service in Zambia (Africa) and learned to speak Chichewa.



Linebacker Ace Kaufusi served in San Jose, California, speaking English.



Linebacker Max Tooley went to the London, England mission but served among the Chinese, learning the language.

Sione Po'uha

Steve Clark

Pittsburgh, Pennsylvania

Lima, Peru - Spanish

Players on the 2023 team who have served missions

Chaz Ah You	Rancho Cucamonga, California
Talan Alfrey	Uruguay - Spanish
Tyler Batty	Madrid, Spain - Spanish
Jacob Boren	Pittsburgh, Pennsylvania
Ty Burke	Neuquen, Argentina - Spanish
Ben Bywater	Guatamala City - Spanish
John Henry Daley	Brasilia, Brazil - Portuguese
Raider Damuni	Oakland, California - Tongan
Sam Dawe Sing	apore and Malaysia - Malay and Chinese
Wyatt Dawe	Birmingham, Alabama
Devin Downing	Eugene, Oregon
Matthias Dunn	Cordoba, Argentina - Spanish
Koa Eldridge	Milwaukee, Wisconsin - Hmong
Ethan Erickson	Tokyo, Japan - Japanese
Mason Fakahua	Auckland New Zealand - Tongan
Cade Fennegan	Rosario, Argentina - Spanish
Will Ferrin	Vancouver, Canada
Lucky Finau	Birmingham, Alabama
Isaiah Glasker	Montevideo, Uruguay - Spanish
Talmage Gunther	Harare, Zimbabwe - Shona and Ndebele
Jake Griffin	Durban, South Africa
Cole Hagen	Washington, DC - Spanish
Ammon Hannemani	
Caden Haws	St. George, Utah
Nukuluve Helu	Fresno, California - Tongan
Weston Jones	San Diego, California - Spanish
Ace Kaufusi	San Jose, California
Brayden Keim	Scotland and Ireland
Kasen Krebs	Boston, Massachusetts - Portuguese
David Latu	San Jose, California
Tyler Little	Conception, Chile - Spanish
Logan Lutui	Auckland, New Zealand - Tongan
Atunaisa Mahe	Nuku'alofa, Tonga - Tongan
Sonny Makasini	Nuku'alofa, Tonga - Tongan
Marcus McKenzie	Little Rock, Arkansas
Bruce Mitchell	Seattle, Washington
Sione Moa	Kingston, Jamaica - Patwa
Simi Moala	Nuku'alofa, Tonga - Tongan
Kade Moore	Phnom Penh, Cambodia - Cambodian
Enoch Nawahine	Lusaka, Zambia - Chichewa
Connor Pay	Washington, DC
Ray Paulo	Atlanta, Georgia
Morgan Pyper	Milan, Italy - Italian
Bentley Redden	Tokyo, Japan - Japanese
Landon Rehkow	Las Vegas, Nevada
Ryan Rehkow	London, England
Isaac Rex	Samoa - Samoan
Preston Rex	Osorno, Chile - Spanish
Austin Riggs	Zimbabwe - Ndeble, Xhosa and Shona
Dalton Riggs	Nuku'alofa, Tonga - Tongan
Chase Roberts	Calgary, Canada - Tagalog
Hinckley Ropati	Quezon City, Phillippines - Tagalog
Bodie Schoonover	Cape Town, South Africa
Nuuletau Sellesin	Houston, Texas - Spanish
Ethan Slade	Santiago, Chile - Spanish
Justen Smith	Buenos Aires, Argentina - Spanish
Mata'ava Ta'ase	Tokyo, Japan - Japanese
Malae Tanuvasa	Reno, Nevada
Max Tooley	London, England - Cantonese
Petey Tuipulotu	San José, Costa Rica - Spanish
Tanner Wall	Maceio, Brazil - Portuguese
Crew Wakely	Dallas, Texas
Ben Ward	Cordoba, Argentina - Spanish
	s who have served missions
	Oakland, California
Kalani Sitake	
Jay Hill Aaron Podorick	Puerto Rico - Spanish Bogata Colombia Spanish
Aaron Roderick Fesi Sitake	Bogata, Colombia - Spanish Bivorsida, California
Fesi Sitake Kelly Popinga	Riverside, California Ecuador - Spanish
Sione Poluha	Ecuauor - Spanish Pittshurah Pennsylvania



THE BIG 12 CONFERENCE/POLLS - 5

	BIG 12 STANDINGS											
TEAM	BIG 12	PCT.	HOME	AWAY	NEUTRAL	STREAK	OVERALL	PCT.	HOME	AWAY	NEUTRAL	STREAK
Texas	6-1	.857	3-0	3-0	0-1	W4	9-1	.900	5-0	4-0	0-1	W4
Oklahoma State	5-2	.714	4-0	1-2	0-0	L1	7-3	.700	5-1	2-2	0-0	L1
Oklahoma	5-2	.714	3-0	1-2	1-0	W1	8-2	.800	5-0	2-2	1-0	W1
Kansas State	5-2	.714	4-0	1-2	0-0	W1	7-3	.700	6-0	1-3	0-0	W1
lowa State	5-2	.714	2-1	3-1	0-0	W1	6-4	.600	3-2	3-2	0-0	W1
West Virginia	4-3	.571	2-1	2-2	0-0	L1	6-4	.600	4-1	2-3	0-0	L1
Texas Tech	4-3	.571	2-1	2-2	0-0	W2	5-5	.500	3-2	2-3	0-0	W2
Kansas	4-3	.571	3-1	1-2	0-0	L1	7-3	.700	5-1	2-2	0-0	L1
BYU	2-5	.286	2-1	0-4	0-0	L3	5-5	.500	4-1	1-4	0-0	L3
TCU	2-5	.286	1-2	1-3	0-0	L3	4-6	.400	3-3	1-3	0-0	L3
Houston	2-5	.286	1-3	1-2	0-0	L1	4-6	.400	3-3	1-3	0-0	L1
Baylor	2-5	.286	0-4	2-1	0-0	L3	3-7	.300	1-6	2-1	0-0	L3
UCF	2-5	.286	1-2	1-3	0-0	W2	5-5	.500	3-2	2-3	0-0	W2
Cincinnati	1-6	.143	0-4	1-2	0-0	W1	3-7	.300	1-5	2-2	0-0	W1

FIRST YEAR IN THE BIG 12 CONFERENCE

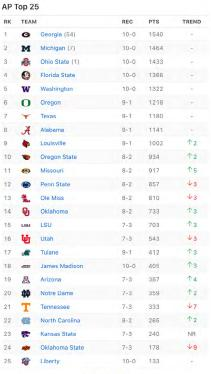
BYU embarks on its inaugural season as a member of the Big 12 Conference after 12 years as an independent program. The Cougars finished the Independence Era with a record of 99-56. The 99 wins tied for No. 18 in college football over those 11 seasons. The Cougars enter the league, along with newcomers Cincinnati, Houston and UCF, looking to make an immediate competitive impact. BYU has faced every member of the current Big 12 makeup, with an all-time record of 24-23 against members of the conference (entering 2023).

BIG 12 BIOGRAPHY

The Big 12 enters its 28th year as one of the nation's premier athletic conferences under the direction of Commissioner Brett Yormark. In his brief time at the helm, Yormark has elevated the Conference to new heights, placing an emphasis on marketing, brand building and storytelling that has resonated across the college athletics landscape. The Big 12 is comprised of 14 institutions after welcoming BYU, UCF, Cincinnati and Houston on July 1, 2023. TCU and West Virginia were the first new additions since inception when they joined the league on July 1, 2012. Baylor, Iowa State, Kansas, Kansas State, Oklahoma, Oklahoma State, Texas and Texas Tech are legacy members. In 2024, the Big 12 will add Utah, Colorado, Arizona and Arizona State as Texas and Oklahoma will depart for the SEC, giving the Big 12 a total of 16 member institutions for the 2024 season.

The 2022-23 academic year saw the Conference reach new frontiers with TCU becoming the first league school to reach the College Football Playoff National Championship game. Texas captured the NCAA Women's Volleyball title as well as the Women's Outdoor Track & Field national championship. Oklahoma earned its second straight NCAA Women's Gymnastics trophy and was crowned Women's College World Series champions for the third consecutive season. NCAA Championship runner-up finishes were notched by Oklahoma State Men's Cross Country, Texas Women's Swimming & Diving and UT Women's Indoor Track & Field. NCAA individual titles were collected by 23 student-athletes. The Big 12 tied its own record as the only league to place 70 percent of men's basketball teams in the NCAA Championship and 80 percent of football squads in bowl games in the same academic year, also accomplishing the feat in 2017-18.

BIG 12 COMPOSITE SCHEDULE														
	9/02	9/09	9/16	9/23	9/30	10/07	10/14	10/21	10/28	11/04	11/11	11/18	11/25	12/02
<u>B</u>	*	벙	1	\mathbf{Y}	U.F	T	BYE	<u> </u>	si a	Ч	3	TCU	*	
	S.			\$	Č	BYE	TCU	T	\mathbf{Y}	*	STATE	Ø	<u>es</u> r	
UPF	(Thurs)	ø	V	ß	Ð	\$	BYE	Ø	*	Ë	1957	M	Ч	DR
Ë	<u>EKU</u>	P#	M	ð	(Fr)	BYE		Ð	<u>es</u>	U.	ų	≽	\$	PEPPER
Ч	*	R	TCU	S _H	Ť	BYE	(Thuri)	\mathbf{Y}	્રિટ	剧	Ë		B	
STATE	**	Ø	5		ð	TCU	Ë	BYE	馰	4	٢	\succ	ß	BIG 12
\$	(Thurs)	I	EVAD		≻	UPF		BYE	Q	STATE OF	Ŧ	٨Ċ	<u> </u>	
5	Repu	T	®	U.F	BYE	(FT)	Ŧ	TCU	Ч	\mathbf{Y}	Ð	4	STAR	FOOTBALL
Ð	*	۶	Tulsa	<u>Ĉ</u>	S.	(Dallas)	BYE	B	4	<u>eş</u> ı	*	8	TCU	
<u>es</u>	6	¥		1	BYE	1 10 10 10 10 10 10 10 10 10 10 10 10 10	\$	≽	Ĉ	Ð	U.	H		HAMF
TCU	P	•N	Ч	*	*	5 100		2	BYE	TT (Thurs)	\mathbf{Y}	剧	3 C	CHAMPIONSHIP
*	R	Ø	*	Ð	\$	Qu (Dalias)	BYE	Ч		€.	TCU	1	T (P1)	SHIP
Ŧ	*	0	\$	≽	ч	Ð	٨		BYE	TCU (Thurs)	4	E.	ero ero	
*	٢	b	Patt	T	TCU	BYE	(Thurs)	<u>eş</u> t	U.F		Q	Ĉ	馰	



Complete Rankings

Others receiving votes: Iowa 111, Kansas 83, Toledo 51, Fresno State 13, USC 5, SMU 4, UNLV 4, NC State 2, Texas A&M 1, Miami (OH) 1 Dropped from rankings: Kansas 19

AFCA Coaches Poll

RK	TEAN	4	REC	PTS	TREND
1	G	Georgia (58)	10-0	1591	-
2	м	Michigan (3)	10-0	1479	-
3	Pille	Ohio State (3)	10-0	1467	
4	0	Florida State	10-0	1428	-
5	w	Washington	10-0	1358	4
6	0	Oregon	9-1	1256	-
7	¥	Texas	9-1	1207	-
в	A	Alabama	9-1	1197	-
9		Louisville	9-1	1042	↑ 2
10		Oregon State	8-2	945	^3
11		Missouri	8-2	937	↑4
12	0	Penn State	8-2	890	43
13	Ð	Oklahoma	8-2	817	^3
14	Ch	Ole Miss	8-2	815	↓4
15	LSU	LSU	7-3	667	↑4
16	ΨJ	Utah	7-3	531	↓2
17	-	Tulane	9-1	434	↑3
18	种	Notre Dame	7-3	424	↑4
19	Т	Tennessee	7-3	401	↓7
20	63	North Carolina	8-2	387	13
21	dimit	James Madison	10-0	343	-
22	A	Arizona	7-3	295	↑ 2
23	-	Iowa	8-2	252	NR
24		Kansas State	7-3	216	NR
25	181	Oklahoma State	7-3	145	48

Complete Rankings

Others receiving votes: Kansas 90, Liberty 79, SMU 27, UNLV 24, Toledo 16, NC State 16, USC 7, Fresno State 6, Troy 5, Air Force 5, Memphis 1 Dropped from rankings: Kansas 18, Fresno State 25





OKLAHOMA Sooners

GENERAL INFO

University Established: 1890 Enrollment: 31,655 Home: Gaylord Family Oklahoma Memorial Stadium (86,112) | Norman, Okla. 2022 Season: 6-7 (3-6) – Oklahoma opened the season with three dominant wins including a 49-14 victory at Nebraska. The Sooners then lost three-straight and stumbled in a 35-32 Cheez-It Bowl thriller versus No. 13 Florida State. Conference Championships: 50 National Championships: 7 Bowl Game Appearances: 56 All-Time Record: 934-338-53 (.725) Weeks in AP Poll: 882 Consensus All-Americans: 82 Heisman Winners: 7

COACHING STAFF

Head Coach: Brent Venables

- Second season at Oklahoma (2022-)
- Clemson defensive coordinator (2012-21)
- Oklahoma defensive coordinator (2004-11)
- Oklahoma co-defensive coordinator (1999-2003)
- Kansas State linebackers coach (1996-98)
- Played linebacker at Kansas State (1991-92) Offensive Coordinator/Quarterbacks: Jeff Lebby Defensive Coordinator: Ted Roof Associate Head Coach/Co-Defensive Coordinator: Todd Bates Offensive Line: Bill Bedenbaugh Defensive Ends: Miguel Chavis Tight Ends: Joe Jon Finley Safeties: Brandon Hall Running Backs: DeMarco Murray Co-Defensive Coordinator/Cornerbacks/Nickels: Jay Valai

BYU-Oklahoma Series

- 2023 marks the third all-time meeting.
- Series Record: 2-0 (BYU leads)
- Last Meeting: No. 20 BYU 14, No. 3 Oklahoma 13 (Sept. 5, 2009, Arlington, Texas)

• First Meeting: No. 22 BYU 31, Oklahoma 6 (Dec. 29, 1994, Tucson, Arizona) - Copper Bowl

MORE ON LAST TIME. The 2009 upset of the Sooners on paper was one of the more improbable games, with Oklahoma having 16 NFL Draft picks playing on both sides of the ball (7 offense, 9 defense), including the Heisman Winner and the No. 1 overall pick in 2010, QB Sam Bradford and No. 3 overall pick DT Gerald McCoy on the defensive side. Bradford was injured near the end of the first half but only had 94 passing yards heading into the locker room. His replacement, Landry Jones was taken in the 4th round in 2013. BYU had one NFL Draft pick in the game, TE Dennis Pitta (4th round, 2010). Another first-round pick for the Sooners, TE Jermaine Gresham didn't play due to an injury while the Cougars were without star RB Harvey Unga in the game. Current Oklahoma head coach Brent Venables was also the Sooners defensive coordinator and assistant head coach in 2009.

Did you know?

Oklahoma head coach Brent Venables has coached against BYU twice before, losing

Saturday, Nov. 18 | ESPN LaVell Edwards Stadium (63,470) | Provo, UT

Statistic		Conference	Value
	Rank		
3rd Down Conversion Pct (130 ranked)	94		0.364
3rd Down Conversion Pct Defense (130 ranked)	31		0.346
4th Down Conversion Pct (130 ranked)	5		0.750
4th Down Conversion Pct Defense (129 ranked)	101		0.591
Blocked Kicks (46 ranked)	46	8	1
Blocked Kicks Allowed (130 ranked)	99	11	2
Blocked Punts (14 ranked)	14	2	1
Blocked Punts Allowed (129 ranked)	82	7	1
Completion Percentage (130 ranked)	53	8	0.629
Defensive TDs (46 ranked)	46	5	1
Fewest Penalties (130 ranked)	22	3	44
Fewest Penalties Per Game (130 ranked)	22	-	4.89
Fewest Penalty Yards (130 ranked)	27		389
Fewest Penalty Yards Per Game (130 ranked)	27	-	43.22
First Downs Defense (129 ranked)	42	-	165
First Downs Offense (130 ranked)	121	-	146
Fumbles Lost (130 ranked)	2		140
Fumbles Recovered (126 ranked)	126		1
Kickoff Return Defense (130 ranked)	71		20.11
	2		32.00
Kickoff Returns (130 ranked)	69		38.96
Net Punting (130 ranked)			
Passes Had Intercepted (130 ranked)	53		7
Passes Intercepted (130 ranked)		_	13
Passing Offense (130 ranked)	75		219.7
Passing Yards Allowed (130 ranked)	49	-	212.6
Passing Yards per Completion (130 ranked)	78		11.56
Punt Return Defense (130 ranked)	56	-	6.83
Punt Returns (130 ranked)	84	-	6.83
Red Zone Defense (130 ranked)	49		0.808
Red Zone Offense (130 ranked)	19		0.920
Rushing Defense (130 ranked)	29		117.7
Rushing Offense (130 ranked)	106		117.6
Sacks Allowed (130 ranked)	6		0.89
Scoring Defense (130 ranked)	31	4	20.7
Scoring Offense (130 ranked)	88	12	23.6
Tackles for Loss Allowed (128 ranked)	44	. 8	5.00
Team Passing Efficiency (130 ranked)	64	. 7	134.55
Team Passing Efficiency Defense (130 ranked)	14	1	112.23
Team Sacks (129 ranked)	112	13	1.56
Team Tackles for Loss (130 ranked)	93	11	5.1
Time of Possession (130 ranked)	55	7	30:26
Total Defense (130 ranked)	28	1	330.2
Total Offense (130 ranked)	102	13	337.2
Turnover Margin (130 ranked)	19		0.67
Turnovers Gained (130 ranked)	42	-	14
Turnovers Lost (130 ranked)	14	-	8
Winning Percentage (128 ranked)	52	7	0.556

IOWA STATE 2023 SCHEDULE

Date	Opponent	Result/Location
Sept. 2	vs. Northern Iowa	Ames, Iowa
Sept. 9	vs. Iowa	Ames, Iowa
Sept. 16	at Ohio	Athens, Ohio
Sept. 23	vs. Oklahoma State	Ames, Iowa
Sept. 30	at Oklahoma	Norman, Okla.
Oct. 7	vs. TCU	Ames, Iowa
Oct. 14	at Cincinnati	Cincinnati, Ohio
Oct. 28	at Baylor	Waco, Texas
Nov. 4	vs. Kansas	Ames, Iowa
Nov. 11	at BYU	Provo, Utah
Nov. 18	vs. Texas	Ames, Iowa
Nov. 25	at Kansas State	Manhattan, Ks.

ROSTER/PRONUNCIATION - 7

Po: WR CB

QB S QB DE WR QB

S QB WR QB LB

CB CB CB CB RB TE LB

WR P/K S RB S CB

WR LB RB CB WR LB

CB S LB CB TE WR CB

K S P/K LB TE S LB

TE

NH	MERICAL ROSTER
No.	
0 0 1	Robinson, Jakob Harper, Micah
1	Hill, Keanu
2 2 3 4 4 5 7 7	Bywater, Ben Roberts, Chase Ah You, Chaz
3	Robbins, Aidan
4 4	Christensen, Caleb Davis, Miles
5 5	Heckard, Eddie
7 7	Heckard, Eddie Lassiter, Darius Garrett, Kamden Ropati, Hinckley Slovis, Kedon
10 10	Garrett, Kamden Ropati, Hinckley Slovis, Kedon Vongphachanh, AJ Fennegan, Cade Taggart, Harrison Moore, Malik Retzlaff, Jake Bagnah, Isaiah Phillips, Jojo
11 11	Fennegan, Cade Taggart, Harrison
12	Moore, Malik Betzlaff, Jake
12 12 13 13	Bagnah, Isaiah
15 15	Phillips, Jojo Billoups, Nick Ebunoba, Chika
16 16	Glasker, Isaiah
17	Marion, Keelan
18 18	Kaufusi, Ace
19 19	Billoups, Nick Ebunoha, Chika Glasker, Isaiah Hagen, Cole Marion, Keelan Burton, Ryder Kaufusi, Ace Bamba, Mory Bowers, Jackson Boren, Jacob Smith, Deion Flowers, Dvlan
20 20	Smith, Deion
21 21 22	Flowers, Dylan Nawahine, Enoch Fakahua, Mason
22	Fakahua, Mason Hannemann, Ammon
23 24	Hannemann, Ammon Nyberg, Hobbs Rehkow, Ryan Alfrey, Talan Slade, Ethan Martin L
25 26	Alfrey, Talan Slade, Ethan
27 27	Martin, LJ Bex Preston
28 29	Martin, LJ Martin, LJ Rex, Preston Wall, Tanner Dunlap, Jayden Hill, Jake Hall, Miles
29 30	Hill, Jake
30 30	Helu, Nukuluve
31 31	Helu, Nukuluve Rice, Quenton Doe, Kevin Tooley, Max
32 32	McKenzie, Marcus
32 33 34	McKenzie, Marcus Burke, Ty Damuni, Raider Kaufusi, Maika
35	AIICH, ZIUH
35 36	Redden, Bentley Gunther, Talmage
30	Kapisi, Jordan
37 38	Tanuvasa, Malae Wakley, Crew
39 41	Rehkow, Landon Moa, Sione
42 42	Paulo, Ray Tuipulotu, Petey
43 44	Danielson, Naseri Ferrin, Will Daley, John Henry Riggs, Dalton Schopwor Bodio
46 47	Daley, John Henry Riggs, Dalton
48 49	Coleman Nason
49 50	Finau, Lucky Krebs, Kason Makasini, Sonny
51	Makasini, Sonny Ward, Ben
52 53 54	Jackson, Fisher Esera, Siale
54 55	Maile, Paul Paulo, Joseph
56 56	Ward, Ben Jackson, Fisher Esera, Siale Maile, Paul Paulo, Joseph Eichorn, Jake Sellesin, Nuuletau Maa Aisea
58 59	Moa, Aisea Lutui, Logan Little, Tyler
60 61	Little, Tyler Lapuaho, Weylin
62 64	Mahe, Atunaisa Keim, Brayden
65	Fitzgeraid, Ian
68 69	Moala, Simi
70 73 74	Pay, Connor Jones, Weston
75	Dawe, Sam
76 77 78	Jones, Weston Ostler, Trevin Dawe, Sam Etienne, Caleb Griffin, Jake
79	Suamataia, Kingsley Chidester, Kaden Eldredge, Koa Kingston, Parker Rex, Isaac Bings Austin
80 82 83	Eldredge, Koa Kingston, Parker
84	Rex, Isaac Riggs, Austin
85 86	Olsen, Anthony Henry, Dom
87 88	Erickson, Ethan Downing, Devin
89 90	Moore, Kade Latu, David
91 92	Rex, Isaac Riggs, Austin Olsen, Anthony Henry, Dom Erickson, Ethan Downing, Devin Moore, Kade Latu, David Cravens, Jackson Batty, Tyler Mannelson, Blake
93 94	Mangelson, Blake Nelson, John Haws, Caden
95 96	Haws, Caden Mitchell, Bruce
97 98	Dunn, Matthias Dawe, Wyatt Singh, Joshua
99 99 99	Singh, Joshua Ta'ase, Mata'ava
55	.a doo, mata dva

os.	# 3	Ah You, Chaz	POS. LB	НТ. 6-2	WT. 220	YR. R-Sr.	HOMETOWN/LAST SCHOOL Saratoga Springs, UT/Westlake HS
}	25	Alfrey, Talan	S CB	6-2	205	R-So.	Auburn, WA / Auburn Mountainview HS
	35 13	Allen, Zion Bagnah, Isaiah	DE	6-1 6-4	160 235	R-Fr. R-Jr.	Stockton, CA / Manteca HS Lethbridge, Can. / Boise State
{	19 92	Bamba, Mory Batty, Tylor	CB DE	6-3 6-5	185 270	R-Jr. Jr.	Menomonee Falls, WI / Tyler JC Payson, UT / Payson HS
{	15	Batty, Tyler Billoups, Nick	QB	6-1	200	R-So.	San Clemente, CA / San Clemente HS
	20 19	Boren, Jacob Bowers, Jackson	CB TE	5-9 6-5	175 245	Sr. Fr.	Salt Lake City, UT / Highland HS Mesa, AZ / Mountainview HS
	32	Burke, Ty	S	6-1	180	Fr.	Syracuse LIT / Syracuse HS
	18 2	Burton, Ryder Bywater, Ben	QB LB	6-2 6-3	205 235	Fr. R-Jr.	Springville, UT / Springville HS Salt Lake City, UT / Olympus HS Richfield, UT / Richfield HS
{	2 79 4	Chidester, Kaden	OL CB	6-8	300	Fr.	Richfield, UT / Richfield HS
	49	Christensen, Caleb Coleman, Nason	TE	5-10 6-2 6-2	183 225	Jr. Fr.	Smithfield, UT / Sky View HS Chandler, AZ / Chandler HS
	91 46	Cravens, Jackson Daley, John Henry	DT DE	6-2 6-5	305 230	R-Sr. Fr.	Provo, UT / Boise State Alpine, UT / Lone Peak HS
	33	Damuni, Raider	S	6-1	210	Fr.	Provo, UT / Timpview HS
	43 4	Danielson, Naseri Davis, Miles	LB RB	6-0 6-0	205 215	Fr. R-So.	Stockton, CA / St. Mary's HS Las Vegas, NV / Las Vegas HS
	75	Dawe, Sam Dawe, Wyatt	0L	6-3	305	R-Fr.	Spanish Fork, UT /Spanish Fork HS
{	98 31	Dawe, wyatt Doe, Kevin	DT WR	6-0 6-3	295 190	So. Fr.	Pleasant Grove, UT / Southern Utah Salt Lake City, UT / East HS
	88 29	Downing, Devin	WR CB	6-1 6-0	190 173	Fr. Jr.	American Fork, UT / American Fork HS Carson, CA / Cerritos College
	97	Dunlap, Jayden Dunn, Matthias	K	6-0	200	Fr.	Heber City, UT/ Wasatch HS
{	15 56	Ebunoha, Chika Eichorn, Jake	S OL	6-0 6-5	185 295	R-Fr. R-So.	Tucson, AZ / Marana HS Beaver, UT / Weber State
	80	Eldredge, Koa	WR	5-11	195	Fr.	Honolulu, HI / Punahou HS
	0 87	Epps, Kody Erickson, Ethan	WR TE	5-11 6-5	187 235	R-So. R-So.	Los Angeles, CA / Mater Dei HS Laie, HI / Kahuku HS
	54	Esera, Siale	LB	6-3	245	Fr.	Provo, UT / Timpview HS
	76 22	Etienne, Caleb Fakahua, Mason	OL TE	6-8 6-2	330 240	R-Jr. Jr.	New Orleans, LA / Oklahoma State Cedar City, UT / Cedar City HS
	68	Falaniko, Peter	OL QB	6-3	315	R-Fr.	St. George, UT / Pine View HS Dallas, TX / Woodrow Wilson HS
	$\frac{11}{44}$	Fennegan, Cade Ferrin, Will	K	6-2 6-3	190 175	R-So. R-So.	Kaysville, UT / Boise State
{	49 65	Finau, Lucky Fitzgerald, lan	LB OL	5-11 6-6	225 305	Fr. R-Sr.	Sandy, UT / Alta HS Hawthorn Woods, IL / Missouri State
(21	Flowers, Dylan	CB	5-11	180	R-So.	Playa Del Ray, CA / Southern Utah Las Vegas, NV / Weber State
	7 16	Garrett, Kamden Glasker, Isaiah	CB LB	5-11 6-5	185 220	Sr. R-Fr.	Las Vegas, NV / Weber State South Jordan, UT/Bingham HS
	77	Griffin, Jake	OL	6-5	285	Fr.	Mesa, AZ / Red Mountain HS
	36 16	Gunther, Talmage Hagen, Cole	WR QB	5-11 6-1	190 185	R-Jr. Fr.	Highland, UT / Lone Peak HS Draper, UT / Corner Canyon HS
{	30	Hall, Miles	LB	6-1	205	Fr.	St. George, UT / Skyline HS
	22 1	Hannemann, Ammon Harper, Micah	LB S	6-2 5-10	218 192	R-Jr. R-So.	Highland, UT / Lone Peak HS Chandler, AZ / Basha HS
	95 5	Haws, Caden	DT CB	6-2 5-10	310 190	R-Jr. R-Sr.	Little Bock AB / Pulaski Academy
{	30	Heckard, Eddie Helu, Nukuluve	RB	6-1	215	Fr.	Las Vegas, NV / Weber State Tooele, UT / Tooele HS
	86 29	Henry, Dom Hill, Jake	WR WR	5-11 6-2	175 190	R-Fr. Fr.	St. Augustine, FL / Nease HS St. George, UT / Snow Canvon HS
	1	Hill, Keanu	WR	6-4	215	R-Jr.	St. George, UT / Snow Canyon HS Euless, TX / Trinity HS
	53 36	Jackson, Fisher Johnson, Evan	LB CB	6-5 6-0	230 175	Jr. R-Fr.	South Jordan, UT / Herriman HS Monterey, CA / Stevenson HS
	73	Jones, Weston	0L	6-5	285	Fr.	Romeo, MI / Romeo HS
{	37 18	Kapisi, Jordan Kaufusi, Ace	K LB	6-0 6-4	190 218	Fr. Fr.	Honolulu, HI / Punahou HS Kahuku, HI / Kahuku HS
	34 64	Kaufusi, Maika Keim, Brayden	LB OL	6-3 6-9	215 310	Fr. R-Jr.	Cottonwood Heights, UT / Alta HS Sandy, UT / Alta HS
	82	Kingston, Parker	WR	5-11	180	R-Fr.	Layton, UT / Roy HS
(50 61	Krebs, Kason Lapuaho, Weylin	LB OL	6-0 6-4	210 305	R-Fr. So.	Sunset Beach, HI / Southern Utah South Jordan, UT / Utah State
	5	Lassiter, Darius	WR	6-3	210	R-Sr.	Chandler, AZ / Eastern Michigan
	90 60	Latu, David Little, Tyler	DT OL	6-4 6-6	300 295	So. R-So.	Bountiful, UT / Snow College Gridley, CA / Gridley HS / Butte College
	59	Lutui, Logan	DE	6-2	250	R-Jr.	Gridley, CA / Gridley HS / Butte College West Valley City, UT / Weber State/Hunte West Jordan, UT / West Jordan HS
	62 54	Mahe, Atunaisa Maile, Paul	DT OL	6-1 6-2	315 300	R-Sr. R-Sr.	Salt Lake City, UT / Utah
	51 93	Makasini, Sonny Mangalaan, Blaka	OL DE	6-2 6-3 6-5	320 260	R-Fr.	Provo, UT /Timpview HS
	17	Mangelson, Blake Marion, Keelan	WR	6-0	200	Jr. R-So.	Nephi, UT / Juab HS Atlanta, GA / Uconn
	27 32	Martin, LJ McKenzie, Marcus	RB CB	6-2 5-11	205 172	Fr. Fr.	El Paso, TX / Canutillo HS St. George, UT / Pine View HS
	96	Mitchell, Bruce	DT	6-4	300	So.	Kamas, UT/South Summit HS
	58 41	Moa, Aisea Moa, Sione	DE LB	6-2 6-1	245 230	R-Fr. R-So.	North Ogden, UT/Weber HS North Ogden, UT/Weber HS
	69	Moala, Simi	OL	6-7	310	R-Sr.	Inglewood, CA / Utah
	89 12	Moore, Kade Moore, Malik	WR S	5-11 6-0	185 195	R-So. R-Sr.	Lehi, UT / Lehi HS San Diego, CA / Point Loma HS
	21 94	Nawahine, Enoch	RB DT	5-11 6-4	210 280	R-So. Jr.	Kahuku, HI / Utah State Salem, UT / Salem Hills HS
	23	Nelson, John Nyberg, Hobbs	WR	5-10	195	Jr.	Dixie, UT / Dixie HS
	85 74	Olsen, Anthony Ostler, Trevin	TE OL	6-4 6-4	235 310	R-Fr. R-Fr.	Salt Lake City, UT / Olympus HS Bountiful, UT / Bountiful HS
	55	Paulo, Joseph	OL	6-8	330	Jr.	San Mateo, CA / College of San Mateo
	42 70	Paulo, Ray Pay, Connor	TE OL	6-3 6-5	255 305	R-Jr. Jr.	Pago Pago, Samoa / Allan Hancock Colle Highland, UT / Lone Peak HS
	13	Phillips, Jojo	WR	6-5	195	Fr.	Lancaster, CA / Sierra Canyon HS
	35 39	Redden, Bentley Rehkow, Landon	TE P/K	6-5 6-1	225 178	Fr. Fr.	San Clemente, CA / San Clemente HS Veradale, WA / Central Valley HS
	39 24	Rehkow, Ryan	P/K	6-5	235	Jr.	Spokane, WA / Central Valley HS
	12 83	Retzlaff, Jake Rex, Isaac	QB TE	6-1 6-6	205 255	Jr. R-Jr.	Corona, CA / Riverside City College San Clemente, CA / San Clemente HS
	27 30	Rex, Preston	S CB	6-0 6-1	193 195	R-Fr. R-So.	San Clemente, CA / San Clemente HS
	84	Rice, Quenton Riggs, Austin	LS	6-4	230	Jr.	Las Vegas, NV / Faith Lutheran HS Eagle, ID / Eagle HS
{	47	Riggs, Dalton Robbins, Aidan	LS RB	6-3 6-3	225 240	R-Fr. R-Jr.	Eagle, ID / Eagle HS Louisville, KY / UNLV
{	3 2	Roberts, Chase	WR	6-4	205	R-So.	Highland, UT / American Fork HS
	0 7	Robinson, Jakob Ropati, Hinckley	CB RB	5-11 5-9	170 215	Jr. Sr.	Orem, UT / Orem HS / Utah State Downey, CA / Cerritos College
2	48	Schoonover, Bodie	DE	6-3	250	R-Fr.	American Fork, UT / American Fork HS
2	56 90	Sellesin, Nuuletau Singh, Joshua	DE DT	6-1 6-0	247 275	R-So. R-So.	Woods Cross, UT / Weber State Orem, UT / Orem HS
1	26	Slade, Ethan	S	6-0	190	R-So.	Orem, UT / Orem HS
	10 20	Slovis, Kedon Smith, Deion	QB RB	6-3 6-0	215 200	R-Sr. R-Sr.	Scottsdale, AZ / USC/Pittsburgh Houston, TX / Colorado
	78 99	Suamataia, Kingsley	0L	6-6	325 255	R-So.	Orem, UT/Orem HS
	11	Ta'ase, Mata'ava Taggart, Harrison	TE LB	6-3 6-1	235	Jr. R-Fr.	Mesa, AZ / Southern Utah Draper, UT / Oregon
	37 31	Tanuvasa, Malae Tooley, Max	S LB	6-0 6-2	180 225	Fr. R-Sr.	Highland, UT / Skyridge High School Bountiful, UT / Bountiful HS
	42	Tuipulotu, Petey	S	6-3	197	R-Fr.	Fort Mill, SC / Nation Ford HS
	10 38	Vongphachanh, AJ Wakley, Crew	LB S	6-3 6-0	235 200	R-Sr. R-So.	Pasco, WA / Utah State Sandy, Utah / Utah State
	28	Wall, Tanner	S	6-1	200	R-So.	Arlington, VA / Yorktown HS
	52	Ward, Ben	OL	6-4	290	R-Jr.	Washington D.C./ Dallastown HS

Chaz Ah You Talan Alfrey Isaiah Bagnah Mory Bamba **Nick Billoups** John Henry Daley Raider Damuni Chika Ebunoha Jake Fichorn Siale Esera Caleb Etienne Mason Fakahua Peter Falaniko Cade Fennegan Lucky Finau Ammon Hannemann Nukuluve Helu Ace Kaufusi Maika Kaufusi Brayden Keim Weylin Lapuaho David Latu Logan Lutui Atunaisa Mahe Sonny Makasini Blake Mangelson Keelan Marion Aisea Moa Simi Moala Malik Moore Enoch Nawahine Hobbs Nyberg Paulo Morgan Pyper Vuth State em Michigan w College y HS / Butte College / Weber State/Hunter HS Ryan Rehkow Jake Retzlaff Aidan Robbins Hincklev Ropati **Bodie Schoonover** Nuuletau Sellesin Joshua Singh Kedon Slovis Malae Tanuvasa Mata'ava Ta'ase Petey Tuipulotu AJ Vongphachan Crew Wakley httrui HS bilege of San Mateo / Allan Hancock College e Peak HS Kalani Sitake Fesi Sitake Justin Ena Jernaro Gilford Sione Po'uha Harvey Unga



ISTEN TO EACH FR SAY HIS

NAME HERE

Awe-You Tal-an AL-free BAN-Yah More-ee BOM-bah **Bill-ups** Day-lee Dah-MOO-nee Chee-kah Eb-oo-no-hah Eve-corn See-all-ay Es-air-uh Ee-tee-en FAH-ka-HOO-ah Fah-la-nee-koh Fenn-uh-gan Fee-now Amm-un Hann-uh-man Noo-koo-loo-vay Hell-oo Kah-foo-see Kah-foo-see Kime (Like Dime with a K) Way-lin Lah-poo-ah-ho Lah-too Loo-TOO-ee AH-too-Nye-suh Ma-hay Mah-kah-see-nee Main-gull-son Keel-an Marry-an EYE-say-uh Mo-uh See-mee Mo-all-uh Mah-leek Ee-nock Nah-wah-hee-nay Ny (like eye)-berg Powl-oo Piper Ree-co Retz-Loff A-Den ROH-pah-tee Skoo-nover Noo-oo-leh-tau Sell-eh-sin Sing **KEE-den SLOH-vis** Kingsley Suamataia Soo-uh-mah-tah-ee-uh Mah-lie Tah-noo-vah-suh Mah-TAH-vah Tah-say TOO-ee-Poo-loh-too Vong-pa-chon Wake-lee kah-lah-nee see-tah-kay FES-ee see-tah-kay FN-Uh Jer-nar-oh See-oh-nay Po-00-ha Oong-ah

CAPTAINS

BYU will feature eight captains for the 2023 season designated by a "C" on the jersey. Quarterback Kedon Slovis, offensive linemen Connor Pay and Kingsley Suamataia, tight end Isaac Rex, linebackers Ben Bywater and AJ Vongphachanh, defensive end Tyler Batty and cornerback Eddie Heckard were all voted captains by their teammates.

In addition to the eight captains, there will be 10 co-captains, including wideouts Kody Epps, Keanu Hill and Chase Roberts, offensive lineman Paul Maile, running back Aidan Robbins, defensive tackle Atunaisa Mahe, linebacker Max Tooley, safety Malik Moore, cornerback Jakob Robinson and punter Ryan Rehkow



DEPTH CHART - 8

QB -or-	10 12 11	OFFEI Kedon Slovis Jake Retzlaff Cade Fennegan	6-3 6-1 6-2	215 205 190	R-Sr. Jr. R-So.
RB -or- -or-	3 27 20 4	Aidan Robbins LJ Martin Deion Smith Miles Davis	6-3 6-2 6-0 6-0	240 205 200 215	R-Jr. Fr. R-Sr. R-So.
WR	5	Darius Lassiter	6-3	200	R-Sr.
-or-	0	Kody Epps	5-11	187	R-So.
-or-	82	Parker Kingston	5-11	180	R-Fr.
WR	2	Chase Roberts	6-4	205	R-So.
-or-	13	Jojo Phillips	6-5	210	Fr.
WR	1	Keanu Hill	6-4	215	R-Jr.
-or-	17	Keelan Marion	6-0	200	R-So.
TE	83	lsaac Rex	6-6	255	R-Jr.
	99	Mata'ava Ta'ase	6-3	255	Jr.
	19	Jackson Bowers	6-5	240	Fr.
FB	22	Mason Fakahua	6-2	240	Jr.
	42	Ray Paulo	6-3	255	R-Jr.
LT	78	Kingsley Suamataia	6-6	325	R-So.
	69	Simi Moala	6-7	310	R-Sr.
LG	54	Paul Maile	6-2	300	R-Sr
	65	Ian Fitzgerald	6-6	305	R-Sr.
C	70	Connor Pay	6-5	305	Jr.
	54	Paul Maile	6-2	300	R-Sr
RG	61	Weylin Lapuaho	6-4	305	So.
	76	Caleb Etienne	6-8	330	R-Jr.
RT	64	Brayden Keim	6-9	310	R-Jr.
	69	Simi Moala	6-7	310	R-Sr.

SE	92 93 48	DEFENSE Tyler Batty Blake Mangelson Bodie Schoonover	6-5 6-5 6-3	270 260 250	Jr. Jr. R-Fr.
Ν	62	Atunaisa Mahe	6-1	315	R-Sr.
	95	Caden Haws	6-2	310	R-Jr.
	99	Joshua Singh	6-0	275	R-So.
T	91	Jackson Cravens	6-2	305	R-Sr.
	90	David Latu	6-4	300	So.
0E	13	lsaiah Bagnah	6-4	235	R-Jr.
	59	Logan Lutui	6-2	250	R-Jr.
SAM -or-	10 41 53	AJ Vongphachanh Sione Moa Fisher Jackson	6-3 6-1 6-5	235 230 230	R-Sr. R-So. Jr.
MACK	11	Harrison Taggart	6-1	235	R-Fr.
	54	Siale Esera	6-3	245	Fr.
	18	Ace Kaufusi	6-4	218	Fr.
ROVER	31	Max Tooley	6-2	225	R-Sr.
	22	Ammon Hannemann	6-2	218	R-Jr.
	3	Chaz Ah You	6-2	220	R-Sr.
SS -or-	38 25 33	Crew Wakley Talan Alfrey Raider Damuni	6-0 6-2 6-1	200 205 210	R-So. R-So. Fr.
FS -or-	26 27 12 15	Ethan Slade Preston Rex Malik Moore Chika Ebunoha	6-0 6-0 6-0 6-0	190 193 195 185	R-So. R-Fr. R-Sr. R-Fr.
CB	7	Kamden Garrett	5-11	185	Sr.
	4	Caleb Christensen	5-10	183	Jr.
CB	0	Jakob Robinson	5-11	170	Jr.
	36	Evan Johnson	6-0	175	R-Fr.
CB	5	Eddie Heckard	5-10	190	R-Sr.
	19	Mory Bamba	6-3	185	R-Jr.
	32	Marcus McKenzie	5-11	172	Fr.

					SPECIAL	ISTS					
Р	24 39	Ryan Rehkow Landon Rehkow	6-5 6-1	235 178	Jr. Fr.	H	24 39	Ryan Rehkow Landon Rehkow	6-5 6-1	235 178	Jr. Fr.
KO	44 97	Will Ferrin Matthias Dunn	6-3 6-0	175 200	R-So Fr.	LS	84 47	Austin Riggs Dalton Riggs	6-4 6-3	230 225	Jr. R-Fr.
РК	44 97	Will Ferrin Matthias Dunn	6-3 6-0	175 200	R-So Fr.	RET	23 82 36 17	Hobbs Nyberg Parker Kingston Talmage Gunther Keelan Marion	5-10 5-11 5-11 6-0	195 180 190 200	Jr. R-Fr. R-Jr. R-So.

SCORING DRIVES & SUPERLATIVES - 9



		2023 SCORING DRIVES	
OTR	OPP.	SCORING PLAY	PLAYS-YDS-TOP
1	SAM HOUSTON	Kedon Slovis 5-yard run (Will Ferrin kick)	8-50-2:54
4	SAM HOUSTON	Kedon Slovis 1-yard run (Will Ferrin kick)	11-55-4:56
1	Southern Utah	Isaac Rex 20-yard pass from Kedon Slovis (Will Ferrin kick missed)	9-85-4:23
2 2 2 3	Southern Utah	Keanu Hill 8-yard pass from Kedon Slovis (Will Ferrin kick)	5-36-2:12
2	Southern Utah	Darius Lassiter 42-yard pass from Kedon Slovis (Will Ferrin kick)	8-78-4:22
2	Southern Utah	Deion Smith 2-yard run (Will Ferrin kick)	3-70-0:37
	Southern Utah	Kedon Slovis 6-yard run (Will Ferrin kick)	7-72-3:25 1-39-0:09
4 1	Southern Utah Arkansas	Chase Roberts 39-yard pass from Kedon Slovis (Will Ferrin kick) Deion Smith 37-yard pass from Parker Kingsston (Will Ferrin kick)	2-53-0:53
1	Arkansas		2-53-0:53
1	Arkansas	LJ Martin 45-yard run (Will Ferrin kick) LJ Martin 1-yard (Will Ferrin kick)	
2 3	Arkansas	Will Ferrin 43-yard field goal	10-70-3:20 6-24-2:31
3	Arkansas	Parker Kingston 20-yard pass from Kedon Slovis (Will Ferrin kick)	1-20-0:10
4	Arkansas	Chase Roberts 7-vard pass from Kedon Slovis (Will Ferrin kick)	9-69-4:46
1	Kansas	Darius Lassiter 7-yard pass from Kedon Slovis (Will Ferrin kick)	10-75-4:50
	Kansas	LJ Martin 10-yard pass from Kedon Slovis (Will Ferrin kick)	13-75-5:25
2 2 3	Kansas	Will Ferrin 33-yard field goal	12-68-4:07
3	Kansas	Will Ferrin 34-yard field goal	8-58-3:46
4	Kansas	Keelan Marion 6-yard run (Will Ferrin kick)	12-75-5:34
1	Cincinnati	Jakob Robinson 42-yard interception return (Will Ferrin kick)	
2	Cincinnati	Darius Lassiter 22-yard pass from Kedon Slovis (Will Ferrin kick)	3-82-0:30
3	Cincinnati	LJ Martin 29-yard run (Will Ferrin kick)	5-73-2:02
2 3 4 2 3	Cincinnati	Chase Roberts 59-yard pass from Kedon Slovis (Will Ferrin kick)	4-75-2:31
4	Cincinnati	LJ Martin 1-vard run (Will Ferrin kick)	5-15-2:19
2	TCU	Keelan Marion 3-yard run (Chase Roberts pass from Kedon Slovis)	10-84-4:47
3	TCU	Will Ferrin 46-vard FG	6-30-2:19
1	Texas Tech	Chase Roberts 3-yard pass from Kedon Slovis (Will Ferrin kick)	7-75-3:26
1	Texas Tech	Eddie Heckard O-yard fumble return (Will Ferrin kick)	
2 2 3 2 3	Texas Tech	Darius Lassiter 4-yard pass from Kedon Slovis (Will Ferrin kick)	7-81-3:03
2	Texas Tech	Will Ferrin 35-yard field goal	6-22-1:34
3	Texas Tech	Will Ferrin 41-yard field goal	6-20-2:50
2	Texas	Will Ferrin 24-yard field goal	16-64-9:57
	Texas	Will Ferrin 32-yard field goal	7-68-3:43
4	West Virginia	Aidan Robbins 10-yard run (Will Ferrin kick)	8-62-2:57
1	Iowa State	Jojo Phillips 5-yard pass from Jake Retzlaff (Will Ferrin kick)	7-75-2:47
3	lowa State	Isaac Rex 26-yard pass from Parker Kingston (pass failed)	7-65-3:31







MOST PLAYS IN A SCORING DRIVE: 16 (Texas) MOST YARDS IN SCORING DRIVE: 85 (Southern Utah) MOST TIME ELAPSED IN A SCORING DRIVE: 9:57 (Texas) FEWEST PLAYS IN A SCORING DRIVE: 1 (Southern Utah, Arkansas) FEWEST YARDS IN SCORING DRIVE: 20 (Arkansas) LEAST TIME ELAPSED IN SCORING DRIVE: 0:09 (Southern Utah)

Scoring by quarter	1st	2nd	3rd	4th	OT	Total
BYU	62	66	49	42	0	219
Opponents	90	78	72	47	0	287

6-22-1:34	BYU trails at hal
6-20-2:50	Tied at the half
16-64-9:57	BYU leads after
7-68-3:43	BYU trails after 3
8-62-2:57	Tied after 3Q
7-75-2:47 7-65-3:31	OT Games
7-05-5.51	
	BYU has more y
A DE NE DE	Opp. has more y
	Yards even
	BYU has more tu
	Opp. has more tu
	Turnovers are e
	Record in Augus
	Streak
	Record in Septe
	Streak
	Record in Octob
A A A AR	Streak
	Record in Nover
	Streak
	Vs. top-25 team
	Streak
	Vs. non-ranked
and the second provide the second second	Streak
	On ESPN
A CAR A CAR A CAR A	On ESPN2
	On ESPNU
中自然的神秘的是主义	On ESPN3
and a set of the set	On ESPNWS
	On ESPN+
1/1233	On ABC
234 - 23 - P B	On NBC
	On FOX
	On FS1
	On FS2
	On CBS Sports
	On SEC Network
	On BYUtv
_	
	Royal Jersey/W
	Navy Jersey/Nav
	White Jersey/Ro
	White Jersey/White
	White Jersey/Ro

Current Provestion SolutionOverall record5-4Current streakLost 2Home record4-0Current nome streakLost 4Neutral record0-0Current neutral streakWon 1Day games1-3Current day streakLost 3Night games4-1Current night streakLost 1Thursday games0-0Current Thursday streakWon 1Friday games1-0Current Thursday streakWon 1BYU loses toss4-2BYU wins toss1-2BYU loses toss4-2BYU loses toss4-2BYU loses toss4-2BYU leads after 1Q4-0BYU leads after 1Q4-0BYU leads after 1Q1-0BYU leads after 3Q4-0BYU leads after 3Q4-0BYU leads after 3Q1-0BYU leads after 3Q1-0BYU leads after 3Q1-0BYU has more yards2-3Qp. has more turnovers5-0Turnovers are equal0-1Record in August0-0BYU has more turnovers5-0Turnovers are equal0-1Record in November0-1StreakLost 1Vs. non-ranked teams5-3StreakLost 1Necord in November0-1StreakLost 1NespN30-0On FSPNU0-0On SES Norts0-0On FS20-0On SES No	2023 BYU SUPERLATIVES	
Current streak Lost 2 Home record 4-0 Current home streak Won 5 Road record 1-4 Current road streak Lost 4 Neutral record 0-0 Current neutral streak Won 1 Day games 1-3 Current day streak Won 1 Night games 4-1 Current night streak Lost 1 Thursday games 0-0 Current Thursday streak Won 1 BYU wins toss 1-2 BYU loses toss 4-2 BYU scores first 3-0 Opp. scores first 2-4 BYU leads atter 10 4-0 BYU leads atter 10 1-0 BYU leads atter 10 1-0 BYU leads atter 30 4-0 BYU leads atter 30 4-0 BYU leads atter 30 1-0 CH atter 30 1-0 BYU leads atter 30 1-0 CH atter 31 1-0 Dyp. has more yards 2-1 Opp. has		5-4
Home record 4-0 Current home streak Won 5 Road record 1-4 Current road streak Lost 4 Neutral record 0-0 Current neutral streak Won 1 Day games 1-3 Current neutral streak Lost 3 Night games 4-1 Current night streak Lost 1 Thursday games 0-0 Current Thursday streak Won 1 Friday games 1-0 Current Friday streak Won 1 BYU loses toss 4-2 BYU loses toss 4-2 BYU scores first 2-4 BYU leads after 10 -0 BYU trails after 10 0-4 Fied atthe half 0-0 BYU trails after 30 0-4 Tied after 30 1-0 BYU has more yards 3-3 Que as ther 30 1-0 DYL has more turnovers 0-3 Opp. has more turnovers 0-3 Opp. has more turnovers 0-3 <t< td=""><td></td><td></td></t<>		
Current nome streak Won 5 Road record 1-4 Current road streak Lost 4 Neutral record 0-0 Current neutral streak Won 1 Day games 1-3 Current neutral streak Lost 3 Night games 4-1 Current night streak Lost 1 Thursday games 0-0 Current Thursday streak Won 1 Friday games 1-0 Current Friday streak Won 1 PYU wins toss 1-2 BYU loses toss 4-2 BYU leads after 10 -0 BYU leads after 10 1-0 BYU trails after 10 1-0 BYU leads after 30 4-0 BYU trails after 30 0-4 Tied atthe half 0-0 BYU leads after 30 1-0 OT Games 0-0 BYU has more yards 3-3 Yards even 0-0 BYU has more turnovers 0-3 Opp. has more turnovers 5-0		
Road record 1-4 Current road streak Lost 4 Neutral record 0-0 Current neutral streak Won 1 Day games 1-3 Current day streak Lost 3 Night games 4-1 Current day streak Won 1 Friday games 0-0 Current Thursday streak Won 1 BYU games 1-0 Current Friday streak Won 1 BYU socses first 2-4 BYU socres first 2-4 BYU loses toss 4-2 BYU loses toss 4-2 BYU socres first 2-4 BYU leads after 1Q 4-0 BYU trails after 1Q 0-4 Fied after 1Q 1-0 BYU leads athalf 4-1 BYU trails after 3Q 1-0 OT Games 0-0 BYU has more turnovers 5-0 Turnovers are equal 0-1 Record in August 0-0 Streak Lost 1 Record in November <td></td> <td></td>		
Neutral record 0-0 Current neutral streak Won 1 Day games 1-3 Current day streak Lost 3 Night games 4-1 Thursday games 0-0 Current night streak Won 1 Friday games 0-0 Current Thursday streak Won 1 BYU agames 1-0 Current Friday streak Won 1 BYU loses toss 4-2 BYU socres first 3-0 Opp. scores first 2-4 BYU leads ather 10 1-0 BYU leads athalf 4-1 BYU leads athalf 1-0 GYU leads athalf 4-1 BYU has more yards 2-1 Op. has more yards 3-3 Yards even 0-0 BYU has more turnovers 5-0 Turnovers a		
Current neutral streak Won 1 Day games 1-3 Current day streak Lost 3 Night games 4-1 Current night streak Lost 1 Thursday games 0-0 Current Thursday streak Won 1 Friday games 1-0 Current Thursday streak Won 1 BYU wins toss 1-2 BYU loses toss 4-2 BYU scores first 2-4 BYU leads after 1Q 4-0 BYU trails after 1Q 0-4 Tied after 1Q 1-0 BYU leads after 3Q 4-0 BYU trails after 3Q 4-0 BYU trails after 3Q 4-0 BYU trails after 3Q 1-0 OT Games 0-0 BYU has more yards 2-3 Yards even 0-0 BYU has more turnovers 5-0 Turnovers are equal 0-1 Record in August 0-0 Streak Lost 1 Vs. top-25 teams 0-1 Streak<	Current road streak	Lost 4
Day games 1-3 Current day streak Lost 3 Night games 4-1 Current night streak Lost 1 Thursday games 0-0 Current Thursday streak Won 1 Friday games 1-0 Current Friday streak Won 1 BYU wins toss 1-2 BYU loses toss 4-2 BYU scores first 2-4 BYU scores first 2-4 BYU leads after 1Q 4-0 BYU leads after 1Q 0-4 Fied after 10 1-0 BYU leads at half 4-1 BYU leads after 3Q 4-0 BYU leads after 3Q 4-0 BYU trails after 3Q 1-0 OT Games 0-0 BYU has more yards 2-1 Op. has more turnovers 5-0 Turnovers are equal 0-1 Record in September 4-1 Streak Lost 1 Record in November 0-1 Streak Lost 1 Vs. non-ranked te	Neutral record	0-0
Current day streak Lost 3 Night games 4-1 Current night streak Lost 1 Thursday games 0-0 Current Thursday streak Won 1 Friday games 1-0 Current Friday streak Won 1 BYU wins toss 1-2 BYU loses toss 4-2 BYU scores first 2-4 BYU loses toss 4-2 BYU leads after 10 4-0 BYU leads after 10 0-4 Tied after 10 1-0 BYU leads at half 1-3 Tied at the half 0-0 BYU leads after 3Q 4-0 BYU trails after 3Q 1-0 OT Games 0-0 BYU has more yards 2-3 Yards even 0-0 BYU has more turnovers 0-3 Opp. has more turnovers 5-0 Turnovers are equal 0-1 Record in September 4-1 Streak Lost 1 Record in November 0-1 Streak	Current neutral streak	Won 1
Night games 4-1 Current night streak Lost 1 Thursday games 0-0 Current Thursday streak Won 1 Friday games 1-0 Current Friday streak Won 1 BYU wins toss 1-2 BYU loses toss 4-2 BYU scores first 2-4 BYU leads after 1Q 4-0 BYU leads after 1Q 0-4 Tied after 1Q 1-0 BYU leads after 3Q 4-0 BYU leads after 3Q 4-0 BYU leads after 3Q 4-0 BYU leads after 3Q -0 BYU leads after 3Q -0 BYU leads after 3Q -0 BYU has more yards 2-3 Opp. has more yards 3-3 Yards even 0-0 BYU has more turnovers 5-0 Urnovers are equal 0-1 Record in August 0-0 Streak Lost 1 Streak Lost 1 Vs. top-25 teams 0-1 Streak	Day games	1-3
Current night streak Lost 1 Thursday games 0-0 Current Thursday streak Won 1 Friday games 1-0 Current Friday streak Won 1 BYU wins toss 1-2 BYU loses toss 4-2 BYU scores first 2-4 BYU leads after 1Q 4-0 BYU leads after 1Q 0-4 BYU leads after 1Q 1-0 BYU leads after 3Q 4-1 BYU leads after 3Q 4-0 BYU leads after 3Q 1-0 BYU has more yards 2-1 Opp. has more yards 2-3 Yards even 0-0 BYU has more turnovers 5-0 Turnovers are equal 0-1 Record in August 0-0 Streak Lost 1 Record in November 0-1 Streak Lost 1 <		Lost 3
Thursday games 0-0 Current Thursday streak Won 1 Friday games 1-0 Current Friday streak Won 1 BYU wins toss 1-2 BYU loses toss 4-2 BYU loses toss 4-2 BYU loses toss 2-4 BYU leads after 10 4-0 BYU trails after 10 0-4 Tied after 10 1-0 BYU leads a thalf 4-1 BYU trails after 30 4-0 BYU trails after 30 4-0 BYU trails after 30 1-4 Tied after 30 1-6 DYU laas more yards 2-1 Opp. has more yards 2-3 Yards even 0-0 BYU has more turnovers 5-0 Turnovers are equal 0-1 Streak -7 Record in August 0-0 Streak Lost 1 Record in November 0-1 Streak Lost 1 Record in November 0-1 Streak Los		
Current Thursday streak Won 1 Friday games 1-0 Current Friday streak Won 1 BYU wins toss 1-2 BYU loses toss 4-2 BYU scores first 3-0 Opp. scores first 2-4 BYU leads after 10 4-0 BYU trails after 10 1-0 BYU leads at half 1-3 Tied after 10 1-0 BYU leads at half 1-3 Tied at the half 0-0 BYU trails athalf 1-3 Tied at the half 0-0 BYU trails ather 30 0-4 Tied after 3Q 1-0 OT Games 0-0 BYU has more yards 2-1 Opp. has more turnovers 5-0 Turnovers are equal 0-1 Record in August 0-0 Streak Lost 1 Record in November 0-1 Streak Lost 1 Nos. non-ranked teams 5-3 Streak Lost 1 Vs. non-ranked teams </td <td></td> <td></td>		
Friday games 1-0 Current Friday streak Won 1 BYU wins toss 1-2 BYU loses toss 4-2 BYU scores first 2-4 BYU leads after 1Q 4-0 BYU trails after 1Q 0-4 Tied after 1Q 1-0 BYU leads after 1Q 0-4 Tied after 1Q 1-0 BYU leads aft half 1-3 Tied after 3Q 0-0 BYU leads after 3Q 0-4 Tied after 3Q 1-0 OT Games 0-0 BYU has more yards 2-3 Yards even 0-0 BYU has more turnovers 0-3 Opp. has more turnovers 5-0 Turnovers are equal 0-1 Record in August 0-0 Streak Lost 1 Record in November 0-1 Streak Lost 1 Vs. top-25 teams 0-1 Streak Lost 1 Vs. non-ranked teams 5-3 Streak Lost 1 On ESPNU 0-0 On FSPNU		
Current Friday streak Won 1 BYU wins toss 1-2 BYU loses toss 4-2 BYU scores first 2-4 BYU leads after 1Q 4-0 BYU trails after 1Q 0-4 Tied after 1Q 1-0 BYU leads after 1Q 1-0 BYU leads at half 4-1 BYU trails at half 1-3 Tied at the half 0-0 BYU leads after 3Q 4-0 BYU trails after 3Q 0-4 Tied after 3Q 1-0 OT Games 0-0 BYU has more yards 2-1 Opp. has more yards 3-3 Yards even 0-0 BYU has more turnovers 5-0 Turnovers are equal 0-1 Record in August 0-0 Streak Lost 1 Record in November 0-1 Streak Lost 1 Vs. top-25 teams 0-1 Streak Lost 1 On ESPNU 0-0 0n ESPNU 0-0 0	2 C	
BYU wins toss 1-2 BYU loses toss 4-2 BYU scores first 3-0 Opp. scores first 2-4 BYU leads after 1Q 4-0 BYU trails after 1Q 0-4 Tied after 1Q 1-0 BYU trails after 1Q 0-4 BYU trails after 1Q 1-0 BYU trails after 1Q 0-0 BYU trails after 3Q 0-0 BYU trails after 3Q 0-4 Tied after 3Q 1-0 OT Games 0-0 BYU has more yards 2-1 Opp. has more yards 3-3 Yards even 0-0 BYU has more turnovers 0-3 Opp. has more turnovers 5-0 Turnovers are equal 0-1 Record in August 0-0 Streak Won 1 Record in November 0-1 Streak Lost 1 Record in November 0-1 Streak Lost 2 Vs. top-25 teams 0-1 Streak Lo		
BYU loses toss 4-2 BYU scores first 3-0 Opp. scores first 2-4 BYU leads after 1Q 4-0 BYU trails after 1Q 0-4 Fied after 1Q 1-0 BYU leads at half 4-1 BYU trails at half 1-3 Tied at the half 0-0 BYU leads at far 3Q 4-0 BYU trails after 3Q 0-4 Tied attre 3Q 1-0 OT Games 0-0 BYU has more yards 2-1 Opp. has more yards 3-3 Yards even 0-0 BYU has more turnovers 0-3 Opp. has more turnovers 5-0 Turnovers are equal 0-1 Record in August 0-0 Streak Lost 1 Streak Lost 1 Record in November 0-1 Streak Lost 1 Streak Lost 1 Streak Lost 1 On ESPN2 1-2 On SPN3 0-0		
BYU scores first 3-0 Opp. scores first 2-4 BYU leads after 1Q 4-0 BYU trails after 1Q 0-4 Tied after 1Q 1-0 BYU leads at half 4-1 BYU trails at half 1-3 Tied at the half 0-0 BYU leads athalf 1-3 Tied at the half 0-0 BYU trails atfer 3Q 0-4 Tied after 3Q 1-0 OT Games 0-0 BYU has more yards 2-1 Opp. has more yards 2-1 Opp. has more turnovers 0-0 BYU has more turnovers 0-0 BYU has more turnovers 5-0 Turnovers are equal 0-1 Streak Lost 1 Record in August 0-0 Streak Lost 1 Record in November 0-1 Streak Lost 1 Vs. top-25 teams 0-1 Streak Lost 1 On ESPN2 1-0 On ESPN2 1-0		
Opp. scores first 2-4 BYU leads after 1Q 4-0 BYU trails after 1Q 0-4 Tied after 1Q 1-0 BYU trails after 1Q 1-0 BYU leads at half 1-3 Tied at the half 0-0 BYU trails after 3Q 4-0 BYU trails after 3Q 0-4 Tied after 3Q 1-0 OT Games 0-0 BYU has more yards 2-1 Opp. has more yards 3-3 Yards even 0-0 BYU has more turnovers 0-3 Opp. has more turnovers 5-0 Turnovers are equal 0-1 Record in August 0-0 Streak Lost 1 Vs. top-25 teams 0-1 Streak Lost 1 Vs. non-ranked teams 5-3 Streak Lost 1 Vs. non-ranked teams 5-3 Streak Lost 1 On ESPNU 0-0 On ESPNU 0-0 On ESPNU 0-0		
BYU leads after 1Q 4-0 BYU trails after 1Q 0-4 Tied after 1Q 1-0 BYU leads at half 1-3 Tied at the half 0-0 BYU leads after 3Q 4-0 BYU leads after 3Q 0-4 Tied at the half 0-0 BYU leads after 3Q 0-4 Tied after 3Q 1-0 OT Games 0-0 BYU has more yards 2-3 Yards even 0-0 BYU has more turnovers 0-3 Opp. has more turnovers 5-0 Turnovers are equal 0-1 Record in August 0-0 Streak Lost 1 Record in November 1-1 Streak Lost 1 Vs. top-25 teams 0-1 Streak Lost 1 Vs. non-ranked teams 5-3 Streak Lost 1 Vs. non-ranked teams 5-3 Streak Lost 1 On ESPNU 0-0 On ESPNU 0-0		
BYU trails after 10 0-4 Tied after 10 1-0 BYU leads at half 4-1 BYU trails at half 1-3 Tied at the half 0-0 BYU leads after 3Q 4-0 BYU trails after 3Q 0-4 Tied at the half 0-0 BYU trails after 3Q 0-4 Tied after 3Q 1-0 OT Games 0-0 BYU has more yards 2-1 Opp. has more yards 3-3 Yards even 0-0 BYU has more turnovers 5-0 Turnovers are equal 0-1 Record in August 0-0 Streak Won 1 Record in September 4-1 Streak Lost 1 Record in November 0-1 Streak Lost 1 Vs. top-25 teams 0-1 Streak Lost 1 On ESPNU 0-0 On ESPNU 0-0 On ESPNU 0-0 On ESPNU 0-0 <td< td=""><td></td><td></td></td<>		
Tied after 1Q 1-0 BYU leads at half 4-1 BYU trails at half 1-3 Tied at the half 0-0 BYU leads after 3Q 4-0 BYU trails after 3Q 0-4 Tied after 3Q 1-0 OT Games 0-0 BYU has more yards 2-1 Opp. has more yards 3-3 Yards even 0-0 BYU has more turnovers 0-3 Opp. has more turnovers 5-0 Turnovers are equal 0-1 Record in August 0-0 Streak Won 1 Record in September 4-1 Streak Lost 1 Record in October 1-2 Streak Lost 1 Vs. top-25 teams 0-1 Streak Lost 1 Vs. top-25 teams 0-1 Streak Lost 1 On ESPN 1-2 On ESPN 1-2 On ESPN 1-2 On ESPN 1-2 On ESPNU 0-0 On ESPNU 0-0 O		
BYU trails at half 1-3 Tied at the half 0-0 BYU trails after 3Q 4-0 BYU trails after 3Q 0-4 Tied after 3Q 1-0 OT Games 0-0 BYU has more yards 2-1 Opp. has more yards 3-3 Yards even 0-0 BYU has more turnovers 0-3 Opp. has more turnovers 5-0 Turnovers are equal 0-1 Record in August 0-0 Streak 7 Record in October 1-2 Streak Lost 1 Record in November 0-1 Streak Lost 1 Vs. top-25 teams 0-1 Streak Lost 1 Vs. top-25 teams 0-1 Streak Lost 1 On ESPN2 1-0 On ESPN2 1-0 On ESPN2 0-0 On ESPN3 0-0 On ABC 0-0 On FS2 0-0 On FS2 0-		
Tied at the half 0-0 BYU leads after 3Q 4-0 BYU traits after 3Q 0-4 Tied after 3Q 1-0 OT Games 0-0 BYU has more yards 2-1 Opp, has more yards 3-3 Yards even 0-0 BYU has more turnovers 0-3 Opp, has more turnovers 5-0 Turnovers are equal 0-1 Record in August 0-0 Streak - Record in September 4-1 Streak Lost 1 Record in November 0-1 Streak Lost 1 Vs. top-25 teams 0-1 Streak Lost 1 Vs. top-25 teams 0-1 Streak Lost 1 Vs. top-25 teams 0-1 Streak Lost 1 On ESPN2 1-0 On ESPN2 1-0 On ESPN3 0-0 On ESPN4 1-0 On ABC 0-1 On FS2 0-0 On FS2 0-0 On SS Spor		
BYU leads after 3Q 4-0 BYU trails after 3Q 0-4 Tied after 3Q 1-0 OT Games 0-0 BYU has more yards 2-1 Opp. has more yards 3-3 Yards even 0-0 BYU has more turnovers 0-3 Opp. has more turnovers 5-0 Turnovers are equal 0-1 Record in August 0-0 Streak - Record in September 4-1 Streak Lost 1 Record in November 0-1 Streak Lost 1 Vs. top-25 teams 0-1 Streak Lost 1 Vs. top-25 teams 0-1 Streak Lost 1 Vs. top-25 teams 0-1 Streak Lost 1 On ESPN2 1-0 On ESPN2 1-0 On ESPNU 0-0 On ESPNU 0-0 On ESPNWS 0-0 On FS2 0-0 On FS2 0-0	BYU trails at half	1-3
BYU trails after 3Q 0-4 Tied after 3Q 1-0 OT Games 0-0 BYU trails after 3Q 1-0 OT Games 0-0 BYU has more yards 2-1 Opp. has more yards 3-3 Yards even 0-0 BYU has more turnovers 0-3 Opp. has more turnovers 5-0 Turnovers are equal 0-1 Record in August 0-0 Streak Won 1 Record in September 4-1 Streak Lost 1 Record in October 1-2 Streak Lost 1 Record in November 0-1 Streak Lost 1 Vs. top-25 teams 0-1 Streak Lost 1 On ESPN 1-2 On ESPNU 0-0 On ESPNU 0-0 On ESPNU 0-0 On Streak Lost 1 On ESPNU 0-0 On SPNUS 0-0 On SPNUS 0-0 <td>Tied at the half</td> <td>0-0</td>	Tied at the half	0-0
Tied after 3Q 1-0 OT Games 0-0 BYU has more yards 2-1 Opp. has more yards 3-3 Yards even 0-0 BYU has more turnovers 0-3 Opp. has more turnovers 5-0 Turnovers are equal 0-1 Record in August 0-0 Streak - Record in September 4-1 Streak Lost 1 Record in October 1-2 Streak Lost 1 Record in November 0-1 Streak Lost 1 Vs. top-25 teams 0-1 Streak Lost 1 Vs. non-ranked teams 5-3 Streak Lost 1 On ESPN 1-2 On ESPN 1-2 On ESPN 1-2 On ESPN 1-2 On ESPN 0-0 On ESPN 0-0 On ESPN 0-0 On FS2 0-0 On FS2 0-0 On FS2 0-0 On SEC Network 0-0		4-0
OT Games 0-0 BYU has more yards 2-1 Opp. has more yards 3-3 Yards even 0-0 BYU has more turnovers 0-3 Opp. has more turnovers 5-0 Turnovers are equal 0-1 Record in August 0-0 Streak - Record in September 4-1 Streak Won 1 Record in October 1-2 Streak Lost 1 Record in October 0-1 Streak Lost 1 Record in November 0-1 Streak Lost 1 Vs. top-25 teams 0-1 Streak Lost 2 Vs. non-ranked teams 5-3 Streak Lost 1 On ESPN 1-2 On ESPN2 1-0 On ESPNU 0-0 On SENUS 0-0 On FS2 0-0 On FS2 0-0 On FS2 0-0 On SEC Network 0-0		
BYU has more yards2-1Opp. has more yards3-3Yards even0-0BYU has more turnovers0-3Opp. has more turnovers5-0Turnovers are equal0-1Record in August0-0Streak-Record in September4-1StreakWon 1Record in October1-2StreakLost 1Record in November0-1StreakLost 1Record in November0-1StreakLost 1Vs. top-25 teams0-1StreakLost 2Vs. non-ranked teams5-3StreakLost 1On ESPN21-0On ESPN21-0On ESPN20-0On ESPN30-0On ESPN41-0On ABC0-0On FS20-0On FS20-0On FS20-0On SS ports0-0On SSC Network0-0On SYUV0-0Royal Jersey/White Pants/Royal Helmet1-0White Jersey/Royal Pants/Royal Helmet1-0White Jersey/Royal Pants/Royal Helmet1-0White Jersey/White Pants/White Helmet0-1Royal Jersey/White Pants/White Helmet1-0White Jersey		
Opp. has more yards3-3Yards even0-0BYU has more turnovers0-3Opp. has more turnovers5-0Turnovers are equal0-1Record in August0-0Streak-Record in September4-1StreakWon 1Record in October1-2StreakLost 1Record in November0-1StreakLost 1Vs. top-25 teams0-1StreakLost 2Vs. non-ranked teams5-3StreakLost 1On ESPN1-2On ESPN21-0On ESPN21-0On ESPN30-0On ESPN41-0On ABC0-0On FS20-0On FS20-0On FS20-0On FS20-0On SS ports0-0On SS ports0-0On SS ports0-0On SSC Network0-0Nay Jersey/White Pants/Royal Helmet1-0White Jersey/Royal Pants/Royal Helmet1-0White Jersey/Royal Pants/Royal Helmet1-0White Jersey/Royal Pants/Royal Helmet1-0White Jersey/Royal Pants/Royal Helmet1-0White Jersey/Note Pants/White Helmet (now)0-1White Jersey/Note Pants/White Helmet1-0White Jersey/Note Pants/White Helmet1-0White Jersey/Note Pants/White Helmet1-0White Jersey/Note Pants/White Helmet1-0White Jersey/Note Pants/White Helmet1-0Wh		
Yards even 0-0 BYU has more turnovers 0-3 Opp, has more turnovers 5-0 Turnovers are equal 0-1 Record in August 0-0 Streak - Record in September 4-1 Streak Won 1 Record in October 1-2 Streak Lost 1 Record in November 0-1 Streak Lost 1 Record in November 0-1 Streak Lost 1 Vs. top-25 teams 0-1 Streak Lost 1 Vs. non-ranked teams 5-3 Streak Lost 1 On ESPN2 1-0 On ESPN2 1-0 On ESPNU 0-0 On ESPNU 0-0 On SPNUS 0-0 On ABC 0-1 On NBC 0-0 On FS2 0-0 On FS2 0-0 On SS ports 0-0 On SSC Network 0-0 <		
BYU has more turnovers0-3Opp. has more turnovers5-0Turnovers are equal0-1Record in August0-0Streak-Record in September4-1StreakWon 1Record in October1-2StreakLost 1Record in November0-1StreakLost 1Record in November0-1StreakLost 1Vs. top-25 teams0-1StreakLost 2Vs. non-ranked teams5-3StreakLost 1On ESPN1-2On ESPNU0-0On ESPNU0-0On ESPNU0-0On ESPNU0-0On FSPNU0-0On FSPNU0-0On FSPNU0-0On FSPNU0-0On FSPNU0-0On FSPNU0-0On FSPNU0-0On FSS0-0On FS12-0On FS20-0On SS ports0-0On SS ports0-0On SYUV0-0Royal Jersey/White Pants/Royal Helmet1-0White Jersey/Royal Pants/Royal Helmet1-0White Jersey/Royal Pants/Royal Helmet1-0Royal Jersey/White Pants/White Helmet1-0Royal Jersey/Navp ants/Royal Helmet1-0White Jersey/Royal Pants/Royal Helmet1-0White Jersey/Navp ants/White Helmet1-0White Jersey/Navp ants/White Helmet1-0White Jersey/Navp ants/White Helmet1-0 <t< td=""><td></td><td></td></t<>		
Opp. has more turnovers5-0Turnovers are equal0-1Record in August0-0Streak-Record in September4-1StreakWon 1Record in October1-2StreakLost 1Record in November0-1StreakLost 1Record in November0-1StreakLost 1Vs. top-25 teams0-1StreakLost 2Vs. non-ranked teams5-3StreakLost 1On ESPN1-2On ESPN21-0On ESPN30-0On ESPN40-0On ESPN40-0On ESPN40-0On FS20-0On FS20-0On FS20-0On FS20-0On FS20-0On SES Sports0-0On SEC Network0-0Nay Jersey/White Pants/Royal Helmet1-0Nite Jersey/Royal Pants/Royal Helmet1-0White Jersey/Royal Pants/Royal H		
Turnovers are equal 0-1 Record in August 0-0 Streak - Record in September 4-1 Streak Won 1 Record in October 1-2 Streak Lost 1 Record in October 0-1 Streak Lost 1 Record in November 0-1 Streak Lost 1 Vs. top-25 teams 0-1 Streak Lost 2 Vs. non-ranked teams 5-3 Streak Lost 1 On ESPN 1-2 On ESPN 1-2 On ESPN 1-2 On ESPN 1-2 On ESPN 0-0 On ESPNU 0-0 On ESPNU 0-0 On SEN 0-0 On FS2 0-0 On FS1 2-0 On FS2 0-0 On SEC Network 0-0 On SUtw 0-0 Royal Jersey/White Pants/Royal Helmet 1-0 Nwite Jer		
Record in August 0-0 Streak - Record in September 4-1 Streak Won 1 Record in September 1-2 Streak Lost 1 Record in November 0-1 Streak Lost 1 Record in November 0-1 Streak Lost 1 Vs. top-25 teams 0-1 Streak Lost 2 Vs. non-ranked teams 5-3 Streak Lost 1 On ESPN 1-2 On ESPN 1-2 On ESPN2 1-0 On ESPN3 0-0 On ESPN4 1-0 On ABC 0-0 On FS2 0-0 On FS1 2-0 On FS2 0-0 On SEC Network 0-0 Nay Jersey/White Pants/Royal Helmet 1-0 Nyite Jersey/White Pants/Royal Helmet 1-0 White Jersey/Royal Pants/Royal Helmet 1-0 White Jersey/Royal Pants/Royal Helmet 1-0		
Streak - Record in September 4-1 Streak Won 1 Record in October 1-2 Streak Lost 1 Record in November 0-1 Streak Lost 1 Vs. top-25 teams 0-1 Streak Lost 2 Vs. non-ranked teams 5-3 Streak Lost 1 On ESPN 1-2 On ESPN2 1-0 On ESPN2 1-0 On ESPN2 0-0 On ESPN3 0-0 On ESPN4 0-0 On ABC 0-0 On FS2 0-0 On FS1 2-0 On FS2 0-0 On SS Korts 0-0 On SSC Network 0-0 On SSC Network 0-0 On SYUV 0-0 Royal Jersey/White Pants/Royal Helmet 1-0 Nwite Jersey/Royal Pants/Royal Helmet 1-0 White Jersey/Royal Pants/Royal Helmet 1-0 White Jersey/Royal Pants/White He		
Record in September4-1StreakWon 1Record in October1-2StreakLost 1Record in November0-1StreakLost 1Vs. top-25 teams0-1StreakLost 2Vs. non-ranked teams5-3StreakLost 1On ESPN1-2On ESPN21-0On ESPN30-0On ESPN41-0On ABC0-0On FSPN30-0On FSPN41-0On ABC0-1On NBC0-0On FS12-0On FS20-0On SS ports0-0On SE Network0-0On SE Network0-0On SE Network0-0On SE Network0-0On SE Network0-0Nay Jersey/White Pants/Royal Helmet1-0White Jersey/White Pants/Royal Helmet1-0White Jersey/Royal Pants/Royal Helmet1-0White Jersey/Note Pants/White Helmet (nova)1-1White Jersey/Note Pants/White Helmet (nova)1-0White Jersey/Nova Pants/Royal Helmet1-0White Jersey/Nova Pants/Royal Helmet1-0White Jersey/Nova Pants/Royal Helmet1-0<		-
StreakWon 1Record in October1-2StreakLost 1Record in November0-1StreakLost 1Vs. top-25 teams0-1StreakLost 2Vs. non-ranked teams5-3StreakLost 1On ESPN1-2On ESPN21-0On ESPNU0-0On SSNWS0-0On FS20-0On FS12-0On FS20-0On SS Sports0-0On SE Network0-0Nay Jersey/White Pants/Royal Helmet1-0White Jersey/Royal Pants/Royal Helmet1-0White Jersey/Navy pants/Navy Helm		4-1
Record in October 1-2 Streak Lost 1 Record in November 0-1 Streak Lost 1 Vs. top-25 teams 0-1 Streak Lost 2 Vs. non-ranked teams 5-3 Streak Lost 1 On ESPN 1-2 On ESPN 1-2 On ESPNU 0-0 On FSPNU 0-0 On FSPNU 0-0 On FSPNU 0-0 On FSPNS 0-0 On FS1 2-0 On FS2 0-0 On SS Sports 0-0 On SEC Network 0-0 On SYUV 0-0 Royal Jersey/White Pants/Royal Helmet 1-0 White Jersey/Royal Pants/Royal Helmet 1-0 White Jersey/Royal Pants/Royal Helmet 1-0 White Jersey/Royal Pants/Royal Helmet 1-0 White Jersey/		Won 1
Record in November 0-1 Streak Lost 1 Vs. top-25 teams 0-1 Streak Lost 2 Vs. non-ranked teams 5-3 Streak Lost 1 On ESPN 1-2 On ESPN 1-2 On ESPN 0-0 On ESPNU 0-0 On ESPNU 0-0 On ESPNU 0-0 On ESPNUS 0-0 On ESPN4 1-0 On ABC 0-1 On NBC 0-0 On FS1 2-0 On FS2 0-0 On SES Sports 0-0 On SEX Network 0-0 Nay Jersey/Navy pants/Navy Helmet 1-0 Nyite Jersey/White Pants/Royal Helmet 1-0 White Jersey/Royal Pants/Notite Helmet 1-0 White J	Record in October	
Streak Lost 1 Vs. top-25 teams 0-1 Streak Lost 2 Vs. non-ranked teams 5-3 Streak Lost 1 On ESPN 1-2 On ESPN2 1-0 On ESPN2 0-0 On ESPN3 0-0 On ESPN4 0-0 On ABC 0-0 On FS2 0-0 On FS1 2-0 On FS2 0-0 On SEC Network 0-0 On SEC Network 0-0 On SYUtv 0-0 Royal Jersey/White Pants/Royal Helmet 1-0 White Jersey/Royal Pants/Royal Helmet 1-0 White Jersey/Royal Pants/Royal Helmet 1-0 Royal Jersey/Royal Pants/Royal Helmet 1-0 White Jersey/Royal Pants/Royal Helmet 1-0 White Jersey/Royal Pants/Royal Helmet 1-0 Koyal Jersey/White Pants/White Helmet	Streak	Lost 1
Vs. top-25 teams 0-1 Streak Lost 2 Vs. non-ranked teams 5-3 Streak Lost 1 On ESPN 1-2 On ESPN2 1-0 On ESPN2 0-0 On ESPN3 0-0 On ESPN4 0-0 On ESPN4 0-0 On ESPN4 0-0 On ABC 0-0 On ABC 0-1 On NBC 0-0 On FS1 2-0 On FS2 0-0 On SS Sports 0-0 On SEC Network 0-0 On SEC Network 0-0 Nay Jersey/White Pants/Royal Helmet 1-0 Nyite Jersey/White Pants/Royal Helmet 1-0 White Jersey/Royal Pants/White Helmet 1-0 <	Record in November	0-1
Streak Lost 2 Vs. non-ranked teams 5-3 Streak Lost 1 On ESPN 1-2 On ESPN2 1-0 On ESPNU 0-0 On ESPNUS 0-0 On ESPNUS 0-0 On SSPNUS 0-0 On SSPNUS 0-0 On FS2 0-0 On FS1 2-0 On SSC Network 0-0 On SEC Network 0-0 Navy Jersey/White Pants/Royal Helmet 1-0 Navy Jersey/Royal Pants/Royal Helmet 1-0 White Jersey/Royal Pants/Royal Helmet 1-0 White Jersey/Royal Pants/Royal Helmet 1-0 Royal Jersey/Royal Pants/Royal Helmet 1-0 White Jersey/Royal Pants/Royal Helmet 1-0 White Jersey/Royal Pants/Royal Helmet 1-0 White Jersey/Noute Pants/White Helmet 1-0 <tr< td=""><td></td><td></td></tr<>		
Vs. non-ranked teams 5-3 Streak Lost 1 On ESPN 1-2 On ESPN2 1-0 On ESPN2 1-0 On ESPN3 0-0 On ESPN3 0-0 On ESPN4 1-0 On ABC 0-1 On NBC 0-0 On FSN3 0-0 On FSN4 1-0 On ABC 0-1 On NBC 0-0 On FS1 2-0 On FS2 0-0 On SEC Network 0-0 On SEC Network 0-0 Navy Jersey/White Pants/Royal Helmet 1-0 Nwite Jersey/Royal Pants/Royal Helmet 1-0 White Jersey/Royal Pants/Royal Helmet 1-0 Royal Jersey/Royal Pants/Royal Helmet 1-0 Royal Jersey/White Pants/White Helmet 1-0 White Jersey/Royal Pants/Royal Helmet 1-0 Royal Jersey/White Pants/White Helmet 1-0 White Jersey/Navy Pants/Royal Helmet 1-0 White Jersey/Mavy Pants/Navy Helmet 0-1 <		
Streak Lost 1 On ESPN 1-2 On ESPN2 1-0 On ESPN2 1-0 On ESPN3 0-0 On ESPNWS 0-0 On ABC 0-1 On NBC 0-0 On FSPN4 1-0 On ABC 0-1 On NBC 0-0 On FS1 2-0 On FS2 0-0 On SEC Network 0-0 On SEC Network 0-0 Nay Jersey/White Pants/Royal Helmet 1-0 White Jersey/Royal Pants/White Helmet (navy) 0-1 Royal Jersey/White Pants/White Helmet 1-0 White Jersey/Royal Pants/Royal Helmet 1-0 White Jersey/May Pants/Royal Helmet 1-0 White Jersey/Mite Pants/White Helmet (navy) 0-1		
On ESPN 1-2 On ESPN2 1-0 On ESPN4 0-0 On ESPN3 0-0 On ESPN4 0-0 On ESPN4 0-0 On BSPN+ 1-0 On ABC 0-1 On NBC 0-0 On FS1 2-0 On CBS Sports 0-0 On SEC Network 0-0 On SEC Network 0-0 Royal Jersey/White Pants/Royal Helmet 1-0 White Jersey/Royal Pants/Royal Helmet 1-0 White Jersey/Royal Pants/Royal Helmet 1-0 Royal Jersey/White Pants/White Helmet (navy) 0-1 Royal Jersey/Royal Pants/Royal Helmet 1-0 White Jersey/Royal Pants/Royal Helmet 1-0 White Jersey/Royal Pants/White Helmet (navy) 0-1 Royal Jersey/Royal Pants/White Helmet 1-0 White Jersey/Royal Pants/White Helmet 1-0 White Jersey/Navy Pants/Navy Helmet 1-0 White Jersey/Navy Pants/Navy Helmet 1-0 White Jersey/Navy Pants/Navy Helmet 1-0 White J		
On ESPN2 1-0 On ESPNU 0-0 On ESPN3 0-0 On ESPNWS 0-0 On ESPNWS 0-0 On ESPN+ 1-0 On ABC 0-1 On FDX 0-1 On FS1 2-0 On FS2 0-0 On SEC Network 0-0 On SEC Network 0-0 Royal Jersey/White Pants/Royal Helmet 1-0 Nwite Jersey/Navy pants/Navy Helmet 1-0 White Jersey/Royal Pants/Royal Helmet 1-0 White Jersey/Royal Pants/Royal Helmet 1-0 White Jersey/Royal Pants/White Helmet (navy) 0-1 Royal Jersey/Royal Pants/Royal Helmet 1-0 White Jersey/Royal Pants/White Helmet 1-0 White Jersey/Royal Pants/White Helmet 1-0 White Jersey/Royal Pants/Navy Helmet 1-0 White Jersey/Navy ants/Navy Helmet 1-0		
On ESPNU 0-0 On ESPN3 0-0 On ESPNWS 0-0 On ESPNWS 0-0 On ESPN+ 1-0 On ABC 0-1 On ABC 0-1 On FOX 0-1 On FS1 2-0 On FS2 0-0 On SEC Network 0-0 On SEC Network 0-0 Nay Jersey/White Pants/Royal Helmet 1-0 Nyite Jersey/White Pants/Royal Helmet 1-0 White Jersey/Royal Pants/Royal Helmet 0-1 Royal Jersey/Royal Pants/Royal Helmet 1-0 White Jersey/Royal Pants/Koyal Helmet 1-0 White Jersey/Royal Pants/Royal Helmet 1-0 White Jersey/Royal Pants/White Helmet 1-0 White Jersey/Royal Pants/White Helmet 1-0 White Jersey/Royal Pants/Royal Helmet 1-0 White Jersey/May Pants/Navy Helmet 1-0 White Jersey/Navy Pants/Navy Helmet 1-0 White Jersey/May Pants/Navy Helmet 1-0 White Jersey/Navy Pants/Navy Helmet 1-0		
On ESPN3 0-0 On ESPNWS 0-0 On ESPN+ 1-0 On ABC 0-1 On NBC 0-0 On FSX 0-1 On FS1 2-0 On FS2 0-0 On SEC Network 0-0 On SEC Network 0-0 On SEC Network 0-0 Nay Jersey/White Pants/Royal Helmet 1-0 Nwite Jersey/White Pants/Royal Helmet 1-0 White Jersey/Royal Pants/Royal Helmet 1-0 White Jersey/Royal Pants/Royal Helmet 1-0 White Jersey/Royal Pants/White Helmet (navy) 0-1 Royal Jersey/Royal Pants/Royal Helmet 1-0 White Jersey/Navy ants/Navy Helmet 1-0 White Jersey/Navy ants/Navy Helmet 1-0		
On ESPNWS 0-0 On ESPN+ 1-0 On ABC 0-1 On NBC 0-0 On FOX 0-1 On FS1 2-0 On FS2 0-0 On SS Sports 0-0 On SEC Network 0-0 On SYUV 0-0 Royal Jersey/White Pants/Royal Helmet 1-0 White Jersey/Royal Pants/Royal Helmet 1-0 White Jersey/Royal Pants/Royal Helmet 1-1 Royal Jersey/White Pants/White Helmet (navy) 0-1 White Jersey/Royal Pants/Royal Helmet 1-0 White Jersey/May Pants/Navy Helmet 1-0		
On ESPN+ 1-0 On ABC 0-1 On NBC 0-0 On FOX 0-1 On FSC 0-0 On FS1 2-0 On FS2 0-0 On SEC Network 0-0 On BYUtv 0-0 Royal Jersey/White Pants/Royal Helmet 1-0 Navy Jersey/Royal Pants/Royal Helmet 1-0 White Jersey/Royal Pants/Royal Helmet 0-1 Royal Jersey/Royal Pants/Royal Helmet 1-0 Royal Jersey/Royal Pants/Royal Helmet 1-0 Royal Jersey/Royal Pants/Royal Helmet 1-0 Royal Jersey/Mhite Pants/White Helmet 1-0 White Jersey/Mhyla Pants/Royal Helmet 1-0 White Jersey/Mhyla Pants/Royal Helmet 1-0 Royal Jersey/Royal Pants/Royal Helmet 1-0 White Jersey/Mhyla Pants/Nhyla Helmet 1-0 White Jersey/Mhyla Pants/White Helmet 1-0 White Jersey/Mhyla Pants/White Helmet 1-0 White Jersey/White Pants/White Helmet 1-0 White Jersey/White Pants/White Helmet 1-0 White Jerse		
On ABC 0-1 On NBC 0-0 On FOX 0-1 On FOX 0-1 On FS1 2-0 On FS2 0-0 On SEC Network 0-0 On SEC Network 0-0 Royal Jersey/White Pants/Royal Helmet 1-0 Navy Jersey/Navy pants/Navy Helmet 1-0 White Jersey/Royal Pants/Royal Helmet 0-1 Royal Jersey/Royal Pants/Royal Helmet 0-1 Royal Jersey/Royal Pants/Royal Helmet 1-0 White Jersey/Royal Pants/Royal Helmet 1-0 White Jersey/Royal Pants/Royal Helmet 1-0 Royal Jersey/White Pants/White Helmet 1-0 White Jersey/Navy Pants/Navy Helmet 1-0 White Jersey/May Pants/Navy Helmet 1-0 White Jersey/Mhite Pants/White Helmet (now) 0-1 White Jersey/May Pants/Navy Helmet 1-0 White Jersey/White Pants/White Helmet (now) 0-1		
On NBC 0-0 On FOX 0-1 On FOX 0-1 On FS1 2-0 On FS2 0-0 On SES Sports 0-0 On SEC Network 0-0 On SEV Network 0-0 Royal Jersey/White Pants/Royal Helmet 1-0 Navy Jersey/Navy pants/Navy Helmet 1-0 White Jersey/Royal Pants/White Helmet (navy) 0-1 White Jersey/Royal Pants/White Helmet 1-0 Royal Jersey/Royal Pants/Novi Helmet 1-0 Royal Jersey/White Pants/White Helmet 1-0 White Jersey/Royal Pants/Novi Helmet 1-0 White Jersey/May Pants/Navy Helmet 1-0 White Jersey/Mite Pants/White Helmet (navy) 0-1 White Jersey/May Pants/Navy Helmet 1-0 White Jersey/May Pants/Navy Helmet 1-0 White Jersey/May Pants/White Helmet (navy) 0-1		
On FS1 2-0 On FS2 0-0 On SES Sports 0-0 On SEC Network 0-0 On SYLtv 0-0 Royal Jersey/White Pants/Royal Helmet 1-0 Navy Jersey/Navy pants/Navy Helmet 1-0 White Jersey/Royal Pants/Royal Helmet 0-1 White Jersey/Royal Pants/Knite Helmet (navy) 0-1 Royal Jersey/Royal Pants/Knite Helmet 0-1 Royal Jersey/Royal Pants/Royal Helmet 1-0 White Jersey/Royal Pants/White Helmet 0-1 Royal Jersey/White Pants/White Helmet 1-0 White Jersey/Royal Pants/Royal Helmet 1-0 White Jersey/May Pants/Royal Helmet 1-0 White Jersey/May Pants/White Helmet 1-0 White Jersey/May Pants/White Helmet 1-0 White Jersey/May Pants/Navy Helmet 0-1 White Jersey/May Pants/White Helmet (royal) 0-1		0-0
On FS20-0On CBS Sports0-0On SEC Network0-0On BYUtv0-0Royal Jersey/White Pants/Royal Helmet1-0Navy Jersey/Navy pants/Navy Helmet1-0White Jersey/Royal Pants/Royal Helmet1-0White Jersey/Royal Pants/White Helmet (navy)0-1White Jersey/Royal Pants/White Helmet0-1Royal Jersey/Royal Pants/Royal Helmet1-0Royal Jersey/Royal Pants/Royal Helmet1-0Royal Jersey/Moyal Pants/White Helmet1-0Royal Jersey/Myite Pants/White Helmet1-0White Jersey/Navy Pants/Navy Helmet0-1White Jersey/May Pants/Navy Helmet0-1White Jersey/Mhite Pants/White Helmet (nova)0-1	On FOX	0-1
On CBS Sports0-0On SEC Network0-0On BYUtv0-0Royal Jersey/White Pants/Royal Helmet1-0Navy Jersey/Navy pants/Navy Helmet1-0White Jersey/Royal Pants/Royal Helmet0-1White Jersey/Royal Pants/White Helmet (navy)0-1White Jersey/Royal Pants/Navy Helmet1-0Koyal Jersey/Royal Pants/Navy Helmet1-0Royal Jersey/White Pants/White Helmet1-0White Jersey/White Pants/White Helmet1-0White Jersey/White Pants/White Helmet1-0White Jersey/White Pants/White Helmet0-1White Jersey/White Pants/White Helmet0-1White Jersey/White Pants/White Helmet0-1	On FS1	2-0
On SEC Network 0-0 On BYUtv 0-0 Royal Jersey/White Pants/Royal Helmet 1-0 Navy Jersey/Navy pants/Navy Helmet 1-0 White Jersey/Royal Pants/Royal Helmet 1-0 White Jersey/White Pants/White Helmet (navy) 0-1 White Jersey/Royal Pants/White Helmet (navy) 0-1 Royal Jersey/Royal Pants/White Helmet 1-0 Royal Jersey/White Pants/White Helmet 1-0 White Jersey/White Pants/White Helmet 1-0 White Jersey/Mhite Pants/White Helmet 0-1 White Jersey/Mhite Pants/White Helmet (royal) 0-1 White Jersey/Mhite Pants/White Helmet (royal) 0-1		0-0
On BYUtv0-0Royal Jersey/White Pants/Royal Helmet1-0Navy Jersey/Navy pants/Navy Helmet1-0White Jersey/Royal Pants/Royal Helmet1-0White Jersey/White Pants/White Helmet (navy)0-1Royal Jersey/Royal Pants/Royal Helmet1-0Royal Jersey/Royal Pants/Noval Helmet1-0White Jersey/White Pants/White Helmet1-0White Jersey/White Pants/White Helmet1-0White Jersey/White Pants/White Helmet1-0White Jersey/White Pants/White Helmet0-1		
Royal Jersey/White Pants/Royal Helmet1-0Navy Jersey/Navy pants/Navy Helmet1-0White Jersey/Royal Pants/Royal Helmet0-1White Jersey/White Pants/White Helmet (navy)0-1Royal Jersey/Royal Pants/Movial Helmet1-0Royal Jersey/Royal Pants/White Helmet1-0White Jersey/Navy Pants/White Helmet1-0White Jersey/White Pants/White Helmet1-0White Jersey/Navy Pants/Navy Helmet0-1White Jersey/Mavy Pants/White Helmet (navy)0-1		
Navy Jersey/Navy pants/Navy Helmet 1-0 White Jersey/Royal Pants/Royal Helmet 1-0 White Jersey/White Pants/White Helmet (navy) 0-1 White Jersey/Royal Pants/White Helmet 0-1 Royal Jersey/Royal Pants/Royal Helmet 1-0 Royal Jersey/Royal Pants/White Helmet 1-0 White Jersey/Royal Pants/White Helmet 1-0 White Jersey/White Pants/White Helmet 0-1 White Jersey/White Pants/White Helmet 0-1 White Jersey/May Pants/Navy Helmet 0-1 White Jersey/Mhite Pants/White Helmet (royal) 0-1		
White Jersey/Royal Pants/Royal Helmet 1-0 White Jersey/White Pants/White Helmet (navy) 0-1 White Jersey/Royal Pants/White Helmet 0-1 Royal Jersey/Royal Pants/Royal Helmet 1-0 Royal Jersey/White Pants/White Helmet 1-0 White Jersey/Navy Pants/Royal Helmet 0-1 White Jersey/Navy Pants/Navy Helmet 0-1 White Jersey/White Pants/White Helmet (royal) 0-1		
White Jersey/White Pants/White Helmet (navy) 0-1 White Jersey/Royal Pants/White Helmet 0-1 Royal Jersey/Royal Pants/Royal Helmet 1-0 Royal Jersey/White Pants/White Helmet 1-0 White Jersey/Navy Pants/Navy Helmet 0-1 White Jersey/White Pants/White Helmet (royal) 0-1		
White Jersey/Royal Pants/White Helmet 0-1 Royal Jersey/Royal Pants/Royal Helmet 1-0 Royal Jersey/White Pants/White Helmet 1-0 White Jersey/Navy Pants/Navy Helmet 0-1 White Jersey/White Pants/White Helmet (royal) 0-1		
Royal Jersey/Royal Pants/Royal Helmet1-0Royal Jersey/White Pants/White Helmet1-0White Jersey/Navy Pants/Navy Helmet0-1White Jersey/White Pants/White Helmet (royal)0-1		
Royal Jersey/White Pants/White Helmet 1-0 White Jersey/Navy Pants/Navy Helmet 0-1 White Jersey/White Pants/White Helmet (royal) 0-1		
White Jersey/Navy Pants/Navy Helmet0-1White Jersey/White Pants/White Helmet (royal)0-1		
White Jersey/White Pants/White Helmet (royal) 0-1		

STATISTICAL RANKINGS/BY THE NUMBERS - 10

Statistic	National C		Value
	Rank	Rank	
3rd Down Conversion Pct (130 ranked)	128	14	0.271
3rd Down Conversion Pct Defense (130 ranked)	112	13	0.447
4th Down Conversion Pct (130 ranked)	100	11	0.409
4th Down Conversion Pct Defense (130 ranked)	14	3	0.350
Blocked Kicks (47 ranked)	47	8	1
Blocked Kicks Allowed (130 ranked)	1	1	0
Blocked Punts (15 ranked)	15	2	1
Blocked Punts Allowed (129 ranked)	1	1	0
Completion Percentage (130 ranked)	107	13	0.562
Defensive TDs (50 ranked)	18	2	2
Fewest Penalties (130 ranked)	30	6	51
Fewest Penalties Per Game (130 ranked)	29	6	5.10
Fewest Penalty Yards (130 ranked)	19	3	420
Fewest Penalty Yards Per Game (130 ranked)	20	3	42.00
First Downs Defense (130 ranked)	92	12	212
First Downs Offense (130 ranked)	111	13	169
Fumbles Lost (130 ranked)	68	8	6
Fumbles Recovered (128 ranked)	46	4	6
Kickoff Return Defense (130 ranked)	75	10	20.42
Kickoff Returns (130 ranked)	58	7	20.45
Net Punting (130 ranked)	20	3	41.30
Passes Had Intercepted (130 ranked)-	57	7	8
Passes Intercepted (128 ranked)	10	3	12
	10	Ŭ	
Passing Offense (130 ranked)	85	13	209.5
Passing Yards Allowed (130 ranked)	76	7	233.5
Passing Yards per Completion (130 ranked)	100	12	11.03
Punt Return Defense (130 ranked)	120	13	14.87
Punt Returns (130 ranked)	117	13	3.24
Red Zone Defense (130 ranked)	49	6	0.806
Red Zone Offense (130 ranked)	85	9	0.806
Rushing Defense (130 ranked)	114	12	180.6
Rushing Offense (130 ranked)	124	14	90.5
Sacks Allowed (130 ranked)	51	8	1.80
Scoring Defense (130 ranked)	91	12	28.7
Scoring Offense (130 ranked)	104	14	21.9
Tackles for Loss Allowed (130 ranked)	99	13	6.50
Team Passing Efficiency (130 ranked)	107	13	118.19
Team Passing Efficiency Defense (130 ranked)	62	8	131.67
Team Sacks (130 ranked)	130	14	0.90
Team Tackles for Loss (130 ranked)	121	14	4.2
Time of Possession (130 ranked)	105	12	28:19
Total Defense (130 ranked)	103	13	414.1
Total Offense (130 ranked)	123	14	300.0
Turnover Margin (130 ranked)	31	4	0.40
Turnovers Gained (130 ranked)	18	2	18
Turnovers Lost (130 ranked)	62	8	14
Winning Percentage (129 ranked)	59	8	0.500

Statistic	Player	National	Conference	Value
All Purpose (200 ranked)		Rank	Rank	
Blocked Kicks (3 ranked)				
Combined Kick Returns (199 ranked)	Keelan Marion Parker Kingston	32 118	3 18	374 184
Completion Percentage (108 ranked)	Kedon Slovis	90		0.575
Completions Per Game (100 ranked)	Kedon Slovis	40		19.12
Field Goal Percentage (114 ranked)	Will Ferrin	73		0.727
			10	0.121
Field Goals Per Game (135 ranked)	Will Ferrin	101	13	0.80
Forced Fumbles (29 ranked)				
Fumbles Recovered (86 ranked)	Isaiah Bagnah Tyler Batty Eddie Heckard Marcus McKenzie Ryan Rehkow Austin Riggs	86 86 86 86 86 86 86	7 7 7 7 7 7 7	1 1 1 1 1 1
Interceptions Per Game (120 ranked)	Jakob Robinson	12	2	0.4
• • • • • • • • • • • • • • • • • • • •	Eddie Heckard	38	9	0.3
Kickoff Return TDs (3 ranked)				
Kickoff Returns (61 ranked)	Keelan Marion	43	5	20.8
Passes Defended (17 ranked)				
Passing Efficiency (108 ranked)	Kedon Slovis	87	10	122.1
Passing TDs (142 ranked)	Kedon Slovis	69	7	12
Passing Yards (130 ranked)	Kedon Slovis	77	9	1,716
Passing Yards Per Game (130 ranked)	Kedon Slovis	51	5	214.5
Passing Yards per Completion (108 ranked)	Kedon Slovis	79	10	11.22
Points Responsible For (200 ranked)	Kedon Slovis	80	10	92
Points Responsible For Per Game (200 ranked)	Kedon Slovis	58	6	11.5
Punt Return TDs (2 ranked)				
Punt Returns (53 ranked)				
Punting (86 ranked)	Ryan Rehkow	2	1	48.8
Receiving TDs (185 ranked)	Darius Lassiter	109	12	4
	Chase Roberts	109	12	4
Receiving Yards (200 ranked)	Chase Roberts	124	17	524
Receiving Yards Per Game (200 ranked)	Chase Roberts Darius Lassiter	130 197	20 27	52.4 43.4
Receptions Per Game (191 ranked)	Chase Roberts Darius Lassiter	124 170	14 18	3.9 3.5
Rush Yards Per Carry (143 ranked)	LJ Martin	85	12	4.75
Rushing TDs (152 ranked)	LJ Martin	152	20	4
Rushing Yards (200 ranked)	LJ Martin	123	13	494
Rushing Yards Per Game (200 ranked)	LJ Martin	85	10	61.8
Sacks (139 ranked)	Tyler Batty	105	9.10	0.45
Scoring (193 ranked)	Will Ferrin	187	26	4.9
Solo Tackles (23 ranked)			20	
Tackles For Loss (23 ranked)				
Total Interceptions (88 ranked)	Jakob Robinson Eddie Heckard	9 31	2	4
Total Offense (200 ranked)	Kedon Slovis	74	9	209.4
Total Points Scored (145 ranked)				
Total Tackles (490 ranked)	Max Tooley AJ Vongphachanh Ethan Slade Jakob Robinson Tyler Batty	78 162 225 301 416	8 18 23 34 41	7.4 6.4 5.9 5.3 4.7
Total Touchdowns (143 ranked)				
Yards per Pass Attempt (108 ranked)	Kedon Slovis	91	11	6.45
Yards per Reception (200 ranked)	Chase Roberts	171	20	13.44
	Isaac Rex	180	21	13.28

BYU BY THE NUMBERS

- 18 Eighteen different players have caught at least one pass in a game this season, with 12 of them having multiple receptions. Eight different players have a receiving touchdown.
- 42 BYU has committed just 51 penalties this season, ranking No. 30 overall. The Cougars have suffered 420 yards of penalties this year, an average of only 42 yards per game to rank No. 20 nationally in fewest penalty yards per game.
- 11,689 Quarterback Kedon Slovis is No. 7 among active quarterbacks in the FBS with 11,689 passing yards in his collegiate career. At BYU, only Ty Detmer threw for more yards in college at 15,031. Only Detmer, Max Hall and John Beck topped 11,000 yards.

- 18 BYU ranks No. 18 in turnovers gained with 18 takeways. BYU's defense has created multiple turnovers in seven games (all except Iowa State, West Virginia and Kansas). The BYU offense, meanwhile, has committed multiple turnovers in four games-all losses (home to Iowa State and road defeats at Kansas, TCU and No. 7 Texas).
- 10 BYU ranks No. 10 with 12 picks this year. Individually, CB Jakob Robinson ranks No. 9 with 4 picks (1 v. TTU, 42-yard pick-6 vs. Cincy & 2 picks in vs. Sam Houston). After Robinson (4), CB Eddie Heckard ranks No. 31 with 3 (including one-hander at TCU). CB Kamden Garrett, LB Max Tooley and freshman LB Siale Esera each have one.

50+ Punter Ryan Rehkow has booted 28 of his 56 punts this year more than 50 yards and has had 18 kicks downed inside the 20-yard line. He averaged 54.5 yards on four punts last week vs. lowa State with punts of 61, 57, 52 and 48 yards.

BYU CB Jakob Robinson is one of 15 semifinalists for the 2023 Jim Thorpe Award. He 1of15 is the only DB to receive the National Defensive Back of the Week honor twice this year. He was honored after BYU's 27-14 victory over Texas Tech on Oct. 21 and also received the Jim Thorpe weekly award on Sept. 30 after a 35-27 win over Cincy.



OFFENSIVE PLAYER NOTES - 11



				OFFEN	SIVE P	LAYER	NOTA	BLES (I	BY POSITION/ALPHABETICAL ORDER)
QL	ARTERBACK				Career GP	Career GS	2023 GP	2023 GS	Notes
15	Billoups, Nick	6-1	200	R-So.	-	-	-	-	Transfer from Utah and a scout team quarterback for two seasons
11	Fennegan, Cade	6-2	190	R-So.	4	-	1	-	Transfer from Boise State after 2020 season, played against BYU in 2020
12	Retzlaff, Jake	6-1	205	Jr.	2	2	2	2	No. 1 rated JC quarterback in 2023 class, threw for 4,596 yards and 44 TDs in 2022
10	Slovis, Kedon	6-3	215	R-Sr.	46	45	8	8	Has thrown for 11,689 yards and has 80 passing TDs in collegiate career
RL	INNING BACK								
4	Davis, Miles	6-0	215	R-So.	19	-	5	-	Posted a season high 10 carries for 47 yards at TCU
27	Martin, LJ	6-2	205	Fr.	8	5	8	5	Has 4 rushing TDs and 1 receiving TD this year as a true freshman
3	Robbins, Aidan	6-3	240	R-Jr.	29	16	6	5	Led UNLV with 209 carries for 1,011 yards and 9 TDs in 2022
20	Smith, Deion	6-0	200	R-Sr.	43	5	9	-	Led Colorado in rushing in 2022 with 393 yards and two touchdowns
W	DE RECEIVERS								
0	Epps, Kody	5-11	187	R-So.	20	7	6	4	39 catches, 459 yards and 6 TDs in 2022, Freshman All-America honorable mention
36	Gunther, Talmage	5-11	190	R-Jr.	47	-	10	-	Mostly a special teamer, has 3 career KR and 8 career PR
1	Hill, Keanu	6-4	215	R-Jr.	43	16	6	5	Led BYU with 7 touchdowns last year, posted 36 receptions, 572 yards
82	Kingston, Parker	5-11	180	R-Fr.	11	-	10	-	Threw a 37-yard TD pass and caught a 20-yard TD against Arkansas
5	Lassiter, Darius	6-3	205	R-Sr.	21	8	8	8	Tied for the team lead with 4 receiving TDs this season
17	Marion, Keelan	6-0	200	R-So.	27	16	10	4	Leads the Cougars with 14.2 yards per reception; has 2 rushing TDs
23	Nyberg, Hobbs	5-11	195	Jr.	45	-	10	-	Averaged 12.8 yards per punt last season and 22.8 yards per kick return
13	Phillips, Jojo	6-5	190	Fr.	3	-	3	-	First career reception was a 5-yard TD vs. Iowa State, prepped at Sierra Canyon
2	Roberts, Chase	6-4	205	R-So.	21	12	10	9	Leads BYU in receptions (39), yards (524) and tied for TDs (4)
TI	GHT END/FULLBACK								
22	Fakahua, Mason	6-2	240	Jr.	31	-	10	-	Moving into increased fullback/TE role after being a special teamer in 2022
42	Paulo, Ray	6-3	255	Jr	19	2	8	2	Recorded 26 receptions for 379 yards and four touchdowns in 11 games at Allan
83	Rex, Isaac	6-6	255	R-Jr.	49	37	10	6	Set the BYU TE record for receiving touchdowns with his 23rd career vs. Iowa State
99	Ta'ase, Mata'ave	6-3	255	Jr.	26	-	10	-	Posted first reception at BYU at Arkansas (4 yards)
OF	FENSIVE LINE								
68	Falaniko, Peter	6-3	315	R-Fr.	-	-	-	-	Prepped at Pine View HS in St. George and was a member of the scout team last year
65	Fitzgerald, Ian	6-6	305	R-Sr.	43	35	9	1	Started 34 games for Missouri State, made first start for BYU against Cincinnati
76	Etienne, Caleb	6-8	330	R-Jr.	26	17	10	4	Started all 13 games for Oklahoma State at left tackle in 2022
64	Keim, Brayden	6-8	310	R-Jr.	26	9	10	7	Played most of the second half at right tackle against Arkansas, started last 7 games
61	Lapuaho, Weylin	6-4	305	So.	22	22	9	9	Started all 13 games at guard for Utah State as a true freshman in 2022
60	Little, Tyler	6-6	295	R-So.	6	-	3	-	Appeared in two games in 2022 on the defensive line, switched from OL to DL back to
54	Maile, Paul	6-2	300	R-Sr.	38	26	9	9	Started first five games at center before moving to guard
69	Moala, Simi	6-7	310	R-Sr.	30	18	9	-	Played in 21 games at Utah (2018-21), starting 18
70	Pay, Connor	6-5	305	Jr.	43	32	10	10	Has started at center for the past two seasons, started first 5 games at guard in 2023
78	Suamataia, Kingsley	6-6	325	R-So.	23	22	10	10	Preseason All-Big 12 selection

				OFFENSI	/E GAME-E	BY-GAME S	STARTERS				
GAME	QB	RB/WR	RB/WR/TE	WR/TE	WR/TE	WR/TE	LT	LG	С	RG	RT
Sam Houston	Slovis	Robbins	Rex	Roberts	Lassiter	Marion	Suamataia	Lapuaho	Maile	Pay	Etienne
Southern Utah	Slovis	Robbins	Rex	Roberts	Lassiter	Hill	Suamataia	Lapuaho	Maile	Pay	Etienne
Arkansas	Slovis	Martin	Rex	Roberts	Lassiter	Hill	Suamataia	Lapuaho	Maile	Pay	Etienne
Cincinnati	Slovis	Martin	Rex	Roberts	Lassiter	Hill	Suamataia	Lapuaho	Maile	Pay	Keim
Kansas	Slovis	Martin	Rex	Roberts	Lassiter	Hill	Suamataia	Fitzgerald	Maile	Pay	Keim
TCU	Slovis	Martin	Paulo	Roberts	Lassiter	Hill	Suamataia	Maile	Pay	Lapuaho	Keim
Texas Tech	Slovis	Martin	Rex	Epps	Lassiter	Marion	Suamataia	Maile	Pay	Lapuaho	Keim
Texas	Slovis	Robbins	Paulo	Roberts	Lassiter	Epps	Suamataia	Maile	Pay	Lapuaho	Keim
West Virginia	Retzlaff	Robbins	Erickson	Roberts	Marion	Epps	Suamataia	Lapuaho	Pay	Etienne	Keim
Iowa State	Retzaff	Robbins	Erickson	Roberts	Marion	Epps	Suamataia	Maile	Pay	Lapuaho	Keim
Oklahoma											
Oklahoma St.											



#10 | KEDON SLOVIS | QB | 6-3 | 215 | R-SR. | SCOTTSDALE, AZ | PITT/USC



- Parents are Max and Lisa
 Has played in 46 games, starting 45 over 1
- Has played in 46 games, starting 45 over five seasons
- Went over 10,000 collegiate passing yards in season opener against Sam Houston
- Scored first two rushing touchdowns of his career against the Bearkats in 2023
- Went 184-of-315 (58%) for 2,397 yards and 10 touchdowns to nine interceptions with Pitt in 2022
- 58 career touchdown passes for USC ranks No. 5 in school history while five 400-yard passing games at USC are a Trojan record
- As a freshman at USC in 2019, he completed 282-of-392 passes (72%) for 3,502 yards and 30 touchdowns to nine interceptions

"He's so ultra-talented that he will try anything. If he can stay away from mistakes and manage what's there, then I think BYU's going to have production at the quarterback position and they're going to be a team to be reckoned with in the Big 12."

- Heisman Trophy winner and ESPN Analyst Andre Ware

GP	CMP	ATT	CMP%	YDS	YDS/AT	TD	INT	LNG	RTG
8	153	266	57.5	1,716	6.5	12	6	65	122.1

#12 | JAKE RETZLAFF | QB | 6-1 | 205 | JR. | CORONA, CA | RIVERSIDE CITY COLLEGE



- Parents are Steve and Max Retzlaff
- Major: Exercise Science
- Brother played WR at Riverside City College with him
- Ranked No. 1 quarterback in ESPN's Junior College 50 for 2023 and No. 46 overall
- Completed 312 of 493 passes for 4,596 yards and 44 touchdowns with an efficiency rating of 165.4 in 2022
- Also ran for 515 yards and six touchdowns in 2022
- Named All-California First-Team Offense at Riverside City College
- Posted nine games with 300+ passing yards, including six 400-yard games and two with 500+
- Threw for five or more touchdowns in six games at RCC
- Broke RCC record passing for 529 yards and six touchdowns in 59-36 win over Mt. San Jacinto (2022)
- Led RCC to California Community College State Championship game and a 12-1 record in 2022

GP	CMP	ATT	CMP%	YDS	YDS/AT	TD	INT	LNG	RTG
2	34	69	49.3	314	4.6	1	2	30	86.5

		 Averaged Named to Named to 	/ in rushing v 4.8 yards p Phil Steele Athlon Spor	er carry, wh Preseason / ts Preseaso	ile also catcl All-Big 12 Fil on All-Big 12	ning 23 pass rst Team Second Tea	ses for 125 y m	downs in 202 yards and a t vard Watch L	ouchdown i	in 2022	e Sake E	
						REC	YDS	AVG	TD	1.110	FUM	1.07
GP	CAR	YDS	AVG	TD	LNG	1120		AVG	עו	LNG	FUIN	LST

#27 | LJ MARTIN | RB | 6-2 | 205 | FR. | EL PASO, TX | CANUTILLO HS


- Parents are Genevieve & John Marti and has one sibling
- Hopes to major in biomechanics
- Father, John, played basketball at Western New Mexico
- Mother, Genevieve, played softball at Western New Mexico
- Speaks Spanish
- Ran for 2,137 yards and 23 touchdowns as a senior (2022)
- Led Canutillo to Texas 5A Division II Regional Semifinal (2021)
- Rushed for 2,737 yards and 29 touchdowns, caught 15 passes for 376 yards and six touchdowns, completed two passes for 31 yards and a touchdown and returned a kickoff for a touchdown as a junior at Canutillo (2021)

20	Ĵ
1	
Tiel	8⊡



GP	CAR	YDS	AVG	TD	LNG	REC	YDS	AVG	TD	LNG	FUM	LST
8	104	494	4.8	4	55	11	45	4.1	1	13	0	0







#83 | ISAAC REX | TE | 6-6 | 255 | R-JR. | SAN CLEMENTE, CA | SAN CLEMENTE HS



- Parents are Byron and Amy
- Father, Byron, was an All-American tight end and two-time All-WAC selection at BYU (1986, 1989-1992) while his brother, Preston, is currently a safety at BYU
- Served mission for The Church of Jesus Christ of Latter-day Saints in Samoa (2017-19)
- Married to Lexi since 2022 and has a son, Luka
- Passed Gordon Hudson for most TD receptions by a tight end in BYU history (23)
- Started 12 of 13 games in 2022, recording 22 grabs for 320 yards and six touchdowns
- Tied for No. 1 in the nation with All-American Kyle Pitts (Florida) with 12 receiving touchdowns and 72 points scored his freshman year (2020)

"He's a great kid. It was so much fun to work with him this offseason. It's been fun for me. He's probably going to catch a ton of touchdowns this year. I'm proud of him." - Former BYU tight end Dennis Pitta

GP	REC	YDS	AVG	TD	LNG
10	29	385	13.3	2	65

KEANU HILL | WR | 6-4 | 215 | R-JR. | BEDFORD, TX | TRINITY HS

- Parents are Lloyd and Hannah
 - Major: Exercise and Wellness
 - Fluent in ASL
 - Father was an All-American at Texas Tech and played for the Chicago Bears
 - Uncle Roy Williams played for Dallas Cowboys
 - Recorded 36 receptions for 572 yards (15.9 per catch) and seven touchdowns as the Cougars' second-leading receiver in 2022.
 - Career-high in receptions (six) and touchdowns (three) in 52-26 win over Utah Tech in 2022.
 - Career-high 160 receiving yards in 38-24 win over Wyoming in 2022.

GP	REC	YDS	AVG	TD	LNG
6	10	118	11.8	1	25

CHASE ROBERTS | WR | 6-4 | 205 | R-SO. | AMERICAN FORK. UT | AMERICAN FORK HS

- Parents are Kyle and Jessica
- Dad, Kyle, played football at BYU as a defensive back (1987, 1990-93)
- Served mission for The Church of Jesus Christ of Latter-day Saints in Calgary, Alberta (2019-21)
- Fluent in Tagalog
- Has played in 18 career games for the Cougars, starting nine
- Became the sixth BYU freshman and first since Cody Hoffman (2010) to record a 100-yard receiving game with 122 yards and a touchdown reception in BYU's 26-20 (20T) win over No. 9 Baylor
- Became only the second freshman in BYU history to record 100+ receiving yards and a touchdown against an AP Top 10 team. The other is tight end Daniel Coats (eight receptions, 114 yards and a touchdown at No. 4 USC in 2003).

9	-	
	F	1



GP	REC	YDS	AVG	TD	LNG
10	39	524	13.4	4	59

#78 | KINGSLEY SUAMATAIA | OT | 6-6 | 325 | R-SO. | OREM, UT | OREGON



- Parents are Lerov and Tamara
- Fluent in Samoan
- Preseason All-Big 12 media selection
- Named to the Phil Steele Preseason All-Big 12 Team (fourth-team offense)
- Has started 19 games with BYU
- In 2022, named Second Team Freshman All-American by The Athletic, College Football Network All-Independent First Team, Phil Steele All-Independent Second Team and Midseason Freshman All-American Second Team offense by College Football News



"He is an awesome kid. I think he's a top 10 offensive tackle in the country. This year he's moving to left tackle from right tackle. He looked great last year and I loved watching him in pass protection. He has that mentality ... He fired me up in our interview. He's a phenomenal kid and I think he's by far BYU's best player heading into this season." - Max Chadwick, host of CFB The Preferred Walk-on









OFFENSIVE PLAYER NOTES - 14

CHART TOPPERS (CAREER AT RVII)

Rec

Rec.

Rec.

Rec. Rec. Yds

Rec. TD

Rush

Rec

Rec. Yds

Rec. TD

Long Rec.

Long Rec.

Rush yards Rush TD

Long Rush

Rec. Yds Rec. TD

Long Rec.

Rec. Yds

Rec. TD Long Rec.

Rec. Yds

Rec. TD

Long Rec.

UHAKI IUPPEKO (UAKEEK AI BYU) Passing Yards
1. Ty Detmer 15,031
*Kedon Slovis
to see where he would rank, but only 2023 will count
towards BYU records
Passing Completions
1. Ty Detmer
*Kedon Slovis
Passing Attempts
1. Ty Demter
*Kedon Slovis 1,534
Passing Touchdowns
1. Ty Detmer
2. Max Hall
*Kedon Slovis
Rushing Yards 23. Fahu Tahi. 1,358
24. Algernon Brown
25. Kalin Hall
^Aidan Robbins 1,289
^Robbins career stats include all NCAA stats at UNLV/ Louisville to see where he would rank, but only 2023 will
count towards BYU records
Rushing Attempts22. Mark Atuaia301
22. Mark Atuala
24. Squally Canada

^Aidan Robbins279

Rushing	Touchdowns	

^Aidan Robbins	•	•	•	•	•	•	•	•	•	•	•	•	•	•	•	•	•	•	•	•	•	•		•	•	•	1	1
31. 4 tied																											1	3
24.7 tied			•	•	•	•	•	•	•	•	•	•	•	•	•	•	•	•	•	•		1		•	•	·	Ŀ	4

Receptions

30. Jay Miller/John VanderWouden
31. McKay Jacobson
32. Chad Lewis
33 Isaac Rev 107

Receiving Yards

37. Chad Lewis	1,376
38. Casey Boyette	1,371
39. Trevor Molini	1,355
40 Isaac Rex	1,348
55. Keanu Hill	1,143

Receiving Touchdowns

6. Isaac Rex/Glen Kozlowski	
5. Mitch Mathews	
4. Phil Odle	

NOTEABLE OFFENSIVE PLAYERS 2023 SEASON/CAREER HIGH (@BYU)

#27 LJ MARTIN, RB

4. TCU/same 19, TCU/same 1. Kansas/same 13, TCU/same 23, Arkansas/same 93, Texas Tech/same 2, twice/same 55, Texas Tech/same

#82 PARKER KINGSTON, WR

6, WVU/same 57, WVU/same 1, Arkansas/same 42, TCU/same

#83 ISAAC REX, TE

7, Kansas/same 112, SUU/same 1, twice/2, seven times 65, SUU/same

#99 MATA'AVE TA'ASE, TE

1, Arkansas/same 4, Arkansas/same -/-4, Arkansas/same



#0 KODY EPPS, WR 3, Texas Tech/9, Arkansas (22) Rec. 35, Iowa State/125, Arkansas (22) Rec. Yds -/2. Notre Dame (22) Rec. TD 30, Iowa State/53, Notre Dame (22) Long Rec. Rush #1 KEANU HILL, WR Rush yards 3, three times/6, UTU (22) Rush TD 41, twice/160, Wyoming (22) Long Rush 1, SUU/3, UTU (22) 25, SUU/68, Wyoming (22) Rec. #2 CHASE ROBERTS, WR Rec. Yds 6, twice/8, Baylor (22) Rec. TD 131, Cincinnati/same Long Rec. 1, four times/1, six times 59, Cincinnati/twice Rec. #3 AIDAN ROBBINS, RB (at BYU) Rec. Yds 3, WVU/same Rec. TD 31, WVU/same Long Rec. -/-

12, WVU/-17, Texas/same Rec. 58, Iowa State/same Rec. Yds 1, WVU/same Rec. TD 36, Iowa State/same Long Rec.

#5 DARIUS LASSITER, WR (at BYU)

Rec.	8, Kansas/same
Rec. Yds	84, Kansas/same
Rec. TD	1, four times/same
Long Rec.	47, Texas/same

#10 KEDON SLOVIS, QB (at BYU)

Passing attempts	51, Kansas/same
Passing completions	30, Kansas/same
Passing yards	357, Kansas/same
Passing TD	4, SUU/same
Long pass	65, SUU/same
Rush att	6, TCU/same
Rush yds	6, SUU/same
Rush TD	2, Sam Houston/same
Long rush	21, Texas/same

#12 JAKE RETZLAFF, QB (at BYU)

Passing attempts	42, WVU/same
Passing completions	24, WVU/same
Passing yards	210, WVU/same
Passing TD	1, Iowa State/-
Long pass	30, Iowa State/same
Rush att	17, Iowa State/same
Rush yds	64, Iowa State/same
Rush TD	-/-
Long rush	19, Iowa State/same

#17 KEELAN MARION, WR (at BYU)

Rec.	6, WVU/same
Rec. Yds	53, WVU/same
Rec. TD	-/-
Long Rec.	37, twice/same

#20 DEION SMITH, RB (at BYU)

Rec.	3, Texas/same
Rec. Yds	37, Arkansas/same
Rec. TD	1, Arkansas/same
Long Rec.	37, Arkansasn/-
Rush	7, SUU/same
Rush yards	18, Texas/same
Rush TD	1, SUU/same
Long Rush	18, Texas/same

#22 MASON FAKAHUA ne

4, Sam Houston/same	Э
27, Sam Houston/same	е
-/-	-
11, Sam Houston/same	Э

DEFENSIVE PLAYER NOTES - 15



				DEFEN	ISIVE F	PLAYER	NOTA	BLES	BY POSITION/ALPHABETICAL ORDER)
DF	FENSIVE ENDS					Career GS		2023 GS	Notes
13	Bagnah, Isaiah	6-4	235	R-Jr.	34	16	10	8	Boise St transferw/59 tkls & 10 sacks at BSU. 2023, 26 tckls, had strip sack at Texas
92	Batty, Tyler	6-5	270	Jr.	38	30	10	10	14 career sacks &150 tackles; 2023, tops w/7 TFL, 4.5 sacks, c-h 9 tckls (ARK, TTU)
46	Daley, John Henry	6-5	230	Fr.	3	-	3	-	Mission to Brazil, saw action in the three games, with 2 tackles in win over TTU
59	Lutui, Logan	6-2	250	R-Jr.	25	5	8	-	Transfer from Weber State, played in 3 games in 2022 and 7 this year, 1 tackle vs. ISU
93	Mangelson, Blake	6-5	260	Jr.	26	3	10	2	Started two games, including posting career-high 7 tackles at Texas. Has 2 TFL this year
48	Schoonover, Bodie	6-3	250	R-Fr.	8	-	8	-	Played in 1 game in 2022 in redshirt year; 2023, seeing action mostly on special teams
DE	FENSIVE TACKLES			1			1	1	
91	Cravens, Jackson	6-2	305	R-Sr.	36	23	10	10	2-time Academic All-MWC, w/70 tckls at Boise St; 2023: 15 tkls, 3 TFL, 1QBH, 3 PBU
95	Haws, Caden	6-2	310	R-Jr.	46	22	8	1	Started all 13 games in 2022; In 2023: 10 tkls & 1.5 TFL, missed last 2 games w/injury
90	Latu, David	6-4	300	R-So.	19	9	10	-	Snow College transfer had 23 total tackles, 4 TFL, 1.5 sacks at Snow; 2023, 5 tckls
62	Mahe, Atunaisa	6-1	315	R-Sr.	44	15	10	9	13 total tackles last season with 1.5 TFL, has 3 career sacks; 2023, 7 tackles, 1 TFL
96	Mitchell, Bruce	6-4	300	So.	9	-	2	-	Made 3 tackles last season, including 1 TFL; 2023, saw first action the last two weeks
94	Nelson, John	6-4	280	Jr.	33	11	7	-	Registered 28 tackles last season w/6 TFL & 3 sacks; 2023, missed last 3 gms w/injury
99	Singh, Joshua	6-0	275	R-So.	14	-	5	-	Played in 8 games in 2022, mostly special teams; 2023, has 3 tkles, 1 TFL
LI	NEBACKERS						,		
3	Ah You, Chaz	6-2	220	R-Sr.	31	11	2	-	Career 84 total tackles in 31 games, 7.5 TFL and 2 career interceptions
2	Bywater, Ben	6-3	235	R-Jr.	36	24	4	4	Top tackler past 2 years (98 in 2022, 102 in 2021); 2023, 32 in 4 gms, but out/season
16	Glasker, Isaiah	6-5	220	R-Fr.	6	-	6	-	Tall, athletic defender on scout team last year; 2023, returned last 4 weeks after injury
22	Hannemann, Ammon	6-2	220	R-Jr.	24	8	2	-	Started 4 gms at safety in 2022, w/30 tckls; 2023, missed several weeks with injury
53	Jackson, Fisher	6-5	230	Jr.	29	-	6	-	Posted 20 tackles last season at DE/LB with one tackle for loss; 2023, limited action
11	Taggart, Harrison	6-1	235	R-Fr.	13	4	10	4	Transfer played 3 games at Oregon after signing as a 4-star recruit; has 4 starts at MLB
31	Tooley, Max	6-2	225	R-Sr.	58	29	10	8	4 career picks, 2 for TDs last year;2023, 74 tckls tops BYU, 1 INT, 1BPU, 1Sack, 4.5 TFL
10	Vongphachanh, AJ	6-3	235	R-Sr.	50	43	10	10	Utah St's top tackler in 2022, came to BYU w/233 tckls; 2023, 64 tckls, 4, TFL, 5 QBH
	RNERBACKS				1				
19	Bamba, Mory	6-3	180	R-Jr.	11	-	6	1	Last year played in 4 regular season games & the bowl game; 2023, one start at TCU
7	Garrett, Kamden	5-11	185	Sr.	46	20	9	6	All Big Sky HM Weber St transfer; 2023, 21 tckls, 1 TFL, 1 INT, 4PBU; missed TCU game
5	Heckard, Eddie	5-10	190	R-Sr.	59	50	10	8	2022 1st-Tm All-America at Weber St; 2023, 3 INT, 5 PBU, 3 TFL, 1 sack; 2 FF, 1 FR TD
36	Johnson, Evan	6-1	175	R-Fr.	6	-	4	-	Appeared in two games last season; 2023, played vs. SUU, at TCU, vs. TTU, vs. Iowa St.
32	McKenzie, Marcus	5-11	172	Fr.	6	-	6	-	Coverage gunner w/4 simultaneous tackles & fumble recovery; Injured out last 4 games
0	Robinson, Jakob	5-11	170	Jr.	39	21	10	10	8 career picks, including 4 in 2023—had one INT vs. TTU, pick-6 vs Cincy, 2 vs. SHou.
SA	FETIES	_			1	1		1	
25	Alfrey, Talan	6-2	205	R-So.	15	9	1	-	41 tckls, 2 PBU, 1 INT last year; 2023, fallcamp starter injured, saw first action last week
33	Damuni. Raider	6-1	210	Fr.	9	-	9	-	Utah 5A MVP/Timpview HS two-time All-State First-Team honoree; 2023, 19 tackles
15	Ebunoha, Chika	6-0	185	R-Fr.	10	-	5	-	Played in 5 games last season; has played in the five games this season w/ 2 tackles
12	Moore, Malik	6-0	195	R-Sr.	53	23	6	2	Back after last year started the first 4 games at safety before season-ending injury
26	Slade, Ethan	6-0	190	R-So.	23	10	10	10	Last year 17 tackles, 3 PBU, 1 TFL; 2023, as starter has 59 tkls, had 1st INT vs. TTU
38	Wakley, Crew	6-0	203	R-So.	14	5	10	5	Played 4 gms at Utah St in 2021; 2023 career-high 11 tckls vs. TTU; pick at Texas
8	Wall, Tanner	6-1	200	R-So.	18	3	5	3	Moved from WR to S for 2023; started 3 games, with 22 tackles; injured out for season
-	ECIALISTS	1 .							
97	Dunn, Mathias (K)	6-0	205	Fr.	-	-	-	-	5A First Team All-State at Wasatch HS in 2018
24	Rehkow, Ryan (P)	6-5	205	Jr.	48	_	10	-	No. 2 in nation averaging 48.8/punt; Had four kicks with 54.5 average last week
24 44	Ferrin, Will (K)	6-3	175	R-So.	20	_	10		KO specialist at Boise St(61.2 ypk,w/20 TBs); 2023,1st career FG at Ark (43), now 8-11
44 84						-			
04	Riggs, Austin (LS)	6-4	230	Jr.	38	-	10	-	Experienced player serving as primary long snapper now in fourth straight season

DEFENSIVE GAME-BY-GAME STARTERS

GAME		N	T/DE	OE/Nickel	SLB/Nickel	MLB	RLB/NICKEL	CB			CB
Sam Houston	Batty	Mahe	Cravens	Bagnah	Vongphachanh	Bywater	Heckard (CB)	Garrett	M. Moore	Slade	Robinson
Southern Utah	Batty	Mahe	Cravens	Bagnah	Vongphachanh	Bywater	Tooley	Garrett	Wall	Slade	Robinson
at Arkansas	Batty	Haws	Cravens	Bagnah	Vongphachanh	Bywater	Tooley	Heckard	Wakley	Slade	Robinson
at Kansas	Batty	Mahe	Cravens	Bagnah	Vongphachanh	Bywater	Heckard (CB)	Garrett	Wall	Slade	Robinson
Cincinnati	Batty	Mahe	Cravens	Bagnah	Vongphachanh	Taggart	Tooley	Garrett	Wall	Slade	Robinson
at TCU	Batty	Mahe	Cravens	Bagnah	Heckard (CB)	Vongphachanh	Tooley	Bamba	M.Moore	Slade	Robinson
Texas Tech	Batty	Cravens	Mangelson (DE)	Heckard (CB)	Vongphachanh	Taggart	Tooley	Garrett	Wakley	Slade	Robinson
at Texas	Batty	Mahe	Cravens	Mangelson (OE)	Vongphachanh	Taggart	Tooley	Heckard	Wakley	Slade	Robinson
at West Virginai	Batty	Mahe	Cravens	Bagnah	Heckard (CB)	Vongphachanh	Tooley	Garrett	Wakley	Slade	Robinson
Iowa State	Batty	Mahe	Cravens	Bagnah	Vongphachanh	Taggart	Tooley	Heckard	Wakley	Slade	Robinson
Oklahoma											
at Okalahoma State											



#31 | MAX TOOLEY | LB | 6-2 | 225 | R-SR. | BOUNTIFUL, UT | BOUNTIFUL HS



- Parents are Jason and Jennifer and wife's name is Jessica (married July 2023)
 - Major: Geography
 - Missionary Service: served a full-time mission for The Church of Jesus Christ of Latter-day Saints in London, England. Learned and speaks Manderin Chinese on his mission.
 - BYU's active career leader in tackles (293), good for 23rd nationally
 - Ranks 28th among active career leader nationally with seven career interceptions
 - Recorded seventh-career interception in BYU's 38-31 win at Arkansas; now tied for third-most interceptions in BYU history by non-defensive backs. (Others include: Fred Warner, Kyle Van Noy, Jeff Lyman, Carroll Johnson & Larry Miller)
 - Phil Steele Preseason All-Big 12 Fourth Team; had career-high 16 tackles in win over Cincy; 12 at WVU

GP	TOT	SOLO	AST	SACK	FF	FR	YDS	INT	YDS	AVG	TD	LNG	PD
10	74	44	30	1	0	0	0	1	24	24.0	0	24	1

#10 | AJ VONGPHACHANH | LB | 6-3 | 235 | R-SR. | PASCO, WA | UTAH STATE

Parents are Mireya & Chith Vongphachanh

fumbles and three pass breakups.

pass breakups.

• Graduated from Utah State with a degree in international business

• His 287 career tackles ranks No. 29 nationally among all active FBS players

Spanish is his first language: Also knows some Laotian
Led Utah State in tackles in 2022 with 101 stops (36 solo) to go along with two sacks, two forced



GP	TOT	SOLO	AST	SACK	FF	FR	YDS	INT	YDS	AVG	TD	LNG	PD
10	64	26	38	0	0	0	0	0	0	0.0	0	0	0

Utah State career stats include 222 tackles (87 solo) with seven sacks, three forced fumbles and four

Career-high 17 tackles at Nevada (2020); Named Honorable Mention All-Mountain West in 2020.
Six career games with 10 or more tackles, including 10 in wins over Cincinnati and Arkansas

TYLER BATTY | DE | 6-5 | 270 | JR. | PAYSON, UT | PAYSON HS · Parents are Peg and Layne and has two brothers and four sisters Married to Alaina since 2021 Started an equine therapy nonprofit, Edward's Hands, with teammate Austin Riggs Served a mission for The Church of Jesus Christ of Latter-day Saints in Malaga and Madrid Spain Entered this season having played in 28 games, starting 19, for the Cougars (2020-22) Played in and started 12 games in 2022 Finished last season as BYU's fifth-leading tackler with 52 (29 solo), seven tackles-for-loss, two sacks, four guarterback hurries and a fumble recovery "Tyler Batty is a throwback to the 80s and 90s, which BYU fans love...when BYU had greats like Jason Buck, Shawn Knight and Jim Hermann." 」) - ESPN960's Brandon Gurney GP тот SOLO ΔST SACK FF FR YDS INT YDS AVG TD LNG PD 10 44 25 19 4.5 2 0 0.0 0 0 0 0 0

#13 | ISAIAH BAGNAH | DE | 6-4 | 235 | R-JR. | CALGARY, AB | BOISE STATE

- Parents are Tracy Thomann & Albert Bagnah
 - Major: Sociology
 - Business Administration degree from Boise State
 - Grew up playing six different instruments (piano, trumpet, drums, bass, electric and acoustic guitar)
 Speaks French
 - Played in 25 games over four seasons at Boise State
 - Played defensive end and linebacker at Boise State
 - Recorded 59 tackles (32 solo) with 10 sacks and a forced fumble during Boise State career
 - Made 10 tackles (five solo) and a sack four games played (2022)
 - Made 36 tackles (22 solo) with six sacks and a forced fumble (2021)

GP	TOT	SOLO	AST	SACK	FF	FR	YDS	INT	YDS	AVG	TD	LNG	PD
10	26	12	14	1	1	1	0	0	0	0.0	0	0	0

#5 | EDDIE HECKARD | CB | 5-10 | 190 | R-SR. | LAS VEGAS, NV | WEBER STATE

- Mother is Morrissa Trimble and has five siblings
 - Double majored at Weber State in professional sales and mechanical engineering
 - Enters 2023 season with third-highest Pro Football Focus grade among returning Big 12 corners.
 - Recorded 68 tackles (50 solo), two interceptions, seven pass breakups and a sack for Weber State in 2022.
 - Career stats at Weber State include 218 tackles (13 for loss), four sacks, seven interceptions, six
 - forced fumbles and 30 pass breakups.
 - Second all-time at Weber State in career pass breakups

"Eddie has been outstanding. He brings such a toughness and tenacity that it took only one or two practices in the spring for players to realize why I brought him in. He does things the right way. He's intimidating on the football field, he's disciplined, and he's tough"

								- BYU dete	ensive cooral	inator Jay Hi	li on Eaale H	eckard		
GP	TOT	SOLO	AST	SACK	FF	FR	YDS	INT	YDS	AVG	TD	LNG	PD	
10	37	21	16	1	1	1	0	3	55	18.3	0	38	5	Ĺ

#O | JAKOB ROBINSON | CB | 5-11 | 170 | JR. | OREM, UT | UTAH STATE

- Parents are Eric and Janee and has five brothers and one sister
 - Had 2 picks vs. Sam Houston in week 1, his second multiple INT game of his career
 - Became the first BYU player with multiple interceptions in a game (Nov. 20, 2021 at Georgia Southern) since Davan Ghanwoluku did so in 2017
 - Tied for the team lead in interceptions (3) in 2021; already has (4) picks in 2023 to lead team
 - Ranks No. 16 in FBS among active career leaders with 8 career picks • In 2022, totaled 51 tackles, 1.5 tackles-for-loss, five pass breakups, a guarterback hurry, 1 INT
 - Made game-sealing stop with tackle of SMU guarterback Tanner Mordecai on 2-point conversion attempt in 2022 New Mexico Bowl
 - Named Second-Team Freshman All-America by The Athletic (2021). Transferred to BYU in 2021

GP	TOT	SOLO	AST	SACK	FF	FR	YDS	INT	YDS	AVG	TD	LNG	PD
10	53	34	19	0	0	0	0	4	74	18.5	1	42	4

IDEN GARRETT | CB | 5-11 | 181 | R-SR. | LAS VEGAS, NV | WEBER STATE


- Parents are Karen Leggett-Gayden & Michael Gayden
- Major: Business
- Weber State transfer
- Played cornerback for the Wildcats for four years (2019-22), appearing in 37 games
- Tallied 75 career tackles with 53 solo tackles, five tackles for loss, one sack and 14 pass breakups Helped Weber State to two Big Sky Championships and three trips to the FCS playoffs during his time playing for former head coach Jay Hill
- 2022 All-Big Sky honorable mention while helping Weber State to a 10-win season and FCS playoff berth
- Has started 6 of 9 games played at BYU
- Posted 21 tackles. 3 PBU and 1 interception in 2023

GP	TOT	SOLO	AST	SACK	FF	FR	YDS	INT	YDS	AVG	TD	LNG	PD	
9	21	12	9	0	0	0	0	1	0	0.0	0	0	3	

YAN REHKOW | P | 6-5 | 235 | JR. | SPOKANE, WA | CENTRAL VALLEY HS

- Parents are Kim and Freddie and has three brothers,
- Brother Austin played in the NFL as kicker with the Buffalo Bills, New York Giants, and Indianapolis Colts
- Younger brother Landon is also a punter on the team
- Married to Hadlee since 2022
- Served a mission for The Church of Jesus Christ of Latter-day Saints in London, England
- Three-time Ray Guy Award Watch List honoree; Ray Guy National Punter of the Week in Week 1 in 2023
- Has played in 38 games, including all games for the past three consecutive seasons (2020-22)
- Played in all 13 games in 2022, posting 12 punts of over 50 yards and 16 placed inside the 20
- Three-time All-Independent selection
- College Football Network All-Independent First Team (2022)
- Ray Guy National Punter of the Week once this season and three-time Rays 8 honoree for his punting

GP	PUNTS	AVG	LNG	YDS	TB	TB%	IN20	IN20%	ATT	YDS	AVG	NET
10	56	48.8	70	2,735	4	7.14	18	32.14	0	0	0.0	41.6

















DEFENSIVE/SPECIALIST PLAYER NOTES - 18

DEFENSIVE RECORDS SINCE 2000

(Only defensive statistics since 2000 are officially recognized by the NCAA)

		I Career Sacks
1.	30	Jan Jorgensen (2006-09) *Now D-analyst
2.	27	Bronson Kaufusi (2012-15)
3.	26	Kyle Van Noy (2010-13)
	19	Brady Poppinga (2001-04)
5.	17	Corbin Kaufusi (2016-2018)
Indi	ividua	l Career Forced Fumbles
1.	11	Kyle Van Noy (2010-13)
2.	6	Andrew Rich (2008-10)
	6	Aaron Francisco (2001-04)
3.	5	Bronson Kaufusi (2012-2015)
4.	4	Four players tied with 4
Indi	ividua	I Career Fumble Recoveries
1.	7	Dayan Ghanwoloku (2016-19)
2.	6	Jan Jorensen (2006-09)
	6	Shawn Doman (2006-09)
4.	5	Spencer Hadley (2008, 11-13)
	5	Fred Warner (2014-2017)
Indi	ividua	I Career Interceptions
1.	13	Kai Nacua (2013-16) *older brother of Puka
2.	10	Andrew Rich (2008-10)
3.	9	Jernaro Gilford (1999, 2001-03)
4.	8	Jakob Robinson (2021-present)
Indi	ividua	I Career Pass Breakups
1.	23	Robertson Daniel (2013-14)
	23	Daniel Sorensen (2008, 11-13)
3.	21	Brian Logan (2009-10)
4.	20	Preston Hadley (2011-12)
5.	19	Kaleb Hayes (2021-22)
6.	17	Michael Davis (2013-16)
Indi	ividua	I Career Total Tackles
1.	330	
2.	294	
3.	2/5	David Nixon (2003, 06-08)
4.	267	Paul Walkenhorst (2000-05)
5.	264	
		· · · ·

BYU SPECIAL TEAMS BY THE NUMBERS

- 2 Placekicker Will Ferrin has made multiple field goals in three games this year. He was 2 for 2 against Texas, Texas Tech and Kansas this year. He is 8 of 11 overall on the year. He is 5 for 5 below 40 yards 3 of 4 from 40-50 and 0-2 over 50 yards.
- 48.8 Punter Ryan Rehkow is ranked No. 2 nationally averaging 48.8 yards per punt. He was the Ray Guy Award National Punter of the Week and Big 12 Co-Special Teams Player of the Week in Week 1 and is a three-time Ray's 8 Punter honoree this season for his weekly performances.

60+ Ryan Rehkow's has eight kicks over 60 yards this year, 61 vs. lowa St, 70 and 60 vs. Texas Tech, 60 at TCU, 66 vs. Cincinnati, 64 vs. SUU and 65 and 64 vs. Sam Houston. Last year his long punt was 71 yards vs. ECU. In 2021 against Arizona State, Rehkow set sail with an 83-yarder for a new school record.

NOTEABLE DEFENSIVE PLAYERS 2023 GAMES/STARTS/SEASON/CAREER HIGH (@BYU)

DEFENSE		#22 AMI
	JAKOB ROBINSON DB	Tackles Solo
Tackles Solo	10, TTU, at Arkansas /same 8, TTU/same	Assisted
Assisted	6, at Arkansas/same	QBH PBU
TFL QBH	-/1.5 at Oregon (22) 1, SUU/ same	1 00
PBU	1, at Texas, TTU, Cincy,	Tackles
INT	SUU/2, USU (22) 2, SH/ same, also 2, at GSU	Solo
1111	('21)	Assisted Fumble recov
		INT
Tackles	#2 BEN BYWATER LB 10, at KU /14,Boise St. ('21)	PBU
Solo	9, at KU /same	
Assisted TFL	6, SH/9, twice	Tackles
Sack	1.5 at KU /3, Utah State ('21) 1,at KU, SH/same (also Utah	Solo
QBH	St ('21) 1, SH, SUU /same also Boise	Assisted TFL
QDIT	1, 511, 500 /same also boise St. ('21)	Fumble recov
int Pbu	-/1 three times	INT
PDU	1, at KU/1, Utah Tech, at USF (22)	PBU
	5 EDDIE HECKARD, CB	Tackles
	BYU stats	Solo
Tackles Solo	10 ,at WVU/-	Assisted QBH
Assisted	5 at WVU/- 5 at WVU/-	Fumble recov
TFL	2, at Arkansas/-	INT
Sack QBH	1, at Arkansas/- -/-	PBU
FF	1, at Texas, at Arkansas/-	T 11
int Pbu	1, TTU, at TCU, vs. SH/- 1,TTU, Cincy, SH/-	Tackles Solo
#7 K	AMDEN GARRETT, CB	Assisted
	BYU stats-	TFL
Tackles Solo	4,TTU, Cincy, SH/- 4,Cincy, SH/-	Sack
Assisted	3, TTU/-	INT
TFL Sack	1, SH/- -/-	QBH PBU
QBH	-/-	FF
int Pbu	1, SUU/- 1, at Texas, at KU, SUU/	
	VONGPHACHANH, LB	Tackles Solo
#10 A3	BYU stats	Assisted
Tackles Solo	10, Cincy, at Arkansas/- 5, at KU/-	TFL Fumble recov
Assisted	8, Cincy/-	INT
TFL	1.5,at kU/- -/-	PBU
Sack QBH	-/- 2, SUU/-	
int Pbu	-/-	Tasldas
FDU	-/	Tackles Solo
#11 H/ Tackles	ARRISON TAGGART LB	Assisted TFL
Solo	10, vs. Cincy/same 4, vs. Cincy/same	IL
Assisted TFL	6, vs. Cincy/same 0.5, at WVU/same	#6 Tackles
Fumble reco		Solo
INT	-	Assisted
PBU	-	TFL Fumble recov
#1 Tackles	3 ISAIAH BAGNAH, DE 7, Cincy/-	INT PBU
Solo	3, at TCU, vs. Cincy/-	
Assisted TFL	6, at Arkansas/- 1, at Texas/-	#91
Sack	1, at Texas/-	Tackles
QBH INT	1,SH/- -/-	Solo Assisted
PBU	1 at TCU/	TFL
FF FR	1, at Texas/- 1, at Texas/-	Sack QBH
	1, al 16/48/-	INT
		PBU

S 2023 GAMES/STARTS/SEAS	SON/CAREER HIGH (@BYU)
2 AMMON HANNEMANN LB	#92 TYLER BATTY DE
s 1, Cincy /8, Baylor ('22)	Tackles 9, TTU, at Arkansas/same
-/3, at Boise St., Baylor('22) ed 1, Cincy/5, Baylor(-22)	Solo 6, TTU/same Assisted 5, at Arkansas/same (3 times)
- /1, Boise St.('21)	Sack 1.5, at ARK/ 3, LA Tech ('20)
- /1, Boise St. ('21)	TFL 1.5, at ARK, SH/3, LA Tech ('20) QBH 2, SH/twice
#25 TALAN ALFREY S	F. Fumble 1, TTU, at ARK /1, Utah St.
s 1, Iowa St/10, USU (22) -/5, USU (22)	('21) FR 1, at ARK/1 at BSU (22)
ed 1, Iowa St/5, USU (22)	1, at Aniv 1 at Doo (22)
e recovery -/1, USU (22) -/1, at Liberty (22)	#93 BLAKE MANGELSON DE Tackles 7. at Texas/-
1,Utah Tech, Arkansas (22)	Solo 2, at Texas, TTU, vs. SUU/-
#26 ETHAN SLADE S	Assisted 5, at Texas/- TFL 1, at Kansas/-
s 8, at WV, at TCU, at Arkansas/	Sack 0.5, at ARK/-
same	Fumble recovery -
7, at TCU/same 5, at Arkansas/same	INT - PBU 1, at Texas, TTU/-
1, vs. SH/same	
e recovery - 1, TTU/same	#94 JOHN NELSON DT Tackles 3, Cincy/5, twice
1, TTU/same	Solo 1, Cincy, at KU/4, twice
#27 PRESTON REX S	Assisted 2, Cincy/2, USU (22) Sack -/1, three times
s 8 at TCU/ same	TFL 0.5, at ARK/1 (6 times)
5, at TCU/same 3, at TCU/same	QBH 2, SH/2, Arkansas (22) PBU 2, at TCU/same
1, at TCU/same	2,at 100/34110
e recovery -	#95 CADEN HAWS DT
-	Tackles 3, Cincy, SUU/8, vs. UAB ('21) Solo 2, SUU/5, BU
#31 MAX TOOLEY LB	Assisted 3, Cincy/6, vs. UAB ('21)
s 16, Cincy/same	TFL 1, SUU/same (four times) Sack -/1, BU (22)
9, at WVU, Cincy/three times, also at USC ('21)	QBH -/1, Boise St. ('21)
ed 7, Clncy/same	PBU -/1, twice FR -/1, at Liberty
1.5, Iowa St, at Arkansas/2, USU	
1, at Arkansas/same (3 times)	SPECIALISTS
1, at Arkansas/same (3 times) 1, at Arkansas/same (7 times)	#17 KEELAN MARION KR
1, at Arkansas/same (3 times)	
1, at Arkansas/same (3 times) 1, at Arkansas/same (7 times) -/2, UCF ('20)	#17 KEELAN MARION KR Kick Returns 5, at Texas/ same
1, at Arkansas/same (3 times) 1, at Arkansas/same (7 times) -/2, UCF ('20) 1, at Arkansas/same (6 times) -/1, Arkansas #38 CREW WAKLEY S	#17 KEELAN MARION KRKick Returns5, at Texas/ sameKick Ret Yards105, at Texas/sameLong Kick Ret40, at TCU/same
1, at Arkansas/same (3 times) 1, at Arkansas/same (7 times) -/2, UCF ('20) 1, at Arkansas/same (6 times) -/1, Arkansas #38 CREW WAKLEY S s 11, TTU/-	#17 KEELAN MARION KRKick Returns5, at Texas/ sameKick Ret Yards105, at Texas/sameLong Kick Ret40, at TCU/same#23 HOBBS NYBERG PR/KR
1, at Arkansas/same (3 times) 1, at Arkansas/same (7 times) -/2, UCF ('20) 1, at Arkansas/same (6 times) -/1, Arkansas #38 CREW WAKLEY S s 11, TTU/- 5, TTU/- ed 6, at Texas, TTU/-	#17 KEELAN MARION KR Kick Returns 5, at Texas/ same Kick Ret. Yards 105, at Texas/same Long Kick Ret 40, at TCU/same #23 HOBBS NYBERG PR/KR Punt Returns 5, SH /4Same Punt Ret. Yds 22, SH/51, USF ('21)
1, at Arkansas/same (3 times) 1, at Arkansas/same (7 times) -/2, UCF ('20) 1, at Arkansas/same (6 times) -/1, Arkansas #38 CREW WAKLEY S s 11, TTU/- 5, TTU/- ed 6, at Texas, TTU/- 1.5, at Texas/-	#17 KEELAN MARION KR Kick Returns 5, at Texas/ same Kick Ret Yards 105, at Texas/same Long Kick Ret 40, at TCU/same #23 HOBBS NYBERG PR/KR Punt Returns 5, SH /4Same Punt Returns 5, SH /4Same Punt Ret. Yds 22, SH/51, USF ('21) Long Punt Ret 14, SH/42, twice
1, at Arkansas/same (3 times) 1, at Arkansas/same (7 times) -/2, UCF ('20) 1, at Arkansas/same (6 times) -/1, Arkansas #38 CREW WAKLEY S s 11, TTU/- 5, TTU/- ed 6, at Texas, TTU/- 1.5, at Texas/- e recovery - 1, at Texas/-	#17 KEELAN MARION KRKick Returns5, at Texas/ sameKick Ret Yards105, at Texas/sameLong Kick Ret40, at TCU/same#23 HOBBS NYBERG PR/KRPunt Returns5, SH /4SamePunt Returns5, SH /4SamePunt Ret. Yds22, SH/51, USF ('21)Long Punt Ret14, SH/42, twiceKick Returns1, at WVU, at TCU/4, UtahTech (22)
1, at Arkansas/same (3 times) 1, at Arkansas/same (7 times) -/2, UCF ('20) 1, at Arkansas/same (6 times) -/1, Arkansas #38 CREW WAKLEY S s 11, TTU/- d 6, at Texas, TTU/- 1.5, at Texas/- 1, lowa St, atWVU, at Texas, 1, lowa St, atWVU, at Texas,	#17 KEELAN MARION KR Kick Returns 5, at Texas/same Kick Ret.Yards 105, at Texas/same Long Kick Ret 40, at TCU/same #23 HOBBS NYBERG PR/KR Punt Returns 5, SH /4Same Punt Ret.Yds 22, SH/51, USF (°21) Long Punt Ret 14, SH/42, twice Kick Returns 1, at WVU, at TCU/4, Utah Tech (22) Kick Ret.Yards Punt Ret.Ydrds 29 at WWU/87, Utah Tech (22)
1, at Arkansas/same (3 times) 1, at Arkansas/same (7 times) -/2, UCF ('20) 1, at Arkansas/same (6 times) -/1, Arkansas #38 CREW WAKLEY S s 11, TTU/- 1.5, at Texas/- t recovery - 1, at Texas/- 1, lowa St, atWVU, at Texas, TTU/-	#17 KEELAN MARION KRKick Returns5, at Texas/ sameKick Ret Yards105, at Texas/sameLong Kick Ret40, at TCU/same#23 HOBBS NYBERG PR/KRPunt Returns5, SH /4SamePunt Returns5, SH /4SamePunt Ret. Yds22, SH/51, USF ('21)Long Punt Ret14, SH/42, twiceKick Returns1, at WVU, at TCU/4, UtahTech (22)
1, at Arkansas/same (3 times) 1, at Arkansas/same (7 times) -/2, UCF ('20) 1, at Arkansas/same (6 times) -/1, Arkansas #38 CREW WAKLEY S s 11, TTU/- 5, TTU/- ad 6, at Texas, TTU/- e recovery 1, at Texas/- 1, lowa St, atWVU, at Texas, TTU/- #54 SIALE ESERA LB	#17 KEELAN MARION KRKick Returns Kick Ret. Yards Long Kick Ret5, at Texas/same 105, at Texas/same 40, at TCU/same#23 HOBBS NYBERG PR/KRPunt Returns Punt Ret. Yds Long Punt Ret5, SH /4Same 22, SH/51, USF ('21) 14, SH/42, twice 14, SH/42, twice tick ReturnsKick Returns Kick Ret. Yards Long Kick Ret29 at WUU/87, Utah Tech ('22) 29, at WUU/42, Utah TechKick Ret. Yards Long Kick Ret29 at WUU/42, Utah Tech#82 PARKER KINGSTON KR
1, at Arkansas/same (3 times) 1, at Arkansas/same (7 times) -/2, UCF ('20) 1, at Arkansas/same (6 times) -/1, Arkansas #38 CREW WAKLEY S s 11, TTU/- d 6, at Texas, TTU/- e recovery - 1, at Texas/- 1, lowa St, atWVU, at Texas, TTU/- #54 SIALE ESERA LB s 8 at Texas/same 2, lowa St, TTU, at TCU/same	#17 KEELAN MARION KRKick Returns5, at Texas/sameKick Ret.Yards105, at Texas/sameLong Kick Ret40, at TCU/same#23 HOBBS NYBERG PR/KRPunt Returns5, SH /4SamePunt Ret.Yds22, SH/51, USF (*21)Long Punt Ret14, SH/42, twiceKick Returns1, at WVU, at TCU/4, Utah Tech (22)Kick Ret.Yards29 at WVU/87, Utah Tech (22)Long Kick Ret29, at WVU/42, Utah Tech
1, at Arkansas/same (3 times) 1, at Arkansas/same (7 times) -/2, UCF ('20) 1, at Arkansas/same (6 times) -/1, Arkansas #38 CREW WAKLEY S s 11, TTU/- d 6, at Texas, TTU/- e recovery 1, at Texas/- 1, lowa St, atWVU, at Texas, TTU/- #54 SIALE ESERA LB s 8 at Texas/same 2, lowa St., TTU, at TCU/same ed 8 at Texas/same	#17 KEELAN MARION KRKick Returns5, at Texas/ sameKick Ret.Yards105, at Texas/sameLong Kick Ret40, at TCU/same#23 HOBBS NYBERG PR/KRPunt Returns5, SH /4SamePunt Ret.Yds22, SH/51, USF (21)Long Punt Ret14, SH/42, twiceKick Ret.Yards29 at WVU/87, Utah Tech (22)Long Kick Ret29 at WVU/87, Utah Tech (22)Long Kick Ret3, SUU/sameKick Returns3, SUU/sameKick Returns3, SUU/sameKick Ret.Yards87, SUU/sameLong Kick Ret41, SUU/same
1, at Arkansas/same (3 times) 1, at Arkansas/same (7 times) -/2, UCF ('20) 1, at Arkansas/same (6 times) -/1, Arkansas #38 CREW WAKLEY S s 11, TTU/- 5, TTU/- ad 6, at Texas, TTU/- 1.5, at Texas/- 1, lowa St, atWVU, at Texas, TTU/- #54 SIALE ESERA LB s 8 at Texas/same 2, lowa St, TTU, at Texas/same 1, at Texas/same 1, at Texas/same	#17 KEELAN MARION KRKick Returns5, at Texas/sameKick Ret.Yards105, at Texas/sameLong Kick Ret40, at TCU/same#23 HOBBS NYBERG PR/KRPunt Returns5, SH /4SamePunt Ret.Yds22, SH/51, USF ('21)Long Punt Ret14, SH/42, twiceKick Returns1, at WVU, at TCU/4, UtahTech (22)Long Kick Ret29 at WVU/87, Utah Tech (22)Long Kick Ret3, SUU/ sameKick Returns3, SUU/ sameKick Returns3, SUU/ sameKick Returns3, SUU/ sameKick Returns2, at Texas/samePunt Ret urns2, at Texas/same
1, at Arkansas/same (3 times) 1, at Arkansas/same (7 times) -/2, UCF ('20) 1, at Arkansas/same (6 times) -/1, Arkansas #38 CREW WAKLEY S s 11, TTU/- bd 6, at Texas, TTU/- e recovery 1, at Texas/- 1, lowa St, atWVU, at Texas, TTU/- #54 SIALE ESERA LB s 8 at Texas/same 2, lowa St, TTU, at TCU/same at Texas/same 1, at Texas/same 1, at Texas/same 1, at Texas/same	#17 KEELAN MARION KRKick Returns5, at Texas/ sameKick Ret.Yards105, at Texas/sameLong Kick Ret40, at TCU/same#23 HOBBS NYBERG PR/KRPunt Returns5, SH /4SamePunt Ret.Yds22, SH/51, USF (21)Long Punt Ret14, SH/42, twiceKick Ret.Yards29 at WVU/87, Utah Tech (22)Long Kick Ret29 at WVU/87, Utah Tech (22)Long Kick Ret3, SUU/sameKick Returns3, SUU/sameKick Returns3, SUU/sameKick Ret.Yards87, SUU/sameLong Kick Ret41, SUU/same
1, at Arkansas/same (3 times) 1, at Arkansas/same (7 times) -/2, UCF ('20) 1, at Arkansas/same (6 times) -/1, Arkansas #38 CREW WAKLEY S s 11, TTU/- d 6, at Texas, TTU/- ed 6, at Texas, TTU/- t, towa St, at Texas/- 1, lowa St, at WVU, at Texas, TTU/- #54 SIALE ESERA LB s 8 at Texas/same 2, lowa St, TTU, at TCU/same ad 8 at Texas/same 1, at Texas/same 2, lowa St, TTU, at TCU/same 8 at Texas/same 1, at Texas/same 3 at Texas/same 1, at Texas, rame 462 ATUNAISA MAHE DT s 2, at Texas, vs. Cincy/-	#17 KEELAN MARION KRKick Returns Kick Ret. Yards Long Kick Ret5, at Texas/same 105, at Texas/same 40, at TCU/same#23 HOBBS NYBERG PR/KRPunt Returns Punt Ret. Yds Long Punt Ret5, SH /4Same 22, SH/51, USF ('21) Long Punt Ret 1, at WVU, at TCU/4, Utah Tech (22)Kick Ret.Yards Long Kick Ret29 at WWU/87, Utah Tech (22) 29, at WVU/42, Utah TechKick Ret.Yards Kick Ret.Yards Long Kick Ret3, SUU/ same 41, SUU/same 29, at WU/42, Utah TechKick Ret.Yards Long Kick Ret3, SUU/ same 41, SUU/same 2, at Texas/same Long Vick RetPunt Returns Long Kick Ret2, at Texas/same 12, at Texas/same Long Punt Ret
1, at Arkansas/same (3 times) 1, at Arkansas/same (7 times) -/2, UCF ('20) 1, at Arkansas/same (6 times) -/1, Arkansas #38 CREW WAKLEY S s 11, TTU/- 5, TTU/- ed 6, at Texas, TTU/- e recovery 1, at Texas/- 1, lowa St, atWVU, at Texas, TTU/- #54 SIALE ESERA LB s 8 at Texas/same 2, lowa St, TTU, at TCU/same ad 8 at Texas/same 1, at Texas/same 2, lowa St, AtTUN, at Texas/same 1, at Texas, same 2, at Texas, vs. Cincy/-	#17 KEELAN MARION KRKick Returns Kick Ret Yards5, at Texas/same 105, at Texas/same 40, at TCU/same#23 HOBBS NYBERG PR/KRPunt Returns Punt Ret. Yds Kick Returns5, SH /4Same 22, SH/51, USF ('21) 10g Punt Ret 14, SH/42, twice 1, at WVU, at TCU/4, Utah Tech (22) Kick Ret Yards Long Kick Ret#82 PARKER KINGSTON KRKick Ret Yards Kick Ret Yards Long Kick Ret 9, at WVU/42, Utah Tech 29, at WU/42, Utah Tech 29, at WU/42, Utah Tech 29, at Texas/same Long Kick Ret 9, at Texas/same Punt Ret. Yrds 18, at Texas/same Long Punt Ret#82 PARKER KINGSTON KR Kick Ret Yards Long Kick Ret 9, SHU/ Same Long Nick Ret 12, at Texas/same 12, at Texas/same Punt Ret. Yrds 18, at Texas/same Punt Ret. Yrds 18, at Texas/same Punt Ret. Same Long Punt Ret#82 PARKER KINGSTON KR Kick Ret Yards Long Kick Ret 9, SHU/Same Long Punt Ret#84 PRAN REHKOW P PuntsPunts9, SHU/Same
1, at Arkansas/same (3 times) 1, at Arkansas/same (7 times) -/2, UCF ('20) 1, at Arkansas/same (6 times) -/1, Arkansas #38 CREW WAKLEY S s 11, TTU/- d 6, at Texas, TTU/- et d 6, at Texas, TTU/- t, 5, TTU/- et d 6, at Texas, TTU/- 1, 5, at Texas/- 1, lowa St, at WVU, at Texas, TTU/- #54 SIALE ESERA LB s 8 at Texas/same 2, lowa St, TTU, at TCU/same d 8 at Texas/same 1, at Texas/same 2, lowa St, TTU, at TCU/same d 8 at Texas/same 1, at Texas/same 2, lowa St, TTU, at TCU/same d 8 at Texas/same 1, at Texas/same 2, at Texas, vs. Cincy/- /- d 2, at Texas, vs. Cincy/-	#17 KEELAN MARION KRKick Returns5, at Texas/sameLong Kick Ret105, at Texas/sameLong Kick Ret40, at TCU/same#23 HOBBS NYBERG PR/KRPunt Returns5, SH /4SamePunt Returns5, SH /4SamePunt Ret. Yds22, SH/51, USF ('21)Long Punt Ret14, SH/42, twiceKick Returns1, at WVU, at TCU/4, UtahTech (22)Kick Ret. Yards29 at WVU/87, Utah Tech (22)Long Kick Ret29 at WVU/42, Utah Tech (22)Long Kick Ret29, at WVU/42, Utah Tech (22)Long Kick Ret87, SUU/ sameKick Returns3, SUU/ sameKick Returns2, at Texas/sameLong Kick Ret41, SUU/samePunt Returns2, at Texas/sameLong Punt Ret18, at Texas/sameLong Punt Ret12, at Texas/sameLong Punt Ret12, at Texas/sameLong Punt Ret9, SHU/samePunt S9, SHU/samePunts9, SHU/samePunt Yards479, SHU/same
1, at Arkansas/same (3 times) 1, at Arkansas/same (7 times) -/2, UCF ('20) 1, at Arkansas/same (6 times) -/1, Arkansas #38 CREW WAKLEY S s 11, TTU/- 5, TTU- ed 6, at Texas, TTU/- ed 6, at Texas, TTU/- t, at Texas/- 1, lowa St, atWVU, at Texas, TTU/- #54 SIALE ESERA LB s 8 at Texas/same 2, lowa St, TTU, at TCU/same at Texas/same 1, at Texas/same 2, lowa St, TTU, at TCU/same at Texas/same 462 ATUNAISA MAHE DT s 2, at Texas, vs. Cincy/- o, 5, at Texas, vs. SUU/- e recovery -	#17 KEELAN MARION KRKick Returns5, at Texas/sameKick Ret.Yards105, at Texas/sameLong Kick Ret40, at TCU/same#23 HOBBS NYBERG PR/KRPunt Returns5, SH /4SamePunt Ret. Yds22, SH/51, USF ('21)Long Punt Ret14, SH/42, twiceKick Returns1, at WVU, at TCU/4, UtahTech (22)Long Kick Ret29 at WWU/87, Utah Tech (22)Long Kick Ret29 at WWU/82, Utah Tech#82 PARKER KINGSTON KRKick Returns3, SUU/ sameLong Kick Ret41, SUU/sameLong Kick Ret41, SUU/samePunt Returns2, at Texas/sameLong Kick Ret18, at Texas/sameLong Punt Ret12, at Texas/sameLong Punt Ret12, at Texas/sameLong Punt Ret9, SHU/samePunts9, SHU/samePunt S479, SHU/sameLong Punt70, TTU/83, ASU (2021)Inside 204, SHU/same
1, at Arkansas/same (3 times) 1, at Arkansas/same (7 times) -/2, UCF ('20) 1, at Arkansas/same (6 times) -/1, Arkansas #38 CREW WAKLEY S s 11, TTU/- d 6, at Texas, TTU/- e d 6, at Texas, TTU/- t, f, at Texas/- 1, lowa St, at WVU, at Texas, TTU/- #54 SIALE ESERA LB s 8 at Texas/same 2, lowa St, TTU, at TCU/same ed 8 at Texas/same 1, at Texas/same 2, lowa St, TTU, at TCU/same ed 8 at Texas/same 1, at Texas/same 2, lowa St, TTU, at TCU/same ed 8 at Texas/same 1, at Texas/same 462 ATUNAISA MAHE DT s 2, at Texas, vs. Cincy/- 0, 5, at Texas, vs. SUU/- e recovery -	#17 KEELAN MARION KRKick Returns5, at Texas/sameKick Ret. Yards105, at Texas/sameLong Kick Ret40, at TCU/same#23 HOBBS NYBERG PR/KRPunt Returns5, SH /4SamePunt Ret. Yds22, SH/51, USF ('21)Long Punt Ret14, SH/42, twiceKick Returns1, at WVU, at TCU/4, UtahTech (22)Long Kick Ret29 at WVU/87, Utah Tech (22)Long Kick Ret29 at WVU/87, Utah Tech (22)Long Kick Ret3, SUU/ sameKick Returns3, SUU/ sameLong Kick Ret41, SUU/sameLong Kick Ret41, SUU/sameLong Kick Ret18, at Texas/sameLong Vick Ret12, at Texas/sameLong Punt Ret9, SHU/samePunt S9, SHU/sameLong Punt To, TTU/83, ASU (2021)Inside 204, SHU/samePunt Avg./game (min3)54.5 on 4, lowa
1, at Arkansas/same (3 times) 1, at Arkansas/same (7 times) -/2, UCF ('20) 1, at Arkansas/same (6 times) -/1, Arkansas #38 CREW WAKLEY S s 11, TTU/- 5, TTU- ed 6, at Texas, TTU/- ed 6, at Texas, TTU/- t, at Texas/- 1, lowa St, atWVU, at Texas, TTU/- #54 SIALE ESERA LB s 8 at Texas/same 2, lowa St, TTU, at TCU/same 2, lowa St, TTU, at Texas/same 1, at Texas/same 462 ATUNAISA MAHE DT s 2, at Texas, vs. Cincy/- 0.5, at Texas, vs. SUU/- e recovery - 472 473 474 475 475 475 475 475 475 475	#17 KEELAN MARION KRKick Returns5, at Texas/sameKick Ret.Yards105, at Texas/sameLong Kick Ret40, at TCU/same#23 HOBBS NYBERG PR/KRPunt Returns5, SH /4SamePunt Ret. Yds22, SH/51, USF ('21)Long Punt Ret14, SH/42, twiceKick Returns1, at WVU, at TCU/4, UtahTech (22)Long Kick Ret29 at WWU/87, Utah Tech (22)Long Kick Ret29 at WWU/82, Utah Tech#82 PARKER KINGSTON KRKick Returns3, SUU/ sameLong Kick Ret41, SUU/sameLong Kick Ret41, SUU/samePunt Returns2, at Texas/sameLong Kick Ret18, at Texas/sameLong Punt Ret12, at Texas/sameLong Punt Ret12, at Texas/sameLong Punt Ret9, SHU/samePunts9, SHU/samePunt S479, SHU/sameLong Punt70, TTU/83, ASU (2021)Inside 204, SHU/same
1, at Arkansas/same (3 times) 1, at Arkansas/same (7 times) -/2, UCF ('20) 1, at Arkansas/same (6 times) -/1, Arkansas #38 CREW WAKLEY S s 11, TTU/- bd 6, at Texas, TTU/- e recovery 1, at Texas/- t, lowa St, atWVU, at Texas, TTU/- #54 SIALE ESERA LB s 8 at Texas/same 2, lowa St, atWVU, at Texas, TTU/- #54 SIALE ESERA LB s 8 at Texas/same 2, lowa St, TTU, at TCU/same at Texas/same 1, at Texas, vs. Cincy/- (- d 2, at Texas, vs. Cincy/- 0.5, at Texas, vs. SUU/- e recovery - at Texas, vs. SUU/- 0, 5, at Texas, vs. SUU/- e recovery - #91 JACKSON CRAVENS, BYU STATS s 3, lowa St/-	#17 KEELAN MARION KRKick Returns5, at Texas/sameKick Ret.Yards105, at Texas/sameLong Kick Ret40, at TCU/same#23 HOBBS NYBERG PR/KRPunt Returns5, SH /4SamePunt Ret.Yds22, SH/51, USF ('21)Long Punt Ret14, SH/42, twiceKick Returns1, at WVU, at TCU/4, UtahComp Kick Ret Yards29 at WVU/87, Utah Tech (22)Long Kick Ret29, at WU/87, Utah Tech (22)Long Kick Ret29, at WU/42, Utah Tech (22)Long Kick Ret3, SUU/ sameKick Returns3, SUU/ sameLong Kick Ret41, SUU/sameLong Punt Ret12, at Texas/samePunt Ret.Yrds18, at Texas/sameLong Punt Ret12, at Texas/sameLong Punt Ret9, SHU/sameLong Punt Ret9, SHU/sameLong Punt T70, TTU/83, ASU (2021)Inside 204, SHU/sameLong Punt Avg./game (min3)54.5 on 4, IowaSt / 58.75 on 4, SMU New Mexico Bowl(2022)
1, at Arkansas/same (3 times) 1, at Arkansas/same (7 times) -/2, UCF ('20) 1, at Arkansas/same (6 times) -/1, Arkansas #38 CREW WAKLEY S s 11, TTU/- 5, TTU/- ed 6, at Texas, TTU/- e recovery 1, at Texas/- 1, lowa St, at WVU, at Texas, TTU/- #54 SIALE ESERA LB s 8 at Texas/same 2, lowa St, TTU, at TCU/same 8 at Texas/same 2, lowa St, TTU, at TCU/same 8 at Texas/same 1, at Texas/same 2, lowa St, TTU, at TCU/same 8 at Texas/same 462 ATUNAISA MAHE DT s 2, at Texas, vs. Cincy/- 0, 5, at Texas, vs. Cincy/- 0, 5, at Texas, vs. Cincy/- 0, 5, at Texas, vs. SUU/- e recovery - + #91 JACKSON CRAVENS, BYU STATS s 3, lowa St, 1, lowa St, at Texas, at KU/- ed 2, lowa St, TTU, at ARK, SH/-	#17 KEELAN MARION KRKick Returns5, at Texas/sameKick Ret. Yards105, at Texas/sameLong Kick Ret40, at TCU/same#23 HOBBS NYBERG PR/KRPunt Returns5, SH /4SamePunt Ret. Yds22, SH/51, USF ('21)Long Punt Ret14, SH/42, twiceKick Returns1, at WVU, at TCU/4, UtahTech (22)Kick Ret. Yards29 at WVU/87, Utah Tech (22)Long Kick Ret29 at WVU/87, Utah Tech (22)Long Kick Ret29, at WU/42, Utah Tech (22)Long Kick Ret3, SUU/ sameKick Ret Yards87, SUU/ sameLong Kick Ret41, SUU/sameLong Vint Ret12, at Texas/samePunt Ret. Yrds18, at Texas/sameLong Punt Ret12, at Texas/sameLong Punt Ret12, at Texas/sameLong Punt Ret9, SHU/sameLong Punt Ret9, SHU/sameLong Punt To, TTU/83, ASU (2021)Inside 204, SHU/sameLong Punt Arg/, game (min3)54.5 on 4, lowaSt / 58.75 on 4, SMU New Mexico Bowl
1, at Arkansas/same (3 times) 1, at Arkansas/same (7 times) -/2, UCF (20) 1, at Arkansas/same (6 times) -/1, Arkansas #38 CREW WAKLEY S s 11, TTU/- bd 6, at Texas, TTU/- 1.5, at Texas/- 1, lowa St, atWVU, at Texas, TTU/- #54 SIALE ESERA LB s 8 at Texas/same 2, lowa St, TTU, at TCU/same 2, lowa St, TTU, at Texas/same #62 ATUNAISA MAHE DT s 2, at Texas, vs. Cincy/- bd 2, at Texas, vs. Cincy/- c/- cd 2, at Texas, vs. Cincy/- bd 2, at Texas, vs. Cincy/- c/- cd 2, at Texas, vs. Cincy/- bd 3 at Texas, vs. Cincy/- c/- c/- ad 2, at Texas, vs. Cincy/- c/- bd 3 at Texas, vs. Cincy/- c/- c/- ad 2, at Texas, vs. Cincy/- c/- c/- ad 2, at Texas, vs. Cincy/- c/- c/- ad 2, at Texas, vs. Cincy/- c/- c/- c/- c/- c/- c/- c/- c	#17 KEELAN MARION KRKick Returns5, at Texas/sameKick Ret. Yards105, at Texas/sameLong Kick Ret40, at TCU/same#23 HOBBS NYBERG PR/KRPunt Returns5, SH /4SamePunt Ret. Yds22, SH/51, USF ('21)Long Punt Ret14, SH/42, twiceKick Returns1, at WVU, at TCU/4, UtahTech (22)Long Kick Ret29 at WWU/87, Utah Tech (22)Long Kick Ret29 at WWU/87, Utah Tech (22)Long Kick Ret3, SUU/ sameKick Returns3, SUU/ sameKick RetYards87, SUU/ sameLong Kick Ret41, SUU/samePunt Ret. Yrds18, at Texas/sameLong Kick Ret12, at Texas/sameLong Punt Ret12, at Texas/sameLong Punt70, TTU/83, ASU (2021)Inside 204, SHU/samePunt Avg./game (min3)54.5 on 4, lowaSt / 58.75 on 4, SMU New Mexico Bowl (2022)#44 WILL FERRIN KFGM2, at Texas, TTU, at KU/sameFGA2, at Texas, TTU, at KU/same
1, at Arkansas/same (3 times) 1, at Arkansas/same (7 times) -/2, UCF ('20) 1, at Arkansas/same (6 times) -/1, Arkansas #38 CREW WAKLEY S s 11, TTU/- bd 6, at Texas, TTU/- e recovery 1, at Texas/- 1, lowa St, atWVU, at Texas, TTU/- #54 SIALE ESERA LB s 8 at Texas/same 2, lowa St, TTU, at TCU/same d 8 at Texas/same 1, at Texas/same 2, lowa St, TTU, at TCU/same d 2, at Texas, vs. Cincy/- /- d 2, at Texas, vs. Cincy/- /- d 2, at Texas, vs. Cincy/- /- d 2, at Texas, vs. Cincy/- s 2, at Texas, vs. Cincy/- /- d 2, at Texas, vs. Cincy/- - #91 JACKSON CRAVENS, BYU STATS s 3, lowa St/- 1, lowa St, at Texas, at KU/- d 2, lowa St, TTU, at ARK, SH/- 1, lowa St/- 1, lowa St/- 1, lowa St/- 1, lowa St/- -/-	#17 KEELAN MARION KRKick Returns5, at Texas/sameKick Ret.Yards105, at Texas/sameLong Kick Ret40, at TCU/same#23 HOBBS NYBERG PR/KRPunt Returns5, SH /4SamePunt Ret.Yds22, SH/51, USF ('21)Long Punt Ret14, SH/42, twiceKick Returns1, at WU, at TCU/4, UtahComp Kick Ret29 at WWU/87, Utah Tech (22)Long Kick Ret29 at WWU/87, Utah Tech (22)Long Kick Ret29 at WWU/87, Utah Tech (22)Long Kick Ret3, SUU/ sameKick Returns3, SUU/ sameKick RetYards87, SUU/ sameLong Kick Ret41, SUU/sameLong Kick Ret12, at Texas/samePunt Ret. Yrds18, at Texas/sameLong Punt Ret12, at Texas/sameLong Punt Ret12, at Texas/sameLong Punt Ret12, at Texas/sameLong Punt To, TTU/83, ASU (2021)Inside 204, SHU/samePunt Avg./game (min3)54.5 on 4, IowaSt / 58.75 on 4, SMU New Mexico Bowl(2022)#44 WILL FERRIN KFGM2, at Texas, TTU, at KU/same
1, at Arkansas/same (3 times) 1, at Arkansas/same (7 times) -/2, UCF ('20) 1, at Arkansas/same (6 times) -/1, Arkansas #38 CREW WAKLEY S s 11, TTU/- 5, TTU- ad 6, at Texas, TTU/- ad 6, at Texas, TTU/- t, at Texas/- 1, lowa St, atWVU, at Texas, TTU/- #54 SIALE ESERA LB s 8 at Texas/same 2, lowa St, TTU, at TCU/same ad 8 at Texas/same 1, at Texas/same 2, lowa St, TTU, at TCU/same ad 2, at Texas, vs. Cincy/- o.5, at Texas, vs. Cincy/- o.5, at Texas, vs. SUU/- e recovery - #91 JACKSON CRAVENS, BYU STATS s 3, lowa St/- 1, lowa St, at Texas, at KU/- ad 2, lowa St, TTU, at ARK, SH/- d 2, lowa St, TTU, at ARK, SH/- ad 2, lowa St, TTU, at ARK, SH/- bu 2, lowa St, TTU, at ARK, SH/- 1, lowa St, at Texas, vs. Cincy/- 1, lowa St, at Texas, VS, Cincy/- 1, lowa St/- 1, lowa St/-	#17 KEELAN MARION KRKick Returns5, at Texas/sameKick Ret.Yards105, at Texas/sameLong Kick Ret40, at TCU/same#23 HOBBS NYBERG PR/KRPunt Returns5, SH /4SamePunt Ret. Yds22, SH/51, USF (21)Long Punt Ret14, SH/42, twiceKick Returns1, at WVU, at TCU/4, UtahTech (22)Long Kick Ret29 at WWU/87, Utah Tech (22)Long Kick Ret29 at WWU/87, Utah Tech (22)Long Kick Ret29 at WWU/87, Utah Tech (22)Long Kick Ret3, SUU/ sameLong Kick Ret3, SUU/ sameLong Kick Ret3, SUU/ sameLong Kick Ret41, SUU/samePunt Returns2, at Texas/sameLong Kick Ret12, at Texas/sameLong Punt Ret12, at Texas/sameLong Punt Ret12, at Texas/sameLong Punt Ret70, TTU/83, ASU (2021)Inside 204, SHU/samePunt Ago_/game (min3)54.5 on 4, IowaSt / 58.75 on 4, SMU New Mexico Bowl (2022)#44 WILL FERFIN KFGM2, at Texas, TTU, at KU/sameFGA2, at Texas, TTU, at KU/sameLong FG46, at TCU/same

COACH SITAKE - 19

KALANI SITAKE - HEAD COACH

YEARS AT BYU: 8th year at BYU (61-39) YEARS OVERALL: 8th year as head coach, 23 years in coaching



Kalani Sitake (pronounced kah-lah-nee see-tah-kay) is in his eighth season overseeing the BYU football program in 2023.

In his 23rd overall season as a coach, Sitake leads the program he once played for under legendary Hall of Fame coach LaVell Edwards. A former Cougar running back (1994, 1997-2000), Sitake is the 14th head coach in BYU history and just the fourth since 1972, when Edwards took over the program. Sitake is the first former player under Edwards to be named head coach at BYU.

Entering the year with a record of 56-34, including a 29-9 resume over the prior three seasons, Sitake and his program moved from the ranks of FBS independents to join the Big 12 Conference in 2023.

During his tenure, Sitake has helped the Cougars achieve notable wins over Baylor, Wisconsin, Michigan State, Mississippi State, Tennessee, USC, Utah, Arizona, Arizona State, Washington State and Boise State, among others. He has also championed BYU's Built4Life career development and NIL program. Built4Life is designed to support BYU student-athletes in developing critical life skills, facilitating professional development opportunities and connecting classroom learning directly to relevant employment opportunities.

During his coaching career, Sitake has helped his teams to 14 bowl games, including last year's New Mexico Bowl victory over SMU. Sitake has been on the winning side 11 times in bowl appearances, including a 4-2 mark as a head coach.

Named BYU's head coach on December 19, 2015, Sitake returned to his alma mater from Oregon State, where he served as assistant head coach and defensive coordinator in 2015 under head coach Gary Andersen. Sitake took the helm at BYU after 15 vears in the college coaching profession, which included seven seasons serving as a defensive coordinator and four years as an assistant head coach.

Prior to Oregon State, Sitake spent 10 seasons at the University of Utah under head coach Kyle Whittingham, also a former Cougar. Sitake started at Utah in 2005 as the linebackers coach and was promoted to defensive coordinator in 2009 before also being named assistant head coach in 2012, While at Utah, Sitake coached several Pac-12 and Mountain West Conference honorees, including Morris Trophy winners Star Lotulelei (2011) and Nate Orchard (2014).

During his career, Sitake has helped mentor 32 NFL Draft picks, including nine Cougars since taking over the program in 2016. Last year's draft saw running back Tyler Allgeier go to the Atlanta Falcons, where he set a Falcon's rushing record for a rookie with a 1,000-yard season. Allgeier followed the footsteps of other recent Cougar draft picks under Sitake, such as No. 2 overall pick Zach Wilson and offensive tackle Brady Christensen among five players drafted in the 2021, linebackers Sione Takitaki and Fred Warner in 2019 and 2018 and running back Jamaal Williams in 2017. Among their many accomplishments, Williams, BYU's all-time rushing leader, also rushed for more than 1,000 yards in 2022 while leading the NFL in rushing touchdowns, while Warner again earned All-Pro honors being widely regarded as one of the top linebackers in the NFL.

Sitake began his coaching career in 2001 as the defensive backs and special teams coach at Eastern Arizona before becoming a defensive graduate assistant at BYU in 2002 under Gary Crowton. Sitake then joined the staff at Southern Utah where he coached running backs, tight ends and offensive line during the 2003 and 2004 seasons.

He began his BYU plaving career in 1994 prior to serving a two-year mission for The Church of Jesus Christ of Latter-day Saints to Oakland, California. After returning and redshirting in 1997, Sitake was a three-year starter at fullback for the Cougars from 1998-2000 under Edwards. A team captain as a senior, Sitake's last game as a player was also the last game coached by the legendary Edwards, who was a great mentor for Sitake.

Born in Nuku'alofa, Tonga, and raised in Laie, Hawai'i and Provo, Utah, Sitake is the nation's first FBS head football coach of Tongan descent. He graduated from BYU in 2000 with a bachelor's degree in English. Sitake and his wife Timberly have four children.

SITAKE	COACHING EX	PERIENCE
2016-	BYU	Head Coach
2015	Oregon State	Assistant HC/DC
2012-14	Utah	Assistant HC/DC/LB
2009-12	Utah	Def. Coordinator/LB
2005-08	Utah	Linebackers
2004	Southern Utah	Offensive Line/TE
2003	Southern Utah	Running Backs/TE
2002	BYU	GA-Defense
2001	Eastern Arizona	DB/Sp. Teams



see-tah-kay

NOTABLES

- 32 NFL Draft picks
- 12 bowl games
- 7 Freshman All-Americans

NFL DRAFT PICKS

- · Zach Wilson (1st Rd (2nd overall, New York)
- Star Lotulelei (1st Rd, Carolina)
- Koa Misi (2nd Rd, Miami)
- Eric Rowe (2nd Rd. Philadelphia)
- Nate Orchard (2nd Rd, Cleveland)
- Paul Kruger (2nd Rd, Baltimore)
- Sean Smith (2nd Rd, Miami)
- Eric Weddle (2nd Rd, San Diego)
- Brady Christensen (3rd Rd, Carolina)
- Fred Warner (3rd Rd, San Francisco)
- Jeremiah Poutasi (3rd Rd, Tennessee)
- Sione Takitaki (3rd Rd, Cleveland)
- Jamaal Williams (4th Rd, Green Bay)
- Keith McGill (4th Rd, Oakland)
- Paul Soliai (4th Rd, Miami)
- Blake Freeland (4th Rd, Indianapolis)
- Jaren Hall (5th Rd, Minnesota)
- Puka Nacua (5th Rd, LA Rams)
- Tyler Allgeier (5th Rd, Atlanta)
- Treston Decoud (5th Rd, Houston)
- Robert Johnson (5th Rd. Tennessee)
- Stevenson Sylvester (5th Rd, Pittsburgh)
- Brandon Burton (5th Rd, Minnesota)
- Spencer Toone (5th Rd, Tennessee)
- Brice McCain (6th Rd, Houston)
- Kaelin Clay (6th Rd, Tampa Bay)
- Khyiris Tonga (7th Rd, Chicago)
- Chris Wilcox (7th Rd, Tampa Bay)
- Dax Milne (7th Rd, Washington)
- R.J. Stanford (7th Rd, Carolina)
- Joe Kruger (7th Rd, Philadelphia)
- Trevor Reilly (7th Rd, New York Jets)

PLAYING CAREER

- 1994, 1997-2000 BYU fullback
- Team captain 2000
- Signed with Cincinnati Bengals in 2001

EDUCATION/FAMILY

- Bachelor of Arts English (2000)
- Married to Timberly Friddle
- 4 children: Skye, Sadie,



COACHING STAFF - 20



AARON RODERICK

STEVE CLARK

JERNARO GILFORD

OC/QB

TE

CB

BYU, 2004

BYU, 1992

BYU. 1998



JAY HILL Associate HC/DC/S Utah, 2000



KALANI SITAKE Head Coach BYU, 2000



KELLY POPPINGA Special Teams/DE BYU, 2007



DARRELL FUNK OL Colorado State, 1988



HARVEY UNGA RB BYU, 2012



FESI SITAKE PGC/WR Southern Utah, 2011



JUSTIN ENA LB BYU, 2001



SIONE PO'UHA DT Utah, 2016



Weber State head coach (2014-22)

Utah tight ends coach (2007-09: 2013) Utah running backs coach (2012) Utah cornerbacks coach (2005-06; 2010-11 **OC/Quarterbacks** Aaron Roderick (Booth) BYU Offensive Coordinator (2018-present) BYU Passing game coordinator (2018-present) Utah Co-offensive coordinator, quarterbacks (2015-16) Utah Passing game coordinator, quarterbacks (2014) Utah Passing game coordinator, wide receivers (2012-13) Utah Co-offensive coordinator, wide receivers (2010, Utah Wide receivers (2005-13) Southern Utah, Offensive coordinator, quarterbacks, recruiting coordinator (2003-04) Snow College, Running backs (2002) BYU, Graduate assistant – linebackers (1999), receivers (2000-01, Special TMs Coord./DE Kelly Poppinga (Field) BYU special teams coordinator and defensive ends (2022-present, Boise State co-special teams coordinator and edge position (2022) Virginia co-defensive coordinator and edge (2018-21) Virginia special teams coordinator (2016-17) Virginia outside linebacker coach(2016-20) BYU special teams coordinator and outside linebackers (2013-15, BYU outside linebackers (2011-12) BYU defensive graduate assistant and interim outside LB (2010, BYU defensive intern (2009) Pass Game Coord./WR Fesi Sitake (Field) BYU Passing game coordinator, wide receivers (2021-present) BYU Wide receivers (2018-2020) Weber State Offensive coordinator (2016-17) Weber State Passing game coordinator, wide receivers (2014-15) Southern Utah Passing game coordinator, wide receivers (2013) Southern Utah Wide receivers (2012) Southern Utah Student assistant - wide receivers (2011) **Tight Ends** Steve Clark (Booth) BYU, Tight Ends Coach (2016-present) Weber State, Offensive Coordinator, Quarterbacks (2014-16) Southern Utah, Offensive Coordinator, Quarterbacks (2008-13) BYU. Graduate Assistant w/offensive line & special teams (2005-07) Utah. Defensive assistant (2004 St. Mary's, Passing Game Coordinator (2003) Utah. Director of Operations (2002) Provo High School, Offensive coordinator (1997-2000), assistant (1994-1996. Linebackers Justin Ena (Booth) BYU linebackers coach (2023-present) San Diego State defensive line (2022) Utah Tech (Dixie State) defensive coordinator and safeties (2021) Eastern Washington, linebackers (2021) Utah State, inside linebackers coach (2019-20) and DC (2019) Utah, co-special teams coordinator (2016-18) and linebackers (2015-18) Weber State, defensive coordinator and linebackers (2014) Southern Utah, defensive coordinator (2010-13) and SP Tms coord (2008-09) **Defensive Tackles** Sione Po'uha (Field) BYU defensive tackles (2022-present) Utah defensive tackles coach (2018-21) Navy defensive tackles coach (2018) Utah director of player development (2017) Utah student assistant (2015-16) **Offensive Line Darrell Funk (Field)** BYU - Offensive Line Coach (2021-present UTSA – Offensive Line Coach (2018-2019) Indiana State - Run Game Coordinator/Offensive Line Coach (2017) Purdue – Offensive Line Coach (2016) Akron - Run Game Coordinator/Offensive Line Coach (2015) Michigan - Offensive Line Coach (2011-14) San Diego State - Offensive Line Coach (2009-10 Ball State - Offensive Line Coach (2008) Colorado Stat – Offensive Line Coach (2004-07) Colorado State - Special teams Coordinator/Tight End Coach 2003 Northern Illinois - Tight End Coach (2002) Rhode Island - Defensive Coordinator (2000-01) Rhode Island - Offensive Line Coach (1998-99) Mesa State College – Offensive Coordinator/Offensive Line Coach (1995-97) Mesa State College - Offensive Line Coach (1993-94) Muskingum College – Defensive Coordinator/Defensive Line Coach (1991-92) Muskingum College – Defensive Line Coach (1990) Illinois - Graduate Assistant Coach (1988-89) Colorado State - Student Assistant Coach (1987, Cornerbacks Jernaro Gilford (Field) BYU - Cornerbacks (2016-present, Southern Utah - Secondary Coach (2014-15) Whittier College - Graduate Assistant (Cornerbacks/Special Teams (2012-13), **Running Backs** Harvey Unga (Field) BYU, Running Backs (2020-present) BYU, Graduate Assistant - RB/WR/OL (2016-19)

THE LAST TIME . . . (OFFENSE) - 21

TEAM OFFENSE

SCORED 70 POINTS OR MORE: BYU: 2015, vs. Wagner (W, 70-6) Opp: 2001, vs. Hawai'i (L, 72-45)

SCORED 60-69 POINTS: BYU: 2021, vs. Virginia (W, 66-49) Opp: 2001, Hawai i (L, 72-45)

SCORED 50-59 POINTS: BYU: 2022, vs. Utah Tech (W, 52-26) Opp: 2022, Arkansas (L, 52-35)

SCORED DOUBLE-DIGITS EVERY QUARTER: BYU: 2020, 14, 28,14, 10 vs. North Alabama (W, 66-14) Opp: 2007, 14, 17, 14, 10 at Tulsa (L, 47-55)

TOUCHDOWNS ON THE FIRST TWO DRIVES: BYU: 2022, at USF (W. 50-21) Opp: 2023, at West Virginia (L, 37-7)

TOUCHDOWNS ON FIRST MULTIPLE DRIVES: BYU: 2020, vs. North Alabama (W, 66-14)--on first 6 drives BYU: 2021, vs. Idaho State (W, 59-14)--on first 5 drives BYU: 2021, vs. Virginia (W, 66-49)--on first 4 drives BYU: 2022, at. USF (W 50-21)—on first 3 drives

TOUCHDOWNS EACH DRIVE OF 1ST HALF: BYU: 2020, vs. North Alabama (W 66-14)

DID NOT SCORE A TOUCHDOWN: BYU: 2023, at No. 7 Texas (L, 35-6) Opp: 2020, at Navy (W, 55-3)

TOTAL OFFENSE 700 YARDS OR MORE: BYU: 2021, 734, Virginia (W, 66-49)

TOTAL OFFENSE 600 YARDS OR MORE: BYU: 2022, 676, vs. Utah Tech (W, 52-26) Opp: 2022, 644, Arkansas (L, 52-35)

TOTAL OFFENSE 500-599 YARDS: BYU: 2022, 525, Wyoming (W, 38-24) Opp: 2023, 567, at West Virginia (L, 37-7)

TOTAL OFFENSE 200 YARDS OR LESS: BYU: 2018, 194, at Washington (L, 35-7) Opp: 2020. 185 vs. Sam Houston

PASSING 500 YARDS OR MORE: BYU: 2007, 537 at Tulsa (L, 47-55) Opp: 2016, 505 vs. Toledo (W, 55-53)

PASSING 400-499 YARDS: BYU: 2022, 456, vs. Utah Tech (W, 52-26) Opp: 2023, 447, at TCU (L, 44-11)

PASSING 300-399 YARDS: BYU: 2023, 357, at Kansas (L, 38-27) Opp: 2022, 340, Utah Tech (W, 52-26)

PASSING 51-100 YARDS: BYU: 2016, 96 vs. Wyoming (W, 24-21) Opp: 2019, 72 at USF (L, 27-23)

PASSING 50 YARDS OR LESS: BYU: 2022, 47, vs. SMU (W 24-2 Opp: 2020, 30 at Navy (W, 55-3)

PASSING 10 COMPLETIONS OR LESS: BYU: 2022, 7, vs. SMU (W 24-23) Opp: 2020, 4 at Navy (W, 55-3)

PASSING 6 TOUCHDOWNS OR MORE: BYU: 2012, 6 at New Mexico State (W, 50-14)

PASSING 5 TOUCHDOWNS: BYU: 2022, 5, vs. Utah Tech (W, 52-26) BYU: 2021, 5 Idaho State (W, 59-14) BYU: 2020, 5 vs. North Alabama (W, 66-14) Opp: 2022, 5 Arkansas (L, 52-35)

PASSING 4 TOUCHDOWNS: BYU: 2023, 4 vs. SUU (W, 41-16) BYU: 2023, 4 at TCU (L, 44-11)

RUSHING 300 YARDS OR MORE: BYU: 2022, 314, at USF (W, 50-21) Opp: 2023, 336, at West Virginia (L, 37-7)

RUSHING 250-299 YARDS: BYU: 2020, 278 vs. North Alabama (W, 66-14) Opp: 2022, 277 Arkansas (L, 52-35)

RUSHING 200-249 YARDS: BYU: 2022, 209, vs. SMU (W 24-23) Opp: 2023, 234, vs. Iowa State (L, 45-13)

RUSHING 51-100 YARDS: BYU: 2023, 67 at West Virginia (L, 37-7) Opp: 2023, 84, SUU (W, 41-16)

RUSHING 50 YARDS OR LESS: BYU: 2023, 9, at Kansas (L, 38-27) Opp: 2023, 38, vs. Sam Houston (W 14-0) RUSHING ZERO YARDS OR LESS: BYU: 2017, minus-5 vs. LSU (L, 27-0) Opp: 2012, minus-5 vs. WSU (W, 30-6)

RUSHING 60 ATTEMPTS OR MORE: BYU: 2014, 62 vs Houston (W, 33-25) Opp: 2010, 65 at Air Force (L, 14-35)

RUSHING 50-59 ATTEMPTS: BYU: 2019, 56 at USF (L, 27-23) Opp: 2022, 50, vs. SMU (W 24-23)

RUSHING 4 TOUCHDOWNS OR MORE: BYU: 2021, 6 vs. Virginia (W, 66-49) BYU: 2020, 4 vs. LA Tech (W, 45-14) Opp: 2018, 4 at Washington (L, 35-7)

FIRST DOWNS 30 OR MORE: BYU: 2022, 30, vs. Utah Tech (W, 52-26) BYU: 2021, 36 vs. Virginia (W, 66-49) BYU: 2020, 30 vs. Texas State (W, 52-14) Opp: 2023, 30 at West Virginia (L, 37-7)

FIRST DOWNS 10 OR LESS BYU: 2018, 7 at Washington (L, 35-7) Opp: 2020, 10, Idaho State (W, 59-14)

THIRD-DOWN CONVERSION 70-74%: BYU: 2011, 71% (10/14) vs. New Mexico St (W, 42-7) Opp: 2005, 78% (7/9) at Wyoming (W, 35-21)

THIRD-DOWN CONVERSION 75-79%: BYU: 2011, 79% (11/14) at Oregon State (W, 38-28) Opp: 2018, 75% (9/12) at Washington (L, 35-7)

THIRD-DOWN CONVERSION 80% OR MORE: BYU: 2015, 89% vs. Wagner (W, 70-6) Opp: 2022, 80% (12-15) Arkansas (L, 52-35)

THIRD-DOWN CONVERSION 90% OR MORE: BYU: 2010, 92% (12/13) vs. Colorado State (W, 49-10)

INDIVIDUAL OFFENSE

ALL-PURPOSE 200-299 YARDS: BYU: 2021, T. Allgeier, 204, vs. UAB (Bowl) (L, 23-17) Opp: 2022, D. Hunter 244, Llberty (L, 41-14)

ALL-PURPOSE 300 YARDS OR MORE: BYU: 2007, A. Collie 366 at Tulsa (L, 47-55

ALL-PURPOSE 3 PLAYERS 100 YARDS OR MORE: BYU: 2022, C.Brooks, 147; K. Hill, 137; H. Nyberg, 113, Utah Tech (W, 52-26) BYU: 2021, T. Allgeier 291, P.Nacau 135, S.Nacua 114 vs. Virginia (W, 66-49) BYU: 2020, D. Milne 155, G. Romney 138, L. Katoa 111 vs. Troy (W, 48-7) Opp: 2022, B. Battie, 174, X.Weaver, 113, J. Horn Jr., 111 at USF (W. 50-21)

ALL-PURPOSE 2 PLAYERS 100 YARDS OR MORE: BYU: 2023, vs. SUU, I.Rex, 112, P.Kingston, 105 (W, 41-16) Opp: 2023, vs. Iowa State, J. Noel, 142; A. Sama, 110 (L, 45-13)

TOUCHDOWNS SCORED 4 OR MORE IN QUARTER: BYU: 1952, D. Felt (4 rushing) at San Jose State (L, 44-27) NCAA Record

TOUCHDOWNS SCORED 3 IN QUARTER: BYU: 2022, K. Hill (3 receiving, 2Q) vs. Utah Tech (W, 52-26)

TOUCHDOWNS SCORED 4 OR MORE IN A HALF: BYU: 2010, L. Ashworth (4 receiving) at CSU (W, 49-10)

TOUCHDOWNS SCORED 3 IN A HALF: BYU: 2022, K. Hill (3 receiving, 1st Half) vs. Utah Tech (W, 52-26)

INDIVIDUAL PASSING

PASSING 600 YARDS OR MORE: BYU: 1993, J. Walsh 619 at Utah State (L, 56-58) Opp: Never

PASSING 500-599 YARDS: BYU: 2007, M. Hall 537 at Tulsa (L, 55-47) Opp: 2016, L. Woodside 505 vs. Toledo (W, 55-53)

PASSING 400-499 YARDS: BYU: 2022, J. Hall, 456, vs. Utah Tech (W, 52-26) Opp: 2019, C. McDonald 493 vs. Hawai'i (L, 38-34)

PASSING NO TOUCHDOWNS: BYU: 2023, J., Retzlaff, at West Virginia (L, 37-7) Opp: 2023, Sam Houston (W, 14-0)

PASSING 25-29 COMPLETIONS: BYU: 2022, J. Hall 29, at Boise State (W, 31-28) Opp: 2022, Tanner Mordecai 27, SMU (W 24-23)

PASSING 30-39 COMPLETIONS: BYU: 2023, K. Slovis, 30, at Kansas (L, 38-27) Opp: 2021, G. Cruz 34 vs. Arizona (W, 24-16)

PASSING 40-49 COMPLETIONS: BYU: 2005, J. Beck 41 vs. Boston College (L, 3-20)

PASSING 50-59 ATTEMPTS: BYU: 2023, K. Slovis 51 at Kansas (L, 38-27) BYU: 2015, T. Mangum 53 vs. UConn (W, 30-13) Opp: 2022, V. Gabilis, 50, Utah Tech (W, 52-26)

PASSING 60 ATTEMPTS OR MORE: BYU: 2014, C. Stewart 63 vs. NEV (L, 42-35)

PASSING 7 TOUCHDOWNS OR MORE: BYU: 2008, M. Hall 7 vs. UCLA (W, 59-0)

PASSING 6 TOUCHDOWNS: BYU: 2012, J. Lark 6 at New Mexico State (W, 50-14)

PASSING 5 TOUCHDOWNS: BYU: 2022, J. Hall, vs. Utah Tech (W, 52-26) BYU: 2014, C. Stewart, at California (W, 42-35) Opp: 2022, KJ Jefferson, Arkansas (L, 52-35)

PASSING 4 TOUCHDOWNS: BYU: 2023, K. Slovis vs. SUU (W, 41-16) BYU: 2022, J. Hall vs. Wyojming (W, 38-24) Opp: 2023, J. Hoover at TCU (L, 44-11)

PASSING 3 TOUCHDOWNS:

BYU: 2021, J. Hall vs. Arkansas (L, 52-35) Opp: 2023, E. Jones, vs. Cincinnati (W, 35-27)

NON-QB PASSING TOUCHDOWN:

BYU: 2023, P.Kingston 26 yards to I. Rex vs. Iowa State (L, 45-13) BYU: 2023, P.Kingston 37 yards to D. Smith at Arkansas (W, 38-31) BYU: 2022, C.Roberts 22 yards to J.Hall vs. No. 9 Baylor (W, 26-20) BYU: 2019, M. Simon 44-yards to M. Bushman vs. Liberty (W, 31-24)

INDIVIDUAL RECEIVING

RECEIVING 150-199 YARDS: BYU: 2022, P. Nacua 157 at Boise State (W, 31-28) Opp: 2019, J. Ward 159 vs. Hawai'i (L, 38-34)

RECEIVING 200 YARDS OR MORE: BYU: 2008, D. Pitta 213 vs. Northern Iowa (W, 41-17)

RECEIVING 10-14 RECEPTIONS: BYU: 2022, P. Nacua, 14 (for 157), at Boise State (W, 31-28) Opp: 2022, J. Hobert, 11 (for 100), Utah Tech (W, 52-26) Opp: 2022, M. Mayer, 11 (for 118), Notre Dame (L, 28-20)

RECEIVING 15 RECEPTIONS OR MORE: BYU: 2014, M. Mathews 16 vs. NEV (L, 42-35

10 or MORE RECEIVERS WITH AT LEAST 1 CATCH: BYU: 2022, 10 at Oregon (L, 41-20) Opp: 2022, 13, at TCU (L, 44-11)

RECEIVING 3 TOUCHDOWNS: BYU: 2022, K. Hill, vs. Utah Tech (W, 52-26) BYU: 2020, D. Milne at Houston (W, 43-26) Opp: 2022, M. Landers, Arkansas (L, 52-35)

RECEIVING 4 TOUCHDOWNS OR MORE: BYU: 2012, C. Hoffman 5 at New Mexico State (W, 50-14)

RECEIVING 50-69 YARD TOUCHDOWN: BYU: 2023, 59, C. Roberts, vs. Cincinnati (W, 35-27) BYU: 2022, 59, K. Hill, vs. Utah Tech (W, 52-26) BYU: 2022, 53, K.Epps from J. Hall vs. Notre Dame (L, 28-20) Opp: 2023, J. Noel 66 yards from R. Becht vs. Iowa State (L, 45-13)

RECEIVING 70-79 YARD TOUCHDOWN:

BYU: 2020, D. Milne 78 at Houston (W, 43-26) Opp: 2023, X. White, 72, Texas Tech (W, 27-14)

RECEIVING 80-YARD or more TOUCHDOWN: BYU: 2015, M. Juergens 84 vs. Boise State (W, 35-24) Opp: 2022, D. Osborne, 80, Utah Tech (W, 52-26)

RECEIVING THREE 100-YARD RECEIVERS: BYU: 2007, M.Reed 132, A.Collie 121, D.Pitta 113, vs. Tulsa (L, 55-47)

RECEIVING TWO 100-YARD RECEIVERS: BYU: 2022, P. Nacua 141, K. Epps 125, vs. Arkansas (L, 52-35) BYU: 2021, G. Romney 119, P. Nacua 102 vs. USF (W, 24-16) Opp: 2022, D. Osborne, 138; J. Hobert, 100, Utah Tech (W, 52-26)

INDIVIDUAL RUSHING

RUSHING 20-29 CARRIES: BYU: 2023, LJ Martin 22, at Arkansas (W, 38-31) Opp: 2022, Tyler Lavine, 23 vs. SMU (W, 24-23)

RUSHING 30-34 CARRIES: BYU: 2021, T. Allgeier 32 at Washington St. (W, 21-19) Opp: 2023, T. Brooks, 31, Texas Tech (W, 27-14)

RUSHING 35 CARRIES OR MORE:

BYU: 1976, J. Blanc 36 vs. Wyoming (L, 29-34) Opp: 2003, J. Jones 35 at Notre Dame (L, 33-14)

RUSHING 100-149 YARDS: BYU: 2022, C. Brooks, 102, vs. Utah Tech (W, 52-26) Opp: 2023, A. Sama, 110, vs. Iowa State (L, 45-13)

RUSHING 150-199 YARDS: BYU: 2021, T. Allgeier 191, at Washington St. (W, 21-19) Opp: 2022, K. Mitchell, 176, ECU (L, 27-24)

RUSHING 200 YARDS OR MORE:

BYU: 2021, T. Allgeier, 266 vs. Virginia (W, 66-49) BYU: 2021, T. Allgeier, 218 at Utah State (W, 34-20) Opp: 2022, D. Hunter, 213, at Llberty (L, 41-14)



THE LAST TIME . . . (DEFENSE, SPECIAL TEAMS, GENERAL) - 22

RUSHING THREE 100-YARD RUSHERS: BYU: 2001, L. Staley 142, B. Doman 116, B. McDonald 110; vs. Tulane (W, 70-35)

RUSHING TWO 100-YARD RUSHERS: BYU: 2016, J. Williams 170 & T. Hill 101 vs. West Virginia (L, 35-32) Opp: 2023, J. White, 146, CJ Donaldson, 102, at West Virginia (L, 37-7))

RUSHING 5 TOUCHDOWNS OR MORE: BYU: 2016, T. Allgeier, 5 vs. Virginia (W, 66-49) BYU: 2016, J. Williams 5 vs. Toledo (W, 55-53)

RUSHING 4 TOUCHDOWNS: BYU: 2018, Katoa 4 vs. New Mexico State (W 45-10) Opp: 2002, C. Harridge 4 Air Force (L, 52-9)

RUSHING 3 TOUCHDOWNS: BYU: 2021, T. Allgeier 3 vs. UAB (Bowl) (L, 23-17) Opp: 2014, P. Lynch 3 vs. Memphis (L, 55-48 20T)

RUSHING 50-69-YARD TOUCHDOWN: BYU: 2022, C. Brooks, 52 at USF (W, 50-21) Opp: 2023, A. Sama, 59, vs. Iowa State (L, 45-13)

RUSHING 70-YARD TOUCHDOWN OR MORE:

BYU: 2022, M. Davis 70, Wyoming (W, 38-24) BYU: 2022, P. Nacua, 75, at USF (W, 50-21) Opp: 2022, D. Hunter, 80, at Liberty (L, 41-14) Opp: 2011, P. McCarty 82 yards vs. Idaho (W, 42-7)

TEAM DEFENSE

TACKLES 90-99: BYU: 2023, 92 vs. Cincinnati (W, 35-27) Opp: 2016, 93 at Cincinnati (W, 20-3)

TACKLES 100 OR MORE: BYU: 2017, 107 at Mississippi State (L, 35-10) Opp: 2013, 117 at Houston (W, 47-46)

TACKLES 3 WITH DOUBLE-DIGITS: BYU: 2023, M.Tooley 16, AJ Vongphachanh 10, H. Taggart 10 vs. Cincinnati (W, 35-27) Opp: 2017, A. Ramseur 12, D. Sutton 10, J. Williams 10 at ECU (L, 33-17)

TACKLES 4 WITH DOUBLE-DIGITS: BYU: 2009, Denney 13, Johnson 11, Doman 11, Jorgensen 10 vs. Air Force (W, 38-21) Opp: 2013, Oliphant 16, Taylor 15, McDonald 13, Mathews 12, Stewart 10, McMillian 10 at HOU (W, 47-46)

SACKS 5 OR MORE: BYU: 2020, 5 at Navy (W, 55-3) Opp: 2021, 5 at Baylor (L, 38-24)

TURNOVERS CAUSED 4-5: BYU: 2023, 5 vs. Texas Tech (W, 27-14) BYU: 2019, 4 vs. No. 19 ASU (W, 27-17) Opp: 2019, 4 at SDSU (L, 13-3)

TURNOVERS CAUSED 6 OR MORE: BYU: 2016, 6 at Utah (L, 19-20) Opp: 2017, 7 at Utah State (L, 40-24)

INTERCEPTIONS 4 OR MORE: BYU: 2006, 4 vs. UNLV (W, 52-7) Opp: 2017, 4 vs. UMass (L, 16-10)

FUMBLES RECOVERED 3-4: BYU: 2017, 4 vs. San Jose State (W, 41-20) Opp: 2014, 3 at Boise State (L, 21-16)

FUMBLES RECOVERED 5 OR MORE: Opp: 2011, 6 vs. Utah (L, 54-10)

FUMBLES FORCED 5 OR MORE: BYU: 2008, 5 vs. Northern Iowa (W, 41-17) Opp: 2011, 7 vs. Utah (L, 54-10)

SCORED A DEFENSIVE TOUCHDOWN: BYU: 2023, FR (E. Heckard) vs. Texas Tech (W, 27-14) Opp: 2023, INT, at TCU (L, 44-11)

SCORED TWO DEFENSIVE TOUCHDOWNS: BYU: 2016, 2 INT returns at Boise State (L, 27-27) Opp: 2023, FR & INT vs. Kansas (L, 38-27)

RETURNED AN INT FOR A TOUCHDOWN: BYU: 2023, INT vs. Cincinnati (W 35-27), J. Robinson 42 yards Opp: 2023, INT at TCU (L, 44-11)

RETURNED TWO INTS FOR TOUCHDOWNS: BYU: 2016, Fred Warner & Dayan Lake at Boise State (L, 28-27) Opp: 2019, F. Bernard & J. Blackmon vs. Utah (L, 30-12)

FUMBLE RECOVERY/RETURN FOR TD: BYU: 2023, FR (E. Heckard) vs. Texas Tech (W, 27-14) Opp: 2023, FR vs. Kansas (L, 38-27)

SAFETY WAS SCORED: BYU: 2022, at USF, (W, 50-21) Opp: 2022, vs. Notre Dame (L, 28-20))

INDIVIDUAL DEFENSE

TACKLES 15 OR MORE: BYU: 2023, M. Tooley, 16 vs. Cincinnati (W, 35-27) Opp: 2021, N. Jackson, 16 Virginia. (W, 66-49)

TACKLES FOR LOSS 4 OR MORE: BYU: 2015, B. Kaufusi 4 vs. Fresno State (W 52-10) Opp: 2014, T. Plummer 4.5 at UCF (L, 31-24)

SACKS 2: BYU: 2020, E. Tuioti-Mariner vs. N. Alabama (w, 66-14) Opp: 2019, A. Grier 2 at USF (L, 27-23)

SACKS 3: BYU: 2020, T. Batty 3 vs. LA Tech (W, 45-14) Opp: 2014, M. Brown 3 at Texas (W, 41-7)

SACKS 4 OR MORE: BYU: 1999, S. Gali 4 vs. New Mexico (W, 31-7) Opp: 2008, J. Hughes 4 vs. TCU (L, 32-7)

INTERCEPTION RETURNED FOR A TD: BYU: 2023, J.Robinson vs. Cincinnati, 42 yards (W, 35-27) Opp: 2023, m. Bradford at TCU, 35 yards (L, 44-11)

INTERCEPTIONS 2: BYU: 2023, J. Robinson, vs. Sam Houston (W 14-0) Opp: 2019, K. Bethley vs Hawai'i (L, 38-34)

INTERCEPTIONS 3 OR MORE: BYU: 2015, K. Nacua vs. Boise State (W, 35-24) Opp: 2017, J. Davis at Utah State (L, 40-24)

FUMBLE WAS RETURNED FOR A TD: BYU: 2023, E. Heckard vs. Texas Tech (W, 27-14) Opp: 2023, C.Bryant at Kansas 22 yards (L, 38-27)

FUMBLE FORCED 2: BYU: 2015, B. Kaufusi 2 at Missouri (L, 20-16) Opp: 2012, K. Smith 2 at San Jose State (L, 20-14)

FUMBLE RECOVERIES 3 OR MORE: BYU: 2005, J. Luettgerodt at Wyoming (W, 35-21)

SPECIAL TEAMS

SCORED 15 OR MORE POINTS KICKING: BYU: 2013, J. Sorensen 16 vs. Texas (W, 40-21) Opp: 2014, I. Frye 15 vs. UVa (W, 41-33)

FIELD GOAL 40-49 YARDS: BYU: 2023, W. Ferrin, 41, Texas Tech (W, 27-14) BYU: 2023, W. Ferrin, 46 at TCU (L, 44-11) Opp: 2023, M. Hayes, 46 at WVU (L, 37-7)

FIELD GOAL 50 YARDS OR MORE: BYU: 2020, J. Olydroyd 54 yards vs. Troy (W, 48-7) Opp: 2022, C. Coles, 50 vs. Utah State (W, 38-26)

FIELD GOAL 54 OR YARDS: BYU: 2020, J. Olydroyd 54 yards vs. Troy (W, 48-7)

FIELD GOAL BLOCK: BYU: 2018, C. Kaufusi vs McNeese (W 30-3) Opp: 2016, D. Grant, USF (vs. J. Smith, BYU) (W, 35-27)

FIELD GOAL BLOCKED FOR A TOUCHDOWN: BYU: 2001, R. Denney at SDSU (W, 59-21)

FIELD GOALS 4 OR MORE CONVERTED: BYU: 2018, S. Southam 4 vs. Arizona (W, 28-23) Opp: 2017, M. Gay 4 vs. Utah (L, 19-13)

FIELD GOAL GAME-WINNING: BYU: 2018, vs. Wisconsin (W, 24-21) Opp: 2022, vs. ECU (L, 27-24)

PAT 10 OR MORE CONVERTED: BYU: 2001, M. Payne 10 vs. Tulane (W, 70-35) 2015, T. Samson 10 vs. Wagner (W, 70-6)

BLOCKED A PAT: BYU: 2015, L. Taele, vs. Wagner (W 70-6) Opp: 2012, B. Yap vs. Hawaii (W, 47-0)

TWO-POINT CONVERSION SUCCESSFUL: BYU: 2023, K. Slovis pass to C. Roberts, at TCU (L, 44-Opp: 2021, G. Cruz pass to B. Casteel vs. Arizona (W, 24-16)

KICKOFF RETURN TEAM 150 YARDS OR MORE: BYU: 2011, 167 vs. TCU (L, 38-28) Opp: 2022, 239, at USF (W, 50-21) Opp: 2014, 166 vs. Memphis (L, 55-48, 2)T)

KICKOFF RETURN 100 TOTAL YARDS OR MORE: BYU: 2023, K. Marion 105 on 5 returns at No. 7 Texas (L, 35-6) Opp: 2022, B. Battie, 150, at USF (W, 50-21)

KICKOFF RETURN 50-99 YARDS: BYU: 2016, A. Hifo 66 vs. Wyoming (W, 24-21) Opp: 2023, I. Sategna, 88, at Arkanas (W, 38-31) KICKOFF RETURN 100 YARDS: BYU: 1996, J. Dye vs. UTEP (W, 40-18)

KICKOFF RETURN FOR A TOUCHDOWN: BYU: 2014, A. Hine vs. UVa (W, 41-33) Opp: 2022, J. Horn Jr., 89, at USF (W, 50-21) Opp: 2023, I. Sategna, 88, at Arkanas (W, 38-31

PUNT RETURN TEAM 100 YARDS OR MORE: BYU: 2013, 107 vs. Mid. Tenn. (W, 37-10)

PUNT RETURN PLAY BY PLAYER OF 40 YARDS +: BYU: 2022, Hobbs Nyberg, 42 vs. Notre Dame in Vegas (L, 28-20) Opp: 2023: Xavier Worthey, 74 for TD, at No. 7 Texas (L, 35-6)

PUNT RETURN FOR A TD: BYU: 2013, J. Falslev vs. MTSU (W, 37-10) Opp: 2023: Xavier Worthey, 74 for TD, at No. 7 Texas (L, 35-6)

PUNT WAS BLOCKED: BYU: 2022, by H.Taggart, vs. SUU (W, 41-10) Opp: 2015, by T. Hicks vs. ECU (W, 45-38)

PUNT BLOCKED FOR A TOUCHDOWN: BYU: 2021, by K. Hill, Idaho State (W, 59-14) Opp: 2015, by T. Hicks (rec. by Y. Bowden for TD) vs. ECU (W, 45-38)

PUNT 60-69 YARDS:

BYU: 2023, R. Rehkow 60, at TCU (L, 44-11) Opp: 2023, R. Sanborn 64, at No. 7 Texas (L, 35-6)

PUNT 70-79 YARDS: BYU: 2022, R. Rehkow, 71, vs. ECU (L, 27-24). BYU: 2015, J. Linehan 77 at Nebraska (W, 33-28) Opp: 2011, T. Campbell 73 at Ole Miss (W, 14-13)

PUNT 80 YARDS OR MORE: BYU: 2021, R. Rehkow 83 vs. No. 19 ASU (W, 27-17)

PUNT AVERAGE 50 OR MORE (min. 3): BYU: 2023, R. Rehkow 54.5 on 4 punts vs. Iowa State (L, 45-13) Opp: 2023, R. Sanborn 54.0 at No. 7 Texas (L, 35-6)

DID NOT PUNT DURING ENTIRE GAME: BYU: 2015, vs. Wagner (W 70-6)

GENERAL

DEFEATED A RANKED OPPONENT: BYU: 2022, No. 21/25 BYU vs. No. 9/8 Baylor (W, 26-20) Opp: 2022, Notre Dame over No. 16 BYU (L, 28-20)

THE LAST TIME OVERTIME WAS PLAYED: BYU: 2022, vs. Baylor (W, 26-20) - 20

TEAM WAS AHEAD AT HALF AND LOST: BYU: 2019, at USF (ahead 16-7 and lost 27-23) Opp: 2022, at Arkansas (ahead 24-21 and lost 38-31)

SHUTOUT BY OPPONENT IN FIRST HALF: BYU: 2023, at West Virginia (L, 37-7) Opp: 2023, vs. Sam Houston (W 14-0)

SHUTOUT BY OPPONENT IN SECOND HALF: BYU: 2022, at Liberty, (L, 41-14) Opp: 2023, vs. Sam Houston (W 14-0)

SHUTOUT BY OPPONENT: BYU: 2017, vs. LSU (L, 27-0) Opp: 2023, vs. Sam Houston (W 14-0)

PENALTIES 10 OR MORE: BYU: 2023: 10 (98 yards) at WVU (L, 37-7) BYU 2022, 11 (132 yds) vs. Utah Tech (W, 52-26) Opp: 2022, 10 (78 yards) at WVU (L, 37-7) Opp: 14 at Arkansas (W38-31) Opp: 2022, 14 No. 8/9 Baylor (W, 26-20)

PENALTY YARDS 100 OR MORE: BYU: 2022, 132 yds, vs. Utah Tech (W, 52-26) Opp: 2023, 14 for 125 at Arkansas (W, 38-31)

PENALTIES 1 OR LESS: BYU: 2022, vs. Notre Dame, 1 (5 yards), (L, 28-20) Opp: 2022, vs. Notre Dame, 1 (10 yards), (L, 28-20)

NO TURNOVERS: BYU: 2023, vs. Cincinnati (W, 35-27) Opp: 2022, Baylor vs. No. 21/25 BYU (W, 26-20)

4 OR MORE TURNOVERS: BYU: 2021, 4, Boise St. (L, 26-17) OPP: 2023, 5, Texas Tech (L, 27-14)

TIME OF POSSESSION 40 MINUTES OR MORE: BYU: 2020, 40.07 vs. Troy (W, 48-7) Opp: 2022, 40:55 vs. Notre Dame (L 28-20)

MULTIPLE PUNT RETURNS FOR TD ALLOWED/ SEASON BYU: 2023, 2 (at Arkansas 88 yards; at No. 7 Texas, 74 yards)





Score 0 FIRST DOWNS 11 RUSHES-YARDS (NET) 24-38 34-1 PASSING-YARDS (NET) 147 1 Passes Att-Comp-Int 33-18-3 33-20 TOTAL OFFENSE PLAYS-YARDS 57-185 67-22 Fumble Returns-Yards 0-0 0 Punt Returns-Yards 0-0 1 Interception Returns-Yards 0-0 1 Punts (Number-Avg) 10-42.5 10-55 Fumbles-Lost 0-0 0 Possession Time 28:27 31: Third-Down Conversions 2-14 5 Fourth-Down Conversions 0-1 1			
FIRST DOWNS 11 RUSHES-YARDS (NET) 24-38 34-11 PASSING-YARDS (NET) 147 1 Passes Att-Comp-Int 33-18-3 33-20 TOTAL OFFENSE PLAYS-YARDS 57-185 67-22 Fumble Returns-Yards 0-0 0 Punt Returns-Yards 0-0 1 Interception Returns-Yards 0-0 1 Punts (Number-Avg) 10-42.5 10-55 Fumbles-Lost 0-0 0 Penalties-Yards 7-47 8 Possession Time 28:27 31: Third-Down Conversions 2-14 5 Fourth-Down Conversions 0-1 1		SAM	BYU
RUSHES-YARDS (NET) 24-38 34-1 PASSING-YARDS (NET) 147 1 Passes Att-Comp-Int 33-18-3 33-20 TOTAL OFFENSE PLAYS-YARDS 57-185 67-2 Fumble Returns-Yards 0-0 0 0 Punt Returns-Yards 0-0 1 1 Interception Returns-Yards 0-0 1 1 Punts (Number-Avg) 10-42.5 10-55 10-55 Fumbles-Lost 0-0 0 0 1 Possession Time 28:27 31: 31: 1 Fourth-Down Conversions 2-14 5 5 5	Score	0	14
PASSING-YARDS (NET) 147 1 Passes Att-Comp-Int 33-18-3 33-20 TOTAL OFFENSE PLAYS-YARDS 57-185 67-2 Fumble Returns-Yards 0-0 0 Punt Returns-Yards 4-17 5- Kickoff Returns-Yards 0-0 11 Interception Returns-Yards 0-0 12 Punts (Number-Avg) 10-42.5 10-55 Fumbles-Lost 0-0 0 Possession Time 28:27 31: Third-Down Conversions 0-1 11	FIRST DOWNS	11	12
Passes Att-Comp-Int 33-18-3 33-20 TOTAL OFFENSE PLAYS-YARDS 57-185 67-2 Fumble Returns-Yards 0-0 00 Punt Returns-Yards 4-17 5- Kickoff Returns-Yards 0-0 1- Interception Returns-Yards 0-0 3 Punts (Number-Avg) 10-42.5 10-55 Fumbles-Lost 0-0 00 Penalties-Yards 7-47 8- Possession Time 28:27 31- Fourth-Down Conversions 0-1 14	RUSHES-YARDS (NET)	24-38	34-112
TOTAL OFFENSE PLAYS-YARDS 57-185 67-2 Fumble Returns-Yards 0-0 0 Punt Returns-Yards 4-17 5- Kickoff Returns-Yards 0-0 1 Interception Returns-Yards 0-0 3 Punts (Number-Avg) 10-42.5 10-5 Fumbles-Lost 0-0 0 Possession Time 28:27 31: Third-Down Conversions 2-14 5- Fourth-Down Conversions 0-1 1	PASSING-YARDS (NET)	147	145
Fumble Returns-Yards 0-0 0 Punt Returns-Yards 4-17 5- Kickoff Returns-Yards 0-0 1- Interception Returns-Yards 0-0 3- Punts (Number-Avg) 10-42.5 10-55 Fumbles-Lost 0-0 0 Penalties-Yards 7-47 8- Possession Time 28:27 31: Third-Down Conversions 2-14 5- Fourth-Down Conversions 0-1 1	Passes Att-Comp-Int	33-18-3	33-20-0
Punt Returns-Yards 4-17 5- Kickoff Returns-Yards 0-0 1- Interception Returns-Yards 0-0 3- Punts (Number-Avg) 10-42.5 10-55 Fumbles-Lost 0-0 0-0 Penalties-Yards 7-47 8- Possession Time 28:27 31: Third-Down Conversions 2-14 5- Fourth-Down Conversions 0-1 11	TOTAL OFFENSE PLAYS-YARDS	57-185	67-257
Kickoff Returns-Yards 0-0 1- Interception Returns-Yards 0-0 3 Punts (Number-Avg) 10-42.5 10-5 Fumbles-Lost 0-0 0 Penalties-Yards 7-47 8 Possession Time 28:27 31: Third-Down Conversions 2-14 5 Fourth-Down Conversions 0-1 1	Fumble Returns-Yards	0-0	0-0
Interception Returns-Yards 0-0 3 Punts (Number-Avg) 10-42.5 10-5 Fumbles-Lost 0-0 0 Penalties-Yards 7-47 8 Possession Time 28:27 31: Third-Down Conversions 2-14 55 Fourth-Down Conversions 0-1 1	Punt Returns-Yards	4-17	5-22
Punts (Number-Avg) 10-42.5 10-52.5 Fumbles-Lost 0-0 0 Penalties-Yards 7-47 8- Possession Time 28:27 31: Third-Down Conversions 2-14 5- Fourth-Down Conversions 0-1 1	Kickoff Returns-Yards	0-0	1-21
Fumbles-Lost 0-0 0 Penalties-Yards 7-47 8- Possession Time 28:27 31: Third-Down Conversions 2-14 5- Fourth-Down Conversions 0-1 1	Interception Returns-Yards	0-0	3-0
Penalties-Yards 7-47 8- Possession Time 28:27 31: Third-Down Conversions 2-14 5- Fourth-Down Conversions 0-1 1	Punts (Number-Avg)	10-42.5	10-53.2
Possession Time 28:27 31: Third-Down Conversions 2-14 5- Fourth-Down Conversions 0-1 1	Fumbles-Lost	0-0	0-0
Third-Down Conversions2-145-Fourth-Down Conversions0-11	Penalties-Yards	7-47	8-66
Fourth-Down Conversions 0-1 1	Possession Time	28:27	31:33
	Third-Down Conversions	2-14	5-17
Red-Zone Scores-Chances 0-1 2	Fourth-Down Conversions	0-1	1-3
	Red-Zone Scores-Chances	0-1	2-2

Sam Houston						
Rushing	N	o. Ga	in Los	s Net	TD Lg	Ava
Gentry, John				1 19		
Shoemaker, Keegan		6	25 12	2 13		2.2
Smith,Noah		1	5 () 5	05	5 5
Passing		C-A-I	Yds	TD	Long	Sack
Shoemaker, Keegan		18-33-3	147	0	24	1
Receiving		No.	Yards	TD	Long	Tgt
Smith,Noah		3 3 3 2	44	0	24	
Adeyi,Ife		3	28	0	22	6
Gentry, John		3	6	0	8	9 6 3 5
Johnson, Shane		2	14	0	13	5
Punting	No.	Yds	Avg	Long	In2	0 ТВ
Cardell, Jadon	10	425	42.5	60		3 1
Punt Returns		No.	Ya	ards	TD	Long
Smith,Noah		2		10	0	10
Fields, Trey		1		9	0	9
Hrbacek, Zach		1		-2	0	0
Kick Returns		No.	Ya	rds	TD	Long
Tackles		UA-A	Tot	al	Sacks	TFL
Williams, Trevor		5-8		13	0	1
Weaver, Ćaleb		1-4		5 5	0	0
Downes, Isaiah		3-2		5	0	0
Qtr Time Scoring	Diav					

BYU						
Rushing	No.	Gain	Loss	Net	TD L	g Av
Martin,LJ	16	91	0	91	02	
Robbins, Aidan	7	23	0	23	0 1	
Kingston,Parker	1	4	0	4	0 ·	4
Passing	C-A-I		Yds T	D	Long	Sac
Slovis,Kedon	20-33-0)	145	0	18	
Receiving	P	lo.	Yards	TD	Long	g Tg
Roberts, Chase		5	42	0	10	
Lassiter, Darius		4	43	0	13	
Fakahua, Mason		4	27	0	1	1
Rex,Isaac		2	15	0	1.	2
Punting	No.	Yds	Avg	Long	g In	20 T
Rehkow, Ryan	9	479	53.2	6	5	4
Punt Returns		No.	Ya	ards	TD	Lon
Nyberg,Hobbs		5		22	0	1
Kick Returns		No.	v	ards	TD	Lon
Kingston,Parker	-	1		21	0	2
		1		21	0	2
Tackles	U	IA-A	Tot		Sacks	
Bywater,Ben		3-6		9	C	
		3-6 7-2 2-3		9 9 5		

V-H BYU - Slovis,Kedon 5 yd TD RUSH (PAT Kick by Ferrin,Will GOOD) 8-50 02:54 BYU - Slovis,Kedon 1 yd TD RUSH (PAT Kick by Ferrin,Will GOOD) 11-55 04:56 1st 10:39 0-7 4th 14:49 0-14



	SUU	BYU
Score	16	41
FIRST DOWNS	16	18
RUSHES-YARDS (NET)	27-84	23-46
PASSING-YARDS (NET)	262	348
Passes Att-Comp-Int	33-17-1	32-22-1
TOTAL OFFENSE PLAYS-YARDS	60-346	55-394
Fumble Returns-Yards	0-0	1-0
Punt Returns-Yards	3-2	216
Kickoff Returns-Yards	0-0	3-87
Interception Returns-Yards	1-0	1-0
Punts (Number-Avg)	6-34.2	6-45.0
Fumbles-Lost	2-1	0-0
Penalties-Yards	5-43	3-25
Possession Time	31:19	28:41
Third-Down Conversions	8-16	3-10
Fourth-Down Conversions	0-0	2-2
Red-Zone Scores-Chances	2-2	4-4

Rushir Lambso Wissler,	nern Uta ng on,Targhee ,Braedon n,Grady	h <u>No. Gain</u> 7 32 11 25 3 13	Loss Net 0 32 2 23 0 13	TD Lg 1 16 0 8 0 11	Avg 4.6 2.1 4.3	BYU <u>Rushing No</u> Martin,LJ Smith,Deion Robbins,Aidan	b. Gain 6 28 7 21 3 6	Loss Net 1 27 5 16 0 6	TD Lg 0 17 1 7 0 3	Avg 4.5 2.3 2
	ackson proke,Ethan n,Grady	C-A-I 0-1-0 1-1-0 0-1-0 16-30-1	YdsTD00270002351	Long 0 27 0 33	<u>Sack</u> 0 0 0		2 -A-I 2-32-1	Yds TD 348 4	<u>Long</u> 65	Sack 0
	l,Zach n,Isaiah on,Francisco	No. 7 6 2 2 2	YardsTD1350871240160	Long 30 33 18 11	Tgt 13 8 2 5	Receiving Roberts,Chase Lassiter,Darius Rex,Isaac Hill,Keanu	No. 6 5 4 3	Yards TD 84 1 73 1 112 1 41 1	Long 39 42 65 25	Tgt 8 7 9 3
Puntin Miller,Ju Vigil,Aly TEAM	ustin	1 33	vg Long 33 33 41 49 8 8	In20 1 1 0	TB 0 0 0	Punting N Rehkow,Ryan	l o. Yds 5 225	Avg Lon 45 6		0 TB 2 0
	leturns proke,Ethan	<u>No.</u> 2	Yards 3	TD	Long 3	Punt Returns Nyberg,Hobbs	No.	Yards	TD	Long
Woode	n,Isaiah	1	-1	Ō	Õ	,	-	Ū.	Ū	Ū
<u>Kick R</u>	eturns	No.	Yards	TD	Long	<u>Kick Returns</u> Kingston,Parker	<u>No.</u> 3	<u>Yards</u> 87	TD 0	Long 41
Tackle		UA	<u>A-A Total</u>	Sacks	TFL		UA-A	Total	Sacks	TFL
	allard,Tre nt-Johnson,	aCarea	5-2 7 2-4 6	0	1	Bywater,Ben Slade,Ethan	2-5 4-3	7 7	0	0.5 0
Nellem	s,Aubrey		0-5 5	ŏ	ŏ	Tooley,Max	2-3	5	ŏ	0.5
Qtr	Time	Scoring Play							v-	н
1st	07:17	SUU - Graham, Tyler 29 yd	FG 9-52 04:06						3-	·0
1st	01:03	BYU - Rex, Isaac 20 yd TD I							3-	
2nd	12:36					by Ferrin, Will GOOD) 5-36 02:12			3-:	
2nd	05:47					Kick by Ferrin, Will GOOD) 8-78 04:22			3-2	
2nd	00:30	BYU - Smith, Deion 2 yd TD							3-2	
3rd	11:00					Kick by Graham, Tyler GOOD) 7-75 04:00			10-	-27
3rd	00:36	BYU - Slovis, Kedon 6 yd TD							10-	
4th	09:39				on (PAT	Kick by Ferrin, Will GOOD) 1-39 00:09			10-	
4th	05:15	SUU - Lambson, Targhee 2	yd TD RUSH 8-	75 04:24					16-	41

BYU



	BYU	ARK
Score	38	31
FIRST DOWNS	17	21
RUSHES-YARDS (NET)	31-77	39-177
PASSING-YARDS (NET)	204	247
Passes Att-Comp-Int	26-14-0	35-24-1
TOTAL OFFENSE PLAYS-YARDS	57-281	74-424
Fumble Returns-Yards	1-0	1-1
Punt Returns-Yards	2-11	3-95
Kickoff Returns-Yards	2-56	3-49
Interception Returns-Yards	1-24	0-0
Punts (Number-Avg)	7-45.4	7-39.8
Fumbles-Lost	2-1	2-1
Penalties-Yards	7-45	14-125
Possession Time	24:50	33:15
Third-Down Conversions	4-13	2-13
Fourth-Down Conversions	0-0	1-2
Red-Zone Scores-Chances	4-4	3-3

Arkansas

								/						
Rushir		No.		Loss Ne			Avg	Rushing	No.	Gain	Loss I		TD Lg	Avg
L.Marti		23	92		72	2 45	3.3	A.Green	9	89	3	86	2 55	9.6
D.Smit		2	5	0	5 (3 () 5) 3	2.5	R.Dubinion	13	47	0	47	0 15	3.6
P.Kings	ton	1	3	0	3 () 3	3	K.Jefferson	13	40	19	21	0 19	1.6
Passin		C-A-I		ds TD	Lo	ong	Sack	Passing	C-A-		Yds TD)	Long	Sack
K.Slovis		13-25-0		167 2		37	3	K.Jefferson	24-35	-1	247 1	L	30	4
P.Kings	ton	1-1-0		37 1		37	0							
Receiv	ving	No.	Yards		ong	Tgt	YAC	Receiving	No.	Yards		Long		YAC
I.Rex		4	57	0	26	8	35	A.Armstrong	9	98		21		41
P.Kings		3	46	1	20	3	34	L.Hasz	4	78		30		15
C.Robe L.Marti		2	12 11	1	7 11	4	5 32	I.TeSlaa J.Wilson	4	26 16	5 0 5 0	15 13	5 8 3	21 3
L.Maru	1	Ζ	11	0	11	Z	52	J.WIISON	Z	10	0	13	. J	5
<u>Puntin</u>		No.			ong	In20		Punting	No.			Long	In20) ТВ
R.Rehk	ow	7	318 4	5.4	54	2	0	M.Fletcher	6	239	39.8	54	3	3 0
Punt R	leturns		No.	Yar	is T	D	Long	Punt Returns		No.	Ya	rds	TD	Long
H.Nybe	erg		2		1	0	7	I.Sategna		3		95	1	88
Kick R	eturns		No.	Yard	ls T	D	Long	Kick Returns		No.	Yaı	rds	TD	Long
P.Kings	ton		2	ŗ	6	0	46	I.Sategna		3		49	0	29
Tackle	S		UA-A	Tota	I	Sacks	TFL	Tackles	UA-A		Total		Sacks	TFL
J.Robin	son		4-6			0	0	J.Thomas		6-3	9		0	0
	phachanh		4-6			0	0	C.Paul Jr.		3-4	7		0	1.5
T.Batty			4-5	5)	1.5	1.5	L.Jackson		4-1	5		1.5	3.5
Qtr	Time	Scoring Play											v -	н
1st	13:21	ARK - A.Green	1 55 yd TD I	RUSH (PAT	KICK by	y C.Little	GOOD)	4-75 1:39					0-	7
1st	11:29	ARK - I.Sategna 88 yd TD PUNT RETURN (PAT KICK by C.Líttle GOOD)									0-1	14		
1st	08:28	BYU - D.Smith 37 yd TD PASS from P.Kingston (PAT KICK by W.Ferrin GOOD) 2-53 0:52									7-1	14		
1st	02:24	BYU - L.Martin 45 yd TD RUSH (PAT KICK by W.Ferrin GOOD) 1-45 0:10									14-	14		
2nd	12:54	BYU - L.Martin 1 yd TD RUSH (PAT KICK by W.Ferrin GOOD) 10-70 3:20									21-14			
2nd	01:43	ARK - L.Hasz 19 yd TD PASS from K.Jefferson (PAT KICK by C.Little GOOD) 10-70 5:32									21-21			
2nd	00:00	ARK - C.Little 26 yd FG 5-36 1:34									21-			
3rd	11:41	ARK - A.Green 7 yd TD RUSH (PAT KICK by C.Little GOOD) 4-53 1:57								21-				
3rd	04:43	BYU - W.Ferrir	,	•	LOIV DY	CILICUC (24-	-
3rd	01:52				K Slov	is (PAT		W.Ferrin GOOD) 1-20 0:10					31-	
4th	01.32							<i>I.</i> Ferrin GOOD) 9-69 4:46					38-	-
TUI	00.00	DIO - CIVODEI	us / yu ID		1.310415		CK Dy V						20-	1

1st

1st

1st

2nd

2nd

3rd

3rd

3rd

4th

10:38

05:48

01:33

11:00

00:13

14:38

10:55 04:53

13:36



27-38

	BYU	KAN
Score	27	38
FIRST DOWNS	23	23
RUSHES-YARDS (NET)	22-9	37-221
PASSING-YARDS (NET)	357	130
Passes Att-Comp-Int	51-30-2	19-14-0
TOTAL OFFENSE PLAYS-YARDS	73-366	56-351
Fumble Returns-Yards	0-0	1-22
Punt Returns-Yards	0-0	1-13
Kickoff Returns-Yards	1-25	3-47
Interception Returns-Yards	0-0	2-54
Punts (Number-Avg)	1-35.0	1-42.0
Fumbles-Lost	2-1	0-0
Penalties-Yards	3-30	7-70
Possession Time	30:05	29:55
Third-Down Conversions	6-14	4-8
Fourth-Down Conversions	2-4	0-1
Red-Zone Scores-Chances	5-5	4-4

Kancac

BYU							
Rushing	No.	Gain	Loss	Net	TD	Lg	Avg
Martin,LJ	11	30	2	28	0	7	2.5
Smith, Deion	4	10	0	10	0	6	2.5
Marion, Keelan	1	6	0	6	1	6	6
Passing	C-A		Yds	TD	Long		Sack
Slovis,Kedon	30-5:	1-2	357	2	50)	3
Receiving		No.	Yards	TD	Lo	ong	Tgt
Lassiter, Darius		8	84	1		22	11
Rex,Isaac		7	76	0		16	13
Roberts, Chase		5	89	0		50	10 7
Hill,Keanu		3	34	34 0		15	
Punting	No.	Yds	Avg	Lon	g	In20	TB
Rehkow,Ryan	1	35	35	3	5	C	0 0
Punt Returns		No.	۱	ards	TD		Long
Kick Returns		No.	Y	ards	TD		Long 25
Marion,Keelan		1		25	0		25
Tackles		UA-A	٦	otal	Sa	cks	TFL
Bywater,Ben			-1	10		1	1.5
Vongphachanh,AJ			-2	7		0	1.5
Wall, Tanner		3	-3	6		0	0
Qtr Time	Scoring Play						

No. Gain Loss Net TD Lq Avg 11 30 2 28 0 7 2.5 1 6 0 6 1 6 2.5 1 6 0 6 1 6 2.5 1 6 0 6 1 6 2.5 30-51-2 357 2 50 3 Passing C-A-T Yds TD Long Sack 30-51-2 357 2 50 3 Passing C-A-T Yds TD Long Sack 8 84 1 22 11 Arrold, Lawrence 4 34 0 17 5 3 3 4 0 15 7 7 6 16 13 No. Yards TD Long Casey, Jared 2 22 0 21 3 1 35 35	Kansas															
4 10 0 6 2.5 Hishaw, Daniel 8 62 2 60 0 24 7.5 1 6 0 6 1 6 6 2.5 Hishaw, Daniel 8 62 2 60 0 24 7.5 1 6 0 6 1 6 6 1 6 17 6 C-A-I Yds TD Long Sack Passing C-A-I Yds TD Long Sack 30-51-2 357 2 50 3 Daniels,Jalon 14-19-0 130 3 24 1 No. Yards TD Long Tgt Arrold, Lawrence 4 34 0 17 5 7 76 0 16 13 Neal, Devin 3 14 0 11 3 1 35 35 35 0 0 Casey, Jared 2 22 2 0 21 3 1 35 35 <	No). (Gain	Loss	Net	TD	Lg	Avg	Rushing	No.	Gain	Loss	Net	TD	Lg	Avg
1 6 0 6 1 6 0 0 1 6 0 17 6 C-A-I Yds YD Long Sack Passing C-A-I Yds TD Long Sack 30-51-2 357 2 50 3 Passing C-A-I Yds TD Long Sack 1 14-19-0 130 3 24 1 </td <td>1</td> <td>1</td> <td></td> <td>2</td> <td></td> <td>0</td> <td>7</td> <td></td> <td></td> <td></td> <td></td> <td>2</td> <td></td> <td>0</td> <td>21</td> <td>5.4</td>	1	1		2		0	7					2		0	21	5.4
C-A-I Yds TD Long Sack Passing C-A-I Yds TD Long Sack 30-51-2 357 2 50 3 Passing C-A-I Yds TD Long Sack No. Yards TD Long Tg So 3 24 1 No. Yards TD Long Tg No. Yards TD Long Tg 3 84 1 22 11 Arnold, Lawrence 4 34 0 17 5 7 76 0 16 13 Neal, Devin 3 14 0 11 3 No. Yds Avg Long Tg Skinner, Quentin 2 27 0 24 2 1 35 35 0 0 Greaves, Damon 2 84 42 43 1 0 13 0 13 0 13<						0	6				62	2	60		24	
30-51-2 357 2 50 3 Daniels,Jalon 14-19-0 130 3 24 1 No. Yards TD Long Tgt Arrold, Lawrence 4 34 0 17 5 7 76 0 16 13 Neal,Devin 3 14 0 17 5 3 34 0 15 7 Skinner,Quentin 2 22 0 24 2 3 34 0 15 7 Skinner,Quentin 2 22 0 21 3 No. Yds Avg Long TB Casey,Jared 2 84 42 43 1 0 13 No. Yards TD Long Punt Returns No. Yards TD Long 1 25 0 25 Wilson,Trevor 3 47 0 19 1 25 0 <td< td=""><td></td><td>1</td><td>6</td><td>0</td><td>6</td><td>1</td><td>6</td><td>6</td><td>Daniels,Jalon</td><td>9</td><td>66</td><td>12</td><td>54</td><td>0</td><td>17</td><td>6</td></td<>		1	6	0	6	1	6	6	Daniels,Jalon	9	66	12	54	0	17	6
No. Yards TD Long Tqt Receiving No. Yards TD Long Tqt 3 8 84 1 22 11 Armold, Lawrence 4 34 0 17 5 7 76 0 16 13 Neal, Devin 3 14 0 11 3 3 34 0 15 7 Skinner,Quentin 2 22 0 21 3 No. Yds Avg Long In20 TB Punting No. Yds Avg Long In20 TB 1 35 35 35 0 0 Greaves,Damon 2 84 42 43 1 0 13 No. Yards TD Long Kick Returns No. Yards TD Long 1 25 0 25 Wilson, Trevor 3 47 0 19 <td>c</td> <td>-A-I</td> <td></td> <td></td> <td>TD</td> <td>Long</td> <td>3</td> <td>Sack</td> <td>Passing</td> <td>C-A-I</td> <td></td> <td>Yds 1</td> <td>D</td> <td>Lon</td> <td>g</td> <td>Sack</td>	c	-A-I			TD	Long	3	Sack	Passing	C-A-I		Yds 1	D	Lon	g	Sack
8 84 1 22 11 Arnold,Lawrence 4 34 0 17 5 7 76 0 16 13 Neal,Devin 3 14 0 11 3 5 89 0 50 10 Casey,Jared 2 22 0 24 2 3 34 0 15 7 Skinner,Quentin 2 22 0 21 3 No. Yds Avg Long In20 TB Greaves,Damon 2 84 42 43 1 0 13 0 133	30	-51-2		357	2	50)	3	Daniels, Jalon	14-19-0)	130	3	2		1
8 84 1 22 11 Arnold,Lawrence 4 34 0 17 5 7 76 0 16 13 Neal,Devin 3 14 0 11 3 5 89 0 50 10 Casey,Jared 2 22 0 24 2 3 34 0 15 7 Skinner,Quentin 2 22 0 21 3 No. Yds Avg Long In20 TB Greaves,Damon 2 84 42 43 1 0 13 0 133		No.	_	Yards	TD	Lo	ona	Tat	Receiving	ı	No.	Yards	TD	L	ona	Tat
7 76 0 16 13 Neal, Devin 3 14 0 11 3 5 89 0 50 10 Casey, Jared 2 27 0 24 2 No. Yds Avg Long In20 TB Skinner, Quentin 2 22 0 21 3 1 35 35 35 0 0 0 Greaves, Damon 2 84 42 43 1 0 No. Yards TD Long Punt Returns No. Yards TD Long No. Yards TD Long Wilson, Trevor 3 47 0 19 UA-A Total Sacks TFL Tackles UA-A Total Sacks TFL 9-1 10 1 1.5 Burroughs, O.1. 5-1 6 0 0 0 Scoring Play V Total Sacks TFL Tackles UA-A 70 1.5 2.5 5-2 </td <td></td> <td></td> <td></td> <td></td> <td></td> <td></td> <td></td> <td></td> <td></td> <td>-</td> <td>-</td> <td></td> <td></td> <td></td> <td></td> <td>5</td>										-	-					5
5 89 0 50 10 Casey,Jared 2 27 0 24 2 No. Yds Avg Long In20 TB Skinner,Quentin 2 22 0 21 3 No. Yds Avg Long In20 TB Punting No. Yds Avg Long In20 TB 1 35 35 35 0 0 0 Greaves,Damon 2 84 42 43 1 0 13 No. Yards TD Long Punt Returns No. Yards TD Long No. Yards TD Long Wilson,Trevor 3 47 0 19 UA-A Total Sacks TFL Bover,Austin 6-1 7 1.5 2.5 5-2 7 0 1.5 Burroughs,O.J. 5-1 6 0 0 Scoring Play V Total Sacks TFL Sacks TCalegan Jr,Kenny 3-1 4																
No. Yds Avg Long In20 TB 1 35 35 35 0 0 Greaves,Damon 2 84 42 43 1 0 No. Yards TD Long Punt Returns No. Yards TD Long No. Yards TD Long Kick Returns No. Yards TD Long 1 25 0 25 Wilson, Trevor 3 47 0 19 UA-A Total Sacks TFL Booker, Austin 6-1 7 1.5 2.5 5-2 7 0 1.5 Bortoughs,O.3 5-1 6 0		5	5	89			50				2	27	0			
1 35 35 0 0 Greaves, Damon 2 84 42 43 1 0 No. Yards TD Long Punt Returns No. Yards TD Long No. Yards TD Long Punt Returns No. Yards TD Long No. Yards TD Long Kick Returns No. Yards TD Long UA-A Total Sacks TFL Tackles UA-A Total Sacks TFL 9-1 10 1 1.5 Burroughs,O.J. 5-1 6 0 0 0 Scoring Play V-H KAN - Bryant,Cobee 22 yd TD FUMB RETURN (PAT Kick by Keller,Seth GOOD) 0-7 7-7 7-14 SYU - Lassiter,Darius 7 yd TD PASS from Slovis,Kedon (PAT Kick by Ferrin,Will GOOD) 10-75 04:50 7-7 7-14 BYU - Martin,L1 10 yd TD PASS from Slovis,Kedon (PAT Kick by Ferrin,Will GOOD) 13-75 05:25 14-14 7-14 BYU - Martin,L1 10 yd TD PASS from Slovis,Kedon (PAT Kick by Keller,Seth GO		3	}	34	0		15	7	Skinner, Quentin		2	22	0		21	3
1 35 35 0 0 Greaves,Damon 2 84 42 43 1 0 No. Yards TD Long Punt Returns No. Yards TD Long Locklin,Torry 1 13 0 13 No. Yards TD Long Kick Returns No. Yards TD Long 1 25 0 25 Kick Returns No. Yards TD Long UA-A Total Sacks TFL Booker,Austin 6-1 7 1.5 2.5 5-2 7 0 1.5 Burroughs,O.J. 5-1 6 0 0.5 3-3 6 0 0 Logan Jr.,Kenny 3-1 4 0 0 Scoring Play 10 1 1.5 Burroughs,O.J. 5-1 6 0 0.5 SYU - Lassiter,Darius 7 yd TD PASS from Slovis,Kedon (PAT Kick by Ferrin,Will GOOD) 10-75 04:50 7-7 7-7 7-14 BYU - Lassiter,Darius 7 yd TD PASS from Slovis,Kedon (P	N	о.	Yds	Avg	Lon	g	In20	тв	Punting	No.	Yds	Avg	Lor	ng	In20	ТВ
No. Yards TD Long Kick Returns No. Yards TD Long 1 25 0 25 Wilson, Trevor 3 47 0 19 UA-A Total Sacks TFL Tackles UA-A Total Sacks TFL 9-1 10 1 1.5 Booker, Austin 6-1 7 1.5 2.5 5-2 7 0 1.5 Burroughs, O.J. 5-1 6 0 <td< td=""><td></td><td>1</td><td>35</td><td>35</td><td>3</td><td>5</td><td>C</td><td>0</td><td>Greaves, Damon</td><td>2</td><td>84</td><td>42</td><td></td><td>43</td><td>1</td><td>. 0</td></td<>		1	35	35	3	5	C	0	Greaves, Damon	2	84	42		43	1	. 0
No. Yards TD Long Kick Returns No. Yards TD Long 1 25 0 25 Wilson, Trevor 3 47 0 19 UA-A Total Sacks TFL Tackles UA-A Total Sacks TFL 9-1 10 1 1.5 Booker, Austin 6-1 7 1.5 2.5 5-2 7 0 1.5 Burroughs, O.J. 5-1 6 0 <td< td=""><td></td><td></td><td>No.</td><td>Y</td><td>ards</td><td>TD</td><td></td><td>Lona</td><td>Punt Returns</td><td></td><td>No.</td><td>Ya</td><td>ards</td><td>TD</td><td></td><td>Lona</td></td<>			No.	Y	ards	TD		Lona	Punt Returns		No.	Ya	ards	TD		Lona
1 25 0 25 Wilson, Trevor 3 47 0 19 UA-A Total Sacks TFL Tackles UA-A Total Sacks TFL 9-1 10 1 1.5 Booker, Austin 6-1 7 1.5 2.5 5-2 7 0 1.5 Burroughs, O.J. 5-1 6 0 0.5 Scoring Play Scoring Play V-H O 07 KAN - Bryant, Cobee 22 yd TD FUMB RETURN (PAT Kick by Keller, Seth GOOD) 0-7 BYU - Lassiter, Darius 7 yd TD PASS from Slovis, Kedon (PAT Kick by Ferrin, Will GOOD) 10-75 04:50 7-7 KAN - Kardell, Trevor 15 yd TD PASS from Daniels, Jalon (PAT Kick by Ferrin, Will GOOD) 13-75 05:25 14-14 BYU - Martin, LJ 10 yd TD PASS from Slovis, Kedon (PAT Kick by Ferrin, Will GOOD) 13-75 05:25 14-14 BYU - Ferrin, Will 33 yd FG 12-68 04:07 17-14 KAN - 30 yd TD INT RETURN (PAT Kick by Keller, Seth GOOD) 17-21														13		
1 25 0 25 Wilson, Trevor 3 47 0 19 UA-A Total Sacks TFL Tackles UA-A Total Sacks TFL 9-1 10 1 1.5 Booker, Austin 6-1 7 1.5 2.5 5-2 7 0 1.5 Burroughs, O.J. 5-1 6 0 0.5 Scoring Play Scoring Play V-H O 07 KAN - Bryant, Cobee 22 yd TD FUMB RETURN (PAT Kick by Keller, Seth GOOD) 0-7 BYU - Lassiter, Darius 7 yd TD PASS from Slovis, Kedon (PAT Kick by Ferrin, Will GOOD) 10-75 04:50 7-7 KAN - Kardell, Trevor 15 yd TD PASS from Daniels, Jalon (PAT Kick by Ferrin, Will GOOD) 13-75 05:25 14-14 BYU - Martin, LJ 10 yd TD PASS from Slovis, Kedon (PAT Kick by Ferrin, Will GOOD) 13-75 05:25 14-14 BYU - Ferrin, Will 33 yd FG 12-68 04:07 17-14 KAN - 30 yd TD INT RETURN (PAT Kick by Keller, Seth GOOD) 17-21			Na	v	a u d a	TD			Kiels Deturne		Na	V-		TD		
UA-A Total Sacks TFL Tackles UA-A Total Sacks TFL 9-1 10 1 1.5 Booker,Austin 6-1 7 1.5 2.5 5-2 7 0 1.5 Burroughs,O.J. 5-1 6 0 0.5 3-3 6 0 0 Logan Jr.,Kenny 3-1 4 0 0 Scoring Play V-H KAN - Bryant,Cobee 22 yd TD FUMB RETURN (PAT Kick by Keller,Seth GOOD) 0-7 KAN - Bryant,Cobee 22 yd TD FUMB RETURN (PAT Kick by Keller,Seth GOOD) 0-7 BYU - Lassiter,Darius 7 yd TD PASS from Slovis,Kedon (PAT Kick by Ferrin,Will GOOD) 10-75 04:50 7-7 KAN - Kardell,Trevor 15 yd TD PASS from Daniels,Jalon (PAT Kick by Keller,Seth GOOD) 8-86 04:10 7-14 BYU - Martin,L1 10 yd TD PASS from Slovis,Kedon (PAT Kick by Ferrin,Will GOOD) 13-75 05:25 14-14 BYU - Ferrin,Will 33 yd FG 12-68 04:07 17-14 KAN - 30 yd TD INT RETURN (PAT Kick by Keller,Seth GOOD) 17-21			<u>NO.</u>	Ya								Ya				
9-1 10 1 1.5 Booker, Austin 6-1 7 1.5 2.5 5-2 7 0 1.5 Burroughs, O.J. 5-1 6 0 0.5 3-3 6 0 0 Logan Jr., Kenny 3-1 4 0 0 Scoring Play KAN - Bryant, Cobee 22 yd TD FUMB RETURN (PAT Kick by Keller, Seth GOOD) O-7 BYU - Lassiter, Darius 7 yd TD PASS from Slovis, Kedon (PAT Kick by Ferrin, Will GOOD) 10-75 04:50 7-7 KAN - Kardell, Trevor 15 yd TD PASS from Daniels, Jalon (PAT Kick by Keller, Seth GOOD) 8-86 04:10 7-14 BYU - Martin, L1 10 yd TD PASS from Slovis, Kedon (PAT Kick by Ferrin, Will GOOD) 13-75 05:25 14-14 BYU - Ferrin, Will 33 yd FG 12-68 04:07 17-14 KAN - 30 yd TD INT RETURN (PAT Kick by Keller, Seth GOOD) 17-21			1		25	0		25	wilson, irevor		3		4/	0		19
5-2 7 0 1.5 Burroughs,O.J. 5-1 6 0 0.5 3-3 6 0 0 Logan Jr.,Kenny 3-1 4 0 0 Scoring Play V-H KAN - Bryant,Cobee 22 yd TD FUMB RETURN (PAT Kick by Keller,Seth GOOD) 0-7 BYU - Lassiter,Darius 7 yd TD PASS from Slovis,Kedon (PAT Kick by Ferrin,Will GOOD) 10-75 04:50 7-7 KAN - Kardell,Trevor 15 yd TD PASS from Daniels,Jalon (PAT Kick by Keller,Seth GOOD) 8-86 04:10 7-14 BYU - Martin,LJ 10 yd TD PASS from Slovis,Kedon (PAT Kick by Ferrin,Will GOOD) 13-75 05:25 14-14 BYU - Ferrin,Will 33 yd FG 12-68 04:07 17-14 KAN - 30 yd TD INT RETURN (PAT Kick by Keller,Seth GOOD) 17-21						Sa	cks			U	A-A	Tot	al	Sa		
3-3 6 0 0 Logan Jr., Kenny 3-1 4 0 0 Scoring Play V-H KAN - Bryant, Cobee 22 yd TD FUMB RETURN (PAT Kick by Keller, Seth GOOD) 0-7 BYU - Lassiter, Darius 7 yd TD PASS from Slovis, Kedon (PAT Kick by Ferrin, Will GOOD) 10-75 04:50 7-7 KAN - Kardell, Trevor 15 yd TD PASS from Daniels, Jalon (PAT Kick by Keller, Seth GOOD) 8-86 04:10 7-14 BYU - Martin, LJ 10 yd TD PASS from Slovis, Kedon (PAT Kick by Ferrin, Will GOOD) 13-75 05:25 14-14 BYU - Ferrin, Will 33 yd FG 12-68 04:07 17-14 KAN - 30 yd TD INT RETURN (PAT Kick by Keller, Seth GOOD) 17-21							1						-			
Scoring PlayV-HKAN - Bryant, Cobee 22 yd TD FUMB RETURN (PAT Kick by Keller,Seth GOOD)0-7BYU - Lassiter, Darius 7 yd TD PASS from Slovis, Kedon (PAT Kick by Ferrin, Will GOOD) 10-75 04:507-7KAN - Kardell, Trevor 15 yd TD PASS from Daniels, Jalon (PAT Kick by Keller, Seth GOOD) 8-86 04:107-14BYU - Martin, LJ 10 yd TD PASS from Slovis, Kedon (PAT Kick by Ferrin, Will GOOD) 13-75 05:2514-14BYU - Ferrin, Will 33 yd FG 12-68 04:0717-14KAN - 30 yd TD INT RETURN (PAT Kick by Keller, Seth GOOD)17-21																
KAN - Bryant, Cobee 22 yd TD FUMB RETURN (PAT Kick by Keller, Seth GOOD)0-7BYU - Lassiter, Darius 7 yd TD PASS from Slovis, Kedon (PAT Kick by Ferrin, Will GOOD) 10-75 04:507-7KAN - Kardell, Trevor 15 yd TD PASS from Daniels, Jalon (PAT Kick by Keller, Seth GOOD) 8-86 04:107-14BYU - Martin, LJ 10 yd TD PASS from Slovis, Kedon (PAT Kick by Ferrin, Will GOOD) 13-75 05:2514-14BYU - Ferrin, Will 33 yd FG 12-68 04:0717-14KAN - 30 yd TD INT RETURN (PAT Kick by Keller, Seth GOOD)17-21			3-	3	6		0	0	Logan Jr.,Kenny		3-1		4		0	0
KAN - Bryant,Cobee 22 yd TD FUMB RETURN (PAT Kick by Keller,Seth GOOD)0-7BYU - Lassiter,Darius 7 yd TD PASS from Slovis,Kedon (PAT Kick by Ferrin,Will GOOD) 10-75 04:507-7KAN - Kardell,Trevor 15 yd TD PASS from Daniels,Jalon (PAT Kick by Keller,Seth GOOD) 8-86 04:107-14BYU - Martin,LJ 10 yd TD PASS from Slovis,Kedon (PAT Kick by Ferrin,Will GOOD) 13-75 05:2514-14BYU - Ferrin,Will 33 yd FG 12-68 04:0717-14KAN - 30 yd TD INT RETURN (PAT Kick by Keller,Seth GOOD)17-21	Scoring Pla	iy													V-H	1
BYU - Lassiter, Darius 7 yd TD PASS from Slovis, Kedon (PAT Kick by Ferrin, Will GOOD) 10-75 04:507-7KAN - Kardell, Trevor 15 yd TD PASS from Daniels, Jalon (PAT Kick by Keller, Seth GOOD) 8-86 04:107-14BYU - Martin, LJ 10 yd TD PASS from Slovis, Kedon (PAT Kick by Ferrin, Will GOOD) 13-75 05:2514-14BYU - Ferrin, Will 33 yd FG 12-68 04:0717-14KAN - 30 yd TD INT RETURN (PAT Kick by Keller, Seth GOOD)17-21	-	-	e 22 vo		1B RFT	IRN (I	РАТ К	ick hv k	ller Seth GOOD)						0-7	,
KAN - Kardell,Trevor 15 yd TD PASS from Daniels,Jalon (PAT Kick by Keller,Seth GOOD) 8-86 04:107-14BYU - Martin,LJ 10 yd TD PASS from Slovis,Kedon (PAT Kick by Ferrin,Will GOOD) 13-75 05:2514-14BYU - Ferrin,Will 33 yd FG 12-68 04:0717-14KAN - 30 yd TD INT RETURN (PAT Kick by Keller,Seth GOOD)17-21																
BYU - Martin,LJ 10 yd TD PASS from Slovis,Kedon (PAT Kick by Ferrin,Will GOOD) 13-75 05:25 14-14 BYU - Ferrin,Will 33 yd FG 12-68 04:07 17-14 KAN - 30 yd TD INT RETURN (PAT Kick by Keller,Seth GOOD) 17-21																
BYU - Ferrin,Will 33 yd FG 12-68 04:07 17-14 KAN - 30 yd TD INT RETURN (PAT Kick by Keller,Seth GOOD) 17-21																
KAN - 30 yd TD INT RETURN (PAT Kick by Keller, Seth GOOD) 17-21																
						v Kelle	er Sett									
KAN - Grimm,Luke 5 yd TD PASS from Daniels,Jalon (PAT Kick by Keller,Seth GOOD) 10-75 06:05 20-28	, ,															
KAN - Grimm,Luke 13 yd TD PASS from Daniels,Jalon (PAT Kick by Keller,Seth GOOD) 7-64 03:38 20-35																
															27-3	

BYU - Marion, Keelan 6 yd TD RUSH (PAT Kick by Ferrin, Will GOOD) 12-75 4th 08:02 KAN - Keller, Seth 23 yd FG 12-69 06:29 4th 01:33

Cincinnati



Long 59 2

TD

TD

0

Sacks

0 0 0

V-H 0-7 7-7 10-7 10-14 10-21 13-21 13-28

20-28

20-35

27-35

Long 59 23

22 14

In20 TB 3 2

Long 0

Long 18 0

TFL 0 0.5 0

Avg 4.1 4.3 2

Sack 0 0

	CIN	BYU
Score	27	35
FIRST DOWNS	26	17
RUSHES-YARDS (NET)	47-242	28-70
PASSING-YARDS (NET)	256	225
Passes Att-Comp-Int	37-23-1	25-14-0
TOTAL OFFENSE PLAYS-YARDS	84-498	53-295
Fumble Returns-Yards	0-0	1-0
Punt Returns-Yards	2-2	11
Kickoff Returns-Yards	0-0	2-18
Interception Returns-Yards	0-0	1-42
Punts (Number-Avg)	3-41.7	3-51.0
Fumbles-Lost	1-1	2-0
Penalties-Yards	7-63	4-25
Possession Time	35:01	24:59
Third-Down Conversions	9-18	4-11
Fourth-Down Conversions	1-3	0-0
Red-Zone Scores-Chances	2-2	1-2

BYU

CIIICI	maci													
Rushi	ng	No.	Gain	Loss	Net	TD Lg	Avg		Rushing	No.	Gain	Loss	Net	TD
Jones,	Emory	14	104	10	94	0 20	6.7		Martin,LJ	16	73	7	66	2
Kiner, C		19	78		77	0 12	4.1		Davis, Miles	4	18	1	17	C
Montgo	omery,Myles	12	61	0	61	0 11	5.1		Slovis, Kedon	2	4	0	4	C
Passir	ıg	C-A-I		Yds TD	L	ong	Sack		Passing	C-A-	I	Yds	TD	Lo
Jones,	Emory	23-37-1		256 3		31	1		Slovis,Kedon	13-24		223	2	
									Martin,LJ	1-1-(0	2	0	
Receiv			No.	Yards	TD	Long	Tgt		Receiving		No.	Yards	TD	
	rson,Xzavier		7	74	0	23	9		Roberts,Chase		6	131	1	
Smith,			4	72	1	31			Hill,Keanu		3	41	0	
	er,Chamon		3	59	2	27	4		Lassiter, Darius		1	22	1	
Kiner, C	Corey		3	12	0	5	4		Rex,Isaac		1	14	0	
Puntir		No.	Yds		Long	In2	<u>о тв</u>		Punting	No.	Yds	Avg	Lon	
Fletche	er,Mason	3	125	41.7	46		1 0		Rehkow, Ryan	6	306	51	e	6
Punt I	Returns		No.	Yard	ls T	ГD	Long		Punt Returns		No.	١	ards	Т
Smith,	Braden		2		2	0	12		Nyberg,Hobbs		1		-1	(
<u>Kick R</u>	Returns		No.	Yard	ls T	D	Long		Kick Returns		No.	Y	ards	Т
									Marion, Keelan		1		18	(
									Roberts, Chase		1		0	(
Tackle	es	UA-	A	Total		Sacks	TFL		Tackles		UA-A	Г	otal	5
	eshawn		4-5	9		0	1.5		Tooley,Max			-7	16	
Dingle,			3-3	6		0	0		Vongphachanh,AJ			-8	10	
Threat	s,Bryon		3-2	5		0	1		Taggart, Harrison		4	-6	10	
Qtr	Time	Scoring Play												
1st	08:28	BYU - Robinson, Jal	kob 42 y	d TD INT I	RETUR	N (PAT K	(ick by I	Ferrin,Wi	II GOOD)					
2nd	10:59								by Brown, Carter GOOD)	7-90 06:49				
2nd	00:44	CIN - Brown,Carter				/	- / (-, -, ,					
2nd	00:06					lovis Ker	lon (PA	T Kick hv	Ferrin, Will GOOD) 3-82 (0.30				
3rd	11:38	BYU - Martin,LJ 29												
3rd	05:24	CIN - Brown,Carter				y renn,	wiii 00	00, 57.	0.02.02					
						lauda IZ	Law (D 47			2.21				
3rd	02:53								Ferrin, Will GOOD) 4-75 (
3rd	00:59								by Brown,Carter GOOD) 5	5-75 01:54				
4th	12:41	BYU - Martin,LJ 1	/d TD RI	JSH (PAT ł	Kick by	Ferrin,V	Vill GOC	D) 5-15	02:19					
4th	00:26								Brown,Carter GOOD) 8-80	0 01:10				
								,	,					

	BYU	TCU
Score	11	44
FIRST DOWNS	15	30
RUSHES-YARDS (NET)	32-91	27-137
PASSING-YARDS (NET)	152	447
Passes Att-Comp-Int	34-15-1	59-38-2
TOTAL OFFENSE PLAYS-YARDS	66-243	86-584
Fumble Returns-Yards	0-0	1-0
Punt Returns-Yards	1-0	1-2
Kickoff Returns-Yards	4-91	3-50
Interception Returns-Yards	2-17	1-35
Punts (Number-Avg)	7-44.7	7-44.0
Fumbles-Lost	1-1	1-0
Penalties-Yards	5-50	7-59
Possession Time	29:22	30:38
Third-Down Conversions	2-14	12-19
Fourth-Down Conversions	1-3	0-1
Red-Zone Scores-Chances	2-3	4-5

BYU <u>Rushin</u> Martin, Davis,N Lassite	,LĴ	No. Gain Lo 14 58 10 47 1 5	<mark>ss Net</mark> 2 56 0 47 0 5	TD Lg 0 19 0 11 0 5	Avg 4 4.7 5	TCU <u>Rushing</u> Bailey,Emani Cook,Cam Hoover,Josh	No. 13 4 1	Gain 62 27 26	Loss 1 0 0	Net 61 27 26	TD Lg 0 25 0 16 0 26	Avg 4.7 6.8 26
<u>Passir</u> Slovis,I		C-A-I Yds 15-34-1 152		Long 42	Sack 3	Passing Hoover,Josh Tisdale,Grant	C-4 37-5 1-1	8-2	Yds T 439 8	7 D 4 0	Long 42 8	Sack 0 0
	,LJ s,Chase on,Parker	<u>No. Ya</u> 4 3 2 2	r ds TD 19 0 63 0 49 0 14 0	Long 13 39 42 7	Tgt 5 6 5 4	Receiving Robinson,Jaylon Richardson,JP Williams,Savion Wiley,Jared		No. 7 6 6 4	Yards 68 104 77 20	TD 0 1 1 1	Long 13 42 16 7	Tgt 7 8 11 5
Puntir Rehkov		No. Yds Av 7 313 44.		In20 2	TB 0	Punting Sandy,Jordy	No. 1	Yds 44	Avg 44	Long 44		TB
	Returns on,Parker	No. 1	Yards 0	TD 0	Long 0	Punt Returns Richardson,JP		No. 1	Ya	2	TD	Long 2
	Returns	No.			Long	Kick Returns		No.	Ya	rds	TD	Long
	,Keelan J,Hobbs	3 1	76 15	0 0	40 15	Everhart,Major		3		50	0	19
Tackle			otal	Sacks	TFL	Tackles		UA-A	Tota	al	Sacks	TFL
Slade,		7-1	8	0	0	Banks Jr.,Shad		6-1		7	0	1
Rex, Pro Tooley,		5-3 3-3	8 6	0 0	0 0	Obiazor,Namdi Perry,Mark		3-3 4-0		6 4	1 0	1 0
Qtr	Time	Scoring Play									V -I	н
1st	13:40	TCU - Bradford, Millard 35 yd									0-7	
1st	10:09	TCU - Richardson, JP 42 yd TD		Hoover, Josl	h (PAT Kick by	Kell,Griffin GOOD) 7-68 01:	57				0-1	
2nd	13:15	TCU - Kell, Griffin 40 yd FG 6-2									0-1	
2nd	08:09	TCU - Wiley, Jared 7 yd TD PA									0-2	
2nd	03:15	BYU - Marion, Keelan 3 yd TD									8-2	
2nd	00:40	TCU - Williams, Savion 7 yd TE									8-3	
3rd	12:55	TCU - Thompson, Warren 14 y		om Hoove	r,josh (PAT Kic	ck by Kell,Griffin GOOD) 8-82	01:59				8-3	
3rd 3rd	10:29 06:43	BYU - Ferrin, Will 46 yd FG 6-3									11-3 11-4	
3ra 4th	06:43	TCU - Kell,Griffin 35 yd FG 12 TCU - Kell,Griffin 47 yd FG 6-3									11-4	
TUI	00.10	reo - Keil, Grinni +/ yu FG 0-3	7 02.20								11	ТТ



	ττυ	BYU
Score	14	27
FIRST DOWNS	19	12
RUSHES-YARDS (NET)	43-153	30-150
PASSING-YARDS (NET)	236	127
Passes Att-Comp-Int	37-19-3	27-15-0
TOTAL OFFENSE PLAYS-YARDS	80-389	57-277
Fumble Returns-Yards	0-0	2-0
Punt Returns-Yards	4-83	13
Kickoff Returns-Yards	2-53	1-6
Interception Returns-Yards	0-0	3-92
Punts (Number-Avg)	4-48.0	4-45.5
Fumbles-Lost	3-2	0-0
Penalties-Yards	9-80	4-24
Possession Time	30:55	29:05
Third-Down Conversions	9-18	4-14
Fourth-Down Conversions	3-5	0-0
Red-Zone Scores-Chances	1-2	3-3

Texas Tech

2nd

2nd

3rd

06:11

00:59 01:19

Rushi	ing	No.	Gain	Loss	Net	TD	Lg /	٨vg	Rushing
Brooks		31	117	12	105			3.4	Martin,LJ
	,Cam'Ron	5	38	0	38		20	7.6	Robbins, Aidan
Strong	J,Jake	5	10	3	7	0	6	1.4	Smith, Deion
Passir	ng	C-A-I		Yds Tl		Long	S	ack	Passing
Strong	J,Jake	19-37-3		236	1	72		0	Slovis,Kedon
Receiv	ving	No		Yards	TD	Lor	ng	Tat	Receiving
	Xavier	3	3	98	1		72	5	Lassiter, Darius
McCray	y,Drae		3	22	0		13	3	Rex,Isaac
	y,Jerand	3	3	21	0		9	5	Epps,Kody
Brooks	s,Tahj		3	15	0		9	5	Roberts, Chase
Punti	ng	No.	Yds	Avg	Lo	ng 1	[n20	TB	Punting
McNan	nara,Austin	4	192	48		57	3	0	Rehkow, Ryan
Punt I	Returns		No.	Ya	rds	TD	Lo	ong	Punt Returns
Price,N	Ayles		4		83	0		35	Kingston, Parker
Kick F	Returns		No.	Ya	rds	TD	Lo	ong	Kick Returns
McCray	y,Drae		2		53	0		33	Marion, Keelan
Tackle	es		U	A-A	Total	Sa	cks ⁻	TFL	Tackles
Robert	ts,Ben			5-5	10		0	0	Wakley,Crew
Ramire	ez,Bryce			3-4	7		0	0	Robinson, Jakob
Taylor-	-Demerson,I	Dadrion		3-2	5		0	0	Batty, Tyler
Qtr	Time	Scoring Play							
1st	11:34	BYU - Roberts,Cha	se 3 yd	TD PASS	from	Slovis,K	edon (PAT k	Kick by Ferrin,Will GOOD) 7-
1st	02:10	BYU - Heckard, Edd	die 0 yd	TD FUM	B RETL	JRN (PA	T Kick	by Fe	errin, Will GOOD)
2nd	09:19								ck by Garcia, Gino GOOD) 4-
2.1.4	05.11		, ~	TD D400				DATI	

	N	•							BYU		.	•		-		•
	No. 31	Gain 117	Loss 12	105		-g 18	Avg 3.4		Rushing Martin,LJ	No. 10	Gain 93	Loss 0	<u>Net</u> 93	TD	Lg 55	<u>Avg</u> 9.3
	5	38	0			20	7.6		Robbins, Aidan	16	57	8	49	Ő	13	3.1
	5	10	3	38 7	0 0	6	1.4		Smith, Deion	1	9	0	9	ŏ	9	9
	C-A-I			D	Long		Sack		Passing	C-A-1	[TD	Long	1	Sack
1	9-37-3		236	1	72		0		Slovis,Kedon	15-27-	0	127	2	32	2	1
	No.		Yards	TD	Lor		Tgt	<u>:</u>	Receiving	Ν	0.	Yards	TD	Lo	ong	Tgt
	3		98	1		72	5		Lassiter, Darius		4	47	1		32	10
	3		22	0	1	13	35		Rex,Isaac		4	41	0		27	5
	3		21	0		9	5		Epps,Kody		3 2	26	0		12	6
	3		15	0		9	5		Roberts,Chase		2	9	1		6	4
	No.		Avg	Lor		n20			Punting	No.	Yds	Avg	Lon		In20	
l	4	192	48	!	57	3	6 0)	Rehkow,Ryan	8	364	45.5	7	0	3	0
		No.	Ya	ards	TD		Long		Punt Returns		No.	Y	'ards	TD		Long
		4		83	0		35		Kingston,Parker		1		-3	0		0
		No.	Ya	ards	TD		Long		Kick Returns		No.	Y	ards	TD		Long
		2		53	0		33		Marion, Keelan		1		6	0		6
		U	A-A	Total	Sac	ks	TFL		Tackles		UA-A		tal	Sa	cks	TFL
			5-5	10		0	0		Wakley,Crew		5-6		11		0	0.5
D 1 ·			3-4	7		0	0		Robinson, Jakob		8-2		10		0	0
,Dadrion			3-2	5		0	0		Batty,Tyler		6-3		9		0	0
Scoring F	Play														V-ł	-
BYLL - Roh	erts Cha	se 3 vd		S from 9	Slovis K	odor) (ΡΔT	Kick by	Ferrin, Will GOOD) 7-75 03:26						0-7	,
BYU - Hec															0-1	
									arcia, Gino GOOD) 4-66 01:13						7-1	
									Ferrin, Will GOOD) 7-81 03:03						7-2	
BYU - Ferr					510 13,10	Luoi	ותו) ו	NICK Dy							7-2	
BYU - Ferr															7-2	
					k by Ga	rcia	Gine		.4-87 04:45						14-2	
110 - 0100	JKS, Iailj	I YU IL	10311 (K DY Go	ii Cid,	,0110	10000	UT-U (UT-T)						17-2	

4th 08:41



	BYU	TEX
Score	6	35
FIRST DOWNS	17	17
RUSHES-YARDS (NET)	26-95	35-184
PASSING-YARDS (NET)	197	170
Passes Att-Comp-Int	39-24-2	25-16-1
TOTAL OFFENSE PLAYS-YARDS	65-292	60-354
Fumble Returns-Yards	1-0	1-0
Punt Returns-Yards	2-18	2-89
Kickoff Returns-Yards	5-105	1-21
Interception Returns-Yards	1-20	2-85
Punts (Number-Avg)	5-45.2	5-54.0
Fumbles-Lost	1-1	2-1
Penalties-Yards	3-20	6-40
Possession Time	33:06	26:54
Third-Down Conversions	2-13	6-11
Fourth-Down Conversions	2-3	0-2
Red-Zone Scores-Chances	2-3	2-5

BYU

BYU										Texas						
Rushir		No.	Gain	Loss		TD	Lg	Avg		Rushing	No.	Gain	Loss		TD L	
A.Robb		17	60	4	56	0	11	3.3		J.Brooks	16	99	1		1 3	
D.Smith		1	18	0	18 13	0	18	18		J.Blue	4	46	2		1 3	4 11 3 23
M.Davis	5	1	13	0	13	0	13	13		K.Robinson	1	23	0	23	0 2	3 23
Passin		C-A-I		Yds	TD	Long		Sack		Passing	C-A-I		Yds	TD	Long	Sack
K.Slovis	5	24-39-2		197	0	4	/	2		M.Murphy	16-25-1		170	2	30	1
Receiv	ving	No.	Yaı	rds TD) Loi	ng	Tqt	YAC		Receiving	No.	Yard	s TD	Lon	a Ta	YAC
D.Lassi		5		75 C		47	8	30		J.Brooks	4	4			.7 4	
C.Robe		4		29 C		11	7	26		J.Sanders	4	3			20 5	8
K.Maric		3		30 C		19	3	16		X.Worthy	4	2			.4 10	
P.Kings	ton	3		20 0		8	6	27		A.Mitchell	3	5	92	3	30 4	11
Puntin	g	No.	Yds	Avg	Lon		In20	ТВ		Punting	No.	Yds	Avg	Long	g Iı	120 TB
R.Rehk	ow	5	226	45.2	5	5	0	0		R.Sanborn	3	162	54	64	1	1 1
Punt R	leturns		r	No.	Yards	TD		Long		Punt Returns		No		Yards	TD	Long
P.Kings	ton			2	18	C)	12		X.Worthy			2	89	1	74
Kick R	eturns		Ν	lo.	Yards	TD		Long		Kick Returns		No.		Yards	TD	Long
K.Maric	n			5	105	0		38		S.Red		1		21	0	21
Tackle			UA·		Total	s	acks	TFL		Tackles	ι	JA-A	Т	otal	Sack	s TFL
C.Wakle				3-6	9		0	1.5		J.Ford		4-7		11) 1
S.Esera				0-8	8		0	1		D.Williams Jr.		3-4		7		0 1
A.Vong	phachanh			2-5	7		0	0.5		T.Sweat		3-4		7) 1.5
Qtr	Time	Scoring Pla	у													V-H
1st	12:08	TEX - X.Wort	hv 74 vo	d TD PUN	T RETUR	N (PAT	KICK	bv B.Au	ıburn G(DOD)						0-7
1st	04:10	TEX - J.Brook	, ,			•		,		,						0-14
2nd	04:57	BYU - W.Ferr				, 0			, , , , ,	,						3-14
2nd	00:58					Murph			w Β Διι ^μ	ourn GOOD) 10-75 3:59						3-21
3rd	07:58	BYU - W.Ferr				mulpi	iy (FAI	KICK L	Jy D.Aut	Sum 6000/10-75 5.55						6-21
4th	07:58					Murch			D A	ourn GOOD) 1-8 0:04						6-28
			,				/ (,	,						
4th	01:43	TEX - J.Blue	54 ya H	D KUSH (PAT KICK	DA R'	Auburn	GOOD)) 3-39 0	50						6-35



0-24

0-27

0-30

0-37 7-37

									BYU	wvu				
			Score						7	37				
				T DOWN					20	30				
					RDS (NET				21-67	48-336				
					RDS (NE	Т)			210	231				
				s Att-Cor					42-24-0	28-16-0				
						S-YARDS			63-277	76-567				
				le Returr Returns-\					0-0 0-0	1-0 0-0				
				ff Return					5-184	0-0				
					eturns-Yar	de			0-0	0-0				
				(Numbe		u5			4-45.3	4-37.0				
				les-Lost					1-1	0-0				
				ties-Yard	s				10-98	10-71				
			Posse	ssion Tin	ne				24:33	35:27				
			Third	Down Co	onversions				3-11	3-10				
			Fourt	h-Down (Conversion	S			0-3	2-4				
			Red-Z	one Scor	res-Chance	es			1-1	5-5				
BYU								West Virginia						
Rushing		No.	Gain	Loss	Net	TD Lg	Avg	Rushing	No.	Gain	Loss	Net	TD Lg	Avg
A.Robbins		10	41	4	37	1 10	3.7	J.White	16	148	2	146	0 32	9.1
J.Retzlaff		10	48	22	26	0 10		C.Donaldson	14		0	102	2 23	7.3
D.Smith		1	4	0	4	0 4	4	N.Marchiol	3	36	0	36	0 22	12
Passing		C-A-I		Yds	TD	Long	Sack	Passing	C-A			TD	Long	Sack
J.Retzlaff		24-42-()	210	0	23	3	G.Greene	12-24		205	2	43	0
								N.Marchiol	4-4	-0	26	0	23	0
Receiving		No.	Yard			<u>g Tgt</u>	YAC	Receiving	No.	Yard		Lon		YAC
P.Kingston		6	5	70	2	23 7 17 12	14	D.Carter	3	5	5 0	3	8 4	0
K.Marion		6	5	3 0	1	17 12	25	T.Ray		4		3	0 3	17
C.Roberts A.Robbins		4	5	30 10	1	15 8 12 3	17 48	E.Horton P.Fox	3	3	90 31	2	3 4 2 4	21 2
A.RODDIIIS		3	5	1 0	_	12 5	1 0	P.FUX	3	5	5 1	1	2 4	Z
Punting		No.	Yds	Avg	Long			Punting	No.	Yds	Avg	Long	In20	
TEAM D. Dabkow		1	44	44 45.7	44 50		1 0 2 0	O.Straw	1	37	37	37	J	1 0
R.Rehkow		3	137	45.7	50	J	2 0							
Punt Retur	rns		No	•	Yards	TD	Long	Punt Returns		No	•	Yards	TD	Long
Kick Retur	ms		No.		Yards	TD	Long	Kick Returns		No.	•	Yards	TD	Long
K.Marion			4		155	0	91							
H.Nyberg			1		29	Ō	29							
Tackles		UA	A	Tot	tal	Sacks	TFL	Tackles	UA-	A	Total		Sacks	TFL
M.Toolev		54	9-3		12	0	1	L.Kpogba	0.1	4-4	8		0	1.5
E.Heckard			5-5 6-2		10	Ő	ō	M.Floyd		5-2	7		Ō	1
E.Slade			6-2		8	0	0	B.Cutter		3-3	6		1	2
Qtr Tir	me	Scoring Pla	у										v.	-H
1st 09):59							OD) 11-75 5:01					0.	-7
1st 06	5:17	WVU - C.Dor	aldson 1 y	d TD R	USH (PAT	KICK by N	1.Hayes GO	OD) 5-52 1:50					0-	14
2nd 10):47	WVU - M.Hay											0-	17
2nd 02	.10		12.4 10										0	24

2nd 02:18 WVU - P.Fox 12 yd TD PASS from G.Greene (PAT KICK by M.Hayes GOOD) 10-93 5:35 2nd 00:00 WVU - M.Hayes 22 yd FG 9-78 1:05 WVU - M.Hayes 23 yd FG 8-53 2:44 10:35 3rd WVU - K.Taylor 43 yd TD PASS from G.Greene (PAT KICK by M.Hayes GOOD) 7-85 4:14 3rd 01:09

4th BYU - A.Robbins 10 yd TD RUSH (PAT KICK by W.Ferrin GOOD) 8-62 2:57 06:24

Iowa St. Rushing



TD Lg

Long 30 26

Long

In20

V-H

7-0 10-0

10-7 17-7

24-7

31-7 31-13

38-13

45-13

19 36 17

Net

Avg

3.8 5.8 7

Sack 3 0

Tgt 4 4

5 3

TB 1

Long

Long 37 12

TFL 0 0.5 1.5

3 3

							ISU	BYU	
Score							45	13	
FIRST DOW	NS						21	18	
RUSHES-YAI	RDS (I	NET)					37-234	38-188	
PASSING-YA	ARDS ((NET)					209	130	
Passes Att-Cor							25-16-0	28-11-2	
TOTAL OFFE	NSE P	LAYS-	YAR)S			62-443	66-318	
Fumble Return	ns-Yarc	ls					1-6	0-0	
Punt Returns-	Yards						2-45	4-8	
Kickoff Return	s-Yard	s					0-0	5-80	
Interception R	leturns	-Yards					2-34	0-0	
Punts (Numbe	er-Avg)	1					4-45.8	4-54.5	
Fumbles-Lost							0-0	2-1	
Penalties-Yard	S						6-53	4-37	
Possession Tir	ne						33:01	26:59	
Third-Down C	onvers	ions					8-14	1-11	
Fourth-Down							0-1	1-4	
Red-Zone Sco	res-Ch	ances					5-5	1-3	
						BYU			
o. Gain L	.oss	Net	TD	Lg	Avg	Rushing	N	o. Gain	
8 112	2	110	2	59	13.8	Retzlaff, Jake		17 85	
9 58	1	57	1	15	6.3	Robbins, Aidan	1	10 60	

Rushi	Ing	NC	b. Gair	I LOSS	net	ID Lg	Avg	Rusning	NO.	Gain	LOSS	net	עו
Sama,	Abu		8 112		110	2 59	13.8	Retzlaff, Jake	17	85	21	64	0
Sandé	rs,Eli		9 58		57	1 15	6.3	Robbins, Aidan	10	60	2	58	0
Nortor	n,Čartevious		6 42	2 0	42	1 23	7	Martin,LJ	8	57	1	56	0
Passii	ng	C-A-1		Yds Tl	DI	Long	Sack	Passing	C-	A-I	Yds	TD	Long
Becht,	Rocco	15-23-			2	66	1	Retzlaff, Jake		-27-2	104	1	30
Kohl, J.	.J.	1-2-0		6	0	6	0	Kingston, Parker	1-	-1-0	26	1	20
Recei	ving		No.	Yards	TD	Long	Tgt	Receiving	1	No.	Yards	TD	Lo
Noel,Ja	aylin		5	98	2	66	6	Rex,Isaac		3	52	1	
Higgin	s,Jayden		4	42		15	6	Epps,Kody		2	35	0	
	on,Daniel		2	27	0	16	2	Roberts,Chase		2	12	0	
Brahm	ier, Benjamin		2	16	0	11	7	Erickson, Ethan		1	19	0	
Punti	ng	No.	Yds	Avg	Long	In20	ТВ	Punting	No.	Yds	Avg	Long	g :
Perkins	s,Tyler	4	183	45.8	50	2	0	Rehkow, Ryan	4	218	54.5	6	1
Punt	Returns		No.	Ya	rds	TD	Long	Punt Returns		No.	١	/ards	TD
Noel,Ja	aylin		2		45	0	33	Kingston,Parker		3		5	0
								Nyberg, Hobbs		1		3	0
Kick F	Returns		No.	Ya	r ds	TD	Long	Kick Returns		No.	Y	ards	TD
								Marion, Keelan		3		69	0
								Paulo,Ray		2		11	0
Tackle		U	A-A	Tota	I	Sacks	TFL	Tackles		UA-A		otal	Sac
	en,Joey		2-6	8		0.5	0.5	Vongphachanh,AJ		3-		8	
Freyle			5-2	7		0	0	Slade, Ethan		3-		7	
Verdor	n,Malik		3-3	6	5	0	0	Tooley, Max		4-	.3	7	
Qtr	Time	Scoring Play											
1st	13:32	ISU - Noel, Jaylir	n 4 yd TD	PASS from	n Becht,	,Rocco (PA	AT Kick	by Contreraz, Chase GOOD) 3-2	28 01:16				
1st	11:34	ISU - Contreraz,	Chase 31	yd FG 4-4	1 01:50 [°]			,					
1st	08:47	BYU - Phillips. Jo	io 5 vd Tl	D PASS fro	om Retz	laff.Jake (I	PAT Kic	k by Ferrin,Will GOOD) 7-75 02	:47				
1st	01:03							se GOOD) 9-72 04:49					
2nd	08:02							eraz, Chase GOOD) 11-80 05:27					
2nd	01:28							ase GOOD) 9-66 05:14					
3rd	10:05	BYU - Rex,Isaac											
3rd	08.27							k hv Contreraz Chase GOOD) 3-	75 01.38				

ISU - Noel, Jaylin 66 yd TD PASS from Becht, Rocco (PAT Kick by Contreraz, Chase GOOD) 3-75 01:38 ISU - Sama, Abu 59 yd TD RUSH (PAT Kick by Contreraz, Chase GOOD) 2-64 00:16 3rd 08:27 05:36 3rd



Team Results

	Date	Opponent		Score	Overall	Conf	Time	Attend
	09/02/2023	Sam Houston	W	14-0	1-0	0-0	3:20	59006
	09/09/2023	Southern Utah	W	41-16	2-0	0-0	3:13	60834
	09/16/2023	at Arkansas	W	38-31	3-0	0-0	3:40	74821
*	09/23/2023	at Kansas	L	27-38	3-1	0-1	3:14	47233
*	09/29/2023	Cincinnati	W	35-27	4-1	1-1	3:26	63834
*	10/14/2023	at TCU	L	11-44	4-2	1-2	3:28	44599
*	10/21/2023	Texas Tech	W	27-14	5-2	2-2	3:29	63523
*	10/28/2023	at Texas	L	6-35	5-3	2-3	3:15	101670
*	11/04/2023	at West Virginia	L	7-37	5-4	2-4	3:27	50266
*	11/11/2023	lowa St.	L	13-45	5-5	2-5	3:10	60754





Team Statistics

	BYU	OPP
Scoring	219	287
Points per game	21.9	28.7
Points Off Turnovers	58	65
First Downs	169	212
Rushing	54	90
Passing	98	110
Penalty	17	12
Rushing Yardage	905	1806
Yards gained rushing	1159	1940
Yards lost rushing	254	134
Rushing attempts	285	364
Average per rush	3.2	5.0
Average per game	90.5	180.6
TDs Rushing	11	12
Passing Yardage	2095	2335
Comp-Att-Int	190-338-8	201-331-12
Average per pass	6.2	7.1
Average per catch	11.0	11.6
Average per game	209.5	233.5
TDs Passing	15	19
Total offense	3000	4141
Total plays	623	695
Average per play	4.8	6.0
Average per game	300.0	414.1
Kick returns: #-Yards	29-593	12-245
Punt returns: #-Yards	17-55	23-342
Int returns: #-Yards	12-195	8-208
Kick return average	20.4	20.4
Punt return average	3.2	14.9
Int return average	16.3	26.0
Fumbles-Lost	11-6	11-6
Penalties-Yards	51-420	78-651
Average per game	42.0	65.1
Punts-Yards	56-2735	40-1696
Average per punt	48.8	42.4
Net punt average	41.6	40.1
Kickoffs-Yards	46-2926	56-3424
Average per kick	63.6	61.1
Net kick average	40.2	38.4
Time of possession / game	28:19	31:41
3rd-down conversion	35/129	63/141
3rd-down pct	27%	45%
4rd-down conversion	9/22	7/20





2023-24 BYU Football Overall Team Statistics All games

	BYU	OPP
4rd-down pct	41%	35%
Sacks by-Yards	9-86	18-127
Misc Yards	0	0
Touchdowns scored	28	36
Field goals - attempts	8-11	12-14
On-Side kicks	0-0	0-1
Red-zone scores	(25-31) 81%	(29-36) 81%
Red-zone touchdowns	(18-31) 58%	(19-36) 53%
PAT-attempts	(25-26) 96%	(35-36) 97%
2-point conversion-attempts	(1-2) 50%	(0-0) 0%
Attendance	307951	318589
Games / Avg per game	5/61590	5/63718
Neutral site games	-	0/0

Score by Periods

Team	1st	2nd	3rd	4th	ОТ	тот
BYU	62	66	49	42	0	219
Opponents	90	78	72	47	0	287





2023-24 BYU Football Combined Team Statistics All games

Game Records

Record

ALL GAMES

CONFERENCE

Away

1-4

0-4

Neutral

0-0

0-0

Team Results

	Date	Opponent		Score	Att.
	09/02/2023	Sam Houston	W	14-0	59006
	09/09/2023	Southern Utah	W	41-16	60834
	09/16/2023	at Arkansas	W	38-31	74821
*	09/23/2023	at Kansas	L	27-38	47233
*	09/29/2023	Cincinnati	w	35-27	63834
*	10/14/2023	at TCU	L	11-44	44599
*	10/21/2023	Texas Tech	W	27-14	63523
*	10/28/2023	at Texas	L	6-35	101670
*	11/04/2023	at West Virginia	L	7-37	50266
*	11/11/2023	lowa St.	L	13-45	60754

Rushing

Player	gp	att	gain	loss	net	avg	td	lg	avg/g
LJ Martin	8	104	522	28	494	4.8	4	55	61.8
Aidan Robbins	6	63	247	18	229	3.6	1	36	38.2
Jake Retzlaff	2	27	133	43	90	3.3	0	19	45.0
Miles Davis	4	16	79	1	78	4.9	0	13	19.5
Deion Smith	9	21	72	11	61	2.9	1	18	6.8
Keelan Marion	10	6	16	3	13	2.2	2	6	1.3
Chase Roberts	10	2	12	0	12	6.0	0	11	1.2
Darius Lassiter	8	1	5	0	5	5.0	0	5	0.6
Kody Epps	6	1	2	0	2	2.0	0	2	0.3
Enoch Nawahine	9	1	1	0	1	1.0	0	1	0.1
Ray Paulo	8	1	0	2	-2	-2.0	0	0	-0.3
Parker Kingston	10	5	9	12	-3	-0.6	0	4	-0.3
Ryan Rehkow	10	1	0	5	-5	-5.0	0	0	-0.5
Cade Fennegan	1	2	0	5	-5	-2.5	0	0	-5.0
Kedon Slovis	8	29	61	102	-41	-1.4	3	21	-5.1
Team	10	5	0	24	-24	-4.8	0	0	-2.4
Total	10	285	1159	254	905	3.2	11	55	90.5
Opponents	10	364	1940	134	1806	5.0	12	59	180.6

Passing

Player	gp	effic	comp-att-int	pct	yds	td	lg	avg/g
Kedon Slovis	8	122.1	153-266-6	57.5	1716	12	65	214.5
Jake Retzlaff	2	86.5	34-69-2	49.3	314	1	30	157.0
Parker Kingston	10	694.6	2-2-0	100.0	63	2	37	6.3
LJ Martin	8	116.8	1-1-0	100.0	2	0	2	0.3
Total	10	118.2	190-338-8	56.2	2095	15	65	209.5
Opponents	10	131.7	201-331-12	60.7	2335	19	72	233.5

Receiving

Receiving							
Player	gp	no.	yds	avg	td	lg	avg/g
Chase Roberts	10	39	524	13.4	4	59	52.4
Isaac Rex	10	29	385	13.3	2	65	38.5
Darius Lassiter	8	28	347	12.4	4	47	43.4
Parker Kingston	10	18	211	11.7	1	42	21.1
Keelan Marion	10	17	201	11.8	0	37	20.1
LJ Martin	8	11	45	4.1	1	13	5.6
Keanu Hill	6	10	118	11.8	1	25	19.7
Kody Epps	6	10	116	11.6	0	30	19.3
Deion Smith	9	8	55	6.9	1	37	6.1
Aidan Robbins	6	6	36	6.0	0	12	6.0
Mason Fakahua	10	6	27	4.5	0	11	2.7
Ethan Erickson	5	2	24	12.0	0	19	4.8
Talmage Gunther	9	1	3	3.0	0	3	0.3
Miles Davis	4	1	-7	-7.0	0	0	-1.8
Kedon Slovis	8	1	2	2.0	0	2	0.3
Mata'ava Ta'ase	10	1	4	4.0	0	4	0.4
Ray Paulo	8	1	-1	-1.0	0	0	-0.1
Jojo Phillips	3	1	5	5.0	1	5	1.7
Total	10	190	2095	11.0	15	65	209.5
Opponents	10	201	2335	11.6	19	72	233.5

NON-CONFERENCE	3-0	2-0	1.	0-0
Team Statistics				
			BYU	OPP
First Downs			169	212
Rushing			54	90
Passing			98	110
Penalty			17	12
Rushing Yardage			905	1806
Rushing attempts			285	364
Average per rush			3.2	5.0
Average per game			90.5	180.6
TDs Rushing			11	12
Passing Yardage			2095	2335
Comp-Att-Int		190	-338-8	201-331-12
Average per pass			6.2	7.1
Average per catch			11.0	11.6
Average per game			209.5	233.5
TDs Passing			15	19
Total offense			3000	4141
Average per play			4.8	6.0
Average per game			300.0	414.1
Kick returns: #-Yards		2	9-593	12-245
Punt returns: #-Yards			17-55	23-342
Int returns: #-Yards		1	2-195	8-208
Fumbles-Lost			11-6	11-6
Penalties-Yards		5	1-420	78-651
Punts-Avg		50	5-48.8	40-42.4
Time of possession / game			28:19	31:41
3rd-down conversion		3	5/129	63/141
4rd-down conversion			9/22	7/20
PAT-attempts		(25-26) 96%	(35-36) 97%
2-point conversion-attempts		(1-2) 50%	(0-0) 0%

Overall

5-5

2-5

Home

4-1

2-1

Interceptions

Player	no.	yds	avg	td	lg
Jakob Robinson	4	74	18.5	1	42
Eddie Heckard	3	55	18.3	0	38
Max Tooley	1	24	24.0	0	24
Kamden Garrett	1	0	0.0	0	0
Crew Wakley	1	20	20.0	0	20
Ethan Slade	1	22	22.0	0	22
Siale Esera	1	0	0.0	0	0
Total	12	195	16.3	1	42
Opponents	8	208	26.0	2	45





2023-24 BYU Football Combined Team Statistics All games

Field Goals	,									Punting								
Player	fg		oct. 01-				50-99		g blk	Player	no.	yds			lg tb		i20	50+
Nill Ferrin	8-11	7	2.7 0-) 1-1	4-4	3-4	0-2	46	5 0	Ryan Rehkow	56	2735	48.8	3 70) 4	11	18	28 0
Opponents	12-14	8!	5.7 0-	0 6-6	3-3	3-5	0-0	47	70	Total	56	2735	48.8	B 70		11		28 0
coring										Opponents	40	1696	42.4	4 64	42	12	15	81
Lornig					PAT					Punt Returns								
layer		td	fg	kick	rush	rcv pass	dxp s	saf	pts	Player			no.	yd	s	avg	to	l Ig
/ill Ferrin		-	8-11	25-26	-		-	-	49	Hobbs Nyberg			10	35	3.	5	0	14
Martin		5	-	-	-		-	-	30	Parker Kingston			7	20	2.	9	0	12
hase Roberts		4		-	-	1 -	-	-	26	Total			17	55	3.		0	14
arius Lassiter		4	-	-	_	-	-	-	24	Opponents			23	342		- 1.9	2	88
edon Slovis		3		-	_	- 1	-	_	18	opponents			23	J42			4	00
				-	-			-	12	Kick Returns								
aac Rex		2	-		-		-	-		Player			no.	yd	c	avg	t	d l
eion Smith		2		-	-		-	-	12	Keelan Marion			18	374	20		0	40
eelan Marion		2	-	-	-		-	-	12									
eanu Hill		1	-	-	-		-	-	6	Parker Kingston			6	164	27		0	46
ddie Heckard		1	-	-	-		-	-	6	Hobbs Nyberg			2	44	22		0	29
idan Robbins		1	-	-	-		-	-	6	Ray Paulo			2	11	5.		0	12
kob Robinson		1	-	-	-		-	-	6	Chase Roberts			1	0	0.		0	0
arker Kingston		1	-	-	-		-	-	6	Total			29	593	20).4	0	46
jo Phillips		1	-	-	-		-	-	6	Opponents			12	245	20).4	0	33
otal		28	8-11	25-26	0	1 1	0	0	219									
oponents		36	12-14	35-36	0	0 0	-	0	287	All Purpose Player		n	ch -		u Ir-	I		
ore by Period	46									Keelan Marion	10	-	sh r 201	r cv p	or kr 374	0 ir	tota 588	l avg 58.8
	42		1	2	2	4.1	07		T0-	LI Martin	8	494	45	0	0	0	539	67.4
am			1st	2nd	3rd	4th	ОТ		тот									1
Ú			62	66	49	42	0		219	Chase Roberts	10		524		0	0	536	53.6
oponents			90	78	72	47	0		287	Parker Kingston	10		211		164	0	392	39.2
										Isaac Rex	10		385		0	0	385	38.5
										Darius Lassiter	8	5	347	-	0	0	352	44.0
										Aidan Robbins	6	229	36	0	0	0	265	44.2
										Keanu Hill	6	0	118	0	0	0	118	19.7
										Kody Epps	6	2	116	0	0	0	118	19.7
										Deion Smith	9	61	55	0	0	0	116	12.9
										Jake Retzlaff	2	90	0	0	0	0	90	45.0
										Hobbs Nyberg	10		0	35	44	0	79	7.9
										Jakob Robinson	10		0	0	44 0	74	79	7.9
										Miles Davis	4	78	-7	0	0	0	71	17.8
										Eddie Heckard	10		0	0	0	55	55	5.5
										Mason Fakahua	10		27	0	0	0	27	2.7
										Max Tooley	10	0	0	0	0	24	24	2.4
										Ethan Erickson	5	0	24	0	0	0	24	4.8
										Ethan Slade	10	0	0	0	0	22	22	2.2
										Crew Wakley	10	0	0	0	0	20	20	2.0
										Ray Paulo	8	-2	-1	0	11	0	8	1.0
										Jojo Phillips	3	0	5	0	0	0	5	1.7
										Mata'ava Ta'ase	10		4	0	0	0	4	0.4
														0	0			
										Talmage Gunther	9	0	3			0	3	0.3
										Enoch Nawahine	9	1	0	0	0	0	1	0.1
										Ryan Rehkow	10		0	0	0	0	-5	-0.5
										Cade Fennegan	1	-5	0	0	0	0	-5	-5.0
										Kedon Slovis	8	-41	2	0	0	0	-39	-4.9
										Total	10				593	195	3843	384.3
										Opponents	10	180	6 233	35 342	2 245	208	4936	493.6
										Total Offense								
										Player		g	plays	rusi	h p	ass	total	avg/
										Kedon Slovis		8	295	-41	171	6 1	675	209.4
										LJ Martin		8	105	494	2	4	96	62.0
										Jake Retzlaff		2	96	90	314	4	04	202.0
										Aidan Robbins		6	63	229	0		29	38.2
										Miles Davis		4	16	78	0		8	19.5
										Deion Smith		9	21	61	0		1	6.8
										Parker Kingston		10	7	-3	63		0	6.0
										Keelan Marion		10	6	13	0		3	1.3
										Chase Roberts		10	2	12	0		2	1.2
										Darius Lassiter		8	1	5	0	5		0.6
										Kody Epps		6	1	2	0	2		0.3
										Enoch Nawahine		9	1	1	0	1		0.1
										Ray Paulo		8	1	-2	0		2	-0.3
										Ryan Rehkow		10	1	-5	0	-		-0.5
										I NYALI NELIKUW		110	1		U		,	
										Cado Eonnaran		1	2	E	•			
										Cade Fennegan		1	2	-5	0		5	-5.0
										Cade Fennegan Total Opponents		1 10 10	2 623 695	-5 905 1806	0 209 233	53	5 000 141	





2023-24 BYU Football Combined Team Statistics All games

Team Defense

	verense			Тас	kles		Sacks	Pass	defense		Fumble	s	blkd	
##	Player	gp	ua	а	tot	tfl/yds	no-yds	int-yds	brup	qbh	fr-yds	ff	kick	saf
31	Max Tooley	10	43	31	74	4.5-14	1-7	1-24	1					
10	AJ Vongphachanh	10	26	38	64	4-7				5				
26	Ethan Slade	10	35	24	59	1.5-1		1-22	3					
0	Jakob Robinson	10	34	19	53			4-74	4					
92	Tyler Batty	10	25	22	47	7-43	4.5-41			7	1-0	2		· .
38	Crew Wakley	10	24	19	43	3.5-5		1-20	5	1				
5	Eddie Heckard	10	21	16	37	3-7	1-4	3-55	5		1-0	2		
2	Ben Bywater	4	15	17	32	3-18	1-12		1	2				
11	Harrison Taggart	10	14	13	27	0.5-1				1			1	
13	Isaiah Bagnah	10	12	14	26	1.5-18	1-18		1	1	1-0	1	-	
93	Blake Mangelson	10	8	14	20	2-7	0.5-4		2	1		-		•
28	Tanner Wall	5	8	14	22	27	0.5 4		-			•	· ·	· ·
7	Kamden Garrett	9	12	9	22	1-2		1-0	4	•		•	•	•
54	Siale Esera	5	6	13	19	1-2		1-0		•	•	•	•	•
		9	8	11	19	1-1	•		1	•	•	· ·	•	•
33 91	Raider Damuni		8	11	19		•	•	3	•	•	•	•	•
	Jackson Cravens	10				3-4	•	•			•	•	•	•
27	Preston Rex	7	11	4	15		•	•	•	1	•	•	•	
95	Caden Haws	8	2	8	10	1.5-1			•	•	•	•	•	•
20	Jacob Boren	10	9	1	10			•			•	·	•	•
62	Atunaisa Mahe	9		7	7	1-0	•	•	1	2	•	•	•	•
4	Caleb Christensen	8	5	2	7	1.5-2	•	•	•	•	•	•	•	
32	Marcus McKenzie	6	7	•	7			•	•		1-0	•	•	
94	John Nelson	7	2	4	6	0.5-1			2	2	•	•	•	
19	Mory Bamba	6	4	2	6				1		•	•	•	
90	David Latu	10	3	2	5				•		•			
59	Logan Lutui	8		4	4	0.5-0			•		•		•	
12	Malik Moore	6	1	2	3				1					
41	Sione Moa	6	3		3									
99	Joshua Singh	5	3		3	1-2			•				•	
96	Bruce Mitchell	2		3	3				•					
46	John Henry Daley	3	2	1	3									
18	Ace Kaufusi	10	2	1	3			-						
61	Weylin Lapuaho	8	2		2						•			
15	Chika Ebunoha	5	1	1	2									
36	Evan Johnson	4		2	2									
48	Bodie Schoonover	8		2	2	0.5-0								
16	Isaiah Glasker	6	1	1	2									
3	Chaz Ah You	2	1		1		-			1				
22	Ammon Hannemann	2		1	1									
83	Isaac Rex	10	1		1		-					-		-
84	Austin Riggs	10	-	1	1						1-0		· · ·	
10	Kedon Slovis	8	. 1		1	•	•	•	•	•	1-0	·	•	•
56	Nuu Sellesin	2		. 1	1	•	•		•	•		·	•	
17	Keelan Marion	10	. 1	1	1	•	•		•	•	•	·	•	•
25	Talan Alfrey	10	1	. 1	1	•		•	•	•	•	•	•	•
5	Darius Lassiter	8	. 1		1	•	•	•	•	•	•	•	•	•
				. 1				•	•	•	•	•	•	•
82	Parker Kingston	10	. 1	1	1	•	•		•	•	•	·	•	•
58	Aisea Moa	3	1	•	1			•			•	•	•	•
21	Enoch Nawahine	9	1	•	1			•	•	•	•	•	•	
29	Jayden Dunlap	2	1	•	1			•		•		•	•	
80	Koa Eldredge	8	1	•	1				•	•	•	•	•	
13	Jojo Phillips	3	1		1			•	•			•	•	
24	Ryan Rehkow	10						•	•		1-0		•	
	Totals	10	362	338	700	42-134	9-86	12-195	35	24	6-0	5	1	0
	Opponents	10	328	262	590	65-251	18-127	8-208	50	49	6-29	9	0	0





2023-24 BYU Football Individual Statistics All games

Page 1/3 as of Nov 12, 2023

Rushing

Player	gp	att	gain	loss	net	avg	td	lg	avg/g
LJ Martin	8	104	522	28	494	4.8	4	55	61.8
Aidan Robbins	6	63	247	18	229	3.6	1	36	38.2
Jake Retzlaff	2	27	133	43	90	3.3	0	19	45.0
Miles Davis	4	16	79	1	78	4.9	0	13	19.5
Deion Smith	9	21	72	11	61	2.9	1	18	6.8
Keelan Marion	10	6	16	3	13	2.2	2	6	1.3
Chase Roberts	10	2	12	0	12	6.0	0	11	1.2
Darius Lassiter	8	1	5	0	5	5.0	0	5	0.6
Kody Epps	6	1	2	0	2	2.0	0	2	0.3
Enoch Nawahine	9	1	1	0	1	1.0	0	1	0.1
Ray Paulo	8	1	0	2	-2	-2.0	0	0	-0.3
Parker Kingston	10	5	9	12	-3	-0.6	0	4	-0.3
Ryan Rehkow	10	1	0	5	-5	-5.0	0	0	-0.5
Cade Fennegan	1	2	0	5	-5	-2.5	0	0	-5.0
Kedon Slovis	8	29	61	102	-41	-1.4	3	21	-5.1
Team	10	5	0	24	-24	-4.8	0	0	-2.4
Total	10	285	1159	254	905	3.2	11	55	90.5
Opponents	10	364	1940	134	1806	5.0	12	59	180.6

Punt Returns

Player	no.	yds	avg	td	lg
Hobbs Nyberg	10	35	3.5	0	14
Parker Kingston	7	20	2.9	0	12
Total	17	55	3.2	0	14
Opponents	23	342	14.9	2	88

Interceptions

Player	no.	yds	avg	td	lg
Jakob Robinson	4	74	18.5	1	42
Eddie Heckard	3	55	18.3	0	38
Max Tooley	1	24	24.0	0	24
Kamden Garrett	1	0	0.0	0	0
Crew Wakley	1	20	20.0	0	20
Ethan Slade	1	22	22.0	0	22
Siale Esera	1	0	0.0	0	0
Total	12	195	16.3	1	42
Opponents	8	208	26.0	2	45

Kick Returns

Player	no.	yds	avg	td	lg
Keelan Marion	18	374	20.8	0	40
Parker Kingston	6	164	27.3	0	46
Hobbs Nyberg	2	44	22.0	0	29
Ray Paulo	2	11	5.5	0	12
Chase Roberts	1	0	0.0	0	0
Total	29	593	20.4	0	46
Opponents	12	245	20.4	0	33

Fumble Returns

Player	no.	yds	avg	td	lg
Eddie Heckard	1	0	0.0	1	0
Isaiah Bagnah	1	0	0.0	0	0
Ryan Rehkow	1	0	0.0	0	0
Austin Riggs	1	0	0.0	0	0
Tyler Batty	1	0	0.0	0	0
Marcus McKenzie	1	0	0.0	0	0
Total	6	0	0.0	1	0
Opponents	6	29	4.8	1	22

Passing

Player	gp	effic	comp-att-int	pct	yds	td	lg	avg/g
Kedon Slovis	8	122.1	153-266-6	57.5	1716	12	65	214.5
Jake Retzlaff	2	86.5	34-69-2	49.3	314	1	30	157.0
Parker Kingston	10	694.6	2-2-0	100.0	63	2	37	6.3
LJ Martin	8	116.8	1-1-0	100.0	2	0	2	0.3
Total	10	118.2	190-338-8	56.2	2095	15	65	209.5
Opponents	10	131.7	201-331-12	60.7	2335	19	72	233.5

Receiving

Receiving							
Player	gp	no.	yds	avg	td	lg	avg/g
Chase Roberts	10	39	524	13.4	4	59	52.4
Isaac Rex	10	29	385	13.3	2	65	38.5
Darius Lassiter	8	28	347	12.4	4	47	43.4
Parker Kingston	10	18	211	11.7	1	42	21.1
Keelan Marion	10	17	201	11.8	0	37	20.1
LJ Martin	8	11	45	4.1	1	13	5.6
Keanu Hill	6	10	118	11.8	1	25	19.7
Kody Epps	6	10	116	11.6	0	30	19.3
Deion Smith	9	8	55	6.9	1	37	6.1
Aidan Robbins	6	6	36	6.0	0	12	6.0
Mason Fakahua	10	6	27	4.5	0	11	2.7
Ethan Erickson	5	2	24	12.0	0	19	4.8
Talmage Gunther	9	1	3	3.0	0	3	0.3
Miles Davis	4	1	-7	-7.0	0	0	-1.8
Kedon Slovis	8	1	2	2.0	0	2	0.3
Mata'ava Ta'ase	10	1	4	4.0	0	4	0.4
Ray Paulo	8	1	-1	-1.0	0	0	-0.1
Jojo Phillips	3	1	5	5.0	1	5	1.7
Total	10	190	2095	11.0	15	65	209.5
Opponents	10	201	2335	11.6	19	72	233.5





2023-24 BYU Football Individual Statistics All games

Total Offense Scoring PAT Player g plays rush pass total avg/g Player td fg kick rush rcv pass dxp saf pts **Kedon Slovis** 8 295 -41 1716 1675 209.4 105 494 LJ Martin 8 2 496 62.0 Will Ferrin -8-11 25-26 49 ----5 Jake Retzlaff 2 96 90 314 404 202.0 LJ Martin -----30 **Chase Roberts** 4 1 26 Aidan Robbins 6 63 229 0 229 38.2 -_ ----4 **Miles Davis** 4 16 78 0 78 19.5 **Darius Lassiter** 24 ---**Deion Smith** 9 21 61 0 61 6.8 **Kedon Slovis** 3 _ ---1 --18 Isaac Rex 2 12 Parker Kingston 10 7 -3 63 60 6.0 ---_ ---**Keelan Marion** 10 6 13 13 1.3 **Deion Smith** 2 12 0 --_ ----2 12 Chase Roberts 10 2 12 0 12 1.2 **Keelan Marion** ----**Darius Lassiter** 8 5 5 0.6 Keanu Hill 1 6 1 0 ----_ --2 2 Eddie Heckard 1 --6 Kody Epps 6 1 0 0.3 ----Enoch Nawahine 9 1 1 0 1 0.1 Aidan Robbins 1 -6 _ ---1 Ray Paulo -2 -2 -0.3 Jakob Robinson 6 8 1 0 -------Parker Kingston 1 Ryan Rehkow 10 1 -5 0 -5 -0.5 6 ------2 -Cade Fennegan -5 0 -5 -5.0 Jojo Phillips 1 --6 1 219 Team 10 0 -24 0 -24 -2.4 Total 28 25-26 8-11 0 1 1 0 0 Opponents 36 12-14 35-36 0 0 0 0 0 287 Total 10 623 905 2095 3000 300.0 1806 2335 4141 414.1 **Opponents** 10 695

Field Goals

Player	fg	pct.	01-19	20-29	30-39	40-49	50-99	lg	blk
Will Ferrin	8-11	72.7	0-0	1-1	4-4	3-4	0-2	46	0
Opponents	12-14	85.7	0-0	6-6	3-3	3-5	0-0	47	0

Punting

Player	no.	yds	avg	lg	tb	fc	i20	50+	blk
Ryan Rehkow	56	2735	48.8	70	4	11	18	28	0
Total	56	2735	48.8	70	4	11	18	28	0
Opponents	40	1696	42.4	64	2	12	15	8	1

FG Sequence		
Team Name	BYU	Opponents
Sam Houston		
Arkansas	(43),50	(26),49
Kansas	(33),(34)	(23)
Cincinnati	44	(33),(22)
TCU	(46)	(40),(35),(47)
Texas Tech	(35),(41)	
Texas	(24),(32)	
West Virginia	50	(46),(22),(23)
Southern Utah		(29),45
lowa St.		(31)

Kickoffs

RICKOTTS								
Player	no.	yds	avg	tb	ob	retn	net	ydln
Will Ferrin	46	2926	63.6	32	1			
Total	46	2926	63.6	32	1	12	40.2	24
Opponents	56	3424	61.1	21	2	29	38.4	26

Numbers in (parentheses) indicate field goal was made





2023-24 BYU Football Individual Statistics All games

All Purpose

Player	g	rush	rcv	pr	kr	ir	total	avg/g
Keelan Marion	10	13	201	0	374	0	588	58.8
LJ Martin	8	494	45	0	0	0	539	67.4
Chase Roberts	10	12	524	0	0	0	536	53.6
Parker Kingston	10	-3	211	20	164	0	392	39.2
Isaac Rex	10	0	385	0	0	0	385	38.5
Darius Lassiter	8	5	347	0	0	0	352	44.0
Aidan Robbins	6	229	36	0	0	0	265	44.2
Keanu Hill	6	0	118	0	0	0	118	19.7
Kody Epps	6	2	116	0	0	0	118	19.7
Deion Smith	9	61	55	0	0	0	116	12.9
Jake Retzlaff	2	90	0	0	0	0	90	45.0
Hobbs Nyberg	10	0	0	35	44	0	79	7.9
Jakob Robinson	10	0	0	0	0	74	74	7.4
Miles Davis	4	78	-7	0	0	0	71	17.8
Eddie Heckard	10	0	0	0	0	55	55	5.5
Mason Fakahua	10	0	27	0	0	0	27	2.7
Max Tooley	10	0	0	0	0	24	24	2.4
Ethan Erickson	5	0	24	0	0	0	24	4.8
Ethan Slade	10	0	0	0	0	22	22	2.2
Crew Wakley	10	0	0	0	0	20	20	2.0
Ray Paulo	8	-2	-1	0	11	0	8	1.0
Jojo Phillips	3	0	5	0	0	0	5	1.7
Mata'ava Ta'ase	10	0	4	0	0	0	4	0.4
Talmage Gunther	9	0	3	0	0	0	3	0.3
Enoch Nawahine	9	1	0	0	0	0	1	0.1
Ryan Rehkow	10	-5	0	0	0	0	-5	-0.5
Cade Fennegan	1	-5	0	0	0	0	-5	-5.0
Kedon Slovis	8	-41	2	0	0	0	-39	-4.9
Team	10	-24	0	0	0	0	-24	-2.4
Total	10	905	2095	55	593	195	3843	384.3
Opponents	10	1806	2335	342	245	208	4936	493.6





2023-24 BYU Football Overall Defense Statistics All games

Team Defense

				Тас	kles		Sacks	Pass o	defens	se	Fumble	es	blkd
##	Player	gp	ua	а	tot	tfl/yds	no-yds	int-yds	brup	qbh	fr-yds	ff	kick saf
31	Max Tooley	10	43	31	74	4.5-14	1-7	1-24	1				
10	AJ Vongphachanh	10	26	38	64	4-7				5			
26	Ethan Slade	10	35	24	59	1.5-1		1-22	3				
0	Jakob Robinson	10	34	19	53			4-74	4				
92	Tyler Batty	10	25	22	47	7-43	4.5-41			7	1-0	2	
38	Crew Wakley	10	24	19	43	3.5-5		1-20	5	1			
5	Eddie Heckard	10	21	16	37	3-7	1-4	3-55	5		1-0	2	
2	Ben Bywater	4	15	17	32	3-18	1-12		1	2			
11	Harrison Taggart	10	14	13	27	0.5-1			•	1			1.
13	Isaiah Bagnah	10	12	14	26	1.5-18	1-18		1	1	1-0	1	
93	Blake Mangelson	10	8	14	22	2-7	0.5-4		2	1			
28	Tanner Wall	5	8	14	22								
7	Kamden Garrett	9	12	9	21	1-2		1-0	4				
54	Siale Esera	5	6	13	19	1-1		1-0					
33	Raider Damuni	9	8	11	19				1				
91	Jackson Cravens	10	3	12	15	3-4			3				
27	Preston Rex	7	11	4	15					1			
20	Jacob Boren	10	9	1	10								
95	Caden Haws	8	2	8	10	1.5-1			•				
62	Atunaisa Mahe	9		7	7	1-0			1	2			
32	Marcus McKenzie	6	7	•	7				•		1-0		
4	Caleb Christensen	8	5	2	7	1.5-2			•				
19	Mory Bamba	6	4	2	6				1				
94	John Nelson	7	2	4	6	0.5-1			2	2			
90	David Latu	10	3	2	5								
59	Logan Lutui	8		4	4	0.5-0							
41	Sione Moa	6	3		3								
99	Joshua Singh	5	3		3	1-2							
96	Bruce Mitchell	2		3	3								
46	John Henry Daley	3	2	1	3								
18	Ace Kaufusi	10	2	1	3				•				
12	Malik Moore	6	1	2	3				1				
48	Bodie Schoonover	8		2	2	0.5-0			•				
15	Chika Ebunoha	5	1	1	2								
61	Weylin Lapuaho	8	2		2								
36	Evan Johnson	4		2	2								
16	Isaiah Glasker	6	1	1	2				•				
3	Chaz Ah You	2	1		1					1			
56	Nuu Sellesin	2		1	1								
84	Austin Riggs	10		1	1						1-0		
22	Ammon Hannemann	2		1	1								
													I





2023-24 BYU Football Overall Defense Statistics All games

				Та	ckles		Sacks	Pass (defens	se	Fumbles	blkd
##	Player	gp	ua	a	tot	tfl/yds	no-yds	int-yds	brup	qbh	fr-yds ff	kick saf
5	Darius Lassiter	8	1		1							
29	Jayden Dunlap	2	1		1							
82	Parker Kingston	10		1	1							
13	Jojo Phillips	3	1		1							
83	lsaac Rex	10	1		1							
25	Talan Alfrey	1		1	1							
21	Enoch Nawahine	9	1		1							
17	Keelan Marion	10	1		1							
80	Koa Eldredge	8	1		1							
58	Aisea Moa	3	1		1							
10	Kedon Slovis	8	1		1							
24	Ryan Rehkow	10									1-0 .	
	Totals	10	362	338	700	42-134	9-86	12-195	35	24	6-0 5	1 0
	Opponents	10	328	262	590	65-251	18-127	8-208	50	49	6-29 9	0 0





2023-24 BYU Football Team Game-by-Game All games

			Rushir	۱g			Receiv	ing		Pas	sing			Kio	k Re	turı	ns	Pu	nt Re	turn	s	tot
Date	Opponent	no.	yds	td	lg	no.	yds	td	lg	cmp-att-int	yds	td	lg	no.	yds	td	lg	no.	yds	td	lg	off
09/02/2023	Sam Houston	34	112	2	21	20	145	0	18	20-33-0	145	0	18	1	21	0	21	5	22	0 1	.4	257
09/09/2023	Southern Utah	23	46	2	17	22	348	4	65	22-32-1	348	4	65	3	87	0	41	1	0	0	0	394
09/16/2023	at Arkansas	31	77	2	45	14	204	3	37	14-26-0	204	3	37	2	56	0	46	2	11	0	7	281
09/23/2023	at Kansas	22	9	1	7	30	357	2	50	30-51-2	357	2	50	1	25	0	25	0	0	0	0	366
09/29/2023	Cincinnati	28	70	2	29	14	225	2	59	14-25-0	225	2	59	2	18	0	18	1	-1	0	0	295
10/14/2023	at TCU	32	91	1	19	15	152	0	42	15-34-1	152	0	42	4	91	0	40	1	0	0	0	243
10/21/2023	Texas Tech	30	150	0	55	15	127	2	32	15-27-0	127	2	32	1	6	0	6	1	-3	0	0	277
10/28/2023	at Texas	26	95	0	21	25	197	0	47	25-40-2	197	0	47	5	105	0	38	2	18	0 1	.2	292
11/04/2023	at West Virginia	21	67	1	10	24	210	0	23	24-42-0	210	0	23	5	104	0	31	0	0	0	0	277
11/11/2023	lowa St.	38	188	0	36	11	130	2	30	11-28-2	130	2	30	5	80	0	37	4	8	0	3	318
BYU		285	905	11	55	190	2095	15	65	190-338-8	2095	15	65	29	593	0	46	17	55	0 1	4	3000
Opponents	;	364	1806	12	59	201	2335	19	72	201-331-12	2335	19	72	12	245	0	33	23	342	28	8	4141

BYU Averages

Games	Avg/ rush	Avg/ catch	Pass effic	KR avg	PR avg	All purpose avg/game	Total offense avg/game
10	3.2	11.0	118.2	20.4	3.2	384.3	300.0

			Т	ackle	S	Sacks	Fι	umble	Pass D)efen	ise	blkd	PAT a	ttemp	ots		off	
Date	Opponent	ua	а	total	tfl-yds	no-yds	ff	fr-yds	int-yds	qbh	brup	kick	kick	rush	rcv	saf	t/o	pts
09/02/2023	Sam Houston	24	36	60	6.0-21	1-12	0	0-0	3-0	7	4	0	2-2	0	0	0	7	14
09/09/2023	Southern Utah	29	28	57	4.0-4	0-0	0	1-0	1-0	7	3	1	5-6	0	0	0	14	41
09/16/2023	at Arkansas	31	50	81	6.0-30	4-25	2	1-0	1-24	1	3	0	5-5	0	0	0	7	38
09/23/2023	at Kansas	43	10	53	4.0-18	1-12	0	0-0	0-0	0	2	0	3-3	0	0	0	0	27
09/29/2023	Cincinnati	38	54	92	2.0-11	1-10	0	1-0	1-42	1	3	0	5-5	0	0	0	14	35
10/14/2023	at TCU	53	14	67	1.0-1	0-0	0	0-0	2-17	2	5	0	0-0	0	1	0	0	11
10/21/2023	Texas Tech	43	34	77	3.0-5	0-0	1	2-0	3-92	3	5	0	3-3	0	0	0	13	27
10/28/2023	at Texas	28	42	70	7.0-26	1-18	2	1-0	1-20	1	6	0	0-0	0	0	0	3	6
11/04/2023	at West Virginia	40	36	76	4.0-5	0-0	0	0-0	0-0	1	2	0	1-1	0	0	0	0	7
11/11/2023	lowa St.	33	34	67	5.0-13	1-9	0	0-0	0-0	1	2	0	1-1	0	0	0	0	13
BYU		362	338	700	42.0-134	9-86	5	6-0	12-195	24	35	1	25-26	0	1	0	58	219
Opponents		328	262	590	65.0-251	18-127	9	6-29	8-208	49	50	0	35-36	0	0	0	65	287

					Punt	ting					Field	l Goa	als		Kic	koffs		
Date	Opponent	no.	yds	avg	long	blkd	tb	fc	50+	i20	md-att	long	blkd	no.	yds	avg	tb	ob
09/02/2023	Sam Houston	9	479	53.2	65	0	1	2	7	4	0-0	0	0	3	194	64.7	2	1
09/09/2023	Southern Utah	5	235	47.0	64	0	0	0	1	2	0-0	0	0	7	455	65.0	7	0
09/16/2023	at Arkansas	7	318	45.4	54	0	0	2	3	1	1-2	43	0	7	452	64.6	4	0
09/23/2023	at Kansas	1	35	35.0	35	0	0	0	0	0	2-2	34	0	6	360	60.0	3	0
09/29/2023	Cincinnati	6	306	51.0	66	0	2	1	3	3	0-1	0	0	6	390	65.0	6	0
10/14/2023	at TCU	7	313	44.7	60	0	0	0	3	2	1-1	46	0	3	192	64.0	0	0
10/21/2023	Texas Tech	8	424	53.0	70	0	0	1	4	3	2-2	41	0	6	390	65.0	4	0
10/28/2023	at Texas	5	226	45.2	55	0	0	1	3	0	2-2	32	0	3	195	65.0	2	0
11/04/2023	at West Virginia	4	181	45.3	50	0	0	4	1	3	0-1	0	0	2	103	51.5	1	0
11/11/2023	lowa St.	4	218	54.5	61	0	1	0	3	0	0-0	0	0	3	195	65.0	3	0
BYU		56	2735	48.8	70	0	4	11	28	18	8-11	46	0	46	2926	63.6	32	1
Opponents		40	1696	42.4	64	1	2	12	8	15	12-14	47	0	56	3424	61.1	21	2





2023-24 BYU Football Opponents Game-by-Game All games

			Rushi	ng			Receiv	ing		Pas	sing			Kio	k Re	turı	าร	Pu	nt Re	turı	ns	tot
Date	Opponent	no.	yds	td	lg	no.	yds	td	lg	cmp-att-int	yds	td	lg	no.	yds	td	lg	no.	yds	td	lg	off
09/02/2023	Sam Houston	24	38	0	8	18	147	0	24	18-33-3	147	0	24	0	0	0	0	4	17	0	10	185
09/09/2023	Southern Utah	27	84	1	16	17	262	1	33	17-33-1	262	1	33	0	0	0	0	4	-4	0	3	346
09/16/2023	at Arkansas	39	177	2	55	24	247	1	30	24-35-1	247	1	30	3	74	0	29	3	95	1	88	424
09/23/2023	at Kansas	37	221	0	24	14	130	3	24	14-19-0	130	3	24	3	47	0	19	1	13	0	13	351
09/29/2023	Cincinnati	47	242	0	20	23	256	3	31	23-37-1	256	3	31	0	0	0	0	2	2	0	12	498
10/14/2023	at TCU	27	137	0	26	38	447	4	42	38-59-2	447	4	42	3	50	0	19	1	2	0	2	584
10/21/2023	Texas Tech	43	153	1	20	19	236	1	72	19-37-3	236	1	72	2	53	0	33	4	83	0	35	389
10/28/2023	at Texas	35	184	2	38	16	170	2	30	16-25-1	170	2	30	1	21	0	21	2	89	1	74	354
11/04/2023	at West Virginia	48	336	2	32	16	231	2	43	16-28-0	231	2	43	0	0	0	0	0	0	0	0	567
11/11/2023	lowa St.	37	234	4	59	16	209	2	66	16-25-0	209	2	66	0	0	0	0	2	45	0	33	443
Opponents		364	1806	12	59	201	2335	19	72	201-331-12	2335	19	72	12	245	0	33	23	342	2	88	4141
BYU		285	905	11	55	190	2095	15	65	190-338-8	2095	15	65	29	593	0	46	17	55	0	14	3000

Opponents Averages

Games	Avg/ rush	Avg/ catch	Pass effic	KR avg	PR avg	All purpose avg/game	Total offense avg/game
10	5.0	11.6	131.7	20.4	14.9	493.6	414.1

			Т	ackle	S	Sacks	Fι	umble	Pass D)efen	ise	blkd	PAT a	temp	ots		off	
Date	Opponent	ua	а	total	tfl-yds	no-yds	ff	fr-yds	int-yds	qbh	brup	kick	kick	rush	rcv	saf	t/o	pts
09/02/2023	Sam Houston	38	28	66	3.0-10	0-0	0	0-0	0-0	3	5	0	0-0	0	0	0	0	0
09/09/2023	Southern Utah	21	30	51	5.0-12	0-0	0	0-0	1-0	9	1	0	1-2	0	0	0	0	16
09/16/2023	at Arkansas	33	22	55	9.0-33	3-18	2	1-1	0-0	4	5	0	4-4	0	0	0	3	31
09/23/2023	at Kansas	41	10	51	7.0-45	3-26	2	1-22	2-54	2	9	0	5-5	0	0	0	21	38
09/29/2023	Cincinnati	21	30	51	7.0-12	0-0	0	0-0	0-0	5	3	0	3-3	0	0	0	0	27
10/14/2023	at TCU	38	14	52	5.0-25	3-23	1	1-0	1-35	5	4	0	5-5	0	0	0	7	44
10/21/2023	Texas Tech	29	30	59	3.0-18	1-7	0	0-0	0-0	5	3	0	2-2	0	0	0	0	14
10/28/2023	at Texas	35	48	83	12.0-39	2-17	1	1-0	2-85	10	6	0	5-5	0	0	0	21	35
11/04/2023	at West Virginia	36	20	56	8.0-40	3-22	1	1-0	0-0	4	8	0	4-4	0	0	0	3	37
11/11/2023	lowa St.	36	30	66	6.0-17	3-14	2	1-6	2-34	2	6	0	6-6	0	0	0	10	45
Opponents		328	262	590	65.0-251	18-127	9	6-29	8-208	49	50	0	35-36	0	0	0	65	287
BYU		362	338	700	42.0-134	9-86	5	6-0	12-195	24	35	1	25-26	0	1	0	58	219

					Punt	ting					Field	d Goa	ls		Kic	koffs		
Date	Opponent	no.	yds	avg	long	blkd	tb	fc	50+	i20	md-att	long	blkd	no.	yds	avg	tb	ob
09/02/2023	Sam Houston	10	425	42.5	60	0	1	2	1	3	0-0	0	0	1	65	65.0	0	0
09/09/2023	Southern Utah	6	205	34.2	49	1	0	1	0	2	1-2	29	0	4	257	64.3	1	0
09/16/2023	at Arkansas	6	239	39.8	54	0	0	2	2	1	1-2	26	0	5	314	62.8	3	0
09/23/2023	at Kansas	2	84	42.0	43	0	0	2	0	1	1-1	23	0	7	455	65.0	6	0
09/29/2023	Cincinnati	3	125	41.7	46	0	0	2	0	1	2-2	33	0	6	333	55.5	3	1
10/14/2023	at TCU	1	44	44.0	44	0	0	0	0	0	3-3	47	0	9	555	61.7	5	0
10/21/2023	Texas Tech	4	192	48.0	57	0	0	2	2	3	0-0	0	0	3	197	65.7	2	0
10/28/2023	at Texas	3	162	54.0	64	0	1	0	2	1	0-0	0	0	6	387	64.5	0	0
11/04/2023	at West Virginia	1	37	37.0	37	0	0	1	0	1	3-3	46	0	7	419	59.9	0	0
11/11/2023	lowa St.	4	183	45.8	50	0	0	0	1	2	1-1	31	0	8	442	55.3	1	1
Opponents		40	1696	42.4	64	1	2	12	8	15	12-14	47	0	56	3424	61.1	21	2
BYU		56	2735	48.8	70	0	4	11	28	18	8-11	46	0	46	2926	63.6	32	1



BYU - Game Highs

	20	
RUSHES	38	
YARDS RUSHING	188	lowa St. (11/11/2023)
YARDS PER RUSH	5.0	Texas Tech (10/21/2023)
TD RUSHES	2	Cincinnati (09/29/2023)
	2	at Arkansas (09/16/2023)
	2	Southern Utah (09/09/2023)
	2	Sam Houston (09/02/2023)
PASS ATTEMPTS	51	at Kansas (09/23/2023)
PASS COMPLETIONS	30	at Kansas (09/23/2023)
YARDS PASSING	357	at Kansas (09/23/2023)
YARDS PER PASS	10.9	Southern Utah (09/09/2023)
TD PASSES	4	Southern Utah (09/09/2023)
TOTAL PLAYS	73	at Kansas (09/23/2023)
TOTAL OFFENSE	394	Southern Utah (09/09/2023)
YARDS PER PLAY	7.2	Southern Utah (09/09/2023)
POINTS	41	Southern Utah (09/09/2023)
SACKS BY	4	at Arkansas (09/16/2023)
FIRST DOWNS	23	at Kansas (09/23/2023)
PENALTIES	10	at West Virginia (11/04/2023)
PENALTY YARDS	98	at West Virginia (11/04/2023)
TURNOVERS	3	lowa St. (11/11/2023)
	3	at Texas (10/28/2023)
	3	at Kansas (09/23/2023)
PUNTS	9	Sam Houston (09/02/2023)
PUNTING AVG	54.5	lowa St. (11/11/2023)
LONG PUNT	70	Texas Tech (10/21/2023)
PUNTS INSIDE 20	4	Sam Houston (09/02/2023)
LONG PUNT RETURN	14	Sam Houston (09/02/2023)





Opponent - Game Highs

	10	at West Virginia (11/04/2022)
RUSHES	48	
YARDS RUSHING		at West Virginia (11/04/2023)
YARDS PER RUSH	7.0	
TD RUSHES	4	
PASS ATTEMPTS	59	at TCU (10/14/2023)
PASS COMPLETIONS	38	at TCU (10/14/2023)
YARDS PASSING	447	
YARDS PER PASS	8.4	lowa St. (11/11/2023)
TD PASSES	4	at TCU (10/14/2023)
TOTAL PLAYS	86	at TCU (10/14/2023)
TOTAL OFFENSE	584	at TCU (10/14/2023)
YARDS PER PLAY	7.5	at West Virginia (11/04/2023)
POINTS	45	lowa St. (11/11/2023)
SACKS BY	3	lowa St. (11/11/2023)
	3	at West Virginia (11/04/2023)
	3	at TCU (10/14/2023)
	3	at Kansas (09/23/2023)
	3	at Arkansas (09/16/2023)
FIRST DOWNS	30	at West Virginia (11/04/2023)
	30	at TCU (10/14/2023)
PENALTIES		at Arkansas (09/16/2023)
PENALTY YARDS		at Arkansas (09/16/2023)
TURNOVERS	5	Texas Tech (10/21/2023)
PUNTS	10	Sam Houston (09/02/2023)
PUNTING AVG	54.0	at Texas (10/28/2023)
LONG PUNT	64	at Texas (10/28/2023)
PUNTS INSIDE 20	3	Texas Tech (10/21/2023)
	3	Sam Houston (09/02/2023)
LONG PUNT RETURN	88	at Arkansas (09/16/2023)



BYU - Game Lows

	21	at West Virginia (11/04/2022)
RUSHES		at West Virginia (11/04/2023)
YARDS RUSHING		at Kansas (09/23/2023)
YARDS PER RUSH		at Kansas (09/23/2023)
TD RUSHES	0	lowa St. (11/11/2023)
	0	at Texas (10/28/2023)
	0	Texas Tech (10/21/2023)
PASS ATTEMPTS	25	Cincinnati (09/29/2023)
PASS COMPLETIONS	11	lowa St. (11/11/2023)
YARDS PASSING	127	Texas Tech (10/21/2023)
YARDS PER PASS	4.4	Sam Houston (09/02/2023)
TD PASSES	0	at West Virginia (11/04/2023)
	0	at Texas (10/28/2023)
	0	at TCU (10/14/2023)
	0	Sam Houston (09/02/2023)
TOTAL PLAYS	53	Cincinnati (09/29/2023)
TOTAL OFFENSE	243	at TCU (10/14/2023)
YARDS PER PLAY	3.7	at TCU (10/14/2023)
POINTS	6	at Texas (10/28/2023)
SACKS BY	0	at West Virginia (11/04/2023)
	0	Texas Tech (10/21/2023)
	0	at TCU (10/14/2023)
	0	Southern Utah (09/09/2023)
FIRST DOWNS	12	Texas Tech (10/21/2023)
	12	Sam Houston (09/02/2023)
PENALTIES	3	at Texas (10/28/2023)
	3	at Kansas (09/23/2023)
	3	Southern Utah (09/09/2023)
PENALTY YARDS	20	at Texas (10/28/2023)
INTERCEPTIONS BY	0	lowa St. (11/11/2023)
	0	at West Virginia (11/04/2023)
	0	at Kansas (09/23/2023)
PUNTS	1	at Kansas (09/23/2023)
PUNTING AVG	35.0	at Kansas (09/23/2023)
LONG PUNT	35	at Kansas (09/23/2023)
PUNTS INSIDE 20	0	lowa St. (11/11/2023)
	0	at Texas (10/28/2023)
	0	at Kansas (09/23/2023)
LONG PUNT RETURN	0	at West Virginia (11/04/2023)
	0	Texas Tech (10/21/2023)
	0	at TCU (10/14/2023)
	0	Cincinnati (09/29/2023)
	0	at Kansas (09/23/2023)
	Ũ	Southern Utah (09/09/2023)
	0	55441611 54411 (05/05/2025)



Opponent - Game Lows

Opponent - Game Lows		
RUSHES	24	Sam Houston (09/02/2023)
YARDS RUSHING	38	Sam Houston (09/02/2023)
YARDS PER RUSH	1.6	Sam Houston (09/02/2023)
TD RUSHES	0	at TCU (10/14/2023)
	0	Cincinnati (09/29/2023)
	0	at Kansas (09/23/2023)
	0	Sam Houston (09/02/2023)
PASS ATTEMPTS	19	at Kansas (09/23/2023)
PASS COMPLETIONS	14	at Kansas (09/23/2023)
YARDS PASSING	130	at Kansas (09/23/2023)
YARDS PER PASS	4.5	Sam Houston (09/02/2023)
TD PASSES	0	Sam Houston (09/02/2023)
TOTAL PLAYS	56	at Kansas (09/23/2023)
TOTAL OFFENSE	185	Sam Houston (09/02/2023)
YARDS PER PLAY	3.2	Sam Houston (09/02/2023)
POINTS	0	Sam Houston (09/02/2023)
SACKS BY	0	Cincinnati (09/29/2023)
	0	Southern Utah (09/09/2023)
	0	Sam Houston (09/02/2023)
FIRST DOWNS	10	Sam Houston (09/02/2023)
PENALTIES	5	Southern Utah (09/09/2023)
PENALTY YARDS	40	at Texas (10/28/2023)
INTERCEPTIONS BY	0	at West Virginia (11/04/2023)
	0	Texas Tech (10/21/2023)
	0	Cincinnati (09/29/2023)
	0	at Arkansas (09/16/2023)
	0	Sam Houston (09/02/2023)
PUNTS	1	at West Virginia (11/04/2023)
	1	at TCU (10/14/2023)
PUNTING AVG	34.2	Southern Utah (09/09/2023)
LONG PUNT		at West Virginia (11/04/2023)
PUNTS INSIDE 20	0	at TCU (10/14/2023)
LONG PUNT RETURN	0	at West Virginia (11/04/2023)



BYU - Individual Game Highs

RUSHES		LJ Martin at Arkansas (09/16/2023)			
YARDS RUSHING	93	LJ Martin vs Texas Tech (10/21/2023)			
TD RUSHES	2	,			
	2	LJ Martin at Arkansas (09/16/2023)			
	2				
LONG RUSH	55	LJ Martin vs Texas Tech (10/21/2023)			
PASS ATTEMPTS	51	Kedon Slovis at Kansas (09/23/2023)			
PASS COMPLETIONS	30	Kedon Slovis at Kansas (09/23/2023)			
YARDS PASSING	357	Kedon Slovis at Kansas (09/23/2023)			
TD PASSES	4	Kedon Slovis vs Southern Utah (09/09/2023)			
LONG PASS	65	Kedon Slovis vs Southern Utah (09/09/2023)			
RECEPTIONS	8	Darius Lassiter at Kansas (09/23/2023)			
YARDS RECEIVING	131	Chase Roberts vs Cincinnati (09/29/2023)			
TD RECEPTIONS	1	Jojo Phillips vs Iowa St. (11/11/2023)			
	1	Isaac Rex vs Iowa St. (11/11/2023)			
	1	Chase Roberts vs Texas Tech (10/21/2023)			
	1	Darius Lassiter vs Texas Tech (10/21/2023)			
	1	Darius Lassiter vs Cincinnati (09/29/2023)			
	1	Chase Roberts vs Cincinnati (09/29/2023)			
	1	Darius Lassiter at Kansas (09/23/2023)			
	1	LJ Martin at Kansas (09/23/2023)			
	1	Deion Smith at Arkansas (09/16/2023)			
	1				
	1	Chase Roberts at Arkansas (09/16/2023)			
	1	Keanu Hill vs Southern Utah (09/09/2023)			
	1	Chase Roberts vs Southern Utah (09/09/2023)			
	1	Darius Lassiter vs Southern Utah (09/09/2023)			
	1	Isaac Rex vs Southern Utah (09/09/2023)			
LONG RECEPTION	65				
PUNTS		Ryan Rehkow vs Sam Houston (09/02/2023)			
PUNTING AVG		Ryan Rehkow vs Iowa St. (11/11/2023)			
LONG PUNT		Ryan Rehkow vs Texas Tech (10/21/2023)			
PUNTS INSIDE 20	4	.,			
LONG PUNT RETURN		Hobbs Nyberg vs Sam Houston (09/02/2023)			
LONG KICKOFF RETURN	46				
TACKLES	16	Max Tooley vs Cincinnati (09/29/2023)			
SACKS	1.5	Tyler Batty at Arkansas (09/16/2023)			
TACKLES FOR LOSS	2	Eddie Heckard at Arkansas (09/16/2023)			





2023-24 BYU Football Opponent Individual Match Highs All games

Opponent - Individual Game Highs

RUSHES	30	Tahi Brooks vs Texas Tech (10/21/2023)
YARDS RUSHING		Jahiem White at West Virginia (11/04/2023)
TD RUSHES		Abu Sama vs Iowa St. (11/11/2023)
	2	CJ Donaldson at West Virginia (11/04/2023)
		AJ Green at Arkansas (09/16/2023)
LONG RUSH		Abu Sama vs Iowa St. (11/11/2023)
PASS ATTEMPTS		Josh Hoover at TCU (10/14/2023)
PASS COMPLETIONS		Josh Hoover at TCU (10/14/2023)
YARDS PASSING		Josh Hoover at TCU (10/14/2023)
TD PASSES	4	Josh Hoover at TCU (10/14/2023)
LONG PASS	72	Jake Strong vs Texas Tech (10/21/2023)
RECEPTIONS	9	Andrew Armstrong at Arkansas (09/16/2023)
YARDS RECEIVING	135	Zach Mitchell vs Southern Utah (09/09/2023)
TD RECEPTIONS	2	Jaylin Noel vs Iowa St. (11/11/2023)
	2	Adonai Mitchell at Texas (10/28/2023)
	2	Chamon Metayer vs Cincinnati (09/29/2023)
	2	Luke Grimm at Kansas (09/23/2023)
LONG RECEPTION	72	Xavier White vs Texas Tech (10/21/2023)
FIELD GOALS	3	Michael Hayes at West Virginia (11/04/2023)
	3	Griffin Kell at TCU (10/14/2023)
LONG FIELD GOALS	47	Griffin Kell at TCU (10/14/2023)
PUNTS	10	Jadon Cardell vs Sam Houston (09/02/2023)
PUNTING AVG		Ryan Sanborn at Texas (10/28/2023)
LONG PUNT	64	Ryan Sanborn at Texas (10/28/2023)
PUNTS INSIDE 20	3	Austin McNamara vs Texas Tech (10/21/2023)
	3	Jadon Cardell vs Sam Houston (09/02/2023)
LONG PUNT RETURN		Isaiah Sategna at Arkansas (09/16/2023)
LONG KICKOFF RETURN		Drae McCray vs Texas Tech (10/21/2023)
TACKLES		Trevor Williams vs Sam Houston (09/02/2023)
SACKS		Austin Booker at Kansas (09/23/2023)
TACKLES FOR LOSS	3	Myles Cole vs Texas Tech (10/21/2023)
	3	Landon Jackson at Arkansas (09/16/2023)
INTERCEPTIONS	1	Will McLaughlin vs Iowa St. (11/11/2023)
	1	Jamison Patton vs Iowa St. (11/11/2023)
	1	Michael Taaffe at Texas (10/28/2023)
		Terrance Brooks at Texas (10/28/2023)
	1	Millard Bradford at TCU (10/14/2023)
	1	Cobee Bryant at Kansas (09/23/2023)
		Kenny Logan Jr. at Kansas (09/23/2023)
	1	Quadir Lockett-Smith vs Southern Utah (09/09/2023)





2023-24 BYU Football Games Played All games

##	Player	GP-GS	SHSU	SUU	Ark	KU	UC	TCU	TTU	UT	WVU	lowaSt
0	Kody Epps	6/4			ХХХ			XXX	START	START	START	START
0	Jakob Robinson	10/10	START	START	START	START	START	START	START	START	START	START
1	Keanu Hill	6/5		START	START	START	START	START				XXX
1	Micah Harper	0/0										
2	Ben Bywater	4/4	START	START	START	START						
2	Chase Roberts	10/9	START	START	START	START	START	START	ХХХ	START	START	START
3	Chaz Ah You	2/0	ххх	ххх								
3	Aidan Robbins	6/5	START	START					XXX	START	START	START
4	Miles Davis	4/0					ХХХ	ххх		ХХХ		ххх
4	Caleb Christensen	8/0		ХХХ	ХХХ	ХХХ	ХХХ	ХХХ		ХХХ	ХХХ	XXX
5	Eddie Heckard	10/8	START	ххх	START	START	ххх	START	START	START	START	START
5	Darius Lassiter	8/8	START	START	START	START	START	START	START	START		
7	Kamden Garrett	9/6	START	START	ХХХ	START	START		START	ХХХ	START	ХХХ
7	Hinckley Ropati	0/0										
10	Kedon Slovis	8/8	START	START	START	START	START	START	START	START		
10	AJ Vongphachanh	10/10	START	START	START	START	START	START	START	START	START	START
11	Cade Fennegan	1/0		ххх								
11	Harrison Taggart	10/4	XXX	ХХХ	ХХХ	ХХХ	START	XXX	START	START	ХХХ	START
12	Malik Moore	6/2	START	ххх	ххх			START	ххх	ххх		
12	Jake Retzlaff	2/2									START	START
13	Isaiah Bagnah	10/8	START	START	START	START	START	START	ххх	ххх	START	START
13	Jojo Phillips	3/0		ХХХ							ХХХ	ххх
15	Nick Billoups	0/0										
15	Chika Ebunoha	5/0		ххх	ххх			XXX			ххх	ххх
16	Cole Hagen	0/0										
16	Isaiah Glasker	6/0	XXX		XXX				XXX	XXX	XXX	XXX
17	Keelan Marion	10/4	START	XXX	XXX	XXX	XXX	XXX	START	XXX	START	START
18	Ryder Burton	0/0										
18	Ace Kaufusi	10/0	XXX	 XXX	XXX							
19	Mory Bamba	6/1		XXX				START	XXX	XXX	XXX	XXX
19	Jackson Bowers	1/0		XXX								
20	Deion Smith	9/0	XXX	XXX	XXX	 XXX	XXX		XXX	XXX	XXX	 XXX
					XXX	XXX	XXX	 VVV	XXX		:	XXX
20 21	Jacob Boren	10/0	XXX	XXX				XXX		XXX	XXX	
	Dylan Flowers	0/0										 VVV
21	Enoch Nawahine	9/0	XXX	XXX	XXX	XXX	XXX	XXX	XXX	XXX		XXX
22	Ammon Hannemann	2/0					XXX	XXX				 VVV
22	Mason Fakahua	10/0	XXX	XXX	XXX	XXX	XXX	XXX	XXX	XXX	XXX	XXX
23	Hobbs Nyberg	10/0	XXX	XXX	XXX	XXX	XXX	XXX	XXX	XXX	XXX	XXX
24	Ryan Rehkow	10/0	XXX	XXX	XXX	XXX	XXX	XXX	XXX	XXX	XXX	XXX
25	Talan Alfrey	1/0										XXX
26	Ethan Slade	10/10	START	-	START	START	START	START	START		START	START
27	Preston Rex	7/0	XXX	XXX				XXX	XXX	XXX	XXX	XXX
	LJ Martin	8/5	XXX	XXX	START	START	0.7.4.1	START			•••	XXX
	Tanner Wall	5/3	XXX	START	XXX	START	START					
29	Jayden Dunlap	2/0		XXX							XXX	
	Jake Hill	0/0										
30	:	1/0							XXX			
30	Nukuluve Helu	0/0										
31	Max Tooley	10/8	XXX	START	START	XXX	START	START	START	START	START	START
31	:	0/0										
32	Ty Burke	0/0										
32	1	6/0	XXX	XXX	XXX	XXX	XXX	XXX				
33	Raider Damuni	9/0	XXX		XXX							
34		0/0										
35	Zion Allen	0/0										
35	Bentley Redden	0/0										
36	Talmage Gunther	9/0	XXX	ХХХ	ххх	ХХХ	ххх	ххх		ххх	ХХХ	ХХХ
36	Evan Johnson	4/0		XXX				XXX	XXX			XXX
37	Malae Tanuvasa	0/0			•••							
37	Jordan Kapisi	0/0										





2023-24 BYU Football Games Played All games

39 Lando 41 Sione 42 Ray P. 42 Peter 43 Naser 44 Will Fe 45 Micha 46 John F 47 Daltor 48 Bodie 49 Lucky 50 Kason 51 Sonny 52 Ben W 53 Fisher 54 Paul N 55 Joseph 56 Nuu S 57 Joseph 58 Aisea 59 Logan 60 Tyler 61 Weylin 62 Atuna 63 Pater 64 Bradee 65 Ian Fit 68 Peter 69 Simi N 70 Connor 73 Westo 74 Trevir 75 Sam		GP-GS	SHSU	SUU	Ark	KU	UC	тси	TTU	UT	WVU	lowaSt
41 Sione 42 Ray P 42 Peter 43 Naser 44 Will Fe 45 Micha 46 John F 47 Daltor 48 Bodie 49 Nasor 49 Lucky 50 Kason 51 Sonny 52 Ben W 53 Fisher 54 Paul N 55 Joseph 56 Nuu S 57 Joseph 58 Aisea 59 Logan 60 Tyler 61 Weylin 62 Atuna 63 Pater 64 Bradee 65 Ian Fit 68 Peter 69 Simi N 70 Connor 73 Westor 74 Trevir 75 Sam	w Wakley	10/5	ХХХ	ХХХ	START	ХХХ	ХХХ	ХХХ	START	START	START	START
42 Ray P, 42 Peter 43 Naser 44 Will Fe 45 Micha 46 John F 47 Daltor 48 Bodie 49 Nasor 49 Lucky 50 Kason 51 Sonny 52 Ben W 53 Fisher 54 Paul N 55 Joseph 56 Nuu S 57 Joseph 58 Aisea 59 Logan 60 Tyler 61 Weylin 62 Atuna 63 Peter 64 Bradee 65 Ian Fit 68 Peter 69 Simi N 70 Connor 73 Westor 74 Trevir 75 Sam D 76 Ca	don Rehkow	1/0	XXX									
41 Peter 43 Naser 44 Will Fe 45 Micha 46 John F 47 Daltor 48 Bodie 49 Nasor 49 Lucky 50 Kason 51 Sonny 52 Ben W 53 Fisher 54 Paul N 55 Josepl 56 Nuu S 57 Josepl 58 Aisea 59 Logan 60 Tyler 61 Weylin 62 Atuna 63 Peter 64 Bradee 65 Ian Fit 68 Peter 69 Simi N 70 Connor 73 Westor 74 Trevir 75 Sam D 76 Caleb 77 Jak	ne Moa	6/0		ХХХ		ХХХ	ХХХ	ХХХ	XXX		•••	ХХХ
44 Naser 44 Will Fe 45 Micha 46 John F 47 Daltor 48 Bodie 49 Nasor 49 Lucky 50 Kason 51 Sonny 52 Ben W 53 Fisher 54 Paul N 55 Josepl 56 Nuu S 57 Josepl 58 Aisea 59 Logan 60 Tyler 61 Weylin 62 Atuna 63 Peter 64 Bradee 65 Ian Fit 68 Peter 69 Simi N 70 Connor 73 Westor 74 Trevir 75 Sam D 76 Caleb 77 Jake G 78 Ki	Paulo	8/2		XXX		XXX	XXX	START	XXX	START	XXX	XXX
44 Will Fe 45 Micha 46 John F 47 Daltor 48 Bodie 49 Nasor 49 Lucky 50 Kason 51 Sonny 52 Ben W 53 Fisher 54 Paul N 55 Josepl 56 Nuu S 57 Josepl 58 Aisea 59 Logan 60 Tyler 61 Weylin 62 Atuna 63 Peter 64 Bradee 65 Ian Fit 68 Peter 69 Simi N 70 Connor 73 Westor 74 Trevir 75 Sam D 76 Caleb 77 Jake G 78 Kingsl 79 K	er Tuipulotu	1/0							ХХХ			
445 Micha 46 John H 47 Daltor 48 Bodie 49 Nasor 49 Lucky 50 Kason 51 Sonny 52 Ben W 53 Fisher 54 Paul N 55 Josepl 56 Nuu S 57 Josepl 58 Aisea 59 Logan 60 Tyler 61 Weylin 62 Atuna 63 Pater 64 Bradee 65 Ian Fit 68 Peter 69 Simi N 70 Connor 73 Westor 74 Trevir 75 Sam D 76 Caleb 77 Jake G 78 Kingsl 79 Kader 80 Lo	eri Danielson	0/0										
44 John H 47 Daltor 48 Bodie 49 Nasor 49 Lucky 50 Kason 51 Sonny 52 Ben W 53 Fisher 54 Paul M 55 Joseph 56 Nuu S 57 Joseph 58 Aisea 59 Logan 60 Tyler 61 Weylin 62 Atuna 63 Pater 64 Bradee 65 Ian Fit 68 Peter 69 Simi N 70 Connor 73 Westor 74 Trevir 75 Sam D 76 Caleb 77 Jake G 78 Kingsl 79 Kader 80 Noatin 81 Sa	Ferrin	10/0	ххх	ххх	ххх	ххх	ххх	ххх	ххх	ххх	ххх	ххх
46 John H 47 Daltor 48 Bodie 49 Nasor 49 Lucky 50 Kason 51 Sonny 52 Ben W 53 Fisher 54 Paul M 55 Josepl 56 Nuu S 57 Josepl 58 Aisea 59 Logan 60 Tyler 61 Weylin 62 Atuna 63 Peter 64 Bradee 65 Ian Fit 68 Peter 69 Simi N 70 Connor 73 Westor 74 Trevir 75 Sam D 76 Caleb 77 Jake G 78 Kingsl 79 Kader 80 Noatin 81 Sa	hael Daley	5/0	ХХХ	ХХХ	ХХХ	ХХХ	ХХХ					
47 Daltor 48 Bodie 49 Nasor 49 Lucky 50 Kason 51 Sonny 52 Ben W 53 Fisher 54 Paul M 55 Josepl 56 Nuu S 57 Josepl 58 Aisea 59 Logan 60 Tyler 61 Weylin 62 Atuna 63 Peter 64 Bradee 65 Ian Fit 68 Peter 69 Simi N 70 Connor 73 Westor 74 Trevir 75 Sam D 76 Caleb 77 Jake G 78 Kingsl 79 Kader 80 Noati 81 Jaacc 84 Aust	Henry Daley	3/0						ххх	ххх	ххх		
48 Bodie 49 Nasor 49 Lucky 50 Kason 51 Sonny 52 Ben W 53 Fisher 54 Paul N 55 Joseph 56 Nuu S 57 Joseph 58 Aisea 59 Logan 60 Tyler 61 Weylin 62 Atuna 63 Peter 64 Bradee 65 Ian Fit 68 Peter 69 Simi N 70 Connor 73 Westor 74 Trevir 75 Sam D 76 Caleb 77 Jake G 78 Kingsl 79 Kader 80 Non H 81 Jackad 82 Parike 83 Isa	on Riggs	1/0						ххх				
49 Nasor 49 Lucky 50 Kason 51 Sonny 52 Ben W 53 Fisher 54 Paul N 55 Joseph 56 Nuu S 57 Joseph 58 Aisea 59 Logan 60 Tyler 61 Weylin 62 Atuna 63 Peter 64 Bradee 65 Ian Fit 68 Peter 69 Simi N 70 Connor 73 Westor 74 Trevir 75 Sam D 76 Caleb 77 Jake G 78 Kingsl 79 Kader 80 Koate 81 Jaacxa 84 Austir 85 Antho 86 Dow	ie Schoonover	8/0		ххх		ххх	ххх	ххх	ххх	ххх	ххх	ххх
49 Lucky 50 Kason 51 Sonny 52 Ben W 53 Fisher 54 Paul M 55 Joseph 56 Jucy S 57 Joseph 58 Aisea 60 Tyler 61 Weylin 62 Atuna 63 Pater 64 Brade 65 Ian Fit 68 Peter 69 Simi N 70 Connor 73 Westor 74 Trevir 75 Sam D 76 Caleb 77 Jake C 78 Kingsl 79 Kader 80 Koa E 81 Jsaac 82 Parke 83 Isaac 84 Austir 85 Antho 86 Doun	on Coleman	0/0										
Solution 50 Kason 51 Sonny 52 Ben W 53 Fisher 54 Siale I 55 JosepI 56 Jake E 58 Aisea 59 Logan 60 Tyler 61 Weylin 62 Atuna 63 Ian Fit 64 Brade 65 Ian Fit 68 Peter 69 Simi N 70 Conno 73 Westor 74 Trevir 75 Sam I 76 Caleb 77 Jake C 78 KingsI 79 Kader 80 Koa E 81 Jsaac 82 Parke 83 Isaac 84 Austir 85 Antho 86 Doun H <td>ky Finau</td> <td>0/0</td> <td></td>	ky Finau	0/0										
Sonny Sonny </td <td>on Krebs</td> <td>0/0</td> <td></td>	on Krebs	0/0										
52 Ben W 53 Fisher 54 Fisher 54 Siale I 55 JosepI 56 Nuu S 56 Jake E 58 Jake E 59 Logan 60 Tyler 61 Weylin 62 Atuna 64 Brade 65 Ian Fit 68 Peter 69 Simi N 70 Connor 73 Westor 74 Trevir 75 Sam I 76 Caleb 77 Jake G 78 KingsI 79 Kader 80 Koa E 82 Parke 83 Isaac 84 Austir 85 Antho 86 Down H 87 Ethan 89 Kade 90 Da	ny Makasini	0/0										
53 Fisher 54 Paul N 55 Josepl 56 Nuu S 56 Jake E 58 Aisea 59 Logan 60 Tyler 61 Weylin 62 Atuna 63 Ian Fit 64 Brade 65 Ian Fit 68 Peter 69 Simi N 70 Connor 73 Westor 74 Trevir 75 Sam D 76 Caleb 77 Jake G 78 Kingsl 79 Kader 80 Koa E 81 Jsaac 82 Parke 83 Isaac 84 Austir 85 Antho 86 Dowin H 87 Ethan 89 Kade 90 Da	-	0/0										
54 Paul M 54 Siale I 55 Josepl 56 July S 58 Aisea 59 Logan 60 Tyler 61 Weylin 62 Atuna 64 Brade 65 Ian Fit 68 Peter 69 Simi N 70 Conno 73 Westor 74 Trevir 75 Sam D 76 Caleb 77 Jake G 78 Kingsl 79 Kader 80 Koa E 82 Parke 83 Isaac 84 Austir 85 Antho 86 Down H 87 Ethan 89 Kade 90 David 91 Jacksc 92 Tyler	er Jackson	6/0	XXX	XXX	XXX	XXX	XXX		XXX			
54 Siale I 55 Josepl 56 Nuu S 58 Jake E 58 Jake I 58 Jake I 59 Logan 60 Tyler 61 Weylin 62 Atuna 63 Peter 64 Brade 65 Ian Filt 68 Peter 69 Simi N 70 Connor 73 Westor 74 Trevin 75 Sam I 76 Caleb 77 Jake G 78 Kingsl 79 Kader 80 Koa E 82 Parke 83 Isaac 84 Austir 85 Antho 86 Down H 87 Ethan 89 Kade 90 David 91 Ja		9/9	START	START	START	START	START	START		START		START
55 Joseph 56 Nuu S 58 Jake E 58 Jake E 58 Jake E 59 Logan 60 Tyler 61 Weylin 62 Atuna 64 Brade 65 Ian Fit 68 Peter 69 Simi N 70 Conno 73 Westo 74 Trevir 75 Sam E 76 Caleb 77 Jake G 78 Kingsl 79 Kader 80 Koa E 82 Parke 83 Isaac 84 Austir 85 Antho 86 Down H 87 Ethan 89 Kade 90 David 91 Jacksc 92 Tyler		5/0						XXX	XXX	XXX	 XXX	XXX
56 Nuu S 56 Jake E 58 Aisea 59 Logan 60 Tyler 61 Weylin 62 Atuna 63 Brade 65 Ian Fit 68 Peter 69 Simi M 70 Conno 73 Westo 74 Trevir 75 Sam D 76 Caleb 77 Jake G 78 Kingsl 79 Kader 80 Koa E 82 Parke 83 Isaac 84 Austir 85 Antho 86 Dom H 87 Ethan 89 Kade 90 David 91 Jacksc 92 Tyler		0/0										
56 Jake E 58 Aisea 59 Logan 60 Tyler 61 Weylin 62 Atuna 64 Brade 65 Ian Fith 68 Peter 69 Simi N 70 Conno 73 Westo 74 Trevir 75 Sam I 76 Caleb 77 Jake G 78 Kingsl 79 Kader 80 Koa E 82 Parke 83 Isaac 84 Austir 85 Antho 86 Dom H 87 Ethan 89 Kade 90 David 91 Jacksc 92 Tyler			 VVV	 XXX								
58 Áisea 59 Logan 60 Tyler 61 Weylin 62 Atuna 64 Brade 65 Ian Fit 68 Peter 69 Simi M 70 Connor 73 Westor 74 Trevir 75 Sam D 76 Caleb 77 Jake G 78 Kingsl 79 Kader 80 Koa E 82 Parkei 83 Isaac 84 Austir 85 Antho 86 Dom H 87 Ethan 89 Kade 90 David 91 Jacksc 92 Tyler		2/0	XXX					•••				
59 Logan 60 Tyler 61 Weylin 62 Atuna 64 Brade 65 Ian Fit 68 Peter 69 Simi M 70 Conno 73 Westo 74 Trevir 75 Sam D 76 Caleb 77 Jake G 78 Kingsl 79 Kader 80 Koa E 82 Parken 83 Isaac 84 Austir 85 Antho 86 Dom H 87 Ethan 89 Kade 90 David 91 Jacksc 92 Tyler		2/0		XXX								XXX
60 Tyler 61 Weylin 62 Atuna 64 Brade 65 Ian Fit 68 Peter 69 Simi N 70 Conno 73 Westo 74 Trevin 75 Sam D 76 Caleb 77 Jake G 78 Kingsl 79 Kader 80 Koa E 82 Parkei 83 Isaac 84 Austir 85 Antho 86 Dom H 87 Ethan 89 Kade 90 David 91 Jacksco 92 Tyler		3/0		XXX							XXX	XXX
61 Weylin 62 Atuna 64 Brade 65 Ian Fit 68 Peter 69 Simi N 70 Conno 73 Westo 74 Trevir 75 Sam D 76 Caleb 77 Jake G 78 Kingsl 79 Kader 80 Koa E 82 Parkei 83 Isaac 84 Austir 85 Antho 86 Dom H 87 Ethan 89 Kade 90 David 91 Jacksc 92 Tyler		8/0			XXX	XXX	XXX	XXX	XXX	XXX	XXX	XXX
62Atuna64Brade65Ian Fit68Peter69Simi N70Conno73Westo74Trevin75Sam D76Caleb77Jake C78Kingsl79Kader80Koa E82Parke83Isaac84Austir85Antho86Dom I87Ethan89Kade90David91Jacksc92Tyler		3/0							XXX		XXX	XXX
64 Brade 65 Ian Fit 68 Peter 69 Simi N 70 Conno 73 Westo 74 Trevin 75 Sam D 76 Caleb 77 Jake C 78 Kingsl 79 Kader 80 Koa E 82 Parkei 83 Isaac 84 Austin 85 Antho 86 Dom H 87 Ethan 89 Kade 90 David 91 Jacksc 92 Tyler	/lin Lapuaho	8/8	START		START			START		START	START	START
65 Ian Fit 68 Peter 69 Simi N 70 Conno 73 Westor 74 Trevin 75 Sam D 76 Caleb 77 Jake C 78 Kingsl 79 Kader 80 Koa E 82 Parkei 83 Isaac 84 Austir 85 Antho 86 Dom H 87 Ethan 89 Kade 90 David 91 Jacksc 92 Tyler	naisa Mahe	9/7	START	START	XXX		START	START	XXX	START	START	START
68 Peter 69 Simi N 70 Conno 73 Westo 74 Trevin 75 Sam D 76 Caleb 77 Jake G 78 Kingsl 79 Kader 80 Koa E 82 Parke 83 Isaac 84 Austir 85 Antho 86 Dom H 87 Ethan 89 Kade 90 David 91 Jacksc 92 Tyler	den Keim	9/6	XXX	XXX	XXX		START	START	0	START	START	START
69 Simi N 70 Connor 73 Westor 74 Trevin 75 Sam D 76 Caleb 77 Jake G 78 Kingsl 79 Kader 80 Koa E 82 Parke 83 Isaac 84 Austir 85 Antho 86 Dom H 87 Ethan 89 Kade 90 David 91 Jacksor 92 Tyler	Fitzgerald	8/1	XXX	XXX	XXX	XXX	START	XXX	XXX	XXX		
Conne 73 Weste 74 Trevin 75 Sam D 76 Caleb 77 Jake G 78 Kingsl 79 Kader 80 Koa E 82 Parke 83 Isaac 84 Austir 85 Antho 86 Dom H 87 Ethan 89 Kade 90 David 91 Jacksc 92 Tyler	er Falaniko	0/0										
73 Westc 74 Trevir 75 Sam D 76 Caleb 77 Jake O 78 Kingsl 79 Kader 80 Koa E 82 Parkel 83 Isaac 84 Austir 85 Antho 86 Dom H 87 Ethan 89 Kade 90 David 91 Jacksc 92 Tyler	i Moala	5/0	XXX	XXX				XXX			XXX	XXX
74 Trevir 75 Sam I 76 Caleb 77 Jake O 78 Kingsl 79 Kader 80 Koa E 82 Parke 83 Isaac 84 Austir 85 Antho 86 Dom H 87 Ethan 89 Kade 90 David 91 Jacksc 92 Tyler	nor Pay	8/8		START	START		START	START	START	START	START	START
Sam I 76 Caleb 77 Jake O 78 Kingsl 79 Kader 80 Koa E 82 Parke 83 Isaac 84 Austir 85 Antho 86 Dom I 87 Ethan 89 Kade 90 David 91 Jacksc 92 Tyler	ston Jones	0/0										
Caleb 77 Jake O 78 Kingsl 79 Kader 80 Koa E 82 Parke 83 Isaac 84 Austir 85 Antho 86 Dom H 87 Ethan 88 Devin 89 Kade 90 David 91 Jacksc 92 Tyler	in Ostler	0/0										
77 Jake O 78 Kingsl 79 Kader 80 Koa E 82 Parke 83 Isaac 84 Austir 85 Antho 86 Dom H 87 Ethan 88 Devin 89 Kade 90 David 91 Jacksc 92 Tyler	n Dawe	0/0										
78Kingsl79Kader80Koa E82Parke83Isaac84Austir85Antho86Dom H87Ethan88Devin89Kade90David91Jacksc92Tyler	eb Etienne	9/3		START	START	XXX	XXX	XXX	XXX	XXX	START	XXX
 79 Kader 80 Koa E 82 Parke 83 Isaac 84 Austir 85 Antho 86 Dom I 87 Ethan 88 Devin 89 Kade 90 David 91 Jacksc 92 Tyler 	e Griffin	0/0										
 Koa E Koa E Parkei Isaac Isaac Austir Antho Dom I Tethan Devin Bar Gevin Kade David Jacksc Tyler 	gsley Suamataia	9/9	START	START	START		START	START	START	START	START	START
82 Parker 83 Isaac 84 Austir 85 Antho 86 Dom P 87 Ethan 88 Devin 89 Kade 90 David 91 Jacksc 92 Tyler	en Chidester	0/0										
 83 Isaac 84 Austir 85 Antho 86 Dom F 87 Ethan 88 Devin 89 Kade 90 David 91 Jacksc 92 Tyler 	Eldredge	8/0			XXX	XXX	XXX	XXX	XXX	XXX	XXX	XXX
 84 Austir 85 Antho 86 Dom I 87 Ethan 88 Devin 89 Kade 90 David 91 Jackso 92 Tyler 	ker Kingston	10/0	XXX	XXX	XXX	XXX	XXX	XXX	XXX	XXX	XXX	XXX
85 Antho 86 Dom H 87 Ethan 88 Devin 89 Kade 90 David 91 Jackso 92 Tyler	c Rex	10/6	START	START	START	START	START	XXX	START	XXX	XXX	XXX
86 Dom H 87 Ethan 88 Devin 89 Kade 90 David 91 Jackso 92 Tyler	tin Riggs	10/0	XXX	ХХХ	XXX	XXX	XXX	XXX	XXX	XXX	XXX	XXX
87 Ethan 88 Devin 89 Kade 90 David 91 Jacksc 92 Tyler	hony Olsen	0/0										
88 Devin 89 Kade 90 David 91 Jacksc 92 Tyler	n Henry	1/0										XXX
89 Kade 90 David 91 Jackso 92 Tyler	an Erickson	5/2	XXX	XXX	XXX						START	START
90 David 91 Jackso 92 Tyler	in Downing	0/0										
91 Jackso 92 Tyler	e Moore	0/0										
91 Jackso 92 Tyler	id Latu	10/0	ХХХ	ххх	ххх	ххх	ххх	ххх	ххх	ххх	ххх	ххх
	son Cravens	10/10	START	START	START	START	START	START	START	START	START	START
	er Batty	10/10	START		START		START	START	START	START	START	START
	ke Mangelson	10/2	XXX	XXX	XXX	XXX	XXX	XXX	START	:	XXX	XXX
94 John N	n Nelson	7/0	XXX	XXX	XXX	XXX	XXX	XXX	XXX			
	en Haws	8/1	XXX	XXX	START	XXX	XXX	XXX	XXX	XXX		
	ce Mitchell	2/0									 XXX	 XXX
	thias Dunn	0/0										
	att Dawe	0/0										
	a'ava Ta'ase	10/0	 XXX	XXX	 XXX	XXX	 XXX	 XXX	 XXX	 XXX	 XXX	 XXX
99 Joshua		5/0		XXX				XXX	XXX	XXX	XXX	

