# 2024 BYU MEN'S VOLLEYBALL MEDIA GUIDE







**紹SCHEDULE** 

JAN 5-6 BALL STATE

JAN 11 @ LOYOLA-CHICAGO

AN 13 @ LEWIS

JAN 19-20 @ SANTA BARBARA

JAN 22-23 PRINCETON

JAN 26-27 UC IRVINE

FEB 8, 10 LONG ISLAND

FEB 16-17 GRAND CANYON

FEB 23-24 UCLA

MAR 8-9 @ STANFORD

MAR 22-23 @ PEPPERDINE

MAR 29-30 CONCORDIA-IRVINE

APR 5-6 @USC



## TABLE OF CONTENTS

1	By the Numbers
2	
3	Game Notes
4	Quick Facts
5	Roster Information
6	Statistical Information
7	Lineups and Stat Leaders
8	
9-11	
12-17	Record Book
18-22	Player Bios
23	Newcomers
24-25	2024 Season Stats
26	
27	. Box Score of Last Matchup
28	





## x NATIONAL CHAMPS

Nineteen ninety-one, two-thousand and one, two-thousand and four

## **HEAD COACH SHAWN OLMSTEAD**

IS A TWO-TIME NATIONAL CHAMPION AND AS THE HEAD COACH HAS ADVANCED BYU TO THE NATIONAL CHAMPIONSHIP MATCH IN 2016, 2017 AND 2021. HE ALSO HAS THE 2ND HIGHEST WINNING PERCENTAGE OUT OF ALL ACTIVE NCAA DI MEN'S VOLLEYBALL HEAD COACHES.





## MPSF CHAMPIONSHIPS

1991, 2001, 2004, 2013, 2014, 2016, 2018, 2021







## BYU ATHLETICS HALL OF FAME

The three National Championship teams from BYU men's volleyball (1999, 2001 and 2004) were inducted into the BYU Athletics Hall of Fame in September 2023 at BYU's 46th Annual Induction Banquet. The teams were then honored at halftime during the BYU vs Sam Houston football game in LaVell Edwards Stadium on September 2, 2023.

BYU has won a total of 12 national championships in NCAA competition history, with men's volleyball earning 25% of those titles. Current BYU men's volleyball head coach Shawn Olmstead helped the Cougars to National Championships in 2001 and 2004 as a libero.



## 1999

The National Championship was the perfect ending to a 1999 season, marked by unprecedented success. It took Carl McGown just 10 years to assemble one of the greatest collegiate volleyball teams ever, posting a record of 30-1 in 1999. The Cougars were able to avenge their only loss of the season by defeating Long Beach State to capture the university's first-ever volleyball national championship. For his efforts, McGown was named the 1999 AVCA National Coach of the Year.

After compiling a 25-1 regular-season mark, BYU defeated Pacific, Hawaii and USC to win its first MPSF title and advance to the NCAA Final Four for the first time in history.




## 2001

Led by seniors Mac Wilson and Scott Bunker, the BYU Men's Volleyball team knocked off 18-time National Champs UCLA in 2001.

After defeating Penn State 3-1 in the semi finals, BYU swept the Bruins 3–0, marking the 15th three-game sweep for the Cougars during the 2001 season. The 2001 team was the most decorated in BYU history.

The team finished with a record of 23–4, the second-highest winning total in school history. Coach Carl McGown was honored a second time as the AVA National Coach of the year, while Hector Lebron was named Volleyball Magazine National Player of the Year.



## 2004

The Cougars set a new school record of 21-straight victories and spent 10-straight weeks ranked No.1 in the nation. BYU head coach Tom Peterson also made NCAA history by becoming the first men's volleyball coach to win a National Championship with two different schools. Peterson led Penn State to a national title in 1994.

With the 15-30, 30-18, 20-30, 32-30, 19-17 win over Long Beach in the finals, the Cougars finished the year with a 29-4 record — the second highest single-season win total in BYU history.

## BYU at UC Santa Barbara

Games 5 + 6. BYU at UCSB. January 19-20, 2023. 7 p.m. PST. Santa Barbara, California. Livestream on ESPN+.



at



3-1	2024 Record
9th	AVCA Poll
19-7	2023 Record
Shawn Olmstead	<b>Head Coach</b>
155-58 (.728)	Coach's Record
Luke Benson (51)	Top Kills
Gavin Julien (15)	Top Blocks
Noa Haine (112)	Top Assists
B. Adam/L. Benson (21)	Top Digs
Luke Benson (10)	Top Aces
Luke Benson (65.0)	Top Points
Teon Taylor (.433)	Top Attack %

2-3 15th 8-17 **Rick McLaughlin** 214-189 (.531) Geste Bianchi (98) Josh Aruya (14) Jack Walmer (214) Jack Walmer (36) Geste Bianchi (12) Geste Bianchi (114.5) Sam Meister (.333)

## **Series History**

Overall
Home
Away
Neutral Site
Olmstead vs. UCSB 10-5
Last Meeting BYU won 3-1
Last BYU Win 3-1 win on 2/11/23 in Provo
Last UCSB Win 3-1 win on 2/19/22 at Santa Barbara

## 2024 Team Stats

BYU	0	Category		<b>UCSB</b> 264
176		Kills	•	
11.00	0	Kills per Set	•	12.00
.304	•	Hitting Percentage	0	.265
30.5	0	Blocks		32.0
1.91	•	Blocks per Set	0	1.50
165	0	Assists	•	239
24	0	Service Aces	•	31
123	0	Digs		180



## **BYU Game Notes**

### Second Week on the Road

BYU is coming off a win and a loss after traveling to face two teams in the state of Illinois: Loyola Chicago (3-2) and Lewis (2-3).

On Friday and Saturday evening this week, BYU faces UCSB for two matchups in Rob Gym. Both games are scheduled for 7 p.m. PST, with the game broadcast streaming live on ESPN+.

## **BYU against UCSB**

The Cougars are on a two-game win streak against UCSB, winning two games in 2023 at the Smith Fieldhouse. Since his first season as head coach for BYU men's volleyball in 2016, Shawn Olmstead is 10-5 against the Gauchos.

## Splitting Games in Chicago

In a 3-2 (19-25, 26-24, 25-27, 25-22, 15-13) win over Loyola Chicago, Luke Benson led the offense, finishing with a career-high 21 kills, along with six digs, four blocks and 39 attempts on a .333 clip against Loyola. Benson also had four of BYU's five aces, tying his career-high. Libero Bernardo Adam recorded a teamhigh and career-high of 15 digs combined with setter Noa Haine's career-high of 14.

In a five-set battle, the Cougars fell 3-2 (16-25, 23-25, 25-16, 25-11, 13-15) against Lewis. Off the bench, Trent Moser led the Cougars in kills with 14, with a .417 hitting percentage. Sophomore transfer Tyler Herget also came off the bench to record a career-high four aces and career-high 32 assists. Another key player off the bench was senior Jon Stanley who finished with a career-high night of four blocks, five digs and two kills. By the numbers, it was an even match as both teams finished with 47 kills apiece and nine service aces.

## New Faces on the Court

In Saturday's matchup against Lewis, Coach Olmstead entered four new players off the bench after dropping sets one and two, giving BYU a spark. Setter Tyler Herget (32 assists, 4 aces), libero Jackson Fife (5 digs), defensive specialist Jon Stanley (2 kills, 4 blocks) and opposite Trent Moser (14 kills, .417 clip).

## Struggles on the Road

Last season, all of BYU's losses happened outside of Provo, with a 19-7 overall record going 4-7 on the road. Of those seven losses in 2023, six of them were against opponents ranked in the top-10, including UCLA, GCU and Ball State.

## **2023 NCAA Tournament results**

First Round	
<b>Quarterfinals</b> La Results	-
<b>Quarterfinals</b> P Results	
Semfinals #1 UC Results	
Semifinals	
<b>Finals</b>	

## UC Santa Barbara Highlight

Last week, the No. 14 UC Santa Barbara Men's Volleyball (2-3) returned to Rob Gymnasium as they were ready to take on the No. 8 Stanford University Cardinal. Although the Gauchos fought to come out with the win, they fell short yet again as the Cardinal left Santa Barbara with the 3-1 win (22-25, 26-24, 23-25, 21-25).

"We played better tonight and I was happy with our effort," said head coach Rick McLaughling after the loss. "But Stanford played better, too. Their experience won the match as they made the key plays when necessary. We improved, but we just have to keep working hard and getting better."

Geste Bianchi has been the biggest offensive weapon so far for the Gauchos, and that continued tonight. He notched 21 kills while adding on an impressive four aces.

## Coach Olmstead after 3-2 loss against Lewis

"These games were exactly what we wanted and needed out of this road trip," said BYU head coach Shawn Olmstead. "Our team battled all night long. It was a slow start in the first set, but the players who came off the bench gave us a spark and lift. Jackson Fife steadied things out and Trent Moser put a lot of pressure on Lewis. Tyler Herget did a great job moving the ball around and serving very well. Miks was an important part of our efforts as well. After the game, I told the guys how proud I was of them and loved being in that match with them."

## 2024 Schedule

## Overall 3-1 | Home 2-0 | Away 1-1 | MPSF 0-0

## **January**

5 vs. Ball State   7 PM   BYUtv   Provo, UT
6 vs. Ball State   7 PM   BYUtv   Provo, UT
11 at Loyola Chicago   7 PM   Chicago, IL
13 at Lewis   7 PM   Romeoville, IL
19 at UCSB   6 PM   Santa Barbara, CA
20 at UCSB   6 PM   Santa Barbara, CA
22 vs. Princeton   7 PM   BYUtv   Provo, UT
23 vs. Princeton   7 PM   BYUtv   Provo, UT
26vs. UC Irvine   7 PM   BYUtv   Provo, UT
27vs. UC Irvine   7 PM   BYUtv   Provo, UT

## **February**

8 vs. Long Island   7 PM   BYUtv   Provo, UT
10 vs. Long Island   7 PM   BYUtv   Provo, UT
16vs. GCU   7 PM   BYUtv   Provo, UT
17 vs. GCU   7 PM   BYUtv   Provo, UT
23vs. UCLA   7 PM   BYUtv   Provo, UT
24 vs. UCLA   7 PM   BYUtv   Provo, UT

### March

8	. at Stanford   7 PM   Stanford, CA
9	. at Stanford   6 PM   Stanford, CA
22	at Pepperdine   6 PM   Malibu, CA
23	at Pepperdine   5 PM   Malibu, CA
29	. vs. CUI   7 PM   BYUtv   Provo, UT
30	. vs. CUI   7 PM   BYUtv   Provo, UT

## April

5	vs. USC	7 PM	BYUTV	Provo, UT
6	vs. USC	7 PM	BYUTV	Provo, UT
17-20	. MPSF T	ournan	nent   St	anford. CA

## May

Home games

Z-4NCAA IUUIIIdIIIEIILI LUIIU DEGLII.	2-4	NCAA Tournament	Long Beach.	CA
---------------------------------------	-----	-----------------	-------------	----

Wins are in bold All times listed are local to site MPSF and NCAA Tournament games are underlined

110111c gailles
Neutral games
Away games
Total regular season games 24
All-time home record (through 2023) 394-92
All-time away record (through 2023) 230-168

All-time neutral record (through 2023). . . . . . . 35-24

## 2024 Season Preview

BYU men's volleyball achieved a perfect 14-0 home record in the Smith Fieldhouse for the first time since 2014.

Head coach Shawn Olmstead accomplished 150 career wins as the BYU men's volleyball head coach when the Cougars defeated Stanford in four sets on April 14, 2023.

The Cougars bring back outside hitter Miks Ramanis who was an All-American honorable mention by the American Volleyball Coaches Association as part of its 2023 awards. It was the sophomore's first honor from the AVCA. Ramanis was also named to the 2023 All-MPSF First Team. Middle blocker Gavin Julien was named 2023 All-MPSF Honorable Mention and Trent Moser was named to the 2023 MPSF All-Freshman Team. Both Julien and Moser return in 2024.

During the summer, Trent Moser traveled with USA Volleyball to South America and West Asia on the U.S. Men's U21 National Team. The team earned silver in the 2023 Pan American Cup in Cuba and landed in 13th place at the 2023 Men's U21 World Championship in Bahrain. In the championship match against Cuba at the Pan American Cup, Moser tallied 23 kills on a .304 clip.

On the defensive side, junior middle blocker Teon Taylor returns as a 2023 finalist for Off the Block's Blocker of the Year, finishing the 2023 season with a career-high of 14 solo blocks and 135 total blocks. Taylor was also named an AVCA Preseason Second-Team All-American.

BYU finished in fifth for most blocks per set with an average of 2.39 blocks per set, totaling 102 blocks as a team in the 2023 season.

Overall, the Cougars were ranked for 12 consecutive weeks in the 2023 campaign. BYU held a top-10 ranking in the AVCA Coaches Poll for all but four weeks during the regular season. The Cougars entered the 2023 season unranked.

BYU led the MPSF in attendance, with an average of 3,890 fans per home game. BYU led the nation in percentage capacity, with home games averaging 77.79% full attendance in 2023. BYU drew 5,071 fans at its home game against Ohio State in the Smith Fieldhouse, for a top-two attendance record in the last five years.

The team finished with 1,220 kills, 1,157 assists, 117 aces, 786 digs and 259 blocks in 2023.



## **Quick Facts**

Founded         1875           Enrollment         34,737           Nickname         Cougars           Colors         White, navy and royal blue           University President         C. Shane Reese           Athletics Director         Tom Holmoe           Head Coach         Shawn Olmstead           Conference         Mountain Pacific Sports Federation           Home Court         Smith Fieldhouse           Capacity         5,000           Surface         Teraflex           First Year of Men's Volleyball         1990           Overall Record         623-282-1           Last Five Years Record (2018-2022)         80-41           National Championships         3           1999, 2001, 2004         80-41           National Championship Appearances         8           1999, 2001, 2003, 2004, 2013, 2016, 2017, 2021           MPSF Championships         8           1991, 2001, 2003, 2004, 2013, 2014, 2016, 2018, 2021           First Team All-Americans         23           23 players, 34 times           First Team All-Conference         25           25 players, 44 times	Location Provo, Utah
Nickname	Founded
Colors	Enrollment
University President C. Shane Reese Athletics Director	Nickname
Athletics Director         Tom Holmoe           Head Coach         Shawn Olmstead           Conference         Mountain Pacific Sports Federation           Home Court         Smith Fieldhouse           Capacity         5,000           Surface         Teraflex           First Year of Men's Volleyball         1990           Overall Record         623-282-1           Last Five Years Record (2018-2022)         80-41           National Championships         3           1999, 2001, 2004           National Championship Appearances         8           1999, 2001, 2003, 2004, 2013, 2016, 2017, 2021           MPSF Championships         8           1991, 2001, 2004, 2013, 2014, 2016, 2018, 2021           First Team All-Americans         23           23 players, 34 times           First Team All-Conference         25	Colors White, navy and royal blue
Head Coach       Shawn Olmstead         Conference       Mountain Pacific Sports Federation         Home Court       Smith Fieldhouse         Capacity       5,000         Surface       Teraflex         First Year of Men's Volleyball       1990         Overall Record       623-282-1         Last Five Years Record (2018-2022)       80-41         National Championships       3         1999, 2001, 2004         National Championship Appearances       8         1999, 2001, 2003, 2004, 2013, 2016, 2017, 2021         MPSF Championships       8         1991, 2001, 2004, 2013, 2014, 2016, 2018, 2021         First Team All-Americans       23         23 players, 34 times         First Team All-Conference       25	University President C. Shane Reese
Conference       Mountain Pacific Sports Federation         Home Court       Smith Fieldhouse         Capacity       5,000         Surface       Teraflex         First Year of Men's Volleyball       1990         Overall Record       623-282-1         Last Five Years Record (2018-2022)       80-41         National Championships       3         1999, 2001, 2004         National Championship Appearances       8         1999, 2001, 2003, 2004, 2013, 2016, 2017, 2021         MPSF Championships       8         1991, 2001, 2004, 2013, 2014, 2016, 2018, 2021         First Team All-Americans       23         23 players, 34 times         First Team All-Conference       25	Athletics Director Tom Holmoe
Home Court       Smith Fieldhouse         Capacity       5,000         Surface       Teraflex         First Year of Men's Volleyball       1990         Overall Record       623-282-1         Last Five Years Record (2018-2022)       80-41         National Championships       3         1999, 2001, 2004         National Championship Appearances       8         1999, 2001, 2003, 2004, 2013, 2016, 2017, 2021         MPSF Championships       8         1991, 2001, 2004, 2013, 2014, 2016, 2018, 2021         First Team All-Americans       23         23 players, 34 times         First Team All-Conference       25	Head Coach Shawn Olmstead
Capacity       5,000         Surface       Teraflex         First Year of Men's Volleyball       1990         Overall Record       623-282-1         Last Five Years Record (2018-2022)       80-41         National Championships       3         1999, 2001, 2004         National Championship Appearances       8         1999, 2001, 2003, 2004, 2013, 2016, 2017, 2021         MPSF Championships       8         1991, 2001, 2004, 2013, 2014, 2016, 2018, 2021         First Team All-Americans       23         23 players, 34 times         First Team All-Conference       25	Conference Mountain Pacific Sports Federation
Surface       Teraflex         First Year of Men's Volleyball       1990         Overall Record       623-282-1         Last Five Years Record (2018-2022)       80-41         National Championships       3         1999, 2001, 2004         National Championship Appearances       8         1999, 2001, 2003, 2004, 2013, 2016, 2017, 2021         MPSF Championships       8         1991, 2001, 2004, 2013, 2014, 2016, 2018, 2021         First Team All-Americans       23         23 players, 34 times         First Team All-Conference       25	Home Court Smith Fieldhouse
First Year of Men's Volleyball.       1990         Overall Record       623-282-1         Last Five Years Record (2018-2022)       80-41         National Championships.       3         1999, 2001, 2004         National Championship Appearances       8         1999, 2001, 2003, 2004, 2013, 2016, 2017, 2021         MPSF Championships       8         1991, 2001, 2004, 2013, 2014, 2016, 2018, 2021         First Team All-Americans       23         23 players, 34 times         First Team All-Conference       25	
Overall Record       623-282-1         Last Five Years Record (2018-2022)       80-41         National Championships       3         1999, 2001, 2004         National Championship Appearances       8         1999, 2001, 2003, 2004, 2013, 2016, 2017, 2021         MPSF Championships       8         1991, 2001, 2004, 2013, 2014, 2016, 2018, 2021         First Team All-Americans       23         23 players, 34 times         First Team All-Conference       25	
Last Five Years Record (2018-2022)       80-41         National Championships       3         1999, 2001, 2004         National Championship Appearances       8         1999, 2001, 2003, 2004, 2013, 2016, 2017, 2021         MPSF Championships       8         1991, 2001, 2004, 2013, 2014, 2016, 2018, 2021         First Team All-Americans       23         23 players, 34 times         First Team All-Conference       25	
National Championships.       3         1999, 2001, 2004         National Championship Appearances.       8         1999, 2001, 2003, 2004, 2013, 2016, 2017, 2021         MPSF Championships.       8         1991, 2001, 2004, 2013, 2014, 2016, 2018, 2021         First Team All-Americans       23         23 players, 34 times         First Team All-Conference       25	
1999, 2001, 2004	
National Championship Appearances       8         1999, 2001, 2003, 2004, 2013, 2016, 2017, 2021         MPSF Championships       8         1991, 2001, 2004, 2013, 2014, 2016, 2018, 2021         First Team All-Americans       23         23 players, 34 times         First Team All-Conference       25	
1999, 2001, 2003, 2004, 2013, 2016, 2017, 2021         MPSF Championships       8         1991, 2001, 2004, 2013, 2014, 2016, 2018, 2021         First Team All-Americans       23         23 players, 34 times         First Team All-Conference       25	
MPSF Championships       8         1991, 2001, 2004, 2013, 2014, 2016, 2018, 2021         First Team All-Americans       23         23 players, 34 times         First Team All-Conference       25	
1991, 2001, 2004, 2013, 2014, 2016, 2018, 2021 <b>First Team All-Americans</b>	
First Team All-Americans	
23 players, 34 times First Team All-Conference	
First Team All-Conference	
Z5 players, 44 urnes	
NCAA Taurnamant Annarances 10	
NCAA Tournament Apperances	NCAA TOUTHAITIETIL APPEIATICES

## **Athletic Communications**

Sports Information Director	Lauren Thomas Bosco
Email	mvolleyball_sid@byu.edu
Phone	
Twitter	@lauren_amanda13

Associate Athletic Direct	tor of
Communications and M	edia Strategy Jon McBride
Email	jonathanmcbride@byu.edu
Phone	
Twitter	

## **Alphabetical Roster**

## **Numerical Roster**

# LAST, First
15 ADAM, Bernardo
1 BENSON, Luke
11 BRADY, Jared
13 BROWNE, Kupono
6 FIFE, Jackson
19 GANT, Ethan
7 HAINE, Noa
3 HERGET, Tyler
20 JARMAN, Cooper
10 JULIEN, Gavin
14 LITTLE, lan
9 MOSER, Tren
23 RAMANIS, Miks
2 SAURER, Kyle
8 SORENSON, Caleb
24 SPLISBURY, Brigham
4 STANLEY, Jon
22 SUTTON, Jack
21 TAYLOR, Teon
5 WATTS, Tyler

#	Name	Pos.	Class	Hometown
1	Luke Benson	OH	Jr.	Newbury Park, Calif.
2	Kyle Saurer	S	Fr.	Elgin, Illinois
3	Tyler Herget	S	So.	Darien, Connecticut
4	Jon Stanley	L	Sr.	Honolulu, Hawaii
5	Tyler Watts	MB	So.	Gilbert, Arizona
6	Jackson Fife	L	So.	Los Angeles, Calif.
7	Noa Haine	S	Jr.	Honolulu, Hawaii
8	Caleb Sorenson	MB	Fr.	Wheaton, Illinois
9	Trent Moser	OH	So.	Gilbert, Arizona
10	Gavin Julien	MB	Sr.	Whitefish Bay, Wis.
11	Jared Brady	OH	So.	Las Vegas, Nevada
13	Kupono Browne	OPP	Sr.	Honolulu, Hawaii
14	lan Little	OH	So.	Temecula, Calif.
15	Bernardo Adam	L	So.	Santa Catarina, Brazil
19	Ethan Gant	MB	So.	Laguna Hills, Calif
20	Cooper Jarman	S	So.	Las Vegas, Nevada
21	Teon Taylor	MB	Jr.	Las Vegas, Nevada
22	Jack Sutton	OH	So.	San Diego, Calif.
23	Miks Ramanis	OH	Jr.	Walnut Creek, Calif.
24	Brigham Spilsbury	OH	So.	Mesa, Arizona

	Previous School
	Newbury Park High School
	Elgin Academy
	Penn State University
	Kaiser High School
	Benedictine University Mesa
	Palo Verde High School
	Punahou School
	Wheaton North High School
	Gilbert High School
	Whitefish Bay High School
	Palo Verde High Schooll
	Stanford University
	Temecula Valley High School
	Colégio de Aplicação Univali
	Laguna Hills High School
	Palo Verde High School
	Centennial High School
	Rancho Bernardo High School
	Northgate High School
	Mesa High School
6	y Uamatawa

## **Coaching Staff**

Head Coach	Shawn Olmstead
Assistant Coach	Devin Young
Assistant Coach	Otavio Souza
Director of Operations	. Aubrey Rushing

## **Support Staff**

Deputy Athletic Director Brian Santiago
Athletic Trainer Blaine Empey
Strength & Conditioning Turreal Moore
Equipment Chris Anderson
Communications Lauren Thomas Bosco
Marketing Katelyn Williams
Social Media Sophie Candland
Creative ContentBen Thornock
Director of Events R.J. Mattei
Academics Bryan Walker

## **Pronunciations**

NOA HAINE	No-uh Hane
MIKS RAMANIS	Mix raw-men-iss
KUPONO BROWNE	Koo-poe-no Brown
(Jackson) FIFE	Rhymes with "life"
(Trent) MOSER Rh	nymes with "closure"
TEON (Taylor)	Tee-on
(Kyle) SAURER	. Sounds like "sour"
OTAVIO SOUZAOI	h-tah-vee-o Soh-zah
Find audio clips on byucougars.com/sport	ts/mens-vollevhall/roster

## By Position

Libero (3)

2.00.0 (0)
Jackson Fife Fr.
Bernardo Adam So.
Jon Stanley Sr.
Middle Blocker (5)
Caleb Sorenson Fr.
Ethan Gant Fr.
Tyler WattsSo.
Teon Taylor Jr
Gavin Julien Sr.
Opposite Hitter (3)
lan Little
Kupono Browne Sr.
Outside Hitter (5)
Trent Moser So.
Jared Brady So.
Brigham Spilsbury So
Luke BensonJr.
Miks Ramanis Jr.
Jack Sutton So.
3400 3400 11 11 11 11 11 11 11 11 11 11 11 11 1
Setter (4)
Kyle Saurer Fr.
Tyler Herget So.
Tyler rierget

## By Class

Senior (3)

Kupono Browne OPP
Jon Stanley L/DS
Gavin Julien MB
1 1 (0
Junior (4)
Teon Taylor MB
Luke BensonOH
Miks Ramanis OH
Noa Haine
Canhamara (11)
Sophomore (11)
Ethan Gant MB
Tyler Watts MB
Bernardo Adam OH
Jared Brady OH
Trent Moser OH
Brigham Spilsbury OH
Jack SuttonOH
lan Little OPP
Jackson Fife L
Cooper Jarman
Tyler Herget
Frochman (2)
Freshman (2)
Kyle SaurerS
Caleb Sorenson MB

## By Hometown

Arizona (3) Trent Moser. Gilbert Tyler Watts. Gilbert Brigham Spilsbury Mesa
California (5)Jack Sutton.San DiegoLuke Benson.Newbury ParkEthan Gant.Laguna HillsMiks Ramanis.Walnut Creeklan Little.Temecula
Connecticut (1)  Tyler Herget Darien
Hawaii (3) Noa Haine. Honolulu Jon Stanley. Honolulu Kupono Browne Honolulu
Illinois (2)     Kyle Saurer   Elgin     Caleb Sorenson   Wheaton
Nevada (4) Teon Taylor Las Vegas Jared Brady Las Vegas Cooper Jarman Las Vegas Jackson Fife Las Vegas
Wisconsin (1) Gavin Julien Whitefish Bay
International (1) Bernardo Adam Brazil

2024 MPSF Preseason Poll	BYU's Record in 2024 When	Division 1 Winningest Teams
Team (Place)         2023 Record (Overall, MPSF)           UCLA (1)         31-2, 12-0	Overall3-1Conference0-0Nonconference3-1	The Cougars historically rank among the best in the NCAA. Since BYU's men's volleyball program debut in 1990, the Cougars are one of the most winningest
Stanford (2)	Home	teams of all-time.
GCU (3) 22-8, 6-6 USC (5) 10-16, 3-9	Away	All-time by Percentage* 1
Pepperdine (6)	Largest margin won	2.       Penn State       .752         3.       Ohio State       .703         4.       Ball State       .701
2023 MPSF Final Standings	Largest by an opponent 16-25 at Lewis 1/13 (twice)	5 Loyola Chicago
Team (Conference, Overall) MPSF Tourney	Playing top-10 ranked opponents1-0 Playing unranked/non top-10 oppponents2-1	6 Lewis
1. UCLA (12-0, 31-2)	In three sets	Last Five Years by Wins**
2. BYU (8-4, 19-7)	In four sets	1106
4. Stanford (6-6, 15-13) Runner-Up	In five sets	2 Lewis
5. Pepperdine (5-7, 16-14) Quarterfinal	Winning the first set	3 Long Beach State
6. USC (3-9, 10-16)	Winning the first set	4
6. Condordia (2-10, 8-19)Quarterfinal	Winning the second set	6
2024 AVCA Coaches Poll - Jan. 15th	Winning the fourth set 1-1	7
Team 2024 Overall Record	Losing the first set	
1. UCLA	Losing the second set	Last Five Years by Percentage**
2. Long Beach State	Losing the third set	1
3. Hawaii	Losing the lourth set	3Lewis
4. Ohio State	Hitting .250 or better	
5. GCU 5-0	Hitting .249 or worse 0-0	5
6. UC Irvine	Opponent hitting .250 or better 1-0	6 Loyola Chicaho
7. Penn State	Opponent hitting .249 or worse 2-1	7 Penn State
8. Stanford		1Lincoln Memorial667
9. BYU	Outblocking opponent 2-1	
10. Pepperdine	Getting outblocked1-0	10
11. Loyola Chicago	Manuface	All bines by Visbories*
13. USC	Monday 0-0	All-time by Victories* 1
14. Ball State	Tuesday	2Ball State1425
15. UCSB	Thursday	3. Ohio State. 1144
13. 0 (3)	Friday1-0	4 Penn State
For the full top-20 rankings this week, go to avca.	Saturday	5 Long Beach State 908
org/polls.	Saturacy	2019 Deden States 1111 200
2027 vs 2024 Team Information	2027 Toom Statistics	10
2023 vs 2024 Team Information	2023 Team Statistics	11
2023 Record	Blocks per set 2.54 (2nd in MPSF, 5th in NCAA)	12 657
2023 Final AVCA Ranking	Team Blocks in 5-set match	13 Stanford 647
2023 Postseason Finish1-1, MPSF Semifinals	W-L percentage 19-7 (2nd in MPSF, 10th in NCAA)	14 Lewis 624
2023 MPSF Record	Assists per set 11.34 (6th in MPSF, 17th in NCAA)	15 BYU 623
All-Americans Returning/Lost 1/0	Hitting percentage	
Starters Returning/Lost 6/2	Villa per cet 11.06 (6th in MDCF 20th in NCAA)	*minimum of 10 years as a National College institution

Kills per set. . . . . . . 11.96 (6th in MPSF, 20th in NCAA)

Highest attendance . . . . . 5,071 vs Ohio State (3/11)

Starters Returning/Lost . . . . . . . . . 6/2

Newcomers/True Freshmen . . . . . . . . . . 5/1

\*minimum of 10 years as a National College institution
\*\*minimum of 5 years as a National College institution

## 2024 Starting Lineups by Position

Date	Opponent	Setter	Libero	ОН	OPP	ОН	MB	MB
1.5	Ball State	Noa Haine	Bernardo Adam	M. Ramanis	T. Moser	L. Benson	G. Julien	T. Taylor
1.6	Ball State	Noa Haine	Bernardo Adam	M. Ramanis	K. Browne	L. Benson	G. Julien	T. Taylor
1.11	@ Loyola Chicago	Noa Haine	Bernardo Adam	M. Ramanis	K. Browne	L. Benson	G. Julien	T. Taylor
1.13	@ Lewis	Noa Haine	Bernardo Adam	M. Ramanis	K. Browne	L. Benson	G. Julien	T. Taylor
1.19	@ UC Santa Barbara							,
1.20	@ UC Santa Barbara							
1.22	Princeton							
1.23	Princeton							
1.26	UC Irvine							
1.27	UC Irvine							
2.8	LIU							
2.10	LIU							
2.16	GCU							
2.17	GCU							
2.23	UCLA							
2.24	UCLA							
3.8	@ Stanford							
3.9	@ Stanford							
3.22	@ Pepperdine							
3.23	@ Pepperdine							
3.29	CUI							
3.30	CUI							
4.5	@USC							
4.6	@USC							

## 2024 Match-by-Match Statistical Leaders

			<b>.</b> .	111111 0/ //41 10 411 \	W:11			B1 1
Date	Opponent	Assists	Digs	Hitting % (Min. 10 Att.)	Kills	Aces	Attacks	Blocks
1.5	Ball State	Haine (30)	Luke Benson (7)	Luke Benson (.762)	Luke Benson (17)	Kupono Browne (2)	Luke Benson (21)	T. Taylor (3)
1.6	Ball State	Haine (23)	Luke Benson (7)	Miks Ramanis (.727)	Kupono Browne (9)	Luke Benson (4)	K. Browne (18)	G. Julien (4)
1.11	@ Loyola Chicago	Haine (50)	Bernardo Adam (15)	Teon Taylor (.800)	Luke Benson (21)	Luke Benson (4)	Luke Benson (39)	G. Julien (6)
1.13	@ Lewis	Herget (32)	Miks Ramanis (11)	Gavin Julien (.467)	Trent Moser (14)	Tyler Herget (4)	Trent Moser (24)	G. Julien (5)
1.19	@ UC Santa Barbara							
1.20	@ UC Santa Barbara							
1.22	Princeton							
1.23	Princeton							
1.26	UC Irvine							
1.27	UC Irvine							
2.8	LIU							
2.10	LIU							
2.16	GCU							
2.17	GCU							
2.23	UCLA							
2.24	UCLA							
3.8	@ Stanford							
3.9	@ Stanford							
3.22	@ Pepperdine							
3.23	@ Pepperdine							
3.29	CUI							
3.30	CUI							
4.5	@ USC							
4.6	@ USC							
7.0	@ 03C							

## 2024 Individual Season Highs - Impact Players

#1 Luke Benson	
	21 (at Layela Chicago 1/11)
Kills Hitting % (min. 10 kills)	
AcesAces	, , ,
Digs	,
Total Blocks	4 (dt L0y0ld CHICdg0 I/11)
#3 Tyler Herget	
Assists	32 (at Lewis 1/13)
Aces	
Digs	
Total Blocks	
#4 Jon Stanley	
Aces	1 (at Lewis 1/13)
Kills	2 (twice)
Total Blocks	4 (at Lewis 1/13)
#7 Noa Haine	
Assists	50 (at Loyola Chicago 1/11)
Aces	1 (vs Ball State 1/5)
Digs	14 (at Loyola Chicago 1/11)
Total Blocks	2 (at Loyola Chicago 1/11)
NAT IM	
#9 Trent Moser	14 (at Lauria 1/17)
Kills	
Hitting % (min. 10 kills)	
Aces	
Digs	, , ,
Total Blocks	3 (at Loyola Chicago 1/11)
#10 Gavin Julien	
Total Blocks	5 (two times)
Solo Blocks	, ,
Block Assists	` '
Kills	
IIII3	0 (at Lewis I/ 13)

Hitting % (min. 10 kills) Digs	•
#13 Kupono Browne	
Kills	0.152 (at Loyola Chicago 1/11) 2 (two times) 6 (at Loyola Chicago 1/11)
Total blocks	3 (at Loyola Chicago I/ II)
#15 Bernardo Adam	
DigsAssists	, , ,
#19 Ethan Gant	
Kills	1 (vs Ball State 1/6) 0
#21 Teon Taylor	
Total Blocks	
#23 Miks Ramanis	
Kills	







## **Coaching History**

2016-present	Head Coach, BYU
2011-14	Head Coach (WVB), BYU
2008-10	Assistant Coach (WVB), BYU
2006-07	Assistant Coach, Utah State
2005	Assistant Coach, Cal Poly
2004	Volunteer Coach, Utah Valley

## **College**

2000-04..... Brigham Young University

## **Collegiate Career Highlights**

Helped BYU win National Championships in 2001 and 2004, along with a national runner-up finish in 2003. During his senior season in 2004, Olmstead recorded the third-most digs in a single season in school history with 230. Overall, he recorded 320 digs in his career.

## **High School Highlights**

Played volleyball at Carpinteria High School. He was named the high school league's MVP during his senior season. Set a school record with 47 kills in a match.

## Year-by-Year

Year	Record	Pct.	MPSF	Pct.
2016	27-4	.871	19-3	.864
2017	26-5	.839	18-2	.889
2018	22-7	.759	10-2	.833
2019	13-12	.520	6-6	.500
2020	17-1	.944	6-0	1.00
2021	20-4	.833	19-3	.864
2022	8-17	.320	3-9	.250
2023	19-7	.731	8-4	.667
TOTALS	152-57	.727	89-29	.754

## **Conference Championships**

MPSF Champs...... Three (2016, 2018, 2021)

## SHAWN OLMSTEAD

Shawn Olmstead has been the head coach of the BYU Men's Volleyball program since 2015, with the 2016 season being his first. Olmstead has advanced BYU to the national championship match of the NCAA Tournament three times so far in his coaching career: 2016, 2017 and 2021. He also helped BYU to three-straight NCAA Final Four appearances for the first time in program history from 2016-2018. Olmstead led BYU to three MPSF regular-season titles in his first three season as head coach from 2016-2018 as well. Along with this, he guided BYU to three MPSF Tournament championships in 2016, 2018 and 2021. He is a four-time MPSF Coach of the Year (2016, 2018, 2020, 2021). Nine athletes that he has coached are All-Americans, with a total of 19 AVCA All-America honors. At the end of the 2020 season, his winning percentage of .784 (105-29) is the highest of any active men's volleyball coach in the NCAA Division I-II. Olmstead coached BYU to a winning record for six years in-a-row (2016-2021) at the helm of the program. For the first time since 1996 in BYU Men's Volleyball history, the Cougars finished with a losing record last season in 2022. When asked about the 2022 season, Olmstead said, "I was proud of our team and the way they stayed the course throughout the entire season. It was a difficult season no doubt as it relates to overall wins and losses. Despite this, the team never hung their heads and never shied away from the task at hand. I'm proud of them for that. The amount of gratitude we have as a coaching staff for them and their heart, can't be put into words." Two seasons prior, Olmstead and the Cougars got their magical 2020 season devistatingly cut short due to the COVID-19 pandemic. During that time, Olmstead guided BYU to a 17-1 (6-0 MPSF) record and No. 1 national ranking. He also coached the AVCA National Player in 2020 as well, Gabi Garcia Fernandez. Throughout Olmstead's career, he's coached six AVCA First Team All-Americans, namely Gabi Garcia Fernandez (2021, 20), Davide Gardini (2020, 21, 22), Wil Stanley (2020), Brenden Sander (2018, 16), Ben Patch (2016) and Jake Langlois (2017). In his first year with the men's volleyball team, Olmstead coached the squad to the national championship match of the 2016 NCAA Tournament. He led his team to an outright MPSF regular-season and tournament title while being named the 2016 MPSF Coach of the Year. The Cougars finished with a 27-4 (19-3) record in 2016.

## BYU Women's Volleyball Era

Olmstead saw his most successful season as head coach of the BYU women's volleyball team in 2014. He coached BYU to the national championship match of the NCAA tournament for its first time in program history. The Cougars became the first unseeded team in tournament history to make it to the final match. To get there, BYU upset No. 11 Arizona, No. 6 Florida State, No. 14 Nebraska and No. 2 Texas. The Cougars also won an outright West Coast Conference title after Olmstead led his squad to a 16-2 league record. Olmstead coached three All-Americans in 2014, including Jennifer Hamson, Alexa Gray and Amy Boswell. In 2012, Olmstead led the Cougars to their first conference title since 2005 and best season record (28-4) since 1998. Olmstead and the Cougars hosted the first two rounds of the 2012 NCAA tournament before losing in the round of 16 to No. 5 seeded Oregon, who went on to play in the natty against Texas. In 2011, Olmstead's first year as head coach and BYU's first year in the WCC, he led the team to a 21-9 record, its first season with 20 or more wins since 2007.





## **Director of Operations Aubrey Rushing**

Oversees daily operations and administration for the BYU Men's Volleyball Program including:

- Event management liaison
- Apparel and equipment liaison
- Travel
- Statistician
- Video and compliance coordination
- Alumni relations
- Community support
- Incoming Freshmen matriculation
- Social media and academic liaison

Education: Bachelor of Science (Southern Utah University)

Hometown: Greenville, North Carolina

Personal: Daughter of BYU Men's Volleyball Alumnus, Chris Rushing and BYU Swim Alumnus, Jeannine Rushing



## **Assistant Coach Devin Young**


Former Cougar Devin Young joined the BYU men's volleyball team as an assistant coach ahead of the 2019 season. Young played middle blocker for the Cougars from 2008, 2011-14.

As a player, Young helped the Cougars win the 2013 and 2014 Mountain Pacific Sports Federation regular-season and tournament titles. BYU played in the NCAA tournament both years and advanced to the national championship match in 2013.

Young was named to the All-MPSF Second Team as a senior and made the MPSF All-Tournament Team in both 2013 and 2014. During his career, he averaged 1.38 kills per set as well as 1.09 blocks per set.

After graduating from BYU with a degree in business management, Young moved to Wisconsin where he stayed close to volleyball by coaching high school and club teams. In 2017, he returned to Utah to work for VolleyMetrics, a volleyball analytics company, where he worked with Division I volleyball coaches from across the country.

Young served a mission in Long Beach, California, after redshirting during the 2008 season. He hails from McMurray, Pennsylvania, and is married to Marie. The couple have three children.



## **Assistant Coach Otavio Souza**

Souza came to BYU with three years of experience as the assistant coach for Cal's women's volleyball team, as well as two-year stints at both Saint Mary's College and Missouri Western State. Before that, he also coached at Georgetown. In Souza's first year at SMC in 2018, the Gaels finished the regular season 19-9, their best winning percentage since going 20-8 in 2010. The Gaels also went 2-0 against Pac-12 programs that season and punched their first ticket to the NCAA Tournament since 2012.

Souza wore a BYU jersey from 2009-2011, starting in 22 matches during his senior year, while collecting 119 kills, 94 blocks, 35 digs, 16 assists and seven service aces, with a .431 hitting percentage.

"Playing volleyball in the Smith Fieldhouse in front of thousands of fans at BYU is where I created great memories as a student-athlete," Souza said. "Our program has been competitive for many years. Coming back now as a coach is something really special for me to be a part of."

A Florianópolis, Brazil native, Souza went on to play professionally for Itajai Pro-Volei and Florianopolis Voleibol in Brazil, along with the Florida Wave.

Souza debuted as an assitant coach on January 6th, 2023 for Brigham Young University.



## Individual Single Match Records - RSE\*

KILLS	(most to 1	Oth most)
No.	Name Opponent	Date
35	Ben Patch at UC Irvine	3/1/13
33	Mike Wall vs. Stanford	4/20/02
32	Ben Patch vs. UCSB	4/21/16
32	Yosleyder Cala at UC Irvine	3/10/06
31	Gabi G. Fernandez at Concordia	3/28/19
31	Mike Wall at UCLA	2/23/02
30	Jonathan Alleman at Stanford	1/17/03
30	Mike Wall vs. Pacific	1/19/02
30	Mike Wall vs. Lewis	1/27/01
30	Davide Gardini vs. UCLA	4/16/22
29	Taylor Sander at USC	3/4/11
29	Mike Wall at Pepperdine	3/3/01
29	Davide Gardini vs GCU	2/26/22

KILLS IN	THREE SETS (most to 6	th most)
No.	Name Opponent	Date
24	Ivan Perez vs. Stanford	2/23/08
23	Victor Batista at UC Santa Barbara	1/21/05
22	Ben Patch at Hawaii	3/2/16
22	Ivan Perez vs. Long Beach State	3/10/06
21	Joe Hillman at CSUN	1/16/04
20	Taylor Sander (twice)	
20	Yosleyder Cala vs. Pepperdine	2/4/06
20	Fernando Pessoa vs. Stanford	2/21/04
20	Mike Wall (twice)	
20	Joaquin Acosta vs. UCSB	3/29/02

KILLS IN F	OUR SETS (most to	8th most)
No.	Name Opponent	Date
30	Mike Wall vs. Pacific	1/19/02
27	Taylor Sander vs. Stanford (N)	4/26/12
27	Andrew Stewart vs. USC	3/19/10
26	Robb Stowell	
26	Ivan Perez at Long Beach State	3/21/08
26	Yosleyder Cala vs. Hawaii	2/21/08
26	Joe Hillman vs. Pepperdine	3/13/04
25	Gabi Garcia Fernandez vs. USC	2/16/19
25	Davide Gardini at UCSB	2/19/22
<u>25</u>	Ben Patch at Loyola Chicago	1/7/17

	ATTEMPTS (most to	-
No.	Name Opponent	<u>Date</u>
72	Gabi G. Fernandez at Concordia	3/28/19
64	Ben Patch at UC Irvine	3/1/13
58	Taylor Sander (two times)	
58	Ivan Perez at UC Irvine	2/15/08
57	Mike Wall at UCLA	2/23/02
56	Taylor Sander vs. Stanford (N)	5/1/14
56	Davide Gardini at Stanford	4/9/22
55	Taylor Sander (two times)	
54	Taylor Sander vs. Stanford	2/23/13

<u>54</u>	Yosleyder Cala at UC Irvine	3/10/06
54	Mike Wall (two times)	
TOTAL AT	TEMPTS IN THREE SETS (most to (	6th most)
No.	Name Opponent	Date
42	Victor Batista vs. Lewis (N)	1/5/05
41	Ivan Perez vs. Long Beach State	3/25/05
40	Yosleyder Cala vs. Pepperdine	2/4/06
39	Taylor Sander vs. UC Irvine (N)	5/4/13
38	Ivan Perez vs. Stanford	2/23/08
37	Jake Langlois at Pepperdine	3/11/17
37	Matt Underwood vs. Long Beach	2/20/15
37	Taylor Sander vs. Stanford	4/26/14
37	Robb Stowell at Pepperdine	4/9/11
37	Mike Wall (two times)	

TOTAL ATTEMPTS IN FOUR SETS (most to 9th most)				
No.	Name Opponent	<u>Date</u>		
<u>55</u>	Taylor Sander (two times)			
54	Mike Wall vs. Pacific	1/19/02		
<u>51</u>	Ben Patch at Loyola Chicago	1/7/17		
49	Gabi Garcia Fernandez vs. USC	2/16/19		
48	Ivan Perez at Long Beach State	1/11/14		
48	Andrew Stuart vs. USC	3/19/10		
47	Gabi G. Fernandez vs. UC Irvine	3/19/19		
47	Taylor Sander vs. Long Beach	1/11/14		
46	Gabi Garcia Fernandez (twice)			
46	Robb Stowell vs. Penn State (N)	3/12/10		
46	Joe Hillman vs. Pepperdine	3/13/04		

HITTING PERCENTAGE: MINIMUM OF 10 KILLS (1st-10th)							
Percentage	Name	<u>Date</u>					
<u>.923 (12-0-13)</u>	Michael Burke	4/15/04					
<u>.909 (10-0-11)</u>	Aaron Ferre	2/26/04					
.905 (19-0-21)	Yosleyder Cala	3/3/07					
.857 (12-0-14)	Felipe de Brito Ferreira	3/9/19					
.857 (12-0-14)	Yosleyder Cala	3/3/06					
<u>.857 (12-0-14)</u>	Jonathan Alleman	3/27/04					
.846 (11-0-13)	Russell Holmes	3/13/08					
.846 (11-0-13)	Chris Gorny	3/24/07					
<u>.846 (11-0-13)</u>	Russ Lavaja	1/12/03					
.842 (16-0-19)	Trent Sorensen	3/24/07					

HITTING PERCENTAGE:	: MINIMUM OF 13 KILLS (1	st-10th)
Percentage	Name	Date
.905 (19-0-21)	Yosleyder Cala	3/3/07
.857 (18-0-21)	Jonathan Alleman	3/27/04
.842 (16-0-19)	Trent Sorensen	3/24/07
.833 (15-0-18	Gabi Garcia Fernandez	3/12/21
.800 (13-1-15)	Russell Holmes	3/4/06
.789 (15-0-19)	Yosleyder Cala	1/12/07
.783 (18-0-23)	Victor Batista	3/12/04.
<u>765 (13-0-17)</u>	Taylor Evans	2/16/06

765 (14-1-18)	Joaquin Acosta	3/8/02
.765 (17-1-21)	Taylor Sander	3/30/13
<u>.750 (13-1-16)</u>	Davide Gardini	1/10/20

HITTING PERCENTAG	E: MINIMUM OF 15 KILLS (1	st-10th)
Percentage	Name	Date
<u>.905 (19-0-21)</u>	Yosleyder Cala	3/3/07
<u>.857 (18-0-21)</u>	Jonathan Alleman	3/27/04
.842 (16-0-19)	Trent Sorensen	3/24/07
<u>.833 (15-0-18)</u>	Gabi Garcia Fernandez	2/12/21
<u>.789 (15-0-19)</u>	Yosleyder Cala	1/12/07
<u>.783 (18-0-23)</u>	Victor Batista	3/12/04
<u>.765 (17-1-21)</u>	Taylor Sander	3/30/13
<u>.750 (16-1-20)</u>	Taylor Sander (two time	es)
<u>.750 (18-0-24)</u>	Luka Slabe	3/9/02
<u>.737 (15-1-19)</u>	Futi Tavana	3/31/11

SERVI	CE ACES		
Rk.	No.	Name	Date
<u>1</u>	9	Taylor Sander	1/18/14
2.	8	Gabi Garcia Fernandez	1/17/20
	8	Kevin Sagers	2/11/11
4.	7	Gabi Garcia Fernandez	1/4/20
	7	Taylor Evans	3/4/05
6.	6	Taylor Sander	4/6/12
	6	Yosleyder Cala	4/15/06
8.	5	Gabi G. Fernandez (3x)	
	5	Davide Gardini (2x)	
	5	Storm Fa'agata-Tufuga	2/21/18
	5	Kupono Browne	3/25/22

Rk.	No.	Name	Date
1.	84	Carlos Moreno	4/20/02
2.	79	Carlos Moreno	4/26/03
3.	78	Jeremiah Larsen	1/12/02
4.	77	Carlos Moreno	3/13/04
5.	76	Carlos Moreno	4/19/03
6.	75	Hector Lebron	4/14/01
7.	74	Carlos Moreno	2/23/02
8.	73	Yamil Perez	3/21/09
	73	Carlos Moreno	1/30/04
10.	72	Reed Chilton	2/19/10
	72	Yamil Perez	2/3/07

Rk.	No.	Name	Date
1.	15	Futi Tavana	4/21/12
	15	Futi Tavana	3/27/10
<u>3.</u>	14	Futi Tavana	3/16/12
4.	13	Felipe de Brito Ferreira	3/16/19
	13	Michael Hatch	4/24/14
	13	Otavio Souza	1/7/11

BLOCK S	OLOS			2.	506	Taylor Sander	2014	TOTAL BL	OCKS		
Rk.	No.	Name	Date	3.	492	Fernando Pessoa	2004	Rank	No.	Name	Year
1.	4	Jeff Robinson	4/20/02	4.	463	Andrew Stewart	2010	1.	172	Russell Holmes	2008
	4	Russ Lavaja	4/26/03	5.	461	Taylor Sander	2013	2.	169	Futi Tavana	2009
	4	Russell Holmes	1/12/02					3.	168	Russ Lavaja	2012
	4	Russell Holmes	3/13/04	KILLS PER	R SET			4.	165	Russ Lavaja	2010
5.	3	Miki Jauhiainen	2/27/21	Rank	No.	Name	Year	5.	162	Scott Bunker	2001
	3	Felipe de Brito Ferreira		1.	4.90	Mike Wall	2002				
	3	Joseph Grosh	4/14/01	2.	4.89	Taylor Sander	2012	SOLO BLO	CKS		
	3	Robb Stowell	2/23/02	3.	4.60	Taylor Sander	2014	Rank	No.	Name	Year
	3	Futi Tavana	3/21/09	4.	4.41	Mike Wall	2001	1.	28	Russell Holmes	2007
	3	Russ Lavaja	1/30/04	5.	4.32	Ben Patch	2016	2.	20	Michael Burke	2005
	3	Teon Taylor	3/4/23	<u> </u>		50		<del></del>	20	Scott Bunker	2001
		reon rayion	37 17 23	TOTAL AT	TEMPTS			4.	19	Rob Neilson	2005
BLOCK A	272122/			Rank	No.	Name	Year	5.	17	Russ Lavaja	2010
Rk.	No.	Name	Date	1	1,021	Taylor Sander	2014	<u>J.</u>		Nuss Luvuju	
1	14	Futi Tavana	3/27/10	2.	1,020	Mike Wall	2002	BLOCK AS	27212		
7	13	Michael Hatch	4/24/14	3.	976	Andrew Stewart	2010	Rank	No.	Name	Year
<u>L.</u>	13	Futi Tavana (3x)	4/ 24/ 14	<u>3.</u> 4.	947	Taylor Sander	2013	1	157	Russ Lavaja	2012
-	13	Otavio Souza	1/7/11	<del>4.</del> 5.	901	Ivan Perez	2008	<u>l.</u>	157	Russell Holmes	2008
	13	Andrew Stewart	4/16/10	<u>J.</u>	301	IVali Felez	2000	3.	153	Futi Tavana	2000
	13			HITTING I	DEDCEMENTAC	F (MIN. DEA ATTEMPTS)		<u>).</u>	148	Russ Lavaia	
		Scott Bunker	4/14/01			E (MIN. 250 ATTEMPTS)	Voor	<u>4.</u>			2010
7	13	Teon Taylor	1/27/23	Rank 1	Name Name	Percentage 524 (167, 22, 260)	<u>Year</u>	<u>5.</u>	144	Michael Hatch	2016
<u>/.</u>	12	Felipe de Brito Ferreira		<u>l.</u>	Matt Olse		2001		144	Futi Tavana	2011
8.	11	Michael Hatch	4/1/16	<u>2.</u>	Price Jarr		2016	ACCICTO			
	11	Russ Lavaj	2/24/12	3.	Michael E		2004	ASSISTS	N	N	V
Didd				<u>4.</u>	Price Jarr		2017	Rank	No.	Name	<u>Year</u>
DIGS				<u>5.</u>	Michael E	Burke .460 (270-52-474)	2005	<u>l.</u>	1,689	Carlos Moreno	2004
Rk.	<u>No.</u>	Name	<u>Date</u>			- 4444		<u>Z.</u>	1,567	Carlos Moreno	2002
<u>l.</u>	21	Joel Silva	4/3/08			E (MIN. 500 ATTEMPTS)	.,	<u>3.</u>	1,467	Rob Neilson	2005
<u>2.</u>	20	Robb Stowell	2/19/10	Rk. Name		Percentage	<u>Year</u>	4.	1,372	Carlos Moreno	2002
3.	19	Joel Silva	3/19/10	1. Michael		.458 (302-57-535)	2003	<u>5.</u>	1,252	Yamil Perez	2007
4.	18	Jaylen Reyes	3/7/15	2. Russell		.450 (301-65-520)	2008				
5.	17	Jaylen Reyes	4/25/15	3. Brende		.395 (335-82-641)	2016	DIGS			
	17	Andrew Stewart	2/4/10	3. Taylor S		.395 (435-114-812)	2012	Rank	No.	Name	<u>Year</u>
	17	Joel Silva	1/23/10	5. Futi Tav	/ana	.386 (255-60-505)	2009	1.	249	Joel Silva	2009
8.	16	Tim Dobbert	3/24/17						249	Joel Silva	2008
	16	Jaylen Reyes (2x)		HITTING F	PERCENTAG	E (MIN. 750 ATTEMPTS)		<u>3.</u>	236	Ivan Perez	2008
				<u>Rk.Name</u>		Percentage	Year	4.	230	Shawn Olmstead	2004
Individ	lual Singl	le Season Records - RSI	*	1. Taylor S	Sander	.395 (435-114-812)	2012	<u>5.</u>	224	Jaylen Reyes	2015
				2. Ben Pa	tch	.379 (402-113-763)	2016	6.	223	Joel Silva	2010
SETS PLA	AYED			3. Joaquii	n Acosta	.370 (427-128-808)	2002	<u>7.                                    </u>	223	Andrew Stewart	2010
Rank	No.	Name	Year	4. Jonath	an Alleman	.365 (440-145-808)	2003	8.	208	Joel Silva	2007
1.	125	Shawn Olmstead	2004	5. Fernan	do Pessoa	.360 (492-176-878)	2004	9.	206	Brian Rowley	2005
	125	Jonathan Alleman	2004					<u>10.</u>	199	Jaylen Reyes	2014
3.	122	Fernando Pessoa	2004	SERVICE A	ACES						
4.	121	Carlos Moreno	2004	Rank	No.	Name	Year	*Beginnir	ng in 2001	l, the NCAA men's volle	yball rules
5.	118	Andrew Stewart	2010	1.	56	Gabi Garcia Fernandez	2020	_	_	d the international scorin	-
<del></del>	118	Joe Hillman	2004	2.	55	Taylor Sander	2014		-	ball matches. Using the	_
	118	Josue Rivera	2012	<u>2.</u> 3.	52	Jake Langlois	2017		-	rst team to 25 points is	-
	118	Russ Lavaja	2012	<u>3.</u> 4.	51	Gabi Garcia Fernandez	2018	_		. The first team to win th	
KILLS	110	เกนวว	LUIL		51	Rafael Paal	2003			ch winner. (RSE= rally sco	
Rank	No.	Name	Year	6.	44	Taylor Sander	2012	COLISIOCIC	o are mul	.c Himien (NOL Tully SC	, mig ciu)
1	534	Mike Wall	2002	7	42	Taylor Sander	2013				
<u>1</u>	J)4	LIIVE AAGII	2002	1.	74	TUYTOL JUHUCI	2013				

Team Si	ngle Mat	ch Records - RSE*		DIGS				TOTAL BLOCKS
				Rank	No.	Name	Year	Rank Amount (Year)
KILLS				<u>1.</u>	69	at Hawai'i	3/16/12	1
Rank.#	Name		<u>Year</u>	<u>2.</u>	68	at Hawai'i	4/3/08	2
<u>1. 91</u>	vs. Stanf	ord	4/20/02	<u>3.</u>	66	at UC Irvine	2/15/08	3
2. 89	at UCLA		2/23/02	<u>4.</u>	65	at USC	4/25/15	4
3. 87	vs. Stanf		1/12/02	<u>5.</u>	64	at UC Irvine	1/7/10	5 371 (2004)
4. 87	at Peppe		4/26/03	-			CE*	ACEC
5. 84	vs. UCSB		3/28/08	leam S	single Se	ason Records - R	2F.	ACES  Dank  Amount (Voor)
84	vs. Hawa		2/23/07	WILL 6				Rank Amount (Year) 1
84	vs. Pepp		2004	KILLS			A + (V)	` '
84	at Pacific		2001				, ,	2
TOTAL AT	TEMPTC							4
Rank	No.	Name	Year					5
<u>Kalik</u> 1	191	at Pepperdine	4/26/08				, , ,	J143 (2014)
<u>1.</u> 2.	186	at UC Irvine	2/15/08					ASSISTS
<del>2.</del> 3.	185	at Long Beach State	1/30/04	J			1,704 (2009)	Rank Amount (Year)
<u>5.</u> 4.	179	vs. UCSB	3/28/08	TOTAL	ATTEMPTS			1
4.	179	at UCLA	2/23/02				Amount (Voar)	2
	17.5	ut octa	<u> </u>				, ,	3
HITTING I	PERCENTAG	F					, , ,	4
Rank	Pct.	Name	Year					5
1	.655	at USC	1/31/01				. , ,	311111111111111111111111111111111111111
7	.603	at Hawai'i	3/5/20					DIGS
<u>2.</u> 3.	.573	at UCSD	2/16/06	3			. 3,013 (2003)	Rank Amount (Year)
4.	.571	at USC	3/3/07	HITTING	G PERCENT	TAGE		1,239 (2010)
	.556	vs. USC	4/8/16			Per	centage (Year)	2
			., 0, .0					31,085 (2009)
SERVICE A	ACES						, ,	4
Rank	No.	Name	Year				, ,	5
1.	16	vs. Penn State	5/1/03				, ,	
2.	15	at UCSD	1/18/14					WINS
2.	15	at Pepperdine	3/25/22	6			. 0.343 (2007)	Rank Amount (Year)
4.	13	at CSUN	4/1/05	7			. 0.340 (2003)	1
	13	at UCSB	4/6/17				. 0.340 (2002)	2
								3
TEAM BLO	OCKS			*2020 \$	Season ca	nceled due to the	COVID-19 Pan-	4
Rank	No.	Name	<u>Year</u>	demic	(only 18 m	natches played)		5
1.	24.5	vs. UCSB	3/27/10					
2.	24	vs. CSUN	1/13/06	SOLO B	LOCKS			CONSECUTIVE WINS
3.	23.5	at Long Beach State	4/1/10					Rank Amount (Year)
<u>4.</u>	22.5	vs. UCLA	4/25/13					1
	22.5	at UCSD	2/11/12					2
								3
ASSISTS							, ,	4
Rank	No.	Name	<u>Year</u>	5			58 (2003)	
<u>l.</u>	91	vs. Stanford	4/20/02	B. A				Mark 7.0 Wina 40 (2017)
<u>Z.</u>	85	at UCLA	2/23/02		ASSISTS			Most 3-0 Wins
3.	83	at Pepperdine	4/26/03					Most 3-1 Wins
<u>4.</u>	82	vs. Hawai'i	2/23/07					Most 3-2 Wins 8 (2012)
	82	vs. Pepperdine	3/13/04				, ,	*Since 2001 the NCAA man's valley hall committee and
	82	vs. Stanford	1/12/02					*Since 2001, the NCAA men's volleyball committee ad-
								opted the international scoring method for all men's volleyball matches using the rally scoring method.
				Э			048 (ZUI3)	voneyban matches using the rany storing method.

## BYU Career Records - Rally Scoring Era\*

KILLS	(r	nost to 9th most)	<u>110</u>	Davide Gardini	2019-2022	1.60	Hector Lebron
No.	Name	Years Played	<u>95</u>	Jake Langlois	2014-17	1.55	Futi Tavana
1,743	Taylor Sander	2011-14	91	Ivan Perez	2005-08	<u>1.49</u>	Matt Olsen
1,557	Robb Stowell	2007-12	90	Rafael Paal	2002-08	1.38	Michael Hatch
1,494	Ivan Perez	2005-08	80	Victor Batista	2004-06	1.37	Russ Lavaja
1,433	Mike Wall	1999-02	<u>77</u>	Davide Gardini	2019- Pres.	1.32	Michael Burke
1,326	Gabi Garcia Fernandez	2018- 2021	<u>73</u>	Carlos Moreno	2002-04		
1,185	Davide Gardini	2019-2022				ASSISTS	(r
1,119	Brenden Sander	2015-18	BLOCK	ASSISTS	(most to 10th most)	No.	Name
1,088	Joaquin Acosta	2000-02	No.	Name	Years Played	4,628	Carlos Moreno
1,042	Ben Patch	2013, 16-17	565	Futi Tavana	2006, 09-12	<u>4,284</u>	Hector Lebron
			538	Russ Lavaja	2009-13	3,282	Leo Durkin
KILLS PE	R GAME(1	most to 7th most)	482	Michael Hatch	2013-16	<u>3,161</u>	Yamil Perez
No.	Name	Years Played	477	Russell Holmes	2005-08	3,061	Carlos Moreno
4.86	Mike Wall	1999-02	357	Scott Bunker	1998-01	<u>2,790</u>	Rob Neilson
4.26	Taylor Sander	2011-14	349	Price Jarman	2014-18	<u>2,198</u>	Joe Kauliakamoa
3.99	Ben Patch	2013, 16-17	<u>346</u>	Michael Burke	2003-05	<u>2,060</u>	Wil Stanley
3.89	Joaquin Acosta	2000-01	339	Miki Jauhiainen	2017- 2021	2,031	Reed Chilton
3.82	Ivan Perez	2005-08	317	Hector Lebron	1997-01	<u>1,921</u>	Brian Congelliere
3.70	Robb Stowell	2007-12	309	Taylor Sander	2011-14		
3.35	Russell Holmes	2005-08				DIGS	(r
			<b>BLOCK</b>	SOLOS	(most to 10th most)	No.	Name
TOTAL A	TTEMPTS(r	nost to 9th most)	No.	Name	Years Played	925	Joel Silva
No.	Name	Years Played	61	Russell Holmes	2005-08	762	Jaylen Reyes
3,464	Taylor Sander	2011-14	60	Futi Tavana	2006-12	672	Ivan Perez
3,409	Robb Stowell	2007-12	46	Russ Lavaja	2009-13	629	Fernando Pessoa
2,888	Ivan Perez	2005-08	42	Michael Burke	2003-05	616	Robb Stowell
2,802	Mike Wall	1999-02	31	Scott Bunker	1998-01	590	Mitchel Worthington
2,795	Gabi Garcia Fernandez	2018- 2021	31	Victor Batista	2004-06	<u>586</u>	Taylor Sander
2,396	Davide Gardini	2019-2022		Mac Wilson	1998-01	<u>498</u>	Davide Gardini
2,374	Brenden Sander	2015-18	28	Rob Neilson	2003-06	490	Gabi Garcia Fernandez
2,162	Joaquin Acosta	2000-02	25	Carlos Moreno	2002-04	466	Erik Sikes
2,052	Ben Patch	2013, 16-17	22	Chris Gorny	2000-04	449	Jonathan Alleman
			22	Miki Jauhiainen	2017- 2021		
HITTING	PERCENTAGE (n	nost to 11th most)				SETS PLA	AYED(1
%	Name	Years Played	TOTAL I	BLOCKS	(most to 10th most)	No.	Name
.494	Russell Holmes	2005-08	No.	Name	Years Played	431	Jaylen Reyes
.470	Mike Burke	2003-05	625	Futi Tavana	2006-12	426	Russ Lavaja
.463	Price Jarman	2014-18	584	Russ Lavaja	2009-13	414	Russell Holmes
.409	Michael Hatch	2013-16	538	Russell Holmes	2005-08	412	Robb Stowell
.401	Futi Tavana	2006, 09-12	500	Michael Hatch	2013-16	409	Taylor Sander
.378	Victor Batista	2004-06	388	Michael Burke	2003-05	404	Futi Tavana
.350	Taylor Sander	2011-14		Scott Bunker	<u> 1998-01</u>	<u>391</u>	Ivan Perez
.348	Jonathan Alleman	2001-04	369	Price Jarman	2014-18	379	Mitchel Worthington
.345	Ben Patch	2013, 16-17	339	Victor Batista	2004-06	376	Fernando Pessoa
.340	Davide Gardini	2019-2022	338	Hector Lebron	1997-01	362	Michael Hatch
.339	Mike Wall	1999-02	316	Taylor Sander	2011-14	345	Gabi Garcia Fernandez
-			312	Matt Olsen	1995, 00-01		
SERVICE	ACES (m	ost to 10th most)				*Beginn	ing in 2001, the NCAA mer
No.	Name	Years Played	BLOCKS	S PER GAME	(most to 8th most)	_	tee adopted the internation
182	Taylor Sander	2011-14	No.	Name	Years Played		ne rally-scoring method, th
101	Cabi Carria Formandoz	2010 2021	1 76	Coatt Dunkar	1000 01	_	concidered the winner of a

1.76

<u>1.75</u>

Scott Bunker

Mac Wilson

2018-2021

2015-18

181

161

Gabi Garcia Fernandez

Brenden Sander

\*Beginning in 2001, the NCAA men's volleyball rules committee adopted the international scoring method. Using the rally-scoring method, the first team to 25 points is considered the winner of a set. The first team to win 3 sets is considered the match winner.

1997-01 2006-12 1995, 00-01 2013-16 2009-13 2003-05

.... (most to 10th most)

.... (most to 10th most)

Years Played 2002-04 1997-01 2014-18 2006-10 2002-04 2003-06 2008-12

> 2017-2021 2007-2010 2005-08

Years Played 2007-10 2012-15 2005-08 2001-04

2007-12 2017, 2020-2023

> 2011-14 2019-2022

> 2018- 2021 2015-18 2001-04

Years Played 2012-15 2009-13 2005-08 2007-12 2011-14 2006-12 2005-08 2017, 2020-2023

> 2001-04 2013-16

2018-2021

.... (most to 11th most)

1998-01

1998-01

## **BYU Program Records**

Most Consecutive Winning Seasons	Road Record (through 2023 season)       237-176         MPSF Record (1993-2023)       438-160
Most Consecutive 20-Win Seasons	NCAA Tournament Record. 11-7
2001-2005. 2010-2014	Neutral Record (through 2023 season)
SEASON RECORDS	Monday Record (though 2023 season) 8-6
Most Wins	Tuesday Record (though 2023 season)
Fewest Losses. 1 (1999: 30-1)	Wednesday Record (though 2023 season) 19-17
Best Win-Loss Percentage	Thursday Record (though 2023 season) 83-39
Best Start to a Season. 18-0 (1999: 30-1)	Friday Record (though 2023 season)
* * * * * * * * * * * * * * * * * * * *	Saturday Record (though 2023 season) 280-112
Most Overall Sweeps	Saturday Record (tribugii 2023 Seasori)
Most Consecutive 3-0 Sweeps	ALL-TIME ATTENDANCE RECORDS
Most Losses	
Most Consecutive Losses to Start a Season	14,156 (Marriott Center)
Worst Start to Season	11,513 (Marriott Center)
Largest Margin in a Game Won	7,046 (Marriott Center) Long Beach State (Mar. 19, 1999)
Jan. 26, 2006 at UCLA	6,119
Mar. 13, 2010 at St. Francis	6,072 UCLA (Jan. 29, 2005)
Largest Margin in a Game Lost	5,864
Feb. 12, 2005 at Pepperdine	5,834 UCLA (Feb. 26, 1999)
Apr. 14, 2006 at Hawai'i	5,817 Stanford (Feb. 29, 2020)
Most Points in a Game Won	5,789
May. 3, 2003 vs. Lewis	
Most Points in a Game Lost	ATTENDANCE RECORDS IN LAST FIVE YEARS (2018-2023)
Feb. 11, 2012 at UC San Diego	5,817 vs Stanford on February 29, 2020
ALL-TIME RECORDS	5,071vs. Ohio State on March 11, 2023
Home Record (through 2023 season)	5,017
, ,	4,634 vs USC on March 15, 2018





Newbury Park, Calif. OH | Junior | 6-7

## **LUKE BENSON**

**FRESHMAN (2022):** Played in all but nine games in his true freshman season. Ended w/ 43 kills on a 0.348 clip.

**SOPHOMORE (2023):** 212 kills, .267 clip, 77 digs, 16 MS

HIGH SCHOOL AND PERSONAL DATA: Parents are Jennifer and Steven. He is majoring in Molecular Biology High School: Marmonte League Champions (2018, 2019) Los Angeles Daily News All-Area Player of the Year (2019) Marmonte League MVP (2019) All-County Team (2018, 2019) USA 17 Open All-Tournament Team (2019) NPHS MVP (2019) First-Team All-League (2018)

BENSON'S CAREER STATS							
K	PCT.	SA	DIGS	TB			
306	0.291	36	116	55			

## BENSON'S INDIVIDUAL CAREER BESTS

Kills	21 at Loyola Chicago (1/11/24)
Digs	15 vs. Stanford (4/0/23)
Service Aces	4 (twice)
Total Attempts	





Elgin, Illinois S | Freshman | 6-9

## **KYLE SAURER**

**HIGH SCHOOL AND PERSONAL DATA:** Kyle Saurer is the only true freshman on the team this season, coming from his hometown of Elgin, Illinois. Saurer was also recruited by Harvard, USC, Ball State, Pepperdine, GCU, UCSD, UC Irvine and Loyola-Chicago. His mother Kelly played volleyball at University of Wisconsin-Madison. He has three siblings: Kadeen, Kolby and Kellen.

SAURER'S CAREER STATS					
K	AST	SA	DIGS	TB	
-	-	-	-	-	



3

Darien, Connecticut S | Sophomore | 6-2

## TYLER HERGET

**HIGH SCHOOL AND PERSONAL DATA:** Tyler Herget is a sophomore transfer coming from Penn State University. In 2023, he played in eight sets for Penn State, including one ace. Before college, Tyler was a a four-year letterwinner as a setter and outside hitter at Darien High School from 2016-2019. He is one of six siblings, including Todd, Tim, Rachel, Trevor and Thomas. At Penn State, Herget used to play alongside his brother Tim.

HERGET'S CAREER STATS						
K	AST	SA	DIGS	TB		
1	33	4	5	1		



4

Honolulu, Hawaii L/DS | Senior | 6-2

JON STANLEY

**MEDICAL REDSHIRT YEAR: 2019** 

**FRESHMAN (2020):** The 2020 season was canceled early due to COVID-19. But, Stanley played in 16 of the 18 mathces, 53 sets, primarily as the team's service specialist. Stanley recorded six aces on the season and only had seven service errors. He served in his first career match against No. 15 Penn State (1/10). Recorded a career-high two aces against No. 3 UCSB (1/31).

**SOPHOMORE (2021):** Played in 49 sets across 23 matches, with three service aces. Went on a service run to help BYU win the NCAA Semifinal match against Lewis.

**JUNIOR (2022):** Played in 95 sets, tallying 25 digs, 10 aces and 20.5 points. Achieved a career-high of six kills against Mount Olive (1/29). At the 2022 Y Awards, Stanley received the Dale R. McCann Spirit of Sport Award.

This award is given to a male athlete whose participation best exemplifies the true spirit of sport in athletics and life.

**SENIOR (2023):** Played in a career-high of 96 in 2023. Recorded five service aces, five assists and 10 digs. With an extra year of eligibility due to the COVID-19 pandemic, Stanley will play for the Cougars in his fifth and final season during 2024.

HIGH SCHOOL AND PERSONAL DATA: Brother Wil played on the BYU men's volleyball team (they played together from 2019-2021). Brother Clay played in the Olympics for Team USA. Father, Jon, played basketball and volleyball at BYU. Mom is Tamie. Has six brothers and four sisters. In high school, Stanley was named Player of the Year as a senior. Picked up six UC16 awards. Named a captain all four years. Named Fab15 as a junior (13th) and senior (4th). Played for the Outrigger Canoe Club in high school as well. Named to the Aloha Region Team. Helped his team finish second in U21.

STANLEY'S CAREER STATS						
SETS	AST.	SA	DIGS	KILLS		
309	14	25	50	13		

STANLEY'S INDIVIDUAL MA	ATCH CAREER BESTS
Service Aces	2 (three times)
Most recent	2 vs. Ball State (2/4/22)
Digs	. 8 vs. Pepperdine (4/20/22)
Assists	2 vs. GCU (2/25/22)
Blocks	4 at Lewis (1/13/24)





Gilbert, Arizona MB | Sophomore | 6-7

## TYLER WATTS

**HIGH SCHOOL AND PERSONAL DATA:** Tyler Watts is a sophomore transfer from Benedictine University Mesa. He has four siblings: Jessica, Ashley, Kyle and Kelsey. His parents are David and Lori. His father David played football at BYU. Before BYU, Watts was named AVCA NAIA First Team All-American in 2023 at Benedictine University Mesa as a freshman.

WATTS' CAREER STATS				
K	AST	SA	DIGS	TB





Las Vegas, Nevada L | Sophomore | 6-0

ACKSON FIFF

**REDSHIRT YEAR: 2022** 

FRESHMAN YEAR (2023): Recorded four digs and appeared in 28 sets.

HIGH SCHOOL AND PERSONAL DATA: Parents are David and Becky Fife. He is the second oldest of seven children. His father played for BYU baseball and his mother was a BYU cheerleader. Majoring in Biology (Pre-Med) In high school, Fife was First Team All-Region in Nevada (2019). High School State champions (2019). All-State Academic (2018, 2019). Played for Vegas United Volleyball Club. Fife served a mission for The Church of Jesus Christ of Latter-day Saints in Brazil and California.

FIFE'S CAREER STATS					
DIGS	AST.	SETS			
9	1	33			





Honolulu, Hawaii **S | Junior | 6-3** 

## **NOA HAINE**

FRESHMAN YEAR (2022): Haine started in a total of four matches and played in 19 sets. He had a career-high of 58 assists against Stanford on April 9th. Haine's 58 assists are tied with Sławiński for the most from the 2022 season.

**SOPHOMORE YEAR (2023):** Started in eight games, playing in 31 total sets. 2023 individual team-high of 53 assists against Concordia on 2/25. Recorded 295 sets and 51 digs.

HIGH SCHOOL AND PERSONAL DATA: Parents are Marc and Kim. Haine comes from long line of collegiate volleyball players. His grandfather, Thomas Haine, played

volleyball at San Jose State. His father, Marc, played volleyball at SDSU and his mother, Kim, played at UCI. His uncle, Thomas Haine, played for BYU. Currently, his sister, Aria McComber, plays on the BYU women's volleyball. McComber was a starter for the BYU women's volleyball team in 2022. In high school, Haine was named the Most Inspirational Player on Varsity in 2021. He was a State Varsity Champion in both 2019 and 2021. Hawaii State High School Beach Champions in 2019. Aloha Region Junior Beach Champions in 2019. Dukes OceanFest Junior Beach Doubles Champions in 2019. **FRESHMAN YEAR (2023):** In his true freshman season, No. 1 in the USA division for BJNC (2018). AVP AVP First Moser was named to the 2023 MPSF All-Freshman National Champions (2017, beach volleyball).

HAINE	HAINE'S CAREER STATS					
K	AST.	SA	DIGS	TB		
16	592	2	96	31		

## HAINE'S INDIVIDUAL MATCH CAREER BESTS

Kills	2 vs. Pepperdine (4/20/22)
Assists	58 vs. Stanford (4/9/22)
Digs	14 vs CUI (2/25/23)
Blocks	. 5 vs Pepperdine (4/20/22)





Wheaton, Illinois MB | Freshman | 6-7

## CALEB SORENSON

**REDSHIRT YEAR: 2023** 

HIGH SCHOOL AND PERSONAL DATA: Caleb Sorenson is a middle blocker from Illinois. He was also recruited by Loyola Chicago, Ball State and Lewis. In high school, Sorenson was DuKane All-Conference in 2019, DuKane Conference Champions in 2019 and Academic All-Conference in 2019. After high school, he chose to serve a mission for The Church of Jesus Christ of Latter-day Saints. He served in three different places throughout MOSER'S INDIVIDUAL MATCH CAREER BESTS his entire service: Pennsylvania (2020-2021), Ukraine (2021-2022) and Germany (2022). In school, he is studying chemical engineering, and finished 2023 with Total Blocks . . . . . . . . . . . . . 9 vs. UC Irvine (1/27/23) a perfect 4.0 GPA. Parents are Ann and Ken. His father Ken played basketball at Jacksonville State University.

SORENSON'S CAREER STATS					
K	AST	SA	DIGS	Ţ	
_	_	_	_		





Gilbert, Arizona OH | Sophomore | 6-7

## TRENT MOSER

Team. He finished with 190 kills, 85 digs and 20 service aces. Moser started in 18 matches, averaging 2.50 kills per set, along with 0.79 blocks per set.

During the summer, Trent Moser traveled with USA Volleyball to South America and West Asia on the U.S. Men's U21 National Team. The team earned silver in the 2023 Pan American Cup in Cuba and landed in 13th place at the 2023 Men's U21 World Championship in Bahrain. In the championship match against Cuba at the Pan American Cup, Moser tallied 23 kills on a .304 clip.

HIGH SCHOOL AND PERSONAL DATA: Moser was also recruited by Long Beach State, Pepperdine and Ohio State. In the fall of 2022, Moser made the USA Volleyball U21 Training Team and played in the U21 Pan American Cup in Cuba. In high school, Moser was named the 2022 5A Conference Player of the Year and the 5A Offensive Player of the Year. In 2021, Moser was named to the 5A Conference First Team. Moser was also named to the 2022 BJNC 18 Open All-Tournament Team. Moser comes from a big volleyball family. His mother, Mindi Moser, played volleyball at Arizona State University. His sister, Tristyn Moser, played volleyball at BYU and his brother Trace Moser played volleyball at Benedictine University Mesa. In school, Moser is majoring in Exercise Science.

MOSER	MOSER'S CAREER STATS					
K	AST.	SA	DIGS	BLOCKS		
214	10	22	91	65		

## Kills . . . . . . . . . . . 16 vs. UC Irvine (1/27/23) Service Aces . . . . . . . . . . . . . . . . 2 (two times) Total Attempts . . . . . . . . 40 vs UC Irvine (1/27/23) Assists . . . . . . . . . . 3 vs Ohio State (3/10/23)



10

Whitefish Bay, Wisconsin MB | Senior | 6-8

## **GAVIN JULIEN**

**REDSHIRT/COVID YEAR: 2020** 

**FRESHMAN YEAR (2021):** Played in 11 sets across eight matches. Had his first career start, seven total blocks.

**SOPHOMORE (2022):** Played in 24 matches and 95 sets. Had 106 kills, 78 blocks, 18 digs and five aces. Boasted a career-high of 12 kills against the University of Mount Olive (1/29).

**JUNIOR (2023):** 2023 All-MPSF Honorable Mention. Led all middle blockers in kills for BYU with 114 on a .433 hitting percentage. Totaled 11 solo blocks and 67 blocks assists for a total of 78 blocks. Played in all 47 sets through 12 conference matches for the Cougars.

HIGH SCHOOL AND PERSONAL DATA: Parents are Ula and Reggie Julien. Has one younger sibling. Majoring in Public Health - Health Science. Julien can speak Polish. In high school, he was named to the 2018 USA Volleyball Youth National Training Team and 2019 USA Volleyball Youth National Training Team. Competed at the 2019 World Championships with the USA Volleyball Youth National Training Team. On his club team in high school, Julien was a two-time member of the Junior Olympics All-Tournament Team (2017, 2019). Finished third place at the Junior Olympics in 2016 and 2017. Took fifth at the Junior Olympics in 2019.

JULIEN	JULIEN'S CAREER STATS				
K	BS	BA	DIGS	TB	
250	17	163	55	180	

## JULIEN'S INDIVIDUAL MATCH CAREER BESTS

Kills 12 vs. University of Mount Olive (1/29/22)
Block Assists 9 vs. Pepperdine (4/20/22)
Service Aces 3 vs. Ball State (3/2/23)
Hitting Percentage (min. 10 kills) 0.69 (2/12/22)
Digs 4 vs. Fairleigh Dickinson (1/21/23)
Total Blocks 9 vs. Pepperdine (4/20/22)
Points 16.5 vs. Mount Olive (1/29/22)
Most attack errors 4 vs. GCU (2/26/22)



11

Las Vegas, Nevada OH | Sophomore | 6-4

## **JARED BRADY**

**REDSHIRT YEAR: 2022** 

**FRESHMAN (2023):** Recorded three kills while appearing in one set.

**HIGH SCHOOL AND PERSONAL DATA:** Parents are Travis and Laura Brady. Majoring in Finance. Plays the guitar and cello. In high school, brady was a Nevada State champion in 2017 and 2019. He was named First Team All-State in 2019, First Team All-Region in 2019, First Team All-Region in 2018. Second Team All-State in 2018.

MISSION FOR THE CHURCH OF JESUS CHRIST OF LAT-TER-DAY SAINTS (2019-2021): México, Tuxtla Gutiérrez

## **BRADY'S CAREER STATS**

KILLS	TA	Κ%	AST		
3	4	0.5	-		



13

Honolulu, Hawaii OPP | Senior | 6-5 **KUPONO BROWNE** 

**SOPHOMORE (2022):** Started in 14 matches and 71 sets He boasted 214.5 points, 187 kills, 78 digs, 33 blocks and 11 aces on the season. His five aces against Pepperdine on 3/25 was a team-high in 2022.

**JUNIOR (2023):** Started in 17 games and played in 93 total sets. Led the team in aces with 30. Finished with 204 kills, 66 digs and 45 digs. 2023 MPSF All-Academic team. Named Off the Block's National Opposite of the Week (April 3, 2023).

**HIGH SCHOOL AND PERSONAL DATA:** Parents are Dave and Vanessa. Browne is a transfer from Stanford University and has been active on the roster since the 2022

season. During his freshman year at Stanford, he was recognized as a member of the Off the Block Freshmen All-American Team. In high school, he finished No. 1 in the Interscholastic League of Honolulu (2019). He was also ranked second in the Hawaii High School Athletic Association State Tournament in 2019. Browne was No. 3 in the Hawaii All-State Fab 15 (2019). He received the OC16 Spectrum Impact Player award on two occasions (2019). And he was a runner-up in the Interscholastic League of Honolulu (2018).

<b>BROWN</b>	IE'S CAREER :	STATS		
K	PCT.	SA	DIGS	TB
418	0.254	46	157	84

# BROWNE'S INDIVIDUAL MATCH CAREER BESTS Kills 22 vs. USC (3/30/23) Service aces 5 vs. Pepperdine (3/25/22) Total Attempts 38 vs. USC (3/30/23) Digs 10 (two times) Total Blocks 7 vs FDU (1/20/23) Assists 2 vs Stanford (4/9/22) Points 24 vs CUI (4/19/23

Hitting % (min. 10 kills). . . . . . 0.522 vs Lewis (1/7/23)



14

Temecula, California OPP | Sophomore | 6-5

FRESHMAN YEAR (2021): Did not see action.

HIGH SCHOOL AND PERSONAL DATA: Little is back on the BYU men's volleyball team after serving a two-year mission for The Church of Jesus Christ of Latter-day Saints in the Arkansas Bentonville Mission from 2021-2023. Little is one of three siblings, including sister Claire and brother Scott. His sister, Claire Little, is currently a freshman on the BYU women's volleyball roster listed as an outside hitter. Before BYU, Little was an All-League First Team for three years in a row. He was also named to the 2018 All-CIF Team Division 5 in high school.

LITTLE'S CAREER STATS						
K	AST	SA	DIGS	TB		
-	-	-	-	-		



15

Santa Catarina, Brazil
OH | Sophomore | 6-3
BERNARDO ADAM

**FRESHMAN YEAR (2023):** Recorded three kills, four digs and one assist.

**HIGH SCHOOL AND PERSONAL DATA:** Adam joined the BYU men's volleyball roster in December 2022, as he had just graduated from high school in Brazil a couple days prior. Before BYU, Alfredo was named a State Champion in 2017 and 2019. He was his team's MVP in 2021. He also earned 7th place at the World Championship U19.

ADAM'S CAREER STATS				
K	AST.	DIGS	TA	
3	11	25	10	

## ADAM'S INDIVIDUAL MATCH CAREER BESTS

Kills . . . . . . . . . 2 vs. FDU (1/21/23) Digs . . . . . . . . . . . . 15 at Loyola Chicago (1/11/24)



19

Laguna Hills, California MB | Freshman | 6-5 ETHAN GANT

**REDSHIRT YEAR: 2022** 

**FRESHMAN (2023):** Recorded one kill and one assist while appearing in two sets.

**HIGH SCHOOL AND PERSONAL DATA:** Parents are Jesse and Amy Gant. Both of his parents played for BYU Volleyball. Oldest of five children. Enjoys art and writing novels in his free time. In high school, he earned BJNC Third Place in 2019. Was the MVP of Laguna Hills High School volleyball team in 2018 and 2019. Scholar Athlete of the year (2019).

MISSION FOR THE CHURCH OF JESUS CHRIST OF LATTER-

**DAY SAINTS (2019–2021):** China Hong Kong Mission, Hawaii Honolulu Mission and Four Corners Mission.

DIGS	SETS	AST.	SA	K
0	4	1	0	3
<b>GANT'S</b>	INDIVIDUA	L MATCH CA	REER BESTS	
Kills			1 vs. FD	U (1/21/23)
Acciete			1 vc EDI	1 (1/20/23)



**GANT'S CAREER STATS** 

20

Las Vegas, Nevada S | Sophomore | 6-4

**COOPER JARMAN** 

FRESHMAN YEAR (2023): Did not see action.

**HIGH SCHOOL AND PERSONAL DATA:** Cooper Jarman is a setter from Las Vegas, Nevada. In high school, Jarman made it to the State Championship and was named First Team All-Region and First Team All-State in 2019. His parents are Kaleen and Dix Jarman. His older brother, Price, played volleyball for Brigham Young University from 2014-2018 who was a two-time All-American. His father Dix also played golf at BYU.

MISSION FOR THE CHURCH OF JESUS CHRIST OF LAT-TER-DAY SAINTS (2020-2022): Anaheim California and Johannesburg, South Africa

JARMA	N'S CAREER	STATS	
K	AST	DIGS	SETS PLAYED



21

Encinitas, California OH | Sophomore | 6-8

**REDSHIRT YEAR: 2021** 

FRESHMAN YEAR (2022): Started in 14 matches and

played in 63 sets. Tallied 59 blocks, 34 kills and 16 digs. Taylor was added to the MPSF All-Freshman Team. He was also named to the 2022 MPSF men's volley-ball all-academic scholar athletes team, finishing the school year with a 3.71 GPA in biology. His 10 blocks against UCLA was a team-high for the season. Taylor was named to the 2022 MPSF All-Freshman Team.

**SOPHOMORE YEAR (2023):** Finalist for Off the Block's 2023 Blocker of the Year. MPSF Defensive Player of the Week (three times). In the 2023 regular season, Taylor led the nation in blocks, with 135 total blocks.Career-high of 14 solo blocks as well as 121 block assists in 2023. Held the 2023 NCAA season single-match high for most block assists in a match with 13 against UC Irvine in January.

HIGH SCHOOL AND PERSONAL DATA: Parents are Jamel and Wendy. Taylor has four sisters. He is currently majoring in Biologly. In high school, Taylor was named the Nevada Volleyball Player of the Year in 2018. He was All-Tournament at the La Jolla Beach Cities Invitational in 2018. He was also All-Tournament at the Las Vegas Invitational in 2018. Taylor is married to Abby Taylor who played for the BYU women's volleyball team as a setter in 2022.

MISSION FOR THE CHURCH OF JESUS CHRIST OF LAT-TER-DAY SAINTS (2018-2020): California Santa Rosa Mission

TAYLOR'S CAREER STATS						
K	BA	BS	TOTAL BLOCKS	DIGS		
144	184	19	203	47		

## TAYLOR'S INDIVIDUAL MATCH CAREER BESTS Kills 9 vs USC (3/31/23) Total Blocks 13 vs UC Irvine (1/27/23) Solo blocks 3 vs GCU (3/4/23)







San Diego, California OH | Sophomore | 6-3

## JACK SUTTON

HIGH SCHOOL AND PERSONAL DATA: Sutton has three siblings: Robbie, Randy and Michael. His brother Robert, used to play for the BYU men's volleyball team from 2013-2016 as a setter. Before BYU, he was a three-year men's volleyball varsity player in high school at Rancho Bernardo High School. Some of his other high school accolades include: San Diego High School Beach Volleyball Champions (2019), Seaside Volleyball Club (2016-2018), achieved a 4.0 in High School (Scholar-Athlete), high school varsity basketball and All-League Honorable Mention in Avocado League (2019).

SUTTON	l'S CAREER !	STATS		
K	PCT.	SA	DIGS	TB





Walnut Creek, California OH | Junior | 6-6

**MIKS RAMANIS** 

**REDSHIRT YEAR: 2021** 

**FRESHMAN YEAR (2022):** Ramanis started in 23 matches and played in 89 sets. Tallied 308 points, 255 kills, 101 digs and 49 blocks. He was named to the MPSF All-Freshman Team.

**SOPHOMORE YEAR (2023):** Led the team in kills with 313. Started in 24 games, playing in 96 total sets. Tallied 135 digs, 51 blocks and 24 assists. 2023 All-MPSF First Team. 2023 AVCA Honorable Mention All-American.

**HIGH SCHOOL AND PERSONAL DATA:** His parents are Laura and Ervin. Has one sister named Marlena who played volleyball for University of Redlands. At his high school, Northgate High School, Ramanis was a two-time league MVP. Ramanis is also fluent in Latvian.

RAMANIS' CAREER STATS						
K	AST.	SA	DIGS	PCT.		
602	41	50	256	0.286		

RAMANIS' INDIVIDUAL MAT	TCH CAREER BESTS
Kills	23 vs. Mount Olive (1/27/22)
Assists	3 (two times)
Digs	12 vs. Ball State (2/2/23)
Total Blocks	5 (three times)
Service Aces	4 vs. UCLA (4/16/22)





Mesa, Arizona OH | Sophomore | 6-6 BRIGHAM SPILSBURY

FRESHMAN YEAR (2023): Did not see action.

**HIGH SCHOOL AND PERSONAL DATA:** Brigham Spilsbury is an outside hitter from Arizona. In high school, he won a championship title with his Arizona club team in 2019. He was also named to the 2019 All-State First Team. Spilsbury led the state in kills in 2018-2019. He is a two-time All-Region First Team member and was named to the 2020 AVCA All-America Watch List. He has six sisters. Parents are Julie and Jeremy.

MISSION FOR THE CHURCH OF JESUS CHRIST OF LAT-TER-DAY SAINTS (2020-2022): Denver Colorado North Mission, Spanish speaking

SPILS	<b>BURY'S CARE</b>	R STATS	
K	AST	DIGS	SETS PLAYED
-	-	_	-



Name	Position	Class	Height	Hometown	Previous School
<u>Tyler Herget</u>	S	So.	6-2	Darien, CT	Penn State University
lan Little	OPP	So.	6-5	Temecula, CA	Temecula Valley High School
Kyle Saurer	S	Fr.	6-9	Elgin, IL	Elgin Academy
<u>Jack Sutton</u>	OH	So.	6-3	San Diego, CA	Rancho Bernardo HS
<u>Tyler Watts</u>	MB	So.	6-7	Gilbert, AZ	Benedictine University Mesa

## **TYLER HERGET**

Tyler Herget is a sophomore transfer coming from Penn State University. Before college, Tyler was a a four-year letterwinner as a setter and outside hitter at Darien High School from 2016-2019. He also won the 2019 FCIAC title with his club team Blue Wave. In the FCIAC tournament, he was named finals MVP after a 22-kill, 10-ace performance in the championship match. Herget also finished as a runner-up in the 2019 Connecticut state tournament with a 24-2 overall record on the season. Besides volleyball, Herget played four years of football at Darien as a wide receiver and defensive back. After high school, Herget served a two-year mission in Argentina for the Church of Jesus Christ of Latter-day Saints from 2019-2021. He is one of six siblings, including Todd, Tim, Rachel, Trevor and Thomas. At Penn State, Herget used to play alongside his brother Tim. One fun fact about Herget is that he can speak Spanish. Herget is one of four setters on the team this season, including Noa Haine, Kyle Sauer and Cooper Jarman.

## IAN LITTLE

lan Little is a sophomore out of Temecula, California. Little was previously on the BYU men's volleyball roster in 2021 as a freshman. After his first year on the team, Little decided to serve a mission for The Church of Jesus Christ of Latter-day Saints. He got called to serve in the Arkansas Bentonville Mission and served from 2021-2023. Little is one of three siblings, including sister Claire and brother Scott. His sister, Claire Little, is currently a freshman on the BYU women's volleyball roster listed as an outside hitter. Before BYU, Little was an All-League First Team for three years in a row. He was also named to the 2018 All-CIF Team Division 5 in high school. Little is listed as one of the two opposite hitters on this year's roster, including Kupono Browne. Little is majoring in mechanical engineering at BYU. In his free time, he loves to play Spike Ball. This season, the BYU men's volleyball roster has 13 underclassmen listed on it, and Little is one of them as a sophomore on the team.

## **KYLE SAURER**

Kyle Saurer is the only true freshman on the team this season, coming from his hometown of Elgin, Illinois. Saurer was also recruited by Harvard, USC, Ball State, Pepperdine, GCU, UCSD, UC Irvine and Loyola-Chicago. His mother Kelly played volleyball at University of Wisconsin-Madison. He has three siblings: Kadeen, Kolby and Kelle. Before BYU, Saurer received many accolades in high school. He was a Silver Medalist in the 2022 AAU National Championships and a Bronze Medalist in the 2019 AAU Nationals. In 2023, Saurer was the AAU Boys Open National Championships and was named All-American that same year. Some of his other accolades from high school include: 2022 AAU Boys Club Nationals Championships All-Star, 2022 and 2023 JVA Boys All-National Team Honoree, Volleyball Mag "Fab 50" member, 2023 SoCal Cup: Open Championships All-Tournament, 2020 Palos Point Series "MVP", 2019 Palos Point Series "Best Setter". Besides volleyball, he was 2019 ISL All-Conference in basketball as well.

## **JACK SUTTON**

Jack Sutton is a sophomore out of San Diego, California. He has three siblings: Robbie, Randy and Michael. His brother Robert, used to play for the BYU men's volleyball team from 2013-2016 as a setter. When he's not playing volleyball, Sutton enjoys rock climbing, surfing and traveling. Before BYU, he was a three-year men's volleyball varsity player in high school at Rancho Bernardo High School. Some of his other high school accolades include: San Diego High School Beach Volleyball Champions (2019), Seaside Volleyball Club (2016-2018), achieved a 4.0 in High School (Scholar-Athlete), high school varsity basketball and All-League Honorable Mention in Avocado League (2019). After high school, he chose to serve a mission for The Church of Jesus Christ of Latter-day Saints. He was called to serve in the Kentucky Louisville Mission, and served for two years from 2020-2022. Sutton is one of five players from California on the roster this year.

## TYLER WATTS

Tyler Watts is a sophomore transfer from Benedictine University Mesa. He has four siblings: Jessica, Ashley, Kyle and Kelsey. His parents are David and Lori. His father David played football at BYU. Before BYU, Watts was named AVCA NAIA First Team All-American in 2023 at Benedictine University Mesa as a freshman. That season, he finished with 92 total blocks, a .504 clip and averaged 1.16 blocks per set. As one of the country's top blockers in the NAIA, Watts' defense helped the team earn the No. 1 seed in the NAIA Championship. In 2023, he ranked inside the top 10 in three major blocking categories. At Benedictine University Mesa, he was also named the Cal Pac Defender of the Year 2023 and was added to the Cal Pac First Team All Conference. In high school, Watts was named 2019 First Team All State, 2019 First Team All Region and a 2019 5A State Champion. He was a four-year varsity letterman in high school as well. Besides volleyball, he was All-State in basketball.



## 2023-24 BYU Men's Volleyball Overall Individual Statistics All games

Page 1/1 as of Jan 14, 2024

## **Game Records**

Overall	Conference	Home	Away	Neutral
3 - 1	0 - 0	2 - 0	1 - 1	0 - 0

## **Team Box Score**

					Α	ttack				Se	t				Serv	е	
##	Player	SP	MP-MS	K	K/S	E	TA	PCT	A	A/S	TA	PCT	SA	SA/S	SE	TA	PCT
1	Benson, Luke	16	4-4	51	3.19	16	98	.357	1	0.06	11	.091	10	0.63	12	67	.821
3	Herget, Tyler	10	3-0	1	0.10	0	1	1.000	33	3.30	69	.478	4	0.40	5	22	.773
4	Stanley, Jon	16	4-0	4	0.25	0	14	.286	1	0.06	3	.333	1	0.06	4	29	.862
6	Fife, Jackson	5	1-0	0	0.00	0	0	.000	0	0.00	3	.000	0	0.00	0	0	.000
7	Haine, Noa	13	4-4	6	0.46	2	15	.267	112	8.62	238	.471	1	0.08	4	37	.892
9	Moser, Trent	12	3-1	24	2.00	11	57	.228	2	0.17	5	.400	2	0.17	11	43	.744
10	Julien, Gavin	15	4-4	16	1.07	4	33	.364	0	0.00	4	.000	0	0.00	1	35	.971
13	Browne, Kupono	16	4-3	27	1.69	19	67	.119	1	0.06	5	.200	5	0.31	14	54	.741
14	Little, lan	1	1-0	0	0.00	0	0	.000	0	0.00	0	.000	0	0.00	0	1	1.000
15	Adam, Bernardo	16	4-0	0	0.00	0	0	.000	10	0.63	20	.500	0	0.00	0	0	.000
19	Gant, Ethan	2	2-0	2	1.00	0	3	.667	0	0.00	0	.000	0	0.00	0	2	1.000
21	Taylor, Teon	16	4-4	15	0.94	2	30	.433	2	0.13	6	.333	0	0.00	1	36	.972
23	Ramanis, Miks	12	4-4	30	2.50	8	57	.386	3	0.25	11	.273	1	0.08	9	33	.727
BYU		16	4-4	176	11.00	62	375	.304	165	10.31	375	.440	24	1.50	61	359	.830
Opp	onents	16	4-4	170	10.63	83	398	.219	161	10.06	405	.398	19	1.19	73	318	.770

			R	eceptio	ns	Di	ig			Blocking	9			Poir	nts
##	Player	SP	RE	TA	PCT	DIG	DIG/S	BS	BA	TOTAL	BLK/S	BE	BHE	PTS	PTS/S
1	Benson, Luke	16	2	64	.969	21	1.31	0	8	8	0.50	1	0	65.0	4.06
3	Herget, Tyler	10	0	0	.000	5	0.50	0	1	1	0.10	0	0	5.5	0.55
4	Stanley, Jon	16	1	6	.833	5	0.31	0	4	4	0.25	0	0	7.0	0.44
6	Fife, Jackson	5	0	8	1.000	5	1.00	0	0	0	0.00	0	0	0.0	0.00
7	Haine, Noa	13	0	1	1.000	20	1.54	1	3	4	0.31	0	0	9.5	0.73
9	Moser, Trent	12	6	24	.750	6	0.50	0	5	5	0.42	0	0	28.5	2.38
10	Julien, Gavin	15	0	1	1.000	4	0.27	2	13	15	1.00	1	0	24.5	1.63
13	Browne, Kupono	16	0	0	.000	13	0.81	0	6	6	0.38	0	0	35.0	2.19
14	Little, lan	1	0	0	.000	0	0.00	0	0	0	0.00	0	0	0.0	0.00
15	Adam, Bernardo	16	5	65	.923	21	1.31	0	0	0	0.00	0	0	0.0	0.00
19	Gant, Ethan	2	0	1	1.000	0	0.00	0	1	1	0.50	0	0	2.5	1.25
21	Taylor, Teon	16	0	2	1.000	5	0.31	1	8	9	0.56	0	0	20.0	1.25
23	Ramanis, Miks	12	1	69	.986	18	1.50	1	2	3	0.25	1	1	33.0	2.75
-	TEAM	-	4	-	-	-	-	-	-	-	-	-	-	-	-
BYU		16	19	245	.922	123	7.69	5	51	30.5	1.91	3	1	230.5	14.41
Opp	onents	16	24	298	.919	110	6.88	2	51	27.5	1.72	12	0	216.5	13.53



## 2023-24 BYU Men's Volleyball Overall Team Results All games

Page 1/1 as of Jan 14, 2024

## **Team Results**

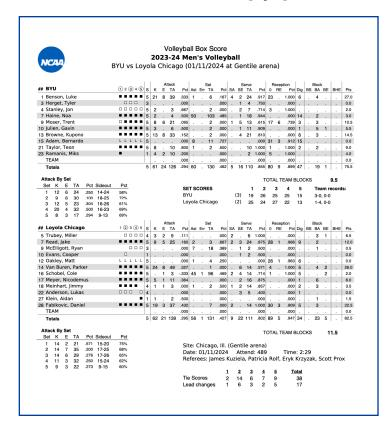
Date	Opponent		Score	Score-by-set	Overall	Conf	Time	Att.
01/05/2024	Ball St.	W	3-0	25-19,25-21,25-20	1-0	0-0	00:02	3242
01/06/2024	Ball St.	W	3-0	25-19,25-17,25-16	2-0	0-0	01:22	1800
01/11/2024	at Loyola Chicago	W	3-2	19-25,26-24,25-27,25-22,15-13	3-0	0-0	02:30	489
01/13/2024	at Lewis	L	2-3	16-25,23-25,25-16,25-11,13-15	3-1	0-0	00:00	900

Team Record	W-L-T
Overall:	3-1
Conference:	0-0
Home:	2-0
Away:	1-1
Neutral:	0-0
3 sets:	2-0
4 sets:	0-0
5 sets:	1-1

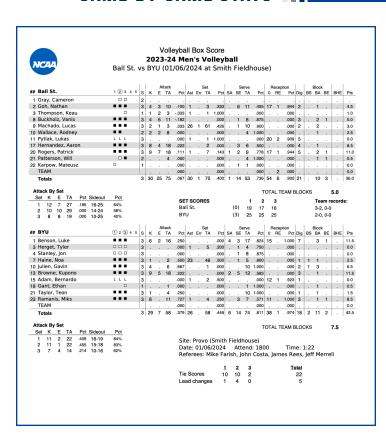
Attendance	Dates	Total	Avg.
Total:	4	6431	1608
Home:	2	5042	2521
Away:	2	1389	695
Neutral:	0	0	0

				Vol	leyba	all Bo	ox So	core												
		2	02	23-2	4 M	en's	Vol	llevi	bal	II										
NC44	Ball St.										dha	1164	۱ د							
	ball St.	V 5 L	,,,	J (U.	1,03,	202	4 at	31111		riei	und	ust	=,							
				Attack			Set			Ser			D,	ception			Block	. 1		
## Ball St.	1 2 3 4 5		ĸ	E TA	Pct	Ast E			SA	SE	TA	Pct	0	RE Po			BA		BHE	Pts
1 Gray, Cameron	LDL				.000			.000				000	5	. 1.00						0.0
2 Goh, Nathan	-		2	1 5	.200			.000				750	4	. 1.00						2.0
5 Zurawski, Peter				. 1	.000		. 16	.562				000		00						0.0
6 Satterfield, Griffin		3		2 3	667	19	1 48	.396				525		00			1	1		0.5
7 Phillips, Trevor	••			4 11	.000			.000						2 .77						4.0
8 Buckholz, Vanis				. 7	.571		. 1	.000				929		00			2	2		5.0
10 Wallace, Rodney	0.0			. 2	.000	1	. 2	.500				000		00		1	1			1.5
11 Pytlak, Lukas	0.0	3			.000		1 1	.000						1 .93						0.0
14 Ball, Dyer				2 8	125		. 1	.000				100		00						1.0
16 McPhillips, Wil	-		2	. 2	1.000			.000				000		00				1		2.0
17 Hernandez, Aaron		1			.000		. 1	.000				000								3.0
19 Savitski-Lynde, Braydon 20 Rogers, Patrick				3 13	.000	1	. 6	.000				600 667	25		3	1	2			18.0
22 Karpow, Mateusz	D	1	ь	1 21	.000	1	. 6	.000				000	25	00		1	2			0.0
TEAM	L				.000			.000				000		00						0.0
Totals		-		13 73			2 76	.395	-	16		742	-		18	2	6	4		37.0
Set K         E         TA         Pct Sideout           1         8         7         25         .040         14-24           2         13         2         25         .440         17-25	Pct 58% 68%				Ba	T SCC	ORES			0)	1 19	<b>2</b> 21	20	)	BLO	CKS	Tea 3-1	m re	5.0 ecord	s:
Set K E TA Pct Sideout 1 8 7 25 .040 14-24	58%					II St.	DRES			0)		2	:	3	BLO	CKS	Tea 3-1	ım re		s:
Set K E TA Pct Sideout  1 8 7 25 .040 14-24 2 13 2 25 .440 17-25	58% 68%	s	ĸ	Attack E TA	Ba BY	II St. U	Set	Pct	(	3) Ser	19 25 ve	2 21 25	2! 2! Re	3 0 5 sception			3-1 1-0 Block	om re	ecord	
Set         K         E         TA         Pct         Sideout           1         8         7         25         .040         14-24           2         13         2         25         .440         17-25           3         11         4         23         .304         14-24	58% 68% 58%			E TA	Ba BY Pct	II St.	Set Frr TA			Ser SE	19 25 ve TA	2 21 25 Pct	20 21 Re 0	3 0 5 eception RE Po	t Dig		Tea 3-1, 1-0, Block BA	om re	BHE	Pts
Set         K         E         TA         Pct Sideout           1         8         7         25         .040         14-24           2         13         2         25         .40         17-25           3         11         4         23         .304         14-24           ## BYU           1         Benson, Luke	58% 68% 58% 1 ② 3 4 5	3 1			Ba BY Pct	II St. U Ast E	Set	.000	(	Ser SE	19 25 ve TA	2 21 25 Pct	20 21 Re 0	Seception RE Po	t Dig		3-1 1-0 Block	om re	BHE	Pts 17.5
Set         K         E         TA         Pct         Sideout           1         8         7         25         .040         14-24           2         13         2         25         .44         17-25           3         11         4         23         .304         14-24   ## BYU  Benson, Luke 4 Stanley, Jon	58% 68% 58%	3 1	7	E TA	Pct .762	II St. U Ast E	Set Frr TA	.000	SA	3) Ser SE 3	19 25 ve TA 12	2 21 25 Pct 750	20 21 Re 0	sception RE Po . 1.00	t Dig		Tea 3-1, 1-0, Block BA	om re	BHE	Pts 17.5 0.0
Set K   E TA   Pct Sideout	58% 68% 58%	3 1	7	E TA	Pct .762 .000 .143	Ast E	Set irr TA	.000	(	Ser SE 3 1	19 25 ve TA 12 6	2 21 25 Pct	20 21 Re 0	3 0 5 eception RE Pc . 1.00 00	t Dig	BS	Tea 3-1, 1-0, Block BA 1	BE	BHE	Pts 17.5
Set         K         E         TA         Pct         Sideout           1         8         7         25         .040         14-24           2         13         2         25         .44         17-25           3         11         4         23         .304         14-24   ## BYU  Benson, Luke 4 Stanley, Jon	58% 68% 58%	3 1 3 3 3 3	7 3 3	E TA 1 21  2 7	Pct .762 .000 .143	Ast E	Set frr TA . 3 62	.000 .000 .484	SA	Ser SE 3 1 1 3	19 25 ve TA 12 6 9	2 21 25 Pct 750 333 389	20 21 Re 0	sception RE Po . 1.00	t Dig		Tea 3-1, 1-0, Block BA 1	om re	BHE	Pts 17.5 0.0 4.0
Set K E TA Pet Sideout 1 8 7 25 040 14-24 2 13 2 25 440 17-25 3 11 4 23 304 14-24  ## BYU 1 Benson, Luke 4 Stanley, Jon 7 Haine, Noa 9 Moser, Trent 1 Julien, Gavin	58% 68% 58% 1 ② 3 4 5	3 1 3 3 3 3 2	7 3 3	E TA 1 21 2 7 1 12	Pct .762 .000 .143 .167	Ast E	Set err TA . 3 62 2	.000 .000 .484 1.000	SA	3) Ser SE 3 1 1 3	19 25 ve TA 12 6 9 10 3 1.	2 21 25 Pct 750 333 389 700	20 21 Re 0 15	RE Po . 1.00 00	t Dig	BS	Tea 3-1, 1-0, Block BA 1	BE	BHE	Pts 17.5 0.0 4.0 3.5
Set K E TA Pet Sideout 1 8 7 25 040 14-24 2 13 2 25 440 17-25 3 11 4 23 304 14-24  ## BYU 1 Benson, Luke 4 Stanley, Jon 7 Haine, Noa 9 Moser, Trent 1 Julien, Gavin	58% 68% 58% 1 ② 3 4 5	3 1 3 3 3 3 2	7 3 3	E TA 1 21  2 7 1 12 3 6	Pct .762 .000 .143 .167333	Ast E	Set in TA . 3	.000 .000 .484 1.000	SA	3) Ser SE 3 1 1 3	19 25 ve TA 12 6 9 10 3 1.	2 21 25 Pct 750 333 389 700 000	20 21 Re 0 15	3 0 5 0 5 0 0 0 0 0 0 0 0 0 0 0 0 0 0 0	t Dig	BS	Tea 3-1, 1-0, Block BA 1	BE	BHE	Pts 17.5 0.0 4.0 3.5 2.0
Set K E TA Pet Sideout 1 8 7 25 040 14-24 2 13 2 25 440 17-25 3 11 4 23 304 14-24  ## BYU  1 Benson, Luke 4 Stanley, Jon 7 Haine, Noa 9 Moser, Trent 10 Julien, Gavin 13 Browne, Kupnon 15 Adam, Bernardo	58% 68% 58% 1 ② 3 4 5	3 1 3 3 3 2 2 3 3	7 3 3	E TA 1 21  2 7 1 12 3 6	Pct .762 .000 .143 .167 -333 .143	Ast E	Set irr TA . 3	.000 .000 .484 1.000 .000	SA	3) Ser SE 3 1 1 3	19 25 ve TA 12 6 9 10 3 1.	2 21 25 Pct 750 333 389 700 000	20 25 Re 0 15	3 0 5 5 cception RE Pc . 1.00	t Dig	BS	Tea 3-1, 1-0, Block BA 1	BE	BHE	Pts 17.5 0.0 4.0 3.5 2.0 5.0
Set K E TA Pet Sideout 1 8 7 25 040 14-24 2 13 2 25 440 17-25 3 11 4 23 304 14-24  ### BYU  1 Benson, Luke 4 Stanley, Jon 7 Haine, Noa 9 Moser, Trent 10 Julien, Gavin 13 Browne, Kupnon 15 Adam, Bernardo 19 Gant, Ethan 21 Taylor, Teon	58% 68% 58% 1 ② 3 4 5	3 1 3 3 2 3 3 1 3 1	7 3 3 1 3 2	E TA 1 21  2 7 1 12 3 6 2 7	Pct .762 .000 .143 .167333 .143 .000	Ast E	Set irr TA . 3	.000 .000 .484 1.000 .000 1.000 .333	SA	3) Ser SE 3 1 1 3 . 2 . 1	19 25 ve TA 12 6 9 10 3 1. 10 10	2 21 25 Pct 750 3333 889 700 000 000 000	20 25 Re 0 15	3 ception RE Po	t Dig	BS	Tea 3-1, 1-0, Block BA 1	BE	BHE	Pts 17.5 0.0 4.0 3.5 2.0 5.0 0.0
Set K E TA Pet Sideout 1 8 7 25 040 14-24 2 13 2 25 440 17-25 3 11 4 23 304 14-24  ## BYU 1 Benson, Luke 4 Stanley, Jon 7 Haine, Noa 9 Moser, Trent 10 Julien, Gavin 15 Rowne, Kupono 15 Adam, Bernardo 19 Gant, Ethan 21 Taylor, Teon 22 Ramanis, Miks	58% 68% 58% 1 ② 3 4 5	3 1 3 3 2 3 3 1 3 1	7 3 3 1 3	E TA 1 21  2 7 1 12 3 6 2 7 	Ba BY . Pct .762 .000 .143 .167 333 .143 .000 1.000 .111	Ast E	Set :: TA :	.000 .000 .484 1.000 .000 1.000 .333 .000 .500	SA	3) Ser SE 3 1 1 3 . 2 . 1	19 25 ve TA 12 6 9 10 3 1. 10 10 11 10 11	2 21 25 Pct 750 333 3889 700 000 000 000 900 900	26 25 Re 0 15 	RE PC	Dig 7	BS	Tea 3-1, 1-0, Block BA 1	BE	BHE	Pts 17.5 0.0 4.0 3.5 2.0 5.0 0.0 2.0 5.0 10.5
Set K E TA Pet Sideout 1 8 7 25 040 14-24 2 13 2 25 440 17-25 3 11 4 23 304 14-24  ### BYU  1 Benson, Luke 4 Stanley, Jon 7 Haine, Noa 9 Moser, Trent 10 Julien, Gavin 13 Browne, Kupnon 15 Adam, Bernardo 19 Gant, Ethan 21 Taylor, Teon	58% 68% 58% 1 ② 3 4 5	3 1 3 3 2 3 3 1 3 3 1 3 3	7 3 3 1 1 3	E TA 1 21	Pct .762 .000 .143 .000 1.000 .111 .286 .000	Ast E	Set Fir TA . 3	.000 .000 .484 1.000 .000 1.000 .333 .000 .500 1.000	SA	3) Ser 3 1 1 3 . 2 1 2	19 25 TA 12	2 21 25 Pct 750 333 389 700 000 000 900 900 900 900	Rec 0 15	RE PC	tt Dig 7	BS	Tes 3-1, 1-0, Block BA 1	BE	BHE	Pts 17.5 0.0 4.0 3.5 2.0 5.0 0.0 2.0 5.0 10.5 0.0
Set K E TA Pet Sideout 1 8 7 25 040 14-24 2 13 2 25 440 17-25 3 11 4 23 304 14-24  ## BYU 1 Benson, Luke 4 Stanley, Jon 7 Haine, Noa 9 Moser, Trent 10 Julien, Gavin 15 Rowne, Kupono 15 Adam, Bernardo 19 Gant, Ethan 21 Taylor, Teon 22 Ramanis, Miks	58% 68% 58% 1 ② 3 4 5	3 1 3 3 2 3 3 1 3 1	7 3 3 1 1 3	E TA 1 21 2 7 1 12 3 6 2 7 2 2 9	Pct .762 .000 .143 .000 1.000 .111 .286 .000	Ast E	Set :: TA : 3 :	.000 .000 .484 1.000 .000 1.000 .333 .000 .500	SA	3) Ser SE 3 1 1 3 . 2 . 1	19 25 TA 12	2 21 25 Pct 750 333 3889 700 000 000 000 900 900	Rec 0 15	RE PC	Dig 7	BS	Tea 3-1, 1-0, Block BA 1	BE	BHE	Pts 17.5 0.0 4.0 3.5 2.0 5.0 0.0 2.0 5.0 10.5
Set K E TA Pet Sideout 1 8 7 25 040 14-24 2 13 2 25 .440 17-25 3 11 4 23 .304 14-24  ## BYU 1 Benson, Luke 4 Stanley, Jon Wooser, Trent 10 Julien, Gavin 13 Browne, Kupono 15 Adam, Bernardo 15 Gant, Ethan 21 Taylor, Teon 22 Ramanis, Miks TEAM Totals Attack By Set	58% 68% 1 2 3 4 5 8 8 8 8 8 8 8 8 8 8 8 8 8 8 8 8 8 8	3 1 3 3 2 3 3 1 3 3 1 3 3	7 3 3 1 1 3	E TA 1 21	Pct .762 .000 .143 .000 1.000 .111 .286 .000	Ast E	Set Fir TA . 3	.000 .000 .484 1.000 .000 1.000 .333 .000 .500 1.000	SA	3) Ser 3 1 1 3 . 2 1 2	19 25 TA 12	2 21 25 750 333 3889 700 000 000 900 333 3000	Per 0 15 	RE PC	t Dig 7 0 3 0 2 0 1 0 2 0 4 0 .	BS	Tes 3-1, 1-0, Block BA 1	BE	BHE	Pts 17.5 0.0 4.0 3.5 2.0 5.0 0.0 2.0 5.0 10.5 0.0
Set K E TA Pet Sideout 1 8 7 25 040 14-24 2 13 2 25 440 17-25 3 11 4 23 304 14-24  ### Benson, Luke 4 Stanley, Jon 7 Haine, Noa 9 Moser, Trent 10 Julien, Gavin 13 Browne, Kupnon 15 Adam, Bernardo 19 Gant, Ethan 21 Taylor, Teon 22 Ramanis, Miks TEAM Totala  Attack By Set 8 K E TA Pet Sideout	58% 68% 58% 1 ② 3 4 5	3 1 3 3 2 3 3 1 3 3 1 3 3	7 3 3 1 1 3	E TA 1 21	Pct .762 .000 .143 .000 1.000 .111 .286 .000	Ast E	Set Fir TA . 3	.000 .000 .484 1.000 .000 1.000 .333 .000 .500 1.000	SA	3) Ser 3 1 1 3 . 2 1 2	19 25 TA 12	2 21 25 750 333 3889 700 000 000 900 333 3000	Per 0 15 	Beception RE Po . 1.000000001.001.001.001.001.001.001.001.00	t Dig 7 0 3 0 2 0 1 0 2 0 4 0 .	BS	Tes 3-1, 1-0, Block BA 1	BE	BHE	Pts 17.5 0.0 4.0 3.5 2.0 5.0 0.0 2.0 5.0 10.5 0.0
Set K   E TA   Pet Sideout     1 8 7 25 040 14-24     2 13 2 25 440 17-25     3 11 4 23 304 14-24     4 28 3 304 14-24     5 18 3 2 25 440 17-25     5 18 3 2 25 440 17-25     6 18 3 2 25 440 17-25     7 18 3 2 3 304 14-24     8 18 2 3 304 14-24     8 18 2 3 3 304 14-24     9 18 3 3 3 3 3 3 3 3 3 3 3 3 3 3 3 3 3 3	58% 68% 58% 1 ② 3 4 5	3 1 3 3 2 3 3 1 3 3 1 3 3	7 3 3 1 1 3	E TA 1 21	Ba Ba BY	Ast E	Set Fir TA . 3	.000 .000 .484 1.000 .000 1.000 .333 .000 .500 1.000 .000	SA	3) Ser SE 3 1 1 3	19 25 vve TA 112 6 6 9 9 110 110 110 110 110 110 110 110 110	2 21 25 750 333 3889 700 000 000 000 000 333 000 322	Per 0 15 	Beception RE Po . 1.000000001.001.001.001.001.001.001.001.00	t Dig 7 0 3 0 2 0 1 0 2 0 4 0 .	BS	Tes 3-1, 1-0, Block BA 1	BE	BHE	Pts 17.5 0.0 4.0 3.5 2.0 5.0 0.0 2.0 5.0 10.5 0.0
Set K   E TA Pet Sideout	58% 68% 58% 1 ② 3 4 5 8 8 8 8 8 8 8 8 8 8 8 8 8 8 8 8 8 8	3 1 3 3 2 3 3 1 3 3 1 3 3	7 3 3 1 1 3	E TA 1 21	Ba By Pot For	Ast E	Set Set TA	.000 .000 .484 1.000 .000 1.000 .333 .000 .500 1.000 .000 .487	SA	3) Ser 3 1 1 3 . 2 . 1 2 . 13	19 25 vve TA 112 6 6 9 9 110 110 110 110 110 110 110 110 110	2 21 25 750 333 389 700 000 000 000 000 333 000 322	Rec 0 15	RE Po . 1.00	t Dig 7 0 3 0 2 0 1 0 2 0 4 0 .	BS	Tea 3-1, 1-0, Block BA 1	BE	BHE	Pts 17.5 0.0 4.0 3.5 2.0 5.0 0.0 2.0 5.0 10.5 0.0
Set K   E TA   Pet Sideout     1 8 7 25 040 14-24     2 13 2 25 440 17-25     3 11 4 23 304 14-24     4 28 3 304 14-24     5 18 3 2 25 440 17-25     5 18 3 2 25 440 17-25     6 18 3 2 25 440 17-25     7 18 3 2 3 304 14-24     8 18 2 3 304 14-24     8 18 2 3 3 304 14-24     9 18 3 3 3 3 3 3 3 3 3 3 3 3 3 3 3 3 3 3	58% 68% 58% 1 ② 3 4 5	3 1 3 3 2 3 3 1 3 3 1 3 3	7 3 3 1 1 3	E TA 1 21	Ba Ba BY Pct	Ast E	Set TT TA	.000 .000 .484 1.000 .000 1.000 .333 .000 .500 1.000 .000 .487	SA	3) Ser 3 1 1 3 . 2 . 1 2 . 13	19 25 ve TA 112 6 6 9 9 110 110 110 110 110 110 110 110 110	2 21 25 750 333 389 700 000 000 000 000 333 000 322	Rec 0 15	RE Po . 1.00	t Dig 7	BS	Tea 3-1, 1-0, Block BA 1	BE	BHE	Pts 17.5 0.0 4.0 3.5 2.0 5.0 0.0 2.0 5.0 10.5 0.0
Set K   E TA Pet Sideout	58% 68% 58% 1 ② 3 4 5 8 8 8 8 8 8 8 8 8 8 8 8 8 8 8 8 8 8	3 1 3 3 2 3 3 1 3 3 1 3 3	7 3 3 1 1 3	E TA 1 21	Ba Ba BY Pct	Ast E	Set TT TA	.000 .000 .484 1.000 .000 1.000 .333 .000 .500 1.000 .000 .487	SA	3) Ser 3 1 1 3 . 2 . 1 2 . 13	19 25 ve TA 112 6 6 9 9 110 110 110 110 110 110 110 110 110	2 21 25 750 333 389 700 000 000 000 000 333 000 322	Rec 0 15	3 3 5 5 5 5 5 5 5 5 5 5 5 5 5 5 5 5 5 5	t Dig 7	BS	Tea 3-1, 1-0, Block BA 1	BE	BHE	Pts 17.5 0.0 4.0 3.5 2.0 5.0 0.0 2.0 5.0 10.5 0.0
Set K   E TA Pet Sideout	58% 68% 58% 1 ② 3 4 5 8 8 8 8 8 8 8 8 8 8 8 8 8 8 8 8 8 8	3 1 3 3 2 3 3 1 3 3 1 3 3	7 3 3 1 1 3	E TA 1 21	Ba Bay Bay Bay Bay Bay Bay Bay Bay Bay B	Ast E	Set TA	.000 .000 .484 1.000 .000 1.000 .333 .000 .500 1.000 .487 Smith	SA	3) Ser SE 3 1 1 3	19 25 vve TA 112 6 9 110 .	2 21 25 750 333 389 700 000 000 000 000 333 000 322	Rec 0 15	3 3 5 5 5 5 5 5 5 5 5 5 5 5 5 5 5 5 5 5	t Dig ) 7 ) 3 ) 2 ) 1 ) 2 ) 4 ) 1 ) 4 ) 2 ) 24 BLO	BS	Tea 3-1, 1-0, Block BA 1	BE	BHE	Pts 17.5 0.0 4.0 3.5 2.0 5.0 0.0 2.0 5.0 10.5 0.0

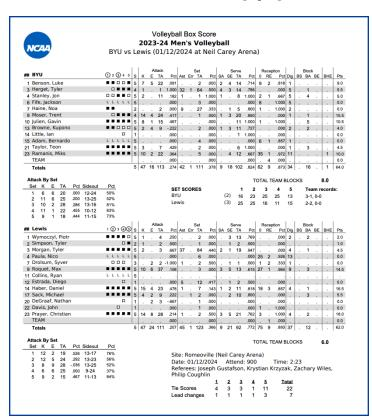
## GAME ONE VS BALL STATE (1/5): 3-0 WIN



## GAME THREE @ LOYOLA (1/11): 3-2 WIN



## GAME TWO VS BALL STATE (1/6): 3-0 WIN



GAME FOUR @ LEWIS (1/13): 3-2 LOSS



## Volleyball Box Score 2022-23 Men's Volleyball

UC Santa Barbara vs BYU (02/11/2023 at Smith Fieldhouse)

				At	tack			5	Set			S	erve		R	ecep	tion			Block			
## UC Santa Barbara	1 ② 3 ④ 5	S	K	Е	TA	Pct	Ast	Err	TA	Pct	SA	SE	TA	Pct	0	RE	Pct	Dig	BS	BA	BE	BHE	Pts
4 Barnett, Rees		2	5	2	14	.214			2	.000		2	4	.500			.000	1		1			5.5
6 Todorov, Donovan		4	4	1	6	.500				.000		3	12	.750			.000	3		4	2		6.0
7 Coordt, Ben		3	6		12	.500			2	.000			9	1.000	12		1.000	9			1		6.0
9 Wilcox, Ryan		4	12	4	30	.267	1		6	.167	1	5	14	.643	29	3	.906	3				1	13.0
10 Meister, Sam		4	4	1	8	.375			4	.000	1	3	12	.750			.000			2	1		6.0
11 Lang, Dominic		1				.000				.000		1	1	.000			.000						0.0
12 Chalmers, Dayne		2	2	3	8	125			1	.000		3	6	.500	7	1	.875	4		1			2.5
13 Baglio, Greg		1				.000				.000		1	2	.500			.000						0.0
16 Dunn, Conor		3			2	.000	22	1	44	.500			8	1.000			.000	4	١.	2			1.0
18 Walmer, Jack		2				.000	12		35	.343		1	7	.857			.000	3		2			1.0
21 Amoruso, Nick		3	5	2	16	.188			2	.000		1	7	.857			.000	2	١.	1	1	1	5.5
22 Gordon, Max	LLLL	4				.000	2		8	.250				.000	20		1.000	9					0.0
TEAM						.000				.000				.000			.000						0.0
Totals		4	38	13	96	.260	37	1	104	.356	2	20	82	.756	68	4	.944	38		13	5	2	46.5

	Atta	k By	Set	t										TC	TAL 7	ГЕАМ В	LOCKS	6	6.5
_	Set	K	Е	TA	Pct	Sideout	Pct			SET SCO	DES		1	2	3	4		Team re	corde
	1		4	21	.286	16-25	64%			UC Santa		(1)	19	20	25	17		2-9, 0-0	corus.
	2	7 13	3 2	23 25	.174 .440	15-24 17-20	62% 85%			BYU		(3)	25	25	19	25		8-2. 0-0	
	-	8	4		.148		54%					, ,						0 =, 0 0	
									Attack		Set	S	erve		Rece	eption		Block	

				AI	tack				Set			S	erve		K	ecep	tion			RIOCK	(		
## BYU	1 2 3 4 5	S	K	Ε	TA	Pct	Ast	Err	TA	Pct	SA	SE	TΑ	Pct	0	RE	Pct	Dig	BS	BA	BE	BHE	Pts
3 Browne, Kupono		4	3	2	7	.143			1	.000			6	1.000			.000	2					3.0
4 Stanley, Jon		4				.000				.000			4	1.000			.000						0.0
7 Hughes, Heath		4	1		2	.500	46		101	.455	1	3	26	.885			.000	15		1			2.5
9 Moser, Trent		4	15	5	30	.333			1	.000		6	14	.571	25	1	.962	4		1			15.5
10 Julien, Gavin		4	5	3	17	.118			1	.000			5	1.000			.000	1		2			6.0
12 Worthington, Mitchel	LLLL	4				.000	2		8	.250				.000	13		1.000	5					0.0
13 Cherfan, Anthony		3	9	5	23	.174				.000	1	5	10	.500		1	.000	1		3			11.5
18 Adam, Bernardo		1				.000				.000		1	1	.000			.000						0.0
21 Taylor, Teon		4	2	1	6	.167	1		2	.500			10	1.000			.000	3		4			4.0
23 Ramanis, Miks		4	19	2	35	.486	1	1	6	.167	2	6	17	.647	22		1.000	5		2		1	22.0
TEAM						.000				.000				.000			.000						0.0
Totals		4	54	18	120	.300	50	1	120	.417	4	21	93	.774	60	2	.968	36		13		1	64.5

Attack By	/ Set	t			TOTAL TEAM BLOCKS	6.5
Set K	Ε	TA	Pct Sideout	Pct		0.0

1 15 3 23 .522 16-19 2 13 4 29 .310 16-21 Site: Provo (Smith Fieldhouse) 76% Date: 02/11/2023 Attend: 3785 Time: 0:03 3 9 8 33 .030 16-24 66%

Referees: Mike Farish, Daphne Nelson, James Rees, Jeff Merrell

	1	2	<u>3</u>	<u>4</u>	<u>Total</u>
Tie Scores	3	1	5	1	10
Lead changes	0	1	2	0	3

84%

77%

4 17 3 35 .400 14-18

## BYU MEN'S VOLLEYBALL 2024 HEADSHOTS | | 28



#1 • Luke Benson



#2 • Kyle Saurer Fr. • Setter



#3 • Tyler Herget So. • Setter



#4 • Jon Stanley



#5 • Tyler Watts So. • Middle Blocke



#6 • Jackson Fife



#7 • Noa Haine







#10 • Gavin Julien







#14 • Ian Little So. • Opposite Hitter



#15 • Bernardo Adam So. • Outside Hitter



#19 • Ethan Gant So. • Middle Blocker



#20• Cooper Jarman So. • Setter





#22 • Jack Sutton So. • Outside Hitter



#23 • Miks Ramanis Jr. • Outside Hitter



#24 • Brigham Spilsbury So. • Outside Hitter

