# 2024 BYU MEN'S VOLLEYBALL MEDIA GUIDE







**紹SCHEDULE** 

JAN 5-6 BALL STATE

JAN 11 @ LOYOLA-CHICAGO

AN 13 @ LEWIS

JAN 19-20 @ SANTA BARBARA

JAN 22-23 PRINCETON

JAN 26-27 UC IRVINE

FEB 8, 10 LONG ISLAND

FEB 16-17 GRAND CANYON

FEB 23-24 UCLA

MAR 8-9 @ STANFORD

MAR 22-23 @ PEPPERDINE

MAR 29-30 CONCORDIA-IRVINE

APR 5-6 @USC



# TABLE OF CONTENTS





# x NATIONAL CHAMPS

Nineteen ninety-one, two-thousand and one, two-thousand and four

#### **HEAD COACH SHAWN OLMSTEAD**

IS A TWO-TIME NATIONAL CHAMPION AND AS THE HEAD COACH HAS ADVANCED BYU TO THE NATIONAL CHAMPIONSHIP MATCH IN 2016, 2017 AND 2021. HE ALSO HAS THE 2ND HIGHEST WINNING PERCENTAGE OUT OF ALL ACTIVE NCAA DI MEN'S VOLLEYBALL HEAD COACHES.





### MPSF CHAMPIONSHIPS

1991, 2001, 2004, 2013, 2014, 2016, 2018, 2021







# BYU ATHLETICS HALL OF FAME

The three National Championship teams from BYU men's volleyball (1999, 2001 and 2004) were inducted into the BYU Athletics Hall of Fame in September 2023 at BYU's 46th Annual Induction Banquet. The teams were then honored at halftime during the BYU vs Sam Houston football game in LaVell Edwards Stadium on September 2, 2023.

BYU has won a total of 12 national championships in NCAA competition history, with men's volleyball earning 25% of those titles. Current BYU men's volleyball head coach Shawn Olmstead helped the Cougars to National Championships in 2001 and 2004 as a libero.



# 1999

The National Championship was the perfect ending to a 1999 season, marked by unprecedented success. It took Carl McGown just 10 years to assemble one of the greatest collegiate volleyball teams ever, posting a record of 30-1 in 1999. The Cougars were able to avenge their only loss of the season by defeating Long Beach State to capture the university's first-ever volleyball national championship. For his efforts, McGown was named the 1999 AVCA National Coach of the Year.

After compiling a 25-1 regular-season mark, BYU defeated Pacific, Hawaii and USC to win its first MPSF title and advance to the NCAA Final Four for the first time in history.




### 2001

Led by seniors Mac Wilson and Scott Bunker, the BYU Men's Volleyball team knocked off 18-time National Champs UCLA in 2001.

After defeating Penn State 3-1 in the semi finals, BYU swept the Bruins 3–0, marking the 15th three-game sweep for the Cougars during the 2001 season. The 2001 team was the most decorated in BYU history.

The team finished with a record of 23–4, the second-highest winning total in school history. Coach Carl McGown was honored a second time as the AVA National Coach of the year, while Hector Lebron was named Volleyball Magazine National Player of the Year.



# 2004

The Cougars set a new school record of 21-straight victories and spent 10-straight weeks ranked No.1 in the nation. BYU head coach Tom Peterson also made NCAA history by becoming the first men's volleyball coach to win a National Championship with two different schools. Peterson led Penn State to a national title in 1994.

With the 15-30, 30-18, 20-30, 32-30, 19-17 win over Long Beach in the finals, the Cougars finished the year with a 29-4 record — the second highest single-season win total in BYU history.

#### BYU vs Long Island

Games 11 + 12. BYU vs Long Island. February 8 and February 10. 7 p.m. MST. Provo, UT. Live coverage on BYUtv.



VS



7-3
9th
19-7
Shawn Olmstead
159-60 (.726)
Luke Benson (111)
Gavin Julien (33.0)
Tyler Herget (266)
Benson/Herget (45)
Luke Benson (13)
Luke Benson (132.0)
Teon Taylor (.449)

2024 Record
AVCA Poll
2023 Record
Head Coach
Coach's Record
Top Kills
Top Blocks
Top Assists
Top Digs
Top Aces
Top Points
Top Attack %

3-6 Not Ranked 19-11 Kai Dugquem 22-17 (.564) Kale Spencer (76) Arthur Sueur (33.0) Roei Horovitz (126) Gio Collazo (45) Gio Collazo (11) Kale Spencer (94.0) Kasey Clouet (.416)

#### **Series History**

Overall	0-0
Home	0-0
Away	0-0
Neutral Site	0-0
Olmstead vs. LIU	N/A
Last Meeting	N/A
Last BYU Win	N/A
Last LIU Win	N/A

#### 2024 Team Stats

BYU		Category		LTU
438		Kills	0	315
11.53		Kills per Set	0	10.2
.301			_	.200
	•	Hitting Percentage	0	
75.0	•	Blocks	0	66.5
1.97	0	Blocks per Set	0	2.1
416	•	Assists	0	298
52	•	Service Aces	0	46
296		Digs	0	276



#### **BYU Game Notes**

#### Home Games After a Bye-Week

After a bye-week, BYU hosts Long Island University on Thursday, February 8 and Saturday, February 10 in Provo. Both games are scheduled for 7 p.m. MST, with the broadcast streaming live on BYUtv and byutv.org.

#### In the Rankings

After two losses against No. 7 UC Irvine, the Cougars dropped one spot to No. 9 in the AVCA Coaches Poll released on Jan. 29th. BYU has been ranked in the top-10 since February 6, 2023.

#### Teon Taylor named MPSF Defensive Player of the Week

Taylor led the Cougars in blocks with 18 through four matches against No. 14 Princeton and No. 7 UC Irvine (Jan. 22-27), averaging 1.20 blocks per set. Against UC Irvine on Friday, Taylor led all players in blocks with eight total, a new season-high. The next night, he led BYU in blocks with five. It was the fourth career MPSF weekly award for Taylor.

#### Career-Highs Against UC Irvine

BYU dropped two games against No. 7 UC Irvine amidst multiple Cougars garnering career best performances.

Outside hitter Miks Raminis had a career high five service aces on Saturday which is tied for No. 8 all-time for most in a single match in the BYU men's volleyball rally scoring era. Luke Benson also tied his kills career high of 21 in the match, hitting .229 on the night. Libero Jackson Fife recorded a career high 11 digs as well. Setter Tyler Hergert achieved a career high and individual season high 51 assists through Saturday's contest, and a career high four blocks.

#### Single-Match Hitting Percentage (min. 20 attempts)

Against Ball State on Jan. 5th, Luke Benson finished with a .762 hitting percentage. His performance leads the NCAA in a single-match so far in the 2024 season.

#### First Matchup between Cougars and Sharks

The Long Island Sharks and BYU Cougars will face each other for the first time in NCAA history this week.

#### Third Season for the Sharks

Long Island University added a men's volleyball program beginning in the 2022 season. Long Island is a private university located in the New York City borough of Brooklyn with an enrollment of about 15,500 students. The school's 35 athletics teams, which are nicknamed the Sharks, compete in NCAA Division I and have won a combined 23 national championships.

#### **2023 NCAA Tournament results**

First Round	Ohio State vs King (TN) Ohio State won 3-0
	Long Beach State vs GCU
	Penn State vs Ohio State Penn State won 3-1
	#1 UCLA vs Long Beach State UCLA won 3-0
	#2 Hawaii vs Penn State
Results	Hawaii won 3-2

#### Long Island Highlight

Long Island is 3-6 on the season, coming off a five-set loss to NJIT.

The Sharks have faced two teams that BYU has also faced so far this season: Loyola Chicago and Lewis. The Sharks fell 3-0 to Loyola in Illinois on January 26th. The following day on January 27th, the Sharks defeated Lewis 3-1 in Neil Carey Arena for their first win over a ranked opponent in program history. The Cougars fell to Lewis in five sets on Sat., Jan. 13 earlier this season.

The Sharks are led by sophomore opposite/outside hitter Kale Spencer who has 76 kills and eight service aces. Spencer was named NEC Player of the Week on Jan. 30.

Middle blocker Arthur Sueur has been named NEC Defensive Player of the Week twice this season, averaging 1.14 blocks per set.

#### Last Non-Conference Matchup of 2024

This week's pair of games against Long Island are the last non-conference matchups for the Cougars in 2024.

BYU men's volleyball has been a member of the Mountain Pacific Sports Federation since 1993 and are eight-time conference champions, with the last taking place in 2021.

Later this month, the Cougars host Grand Canyon University and UCLA who have both been consistently ranked in the top-five this year.

#### 2024 Schedule

#### Overall 7-3 | Home 4-2 | Away 3-1 | MPSF 0-0

#### **January**

5 vs. Ball State   7 PM   BYUtv   Provo, UT
6 vs. Ball State   7 PM   BYUtv   Provo, UT
11 at Loyola Chicago   7 PM   Chicago, IL
13 at Lewis   7 PM   Romeoville, IL
19 at UCSB   6 PM   Santa Barbara, CA
20 at UCSB   6 PM   Santa Barbara, CA
22vs. Princeton   7 PM   BYUtv   Provo, UT
23 vs. Princeton   7 PM   BYUtv   Provo, UT
26vs. UC Irvine   7 PM   BYUtv   Provo, UT
27vs. UC Irvine   7 PM   BYUtv   Provo, UT

#### **February**

8 vs. Long Island   7 PM   BYUtv   Provo, UT
10 vs. Long Island   7 PM   BYUtv   Provo, UT
16 vs. GCU   7 PM   BYUtv   Provo, UT
17 vs. GCU   7 PM   BYUtv   Provo, UT
23vs. UCLA   7 PM   BYUtv   Provo, UT
24vs. UCLA   7 PM   BYUtv   Provo, UT

#### March

8 at Stanford   7 PM   Stanford, CA
9 at Stanford   6 PM   Stanford, CA
22 at Pepperdine   6 PM   Malibu, CA
23 at Pepperdine   5 PM   Malibu, CA
29 vs. CUI   7 PM   BYUtv   Provo, U
30vs. CUI   7 PM   BYUtv   Provo, U

#### April

5	vs. USC	7 PM	BYUTV	Provo, UT
6	vs. USC	7 PM	BYUTV	Provo, UT
17-20	. MPSF T	ournan	nent   St	anford. CA

#### May

Home games

Z-4NCAA IUUIIIdIIIEIILI LUIIU DEGLII.	2-4	NCAA Tournament	Long Beach.	CA
---------------------------------------	-----	-----------------	-------------	----

Wins are in bold All times listed are local to site MPSF and NCAA Tournament games are underlined

nome games
Neutral games
Away games
Total regular season games 24
All-time home record (through 2023) 394-92
All-time away record (through 2023) 230-168

All-time neutral record (through 2023). . . . . . . 35-24

#### 2024 Season Preview

BYU men's volleyball achieved a perfect 14-0 home record in the Smith Fieldhouse for the first time since 2014.

Head coach Shawn Olmstead accomplished 150 career wins as the BYU men's volleyball head coach when the Cougars defeated Stanford in four sets on April 14, 2023.

The Cougars bring back outside hitter Miks Ramanis who was an All-American honorable mention by the American Volleyball Coaches Association as part of its 2023 awards. It was the sophomore's first honor from the AVCA. Ramanis was also named to the 2023 All-MPSF First Team. Middle blocker Gavin Julien was named 2023 All-MPSF Honorable Mention and Trent Moser was named to the 2023 MPSF All-Freshman Team. Both Julien and Moser return in 2024.

During the summer, Trent Moser traveled with USA Volleyball to South America and West Asia on the U.S. Men's U21 National Team. The team earned silver in the 2023 Pan American Cup in Cuba and landed in 13th place at the 2023 Men's U21 World Championship in Bahrain. In the championship match against Cuba at the Pan American Cup, Moser tallied 23 kills on a .304 clip.

On the defensive side, junior middle blocker Teon Taylor returns as a 2023 finalist for Off the Block's Blocker of the Year, finishing the 2023 season with a career-high of 14 solo blocks and 135 total blocks. Taylor was also named a Preseason Second-Team All-American by OTB.

BYU finished in fifth for most blocks per set with an average of 2.39 blocks per set, totaling 102 blocks as a team in the 2023 season.

Overall, the Cougars were ranked for 12 consecutive weeks in the 2023 campaign. BYU held a top-10 ranking in the AVCA Coaches Poll for all but four weeks during the regular season. The Cougars entered the 2023 season unranked.

BYU led the MPSF in attendance, with an average of 3,890 fans per home game. BYU led the nation in percentage capacity, with home games averaging 77.79% full attendance in 2023. BYU drew 5,071 fans at its home game against Ohio State in the Smith Fieldhouse, for a top-two attendance record in the last five years.

The team finished with 1,220 kills, 1,157 assists, 117 aces, 786 digs and 259 blocks in 2023.



#### **Quick Facts**

Location
Enrollment
Nickname
Colors
Colors
University President C. Shane Reese Athletics Director Tom Holmoe Head Coach Shawn Olmstead Conference Mountain Pacific Sports Federation
Athletics Director Tom Holmoe Head Coach Shawn Olmstead Conference Mountain Pacific Sports Federation
Head Coach Shawn Olmstead Conference Mountain Pacific Sports Federation
Conference Mountain Pacific Sports Federation
Home Court Smith Fieldhouse
Capacity
Surface Teraflex
First Year of Men's Volleyball 1990
Overall Record
Last Five Years Record (2019-2023)
National Championships
1999, 2001, 2004
National Championship Appearances 8
1999, 2001, 2003, 2004, 2013, 2016, 2017, 2021
MPSF Championships
1991, 2001, 2004, 2013, 2014, 2016, 2018, 2021
First Team All-Americans
23 players, 34 times
First Team All-Conference
25 players, 44 times
NCAA Tournament Apperances
The second secon

#### **Athletic Communications**

Sports Information Director	Lauren Inomas Bosco
Email	mvolleyball_sid@byu.edu
Phone	208-850-1502
Twitter	@lauren_amanda13

#### 

#### **Alphabetical Roster**

#### **Numerical Roster**

# LAST, First
15 ADAM, Bernardo
1 BENSON, Luke
11 BRADY, Jared
13 BROWNE, Kupono
6 FIFE, Jackson
19 GANT, Ethan
7 HAINE, Noa
3 HERGET, Tyler
20 JARMAN, Cooper
10 JULIEN, Gavin
14 LITTLE, lan
9 MOSER, Tren
23 RAMANIS, Miks
2 SAURER, Kyle
8 SORENSON, Caleb
24 SPLISBURY, Brigham
4 STANLEY, Jon
22 SUTTON, Jack
21 TAYLOR, Teon
5 WATTS, Tyler

#	Name	Pos.	Class	Hometown
1	Luke Benson	OH	Jr.	Newbury Park, Calif.
2	Kyle Saurer	S	Fr.	Elgin, Illinois
3	Tyler Herget	S	So.	Darien, Connecticut
4	Jon Stanley	L	Sr.	Honolulu, Hawaii
5	Tyler Watts	MB	So.	Gilbert, Arizona
6	Jackson Fife	L	So.	Los Angeles, Calif.
7	Noa Haine	S	Jr.	Honolulu, Hawaii
8	Caleb Sorenson	MB	Fr.	Wheaton, Illinois
9	Trent Moser	OH	So.	Gilbert, Arizona
10	Gavin Julien	MB	Sr.	Whitefish Bay, Wis.
11	Jared Brady	OH	So.	Las Vegas, Nevada
13	Kupono Browne	OPP	Sr.	Honolulu, Hawaii
14	lan Little	OH	So.	Temecula, Calif.
15	Bernardo Adam	L	So.	Santa Catarina, Brazil
19	Ethan Gant	MB	So.	Laguna Hills, Calif
20	Cooper Jarman	S	So.	Las Vegas, Nevada
21	Teon Taylor	MB	Jr.	Las Vegas, Nevada
22	Jack Sutton	OH	So.	San Diego, Calif.
23	Miks Ramanis	OH	Jr.	Walnut Creek, Calif.
24	Brigham Spilsbury	OH	So.	Mesa, Arizona

	Previous School
	Newbury Park High School
	Elgin Academy
	Penn State University
	Kaiser High School
	Benedictine University Mesa
	Palo Verde High School
	Punahou School
	Wheaton North High School
	Gilbert High School
	Whitefish Bay High School
	Palo Verde High Schooll
	Stanford University
	Temecula Valley High School
	Colégio de Aplicação Univali
	Laguna Hills High School
	Palo Verde High School
	Centennial High School
	Rancho Bernardo High School
	Northgate High School
	Mesa High School
6	y Uamatawa

#### **Coaching Staff**

Head Coach	Shawn Olmstead
Assistant Coach	Devin Young
Assistant Coach	Otavio Souza
Director of Operations	. Aubrey Rushing

#### **Support Staff**

Deputy Athletic Director Brian Santiago
Athletic Trainer Blaine Empey
Strength & Conditioning Turreal Moore
Equipment Chris Anderson
Communications Lauren Thomas Bosco
Marketing Katelyn Williams
Social Media Sophie Candland
Creative ContentBen Thornock
Director of Events R.J. Mattei
Academics Bryan Walker

#### **Pronunciations**

NOA HAINE	No-uh Hane
MIKS RAMANIS	Mix raw-men-iss
KUPONO BROWNE	Koo-poe-no Brown
(Jackson) FIFE	Rhymes with "life"
(Trent) MOSER Rh	nymes with "closure"
TEON (Taylor)	Tee-on
(Kyle) SAURER	. Sounds like "sour"
OTAVIO SOUZAOI	h-tah-vee-o Soh-zah
Find audio clips on byucougars.com/sport	ts/mens-vollevhall/roster

#### By Position

Libero (3)

2.00.0 (0)
Jackson Fife Fr.
Bernardo Adam So.
Jon Stanley Sr.
Middle Blocker (5)
Caleb Sorenson Fr.
Ethan Gant Fr.
Tyler WattsSo.
Teon Taylor Jr
Gavin Julien Sr.
Opposite Hitter (3)
lan Little
Kupono Browne Sr.
Outside Hitter (5)
Trent Moser So.
Jared Brady So.
Brigham Spilsbury So
Luke BensonJr.
Miks Ramanis Jr.
Jack Sutton So.
3400 3400 11 11 11 11 11 11 11 11 11 11 11 11 1
Setter (4)
Kyle Saurer Fr.
Tyler Herget So.
Tyler rierget

#### By Class

Senior (3)

Kupono Browne OPP
Jon Stanley L/DS
Gavin Julien MB
1 1 (0
Junior (4)
Teon Taylor MB
Luke BensonOH
Miks Ramanis OH
Noa Haine
Canhamara (11)
Sophomore (11)
Ethan Gant MB
Tyler Watts MB
Bernardo Adam OH
Jared Brady OH
Trent Moser OH
Brigham Spilsbury OH
Jack SuttonOH
lan Little OPP
Jackson Fife L
Cooper Jarman
Tyler Herget
Frochman (2)
Freshman (2)
Kyle Saurer
Caleb Sorenson MB

#### By Hometown

Arizona (3) Trent Moser. Gilbert Tyler Watts. Gilbert Brigham Spilsbury Mesa
California (5)Jack Sutton.San DiegoLuke Benson.Newbury ParkEthan Gant.Laguna HillsMiks Ramanis.Walnut Creeklan Little.Temecula
Connecticut (1)  Tyler Herget Darien
Hawaii (3) Noa Haine. Honolulu Jon Stanley. Honolulu Kupono Browne Honolulu
Illinois (2)     Kyle Saurer   Elgin     Caleb Sorenson   Wheaton
Nevada (4) Teon Taylor Las Vegas Jared Brady Las Vegas Cooper Jarman Las Vegas Jackson Fife Las Vegas
Wisconsin (1) Gavin Julien Whitefish Bay
International (1) Bernardo Adam Brazil

2024 MPSF Preseason Poll	BYU's Record in 2024 When	Division 1 Winningest Teams
Team (Place)       2023 Record (Overall, MPSF)         UCLA (1)       31-2, 12-0         Stanford (2)       15-13, 6-6         BYU (3)       19-7, 8-4	Overall       .7-3         Conference       .0-0         Nonconference       .7-3         Home       .4-2	The Cougars historically rank among the best in the NCAA. Since BYU's men's volleyball program debut in 1990, the Cougars are one of the most winningest teams of all-time.
GCU (3). 22-8, 6-6 USC (5). 10-16, 3-9 Pepperdine (6). 16-14, 5-7 Concordia (7). 8-19, 2-10	Away       3-1         Neutral       0-0         Largest margin won       25-11 (at Lewis 1/13)	All-time by Percentage*       789         1
2023 MPSF Final Standings  Team (Conference, Overall) MPSF Tourney	Largest by an opponent 16-25 (at Lewis 1/13, twice) Most points won in a set 28-26 (at UCSB 1/19)	4.       Ball State.       .701         5.       Loyola Chicago       .701         6.       Lewis.       .696
1. UCLA (12-0, 31-2)	Playing top-10 ranked opponents1-2 Playing unranked/non top-10 oppponents6-1	7BYU
2. BYU (8-4, 19-7)       Semifinal         3. Grand Canyon (6-6, 22-8)       Semifinal         4. Stanford (6-6, 15-13)       Runner-Up         5. Pepperdine (5-7, 16-14)       Quarterfinal		2
6. USC (3-9, 10-16)	Winning the second set 5-0	4.       UCLA
Team 2024 Overall Record	-	8
1. Long Beach State.       9-0         2. Grand Canyon       9-0         3. Hawaii       7-1         4. UCLA       8-2         5. Stanford       7-1         6. Ohio State       7-2         7. UC Irvine       5-3         8. BYU       7-3         9. Penn State       7-3	Losing the third set. 1-2 Losing the fourth set 0-1  Hitting .250 or better 7-2  Hitting .249 or worse 0-1  Opponent hitting .250 or better 5-2  Opponent hitting .249 or worse 2-1	1.       Long Beach State.       .862         2.       Hawaii.       .855         3.       Lewis.       .729         4.       UCLA.       .713         5.       Pepperdine.       .672         6.       Loyola Chicaho       .672
10. Princeton       6-3         11. Ball State       8-6         12. Pepperdine       7-2         13. Loyola Chicago       5-6         14. Lewis       7-3         15. USC       7-3	Outblocking opponent 5-2 Getting outblocked. 2-1  Monday	10       BYU       .661         All-time by Victories*       1
For the full top-20 rankings this week, go to avca. org/polls.	Thursday 1-0 Friday 2-1 Saturday 2-2	4.       Penn State       1039         5.       Long Beach State       908
2023 vs 2024 Team Information	2023 Team Statistics	10
2023 Record19-7 (.731)2023 Final AVCA Ranking8th2023 Postseason Finish1-1, MPSF Semifinals2023 MPSF Record9-5, 2ndAll-Americans Returning/Lost1/0Starters Returning/Lost6/2Newcomers/True Freshmen5/1	Blocks per set 2.54 (2nd in MPSF, 5th in NCAA) Team Blocks in 5-set match 22 (2nd in NCAA) W-L percentage 19-7 (2nd in MPSF, 10th in NCAA) Assists per set 11.34 (6th in MPSF, 17th in NCAA) Hitting percentage 288 (6th in MPSF, 18th in NCAA) Kills per set 11.96 (6th in MPSF, 20th in NCAA) Highest attendance 5,071 vs Ohio State (3/11)	12 Purdue Fort Wayne 657 13 Stanford 647 14 Lewis 624 15 BYU 623  *minimum of 10 years as a National College institution **minimum of 5 years as a National College institution

<sup>\*</sup>minimum of 10 years as a National College institution \*\*minimum of 5 years as a National College institution

### 2024 Starting Lineups by Position

2.17

2.23

2.24

3.8

3.9

3.22

3.23

3.29 3.30

4.5

4.6

GCU

UCLA

UCLA

CUI

@USC

@USC

@ Stanford

@ Stanford

@ Pepperdine

@ Pepperdine

Date	Opponent	Setter	Libero	OH	OPP	OH	MB	MB
1.5	Ball State	Noa Haine	Bernardo Adam	M. Ramanis	T. Moser	L. Benson	G. Julien	T. Taylor
1.6	Ball State	Noa Haine	Bernardo Adam	M. Ramanis	K. Browne	L. Benson	G. Julien	T. Taylor
1.11	@ Loyola Chicago	Noa Haine	Bernardo Adam	M. Ramanis	K. Browne	L. Benson	G. Julien	T. Taylor
1.13	@ Lewis	Noa Haine	Bernardo Adam	M. Ramanis	K. Browne	L. Benson	G. Julien	T. Taylor
1.19	@ UC Santa Barbara	T. Herget	Bernardo Adam	M. Ramanis	K. Browne	T. Moser	G. Julien	T. Taylor
1.20	@ UC Santa Barbara	T. Herget	Bernardo Adam	M. Ramanis	K. Browne	T. Moser	G. Julien	T. Taylor
1.22	Princeton	T. Herget	Bernardo Adam	M. Ramanis	T. Moser	L. Benson	G. Julien	T. Taylor
1.23	Princeton	T. Herget	Jackson Fife	Jon Stanley	T. Moser	L. Benson	G. Julien	T. Taylor
1.26	UC Irvine	T. Herget	Jackson Fife	M. Ramanis	T. Moser	L. Benson	G. Julien	T. Taylor
1.27	UC Irvine	T. Herget	Jackson Fife	M. Ramanis	T. Moser	L. Benson	G. Julien	T. Taylor
2.8	LIU							
2.10	LIU							
2.16	GCU							

# 2024 Match-by-Match Statistical Leaders

Date	Opponent	Assists	Digs	Hitting % (Min. 10 Att.)	Kills	Aces	Attacks	Blocks
1.5	Ball State	Haine (30)	Luke Benson (7)	Luke Benson (.762)	Luke Benson (17)	Kupono Browne (2)	Luke Benson (21)	T. Taylor (3)
1.6	Ball State	Haine (23)	Luke Benson (7)	Miks Ramanis (.727)	Kupono Browne (9)	Luke Benson (4)	K. Browne (18)	G. Julien (4)
1.11	@ Loyola Chicago	Haine (50)	Bernardo Adam (15)	Teon Taylor (.800)	Luke Benson (21)	Luke Benson (4)	Luke Benson (39)	G. Julien (6)
1.13	@ Lewis	Herget (32)	Miks Ramanis (11)	Gavin Julien (.467)	Trent Moser (14)	Tyler Herget (4)	Trent Moser (24)	G. Julien (5)
1.19	@ UC Santa Barbara	Herget (45)	Tyler Herget (9)	Luke Benson (.727)	Trent Moser (22)	Kupono Browne (4)	Trent Moser (41)	G. Julien (3)
1.20	@ UC Santa Barbara	Herget (40)	Tyler Herget (5)	Trent Moser (.522)	Trent Moser (14)	Tyler Herget (2)	Ramanis/Moser (23)	Julien/Browne (5)
1.22	Princeton	Herget (27)	Tyler Herget (8)	Luke Benson (.467)	Trent Moser (12)	Luke Benosn (2)	Trent Moser (21)	G. Julien (5)
1.23	Princeton	Herget (33)	Jackson Fife (7)	Luke Benson (.650)	Luke Benson (13)	Four players (1)	Trent Moser (26)	Four players (1)
1.26	UC Irvine	Herget (37)	Trent Moser (8)	Gavin Julien (.364)	Trent Moser (15)	Stanley/Moser (1)	Trent Moser (40)	T. Taylor (8)
1.27	UC Irvine	Herget (51)	Jackson Fife (11)	Gavin Julien (.357)	Luke Benson (21)	Miks Ramanis (5)	Luke Benson (48)	T. Taylor (5)
2.8	LIU							
2.10	LIU							
2.16	GCU							
2.17	GCU							
2.23	UCLA							
2.24	UCLA							

3.8

3.9

3.22

3.23

3.29

3.30

4.5

4.6

@ Stanford

@ Stanford

@ Pepperdine

@ Pepperdine

CUI

CUI

@ USC

@ USC

# 2024 Individual Season Highs - Impact Players

2024 Illulvidual Scason Illylis	impact rayers
#1 Luke Dengan	
#1 Luke Benson	21 (4
Kills	* *
	0.762 (vs Ball State 1/5)
Aces	· · ·
Digs	
Total Blocks	6 (vs UC Irvine 1/26)
#3 Tyler Herget	F1 ( 1161 : 1/97)
Assists	` , ,
Aces	* * *
Digs	
Total Blocks	4 (vs UC Irvine 1/27)
#4 Jon Stanley	
	1 (at Lewis 1/13, vs UCI 1/26)
Kills	4 (vs Princeton 1/23)
Total Blocks	4 (at Lewis 1/13)
#7 Noa Haine	
	50 (at Loyola Chicago 1/11)
Aces	· · · · · · · · · · · · · · · · · · ·
Digs	14 (at Loyola Chicago 1/11)
Total Blocks	2 (at Loyola Chicago 1/11)
#9 Trent Moser	
Kills	, , ,
Hitting % (min. 10 kills)	522 (at UCSB 1/20)
Aces	1 (five times)
Digs	8 (vs UC Irvine 1/26)
Total Blocks	5 (vs UC Irvine 1/26)
#10 Gavin Julien	
Total Blocks	5 (four times)
Solo Blocks	1 (three times)
Block Assists	5 (three times)
Kills	8 (at Lewis 1/13)
Digs	2 (twice)

#13 Kupono Browne	
	13 (at Loyola Chicago 1/11)
Hitting % (min. 10 kills)	, , , ,
Aces	• • • •
Digs	
Total Blocks	5 (at UCSB 1/20)
#15 Bernardo Adam	
Digs	15 (at Loyola Chicago 1/11)
Assists	8 (at Loyola Chicago 1/11)
#19 Ethan Gant	
Kills	2 (vs Ball State 1/5)
Total Blocks	1 (vs Ball State 1/6)
Solo Blocks	0
Block Assists	1 (vs Ball State 1/6)
#21 Teon Taylor	
Total Blocks	8 (vs UC Irvine 1/26)
Solo Blocks	1 (vs Ball State 1/5)
Block Assists	8 (vs UC Irvine 1/26)
	8 (at Loyola Chicago 1/11)
Hitting % (min. 10 kills)	N/A
Digs	2 (twice)
Aces	0
#23 Miks Ramanis	
Kills	16 (vs UC Irvine 1/27)
Hitting % (min. 10 kills)	
Aces	5 (vs UC Irvine 1/27)
Digs	11 (at Lewis 1/13)
Total Blocks	2 (twice)
#6 Jackson Fife	
Digs	
A - 1 - 1	2 (11 11 )



## 2024 Team Game Highs

Attack Percentage	
.455	at UCSB (1/20)
.379	
.370	
.328	vs. Princeton (1/22)
	at UCSB (1/29)
	, ,

Kills	
61	at Loyola Chicago (1/11)
55	vs. UC Irvine (1/27)
49	
47	
46	1 1166D (1/20)

Kills 3-Sets	
46	at UCSB (1/20)
39	vs. Ball State (1/5)
37	vs. Princeton (1/23)
31	
29	vs. Ball State (1/6)

Kills 4-Sets	
49	at UCSB (1/19)
	vs UC Irvine (1/27)

VIII2 ユースに2	
61	at Loyola Chicago (1/11)
55	vs UC Irvine (1/27)
47	

Total Attempts	
137	vs UC Irvine (1/27)
126	at Loyola Chicago (1/11)
113	at Lewis (1/13)
112	vs UC Irvine (1/26)
101	at UCSB (1/19)

Assists	
60	at Loyola Chicago (1/11)
51	vs. UC Irvine (1/27)
49	at UCSB (1/19)
44	
42	· ,
72	at LCWIS (I/ IS)
Dime.	
Digs	
47	at Loyola Chicago (1/11)
45	vs. UC Irvine (1/27)
Aces	
9	at Lewis (1/13)
7	at UCSB (1/19)
7	* * *
7	v3. OC II VIIIC (1/21)
Blocks	
12.5	vs. UC Irvine (1/26)
9.5	at Loyola Chicago (1/11)
9.0	vs. Princeton (1/22)
	(4, ==)







#### **Coaching History**

2016-present	Head Coach, BYU
2011-14	Head Coach (WVB), BYU
2008-10	. Assistant Coach (WVB), BYU
2006-07	. Assistant Coach, Utah State
2005	Assistant Coach, Cal Poly
2004	Volunteer Coach, Utah Valley

#### **College**

2000-04..... Brigham Young University

#### **Collegiate Career Highlights**

Helped BYU win National Championships in 2001 and 2004, along with a national runner-up finish in 2003. During his senior season in 2004, Olmstead recorded the third-most digs in a single season in school history with 230. Overall, he recorded 320 digs in his career.

#### **High School Highlights**

Played volleyball at Carpinteria High School. He was named the high school league's MVP during his senior season. Set a school record with 47 kills in a match.

#### Year-by-Year

Year	Record	Pct.	MPSF	Pct.
2016	27-4	.871	19-3	.864
2017	26-5	.839	18-2	.889
2018	22-7	.759	10-2	.833
2019	13-12	.520	6-6	.500
2020	17-1	.944	6-0	1.00
2021	20-4	.833	19-3	.864
2022	8-17	.320	3-9	.250
2023	19-7	.731	8-4	.667
TOTALS	152-57	.727	89-29	.754

#### **Conference Championships**

MPSF Champs...... Three (2016, 2018, 2021)

# SHAWN OLMSTEAD

Shawn Olmstead has been the head coach of the BYU Men's Volleyball program since 2015, with the 2016 season being his first. Olmstead has advanced BYU to the national championship match of the NCAA Tournament three times so far in his coaching career: 2016, 2017 and 2021. He also helped BYU to three-straight NCAA Final Four appearances for the first time in program history from 2016-2018. Olmstead led BYU to three MPSF regular-season titles in his first three season as head coach from 2016-2018 as well. Along with this, he guided BYU to three MPSF Tournament championships in 2016, 2018 and 2021. He is a four-time MPSF Coach of the Year (2016, 2018, 2020, 2021). Nine athletes that he has coached are All-Americans, with a total of 19 AVCA All-America honors. At the end of the 2020 season, his winning percentage of .784 (105-29) is the highest of any active men's volleyball coach in the NCAA Division I-II. Olmstead coached BYU to a winning record for six years in-a-row (2016-2021) at the helm of the program. For the first time since 1996 in BYU Men's Volleyball history, the Cougars finished with a losing record last season in 2022. When asked about the 2022 season, Olmstead said, "I was proud of our team and the way they stayed the course throughout the entire season. It was a difficult season no doubt as it relates to overall wins and losses. Despite this, the team never hung their heads and never shied away from the task at hand. I'm proud of them for that. The amount of gratitude we have as a coaching staff for them and their heart, can't be put into words." Two seasons prior, Olmstead and the Cougars got their magical 2020 season devistatingly cut short due to the COVID-19 pandemic. During that time, Olmstead guided BYU to a 17-1 (6-0 MPSF) record and No. 1 national ranking. He also coached the AVCA National Player in 2020 as well, Gabi Garcia Fernandez. Throughout Olmstead's career, he's coached six AVCA First Team All-Americans, namely Gabi Garcia Fernandez (2021, 20), Davide Gardini (2020, 21, 22), Wil Stanley (2020), Brenden Sander (2018, 16), Ben Patch (2016) and Jake Langlois (2017). In his first year with the men's volleyball team, Olmstead coached the squad to the national championship match of the 2016 NCAA Tournament. He led his team to an outright MPSF regular-season and tournament title while being named the 2016 MPSF Coach of the Year. The Cougars finished with a 27-4 (19-3) record in 2016.

#### BYU Women's Volleyball Era

Olmstead saw his most successful season as head coach of the BYU women's volleyball team in 2014. He coached BYU to the national championship match of the NCAA tournament for its first time in program history. The Cougars became the first unseeded team in tournament history to make it to the final match. To get there, BYU upset No. 11 Arizona, No. 6 Florida State, No. 14 Nebraska and No. 2 Texas. The Cougars also won an outright West Coast Conference title after Olmstead led his squad to a 16-2 league record. Olmstead coached three All-Americans in 2014, including Jennifer Hamson, Alexa Gray and Amy Boswell. In 2012, Olmstead led the Cougars to their first conference title since 2005 and best season record (28-4) since 1998. Olmstead and the Cougars hosted the first two rounds of the 2012 NCAA tournament before losing in the round of 16 to No. 5 seeded Oregon, who went on to play in the natty against Texas. In 2011, Olmstead's first year as head coach and BYU's first year in the WCC, he led the team to a 21-9 record, its first season with 20 or more wins since 2007.





#### **Director of Operations Aubrey Rushing**

Oversees daily operations and administration for the BYU Men's Volleyball Program including:

- Event management liaison
- Apparel and equipment liaison
- Travel
- Statistician
- Video and compliance coordination
- Alumni relations
- Community support
- Incoming Freshmen matriculation
- Social media and academic liaison.

Education: Bachelor of Science (Southern Utah University)

Hometown: Greenville, North Carolina

Personal: Daughter of BYU Men's Volleyball Alumnus, Chris Rushing and BYU Swim Alumnus, Jeannine Rushing



#### **Assistant Coach Devin Young**


Former Cougar Devin Young joined the BYU men's volleyball team as an assistant coach ahead of the 2019 season. Young played middle blocker for the Cougars from 2008, 2011-14.

As a player, Young helped the Cougars win the 2013 and 2014 Mountain Pacific Sports Federation regular-season and tournament titles. BYU played in the NCAA tournament both years and advanced to the national championship match in 2013.

Young was named to the All-MPSF Second Team as a senior and made the MPSF All-Tournament Team in both 2013 and 2014. During his career, he averaged 1.38 kills per set as well as 1.09 blocks per set.

After graduating from BYU with a degree in business management, Young moved to Wisconsin where he stayed close to volleyball by coaching high school and club teams. In 2017, he returned to Utah to work for VolleyMetrics, a volleyball analytics company, where he worked with Division I volleyball coaches from across the country.

Young served a mission in Long Beach, California, after redshirting during the 2008 season. He hails from McMurray, Pennsylvania, and is married to Marie. The couple have three children.



#### **Assistant Coach Otavio Souza**

Souza came to BYU with three years of experience as the assistant coach for Cal's women's volleyball team, as well as two-year stints at both Saint Mary's College and Missouri Western State. Before that, he also coached at Georgetown. In Souza's first year at SMC in 2018, the Gaels finished the regular season 19-9, their best winning percentage since going 20-8 in 2010. The Gaels also went 2-0 against Pac-12 programs that season and punched their first ticket to the NCAA Tournament since 2012.

Souza wore a BYU jersey from 2009-2011, starting in 22 matches during his senior year, while collecting 119 kills, 94 blocks, 35 digs, 16 assists and seven service aces, with a .431 hitting percentage.

"Playing volleyball in the Smith Fieldhouse in front of thousands of fans at BYU is where I created great memories as a student-athlete," Souza said. "Our program has been competitive for many years. Coming back now as a coach is something really special for me to be a part of."

A Florianópolis, Brazil native, Souza went on to play professionally for Itajai Pro-Volei and Florianopolis Voleibol in Brazil, along with the Florida Wave.

Souza debuted as an assitant coach on January 6th, 2023 for Brigham Young University.



### Individual Single Match Records - RSE\*

KILLS	(most to 1	Oth most)
No.	Name Opponent	Date
35	Ben Patch at UC Irvine	3/1/13
33	Mike Wall vs. Stanford	4/20/02
32	Ben Patch vs. UCSB	4/21/16
32	Yosleyder Cala at UC Irvine	3/10/06
<u>31</u>	Gabi G. Fernandez at Concordia	3/28/19
<u>31</u>	Mike Wall at UCLA	2/23/02
30	Jonathan Alleman at Stanford	1/17/03
30	Mike Wall vs. Pacific	1/19/02
30	Mike Wall vs. Lewis	1/27/01
30	Davide Gardini vs. UCLA	4/16/22
29	Taylor Sander at USC	3/4/11
29	Mike Wall at Pepperdine	3/3/01
29	Davide Gardini vs GCU	2/26/22

KILLS IN T	THREE SETS (most to 6	th most)
No.	Name Opponent	Date
24	Ivan Perez vs. Stanford	2/23/08
23	Victor Batista at UC Santa Barbara	1/21/05
22	Ben Patch at Hawaii	3/2/16
22	Ivan Perez vs. Long Beach State	3/10/06
21	Joe Hillman at CSUN	1/16/04
20	Taylor Sander (twice)	
20	Yosleyder Cala vs. Pepperdine	2/4/06
20	Fernando Pessoa vs. Stanford	2/21/04
20	Mike Wall (twice)	
20	Joaquin Acosta vs. UCSB	3/29/02

KILLS IN	FOUR SETS (most to	8th most)
No.	Name Opponent	Date
30	Mike Wall vs. Pacific	1/19/02
27	Taylor Sander vs. Stanford (N)	4/26/12
27	Andrew Stewart vs. USC	3/19/10
26	Robb Stowell	
26	Ivan Perez at Long Beach State	3/21/08
26	Yosleyder Cala vs. Hawaii	2/21/08
26	Joe Hillman vs. Pepperdine	3/13/04
25	Gabi Garcia Fernandez vs. USC	2/16/19
25	Davide Gardini at UCSB	2/19/22
25	Ben Patch at Loyola Chicago	1/7/17

No.	Name Opponent	Date
72	Gabi G. Fernandez at Concordia	3/28/19
64	Ben Patch at UC Irvine	3/1/13
58	Taylor Sander (two times)	
58	Ivan Perez at UC Irvine	2/15/08
57	Mike Wall at UCLA	2/23/02
56	Taylor Sander vs. Stanford (N)	5/1/14
56	Davide Gardini at Stanford	4/9/22
55	Taylor Sander (two times)	
54	Taylor Sander vs. Stanford	2/23/13

e Wall (two times)	
TS IN THREE SETS (most to	6th most)
me Opponent	<u>Date</u>
tor Batista vs. Lewis (N)	1/5/05
n Perez vs. Long Beach State	3/25/05
leyder Cala vs. Pepperdine	2/4/06
lor Sander vs. UC Irvine (N)	5/4/13
n Perez vs. Stanford	2/23/08
e Langlois at Pepperdine	3/11/17
tt Underwood vs. Long Beach	2/20/15
lor Sander vs. Stanford	4/26/14
bb Stowell at Pepperdine	4/9/11
e Wall (two times)	
	IS IN THREE SETS (most to me Opponent tor Batista vs. Lewis (N) n Perez vs. Long Beach State sleyder Cala vs. Pepperdine flor Sander vs. UC Irvine (N) n Perez vs. Stanford to Langlois at Pepperdine tt Underwood vs. Long Beach flor Sander vs. Stanford to Stowell at Pepperdine te Wall (two times)

TOTAL AT	TEMPTS IN FOUR SETS (most to 9	9th most)
No.	Name Opponent	<u>Date</u>
<u>55</u>	Taylor Sander (two times)	
54	Mike Wall vs. Pacific	1/19/02
51	Ben Patch at Loyola Chicago	1/7/17
49	Gabi Garcia Fernandez vs. USC	2/16/19
48	Ivan Perez at Long Beach State	1/11/14
48	Andrew Stuart vs. USC	3/19/10
47	Gabi G. Fernandez vs. UC Irvine	3/19/19
47	Taylor Sander vs. Long Beach	1/11/14
46	Gabi Garcia Fernandez (twice)	
46	Robb Stowell vs. Penn State (N)	3/12/10
46	Joe Hillman vs. Pepperdine	3/13/04

HITTING PERCENTAGE: MINIMUM OF 10 KILLS (1st-10th)				
Percentage	Name	<u>Date</u>		
<u>.923 (12-0-13)</u>	Michael Burke	4/15/04		
<u>.909 (10-0-11)</u>	Aaron Ferre	2/26/04		
.905 (19-0-21)	Yosleyder Cala	3/3/07		
.857 (12-0-14)	Felipe de Brito Ferreira	3/9/19		
.857 (12-0-14)	Yosleyder Cala	3/3/06		
<u>.857 (12-0-14)</u>	Jonathan Alleman	3/27/04		
.846 (11-0-13)	Russell Holmes	3/13/08		
.846 (11-0-13)	Chris Gorny	3/24/07		
<u>.846 (11-0-13)</u>	Russ Lavaja	1/12/03		
.842 (16-0-19)	Trent Sorensen	3/24/07		

HITTING PERCENTAGE	: MINIMUM OF 13 KILLS (1	st-10th)
Percentage	Name	Date
<u>.905 (19-0-21)</u>	Yosleyder Cala	3/3/07
<u>.857 (18-0-21)</u>	Jonathan Alleman	3/27/04
<u>.842 (16-0-19)</u>	Trent Sorensen	3/24/07
<u>.833 (15-0-18</u>	Gabi Garcia Fernandez	3/12/21
<u>.800 (13-1-15)</u>	Russell Holmes	3/4/06
<u>.789 (15-0-19)</u>	Yosleyder Cala	1/12/07
<u>.783 (18-0-23)</u>	Victor Batista	3/12/04.
765 (13-0-17)	Taylor Evans	2/16/06

765 (14-1-18)	Joaquin Acosta	3/8/02
<u>.765 (17-1-21)</u>	Taylor Sander	3/30/13
<u>.750 (13-1-16)</u>	Davide Gardini	1/10/20

HITTING PERCENTAGE:	MINIMUM OF 15 KILLS (1	st-10th)
Percentage	Name	Date
<u>.905 (19-0-21)</u>	Yosleyder Cala	3/3/07
<u>.857 (18-0-21)</u>	Jonathan Alleman	3/27/04
<u>.842 (16-0-19)</u>	Trent Sorensen	3/24/07
<u>.833 (15-0-18)</u>	Gabi Garcia Fernandez	2/12/21
<u>.789 (15-0-19)</u>	Yosleyder Cala	1/12/07
<u>.783 (18-0-23)</u>	Victor Batista	3/12/04
<u>.765 (17-1-21)</u>	Taylor Sander	3/30/13
<u>.750 (16-1-20)</u>	Taylor Sander (two time	es)
<u>.750 (18-0-24)</u>	Luka Slabe	3/9/02
.737 (15-1-19)	Futi Tavana	3/31/11

SER	VICE ACES		
Rk.	No.	Name	Date
<u>1.                                    </u>	9	Taylor Sander	1/18/14
2.	8	Gabi Garcia Fernandez	1/17/20
	8	Kevin Sagers	2/11/11
4.	7	Gabi Garcia Fernandez	1/4/20
	7	Taylor Evans	3/4/05
6.	6	Taylor Sander	4/6/12
	6	Yosleyder Cala	4/15/06
8.	5	Gabi G. Fernandez (3x)	
	5	Davide Gardini (2x)	
	5	Storm Fa'agata-Tufuga	2/21/18
	5	Kupono Browne	3/25/22

ASSISTS			
Rk.	No.	Name	Date
<u>1</u>	84	Carlos Moreno	4/20/02
2.	79	Carlos Moreno	4/26/03
3.	78	Jeremiah Larsen	1/12/02
4.	77	Carlos Moreno	3/13/04
<u>5.</u>	76	Carlos Moreno	4/19/03
6.	75	Hector Lebron	4/14/01
7.	74	Carlos Moreno	2/23/02
8.	73	Yamil Perez	3/21/09
	73	Carlos Moreno	1/30/04
<u>10.</u>	72	Reed Chilton	2/19/10
	72	Yamil Perez	2/3/07
TOTAL B	LOCKS		

Rk.	No.	Name	Date
1.	15	Futi Tavana	4/21/12
	15	Futi Tavana	3/27/10
3.	14	Futi Tavana	3/16/12
4.	13	Felipe de Brito Ferreira	3/16/19
	13	Michael Hatch	4/24/14
	13	Otavio Souza	1/7/11

BLOCK S	SOLOS			2.	506	Taylor Sander	2014	TOTAL BLO	)CKS		
Rk.	No.	Name	Date	<u>3.</u>	492	Fernando Pessoa	2004	Rank	No.	Name	Year
1.	4	Jeff Robinson	4/20/02	4.	463	Andrew Stewart	2010	1.	172	Russell Holmes	2008
	4	Russ Lavaja	4/26/03	<u>5.</u>	461	Taylor Sander	2013	2.	169	Futi Tavana	2009
	4	Russell Holmes	1/12/02					<u>3.</u>	168	Russ Lavaja	2012
	4	Russell Holmes	3/13/04	KILLS PE	R SET			4.	165	Russ Lavaja	2010
5.	3	Miki Jauhiainen	2/27/21	Rank	No.	Name	Year	<u>5</u> .	162	Scott Bunker	2001
	3	Felipe de Brito Ferreira	4/19/03	1.	4.90	Mike Wall	2002				
	3	Joseph Grosh	4/14/01	2.	4.89	Taylor Sander	2012	SOLO BLO	CKS		
	3	Robb Stowell	2/23/02	3.	4.60	Taylor Sander	2014	Rank	No.	Name	Year
	3	Futi Tavana	3/21/09	4.	4.41	Mike Wall	2001	1.	28	Russell Holmes	2007
	3	Russ Lavaja	1/30/04	5.	4.32	Ben Patch	2016	2.	20	Michael Burke	2005
	3	Teon Taylor	3/4/23						20	Scott Bunker	2001
		,		TOTAL AT	TEMPTS			4.	19	Rob Neilson	2005
BLOCK A	ASSISTS			Rank	No.	Name	Year	5.	17	Russ Lavaja	2010
Rk.	No.	Name	Date	1.	1,021	Taylor Sander	2014	-			
1	14	Futi Tavana	3/27/10	2.	1,020	Mike Wall	2002	BLOCK AS	STSIS		
2.	13	Michael Hatch	4/24/14	3.	976	Andrew Stewart	2010	Rank	No.	Name	Year
	13	Futi Tavana (3x)	.,,	4.	947	Taylor Sander	2013	1	157	Russ Lavaja	2012
	13	Otavio Souza	1/7/11	5.	901	Ivan Perez	2008		157	Russell Holmes	2008
	13	Andrew Stewart	4/16/10	<u>J.</u>	301	TVAITT CICE	2000	3.	153	Futi Tavana	2009
	13	Scott Bunker	4/14/01	HITTING	DEDCENTAGE	(MIN. 250 ATTEMPTS)		<u>J.</u> 1	148	Russ Lavaja	2010
	13	Teon Taylor	1/27/23	Rank	Name	Percentage	Year	<del>4.</del> 5.	144	Michael Hatch	2016
7	12	Felipe de Brito Ferreira		1	Matt Olser		<u>2001</u>	<u>J.</u>	144	Futi Tavana	2010
0	11	Michael Hatch	4/1/16	<u>1.</u> 2.	Price Jarm		2016		144	TULI TAVATIA	
8.	11	Russ Lavaj	2/24/12	<u>z.</u> 3.	Michael Bu		2004	ASSISTS			
	II	KUSS Lavaj	Z/ Z4/ 1Z	<u>3.</u> 4.	Price Jarm		2017	Rank	No.	Name	Year
DIGS				<u>4.</u> 5.				<u>Kalik</u> 1	1,689	Carlos Moreno	
Rk.	No.	Namo	Data	<u>).</u>	Michael Bu	<u>urke .460 (270-52-474)</u>	2005	<u>l.</u>	1,567		2004
KK	No	Name Joel Silva	<u>Date</u>	HITTING	DEDCENTACE	(MIN. 500 ATTEMPTS)		<u>Z.</u>	1,467	Carlos Moreno Rob Neilson	2002
<u>ı.                                    </u>			4/3/08			` '	Voor	<u>3.</u>			2005
<u>2.</u>	20	Robb Stowell	2/19/10	Rk. Nam		Percentage	<u>Year</u>	<u>4.</u>	1,372	Carlos Moreno	2002
3.	19	Joel Silva	3/19/10	1. Michae		.458 (302-57-535)	2003	<u>5.</u>	1,252	Yamil Perez	2007
4.	18	Jaylen Reyes	3/7/15	2. Russel		.450 (301-65-520)	2008	DICC			
5.	17	Jaylen Reyes	4/25/15		en Sander	.395 (335-82-641)	2016	DIGS	M.	Name -	V
	17	Andrew Stewart	2/4/10	3. Taylor		.395 (435-114-812)	2012	Rank	No.	Name	<u>Year</u>
	17	Joel Silva	1/23/10	<u>5. Futi Ta</u>	vana	.386 (255-60-505)	2009	<u>l</u>	249	Joel Silva	2009
8.	16	Tim Dobbert	3/24/17						249	Joel Silva	2008
	16	Jaylen Reyes (2x)				(MIN. 750 ATTEMPTS)	.,	3.	236	Ivan Perez	2008
				Rk.Name		Percentage Task (175 114 115)	<u>Year</u>	<u>4.</u>	230	Shawn Olmstead	2004
Individ	dual Singl	e Season Records - RSE	*	1. Taylor		.395 (435-114-812)	2012	<u>5.</u>	224	Jaylen Reyes	2015
				2. Ben Pa		.379 (402-113-763)	2016	<u>6.</u>	223	Joel Silva	2010
SETS PL				3. Joaqui		.370 (427-128-808)	2002	7.	223	Andrew Stewart	2010
Rank	No.	Name	Year		nan Alleman	.365 (440-145-808)	2003	8.	208	Joel Silva	2007
1.	125	Shawn Olmstead	2004	<u>5. Fernar</u>	ndo Pessoa	.360 (492-176-878)	2004	<u>9.</u>	206	Brian Rowley	2005
	125	Jonathan Alleman	2004					<u>10.</u>	199	Jaylen Reyes	2014
3.	122	Fernando Pessoa	2004	SERVICE	ACES						
4.	121	Carlos Moreno	2004	Rank	No.	Name	Year	_	_	I, the NCAA men's volle	-
5.	118	Andrew Stewart	2010	1.	56	Gabi Garcia Fernandez	2020		-	d the international scorin	_
	118	Joe Hillman	2004	2.	55	Taylor Sander	2014	for all me	n's volley	ball matches. Using the	rally-scor-
	118	Josue Rivera	2012	3.	52	Jake Langlois	2017	ing meth	od, the fir	rst team to 25 points is	considered
	118	Russ Lavaja	2012	<u>4.</u>	51	Gabi Garcia Fernandez	2018	the winne	er of a set	. The first team to win th	ree sets is
KILLS			_		51	Rafael Paal	2003	considere	d the mat	ch winner. (RSE= rally sco	oring era)
		Nama	Voor	6.	11	Taylor Sander	2012				
Rank	No.	Name	Year	0.	44	Taylul Salluel	2012				

Team Si	ngle Mat	ch Records - RSE*		DIGS				TOTAL BLOCKS
				Rank	No.	Name	Year	Rank Amount (Year)
KILLS				<u>1.                                    </u>	69	at Hawai'i	3/16/12	1
Rank.#	Name		Year	2.	68	at Hawai'i	4/3/08	2 403.5 (2009)
1. 91	vs. Stanf	ord	4/20/02	3.	66	at UC Irvine	2/15/08	3 398.5 (2012)
2.89	at UCLA		2/23/02	<u>4.</u>	65	at USC	4/25/15	4 381.5 (2001)
3.87	vs. Stanf	ord	1/12/02	5.	64	at UC Irvine	1/7/10	5 371 (2004)
4.87	at Peppe	rdine	4/26/03					
5.84	vs. UCSB		3/28/08	Team S	Single Se	ason Records - RS	E*	ACES
_ 84	vs. Hawa	i'i	2/23/07					Rank Amount (Year)
_ 84	vs. Pepp	erdine	2004	<b>KILLS</b>				1 179 (2017)
84	at Pacific		2001	Rank		A	mount (Year)	2
				1			2,056 (2004)	3174 (2005)
TOTAL AT	TEMPTS			2			1,880 (2010)	4 152 (2013)
Rank	No.	Name	Year	3			1,866 (2003)	5149 (2014)
<u>1</u>	191	at Pepperdine	4/26/08	4			1,807 (2002)	
2.	186	at UC Irvine	2/15/08	5			1,764 (2009)	ASSISTS
3.	185	at Long Beach State	1/30/04					Rank Amount (Year)
4.	179	vs. UCSB	3/28/08	TOTAL A	ATTEMPTS			1
	179	at UCLA	2/23/02	Rank .		A	mount (Year)	2
				1			3,894 (2010)	3
HITTING I	PERCENTAG	E		2			3,859 (2004)	4
Rank	Pct.	Name	Year	3			3,749 (2009)	5
<u>1.                                    </u>	.655	at USC	1/31/01	4			3,650 (2008)	
2.	.603	at Hawai'i	3/5/20	5			3,613 (2003)	DIGS
3.	.573	at UCSD	2/16/06					Rank Amount (Year)
4.	.571	at USC	3/3/07		G PERCENT			1
	.556	vs. USC	4/8/16	Rank .		Perce	entage (Year)	2
				1			0.370 (2001)	3
SERVICE /	ACES			2			0.361 (2004)	4 1,084 (2012)
Rank	No.	Name	<u>Year</u>	3			0.360(2016)	5
<u>1.                                    </u>	16	vs. Penn State	5/1/03	4		k	*0.358 (2020)	
2.	15	at UCSD	1/18/14	5			0.345 (2021)	WINS
2.	15	at Pepperdine	3/25/22				, ,	Rank Amount (Year)
4.	13	at CSUN	4/1/05	7			0.340 (2003)	1
	13	at UCSB	4/6/17				0.340 (2002)	2
								3
TEAM BLO	OCKS			*2020 9	Season ca	nceled due to the C	OVID-19 Pan-	4 26 (2013)
Rank	No.	Name	Year	demic (	(only 18 m	atches played)		5
<u>1.</u>	24.5	vs. UCSB	3/27/10					
2.	24	vs. CSUN	1/13/06	SOLO B	LOCKS			CONSECUTIVE WINS
3.	23.5	at Long Beach State	4/1/10	Rank .		A	mount (Year)	Rank Amount (Year)
4.	22.5	vs. UCLA	4/25/13				, ,	1
	22.5	at UCSD	2/11/12					2
								3
ASSISTS								4
Rank	No.	Name	<u>Year</u>	5			58 (2003)	
<u>1.                                    </u>	91	vs. Stanford	4/20/02					
<u>2.</u>	85	at UCLA	2/23/02	<b>BLOCK</b>				Most 3-0 Wins
<u>3.</u>	83	at Pepperdine	4/26/03			A		Most 3-1 Wins
4.	82	vs. Hawai'i	2/23/07				, ,	Most 3-2 Wins 8 (2012)
	82	vs. Pepperdine	3/13/04				, ,	*C' 2001 II NCLL
	82	vs. Stanford	1/12/02				, ,	*Since 2001, the NCAA men's volleyball committee ad-
								opted the international scoring method for all men's
				5			. 648 (2013)	volleyball matches using the rally scoring method.

#### BYU Career Records - Rally Scoring Era\*

	(n	-	<u>110</u>	Davide Gardini	2019-2022	1.60	Hector Lebron	1997-0
Vo	Name	Years Played	95	Jake Langlois	2014-17	<u>1.55</u>	Futi Tavana	
,743	Taylor Sander	2011-14	91	Ivan Perez	2005-08	<u>1.49</u>	Matt Olsen	1995, 00-0
1,557	Robb Stowell	2007-12	90	Rafael Paal	2002-08	<u>1.38</u>	Michael Hatch	2013-16
1,494	Ivan Perez	2005-08	80	Victor Batista	2004-06	1.37	Russ Lavaja	2009-13
1,433	Mike Wall	<u> 1999-02</u>	77	Davide Gardini	2019- Pres.	1.32	Michael Burke	2003-05
1,326	Gabi Garcia Fernandez	<u> 2018- 2021</u>	<u>73                                    </u>	Carlos Moreno	2002-04			
1,185	Davide Gardini	2019-2022				ASSISTS	(1	
1,119	Brenden Sander	2015-18	BLOCK	ASSISTS	•	No.	Name	
1,088	Joaquin Acosta	2000-02	<u>No.</u>	Name		<u>4,628</u>	Carlos Moreno	
1,042	Ben Patch	2013, 16-17	<u>565</u>	Futi Tavana	2006, 09-12	4,284	Hector Lebron	1997-0
			538	Russ Lavaja	2009-13	3,282	Leo Durkin	2014-18
KILLS PE	R GAME(r	nost to 7th most)	482	Michael Hatch	2013-16	<u>3,161</u>	Yamil Perez	2006-10
No.	Name		477	Russell Holmes	2005-08	3,061	Carlos Moreno	2002-04
4.86	Mike Wall	<u> 1999-02</u>	<u>357</u>	Scott Bunker	<u> 1998-01</u>	<u>2,790</u>	Rob Neilson	2003-06
4.26	Taylor Sander	2011-14	<u>349</u>	Price Jarman	2014-18	<u>2,198</u>	Joe Kauliakamoa	2008-12
3.99	Ben Patch	2013, 16-17	<u>346</u>	Michael Burke	2003-05	<u>2,060</u>	Wil Stanley	2017-2021
3.89	Joaquin Acosta	2000-01	339	Miki Jauhiainen	2017- 2021	<u>2,031</u>	Reed Chilton	2007-2010
3.82	Ivan Perez	2005-08	<u>317</u>	Hector Lebron	1997-01	<u>1,921</u>	Brian Congelliere	2005-08
3.70	Robb Stowell	2007-12	309	Taylor Sander	2011-14			
3.35	Russell Holmes	2005-08					(1	-
			BLOCK	SOLOS	•	No.	Name	
TOTAL A	TTEMPTS (n	nost to 9th most)	No.	Name		925	Joel Silva	
No.	Name	Years Played	61	Russell Holmes		762	Jaylen Reyes	2012-15
3,464	Taylor Sander	2011-14	60	Futi Tavana	2006-12	672	Ivan Perez	2005-08
<u>3,409</u>	Robb Stowell	2007-12	46	Russ Lavaja	2009-13	629	Fernando Pessoa	
2,888	Ivan Perez	2005-08	42	Michael Burke	2003-05	616	Robb Stowell	2007-12
<u>2,802</u>	Mike Wall	<u> 1999-02</u>	31	Scott Bunker	1998-01	590	Mitchel Worthington	
<u>2,795</u>	Gabi Garcia Fernandez	<u> 2018- 2021</u>	31	Victor Batista	2004-06	586	Taylor Sander	
2,396	Davide Gardini	2019-2022		Mac Wilson	<u> 1998-01</u>	498	Davide Gardini	2019-2022
<u>2,374</u>	Brenden Sander	2015-18	28	Rob Neilson	2003-06	490	Gabi Garcia Fernandez	2018- 2021
<u>2,162</u>	Joaquin Acosta	2000-02	25	Carlos Moreno	2002-04	466	Erik Sikes	2015-18
<u>2,052</u>	Ben Patch	2013, 16-17	22	Chris Gorny	2000-04	449	Jonathan Alleman	2001-04
			22	Miki Jauhiainen	2017- 2021			
HITTING	PERCENTAGE (m	nost to 11th most)				SETS PL	AYED(	most to 11th most)
%	Name	Years Played	TOTAL I	BLOCKS	(most to 10th most)	No.	Name	Years Played
.494	Russell Holmes	2005-08	No.	Name	Years Played	431	Jaylen Reyes	2012-15
.470	Mike Burke	2003-05	625	Futi Tavana	2006-12	426	Russ Lavaja	2009-13
.463	Price Jarman	2014-18	<u>584</u>	Russ Lavaja	2009-13	414	Russell Holmes	2005-08
.409	Michael Hatch	2013-16	538	Russell Holmes	2005-08	412	Robb Stowell	2007-12
.401	Futi Tavana	2006, 09-12	500	Michael Hatch	2013-16	409	Taylor Sander	2011-14
.378	Victor Batista	2004-06	388	Michael Burke	2003-05	404	Futi Tavana	2006-12
.350	Taylor Sander	2011-14		Scott Bunker	1998-01	<u>391</u>	Ivan Perez	2005-08
.348	Jonathan Alleman	2001-04	<u>369</u>	Price Jarman	2014-18	<u>379</u>	Mitchel Worthington	2017, 2020-2023
.345	Ben Patch	2013, 16-17	339	Victor Batista	2004-06	<u>376</u>	Fernando Pessoa	2001-04
.340	Davide Gardini	2019-2022	338	Hector Lebron	1997-01	362	Michael Hatch	2013-16
.339	Mike Wall	1999-02	316	Taylor Sander	2011-14	345	Gabi Garcia Fernandez	2018-2021
			312	Matt Olsen	1995, 00-01	_		
SERVICE	ACES (m	ost to 10th most)				*Beginn	ing in 2001, the NCAA mer	n's volleyball rules
No.	Name	Years Played	BLOCKS	S PER GAME	. (most to 8th most)	_	tee adopted the internation	•
182	Taylor Sander	2011-14	No.	Name	Years Played		ne rally-scoring method, th	-
181	Gabi Garcia Fernandez	2018- 2021	1.76	Scott Bunker	1998-01	_	considered the winner of a	
101	Drandan Candar	201F 10	1 75	Mac Wilson	1000 01	•	sats is considered the mate	

<u>1.75</u>

Mac Wilson

2015-18

161

Brenden Sander

to win 3 sets is considered the match winner.

1998-01

## **BYU Program Records**

Most Consecutive Winning Seasons	Road Record (through 2023 season)
1997-2021	MPSF Record (1993-2023)
Most Consecutive 20-Win Seasons	NCAA Tournament Record. 11-7
2001-2005, 2010-2014	Neutral Record (through 2023 season)
SEASON RECORDS	Monday Record (though 2023 season) 8-6
Most Wins	Tuesday Record (though 2023 season)
Fewest Losses. 1 (1999: 30-1)	Wednesday Record (though 2023 season)
Best Win-Loss Percentage	Thursday Record (though 2023 season) 83-39
Best Start to a Season. 18-0 (1999: 30-1)	Friday Record (though 2023 season)
Most Overall Sweeps. 20 (1999: 30-1)	Saturday Record (though 2023 season)
Most Consecutive 3-0 Sweeps	,
Most Losses	ALL-TIME ATTENDANCE RECORDS
Most Consecutive Losses to Start a Season	14,156 (Marriott Center)
Worst Start to Season. 1-20 (1991: 2-25)	11,513 (Marriott Center)
Largest Margin in a Game Won	7,046 (Marriott Center) Long Beach State (Mar. 19, 1999)
Jan. 26, 2006 at UCLA	6,119 UCLA (Feb. 3, 2001)
Mar. 13, 2010 at St. Francis	6,072 UCLA (Jan. 29, 2005)
Largest Margin in a Game Lost	5,864
Feb. 12, 2005 at Pepperdine	5,834
Apr. 14, 2006 at Hawaii	5,817
Most Points in a Game Won	5,789
May. 3, 2003 vs. Lewis	
Most Points in a Game Lost	ATTENDANCE RECORDS IN LAST FIVE YEARS (2018–2023)
Feb. 11, 2012 at UC San Diego	5,817 vs Stanford on February 29, 2020
ALL-TIME RECORDS	5,071vs. Ohio State on March 11, 2023
Home Record (through 2023 season)	5,017vs UCLA on March 3, 2018
	4,634 vs USC on March 15, 2018

Road Record (through 2023 season)	237-176
MPSF Record (1993-2023)	
NCAA Tournament Record	
Neutral Record (through 2023 season)	
Monday Record (though 2023 season)	
Tuesday Record (though 2023 season)	
Wednesday Record (though 2023 season)	
Thursday Record (though 2023 season)	
Friday Record (though 2023 season)	
Saturday Record (though 2023 season)	
ALL-TIME ATTENDANCE RECORDS	
	Hawaii (Feb. 19, 1999)
14,156 (Marriott Center)	
14,156 (Marriott Center)	
14,156 (Marriott Center). 11,513 (Marriott Center) . 7,046 (Marriott Center) .	Hawaii (Feb. 21, 2003) Long Beach State (Mar. 19, 1999)
14,156 (Marriott Center). 11,513 (Marriott Center)	Hawaii (Feb. 21, 2003) Long Beach State (Mar. 19, 1999) UCLA (Feb. 3, 2001)
14,156 (Marriott Center). 11,513 (Marriott Center) . 7,046 (Marriott Center) . 6,119 .	Hawaii (Feb. 21, 2003) Long Beach State (Mar. 19, 1999) 
14,156 (Marriott Center). 11,513 (Marriott Center)	
14,156 (Marriott Center). 11,513 (Marriott Center). 7,046 (Marriott Center). 6,119. 6,072. 5,864. 5,834	
14,156 (Marriott Center). 11,513 (Marriott Center)	
14,156 (Marriott Center). 11,513 (Marriott Center). 7,046 (Marriott Center). 6,119. 6,072. 5,864. 5,834	





Newbury Park, Calif. OH | Junior | 6-7

#### **LUKE BENSON**

**FRESHMAN (2022):** Played in all but nine games in his true freshman season. Ended w/ 43 kills on a 0.348 clip.

**SOPHOMORE (2023):** 212 kills, .267 clip, 77 digs, 16 MS

HIGH SCHOOL AND PERSONAL DATA: Parents are Jennifer and Steven. He is majoring in Molecular Biology High School: Marmonte League Champions (2018, 2019) Los Angeles Daily News All-Area Player of the Year (2019) Marmonte League MVP (2019) All-County Team (2018, 2019) USA 17 Open All-Tournament Team (2019) NPHS MVP (2019) First-Team All-League (2018)

BENSON'S CAREER STATS					
K	PCT.	SA	DIGS	TB	
366	0.304	39	140	63	

# BENSON'S INDIVIDUAL CAREER BESTS Kills 21 (twice) Digs 15 vs. Stanford (4/0/23) Service Aces 4 (twice) Total Attempts 48 (vs UC Irvine 1/27)





Elgin, Illinois S | Freshman | 6-9 KYLE SAURER

**HIGH SCHOOL AND PERSONAL DATA:** Kyle Saurer is the only true freshman on the team this season, coming from his hometown of Elgin, Illinois. Saurer was also recruited by Harvard, USC, Ball State, Pepperdine, GCU, UCSD, UC Irvine and Loyola-Chicago. His mother Kelly played volleyball at University of Wisconsin-Madison. He has three siblings: Kadeen, Kolby and Kellen.

SAURER'S CAREER STATS					
K	AST	SA	DIGS	TB	
-	-	-	-	-	



3

Darien, Connecticut S | Sophomore | 6-2

#### TYLER HERGET

**HIGH SCHOOL AND PERSONAL DATA:** Tyler Herget is a sophomore transfer coming from Penn State University. In 2023, he played in eight sets for Penn State, including one ace. Before college, Tyler was a a four-year letterwinner as a setter and outside hitter at Darien High School from 2016-2019. He is one of six siblings, including Todd, Tim, Rachel, Trevor and Thomas. At Penn State, Herget used to play alongside his brother Tim.

HERGET'S CAREER STATS						
K	AST	SA	DIGS	TB		
5	266	9	45	12		



4

Honolulu, Hawaii L/DS | Senior | 6-2

JON STANLEY

**MEDICAL REDSHIRT YEAR: 2019** 

**FRESHMAN (2020):** The 2020 season was canceled early due to COVID-19. But, Stanley played in 16 of the 18 mathces, 53 sets, primarily as the team's service specialist. Stanley recorded six aces on the season and only had seven service errors. He served in his first career match against No. 15 Penn State (1/10). Recorded a career-high two aces against No. 3 UCSB (1/31).

**SOPHOMORE (2021):** Played in 49 sets across 23 matches, with three service aces. Went on a service run to help BYU win the NCAA Semifinal match against Lewis.

**JUNIOR (2022):** Played in 95 sets, tallying 25 digs, 10 aces and 20.5 points. Achieved a career-high of six kills against Mount Olive (1/29). At the 2022 Y Awards, Stanley received the Dale R. McCann Spirit of Sport Award.

This award is given to a male athlete whose participation best exemplifies the true spirit of sport in athletics and life.

**SENIOR (2023):** Played in a career-high of 96 in 2023. Recorded five service aces, five assists and 10 digs. With an extra year of eligibility due to the COVID-19 pandemic, Stanley will play for the Cougars in his fifth and final season during 2024.

HIGH SCHOOL AND PERSONAL DATA: Brother Wil played on the BYU men's volleyball team (they played together from 2019-2021). Brother Clay played in the Olympics for Team USA. Father, Jon, played basketball and volleyball at BYU. Mom is Tamie. Has six brothers and four sisters. In high school, Stanley was named Player of the Year as a senior. Picked up six UC16 awards. Named a captain all four years. Named Fab15 as a junior (13th) and senior (4th). Played for the Outrigger Canoe Club in high school as well. Named to the Aloha Region Team. Helped his team finish second in U21.

STANLEY'S CAREER STATS						
SETS	AST.	SA	DIGS	KILLS		
331	14	27	56	21		

STANLEY'S INDIVIDUAL MA	TCH CAREER BESTS
Service Aces	2 (three times)
Kills	6 vs. Mount Olive (1/29/22)
Digs	8 vs. Pepperdine (4/20/22)
Assists	2 vs. GCU (2/25/22)
Blocks	4 at Lewis (1/13/24)





Gilbert, Arizona MB | Sophomore | 6-7

#### TYLER WATTS

**HIGH SCHOOL AND PERSONAL DATA:** Tyler Watts is a sophomore transfer from Benedictine University Mesa. He has four siblings: Jessica, Ashley, Kyle and Kelsey. His parents are David and Lori. His father David played football at BYU. Before BYU, Watts was named AVCA NAIA First Team All-American in 2023 at Benedictine University Mesa as a freshman.

WATTS' CAREER STATS						
K	AST	SA	DIGS	TB		
_	_	_	_	_		





Las Vegas, Nevada L | Sophomore | 6-0

ACKSON FIFF

**REDSHIRT YEAR: 2022** 

FRESHMAN YEAR (2023): Recorded four digs and appeared in 28 sets.

HIGH SCHOOL AND PERSONAL DATA: Parents are David and Becky Fife. He is the second oldest of seven children. His father played for BYU baseball and his mother was a BYU cheerleader. Majoring in Biology (Pre-Med) In high school, Fife was First Team All-Region in Nevada (2019). High School State champions (2019). All-State Academic (2018, 2019). Played for Vegas United Volleyball Club. Fife served a mission for The Church of Jesus Christ of Latter-day Saints in Brazil and California.

FIFE'S CAREER STATS						
DIGS	AST.	SETS				
38	7	55				





Honolulu, Hawaii **S | Junior | 6-3** 

#### **NOA HAINE**

FRESHMAN YEAR (2022): Haine started in a total of four matches and played in 19 sets. He had a career-high of 58 assists against Stanford on April 9th. Haine's 58 assists are tied with Sławiński for the most from the 2022 season.

**SOPHOMORE YEAR (2023):** Started in eight games, playing in 31 total sets. 2023 individual team-high of 53 assists against Concordia on 2/25. Recorded 295 sets and 51 digs.

HIGH SCHOOL AND PERSONAL DATA: Parents are Marc and Kim. Haine comes from long line of collegiate volleyball players. His grandfather, Thomas Haine, played

volleyball at San Jose State. His father, Marc, played volleyball at SDSU and his mother, Kim, played at UCI. His uncle, Thomas Haine, played for BYU. Currently, his sister, Aria McComber, plays on the BYU women's volleyball. McComber was a starter for the BYU women's volleyball team in 2022. In high school, Haine was named the Most Inspirational Player on Varsity in 2021. He was a State Varsity Champion in both 2019 and 2021. Hawaii State High School Beach Champions in 2019. Aloha Region Junior Beach Champions in 2019. Dukes OceanFest Junior Beach Doubles Champions in 2019. **FRESHMAN YEAR (2023):** In his true freshman season, No. 1 in the USA division for BJNC (2018). AVP AVP First Moser was named to the 2023 MPSF All-Freshman National Champions (2017, beach volleyball).

HAINE	HAINE'S CAREER STATS						
K	AST.	SA	DIGS	TB			
16	592	2	96	71			

#### HAINE'S INDIVIDUAL MATCH CAREER BESTS

Kills	2 vs. Pepperdine (4/20/22)
Assists	58 vs. Stanford (4/9/22)
Digs	14 vs CUI (2/25/23)
Blocks	. 5 vs Pepperdine (4/20/22)





Wheaton, Illinois MB | Freshman | 6-7

**REDSHIRT YEAR: 2023** 

HIGH SCHOOL AND PERSONAL DATA: Caleb Sorenson is a middle blocker from Illinois. He was also recruited by Loyola Chicago, Ball State and Lewis. In high school, Sorenson was DuKane All-Conference in 2019, DuKane Conference Champions in 2019 and Academic All-Conference in 2019. After high school, he chose to serve a mission for The Church of Jesus Christ of Latter-day Saints. He served in three different places throughout MOSER'S INDIVIDUAL MATCH CAREER BESTS his entire service: Pennsylvania (2020-2021), Ukraine (2021-2022) and Germany (2022). In school, he is studying chemical engineering, and finished 2023 with Total Blocks . . . . . . . . . . . . . 9 vs. UC Irvine (1/27/23) a perfect 4.0 GPA. Parents are Ann and Ken. His father Ken played basketball at Jacksonville State University.

SORENSON'S CAREER STATS						
K	AST	SA	DIGS	T		
_	_	_	_			





Gilbert, Arizona OH | Sophomore | 6-7

#### TRENT MOSER

Team. He finished with 190 kills, 85 digs and 20 service aces. Moser started in 18 matches, averaging 2.50 kills per set, along with 0.79 blocks per set.

During the summer, Trent Moser traveled with USA Volleyball to South America and West Asia on the U.S. Men's U21 National Team. The team earned silver in the 2023 Pan American Cup in Cuba and landed in 13th place at the 2023 Men's U21 World Championship in Bahrain. In the championship match against Cuba at the Pan American Cup, Moser tallied 23 kills on a .304 clip.

HIGH SCHOOL AND PERSONAL DATA: Moser was also recruited by Long Beach State, Pepperdine and Ohio State. In the fall of 2022, Moser made the USA Volleyball U21 Training Team and played in the U21 Pan American Cup in Cuba. In high school, Moser was named the 2022 5A Conference Player of the Year and the 5A Offensive Player of the Year. In 2021, Moser was named to the 5A Conference First Team. Moser was also named to the 2022 BJNC 18 Open All-Tournament Team. Moser comes from a big volleyball family. His mother, Mindi Moser, played volleyball at Arizona State University. His sister, Tristyn Moser, played volleyball at BYU and his brother Trace Moser played volleyball at Benedictine University Mesa. In school, Moser is majoring in Exercise Science.

MOSER'S CAREER STATS					
K	PCT.	SA	DIGS	BLOCKS	
288	0.249	25	118	79	

# Service Aces . . . . . . . . . . . 5 vs CUI (4/19/23) Total Attempts . . . . . . . . . . 41 at UCSB (1/19/24) Assists . . . . . . . . . . 3 vs Ohio State (3/10/23)



10

Whitefish Bay, Wisconsin MB | Senior | 6-8

#### **GAVIN JULIEN**

**REDSHIRT/COVID YEAR: 2020** 

**FRESHMAN YEAR (2021):** Played in 11 sets across eight matches. Had his first career start, seven total blocks.

**SOPHOMORE (2022):** Played in 24 matches and 95 sets. Had 106 kills, 78 blocks, 18 digs and five aces. Boasted a career-high of 12 kills against the University of Mount Olive (1/29).

**JUNIOR (2023):** 2023 All-MPSF Honorable Mention. Led all middle blockers in kills for BYU with 114 on a .433 hitting percentage. Totaled 11 solo blocks and 67 blocks assists for a total of 78 blocks. Played in all 47 sets through 12 conference matches for the Cougars.

HIGH SCHOOL AND PERSONAL DATA: Parents are Ula and Reggie Julien. Has one younger sibling. Majoring in Public Health - Health Science. Julien can speak Polish. In high school, he was named to the 2018 USA Volleyball Youth National Training Team and 2019 USA Volleyball Youth National Training Team. Competed at the 2019 World Championships with the USA Volleyball Youth National Training Team. On his club team in high school, Julien was a two-time member of the Junior Olympics All-Tournament Team (2017, 2019). Finished third place at the Junior Olympics in 2016 and 2017. Took fifth at the Junior Olympics in 2019.

JULIEN	JULIEN'S CAREER STATS					
K	BS	BA	DIGS	TB		
277	18	180	61	198		

#### JULIEN'S INDIVIDUAL MATCH CAREER BESTS

Kills	12 vs. University of Mount Olive (1/29/22)
Block Assi	sts 9 vs. Pepperdine (4/20/22)
Service Ac	es 3 vs. Ball State (3/2/23)
Hitting Pe	rcentage (min. 10 kills) 0.69 (2/12/22)
Digs	4 vs. Fairleigh Dickinson (1/21/23)
Total Block	ks 9 vs. Pepperdine (4/20/22)
Points	16.5 vs. Mount Olive (1/29/22)
Most attac	:k errors 4 vs. GCU (2/26/22)



11

Las Vegas, Nevada OH | Sophomore | 6-4

#### JARED BRADY

**REDSHIRT YEAR: 2022** 

**FRESHMAN (2023):** Recorded three kills while appearing in one set.

**HIGH SCHOOL AND PERSONAL DATA:** Parents are Travis and Laura Brady. Majoring in Finance. Plays the guitar and cello. In high school, brady was a Nevada State champion in 2017 and 2019. He was named First Team All-State in 2019, First Team All-Region in 2019, First Team All-Region in 2018. Second Team All-State in 2018.

MISSION FOR THE CHURCH OF JESUS CHRIST OF LAT-TER-DAY SAINTS (2019-2021): México, Tuxtla Gutiérrez

#### BRADY'S CAREER STATS

-111121						
KILLS	TA	Κ%	AST			
3	4	0.5	-			



13

Honolulu, Hawaii OPP | Senior | 6-5 KUPONO BROWNE

**SOPHOMORE (2022):** Started in 14 matches and 71 sets He boasted 214.5 points, 187 kills, 78 digs, 33 blocks and 11 aces on the season. His five aces against Pepperdine on 3/25 was a team-high in 2022.

**JUNIOR (2023):** Started in 17 games and played in 93 total sets. Led the team in aces with 30. Finished with 204 kills, 66 digs and 45 digs. 2023 MPSF All-Academic team. Named Off the Block's National Opposite of the Week (April 3, 2023).

**HIGH SCHOOL AND PERSONAL DATA:** Parents are Dave and Vanessa. Browne is a transfer from Stanford University and has been active on the roster since the 2022

season. During his freshman year at Stanford, he was recognized as a member of the Off the Block Freshmen All-American Team. In high school, he finished No. 1 in the Interscholastic League of Honolulu (2019). He was also ranked second in the Hawaii High School Athletic Association State Tournament in 2019. Browne was No. 3 in the Hawaii All-State Fab 15 (2019). He received the OC16 Spectrum Impact Player award on two occasions (2019). And he was a runner-up in the Interscholastic League of Honolulu (2018).

BROWNE'S CAREER STATS				
K	PCT.	SA	DIGS	TB
437	0.249	51	176	92

# BROWNE'S INDIVIDUAL MATCH CAREER BESTS Kills 22 vs. USC (3/30/23) Service aces 5 vs. Pepperdine (3/25/22) Total Attempts 38 vs. USC (3/30/23) Digs 10 (two times) Total Blocks 7 vs FDU (1/20/23) Assists 2 vs Stanford (4/9/22) Points 24 vs CUI (4/19/23)

Hitting % (min. 10 kills). . . . . . 0.522 vs Lewis (1/7/23)



14

Temecula, California OPP | Sophomore | 6-5

FRESHMAN YEAR (2021): Did not see action.

HIGH SCHOOL AND PERSONAL DATA: Little is back on the BYU men's volleyball team after serving a two-year mission for The Church of Jesus Christ of Latter-day Saints in the Arkansas Bentonville Mission from 2021-2023. Little is one of three siblings, including sister Claire and brother Scott. His sister, Claire Little, is currently a freshman on the BYU women's volleyball roster listed as an outside hitter. Before BYU, Little was an All-League First Team for three years in a row. He was also named to the 2018 All-CIF Team Division 5 in high school.

LITTLE'S CAREER STATS						
K	AST	SA	DIGS	TB		
7	0	3	1	0		



15

Santa Catarina, Brazil
OH | Sophomore | 6-3
BERNARDO ADAM

**FRESHMAN YEAR (2023):** Recorded three kills, four digs and one assist.

**HIGH SCHOOL AND PERSONAL DATA:** Adam joined the BYU men's volleyball roster in December 2022, as he had just graduated from high school in Brazil a couple days prior. Before BYU, Alfredo was named a State Champion in 2017 and 2019. He was his team's MVP in 2021. He also earned 7th place at the World Championship U19.

ADAM'S CAREER STATS			
K	AST.	DIGS	TA
3	12	32	10

#### ADAM'S INDIVIDUAL MATCH CAREER BESTS

Kills . . . . . . . . . 2 vs. FDU (1/21/23) Digs . . . . . . . . . . . . 15 at Loyola Chicago (1/11/24)



19

Laguna Hills, California MB | Freshman | 6-5 ETHAN GANT

REDSHIRT YEAR: 2022

**FRESHMAN (2023):** Recorded one kill and one assist while appearing in two sets.

**HIGH SCHOOL AND PERSONAL DATA:** Parents are Jesse and Amy Gant. Both of his parents played for BYU Volleyball. Oldest of five children. Enjoys art and writing novels in his free time. In high school, he earned BJNC Third Place in 2019. Was the MVP of Laguna Hills High School volleyball team in 2018 and 2019. Scholar Athlete of the year (2019).

MISSION FOR THE CHURCH OF JESUS CHRIST OF LATTER-

**DAY SAINTS (2019–2021):** China Hong Kong Mission, Hawaii Honolulu Mission and Four Corners Mission.

DIGS	SETS	AST.	SA	K
0	4	1	0	3
<b>GANT'S</b>	INDIVIDUA	L MATCH CA	REER BESTS	
Kills			1 vs. FD	U (1/21/23)
Assists			1 vs. FDl	J (1/20/23)



**GANT'S CAREER STATS** 

20

Las Vegas, Nevada S | Sophomore | 6-4

**COOPER JARMAN** 

FRESHMAN YEAR (2023): Did not see action.

**HIGH SCHOOL AND PERSONAL DATA:** Cooper Jarman is a setter from Las Vegas, Nevada. In high school, Jarman made it to the State Championship and was named First Team All-Region and First Team All-State in 2019. His parents are Kaleen and Dix Jarman. His older brother, Price, played volleyball for Brigham Young University from 2014-2018 who was a two-time All-American. His father Dix also played golf at BYU.

MISSION FOR THE CHURCH OF JESUS CHRIST OF LAT-TER-DAY SAINTS (2020-2022): Anaheim California and Johannesburg, South Africa

Jarm/	<b>AN'S CAREER</b>	STATS	
K	AST	DIGS	SETS PLAYED



21

Encinitas, California OH | Sophomore | 6-8

**REDSHIRT YEAR: 2021** 

FRESHMAN YEAR (2022): Started in 14 matches and

played in 63 sets. Tallied 59 blocks, 34 kills and 16 digs. Taylor was added to the MPSF All-Freshman Team. He was also named to the 2022 MPSF men's volley-ball all-academic scholar athletes team, finishing the school year with a 3.71 GPA in biology. His 10 blocks against UCLA was a team-high for the season. Taylor was named to the 2022 MPSF All-Freshman Team.

**SOPHOMORE YEAR (2023):** Finalist for Off the Block's 2023 Blocker of the Year. MPSF Defensive Player of the Week (three times). In the 2023 regular season, Taylor led the nation in blocks, with 135 total blocks.Career-high of 14 solo blocks as well as 121 block assists in 2023. Held the 2023 NCAA season single-match high for most block assists in a match with 13 against UC Irvine in January.

HIGH SCHOOL AND PERSONAL DATA: Parents are Jamel and Wendy. Taylor has four sisters. He is currently majoring in Biologly. In high school, Taylor was named the Nevada Volleyball Player of the Year in 2018. He was All-Tournament at the La Jolla Beach Cities Invitational in 2018. He was also All-Tournament at the Las Vegas Invitational in 2018. Taylor is married to Abby Taylor who played for the BYU women's volleyball team as a setter in 2022.

MISSION FOR THE CHURCH OF JESUS CHRIST OF LAT-TER-DAY SAINTS (2018-2020): California Santa Rosa Mission

TAYLOR'S CAREER STATS								
K	BS	BA	TOTAL BLOCKS	DIGS				
170	21	204	225	51				

# TAYLOR'S INDIVIDUAL MATCH CAREER BESTS Kills 9 vs USC (3/31/23) Total Blocks 13 vs UC Irvine (1/27/23) Solo blocks 3 vs GCU (3/4/23)







San Diego, California OH | Sophomore | 6-3

#### **JACK SUTTON**

HIGH SCHOOL AND PERSONAL DATA: Sutton has three siblings: Robbie, Randy and Michael. His brother Robert, used to play for the BYU men's volleyball team from 2013-2016 as a setter. Before BYU, he was a three-year men's volleyball varsity player in high school at Rancho Bernardo High School. Some of his other high school accolades include: San Diego High School Beach Volleyball Champions (2019), Seaside Volleyball Club (2016-2018), achieved a 4.0 in High School (Scholar-Athlete), high school varsity basketball and All-League Honorable Mention in Avocado League (2019).

SUTTON	I'S CAREER S	STATS		
K	PCT.	SA	DIGS	TB





Walnut Creek, California OH | Junior | 6-6

**MIKS RAMANIS** 

**REDSHIRT YEAR: 2021** 

**FRESHMAN YEAR (2022):** Ramanis started in 23 matches and played in 89 sets. Tallied 308 points, 255 kills, 101 digs and 49 blocks. He was named to the MPSF All-Freshman Team.

**SOPHOMORE YEAR (2023):** Led the team in kills with 313. Started in 24 games, playing in 96 total sets. Tallied 135 digs, 51 blocks and 24 assists. 2023 All-MPSF First Team. 2023 AVCA Honorable Mention All-American.

**HIGH SCHOOL AND PERSONAL DATA:** His parents are Laura and Ervin. Has one sister named Marlena who played volleyball for University of Redlands. At his high school, Northgate High School, Ramanis was a two-time league MVP. Ramanis is also fluent in Latvian.

RAMAN	RAMANIS' CAREER STATS								
K	AST.	SA	DIGS	PCT.					
639	43	55	266	0.278					

RAMANIS' INDIVIDUAL MAT	TCH CAREER BESTS
Kills	23 vs. Mount Olive (1/27/22)
Assists	3 (two times)
Digs	12 vs. Ball State (2/2/23)
Total Blocks	5 (three times)
Service Aces	5 vs. UC Irvine (1/27/24)





Mesa, Arizona OH | Sophomore | 6-6 BRIGHAM SPILSBURY

FRESHMAN YEAR (2023): Did not see action.

**HIGH SCHOOL AND PERSONAL DATA:** Brigham Spilsbury is an outside hitter from Arizona. In high school, he won a championship title with his Arizona club team in 2019. He was also named to the 2019 All-State First Team. Spilsbury led the state in kills in 2018-2019. He is a two-time All-Region First Team member and was named to the 2020 AVCA All-America Watch List. He has six sisters. Parents are Julie and Jeremy.

MISSION FOR THE CHURCH OF JESUS CHRIST OF LAT-TER-DAY SAINTS (2020-2022): Denver Colorado North Mission, Spanish speaking

SPILS	<b>BURY'S CARE</b>	R STATS	
K	AST	DIGS	SETS PLAYED
-	-	_	-



Name	Position	Class	Height	Hometown	Previous School
Tyler Herget	S	So.	6-2	Darien, CT	Penn State University
lan Little	OPP	So.	6-5	Temecula, CA	Temecula Valley High School
Kyle Saurer	S	Fr.	6-9	Elgin, IL	Elgin Academy
<u>Jack Sutton</u>	OH	So.	6-3	San Diego, CA	Rancho Bernardo HS
<u>Tyler Watts</u>	MB	So.	6-7	Gilbert, AZ	Benedictine University Mesa

#### **TYLER HERGET**

Tyler Herget is a sophomore transfer coming from Penn State University. Before college, Tyler was a a four-year letterwinner as a setter and outside hitter at Darien High School from 2016-2019. He also won the 2019 FCIAC title with his club team Blue Wave. In the FCIAC tournament, he was named finals MVP after a 22-kill, 10-ace performance in the championship match. Herget also finished as a runner-up in the 2019 Connecticut state tournament with a 24-2 overall record on the season. Besides volleyball, Herget played four years of football at Darien as a wide receiver and defensive back. After high school, Herget served a two-year mission in Argentina for the Church of Jesus Christ of Latter-day Saints from 2019-2021. He is one of six siblings, including Todd, Tim, Rachel, Trevor and Thomas. At Penn State, Herget used to play alongside his brother Tim. One fun fact about Herget is that he can speak Spanish. Herget is one of four setters on the team this season, including Noa Haine, Kyle Sauer and Cooper Jarman.

#### IAN LITTLE

lan Little is a sophomore out of Temecula, California. Little was previously on the BYU men's volleyball roster in 2021 as a freshman. After his first year on the team, Little decided to serve a mission for The Church of Jesus Christ of Latter-day Saints. He got called to serve in the Arkansas Bentonville Mission and served from 2021-2023. Little is one of three siblings, including sister Claire and brother Scott. His sister, Claire Little, is currently a freshman on the BYU women's volleyball roster listed as an outside hitter. Before BYU, Little was an All-League First Team for three years in a row. He was also named to the 2018 All-CIF Team Division 5 in high school. Little is listed as one of the two opposite hitters on this year's roster, including Kupono Browne. Little is majoring in mechanical engineering at BYU. In his free time, he loves to play Spike Ball. This season, the BYU men's volleyball roster has 13 underclassmen listed on it, and Little is one of them as a sophomore on the team.

#### **KYLE SAURER**

Kyle Saurer is the only true freshman on the team this season, coming from his hometown of Elgin, Illinois. Saurer was also recruited by Harvard, USC, Ball State, Pepperdine, GCU, UCSD, UC Irvine and Loyola-Chicago. His mother Kelly played volleyball at University of Wisconsin-Madison. He has three siblings: Kadeen, Kolby and Kelle. Before BYU, Saurer received many accolades in high school. He was a Silver Medalist in the 2022 AAU National Championships and a Bronze Medalist in the 2019 AAU Nationals. In 2023, Saurer was the AAU Boys Open National Championships and was named All-American that same year. Some of his other accolades from high school include: 2022 AAU Boys Club Nationals Championships All-Star, 2022 and 2023 JVA Boys All-National Team Honoree, Volleyball Mag "Fab 50" member, 2023 SoCal Cup: Open Championships All-Tournament, 2020 Palos Point Series "MVP", 2019 Palos Point Series "Best Setter". Besides volleyball, he was 2019 ISL All-Conference in basketball as well.

#### JACK SUTTON

Jack Sutton is a sophomore out of San Diego, California. He has three siblings: Robbie, Randy and Michael. His brother Robert, used to play for the BYU men's volleyball team from 2013-2016 as a setter. When he's not playing volleyball, Sutton enjoys rock climbing, surfing and traveling. Before BYU, he was a three-year men's volleyball varsity player in high school at Rancho Bernardo High School. Some of his other high school accolades include: San Diego High School Beach Volleyball Champions (2019), Seaside Volleyball Club (2016-2018), achieved a 4.0 in High School (Scholar-Athlete), high school varsity basketball and All-League Honorable Mention in Avocado League (2019). After high school, he chose to serve a mission for The Church of Jesus Christ of Latter-day Saints. He was called to serve in the Kentucky Louisville Mission, and served for two years from 2020-2022. Sutton is one of five players from California on the roster this year.

#### TYLER WATTS

Tyler Watts is a sophomore transfer from Benedictine University Mesa. He has four siblings: Jessica, Ashley, Kyle and Kelsey. His parents are David and Lori. His father David played football at BYU. Before BYU, Watts was named AVCA NAIA First Team All-American in 2023 at Benedictine University Mesa as a freshman. That season, he finished with 92 total blocks, a .504 clip and averaged 1.16 blocks per set. As one of the country's top blockers in the NAIA, Watts' defense helped the team earn the No. 1 seed in the NAIA Championship. In 2023, he ranked inside the top 10 in three major blocking categories. At Benedictine University Mesa, he was also named the Cal Pac Defender of the Year 2023 and was added to the Cal Pac First Team All Conference. In high school, Watts was named 2019 First Team All State, 2019 First Team All Region and a 2019 5A State Champion. He was a four-year varsity letterman in high school as well. Besides volleyball, he was All-State in basketball.



# 2023-24 BYU Men's Volleyball Overall Individual Statistics All games

Page 1/1 as of Jan 28, 2024

#### **Game Records**

Ove	erall	Conference	Home	Away	Neutral	
7	- 3	0 - 0	4 - 2	3 - 1	0 - 0	

#### **Team Box Score**

				Attack						Se	et		Serve				
##	Player	SP	MP-MS	K	K/S	E	TA	PCT	A	A/S	TA	PCT	SA	SA/S	SE	TA	PCT
1	Benson, Luke	34	10-8	111	3.26	30	220	.368	3	0.09	28	.107	13	0.38	38	147	.741
3	Herget, Tyler	32	9-6	5	0.16	4	16	.063	266	8.31	534	.498	9	0.28	14	107	.869
4	Stanley, Jon	38	10-1	12	0.32	1	32	.344	1	0.03	7	.143	3	0.08	6	71	.915
6	Fife, Jackson	27	7-0	0	0.00	0	1	.000	6	0.22	31	.194	0	0.00	0	0	.000
7	Haine, Noa	13	4-4	6	0.46	2	15	.267	112	8.62	238	.471	1	0.08	4	37	.892
9	Moser, Trent	30	9-7	98	3.27	38	212	.283	6	0.20	11	.545	5	0.17	29	99	.707
10	Julien, Gavin	37	10-10	43	1.16	10	79	.418	1	0.03	14	.071	2	0.05	6	103	.942
13	Browne, Kupono	30	8-5	46	1.53	31	115	.130	3	0.10	15	.200	10	0.33	28	105	.733
14	Little, Ian	19	7-0	7	0.37	5	14	.143	0	0.00	1	.000	3	0.16	9	32	.719
15	Adam, Bernardo	25	8-0	0	0.00	0	0	.000	11	0.44	33	.333	0	0.00	0	0	.000
19	Gant, Ethan	2	2-0	2	1.00	0	3	.667	0	0.00	0	.000	0	0.00	0	2	1.000
21	Taylor, Teon	38	10-10	41	1.08	6	78	.449	2	0.05	12	.167	0	0.00	6	88	.932
22	Sutton, Jack	1	1-0	0	0.00	0	1	.000	0	0.00	0	.000	0	0.00	1	1	.000
23	Ramanis, Miks	26	9-9	67	2.58	29	150	.253	5	0.19	25	.200	6	0.23	16	79	.797
BYU		38	10-10	438	11.53	156	936	.301	416	10.95	949	.438	52	1.37	157	871	.820
Opp	onents	38	10-10	437	11.50	191	993	.248	415	10.92	1012	.410	53	1.39	185	821	.775

			R	eceptio	ns	Di	ig			Blocking				Poin	its
##	Player	SP	RE	TA	PCT	DIG	DIG/S	BS	BA	TOTAL	BLK/S	BE	BHE	PTS	PTS/S
1	Benson, Luke	34	9	168	.946	45	1.32	0	16	16	0.47	3	0	132.0	3.88
3	Herget, Tyler	32	0	0	.000	45	1.41	1	11	12	0.38	0	1	20.5	0.64
4	Stanley, Jon	38	3	27	.889	11	0.29	0	6	6	0.16	0	0	18.0	0.47
6	Fife, Jackson	27	8	101	.921	34	1.26	0	0	0	0.00	0	0	0.0	0.00
7	Haine, Noa	13	0	1	1.000	20	1.54	1	3	4	0.31	0	0	9.5	0.73
9	Moser, Trent	30	12	64	.813	33	1.10	0	19	19	0.63	0	0	112.5	3.75
10	Julien, Gavin	37	0	1	1.000	10	0.27	3	30	33	0.89	3	0	63.0	1.70
13	Browne, Kupono	30	1	1	.000	32	1.07	0	14	14	0.47	1	1	63.0	2.10
14	Little, lan	19	0	0	.000	1	0.05	0	0	0	0.00	0	0	10.0	0.53
15	Adam, Bernardo	25	8	121	.934	28	1.12	0	0	0	0.00	0	0	0.0	0.00
19	Gant, Ethan	2	0	1	1.000	0	0.00	0	1	1	0.50	0	0	2.5	1.25
21	Taylor, Teon	38	1	3	.667	9	0.24	3	28	31	0.82	0	0	58.0	1.53
22	Sutton, Jack	1	0	0	.000	0	0.00	0	0	0	0.00	0	0	0.0	0.00
23	Ramanis, Miks	26	6	143	.958	28	1.08	2	2	4	0.15	2	1	76.0	2.92
-	TEAM	-	5	-	-	-	-	-	-	-	-	-	-	-	-
BYU		38	53	636	.917	296	7.79	10	130	75.0	1.97	9	3	565.0	14.87
Opp	onents	38	52	714	.927	266	7.00	11	157	89.5	2.36	30	4	579.5	15.25



# 2023-24 BYU Men's Volleyball Overall Team Results All games

Page 1/1 as of Jan 28, 2024

#### **Team Results**

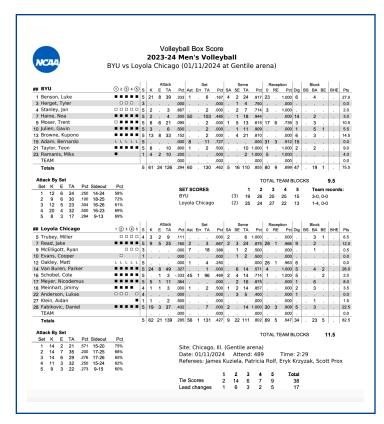
Date	Opponent		Score	Score-by-set	Overall	Conf	Time	Att.
01/05/2024	Ball St.	W	3-0	25-19,25-21,25-20	1-0	0-0	00:02	3242
01/06/2024	Ball St.	W	3-0	25-19,25-17,25-16	2-0	0-0	01:22	1800
01/11/2024	at Loyola Chicago	W	3-2	19-25,26-24,25-27,25-22,15-13	3-0	0-0	02:30	489
01/13/2024	at Lewis	L	2-3	16-25,23-25,25-16,25-11,13-15	3-1	0-0	00:00	900
01/19/2024	at UC Santa Barbara	W	3-1	28-26,19-25,25-22,25-20	4-1	0-0	02:21	642
01/20/2024	at UC Santa Barbara	W	3-0	25-23,25-20,27-25	5-1	0-0	01:41	502
01/22/2024	Princeton	W	3-0	25-23,25-19,25-21	6-1	0-0	01:38	2735
01/23/2024	Princeton	W	3-0	25-22,25-18,25-23	7-1	0-0	01:36	2473
01/26/2024	UC Irvine	L	1-3	25-22,25-27,18-25,20-25	7-2	0-0	02:08	3662
01/27/2024	UC Irvine	L	2-3	25-23,24-26,18-25,25-23,13-15	7-3	0-0	02:35	3880

Team Record	W-L-T
Overall:	7-3
Conference:	0-0
Home:	4-2
Away:	3-1
Neutral:	0-0
3 sets:	5-0
4 sets:	1-1
5 sets:	1-2

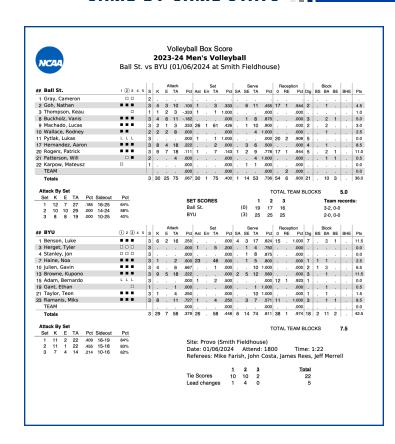
Attendance	Dates	Total	Avg.
Total:	10	20325	2033
Home:	6	17792	2965
Away:	4	2533	633
Neutral:	0	0	0

				20			eyba 4 M					hal												
A	ICAA	Ball St.	VS											ldh	ous	e)								
ŧ#	Ball St.	①2345	s	ĸ	A E	tack TA	Pct	Ast	Err	Set TA	Pct	SA		erve TA	Pct		ecep		Dia	BS	Block BA		вне	Pts
1	Grav, Cameron	LDL	3	1.			.000				.000				.000	5		1.000						0.0
	Goh, Nathan		1	2	1	5	.200	i.	i	Ė	.000	i	1	4	.750	4	Ė	1.000	Ė	i.	Ė	÷	i i	2.0
5	Zurawski, Peter		1			1	.000	9		16	.562			2	1.000			.000	1					0.0
6	Satterfield, Griffin		3		2	3	667	19	1	48	.396		3	8	.625			.000	1		1	1		0.5
7	Phillips, Trevor	• •	2	4	4	11	.000				.000		2	6	.667	7	2	.778	2					4.0
	Buckholz, Vanis		3	4		7	.571			1	.000		1	14	.929			.000			2	2		5.0
	Wallace, Rodney	••	2			2	.000	1		2	.500			5	1.000			.000	2	1	1			1.5
	Pytlak, Lukas		3				.000		1	1	.000				.000	15	1	.938	1					0.0
	Ball, Dyer	□ ■	2	1	2	8	125			1	.000		3	5	.400			.000	3					1.0
	McPhillips, Wil	•	1	2		2	1.000				.000			3	1.000			.000				1		2.0
	Hernandez, Aaron		1				.000			1	.000				.000			.000						0.0
	Savitski-Lynde, Braydon	••	2	3	3		.000				.000		2	5	.600			.000	3					3.0
	Rogers, Patrick	D	3	16	1	21	.714			6	.167		3	9	.667		1	.962	5	1	2			18.0
	Karpow, Mateusz	П	1				.000				.000		1	1	.000			.000						0.0
	TEAM		_	32			.000		2	76	.000	-	16		.742		4	.000		2	6	4		37.0
At	Totals   T	Pct 58%						T St	COR		.000	(	0)	1 19	2		3	EAM B	LO	CKS		am r	5.0 ecord	ls:
At	tack By Set iet K E TA Pct Sideout 1 8 7 25 .040 14-24 2 13 2 25 .440 17-25	58% 68%						II St						19	<b>2</b> 21	2	3	EAM B	LO	CKS	3-1	am r	ecord	ls:
At	tack By Set left K E TA Pct Sideout 1 8 7 25 .040 14-24 2 13 2 25 .440 17-25 3 11 4 23 .304 14-24	58% 68% 58%				ttack	Ba BY	II St		<b>ES</b>		(	3) Se	19 25 erve	2 21 25	2 2 R	3 20 25 ecep	tion			3-1 1-0 Block	am r , 0-0 , 0-0	ecord	
At S	tack By Set left K E TA Pct Sideout 1 8 7 25 .040 14-24 2 13 2 25 .440 17-25 3 11 4 23 .304 14-24 BYU	58% 68% 58%	s	к	Ε	TA	Ba BY Pct	II St		ES Set TA	Pct		3) Se SE	19 25 erve TA	2 21 25 Pct	2 2 R 0	3 20 25 ecep RE	tion Pct	Dig		3-1 1-0 Block BA	am r , 0-0	ecord	Pts
At S	tack By Set  tet K E TA Pct Sideout  1 8 7 25 040 14-24  2 13 2 2 5 440 17-24  BYU  Benson, Luke	58% 68% 58% 1 ② 3 4 5	8 3	K 17			Ba BY Pct	II St		<b>ES</b>	Pct .000	(	Se SE 3	19 25 erve TA 12	21 25 Pct	2 2 R	3 20 25 ecep	tion Pct 1.000	Dig 7		3-1 1-0 Block	am r , 0-0 , 0-0	BHE	Pts 17.5
At S	tack By Set iet K E TA Pct Sideout 1 8 7 25 040 14-24 2 13 2 25 440 17-25 3 11 4 23 304 14-24  BYU  Benson, Luke Stanley, Jon	58% 68% 58% 1 ② 3 4 5	S 3 3	17	1	TA 21	Pct .762 .000	II St U	Err	ES Get TA 3	Pct .000	SA	3) SE SE 3	19 25 erve TA 12 6	2 21 25 Pct .750 .833	2 2 R 0	3 20 25 ecep RE	tion Pct 1.000	Dig 7		3-1 1-0 Block BA	am r , 0-0 , 0-0	BHE	Pts 17.5 0.0
At S	tack By Set  et K E TA Pct Sideout  1 8 7 25 040 14-24  2 13 2 25 440 17-25  3 11 4 23 304 14-24  BYU  Benson, Luke  Stanley, Jon  Haline, Noa	58% 68% 58% 1 ② 3 4 5	S 3 3 3 3	17	1	TA 21 7	Pct .762 .000 .143	Ast	Err	ES Set TA 3	Pct .000 .000	(	3) SE 3 1	19 25 TA 12 6 9	21 25 Pct .750 .833 .889	2 2 R 0 15	3 20 25 RE	1.000 .000	Dig 7		3-1 1-0 Block BA 1	am r , 0-0 , 0-0	BHE	Pts 17.5 0.0 4.0
At S	tack By Set tet K E TA Pct Sideout 1 8 7 25 .040 14-24 21 3 2 25 .440 17-25 3 11 4 23 .304 14-24  BYU Bru	58% 68% 58% 1 ② 3 4 5	S 3 3 3 3 3	17 3	1 2	TA 21 7 12	Pct .762 .000 .143 .167	Ast	Err	ES Get TA 3 . 62 2	Pct .000 .000 .484 1.000	SA	3) SE SE 3	19 25 TA 12 6 9 10	21 25 Pct .750 .833 .889	2 2 R 0 15	3 20 25 ecep RE	1.000 .000 .000	Dig 7 3	BS	3-1 1-0 Block BA	am r , 0-0 , 0-0	BHE	Pts 17.5 0.0 4.0 3.5
At S	tack By Set tet K E TA Pct Sideout 1 8 7 25 040 14-24 2 13 2 25 440 17-25 3 11 4 23 304 14-24  BYU  Benson, Luke Stanley, Jon Haine, Noa Moser, Trent Julien, Gavin	58% 68% 58% 1 ② 3 4 5	S 3 3 3 3 2	17 3 3	1 2 1 3	7 7 12 6	Pct .762 .000 .143 .167333	Ast	Err	ES Set TA 3 . 62 2 1	Pct .000 .000 .484 1.000	SA	3) SE 3 1 1 3	19 25 TA 12 6 9 10 3	21 25 Pct .750 .833 .889 .700	2 2 R 0 15	3 20 25 RE	tion Pct 1.000 .000 .000 1.000	Dig 7 3 2		3-1 1-0 Block BA 1	am r , 0-0 , 0-0	BHE	Pts 17.5 0.0 4.0 3.5 2.0
At S	tack By Set tet K E TA Pct Sideout 1 8 7 25 .040 14-24 2 13 2 25 .440 17-25 3 11 4 23 .304 14-24  BYU  Brun  Brun	58% 68% 58% 1 ② 3 4 5	S 3 3 3 2 3	17 3	1 2	7 7 12 6	Pct .762 .000 .143 .167333 .143	Ast	Err	ES Set TA 3 . 62 2 1	Pct .000 .000 .484 1.000	SA	3) SE 3 1	19 25 TA 12 6 9 10 3	21 25 Pct .750 .833 .889 .700 1.000	2 2 R 0 15	3 20 25 RE	1.000 .000 .000 1.000 .000	Dig 7 3	BS	3-1 1-0 Block BA 1	am r , 0-0 , 0-0	BHE	Pts 17.5 0.0 4.0 3.5
At S	tack By Set         Fet         Sideout           tet         K         E         TA           1         8         7         25         040         14-24           2         13         2         25         440         17-25           3         11         4         23         304         14-24           BBUU           Benson, Luke         Stanley, Jon           Haline, Noa         Moser, Trent           Jullen, Cavin         Browne, Kupono           Browne, Kupono         Adam, Bernardo	58% 68% 58% 1 ② 3 4 5	S 3 3 3 2 3 3 3	17 3 3	1 2 1 3 2	7 7 12 6	Pct .762 .000 .143 .167333	Ast	Err	60 TA 3 . 62 2 1 1	Pct .000 .000 .484 1.000 .000	SA	3) SE 3 1 1 3	19 25 TA 12 6 9 10 3	21 25 Pct .750 .833 .889 .700 1.000 .800	2 2 R 0 15	3 20 25 RE	1.000 .000 .000 1.000 .000	Dig 7 3 2 1 2	BS	3-1 1-0 Block BA 1	am r , 0-0 , 0-0	BHE	Pts 17.5 0.0 4.0 3.5 2.0 5.0
At S	tack By Set tet K E TA Pct Sideout 1 8 7 25 .040 14-24 2 13 2 25 .440 17-25 3 11 4 23 .304 14-24  BYU  BYU  Borson, Luke Stanley, Jon Haine, Noa Moser, Trent Julien, Gavin Browne, Kupono	58% 68% 58% 1 ② 3 4 5	S 3 3 3 2 3	17 3 3 1 3	1 2 1 3 2	TA 21 7 12 6 7	Pct .762 .000 .143 .167333 .143 .000	Ast	Err	60 TA 3 . 62 2 1 1	Pct .000 .000 .484 1.000 .000 1.000	SA	3) SE SE 3 1 1 3	19 25 TA 12 6 9 10 3	21 25 Pct .750 .833 .889 .700 1.000	2 2 2 R 0 15	3 20 25 RE	1.000 .000 .000 1.000 .000	Dig 7 3 2 1 2	BS	3-1 1-0 Block BA 1	am r , 0-0 , 0-0	BHE	Pts 17.5 0.0 4.0 3.5 2.0 5.0 0.0
At S	tack By Set           tet         K         E         TA         Pct Sideout           1         8         7         25         040         14-24           2         13         2         25         440         17-25           3         11         4         23         304         14-24           Berus           Berus         Les         14-24           Berus         Les         14-24           Berus         Les         14-24           Browne         Les         14-24           Browne         Les         14-24           Les         14-24           Browne         Les         14-24           Les         14-24         14-24           Les         15-24         14-24           Les<	58% 68% 58% 1 ② 3 4 5	S 3 3 3 2 3 3 1	17 3 3 1 3	1 . 2 1 3 2 2	TA 21 7 12 6 7	Pct .762 .000 .143 .167 -333 .143 .000 1.000	Ast	Err	62 2 1 1 3	Pct .000 .000 .484 11.000 .000 11.000 .333	SA	3) SE SE 3 1 1 3	19 25 TA 12 6 9 10 3 10	21 25 Pct .750 .833 .889 .700 1.000 .800 .000	2 2 2 R 0 15	3 20 25 RE	tion Pct 1.000 .000 .000 1.000 .000 .000 1.000	Dig 7 3 2 1 2 4	BS	3-1 1-0 Block BA 1 	am r , 0-0 , 0-0	BHE	Pts 17.5 0.0 4.0 3.5 2.0 5.0 0.0 2.0
At S	tack By Set           tet         K         E         TA         Pet Sideout           1         8         7         25         040         14-24           2         13         2         25         440         17-25           3         31         1         4         23         304         14-24           BBYU           Benson, Luke         Stanley, Jon           Haline, Noa         Moser, Trent         Jullen, Gavin           Browne, Kupono         Adam, Bernardo           Gant, Ethan         Taylor, Teon	58% 68% 58% 1 ② 3 4 5	S 3 3 3 2 3 3 1 3	17 3 3 1 3 2	1 . 2 1 3 2 2	TA 21 7 12 6 7 2 9	Pct .762 .000 .143 .167333 .143 .000 .111	Ast	Err	62 2 1 1 3	Pct .000 .000 .484 1.000 .000 1.000 .333 .000	SA	3) Se SE 3 1 1 3	19 25 TA 12 6 9 10 3 10	21 25 Pct .750 .833 .889 .700 1.000 .800 .000	2 2 8 0 15	3 20 25 Seception RE	1.000 .000 .000 .000 .000 .000 .000 1.000 1.000	Dig 7 3 2 1 2 4	BS	3-1 1-0 Block BA 1 	am r , 0-0 , 0-0	BHE	Pts 17.5 0.0 4.0 3.5 2.0 5.0 0.0 2.0 5.0
At S	tack By Set           tet         K         E         TA         Pet Sideout           1         8         7         25         040         14-24           2         13         2         25         440         17-25           3         31         1         4         23         304         14-24           BBVU           Benson, Luke         Stanley, Jon           Haline, Noa         Moser, Trent         Jullein, Gavin           Browne, Kupono         Adam, Bernardo         Gant, Ethan           Taylor, Teon         Ramanis, Miks           TEAM         TEAM	58% 68% 58% 1 ② 3 4 5	S 3 3 3 2 3 3 1 3 3	17 3 3 1 3 2 3 8	1 . 2 1 3 2 2 4 .	TA 21 7 12 6 7 2 9 14	Pct .762 .000 .143 .167 -333 .143 .000 .111 .286 .000	Ast	S Err	62 2 1 1 3	Pct .000 .000 .484 1.000 .000 1.000 .500 1.000	SA	3) SE 3 1 1 3	19 25 TA 12 6 9 10 3 10	21 25 Pct .750 .833 .889 .700 .000 .000 1.000 .900 .833 .000	2 2 8 0 15	3 20 25 RE	Pct 1.000 .000 .000 .000 1.000 1.000 1.000 1.000 1.000 1.000 1.000 1.000 .000 .000	Dig 7 3 2 1 2 4 1 4	BS	3-1 1-0 Block BA 1 	am r , 0-0 ), 0-0 k BE	BHE	Pts 17.5 0.0 4.0 3.5 2.0 5.0 0.0 2.0 5.0 10.5 0.0
At S	tack By Set           tet         K         E         TA         Pet Sideout           1         8         7         25         040         14-24           2         13         2         25         440         17-25           3         31         1         4         23         304         14-24           BBYU           Benson, Luke         Stanley, Jon           Haline, Noa         Moser, Trent         Jullein, Gavin           Browne, Kupono         Adam, Bernardo           Gant, Ethan         Taylor, Teon           Ramanis, Miks         TEAM           Totals	58% 68% 58% 1 ② 3 4 5	S 3 3 3 2 3 3 1 3 3	17 3 3 1 3 2	1 . 2 1 3 2 2 4 .	TA 21 7 12 6 7 2 9 14	Pct .762 .000 .143 .167333 .143 .000 .111 .286	Ast	S Err	62 2 1 1 3	Pct .000 .484 1.000 .000 1.000 .333 .000 .500	SA	3) Se SE 3 1 1 3	19 25 TA 12 6 9 10 3 10	21 25 Pct .750 .833 .889 .700 1.000 .000 1.000 .900 .833	2 2 8 0 15	3 20 25 Seception RE	1.000 .000 .000 .000 .000 .000 .000 1.000 1.000 1.000	Dig 7 3 2 1 2 4 1 4	BS	3-1 1-0 Block BA 1 	am r , 0-0 , 0-0	BHE	Pts 17.5 0.0 4.0 3.5 2.0 5.0 0.0 2.0 5.0 10.5
At S	tack By Set tet K E TA Pct Sideout 1 8 7 25 040 14-24 2 13 2 25 440 17-25 3 11 4 23 304 14-24  BBYU  Benson, Lybe Haine, Noa Moser, Trent Julien, Gavin Browne, Kupono Adam, Bernardo Gant, Ethan Taylor, Teon Ramanis, Miks TEAM Totals  Tetals  tack By Set	58% 68% 58% 1 ② 3 4 5	S 3 3 3 2 3 3 1 3 3	17 3 3 1 3 2 3 8	1 . 2 1 3 2 2 4 .	TA 21 7 12 6 7 2 9 14	Pct .762 .000 .143 .167 -333 .143 .000 .111 .286 .000	Ast	S Err	62 2 1 1 3	Pct .000 .000 .484 1.000 .000 1.000 .500 1.000	SA	3) SE 3 1 1 3	19 25 TA 12 6 9 10 3 10	21 25 Pct .750 .833 .889 .700 1.000 .000 1.000 .900 .833 .000 .822	2 2 8 0 15	3 20 25 RE	Pct 1.000 .000 .000 .000 1.000 1.000 1.000 1.000 1.000 1.000 1.000 1.000 .000 .000	Dig 7 3 2 1 2 4 1 4	BS	3-1 1-0 Block BA 1 	am r , 0-0 , 0-0 k BE	BHE	Pts 17.5 0.0 4.0 3.5 2.0 5.0 0.0 2.0 5.0 10.5 0.0
At S  1 4 7 9 10 13 15 19 21 23 At S	tack By Set           tet         K         E         TA         Pet Sideout           1         8         7         25         040         14-24           2         13         2         25         440         17-25           3         31         1         4         23         304         14-24           BBVU           Benson, Luke           Stanley, Jon         Haline, Noa           Moser, Trent           Jullein, Gavin         Browne, Kupono           Gant, Ethan         Taylor, Teon           Ramanis, Miks         Teon           TEAM         Totals           Totals         Text Sideout           text By Set         tet         K         E         TA         Pct Sideout	58% 68% 58% 1 ② 3 4 5	S 3 3 3 2 3 3 1 3 3	17 3 3 1 3 2 3 8	1 . 2 1 3 2 2 4 .	TA 21 7 12 6 7 2 9 14	Pct .762 .000 .143 .167 -333 .143 .000 .111 .286 .000	Ast	S Err	62 2 1 1 3	Pct .000 .000 .484 1.000 .000 1.000 .500 1.000	SA	3) SE 3 1 1 3	19 25 TA 12 6 9 10 3 10	21 25 Pct .750 .833 .889 .700 1.000 .000 1.000 .900 .833 .000 .822	2 2 8 0 15	3 20 25 RE	1,000 ,000 ,000 ,000 ,000 ,000 1,000 1,000 1,000 ,000	Dig 7 3 2 1 2 4 1 4	BS	3-1 1-0 Block BA 1 	am r , 0-0 , 0-0 k BE	BHE	Pts 17.5 0.0 4.0 3.5 2.0 5.0 0.0 2.0 5.0 10.5 0.0
At S 1 4 7 9 10 13 15 19 21 23 At S	tack By Set           tet         K         E         TA         Pot Sideout           1         8         7         25         040         14-24           2         13         2         25         440         17-25           3         31         1         2         25         440         17-24           BROWD           Benson, Ley         Ley         4         24         44           Woser, Trent         Julien, Gawin         Browne, Kuppon         Adam, Bernardo         Gant, Ethan         Taylor, Teon         Ramanis, Miks         TEAM           TCatals         Tatack By Set         Bet         Fet         Pet Sideout         1           1         9         6         26         115         15-20	58% 68% 58% 1 ② 3 4 5	S 3 3 3 2 3 3 1 3 3	17 3 3 1 3 2 3 8	1 . 2 1 3 2 2 4 .	TA 21 7 12 6 7 2 9 14	Pct .762 .000 .143 .167 -333 .143 .000 .111 .286 .000 .321	Ast	Err	ES 3 . 62 2 1 1 3 . 2 2 . 76	Pct .000 .000 .484 1.000 .000 1.000 .500 1.000	SA	3) Se SE 3 1 1 3 2 1 2	19 25 TA 12 6 9 10 3 10	2 21 25 Pct .750 .833 .889 .700 1.000 .900 .833 .000 .822	2 2 8 0 15	3 20 25 RE	1,000 ,000 ,000 ,000 ,000 ,000 1,000 1,000 1,000 ,000	Dig 7 3 2 1 2 4 1 4	BS	3-1 1-0 Block BA 1 	am r , 0-0 , 0-0 k BE	BHE	Pts 17.5 0.0 4.0 3.5 2.0 5.0 0.0 2.0 5.0 10.5 0.0
At S 1 4 7 9 10 13 15 19 21 23 At S	tack By Set           tet         K         E         TA         Pet Sideout           1         8         7         25         040         14-24           2         13         2         25         440         17-25           3         31         1         4         23         304         14-24           BBYU           Benson, Luke           Stanley, Jon         Haline, Noa           Moser, Trent         Jullien, Gavin         Browne, Kuppono           Gant, Ethan         Taylor, Teon         Ramanis, Miks           TEAM         Totals         Text           TEAM         Totals         Totals           tack By Set         tet         K         E         TA         Pct Sideout           1         9         6         26         .115         15-20         2           2         17         4         26         500         17-21         5	58% 68% 58% 1 ② 3 4 5	S 3 3 3 2 3 3 1 3 3	17 3 3 1 3 2 3 8	1 . 2 1 3 2 2 4 .	TA 21 7 12 6 7 2 9 14	Pct .762 .000 .143 .167 .333 .143 .100 .111 .286 .000 .321	Ast	Err 	ES 3 . 62 2 1 1 3 2 2 76	Pct .000 .484 1.000 .000 .333 .000 .500 1.000 .487	SA	3) Se SE 3 1 1 3 2 1 1 2	19 25 TA 12 6 9 10 3 10	2 21 25 Pct .750 .833 .889 .700 1.000 .900 .833 .000 .822	2 2 15	3 20 25 RE	1,000 ,000 ,000 ,000 ,000 ,000 1,000 1,000 1,000 ,000	Dig 7 . 3 2 1 2 4 . 1 4 . 24	BS	3-1 1-0 Block BA 1	am r , 0-0 , 0-0 k BE	BHE	Pts 17.5 0.0 4.0 3.5 2.0 5.0 0.0 2.0 5.0 10.5 0.0
At S 1 1 4 7 9 10 13 15 19 21 23 At S	tack By Set           tet         K         E         TA         Pot Sideout           1         8         7         25         040         14-24           2         13         2         25         440         17-25           3         31         1         2         25         440         17-24           BROWD           Benson, Ley         Ley         4         24         44           Woser, Trent         Julien, Gawin         Browne, Kuppon         Adam, Bernardo         Gant, Ethan         Taylor, Teon         Ramanis, Miks         TEAM           TCatals         Tatack By Set         Bet         Fet         Pet Sideout         1           1         9         6         26         115         15-20	58% 68% 58% 1 ② 3 4 5	S 3 3 3 2 3 3 1 3 3	17 3 3 1 3 2 3 8	1 . 2 1 3 2 2 4 .	TA 21 7 12 6 7 2 9 14	Pct .762 .000 .143 .167 .333 .143 .000 .111 .286 .000 .321 Sit Da	Ast	Err 	Set TA 3	Pct .000 .000 .484 1.000 .000 .333 .000 .500 1.000 .487	SA	3) Se SE 3 1 1 3 2 1 1 2	19 25 TA 12 6 9 10 3 10	2 21 25 Pct .750 .833 .889 .700 1.000 .900 .833 .000 .822 T	2 2 15	3 20 25 RE	1.000 .000 .000 .000 .000 .000 .000 .00	Dig 7 . 3 2 1 2 4 . 1 4 . 24	BS	3-1 1-0 Block BA 1	am r , 0-0 , 0-0 k BE	BHE	Pts 17.5 0.0 4.0 3.5 2.0 5.0 0.0 2.0 5.0 10.5 0.0
At S 1 1 4 7 9 10 13 15 19 21 23 At S	tack By Set           tet         K         E         TA         Pet Sideout           1         8         7         25         040         14-24           2         13         2         25         440         17-25           3         31         1         4         23         304         14-24           BBYU           Benson, Luke           Stanley, Jon         Haline, Noa           Moser, Trent         Jullien, Gavin         Browne, Kuppono           Gant, Ethan         Taylor, Teon         Ramanis, Miks           TEAM         Totals         Text           TEAM         Totals         Totals           tack By Set         tet         K         E         TA         Pct Sideout           1         9         6         26         .115         15-20         2           2         17         4         26         500         17-21         5	58% 68% 58% 1 ② 3 4 5	S 3 3 3 2 3 3 1 3 3	17 3 3 1 3 2 3 8	1 . 2 1 3 2 2 4 .	TA 21 7 12 6 7 2 9 14	Pct .762 .000 .143 .167 .333 .143 .000 .111 .286 .000 .321 Sit Da	Ast		Set TA 3	Pct .000 .000 .484 1.000 .000 .000 .500 .500 .000 .487	SA	3) Se SE 3 1 1 3	19 25 TA 12 6 9 10 1 10	2 21 25 Pct .750 .833 .889 .700 1.000 .900 .833 .000 .822 T	2 2 15	3 20 25 RE	1.000 .000 .000 .000 .000 1.000 1.000 1.000 1.000 1.000 .000	Dig 7 . 3 2 1 2 4	BS	3-1 1-0 Block BA 1	am r , 0-0 , 0-0 k BE	BHE	Pts 17.5 0.0 4.0 3.5 2.0 5.0 0.0 2.0 5.0 10.5 0.0
At S 1 1 4 7 9 10 13 15 19 21 23 At S	tack By Set           tet         K         E         TA         Pet Sideout           1         8         7         25         040         14-24           2         13         2         25         440         17-25           3         31         1         4         23         304         14-24           BBYU           Benson, Luke           Stanley, Jon         Haline, Noa           Moser, Trent         Jullien, Gavin         Browne, Kuppono           Gant, Ethan         Taylor, Teon         Ramanis, Miks           TEAM         Totals         Text           TEAM         Totals         Totals           tack By Set         tet         K         E         TA         Pct Sideout           1         9         6         26         .115         15-20         2           2         17         4         26         500         17-21         5	58% 68% 58% 1 ② 3 4 5	S 3 3 3 2 3 3 1 3 3	17 3 3 1 3 2 3 8	1 . 2 1 3 2 2 4 .	TA 21 7 12 6 7 2 9 14	Pot 7:62	Ast	Err	Set TA 3 . 62 2 1 1 3 2 2 76	Pct .000 .000 .484 11.000 .000 11.000 .500 .000 .487 Smith	SA	3) Se SE 3 1 1 3	19 25 TA 12 6 9 10 3 10	2 21 25 Pct .750 .833 .889 .700 1.000 .900 .833 .000 .822 T	2 2 15	3 20 25 RE	1.000 .000 .000 .000 .000 1.000 .000 1.000 1.000 1.000 1.000 Time	Dig 7 3 2 1 2 4 1 4 24 LO0	BS	3-1 1-0 Block BA 1	am r , 0-0 , 0-0 k BE	BHE	Pts 17.5 0.0 4.0 3.5 2.0 5.0 0.0 2.0 5.0 10.5 0.0
## 1 4 7 9 10 13 15 19 21 23	tack By Set           tet         K         E         TA         Pet Sideout           1         8         7         25         040         14-24           2         13         2         25         440         17-25           3         31         1         4         23         304         14-24           BBYU           Benson, Luke           Stanley, Jon         Haline, Noa           Moser, Trent         Jullien, Gavin         Browne, Kuppono           Gant, Ethan         Taylor, Teon         Ramanis, Miks           TEAM         Totals         Text           TEAM         Totals         Totals           tack By Set         tet         K         E         TA         Pct Sideout           1         9         6         26         .115         15-20         2           2         17         4         26         500         17-21         5	58% 68% 58% 1 ② 3 4 5	S 3 3 3 2 3 3 1 3 3	17 3 3 1 3 2 3 8	1 . 2 1 3 2 2 4 .	TA 21 7 12 6 7 2 9 14	Pot 7:62	Ast		Set TA 3 . 62 2 1 1 3 2 2 76	Pct .000 .000 .484 1.000 .000 .000 .500 .500 .000 .487	SA	3) Se SE 3 1 1 3	19 25 TA 12 6 9 10 1 10	2 21 25 Pct .750 .833 .889 .700 1.000 .900 .833 .000 .822 T	2 2 15	3 20 25 RE	1.000 .000 .000 .000 .000 1.000 .000 1.000 1.000 1.000 1.000 Time	Dig 7 . 3 2 1 2 4	BS	3-1 1-0 Block BA 1	am r , 0-0 , 0-0 k BE	BHE	Pts 17.5 0.0 4.0 3.5 2.0 5.0 0.0 2.0 5.0 10.5 0.0

# GAME ONE VS BALL STATE (1/5): 3-0 WIN



# GAME THREE @ LOYOLA (1/11): 3-2 WIN



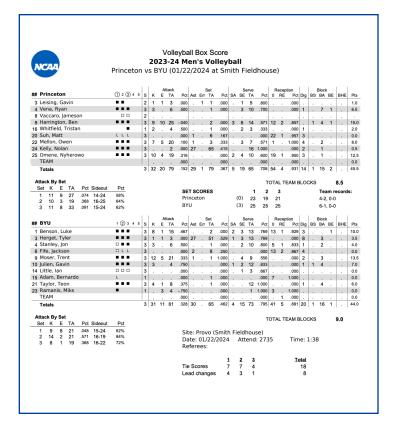
# GAME TWO VS BALL STATE (1/6): 3-0 WIN

		olleyball Box So				
NORE	2023	-24 Men's Vo	lleyball			
MCAA	BYU vs Lewis (	01/12/2024 at I	Neil Carey	Arena)		
## BYU		ack Set TA Pct Ast Err TA	Pct SA SE	ve Reco	eption E Pct Dig BS	Block B BA BE BHE Pts
1 Benson, Luke	■■□□■ 5 7 5	22 .091 2	.000 2 4	14 .714 9 2	.818 1 .	9.0
3 Herget, Tyler	□■■■ 4 1 .	1 1.000 32 1 64		14 .786	.000 5 .	1 5.5
4 Stanley, Jon	□□■■□52.	11 .182 1 . 1	1.000 1 .	8 1.000 2 1		4 5.0
6 Fife, Jackson 7 Haine, Noa	LLLLL 5	000 3	.000	000 8 . 5 .800 1 .	1.000 5 .	0.0
9 Moser, Trent	2	2 .000 9 . 27		5 .800 1 . 20 .850	.000 2 .	1 15.5
10 Julien, Gavin	<b>****</b> 5 8 1	15 .467		11 1.000 1 .		
13 Browne, Kupono	■■□□□ 5 2 4	9222 2		11 .727	.000 2 .	
14 Little, lan	□ 1	000	.000	1 1.000	.000	0.0
15 Adam, Bernardo	L L L L L 5	000 4	.000	000 6 1		0.0
21 Taylor, Teon	5 3 .	7 .429 2		6 1.000	.000 1 .	3 4.5
23 Ramanis, Miks TEAM	■■■■ 5 10 2			12 .667 35 1		1 10.0
	5 47 40	000	.000	000 . 4		0.0 16 . 1 64.0
Totals	5   47 16	113 .274 42 1 111	.3/8 9 18 1	102 .824 62 9	.873 34 .	16 .   1   64.0
Attack By Set				TOTAL	TEAM BLOCKS	8.0
Set K E TA Pct Sideout	Pct	SET SCORES		1 2 3	4 5	Team records:
1 6 6 20 .000 12-24 2 11 6 25 .200 13-25	50% 52%	BYU	(2)	16 23 25	25 13	3-1, 0-0
3 10 2 28 286 13-16	81%	Lewis	(3)	25 25 16	11 15	2-2, 0-0
4 11 1 22 455 10-12	83%					
5 9 1 18 .444 11-15	73%					
## Lewis	1 ② 3 ④⑤ S K E	ack Set TA Pct Ast Err TA	Pct SA SE		eption E Pct Dig BS	Block BA BE BHE Pts
1 Wymoczyl, Piotr	■■■■□ 5 1 .	4 .250 2	.000 . 3	13 .769	.000 2 .	2 2.0
2 Simpson, Tyler	□■21.	2 .500 1		2 .500		
3 Morgan, Tyler	5 2 .	3 .667 37 . 84		19 .947	.000 4 .	1 4.5
4 Paula, Nico 7 Drolsum, Syver		000 6	.000	000 25 2		0.0
9 Roquet, Max	3 . 2	2 -1.000 1 . 2		1 .000 1 2 13 .615 27 1		3 14.5
11 Collins, Ryan	L L L L L 5	37 .100 3	.000 3 5	13 .010 27 1	.504 9 .	3
12 Estrada, Diego	D 1	000 5 . 12	.417 . 1	2 .500		0.0
14 Haber, Daniel	■■■■ 5 15 4	23 .478 1 . 7	.143 1 2	11 .818 18 3	.857 4 .	1 16.5
17 Sack, Michael	<b>■■■■</b> 5 4 2	9 .222 . 1 2	.000 . 2	10 .800	.000	3 5.5
20 DeGraaf, Nathan	□ 1 . 2	3667 1	.000	000	.000	0.0
22 Davis, John	□ 1	000 1	.000	000 1 .		0.0
23 Prayer, Christian TEAM	<b>5</b> 14 8		.500 3 5		1.000 4 .	2 18.0
TEAM Totals	5 47 24	000	.000	000 . 1 92 .772 75 9		12 62.0
	-1 24					
Attack By Set Set K E TA Pct Sideout	Det.			TOTAL	TEAM BLOCKS	6.0
Set K E TA Pct Sideout 1 12 2 19 .526 13-17	Pct 76%					
1 12 2 19 .526 13-17 2 12 5 24 .292 13-23	76% 56%	Site: Romeo				
	52%	Date: 01/12/		nd: 900	Time: 2:23	
3 8 9 28036 13-25	37%	Referees: Jos		on, Krystian	Krzyzak, Zac	chary Wiles,
3 8 9 28036 13-25 4 6 6 25 .000 9-24		Philip Cough			Total	
3 8 9 28036 13-25	84%					
3 8 9 28036 13-25 4 6 6 25 .000 9-24	84%	Tie Scores	1 2 4 3	3 4 5	22	

GAME FOUR @ LEWIS (1/13): 3-2 LOSS

						eyba																	
			20	23	3-24	1 M	en'	's '	Vol	ley	ba	Ш											
NC44 BYU	vs UC Sa	an	ta I	Bai	rbai	ra ((	1/	19	/20:	24 a	at I	Rol	o G	vmn	as	ium	1)						
														,			,						
					ttack											ecepti				Block			
## BYU	1 ② 3 ④ 5	s	к		TA	Pct	Ast		Set TA	Pct	SA	SE	erve TA	Pct		RE		Dig		BA		BHE	Pts
1 Benson, Luke	••	2			11	.727	1			1.000		2	8	.750	12	2	.857	4		1	1		8.5
3 Herget, Tyler		4		1	3	333	45	1	83	.542	1	1	16	.938			.000	9		1		1	1.5
4 Stanley, Jon 6 Fife, Jackson		4				.000				.000			4	1.000			.000						0.0
9 Moser, Trent		4		4	41	.439				.000	1	4	15	.733	15		.750	6		2			24.0
10 Julien, Gavin		4		1	9	.444		1	2	.000	1	*		1.000	13	5	.000		i	3	1		7.5
13 Browne, Kupono		4		5	20	.150	1		3	.333	4	4	22	.818	i.	1	.000	6					12.0
14 Little, lan	000	3		į.		.000	i	i		.000	i	2	5	.600	i		.000		i.	i			0.0
15 Adam, Bernardo		4				.000	1		7	.143				.000	23		1.000						0.0
21 Taylor, Teon		4		1		.429				.000		2	6	.667		1	.000		2				6.0
23 Ramanis, Miks	••	2	2	4	10	200	1		3	.333		1	8	.875	14	1	.933	4					2.0
TEAM		l.				.000				.000				.000			.000						0.0
Totals		4	49	16	101	.327	49	2	99	.495	7	16	96	.833	64	10	.865	34	2	7	2	1	61.5
Attack By Set														-	от,	AL TE	A & A E		ove			5.5	
Set K E TA Pct Sideout	Pct																	LO	JNO	_			
1 13 7 28 .214 19-27	70%					BY	TSC	OR	ES			(3)	28			3 25 :	<b>4</b> 25				m re	cord	s:
2 9 6 26 .115 15-24	62%								Barb			(1)	28				25 20				0-0		
3 12 1 24 .458 14-23 4 15 2 23 .565 16-20	60% 80%					UC	Jai	ita i	Daib	ara		(1)	20	25	-		20			2-4,	0-0		
4 15 2 23 .565 16-20	80%																						
## UC Santa Barbara	①2345	s	ĸ		ttack	Pet	Ast		Set TA	Det	SA	SE	erve TA	Pct		ecepti RE	ion Pct	Dia		Block BA		BHE	Pts
1 Glenn, Jaden	LLLL	4		_							-				Ť				-	-			
2 Bianchi, Geste		4	24	5	48	.396				.000	3	6	17	.647			.000	3		3	1	i.	28.5
5 Bruening, George		4	8	4	14	.286				.000		2	12	.833	27	5	.844	6		8			12.0
6 Walmer, Jack		4	1	1	3	.000	45	1	98	.459	1	5	16	.688			.000	5		2	1	1	3.0
7 Coordt, Ben		1			2	.500				.000	2		4	1.000	5		1.000						3.0
8 Collins, Sam	000	3				.000				.000	1	1	4	.750			.000						1.0
11 Lang, Dominic		1	. 8			.000				.000	1	1	1	.000			.000			2			10.0
12 Kane, Patrick 15 Johnson, Dain		4		5		.130			1	.000	1	3	20 8	.850	16	2	.889	6		8		1	6.0
16 Aruya, Josh		4			11	.007			1	.000	2	2		1.000			.000		1	5	2		9.5
17 Wallace, Joe	LLLL	4				.000	3		6	.500			- 1	.000	25		1.000	8	Ľ				0.0
24 Loncar, Owen		1		i.	Ė	.000		Ė		.000	Ė	Ċ	1	1.000		i.	.000		i.	ė	ė	i.	0.0
TEAM		Г				.000				.000				.000			.000						0.0
Totals		4	48	18	104	.288	48	1	106	.453	10	20	94	.787	73	7	.912	28	1	28	4	2	73.0
Attack By Set Set K E TA Pct Sideout	Pct													Т	OTA	AL TE	AM E	LO	CKS		1	5.0	
1 13 5 29 .276 18-27	66%																						
2 11 2 20 .450 16-20	80%													Rob (					20				
3 13 8 30 .167 13-24	54%									2024				: 642			Fime				1.0		
4 11 3 25 .320 16-25	64%						tere ba	ees	. bul	con	rul	ner,	261	rgio C	on	zaie	۷, ۱(	m	UIID	dIII	, LII	iase	У
						Co	Ja					2	3	4			т	otal					
						Tie	Sc	ores	s	1		ō	6	7			- 15	27					
						Le	ad c	han	nges	4	ļ	0	- 1	1				6					

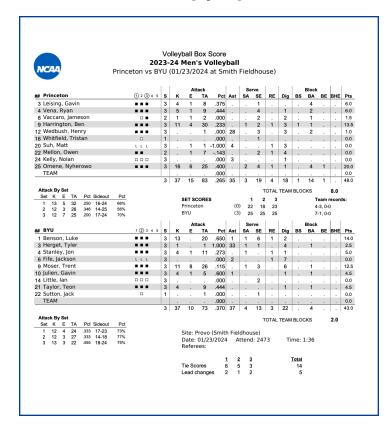
# GAME FIVE AT UCSB (1/19): 3-1 WIN



### GAME 7 VS PRINCETON (1/22): 3-0 WIN

				٧	'olle	yba	II E	Sox S	core													
			20	23	-24	M	en'	s V	lley	ba	II											
NCAA)	BYU vs UC	San										G	vmn	as	iun	n)						
	5.0 15 00	Jui	···	Ju.	Du.	٠, ١	-,.	-0,2	·			_	<i>,</i>	us		.,						
## BYU	① 2 ③	4 5 S	ĸ		tack TA	Pct	Δet	Set Err T	. Prt	SA	Se SE	rve TA	Pct		RE		Dia		Bloc		BHE	Pts
1 Benson, Luke		1	1	_		.000	7101		.000		1	2	.500		1112	.000	Ung			- DE		0.0
3 Herget, Tyler		3	1	2	3		40	. 6				14	1.000	i.	i.	.000	5		1	ú	i.	3.5
4 Stanley, Jon	000	3				.000			.000			3	1.000	3		1.000						0.0
6 Fife, Jackson	LLL	3																				
9 Moser, Trent		3	14		23	.522	2	. 2			5	9		14	1	.933			2			15.
10 Julien, Gavin	• • • • • • • • • • • • • • • • • • • •	3	2		3	.667		. 1	.000		3	9	.667			.000			5			4.5
13 Browne, Kupono		3	10	3		.412	1					14	.571			.000	3		5	1		13.
14 Little, Ian 15 Adam, Bernardo	111	3				.000			.000		1	6	.000	21		.000	3					0.0
21 Taylor, Teon		3	6	÷	8	.750			.000		2	8	.750			.000	3		2			7.0
23 Ramanis, Miks		3		4		.391	1	. 4			3		.727			.941	4	Ι.				13.
TEAM				Ċ		.000	Ċ		.000		,		.000		Ė	.000	i.	i.	÷	Ė	i i	0.0
Totals		3	46	11	77	.455	44	1 7	.564	4	21	76	.724	54	3	.947	18		15	1		57.
Attack By Set													T	OTA	AL TI	EAM E	LO	CKS			7.5	
	Sideout Pct					SE	T SC	ORES				1	2		3				Te	am r	ecord	s:
1 13 3 22 .455 2 18 5 30 .433	17-23 73% 19-21 90%					BY	J				(3)	25	25	2	27				5-1	, 0-0		
3 15 3 25 .480	18-25 72%					UC	Sar	ita Ba	rbara		(0)	23	20	2	25				2-5	5, 0-0		
0 10 0 20 .400	10-23 12.0																					
## UC Santa Barbara					tack			Set				rve			lecep				Bloc			
	1 ② 3		K		TA			Err T.			SE	TA	Pct		RE			BS	ВА	BE	BHE	Pts
1 Glenn, Jaden 2 Bianchi, Geste		3	7			.000		. 1	.000				.000	6		1.000	1		2			0.0
3 Birg, Owen	- 55	2	6		15	.333		. 1	.000		2	12	.833	17	1	.000	1 2		2	1		9.0
					13						2	5	.600	9	1	.900	1		1	-		5.5
5 Bruening, George 6 Walmer, lack		3	5		1	.077		1 6			2	12				.000	2		2	1		1.0
6 Walmer, Jack 7 Coordt, Ben		3		1			29	1 6			2	12 5	.833	7	1	.000	1	1	2	1		1.0
6 Walmer, Jack		3				.000	29	1 6	.468	. 2			.833			.000 .875 .000		1	2	1		
6 Walmer, Jack 7 Coordt, Ben	•	3	2	1	5	.000	29	1 6	.468	2		5	.833 .800			.875		1		1		5.0
6 Walmer, Jack 7 Coordt, Ben 8 Collins, Sam 11 Lang, Dominic 12 Kane, Patrick		3 1 1 2 2	2	1	5	.000 .200 .000	29	1 6	.000 .000	2		5 1 4	.833 .800 1.000	7		.875	1	1		1		5.0
6 Walmer, Jack 7 Coordt, Ben 8 Collins, Sam 11 Lang, Dominic 12 Kane, Patrick 15 Johnson, Dain		3 1 1 2 2 3	2	1	5 9	.000 .200 .000 .000 .222	29	1 6	.000 .000 .000 .000 .000	2	1	5 1 4 3 8	.833 .800 1.000 1.000 1.000 .625	7	1	.875 .000 .000 .833 .000	1					5.0 0.0 0.0 3.0 0.0
6 Walmer, Jack 7 Coordt, Ben 8 Collins, Sam 11 Lang, Dominic 12 Kane, Patrick 15 Johnson, Dain 16 Aruya, Josh		3 1 1 2 2 3 3	2	1	5 9 1 6	.000 .200 .000 .000 .222 .000 .833	29	1 6	.468 .000 .000 .000 .000 .000	2	1	5 1 4 3 8 6	.833 .800 1.000 1.000 1.000 .625 .833	7 5	1 1 1 1 1	.875 .000 .000 .833 .000	1 1	1	2 4	1		5.0 0.0 3.0 0.0 8.0
6 Walmer, Jack 7 Coordt, Ben 8 Collins, Sam 11 Lang, Dominic 12 Kane, Patrick 15 Johnson, Dain 16 Aruya, Josh 17 Wallace, Joe		3 1 1 2 2 3 3 3	3 . 5 .	1	5 9 1 6	.000 .200 .000 .000 .222 .000 .833	29	1 6	.000 .000 .000 .000 .000 .000	2	1	5 1 4 3 8 6	.833 .800 1.000 1.000 1.000 .625 .833	7 5	1	.875 .000 .000 .833 .000 .000	1 1 1 4					5.0 0.0 3.0 0.0 8.0 0.0
6 Walmer, Jack 7 Coordt, Ben 8 Collins, Sam 11 Lang, Dominic 12 Kane, Patrick 15 Johnson, Dain 16 Aruya, Josh 17 Wallace, Joe 24 Loncar, Owen		3 1 1 2 2 3 3	2	1	5 9 1 6	.000 .200 .000 .000 .222 .000 .833 .000	29	1 6	2 .468 .000 .000 .000 .000 .000 .000	2	1	5 1 4 3 8 6	.833 .800 1.000 1.000 1.000 .625 .833 .000 1.000	7 5	1 1 1 1 1	.875 .000 .000 .833 .000 .000 1.000	1 1					5.0 0.0 3.0 0.0 8.0 0.0 4.0
6 Walmer, Jack 7 Coordt, Ben 8 Collins, Sam 11 Lang, Dominic 12 Kane, Patrick 15 Johnson, Dain 16 Aruya, Josh 17 Wallace, Joe 24 Loncar, Owen TEAM		3 1 1 2 2 3 3 3 1	3 . 5 . 4	1	5 9 1 6	.000 .200 .000 .000 .222 .000 .833 .000 100	29	1 6	2 .468 .000 .000 .000 .000 .000 .000	2	1	5 1 4 3 8 6 5	.833 .800 1.000 1.000 1.000 .625 .833 .000 1.000	7 5 7	1	.875 .000 .000 .833 .000 .000 1.000	1 1	1	4	1 1		5.0 0.0 3.0 0.0 8.0 0.0 4.0 0.0
6 Walmer, Jack 7 Coordt, Ben 8 Collins, Sam 11 Lang, Dominic 12 Kane, Patrick 15 Johnson, Dain 16 Aruya, Josh 17 Wallace, Joe 24 Loncar, Owen		3 1 1 2 2 3 3 3 1	3 . 5 .	1	5 9 1 6	.000 .200 .000 .000 .222 .000 .833 .000 100	29	1 6	2 .468 .000 .000 .000 .000 .000 .000	2	1	5 1 4 3 8 6 5	.833 .800 1.000 1.000 1.000 .625 .833 .000 1.000	7 5 7	1	.875 .000 .000 .833 .000 .000 1.000	1 1	1				5.0 0.0 3.0 0.0 8.0 0.0 4.0
6 Walmer, Jack 7 Coordt, Ben 8 Collins, Sam 11 Lang, Dominic 12 Kane, Patrick 15 Johnson, Dain 16 Aruya, Josh 17 Wallace, Joe 24 Loncar, Owen TEAM Totals		3 1 1 2 2 3 3 3 1	3 . 5 . 4	1	5 9 1 6	.000 .200 .000 .000 .222 .000 .833 .000 100	29	1 6	2 .468 .000 .000 .000 .000 .000 .000	2	1	5 1 4 3 8 6 5	.833 .800 1.000 1.000 1.000 .625 .833 .000 1.000 .000	7 5	1 4	.875 .000 .000 .833 .000 .000 1.000 .000	1 1 4 1	1	4	1		5.0 0.0 3.0 0.0 8.0 0.0 4.0 0.0
6 Walmer, Jack 7 Coordt, Ben 8 Collins, Sam 11 Lang, Dominic 12 Kane, Patrick 15 Johnson, Dain 16 Aruya, Josh 17 Wallace, Joe 24 Loncar, Owen TEAM Totals  Attack By Set		3 1 1 2 2 3 3 3 1	3 . 5 . 4	1	5 9 1 6	.000 .200 .000 .000 .222 .000 .833 .000 100	29	1 6	2 .468 .000 .000 .000 .000 .000 .000	2	1	5 1 4 3 8 6 5	.833 .800 1.000 1.000 1.000 .625 .833 .000 1.000 .000	7 5	1 4	.875 .000 .000 .833 .000 .000 1.000	1 1 4 1	1	4	1		5.0 0.0 3.0 0.0 8.0 0.0 4.0 0.0
6 Walmer, Jack 7 Coordt, Ben 8 Collins, Sam 11 Lang, Dominic 12 Kane, Patrick 15 Johnson, Dain 16 Aruya, Josh 17 Wallace, Joe 24 Loncar, Owen TEAM Totals  Attack By Set		3 1 1 2 2 3 3 3 1	3 . 5 . 4	1	5 9 1 6	.000 .200 .000 .222 .000 .833 .000 100 .000	29	1 6	2 .468 .000 .000 .000 .000 .000 .000 .000 .0	3	1	5 1 4 3 8 6 5	.833 .800 1.000 1.000 1.000 .625 .833 .000 1.000 .000	7	1	.875 .000 .000 .833 .000 .000 1.000 .000 .927	1 1 1 	1	4	1		5.0 0.0 3.0 0.0 8.0 0.0 4.0 0.0
6 Walmer, Jack 7 Coordt, Ben 8 Collins, Sam 11 Lang, Dominic 12 Kane, Patrick 15 Johnson, Dain 16 Aruya, Josh 17 Wallace, Joe 24 Loncar, Owen TEAM Totals  Attack By Set Set K E TA Pet 1 14 5 26 346 2 6 2 19 211	Sideout Pct 17-25 68%	3 1 1 2 2 3 3 3 1	3 . 5 . 4	1	5 9 1 6	.000 .200 .000 .222 .000 .833 .000 100 .250	29 	1 6	2 .468 .000 .000 .000 .000 .000 .000 .000 .0	2 	1 	5 1 4 3 8 6 5	.833 .800 1.000 1.000 1.000 .625 .833 .000 1.000 .826	7 	1	.875 .000 .000 .833 .000 .000 1.000 .000 .927 EAM E	1	1	4	1		5.0 0.0 3.0 0.0 8.0 0.0 4.0 0.0
6 Walmer, Jack 7 Coordt, Ben 8 Collins, Sam 11 Lang, Dominic 12 Kane, Patrick 15 Johnson, Dain 16 Aruya, Josh 17 Wallace, Joe 24 Loncar, Owen TEAM Totals  Attack By Set Set K E TA Pct 1 14 5 26 346 2 6 2 19 211	Sideout Pct 17-25 68%	3 1 1 2 2 3 3 3 1	3 . 5 . 4	1	5 9 1 6	.000 .200 .000 .000 .222 .000 .833 .000 100 .000	29 	1 6	2 .468 .000 .000 .000 .000 .000 .000 .000 .0	. 2 	1 	5 1 4 3 8 6	.833 .800 1.000 1.000 1.000 .625 .833 .000 1.000 .826 TO	7	1	.875 .000 .000 .833 .000 .000 .000 .927 EAM E	1	1 2 CKS	4	1		5.0 0.0 3.0 0.0 8.0 0.0 4.0 0.0
6 Walmer, Jack 7 Coordt, Ben 8 Collins, Sam 11 Lang, Dominic 12 Kane, Patrick 15 Johnson, Dain 16 Aruya, Josh 17 Wallace, Joe 24 Loncar, Owen TEAM Totals  Attack By Set Set K E TA Pet 1 14 5 26 346 2 6 2 19 211	Sideout Pct 17-25 68%	3 1 1 2 2 3 3 3 1	3 . 5 . 4	1	5 9 1 6	.000 .200 .000 .000 .222 .000 .833 .000 100 .000	29 	1 6	2 .468 .000 .000 .000 .000 .000 .000 .000 .0	. 2 	1 	5 1 4 3 8 6	.833 .800 1.000 1.000 1.000 .625 .833 .000 1.000 .826 TO	7	1	.875 .000 .000 .833 .000 .000 .000 .927 EAM E	1	1 2 CKS	4	1		5.0 0.0 3.0 0.0 8.0 0.0 4.0 0.0
6 Walmer, Jack 7 Coordt, Ben 8 Collins, Sam 11 Lang, Dominic 12 Kane, Patrick 15 Johnson, Dain 16 Aruya, Josh 17 Wallace, Joe 24 Loncar, Owen TEAM Totals  Attack By Set Set K E TA Pet 1 14 5 26 346 2 6 2 19 211	Sideout Pct 17-25 68%	3 1 1 2 2 3 3 3 1	3 . 5 . 4	1	5 9 1 6	.000 .200 .000 .000 .222 .000 .833 .000 100 .000	29 	1 6	2 .468 .000 .000 .000 .000 .000 .000 .000 .0	. 2 	1 	5 1 4 3 8 6	.833 .800 1.000 1.000 1.000 .625 .833 .000 1.000 .826 TO	7	1	.875 .000 .000 .833 .000 .000 .000 .000 .927 EAM E	1	1 2 CKS	4	1		5.0 0.0 3.0 0.0 8.0 0.0 4.0 0.0
6 Walmer, Jack 7 Coordt, Ben 8 Collins, Sam 11 Lang, Dominic 12 Kane, Patrick 15 Johnson, Dain 16 Aruya, Josh 17 Wallace, Joe 24 Loncar, Owen TEAM Totals  Attack By Set Set K E TA Pet 1 14 5 26 346 2 6 2 19 211	Sideout Pct 17-25 68%	3 1 1 2 2 3 3 3 1	3 . 5 . 4	1	5 9 1 6	.000 .200 .000 .000 .222 .000 .833 .000 100 .250 Sit Da Re	29 	1 6	2 .468 .000 .000 .000 .000 .000 .000 .000 .0	2	1	5 1 4 3 8 6 5 69	.833 .800 1.000 1.000 1.000 .625 .833 .000 1.000 .826 TO	7	1	.875 .000 .000 .833 .000 .000 .000 .000 .927 EAM E sium Time urst,	1 1 1 1 1 1 1 1 1 1 1 1 1 1 1 1 1 1 1	1 2 CKS	4	1		5.0 0.0 3.0 0.0 8.0 0.0 4.0 0.0

### GAME SIX AT UCSB (1/20): 3-0 WIN



GAME 8 VS PRINCETON (1/23): 3-0 WIN

						core										
		2023-	24 I	Men'	's Vo	lley	ball									
NCAA	UC Irvine vs	BYU	(01/2	26/20	024	at Sm	nith I	Field	hou	se)						
## UC Irvine	①23	4 5 S	к	Att	tack TA	Dat	Ast	Ser SA	ve SE	RE	Dig	BS	Block BA	DE	вне	Pt
2 Tangutur, Akhil	U20	2			- 14	.000	Mar	3A	3E		Dig		ВА	BE	BHE	0.0
3 Power, Cole						.000	5	i			10		1		i	0.
4 Sheward, Brett		4		3		1.000					5					0.
9 Flexen, Nolan		4	12	8	32	.125	1	3	4	÷	5	1	2	2	i	17.
10 Dahm, Conner		4	5	1	10	.400		4	3		3		2	-		10
17 Campbell, Connor		4	7	1	12	.500	1	1	1	i.	2		3		i	9.
20 Henno, Hilir	- :::		20	1	38	.500	1	1	4	2	6		3		1	21
22 Schulten, Aidan		1	20		30	.000	•	i.	"		0				i.	0.1
23 Grigoriev, Maxim		4	16	9	32	.219	1		6		10	1	3	2		18
TEAM			10	9	32	.000	•		٠		10		,	-		0.0
TEAN		4	60	23	127	.291	57	9	18	2	41	2	11	4	1	76
		-	00	23	127	.201	37	9								70
Attack By Set									Т	OTAL	TEAM	BLO	CKS		7.5	
Set K E TA Pct Sideout	Pct 54%			SET SC	CORES			1	2	3	4		Te	eam r	ecore	is:
1 16 7 34 .265 13-24 2 20 4 33 .485 21-26	80%			JC Irvi	ine		(3)	22	27	25	25		4-	1, 0-0	)	
3 13 6 34 206 12-18	66%		-	BYU			(1)	25	25	18	20		7-	2, 0-0	)	
4 11 6 26 .192 13-21	61%															
					tack			Ser					Block			
## BYU	1 ② 3 (		К	E	TA		Ast	SA	SE	RE	Dig	BS	BA	BE	BHE	
1 Benson, Luke		-   -	10	3	28	.250			8	1	6		6			13
3 Herget, Tyler	•••		1		3	.333	37		2		6		1			1.8
4 Stanley, Jon	000		1		1	1.000		1			2					2.
6 Fife, Jackson	LLL				1	.000				3	7					0.
9 Moser, Trent		- 4	15	4	40	.275	1	1	2		8		5			18
10 Julien, Gavin		- 4	6	2	11	.364					1		2			7.
13 Browne, Kupono	0.0	-		1	2	500			1		2		1			0.
14 Little, lan		1				.000										0.0
15 Adam, Bernardo		1				.000				2						0.
21 Taylor, Teon			5	1	8	.500			1		2		8			9.
23 Ramanis, Miks		3	6	3	18	.167				3		1				7.
TEAM						.000										0.0
		4	44	14	112	.268	40	2	14	9	34	1	23		-	58
Attack By Set									т	OTAL	TEAM	BLO	cks	1	2.5	
Set K E TA Pct Sideout	Pct															
1 12 3 28 .321 14-23	60%			Site: F	rovo	(Smitl	n Fiel	dhous	se)							
2 13 1 22 .545 20-26	76% 48%		- 1	Date:	01/26	/2024	A	ttend	: 366	2	Ti	me:	2:08			
	48% 50%		1	Refere	ees:											
3 9 5 36 .111 12-25 4 10 5 26 .192 12-24																
							1 2	3	4			Total				
				Tie Sc	ores :hange	4	1 1		3			28 7				

## UC Irvine	0.0.0			Attacl				Sei			L.		Block		L	
	02346	S 4	K			Pct A		SA	SE 2	RE	Dig 1	BS	BA		BHE	Pts 0.0
2 Tangutur, Akhil 3 Power, Cole		5					3		2	1	10					0.0
4 Sheward, Brett		5	2				47		3		9	1	2		1	4.0
9 Flexen, Nolan		5	18			33		i.	2	i.	1	i.	6	1	i.	21.0
10 Dahm, Conner		5	5	1			2	1	6		1		6	1	l.	9.0
17 Campbell, Connor		5	3	2 1	0 .10	00		1	1		5	1	7			8.5
20 Henno, Hilir		5	15	6 3	6 .2	50	2	2	6	6	4		5	1		19.5
22 Schulten, Aidan	0 00	3			01	00			1							0.0
23 Grigoriev, Maxim		5	15	4 3		67	2		3		9		4	1		17.0
TEAM						00										0.0
		5	58	18 1	30 .31	80	56	4	24	7	40	2	30	4	1	79.0
Attack By Set									т	OTAL	TEAM	BLO	CKS		17.0	
Set K E TA Pct Sideout Pct			SF	T SCO	RES			1	2	3	4	5	т	eam	recore	de:
1 14 4 29 .345 15-24 62%				Cirvine			(3)	23			23	15		-1. 0-		
2 17 3 29 .483 19-25 76% 3 13 3 31 .323 12-18 66%			BY				(2)				25	13		-3. 0-		
4 10 5 27 .185 17-25 68%																
5 4 3 14 .071 9-13 69%																
## BYU		_		Attac				Sei			l	l	Block		L	
1 Benson, Luke	1 ② 3 ④ 5	S	K			Pct	AST	SA	SE	RE	Dig	BS	BA	BE	BHE	
3 Herget, Tyler		5	21			29	51		6	2	9	1	1			21.5
4 Stanley, Jon	00000	5				00	51	:	2		2		3			0.0
	LLLLL	5	i.			00		i.		2	11			Ė	i.	0.0
																0.5
6 Fife, Jackson 9 Moser, Trent		1 1				nn					2		1			
9 Moser, Trent		1	. 7	4	4 -1.0						2		1 2			8.0
9 Moser, Trent 10 Julien, Gavin			7 1	4 2 1	4 -1.0	57	:		3		2 2 8		1 2 2		. 1	
9 Moser, Trent 10 Julien, Gavin 13 Browne, Kupono		5	7	2 1	4 -1.0 4 .3 92	57	i	÷	÷		2		2	1		8.0
9 Moser, Trent 10 Julien, Gavin 13 Browne, Kupono 14 Little, Ian		5	7	4 2 1 3 5 1	4 -1.00 4 .3: 92: 4 .1	57	i		3		2		2	1	1	8.0 2.0
9 Moser, Trent 10 Julien, Gavin 13 Browne, Kupono 14 Little, lan 21 Taylor, Teon		5 4 5	7 1 7	4 2 3 5 1	4 -1.0i 4 .3i 92i 4 .14 8 .2i	57 22 43	i		3		2		2 2	1	1	8.0 2.0 9.0
9 Moser, Trent 10 Julien, Gavin 13 Browne, Kupono 14 Little, lan 21 Taylor, Teon		5 4 5 5 5	7 1 7 3 16	4 2 3 5 1 7 3	4 -1.00 4 .35 925 4 .14 8 .25 18 .25	57 222 43 50 37		. 2 . 5	3 3 .		2 8 1		2	1	1	8.0 2.0 9.0 5.5 21.0 0.0
9 Moser, Trent 10 Julien, Gavin 13 Browne, Kupono 14 Little, lan 21 Taylor, Teon 23 Ramanis, Miks		5 4 5 5	7 1 7 3	4 2 3 5 1 7 3	4 -1.00 4 .35 925 4 .14 8 .25 18 .25	57 22 43 50		2	3		8 1		2 2 . 5	1	1	8.0 2.0 9.0 5.5 21.0
9 Moser, Trent 10 Julien, Gavin 13 Browne, Kupono 14 Little, lan 21 Taylor, Teon 23 Ramanis, Miks		5 4 5 5 5	7 1 7 3 16	4 2 3 5 1 7 3	4 -1.00 4 .35 925 4 .14 8 .25 18 .25	57 222 43 50 37		. 2 . 5	3 3 3		2 8 1 2		2 2 5	1	1	8.0 2.0 9.0 5.5 21.0 0.0
9 Moser, Trent 10 Julien, Gavin 13 Browne, Kupono 14 Little, Ian 21 Taylor, Teon 23 Ramanis, Miks TEAM  Attack By Set Set K E TA Pct Sideout Pct		5 4 5 5 5	7 1 7 3 16	4 2 3 5 1 7 3	4 -1.00 4 .35 925 4 .14 8 .25 18 .25	57 222 43 50 37		. 2 . 5	3 3 3		2 8 1		2 2 5	1	1	8.0 2.0 9.0 5.5 21.0 0.0
9 Moser, Trent 10 Julien, Gavin 13 Browne, Kupono 14 Little, Ian 21 Taylor, Teon 23 Ramanis, Miks TEAM  Attack By Set Set K E TA Pet Sideout Pet 1 10 7 28 107 16:24 66%		5 4 5 5 5	7 1 7 3 16	4 2 3 5 1 7 3	4 -1.00 4 .38 9 -22 4 .14 8 .29 18 .20 37 .10	57 22 43 50 37 00 68	51	2 5	3 3 3 17		2 8 1 2		2 2 5	1	1	8.0 2.0 9.0 5.5 21.0 0.0
9 Moser, Trent 10 Julien, Gavin 13 Browne, Kupono 14 Little, Ian 21 Taylor, Teon 23 Ramanis, Miks TEAM  Attack By Set 5 K E TA Pct Sideout 1 10 7 28 .107 16:24 69% 2 13 5 30 267 16:25 69%		5 4 5 5 5	7 1 7 3 16	4 2 3 5 1 7 3 3 5 1 7	4 -1.00 4 .39 9 -22 4 .14 8 .29 18 .20 37 .10	57 22 43 50 37 00 68	51 Field		3 3 3 17	4	2 8 1 2 45		2 2 5	1	1	8.0 2.0 9.0 5.5 21.0 0.0
9 Moser, Trent 10 Julien, Gavin 13 Browne, Kupono 14 Little, Ian 21 Taylor, Teon 23 Ramanis, Miks TEAM  Attack By Set Set K E TA Pet Sideout Pet 1 10 7 28 107 16:24 66%		5 4 5 5 5	7 1 7 3 16	4 2 3 5 1 7 3 3 2 1 3 3 5	4 -1.00 4 .39 9 -22 4 .14 8 .29 18 .20 00 37 .10	57 22 43 50 37 00 68	51 Field		3 3 3 17	4	2 8 1 2 45	BLO	2 2 5	1	1	8.0 2.0 9.0 5.5 21.0 0.0
9 Moser, Trent 10 Julien, Gavin 13 Browne, Kupono 14 Little, Ian 21 Taylor, Teon 27 Taylor, Teon TEAM  Attack By Set Set K E TA Pct Sideout 1 1 10 7 28 8 107 1524 66% 2 13 5 30 267 1825 78% 3 10 5 30 167 1225 48%		5 4 5 5 5	7 1 7 3 16	4 2 3 5 1 7 3 32 1 te: Proate: 01	4 -1.00 4 .39 9 -22 4 .14 8 .29 18 .20 00 37 .10	57 22 43 50 37 00 68 mith 024	51 Field	2 5 7	3 3 3 17 Tr	4 OTAL	2 8 1 2 45 TEAM	me:	2 2 5	1	1	8.0 2.0 9.0 5.5 21.0 0.0
9 Moser, Trent 10 Julien, Gavin 13 Browne, Kupono 14 Little, Ian 21 Taylor, Teon 23 Ramanis, Miks TEAM  Attack By Set 5 E K E TA Pct Sideout 1 10 7 28 107 1624 69% 2 13 5 30 267 1625 69% 3 10 5 30 167 1225 69% 3 10 5 30 167 1225 49% 4 15 7 32 250 1723 49%		5 4 5 5 5	7 1 7 3 16 55	4 2 3 5 1 7 32 1 32 1 te: Proate: 01	4 -1.0i 4 .3: 92: 4 .1- 8 .2: 18 .2: 18 .2: 10 .0i 37 .1i vo (Sm./27/20)	557 222 443 550 337 000 668 mith 0224	51 Field	2 . 5 . 7	3 3 3 17 T se)	4 OTAL	2 8 1 2 45 TEAM	me:	2 2 5	1	1	8.0 2.0 9.0 5.5 21.0 0.0
9 Moser, Trent 10 Julien, Gavin 13 Browne, Kupono 14 Little, Ian 21 Taylor, Teon 23 Ramanis, Miks TEAM  Attack By Set 5 E K E TA Pct Sideout 1 10 7 28 107 1624 69% 2 13 5 30 267 1625 69% 3 10 5 30 167 1225 69% 3 10 5 30 167 1225 49% 4 15 7 32 250 1723 49%		5 4 5 5 5	7 1 7 3 16 55	4 2 3 5 1 7 3 32 1 te: Proate: 01	4 -1.0i 4 -3: 9 -2: 4 .1: 8 .2: 18 .2: 18 .2: 18 .2: 10 .0i 27 .1i 27 .2i 27 .2i 28 .2: 29 .2: 20 .2i 20 .2i 21 .2i 22 .2i 23 .2i 24 .2i 25 .2i 26 .2i 27 .2i 27 .2i 28 .2i 29 .2i 20 .2i 2	57 22 43 50 37 00 68 mith 024	51 Field At 17	2 . 5 . 7	3 3 3 17 T se)	4 OTAL	2 8 1 2 45 TEAM	me:	2 2 5	1	1	8.0 2.0 9.0 5.5 21.0 0.0

# GAME 9 VS UC IRVINE (1/26): 3-1 LOSS

GAME 11 VS LONG ISLAND (2/8)

**GAME 10 VS UC IRVINE (1/27): 3-2** 

	 					4 - 1	
r n	19 W	r II	nur	TOL	AND	17	/1 N 1
I- 4	V 🕶 I	<b>~</b> III				ا مر ا	/
uп	L L W	u L	unu	TUL!			



#### 2023-24 LIU Men's Volleyball **Overall Individual Statistics** All games

Page 1/1 as of Feb 05, 2024

#### **Game Records**


Overall	Conference	Home	Away	Neutral
3 - 6	0 - 0	1 - 1	2 - 5	0 - 0

#### **Team Box Score**

					Α	ttack				Se	et				Serve	•	
##	Player	SP	MP-MS	K	K/S	E	TA	PCT	A	A/S	TA	PCT	SA	SA/S	SE	TA	PCT
1	Petrasinovic, Vanja	12	7-3	16	1.33	11	49	.102	4	0.33	9	.444	2	0.17	8	30	.733
3	Flynn, Seamus	6	4-0	2	0.33	1	10	.100	0	0.00	2	.000	0	0.00	0	6	1.000
4	Collazo, Gio	26	9-7	53	2.04	31	148	.149	8	0.31	40	.200	11	0.42	22	94	.766
5	Holanda, Luca	2	2-0	0	0.00	0	0	.000	10	5.00	15	.667	0	0.00	1	6	.833
6	Nunez, Joseph	31	9-0	1	0.03	0	3	.333	2	0.06	12	.167	0	0.00	0	0	.000
7	Pak, Noah	3	1-0	0	0.00	0	1	.000	0	0.00	2	.000	0	0.00	1	3	.667
8	Clouet, Kasey	28	9-9	39	1.39	7	77	.416	1	0.04	9	.111	2	0.07	18	79	.772
9	Moreno, Livan	16	5-5	35	2.19	23	110	.109	6	0.38	18	.333	5	0.31	10	65	.846
10	Sueur, Arthur	29	9-9	35	1.21	11	80	.300	2	0.07	8	.250	5	0.17	13	76	.829
11	Spencer, Kale	29	9-9	76	2.62	38	206	.184	7	0.24	22	.318	8	0.28	22	79	.722
14	Weinhaus, Alex	30	9-0	0	0.00	0	1	.000	6	0.20	25	.240	0	0.00	0	0	.000
15	Cherin, Max	7	4-0	3	0.43	0	6	.500	0	0.00	0	.000	0	0.00	1	9	.889
16	Horovitz, Roei	24	9-5	10	0.42	4	24	.250	126	5.25	331	.381	5	0.21	12	83	.855
17	Budny, Dominik	2	2-0	0	0.00	0	3	.000	0	0.00	0	.000	0	0.00	1	3	.667
18	Chand, Utpal	1	1-0	0	0.00	0	0	.000	1	1.00	1	1.000	0	0.00	0	2	1.000
19	Alexandre, Eddy	12	6-0	10	0.83	5	24	.208	1	0.08	2	.500	1	0.08	6	23	.739
21	Celichowski, Chase	18	7-3	31	1.72	12	87	.218	5	0.28	27	.185	3	0.17	10	60	.833
22	Sarnowski, Jack	18	8-4	4	0.22	3	14	.071	119	6.61	306	.389	4	0.22	3	57	.947
LIU		31	9-9	315	10.16	146	843	.200	298	9.61	829	.359	46	1.48	128	675	.810
Opp	onents	31	9-9	393	12.68	139	880	.289	364	11.74	826	.441	44	1.42	154	725	.788

			R	eceptio	ns	Di	ig			Blocking				Poin	its
##	Player	SP	RE	TA	PCT	DIG	DIG/S	BS	BA	TOTAL	BLK/S	BE	BHE	PTS	PTS/S
1	Petrasinovic, Vanja	12	4	47	.915	6	0.50	0	2	2	0.17	1	1	19.0	1.58
3	Flynn, Seamus	6	0	0	.000	1	0.17	0	4	4	0.67	0	0	4.0	0.67
4	Collazo, Gio	26	9	133	.932	45	1.73	2	9	11	0.42	4	1	70.5	2.71
5	Holanda, Luca	2	0	0	.000	3	1.50	0	0	0	0.00	0	0	0.0	0.00
6	Nunez, Joseph	31	3	28	.893	41	1.32	0	0	0	0.00	0	0	1.0	0.03
7	Pak, Noah	3	0	2	1.000	1	0.33	0	0	0	0.00	0	0	0.0	0.00
8	Clouet, Kasey	28	0	0	.000	11	0.39	4	14	18	0.64	5	0	52.0	1.86
9	Moreno, Livan	16	2	83	.976	20	1.25	1	4	5	0.31	1	0	43.0	2.69
10	Sueur, Arthur	29	0	2	1.000	10	0.34	3	30	33	1.14	3	0	58.0	2.00
11	Spencer, Kale	29	1	1	.000	37	1.28	2	16	18	0.62	1	0	94.0	3.24
14	Weinhaus, Alex	30	13	180	.928	22	0.73	0	0	0	0.00	0	2	0.0	0.00
15	Cherin, Max	7	0	0	.000	0	0.00	1	0	1	0.14	0	0	4.0	0.57
16	Horovitz, Roei	24	0	2	1.000	32	1.33	0	7	7	0.29	2	1	18.5	0.77
17	Budny, Dominik	2	0	0	.000	0	0.00	0	0	0	0.00	0	0	0.0	0.00
18	Chand, Utpal	1	0	0	.000	0	0.00	0	0	0	0.00	0	0	0.0	0.00
19	Alexandre, Eddy	12	0	1	1.000	8	0.67	0	4	4	0.33	0	0	13.0	1.08
21	Celichowski, Chase	18	6	85	.929	19	1.06	1	6	7	0.39	0	1	38.0	2.11
22	Sarnowski, Jack	18	0	1	1.000	20	1.11	2	5	7	0.39	2	2	12.5	0.69
-	TEAM	-	6	-	-	-	-	-	-	-	-	-	-	-	-
LIU		31	44	571	.923	276	8.90	16	101	66.5	2.15	19	8	427.5	13.79
Opp	onents	31	46	547	.916	298	9.61	12	83	53.5	1.73	6	3	490.5	15.82

# BYU MEN'S VOLLEYBALL 2024 HEADSHOTS 31



#1 • Luke Benson



#2 • Kyle Saurer Fr. • Setter



#3 • Tyler Herget So. • Setter



#4 • Jon Stanley



#5 • Tyler Watts So. • Middle Blocke



#6 • Jackson Fife



#7 • Noa Haine







#10 • Gavin Julien







#14 • Ian Little So. • Opposite Hitter



#15 • Bernardo Adam So. • Outside Hitter



#19 • Ethan Gant So. • Middle Blocker



#20• Cooper Jarman So. • Setter





#22 • Jack Sutton So. • Outside Hitter



#23 • Miks Ramanis Jr. • Outside Hitter



#24 • Brigham Spilsbury So. • Outside Hitter

