TEXAS WOMEN'S BASKETBALL

35 NCAA TOURNAMENT APPEARANCES | 1986 NCAA CHAMPIONS | THREE FINAL FOUR APPEARANCES | 13-TIME CONFERENCE CHAMPIONS

2023-24 SCHEDULE AND RESULTS

	2023-24 SCHEDULE AND RESULIS				
DAY	DATE	OPPONENT	TV	TIME /RESULT	
THUR	N. 02	MIDWESTERN STATE#	LHN	W, 124-52	
WED	N. 08	SOUTHERN	LHN	W, 80-35	
SUN	N. 12	LIBERTY	LHN	W, 75-57	
TUES	N. 14	UT-ARLINGTON	LHN	W, 110-64	
SUN	N. 19	LOUISIANA TECH	LHN	W, 96-44	
THUR	N. 23	Arizona State (Paradise Jam)	ESPN3	W, 84-42	
FRI	N. 24	High Point (Paradise Jam)	ESPN3	W, 101-39	
SAT	N. 25	South Florida	ESPN3	W, 76-44	
WED	N. 29	ORAL ROBERTS	LHN	W, 112-74	
SUN	D. 03	#11/12 UCONN	ABC	W, 80-68	
WED	D. 06	LONG BEACH STATE	LHN	W, 106-62	
WED	D. 13	at Arizona	Pac-12 Network	W, 88-75	
WED	D. 20	at UTRGV	ESPN+	W, 104-51	
WED	D. 27	JACKSON STATE	LHN	W, 97-52	
SAT	D. 30	#10/11 BAYLOR*	FOX	L, 79-86	
WED	J. 03	at Texas Tech*	Big 12 Now on ESPN+	W, 74-47	
SAT	J. 06	at # 24/25 West Virginia *	Big 12 Now on ESPN+	W, 70-49	
WED	J. 10	TCU*	LHN	W, 72-60	
SAT	J. 13	at Kansas State*	ESPNU	L, 58-61	
TUES	J. 16	KANSAS*	LHN	W, 91-56	
SAT	J. 20	at Oklahoma State*	Big 12 Now on ESPN+	W, 76-66	
WED	J. 24	OKLAHOMA*	ESPNU	L, 91-87	
SAT	J. 27	CINCINNATI*	LHN	W, 67-50	
THUR	F. 01	at Baylor*	ESPN	W, 67-55	
SUN	F. 04	KANSAS STATE*	FS1	W, 61-54	
SAT	F. 10	at TCU*	Big 12 Now on ESPN+	W, 65-43	
WED	F. 14	at Houston*	Big 12 Now on ESPN+	W, 82-66	
SAT	F. 17	IOWA STATE*	ESPN2	W, 81-60	
WED	F. 21	TEXAS TECH*	LHN	W, 77-72	
SAT	F. 24	at UCF*	Big 12 Now on ESPN+	W, 87-56	
WED	F. 28	at Oklahoma*	Big 12 Now on ESPN+	L, 71-70	
SAT.	M. 2	BYU*	LHN	7 PM	
	M. 7-12	BIG 12 TOURNAMENT			

^{* -} Big 12 Conference game | All times Central. #Exhibition Game Rankings: Associated Press Top 25 / USA Today Coaches Poll

NCAA ALL-TIME WINS LEADERS

Tennessee	1,464
UConn	1,289
Stanford	1,228
James Madison	1,217
Louisianna Tech	1,210
Texas	1,208
Stephen F. Austin	1,196

ALL-TIME NCAA TOURNAMENT APPEARANCE LEADERS

Tennessee	41
Georgia	36
Stanford	36
Texas	35
UConn	34

TEXAS MEDIA RELATIONS

Jeremy Rosenthal (SID)
Associate Director of Communications
765-586-6624 [cell]

jeremy.rosenthal@athletics.utexas.edu • TexasSports.com @TexasWBB [Twitter/Instagram/Facebook]

GAME CAPSULE





Date: Mar. 2, 2024

Time: 7:00 PM CT

series 5-1.

Location: Austin. Texas

Series: Texas leads the all-time

Arena: Moody Center



LONGHORN NETWORK Play-by-Play: Tyler Denning Analyst: Andrea Lloyd Online: ESPN App



Head Coach: Vic Schaefer

at Texas: 102-31. 4th season

Career: 403-203, 19th season

Head Coach: Amber Whiting

at BYU: 32-31, 2nd season

Career: 32-31, 2nd season

103.1 FM Play-by-Play: Craig Way Analyst: Eryn McMahan Online: TexasSports.com

TALE OF THE TAPE

Y	Statistics	₩
26-4	Overall Record	16-14
13-4	Conference Record	6-11
82.4	Points Per Game	66.8
40.5	Rebounds Per Game	39.7
+10.8	Rebound Margin	+6.2
16.5	Assists Per Game	15.8
9.3	Steals Per Game	5.4
4.2	Blocks Per Game	3.8
14.1	Turnovers Per Game	16.8

- SCHAEFER 400TH WIN: Against Houston on Feb. 14 Texas head coach Vic Schaefer recorded his 400th coaching victory. The next game, against Iowa State, Schaefer recorded his 100th win at Texas. With the last win Coach Schaefer has now guided teams to 26+ win seasons in 9 of his last 10 years. This week Schaefer was named to the Naismith Coach of the Year Late Season Watch List.
- MADISON BOOKER COMES UP BIG: Madison Booker (3X gold medalist with USA basketball prior to UT) is showing why she is one of the best freshman in the country. She has earned 4 Big 12 Freshman of the Week awards this season, 2 Big 12 Player of the Week Award and has been a 2X USBWA National Freshman of the Week and 1X USBWA National Player of the Week. Booker is on the Wooden Award Top 20, Naismith Award Top 30 and Cheryl Miller Award Top 10. Against ranked opponents this season Booker is averaging 21.6 points, 6.0 rebounds and 5.6 assists per game. Booker leads the Big 12 for all players in scoring in conferene games at 20.2 points per game.
- **DEFENSE GETTING IT DONE:** Texas was 22-0 when they held an opponent to 59 points or less in the 2022-23 and are 16-0 when doing so this season. Texas leads opponents in points off turnovers this season 709-340. An average of 23.6 per game-11.3 per game over their 30 games this season. 23 times this season the Longhorns have held an opponent to single digits for a guarter.
- ON THE GLASS: The Longhorns have outrebounded their opponent in 26/30 games this season. Texas leads second chance points over opponents, 465-216. Texas is giving up just 7.2 second chance points per game this season. UT is +10.8 on the boards. Texas ranks 5th in the country in rebounding margin.
- RANKED WINS IN THE SCHAEFER ERA: Aganist Kansas State the Longhorns won their 20th game against an AP top 25 team under head coach Vic Schaefer, which is tied for fifth among all D1 programs over that time. Also it was Schaefer's 19th win over an AP top 10 team in his head coaching career.
- RORI HARMON OUT: Rori Harmon tore her ACL on Dec. 27 and will miss the remainder of the 23-24 season. The 2X All-America honorable mention and Preseason Big 12 Player of the Year, Harmon leads the country in assist/TO ratio with 93 assists and 14 turnovers this season.
- BIG 12 CHAMPIONS: Texas earned a share of the Big 12 regular season championship in 2023, their first regular season championship since 2004. Head Coach Vic Schaefer was named the Big 12 Coach of the Year.

STAT NOTES

- The Longhorns are shooting 50.2 percent as a team for the season (5th in the NCAA) and rank 8th in the NCAA in scoring offense at 82.4 points per game. The Longhorns have shot 50 percent or better in 15 games this season.
- 24/26 of the Longhorns wins have been by double digits. 16 have been by 20 or more points. Texas ranks 3rd in the NCAA in scoring margin for the season at +24.1.
- Texas averages +15.9 in points in the paint, +12.3 in points off turnovers and +8.3 in second chance points.
- Shay Holle has played 40 minutes in 8 games this season. Her avg min. non-conf to conf: 23.4-37.2.
- In their last five games the Longhorns have five players that are averaging in double figures in scoring (Booker, Gaston, Gonzales, Jones and Holle).
- · Madison Booker currently ranks 6th on the all-time UT scoring list for freshmen and 4th in assists.

TEXAS BASKETBALL GAME NOTES

OUICK FACTS

The University of Texas
Austin, Texas 78713
1883
73 [39,669 undergraduate]
Longhorns
Orange & White [Pantone 159]
Big 12 Conference
Jay Hartzell
Chris Del Conte
ne 512-471-4787
sSports.com / UTexas.edu
Moody Center
512-471-6036
512-471-6040
Relations John Bianco
512-471-1346
bianco@athletics.utexas.edu
Jeremy Rosenthal
765-586-6624 512-471-6039
312-411-0039

LIMITUTE DOLLAR INTO DATA TION

PROGRAM HISTORY
First Season of Women's Basketball1974-75
All-Time Record1208-438 [.731]
Conference membership
Southwest [1982-96]; Big 12 [1996-present]
Conference titles [regular season] 13
1982-83, 1983-84, 1984-85, 1985-86, 1986-87,
1987-88, 1988-89, 1989-90, 1992-93, 1995-96,
2002-03, 2003-04, 2022-23
Conference titles [tournament] 11
1982-83, 1983-84, 1984-85, 1985-86, 1986-87,
1987-88, 1988-89, 1989-90, 1993-94, 2002-03,
2021-22
NCAA Tournament appearances35 [42-31, .575]
1982-83, 1983-84, 1984-85, 1985-86, 1986-87,
1987-88, 1988-89, 1989-90, 1990-91, 1991-92,
1992-93, 1993-94, 1995-96, 1996-97, 1998-99,
1999-00, 2000-01, 2001-02, 2002-03, 2003-04,
2004-05, 2007-08, 2008-09, 2009-10, 2010-11,
2011-12, 2013-14, 2014-15, 2015-16, 2016-17,
2017-18, 2019-20, 2020-21, 2021-22, 2022-23
NCAA Final Four appearances 3
1985-86, 1986-87, 2002-03
NCAA titles1
1985-86

Head CoachVic Schaefer [Texas A&M '84] Record at Texas 102-31 / .767 [4th season] Career Record 403-203/ .664 [19th season] Associate Head Coach Elena Lovato [Missouri Southern State '05]
Assistant Coach Lindsay Wisdom-Hylton [Purdue '09]
Assistant CoachBlair Schaefer
[Mississippi State '18]
TEAM INFORMATION
2022-23 Overall Record26-10
Big 12 Conference Record / Finish14-4 / 1st
2022-23 Final Ranking [AP/Coaches]15/19
2022-23 Big 12 Championship2-1
2022-23 NCAA Championship 1-1 [2nd round]
Starters Returning / Lost4 / 1
Letterwinners Returning / Lost:9 / 2
Newcomers 3
Breakdown by Class
Seniors [5] DeYona Gaston, Shay Holle, Khadija Faye, Taylor Jones, Shaylee Gonzales.
Juniors [2] Rori Harmon, Aaliyah Moore
Sophomores [4] Jordana Codio, Amina Muhammad, Sarah Graves, Ndjakalenga Mwenentanda
Freshmen [4] Tionna Herron, Gisella Maul, Madison Booker, Abbie Boutilier.

COACHING STAFF

AWARDS

Website _____TexasSports.com/tickets

PRESEASON BIG 12

Big 12 Player of the Year: Rori Harmon
Big 12 Freshman of the Year: Madison Booker
All-Big 12

Rori Harmon (unanimous)

DeYona Gaston

Honorable Mention

Shaylee Gonzales

Aaliyah Moore

NAISMITH HALL OF FAME POSITION WATCHLISTS

Rori Harmon (Nancy Lieberman Award) Shaylee Gonzales (Ann Meyers Drysdale Award)

DeYona Gaston (Katrina McClain Award) Aaliyah Moore (Katrina McClain Award) Taylor Jones (Lisa Leslie Award)

*Texas and UConn only schools with at least 5 players on lists and only schools with players on at least 4/5 lists.

AP PRESEASON ALL-AMERICA

512-471-3333

Rori Harmon (Honorable Mention)

NAISMITH AWARD WATCH LIST

Rori Harmon

TICKETS

ESPN TOP 25 PLAYERS

Rori Harmon (No. 14)

BIG 12

Rori Harmon (Player) Dec. 4
Madison Booker (Freshman) Dec. 4
Rori Harmon (Player) Dec. 18
Madison Booker (Player) Jan. 8
Madison Booker (Freshman) Jan. 22
Madison Boooker (Freshman) Feb. 5
Madison Boooker (Freshman) Feb. 19
Madison Booker (Player) Feb. 19

NAISMITH AWARD FINAL 30

Madison Booker

WOODEN AWARD TOP 20

Madison Booker

NATIONAL WEEKLY AWARDS

Taylor Jones (USBWA) Nov. 21 Rori Harmon (USBWA) Dec. 4 Rori Harmon (AP) Dec. 4 Madison Booker (Freshman) Dec. 4 Madison Booker (USBWA) Jan. 9 Madison Booker (Freshman) Feb. 6

CHERYL MILLER AWARD TOP 10

Madison Booker

LISA LESLIE AWARD TOP 10

Taylor Jones



#35 · MADISON BOOKER

Fr. • G/F • 6-1
Ridgeland, Miss • Germantown HS
Major: Mechanical Engineering

- 3X Gold Medalist with USA Basketball
- Named to Wooden Award Top 20 Watch List
- Named to Cheryl Miller Top 10 for best small forward
- Named to the Naismith Trophy Player of the Year Midseason Team
- 4X Big 12 Weekly Awards (3X Freshman, 1X Player)
- 3X National Player of the Week (2X Tamika Catchings Freshman, 1X Player)
- Played power forward with USA Basketball, small forward primairly when she started at Texas and is now running the point guard position.
- Averages in Big 12 play (running PG without Rori Harmon): 20.2 points per game, 5.5 rebounds per game, 5.2 assists per game, shooting 47.4 percent from the field and 92.1 percent from the free-throw line.
- In games against ranked opponents averaging: 21.6 points, 6.0 rebounds and 5.6 assists. 44.2 percent from the field and 85.4 percent from the free-throw line.
- Booker has scored in double figures in 19 straight games and has 20+ in 10 games. Quotes

"I've watched Madison Booker on film and on TV. Seeing her play live gave a new level of respect and understanding for her unique skill set. She will be a force to be reckoned with in college basketball for the next four years. She is one of the best players I've seen in a long time." -Nancy Lieberman (Naismith Basketball Hall of Famer)

"I was completely wowed the first time I watched Madison Booker play in person (against UConn) and have continued to be impressed ever since. She already has a pro body and a pro game and plays with a maturity beyond that of most freshman. She's a special player. " – ESPN analyst and Hall of Famer Rebecca Lobo

"The great ones want to be coached and she wants to be coached. She loves the game. She has humility. She is not walking around thinking she is all that and a bag of beans. Her basketball IQ is off the chart. She is an ultra-competitor and she has great court vision. I couldn't be more proud of her." Texas head coach Vic Schaefer

NCAA ACTIVE CAREER SCORING LEADERS

Texas	2,303
Indiana	2,465
Virginia Tech	2,677
Saint Louis	2,743
Syracuse	3,302
lowa	3,650
	Syracuse Saint Louis Virginia Tech

TRIPLE-DOUBLE HISTORY

Triple doubles in Texas program history

Rori Harmon: 1/4/2023: 17 points/11 assists/10 rebounds

Ellen Bayer: 1/2/1990: 12 points/10 rebounds/12 blocks.

Edwina Brown: 12/12/1998: 13 points/10 as-

sists/10 rebounds

Edwina Brown: 2/12/2000: 18 points, 10 assists,

Ashleigh Fontenette: 12/8/2010: 17 points, 10

assists, 10 rebounds.

FOULS DRAWN

Madison Booker	95
Aaliyah Moore	91
Taylor Jones	89
Amina Muhammad	72

CHARGES TAKEN

Aaliyah Moore	20
Rori Harmon	15
Shay Holle	16
Shaylee Gonzales	16
Ndjakalenga Mwenentanda	10
DeYona Gaston	5
Gisella Maul	3
Khadija Faye	3
Taylor Jones	1

GATORADE PLAYERS OF THE YEAR ON THE TEXAS ROSTER

Rori Harmon (Texas)

Aaliyah Moore (Oklahoma 2X)

Ndjakalenga Mwenentanda (South Dakota)

Shaylee Gonzales (Arizona) Madison Booker (Mississippi)

Gisella Maul (Texas)

FRESHMAN POINTS RECORD LIST

- 1. Annette Smith [1981-82] 753
- 2. Danielle Viglione [1993-94] 629
- 3. Linda Waggoner [1976-77] 624
- 4. Chassidy Fussell [2010-11] 517
- 5. Andrea Lloyd [1983-84] 516
- 6. Madison Booker [2023-24] 475
- 7. Clarissa Davis [1985-86] 459
- 8. Tiffany Jackson [2003-04] 455
- 9. Heather Schreiber [2001-02] 436
- 10. Joyner Holmes [2016-17] 411
- 11. Rori Harmon [2021-22] 409

FRESHMAN ASSISTS RECORD LIST

- 1. Rori Harmon [2021-22] 180
- 2. Terri Mackey [1980-81] 166
- 3. Carla Cortijo [2006-07] 147
- 4. Madison Booker [2023-24] 142
- 5. NeKeshia Henderson [1991-92] 140
- 6. Angie Jo Ogletree [1993-94] 134
- 7. Celina Rodrigo [2012-13] 111
- 8. Nina Norman [2002-03] 102
- 9. Kamie Ethridge [1982-83] 95
- 10. Andrea Lloyd [1983-84] 89

BOOKER BIG 12 RANKS IN CONFERENCE GAMES

Scoring	20.2 ppg	1st
Assists	5.5 apg	3rd
FT %	.921	1st
FG %	.474	8th

THE LONGHORNS WHEN		STREAKS	SEASON BY THE NUMBERS		
			Double figure scoring		Con.
Home	14-2	TEAM	Madison Booker	25	19
Away	9-2	Current streak L1	Taylor Jones	18	3
Neutral	3-0	Current home streak W4	Shaylee Gonzales	17	2
Playing in overtime	0-0	Current road streak L1	Aaliyah Moore	13	_
Leading at half	26-2	Current conference streak L1	Rori Harmon	9	6
Trailing at half	0-2		Amina Muhammad	9	U
Tied at half	0-0	SEASON	Shay Holle	9	
UT outrebounds opponent	24-2	Wins W13	Khadija Faye	6	
UT ges outrebounded	1-2	Home Wins W8	DeYona Gaston	6	
Ties in rebounds	1-0	Road Wins W5			
UT shoots 50 percent or better	15-1	Conference Wins W8	Ndjakalenga Mwenentanda	14	
UT shoots less than 50 percent	11-3		00		
Opponent shoots 50 percent or better	3-1		20+ scoring games	10	
Opponent shoots less than 50 percent	23-3		Madison Booker	10	
Opponent shoots less than 40 percent	17-1		Taylor Jones	4	
UT shoots 70 percent or better from FT line	18-3	OF A CONTROLLED FOR THE	Rori Harmon	2	
UT shoots less than 70 percent from FT line	8-1	SEASON DOUBLE-DOUBLES	Shaylee Gonzales	1	
UT makes more free-throws than opponent	19-3		Shay Holle	1	
UT makes less free-throws than opponent	4-1	Taylor Jones (19 points/12 reb vs. Southern)	DeYona Gaston	1	
UT is equal in free-throws made	3-0	Taylor Jones (27 points/16 rebounds vs. Oral			
	3-0 22-4	Roberts)	Double figure reboun	ding games	
UT hits 5 or less 3-pointers	22-4 3-0	Taylor Joens (21 points/10 rebounds vs. Long	Taylor Jones	5	
UT hits 6-9 3-pointers		Beach State)	Aaliyah Moore	2	
UT hits 10+ 3-pointers	1-0	Amina Muhammad (14 points/14 reb vs. Southern)	Amina Muhammad	2	
UT scorers 59 points or less	0-1	Rori Harmon (10 points, 13 assists vs. Oral	DeYona Gaston	1	
UT scorers 60-69 points	4-0		Madison Booker	1	
UT scores 70-79 points	7-2	Roberts).			
UT scorers 80-89 points	7-1	Rori Harmon (27 points, 13 assists vs. UConn)	5+ assists		
UT scorers 90+ points	4-0	Rori Harmon (19 points, 11 assists at Arizona)	Madison Booker	14	
UT scores 100+ points	5-0	Aaliyah Moore (18 points, 12 rebounds at TTU)	Rori Harmon	10	
Holding opponent to 59 points or less	16-0	DeYona Gaston (17 points, 11 rebounds at TTU)	Shaylee Gonzales	4	
Holding opponent to 50 points or less	8-0	Madison Booker (15 points, 12 rebounds at WVU)	Shay Holle	1	
Holding opponent to 60-69 points	7-1	Taylor Jones (18 points, 14 rebounds at OSU)	5y	•	
Opponent scorers 70 or more points	3-2	Aaliyah Moore (10 points, 15 rebounds vs KSU)			
UT wins offensive glass	20-3	Madison Booker (18 points, 10 assists vs. ISU)	Led Texas in		
UT loses offensive glass	5-1		Scoring		
Ties offensive glass	1-0	Jones: 4	Madison Booker	13	
UT has 12 or fewer turnovers	12-2	Harmon: 3	Taylor Jones	7	
UT has more than 12 turnovers	14-2	Booker: 2	Rori Harmon	4	
UT forces 15+ turnovers	22-3	Moore: 2	Shavlee Gonzales	4	
Leading with 5 minutes in regulation	26-1	Muhammad: 1	Aaliyah Moore	3	
Trailing with 5 minutes in regulation	0-3	Gaston: 1	Amina Muhammad	1	
Tied with 5 minutes in regulation	0-0		Khadija Faye	1	
3 players scoring in double figures	8-1		Shay Holle	1	
4 players scoring in double figures	10-2		Shay Hollo	•	
5 players scoring in double figures	5-0		Rebounding		
6 players scoring in double figures	1-0	SEASON TRIPLE-DOUBLES	Taylor Jones	10	
7 players scoring in double figures	1-0		Amina Muhammad	6	
Margin is 5 points or fewer	2-3				
Margin is 6-10 points	2-1		Aaliyah Moore	5	
Margin is 11-20 points	6-0		Madison Booker	5	
Margin is 21 or more points			Rori Harmon	2	
Playing against ranked opponents			Khadija Faye	2	
			Shay Holle	1	
Playing against Top-10 teams			Ndjakalenga Mwenentanda	1	
Day games			DeYona Gaston	1	
Night games	. 17-2		Shaylee Gonzales	1	
			Assists		
			Madison Booker	13	
			Rori Harmon	10	
			Shaylee Gonzales	5	
			Shay Holle	1	

TURNOVERS VS. OPPONENT UT Opponent Game Southern Liberty UTA La Tech ASU High Point USF ORU **UConn** LB State Arizona **UTRGV** JSU $\mathsf{B}\mathsf{U}$ TTU WVU TCU KSU KU OSU OU UC $\mathsf{B}\mathsf{U}$ KSU TCU UH ISU TTU **UCF** OU **Totals**

POINTS OFF TURNOVERS VS. OPPONENT

Game	UT	Opponent
Southern	30	3
Liberty	33	4
UTA	28	10
La Tech	41	6
ASU	24	8
High Point	38	6
USF	19	15
ORU	32	8
UConn	36	8
LB State	38	19
Arizona	25	11
UTRGV	35	11
JSU	24	7
BU	21	30
TTU	29	9
WVU	8	16
TCU	16	20
KSU	14	10
KU	30	10
OSU	18	14
OU	6	16
UC	12	11
BU	18	14
KSU	12	10
TCU	20	6
UH	14	11
ISU	14	4
TTU	20	18
UCF	28	13
OU	26	12
Totals	709	340

SECOND CHANCE POINTS VS. OPPONENT

Game Southern	UT 24	Opponent 0
Liberty	13	13
UTA	31	7
La Tech	24	0
ASU	18	1
High Point	23	4
USF	8	6
ORU	15	13
UConn	15	2
LB State	31	8
Arizona	11	9
UTRGV	19	3
JSU	10	11
BU	10	7
TTU	20	3
WVU	10	8
TCU	11	10
KSU	11	11
KU	18	9
OSU	16	4
OU	17	7
UC	15	6
BU	5	7
KSU	21	12
TCU	16	10
UH	19	12
ISU	6	6
TTU	11	4
UCF	11	11
OU	6	13
Totals	465	216

Texas on the season averages per game

- +12.3 in points off turnovers
- +15.9 in points in the paint
- +8.3 in second chance points

	POINTS IN TH	E PAINT VS. OPPONENT
Game	UT	Opponent
Southern	38	14
Liberty	40	22
UTA	80	36
La Tech	54	14
ASU	46	28
High Point	54	26
USF	36	12
ORU	70	34
UConn	26	28
LB State	54	26
Arizona	40	32
UTRGV	40	14
JSU	36	22
BU	36	44
TTU	40	14
WVU	32	24
TCU	32	24
KSU	32	36
KU	36	26
OSU	40	24
OU	50	46
UC	30	24
BU	38	18
KSU	26	30
TCU	22	12
UH	54	22
ISU	26	30
TTU	30	24
UCF	54	18
OU	32	24
Totals	1,224	748

	FAST BREAK I	POINTS VS. OPPONENT
Game	UT	Opponent
Southern	18	6
Liberty	16	0
UTA	11	11
La Tech	12	2
ASU	21	5
High Point	25	0
USF	6	7
ORU	15	5
UConn	11	9
LB State	4	12
Arizona	22	17
UTRGV	20	5
JSU	17	4
BU	15	15
TTU	0	2
WVU	4	7
TCU	0	4
KSU	6	5
KU	16	6
OSU	7	10
OU	2	2
UC	0	6
BU	6	13
KSU	0	9
TCU	8	0
UH	5	4
ISU	9	0
TTU	3	7
UCF	14	5
OU	10	3
Totals	303	181

	BENCH PO	INTS VS. OPPONENT
Game	UT	Opponent
Southern	40	14
Liberty	24	37
UTA	43	19
La Tech	30	16
ASU	40	21
High Point	48	22
USF	24	25
ORU	31	17
UConn	6	20
LB State	51	21
Arizona	25	19
UTRGV	56	9
JSU	30	18
BU	10	12
TTU	39	11
WVU	20	12
TCU	21	16
KSU	10	11
KU	34	15
OSU	0	2
OU	10	12
UC	12	19
BU	10	16
KSU	15	27
TCU	19	8
UH	30	20
ISU	11	6
TTU	15	13
UCF	19	30
OU	8	16
Totals	697	495

GONZALES HEATING UP

- Shaylee Gonzales scored a team-high 21 points in the win over Jackson State on her mom's 50th birthday with her parents in the stands on Dec. 27.
- Against Arizona in front of over 50 family and friends Gonzales made 4, 3-pointers and scored 12 points.

MUHAMMAD FRESHMAN TO SOPHOMORE JUMP

• Amina Muhammad has taken a big jump from her freshman to sophomore season. She was a Big 12 All-Freshman team selection last year and Coach Schaefer says she is the most improved on the team. Muhammad scored 142 points her freshman year and has 215 points in her sophomore year.

AALIYAH MORE MAKES HER RETURI

- After missing 26 games following tearing her ACL on Dec. 11, 2022, Aaliyah Moore played her first game in 348 days against High Point in the Paradise Jam Tournament. Moore wasted no time as she was brought onto the floor at the beginning of the second quarter and scored six straight points and had two steals for the Longhorns.
- On her 21st birthday on Jan. 16 against Kansas had 17 points on 7-7 shooting.

HOLLE CAREER NIGHT

- Senior Shay Holle recorded a career-high 22 points on 10-of-12 shooting in the game against Oklahoma on Jan. 24. Holle led Texas with 14 points at TCU.
- Holle has gone from averaging 23.4 minutes in non-conference play to 37.2 minutes per game in conference play. In 8 conference games she has played the full 40 minutes.
- Holle scored 14 points at UCF.

TAYLOR JONES COMING UP BIG FOR TEXAS

- Jones posted career-highs in points (27) and rebounds (16) vs. Oral Roberts. Jones went 11-11 in that game to tie a UT program record for most made field goals without a miss.
- Jones had a career-high 7 blocks vs. Cincinnati.
- · Jones had 15 points vs. UCF.
- In her last 3 games Jones is averaging 14.7 points and 5.3 rebounds per game.

PARADISE JAM CHAMPIONS

The Longhorns went 3-0 in the Virgin Islands to win the 2003 Paradise Jam Reef Tournament. Rori Harmon was the tournament MVP and Taylor Jones earned a spot on the All-Star team. In three games Texas had an average margin of victory of 45.3 points per game.

THE WIN OVER UCONN

Texas earned their first win in program history over UConn with a 80-68 victory on Dec. 3. Rori Harmon scored 27 points and added 13 assists to become the first player in the last 25 seasons to have at least 25 points and 10 assists against UConn. Madison Booker tallied 20 points for the Longhorns.

MCDONALD'S ALL-AMERICANS

Two of the Longhorns three signees for in the 2024 class, Justice Carlton and Jordan Lee were named McDonald's All-Americans. Texas now has 29 players that have been named McDonald's All-Americans. Carlton and Lee are the No. 7 and No. 8 ranked recruits in the 2024 class.

SERIES HISTORY VS. BYU (5-1)

01-31-85 H W 101-59 01-24-86 A W 111-78 12-17-94 H W 95-82 01-06-95 A W 74-60 11-20-01 H W 90-74 11-22-02 A L 63-79

MISSED GAMES DUE TO INJURY IN 2022-23 SEASON

Rori Harmon (First 5 games of the season)
Aaliyah Moore (26 missed games)
Taylor Jones (9 missed games)
Sonya Morris (10 missed games)
Ndjakalenga Mwenentanda (2 games)
Total=52 games

MISSED GAMES DUE TO INJURY IN 2023-24 SEASON

Rori Harmon (18 games, out for season ACL)
Aaliyah Moore (5 games, from last season ACL)
DeYona Gaston (13 games, ankle)
Madison Booker (1 game, hamstring)
Taylor Jones (4 games, hip)
Total=41 games

TEXAS BASKETBALL GAME NOTES | NOTEBOOK

THE 50TH SEASON

• Texas tips off its 50th season of intercollegiate basketball when it faces Southern on November 8, 2023. The Longhorns hold an all-time record of 1,183-434 [.731] in their previous 49 years of competition. UT played its first varsity basketball contest on Nov. 26, 1974 and recorded a 68-17 win at Huston-Tillotson.

THE 2022-23 SEASON

• In the 2022-23 season the Longhorns went 26-10 and captured the Big 12 regular season title, their first regular season crown since the 2003-04 season. Schaefer earned Big 12 Coach of the Year honors. Rori Harmon earned All-America honorable mentions honors and was selected the Big 12 Defensive Player of the Year and an All-Big 12 First Team was DeYona Gastona. Shaylee Gonzales earned Big 12 Newcomer of the Year and a spot on the All-Big 12 Second Team. Amina Muhammad earned selection to the Big 12 All Freshman Team.

LOTS OF RETURNERS

 The Longhorns return 88 percent of their scoring and 94 percent of their rebounding from the 2022-23 season.

IN THE POLLS

- The University of Texas Women's Basketball team was tabbed No. 13 in the AP preseason poll and No. 14 in the preseason USA Today/WBCA coaches' poll.
- Texas is just one of five programs in the history of the Associated Press women's basketball poll to make 500 or more all-time appearances. The Longhorns accomplished the milestone on March 14, 2016. Texas joined Tennessee and Georgia as one of only three programs to accomplish the feat. Stanford and UConn since have also reached 500 appearances. The AP poll for women's basketball began in 1976.

Total Times Ranked	594	
Last Time Ranked	10-18-22	
First Time Ranked in Top 10	01-11-78	
Last Time Ranked in Top 10	10-18-22	
First Time Ranked in Top 5	01-09-79	
Last Time Ranked in Top 5	10-18-22	
First Time Ranked No. 1	01-29-80	
Last Time Ranked No. 1	02-16-04	
Highest Preseason Ranking	1	
Highest Final Ranking	1	

RUGGED SLATE

• UT will host No. 2 UConn in Austin on Dec. 3.

AND THE BIG 12 PRESEASON SURVEY SAYS...

- The University of Texas women's basketball team was picked to win the Big 12 for the first time since the 2014-15 season.
- Rori Harmon was a unanimous selection to the All-Big 12 preseason team and DeYona Gaston also earned a spot on the team.

5 LONGHORNS EARN PRESEASON BIG 12 HONORS

 Rori Harmon was a unanimous selection to the All-Big 12 preseason team and DeYona Gaston earned a spot on the team. Madison Booker earned the Big 12 Preseason Freshman of the Year award. Shaylee Gonzales and Aaliyah Moore were preseason honorable mention All-Big 12.

TEXAS FRESHMEN CLASS

 The Texas 2023 class has been ranked No. 10 in the country and features Madison Booker, Gisella Maul and Abbie Boutilier.

Madison Booker - Ridgeland, Miss. - G/F

- No. 12 ranked in her class
- 3X gold medalist with USA basketball
- McDonalds All-American and Naismith High School All-American
- Led Germantown HS to 6A State Championship.
- Averaged 16.6 points and 7.6 rebounds per game in the 2021-22 season.
- Booker was a 3X All-State honoree at Germantown High School.

Gisella Maul - Cedar Park, Texas - G

- No. 38 ranked recruit by ESPN.
- Maul has led her team to back-to-back Texas 5A state championships and has only lost five games in three seasons. In the 2021-22 season, Maul led Cedar Park to a 37-0 record and averaged 25.6 points per game as well as 8.2 rebounds, 3.1 assists and 2.9 steals per contest.
- Maul's teams over the least three years have an 18-1 playoff record and 97-5 overall varsity record.
- Maul was named the class 5A State Championship Game MVP in leading the team to its first ever state title in 2021.
- Maul earned the 2021-22 Texas Gatorade Player of the Year award and was also named the Texas Association of Basketball Coaches Player of the Year.

Abbie Boutilier - Flower Mound, Texas - C

- •6-9 Center and wears size 18 shoe
- Averaged 7.5 points, 4.5 rebounds and 1.6 blocks per game in the 2021-22 season, whie shooting 54 percent from the field.
- Her most notable game came against Denton Guyer, when she poured in 24 points to go along with six rebounds and two blocked shots.
- Boutilier earned All-District honorable mention in the 2021-22 season and was named to the All-Tournament Team of the Craig Bowers Tournament.
- Boutilier has helped her team to 59 wins in the past three seasons and the Northside ISD Tournament championship.

Texas recruiting class rankings under head coach Vic Schaefer

2024: Current rank No. 1

2023: No. 10

2022: No. 15

2021: No. 4

EXHIBITION GAME NOTES

- 6 players scored in double-figures in the Texas 124-52 win over Midwestern State.
- Taylor Jones led the way with 22 points on 10-10 shooting.
- Khadija Faye posted a double-double with 19 points and 11 rebounds.
- Sophomore Ndjakalenga Mwenentanda posted 19 points and six rebounds.
- Texas shot 73.6 percent from the field.

NO. 1 RECRUITING CLASS FOR 2024

 Head coach Vic Schaefer has signed what is currently the No. 1 recruiting class for 2024. The class features Justice Carlton (Katy, Texas, ESPN No. 7 recruit), Jordan Lee (Stockton, Calif., ESPN No. 8 recruit) and Bryanna Preston (Jonesboro, Ga., ESPN No. 43 ranked recruit.

Justice Carlton - Katy, Texas - 6-1 F

- Averaged 25 points/10 rebounds in the 2022-23 season.
- First Team All-State Honors.
- Holds high school school records points in a game (46), rebounds in a game (23) and blocks in a game (10)

Jordan Lee - Stockton, Calif. - 6-0 G

- Averaged 20.1 points, 2.7 assists, 7.4 rebounds per game in 2022-23 season.
- First Team All-State Honors.
- Also exceled in track and field and won state championships in 800m and 1600m

Bryanna Preston - Jonesboro, Ga. - 5-9 G

- Averaged 18.7 points, 6.7 assists, 3.6 rebounds and 2.2 steals per game in 2022-23 season.
- First Team All-State Honors.
- Led HS team to state championship in 2021-22 season.

TEXAS BASKETBALL GAME NOTES | NOTEBOOK

STARTING LINEUPS

Liberty Muhammad Booker Faye Gonzales Harmon UTA Muhammad Booker Jones Gonzales Harmon ASU Muhammad Booker Jones Gonzales Harmon High Point Muhammad Booker Jones Gonzales Harmon USF Muhammad Booker Jones Gonzales Harmon ORU Muhammad Booker Jones Gonzales Harmon UCOnn Muhammad Booker Jones Gonzales Harmon UCOnn Muhammad Booker Jones Gonzales Harmon UCOnn Muhammad Booker Jones Gonzales Harmon UTRS State Muhammad Booker Jones Gonzales Harmon UTRGV Muhammad Booker Jones Gonzales Harmon UTRGV Muhammad Booker Faye Gonzales Harmon UTRGV Muhammad Booker Faye Holle Gonzales BU Muhammad Booker Faye Holle Gonzales TTU Muhammad Booker Faye Holle Gonzales WVU Muhammad Booker Faye Holle Gonzales KSU Gaston Booker Moore Holle Gonzales KSU Gaston Booker Jones Holle Gonzales UC Muhammad Moore Jones Holle Gonzales UC Muhammad Moore Jones Holle Gonzales KSU Moore Booker Jones Holle Gonzales UC Muhammad Moore Jones Holle Gonzales KSU Moore Booker Jones Holle Gonzales UC Muhammad Moore Jones Holle Gonzales KSU Moore Booker Jones Holle Gonzales ISU Muhammad Booker Jones Holle Gonzales ISU Mu	Southern	Muhammad	Booker	Faye	Gonzales	Harmon
La Tech Muhammad Booker Jones Gonzales Harmon ASU Muhammad Booker Jones Gonzales Harmon High Point Muhammad Booker Jones Gonzales Harmon USF Muhammad Booker Jones Gonzales Harmon ORU Muhammad Booker Jones Gonzales Harmon UConn Muhammad Booker Jones Gonzales Harmon UConn Muhammad Booker Jones Gonzales Harmon LB State Muhammad Booker Jones Gonzales Harmon Arizona Muhammad Booker Jones Gonzales Harmon UTRGV Muhammad Booker Faye Gonzales Harmon JSU Muhammad Booker Gaston Holle Gonzales TTU Muhammad Booker Faye Holle Gonzales TTU Muhammad Booker Faye Holle Gonzales WVU Muhammad Booker Faye Holle Gonzales KSU Gaston Booker Faye Holle Gonzales KSU Gaston Booker Jones Holle Gonzales UC Muhammad Moore Jones Holle Gonzales UC Muhammad Moore Jones Holle Gonzales UC Muhammad Moore Jones Holle Gonzales KSU Moore Booker Jones Holle Gonzales UC Muhammad Moore Jones Holle Gonzales UC Moore Booker Jones Holle Gonzales UH Moore Booker	Liberty	Muhammad	Booker	Faye	Gonzales	Harmon
ASU Muhammad Booker Jones Gonzales Harmon High Point Muhammad Booker Jones Gonzales Harmon USF Muhammad Booker Jones Gonzales Harmon ORU Muhammad Booker Jones Gonzales Harmon UConn Muhammad Booker Jones Gonzales Harmon UConn Muhammad Booker Jones Gonzales Harmon LB State Muhammad Booker Jones Gonzales Harmon Arizona Muhammad Booker Jones Gonzales Harmon UTRGV Muhammad Booker Faye Gonzales Harmon JSU Muhammad Booker Gaston Holle Gonzales TTU Muhammad Booker Faye Holle Gonzales TTU Muhammad Booker Faye Holle Gonzales WVU Muhammad Booker Faye Holle Gonzales KSU Gaston Booker Faye Holle Gonzales KSU Gaston Booker Jones Holle Gonzales WV Moore Booker Jones Holle Gonzales WV Moore Booker Jones Holle Gonzales UC Muhammad Moore Jones Holle Gonzales UC Muhammad Moore Jones Holle Gonzales WV Moore Booker Jones Holle Gonzales WV Moore Booker Jones Holle Gonzales UC Muhammad Moore Jones Holle Gonzales UC Muhammad Moore Jones Holle Gonzales UC Moore Booker Jones Holle Gonzales WSU Moore Booker Jones Holle Gonzales WSU Moore Booker Jones Holle Gonzales UC Moore Booker Jones Holle Gonzales UC Moore Booker Jones Holle Gonzales UH Moore Booker Jones Holle G	UTA	Muhammad	Booker	Jones	Gonzales	Harmon
High Point Muhammad USF Muhammad Booker Jones Gonzales Harmon ORU Muhammad Booker Jones Gonzales Harmon UConn Muhammad Booker Jones Gonzales Harmon UTRSY Muhammad Booker Faye Gonzales Harmon UTRGV Muhammad Booker Faye Gonzales Harmon UTRGV Muhammad Booker Faye Holle Gonzales UTRU Muhammad Booker Faye Holle Gonzales UTU Moore Booker Jones Holle Gonzales UTU Moore	La Tech	Muhammad	Booker	Jones	Gonzales	Harmon
USFMuhammadBookerJonesGonzalesHarmonORUMuhammadBookerJonesGonzalesHarmonUConnMuhammadBookerJonesGonzalesHarmonLB StateMuhammadBookerJonesGonzalesHarmonArizonaMuhammadBookerJonesGonzalesHarmonUTRGVMuhammadBookerFayeGonzalesHarmonJSUMuhammadBookerGastonHolleGonzalesBUMuhammadBookerFayeHolleGonzalesTTUMuhammadBookerFayeHolleGonzalesWVUMuhammadBookerFayeHolleGonzalesKSUGastonBookerFayeHolleGonzalesKUMooreBookerJonesHolleGonzalesOUMooreBookerJonesHolleGonzalesUCMuhammadMooreJonesHolleGonzalesBUMooreBookerJonesHolleGonzalesTCUMooreBookerJonesHolleGonzalesTCUMooreBookerJonesHolleGonzalesISUMooreBookerJonesHolleGonzalesTTUMuhammadBookerJonesHolleGonzales	ASU	Muhammad	Booker	Jones	Gonzales	Harmon
USFMuhammadBookerJonesGonzalesHarmonORUMuhammadBookerJonesGonzalesHarmonUConnMuhammadBookerJonesGonzalesHarmonLB StateMuhammadBookerJonesGonzalesHarmonArizonaMuhammadBookerJonesGonzalesHarmonUTRGVMuhammadBookerFayeGonzalesHarmonJSUMuhammadBookerGastonHolleGonzalesBUMuhammadBookerFayeHolleGonzalesTTUMuhammadBookerFayeHolleGonzalesWVUMuhammadBookerFayeHolleGonzalesKSUGastonBookerFayeHolleGonzalesKUMooreBookerJonesHolleGonzalesOUMooreBookerJonesHolleGonzalesUCMuhammadMooreJonesHolleGonzalesBUMooreBookerJonesHolleGonzalesTCUMooreBookerJonesHolleGonzalesTCUMooreBookerJonesHolleGonzalesISUMooreBookerJonesHolleGonzalesTTUMuhammadBookerJonesHolleGonzales	High Poin	t Muhammad	Booker	Jones	Gonzales	Harmon
UConnMuhammadBookerJonesGonzalesHarmonLB StateMuhammadBookerJonesGonzalesHarmonArizonaMuhammadBookerJonesGonzalesHarmonUTRGVMuhammadBookerFayeGonzalesHarmonJSUMuhammadBookerGastonHolleGonzalesBUMuhammadBookerFayeHolleGonzalesTTUMuhammadBookerFayeHolleGonzalesWVUMuhammadBookerFayeHolleGonzalesKSUGastonBookerFayeHolleGonzalesKSUGastonBookerJonesHolleGonzalesKUMooreBookerJonesHolleGonzalesOUMooreBookerJonesHolleGonzalesUCMuhammadMooreJonesHolleGonzalesBUMooreBookerJonesHolleGonzalesTCUMooreBookerJonesHolleGonzalesTCUMooreBookerJonesHolleGonzalesISUMooreBookerJonesHolleGonzalesTTUMuhammadBookerJonesHolleGonzales	USF	Muhammad	Booker	Jones	Gonzales	Harmon
LB State Muhammad Booker Jones Gonzales Harmon Arizona Muhammad Booker Jones Gonzales Harmon UTRGV Muhammad Booker Faye Gonzales Harmon JSU Muhammad Booker Gaston Holle Gonzales BU Muhammad Booker Faye Holle Gonzales TTU Muhammad Booker Faye Holle Gonzales WVU Muhammad Booker Faye Holle Gonzales TCU Muhammad Booker Faye Holle Gonzales KSU Gaston Booker Faye Holle Gonzales KSU Gaston Booker Moore Holle Gonzales KU Moore Booker Jones Holle Gonzales OU Moore Booker Jones Holle Gonzales UC Muhammad Moore Jones Holle Gonzales UC Muhammad Moore Jones Holle Gonzales KSU Moore Booker Jones Holle Gonzales UC Muhammad Moore Jones Holle Gonzales UC Moore Booker Jones Holle Gonzales UC Moore Booker Jones Holle Gonzales KSU Moore Booker Jones Holle Gonzales ISU Moore Booker Jones Holle Gonzales	ORU	Muhammad	Booker	Jones	Gonzales	Harmon
Arizona Muhammad Booker Jones Gonzales Harmon UTRGV Muhammad Booker Faye Gonzales Harmon JSU Muhammad Booker Gaston Holle Gonzales BU Muhammad Booker Faye Holle Gonzales TTU Muhammad Booker Faye Holle Gonzales WVU Muhammad Booker Faye Holle Gonzales TCU Muhammad Booker Faye Holle Gonzales KSU Gaston Booker Moore Holle Gonzales KU Moore Booker Jones Holle Gonzales OSU Moore Booker Jones Holle Gonzales UC Muhammad Moore Jones Holle Gonzales UC Muhammad Moore Jones Holle Gonzales KSU Moore Booker Jones Holle Gonzales UC Muhammad Moore Jones Holle Gonzales UC Moore Booker Jones Holle Gonzales UC Moore Booker Jones Holle Gonzales KSU Moore Booker Jones Holle Gonzales ISU Moore Booker Jones Holle Gonzales	UConn	Muhammad	Booker	Jones	Gonzales	Harmon
UTRGV Muhammad Booker Faye Gonzales Harmon JSU Muhammad Booker Gaston Holle Gonzales BU Muhammad Booker Faye Holle Gonzales TTU Muhammad Booker Faye Holle Gonzales WVU Muhammad Booker Faye Holle Gonzales TCU Muhammad Booker Faye Holle Gonzales KSU Gaston Booker Moore Holle Gonzales KSU Moore Booker Jones Holle Gonzales OU Moore Booker Jones Holle Gonzales UC Muhammad Moore Jones Holle Gonzales BU Moore Booker Jones Holle Gonzales KSU Moore Booker Jones Holle Gonzales UC Muhammad Moore Jones Holle Gonzales TCU Moore Booker Jones Holle Gonzales KSU Moore Booker Jones Holle Gonzales KSU Moore Booker Jones Holle Gonzales KSU Moore Booker Jones Holle Gonzales TCU Moore Booker Jones Holle Gonzales TCU Moore Booker Jones Holle Gonzales UH Moore Booker Jones Holle Gonzales UH Moore Booker Jones Holle Gonzales UH Moore Booker Jones Holle Gonzales TU Muhammad Booker Jones Holle Gonzales	LB State	Muhammad	Booker	Jones	Gonzales	Harmon
JSU Muhammad Booker Gaston Holle Gonzales BU Muhammad Booker Faye Holle Gonzales TTU Muhammad Booker Faye Holle Gonzales WVU Muhammad Booker Faye Holle Gonzales TCU Muhammad Booker Faye Holle Gonzales KSU Gaston Booker Moore Holle Gonzales KU Moore Booker Jones Holle Gonzales OSU Moore Booker Jones Holle Gonzales UC Muhammad Moore Jones Holle Gonzales BU Moore Booker Jones Holle Gonzales KSU Moore Booker Jones Holle Gonzales UC Muhammad Moore Jones Holle Gonzales TCU Moore Booker Jones Holle Gonzales KSU Moore Booker Jones Holle Gonzales KSU Moore Booker Jones Holle Gonzales TCU Moore Booker Jones Holle Gonzales TCU Moore Booker Jones Holle Gonzales TCU Moore Booker Jones Holle Gonzales UH Moore Booker Jones Holle Gonzales UH Moore Booker Jones Holle Gonzales TCU Moore Booker Jones Holle Gonzales TCU Moore Booker Jones Holle Gonzales	Arizona	Muhammad	Booker	Jones	Gonzales	Harmon
BU Muhammad Booker Faye Holle Gonzales TTU Muhammad Booker Faye Holle Gonzales WVU Muhammad Booker Faye Holle Gonzales TCU Muhammad Booker Faye Holle Gonzales KSU Gaston Booker Moore Holle Gonzales KU Moore Booker Jones Holle Gonzales OSU Moore Booker Jones Holle Gonzales UC Muhammad Moore Jones Holle Gonzales BU Moore Booker Jones Holle Gonzales KSU Moore Booker Jones Holle Gonzales TCU Moore Booker Jones Holle Gonzales KSU Moore Booker Jones Holle Gonzales KSU Moore Booker Jones Holle Gonzales TCU Moore Booker Jones Holle Gonzales TCU Moore Booker Jones Holle Gonzales UH Moore Booker Jones Holle Gonzales	UTRGV	Muhammad	Booker	Faye	Gonzales	Harmon
TTU Muhammad Booker Faye Holle Gonzales WVU Muhammad Booker Faye Holle Gonzales TCU Muhammad Booker Faye Holle Gonzales KSU Gaston Booker Moore Holle Gonzales KU Moore Booker Jones Holle Gonzales OSU Moore Booker Jones Holle Gonzales UC Muhammad Moore Jones Holle Gonzales BU Moore Booker Jones Holle Gonzales TCU Moore Booker Jones Holle Gonzales KSU Moore Booker Jones Holle Gonzales KSU Moore Booker Jones Holle Gonzales TCU Moore Booker Jones Holle Gonzales UH Moore Booker Jones Holle Gonzales ISU Moore Booker Jones Holle Gonzales ISU Moore Booker Jones Holle Gonzales UH Moore Booker Jones Holle Gonzales UH Moore Booker Jones Holle Gonzales UH Moore Booker Jones Holle Gonzales ISU Moore Booker Jones Holle Gonzales	JSU	Muhammad	Booker	Gaston	Holle	Gonzales
WVU Muhammad Booker Faye Holle Gonzales TCU Muhammad Booker Faye Holle Gonzales KSU Gaston Booker Moore Holle Gonzales KU Moore Booker Jones Holle Gonzales OSU Moore Booker Jones Holle Gonzales UC Muhammad Moore Jones Holle Gonzales BU Moore Booker Jones Holle Gonzales KSU Moore Booker Jones Holle Gonzales TCU Moore Booker Jones Holle Gonzales TCU Moore Booker Jones Holle Gonzales TCU Moore Booker Jones Holle Gonzales UH Moore Booker Jones Holle Gonzales	BU	Muhammad	Booker	Faye	Holle	Gonzales
TCU Muhammad Booker Faye Holle Gonzales KSU Gaston Booker Moore Holle Gonzales KU Moore Booker Jones Holle Gonzales OSU Moore Booker Jones Holle Gonzales OU Moore Booker Jones Holle Gonzales UC Muhammad Moore Jones Holle Gonzales BU Moore Booker Jones Holle Gonzales KSU Moore Booker Jones Holle Gonzales TCU Moore Booker Jones Holle Gonzales UH Moore Booker Jones Holle Gonzales UH Moore Booker Jones Holle Gonzales ISU Moore Booker Jones Holle Gonzales ISU Moore Booker Jones Holle Gonzales ISU Moore Booker Jones Holle Gonzales TTU Muhammad Booker Jones Holle Gonzales	TTU	Muhammad	Booker	Faye	Holle	Gonzales
KSU Gaston Booker Moore Holle Gonzales KU Moore Booker Jones Holle Gonzales OSU Moore Booker Jones Holle Gonzales OU Moore Booker Jones Holle Gonzales UC Muhammad Moore Jones Holle Gonzales BU Moore Booker Jones Holle Gonzales KSU Moore Booker Jones Holle Gonzales TCU Moore Booker Jones Holle Gonzales UH Moore Booker Jones Holle Gonzales UH Moore Booker Jones Holle Gonzales ISU Moore Booker Jones Holle Gonzales TTU Muhammad Booker Jones Holle Gonzales	WVU	Muhammad	Booker	Faye	Holle	Gonzales
KU Moore Booker Jones Holle Gonzales OSU Moore Booker Jones Holle Gonzales OU Moore Booker Jones Holle Gonzales UC Muhammad Moore Jones Holle Gonzales BU Moore Booker Jones Holle Gonzales KSU Moore Booker Jones Holle Gonzales TCU Moore Booker Jones Holle Gonzales UH Moore Booker Jones Holle Gonzales UH Moore Booker Jones Holle Gonzales ISU Moore Booker Jones Holle Gonzales TTU Muhammad Booker Jones Holle Gonzales	TCU	Muhammad	Booker	Faye	Holle	Gonzales
OSU Moore Booker Jones Holle Gonzales OU Moore Booker Jones Holle Gonzales UC Muhammad Moore Jones Holle Gonzales BU Moore Booker Jones Holle Gonzales KSU Moore Booker Jones Holle Gonzales TCU Moore Booker Jones Holle Gonzales UH Moore Booker Jones Holle Gonzales ISU Moore Booker Jones Holle Gonzales ISU Moore Booker Jones Holle Gonzales TTU Muhammad Booker Jones Holle Gonzales	KSU	Gaston	Booker	Moore	Holle	Gonzales
OU Moore Booker Jones Holle Gonzales UC Muhammad Moore Jones Holle Gonzales BU Moore Booker Jones Holle Gonzales KSU Moore Booker Jones Holle Gonzales TCU Moore Booker Jones Holle Gonzales UH Moore Booker Jones Holle Gonzales ISU Moore Booker Jones Holle Gonzales TTU Muhammad Booker Jones Holle Gonzales		Moore	Booker	Jones	Holle	Gonzales
UCMuhammadMooreJonesHolleGonzalesBUMooreBookerJonesHolleGonzalesKSUMooreBookerJonesHolleGonzalesTCUMooreBookerJonesHolleGonzalesUHMooreBookerJonesHolleGonzalesISUMooreBookerJonesHolleGonzalesTTUMuhammadBookerJonesHolleGonzales	OSU	Moore	Booker	Jones	Holle	Gonzales
BU Moore Booker Jones Holle Gonzales KSU Moore Booker Jones Holle Gonzales TCU Moore Booker Jones Holle Gonzales UH Moore Booker Jones Holle Gonzales ISU Moore Booker Jones Holle Gonzales TTU Muhammad Booker Jones Holle Gonzales	OU	Moore	Booker	Jones	Holle	Gonzales
KSU Moore Booker Jones Holle Gonzales TCU Moore Booker Jones Holle Gonzales UH Moore Booker Jones Holle Gonzales ISU Moore Booker Jones Holle Gonzales TTU Muhammad Booker Jones Holle Gonzales	UC	Muhammad	Moore	Jones	Holle	Gonzales
TCUMooreBookerJonesHolleGonzalesUHMooreBookerJonesHolleGonzalesISUMooreBookerJonesHolleGonzalesTTUMuhammadBookerJonesHolleGonzales	BU	Moore	Booker	Jones	Holle	Gonzales
UHMooreBookerJonesHolleGonzalesISUMooreBookerJonesHolleGonzalesTTUMuhammadBookerJonesHolleGonzales	KSU	Moore	Booker	Jones	Holle	Gonzales
ISUMooreBookerJonesHolleGonzalesTTUMuhammadBookerJonesHolleGonzales	TCU	Moore	Booker	Jones	Holle	Gonzales
TTU Muhammad Booker Jones Holle Gonzales	UH	Moore	Booker	Jones	Holle	Gonzales
	ISU	Moore	Booker	Jones	Holle	Gonzales
UCF Muhammad Booker Jones Holle Gonzales	TTU	Muhammad		Jones	Holle	Gonzales
	UCF	Muhammad	Booker	Jones	Holle	Gonzales
OU Muhammad Booker Jones Holle Gonzales	OU	Muhammad	Booker	Jones	Holle	Gonzales

ASSOCIATED PRESS POLL

HOOL	JUIAI EN LUEGO LATT
We	ek 17
RK	TEAM
1	South Carolina
2 3 4 5 6 7	Ohio State
3	Texas
4	Stanford
5	Virginia Tech
6	lowa
	USC
8	UCLA
9	LSU
10	UConn
11	Oregon State
12	NC State
13	Colorado
14	Indiana
15	Kansas State
16	Gonzaga
17	Notre Dame
18	Utah
19	Syracuse
20	Oklahoma
21	Baylor
22	Louisville
23	Creighton
24	UNLV
24	West Virginia

TEXAS BASKETBALL GAME NOTES | MOODY CENTER



MOODY CENTER FAST FACTS

Moody Center is a \$375M, 15,000+ seat premier venue featuring over 150 nights a year of unique entertainment. Moody Center features the best and biggest names in the music industry while hosting The University of Texas Women's and Men's basketball games, family shows and other sporting and local events.

GROUNDBREAKING: December 3, 2019

FIRST PUBLIC EVENT: April 20, 2022 - John Mayer

FIRST WOMEN'S BASKETBALL GAME: Nov 11, 2022 - Texas vs. Louisiana

DEVELOPERS: Oak View Group: Tim Leiweke & Irving Azoff (Azoff Music), Live Nation Entertainment/C3 Pres-

ents: Charles Attal, The University of Texas at Austin, Matthew McConaughey

OWNER: The University of Texas

FUNCTIONS: Multi-purpose live entertainment venue built for live music, events, and The University of Texas

Women's and Men's basketball PROJECT COST: \$375 Million

EVENTS: 150+ annually

SQUARE FOOTAGE: 530,000 sq feet arena

Seating Capacities

CONCERTS: 15,000+ seats for concerts that can easily be scaled down to smaller capacities to feel intimate for any

size event

BASKETBALL: 10,000+

PREMIUM SEATING: 44 Suites, 3 premium clubs, 1 super VIP club, 57 loge boxes

NOTABLE PERFORMANCES: Harry Styles, Willie Nelson, George Strait, John Mayer, Carrie Underwood, Post

Malone, Kevin Hart.

TEXAS BASKETBALL GAME NOTES | ROSTERS & STAFF

1041	1 70/01	ы	,,,,,,,,,,,,,,,,,,,,,,,,,,,,,,,,,,,,,,,	- //
ш		ш	111	ш

#	NAME	POS.	HT.	CLASS	HOMETOWN	HIGH SCHOOL/PREVIOUS SCHOOL
2	Shaylee Gonzales	G	5-10	Sr.	Gilbert, Ariz.	Mesquite/BYU
3	Rori Harmon	G	5-6	So.	Houston, Texas	Cypress Creek
5	DeYona Gaston	F	6-2	Jr.	Pearland, Texas	Pearland
8	Tionna Herron	С	6-4	Fr.	DeSoto, Texas	DeSoto/Kentucky
10	Shay Holle	G	6-0	Jr.	Austin, Texas	Westlake
13	Jordana Codio	G	6-1	Fr.	Winter Garden, Fla.	Montverde Academy
14	Amina Muhammad	F	6-4	Fr	Desoto, Texas	Desoto
20	Khadija Faye	F	6-4	Jr.	Dakar, Senegal	Father Lopez Catholic/Texas Tech
21	Gisella Maul	G	5-11	Fr.	Cedar Park, Texas	Cedar Park
23	Aaliyah Moore	F	6-1	So.	Moore, Okla.	Moore
25	Sarah Graves	G	5-9	So.	Keller, Texas	Keller
32	Ndjakalenga Mwenentanda	F	6-2	Fr.	Sioux Falls, S.D.	Washington
35	Madison Booker	F	6-1	Fr.	Ridgeland, Miss.	Germantown
44	Taylor Jones	F	6-4	Jr.	Forney, Texas	Dallas Christian School/Oregon State
50	Abbie Boutilier	С	6-9	Fr.	Flower Mound, Texas	Flower Mound

ALPHABETICAL

PI III	IIADEIIOAE					
#	NAME	POS.	HT.	CLASS	HOMETOWN	HIGH SCHOOL/PREVIOUS SCHOOL
35	Madison Booker	F	6-1	Fr.	Ridgeland, Miss.	Germantown
50	Abbie Boutilier	С	5-9	Fr.	Flower Mound, Texas	Flower Mound
13	Jordana Codio	G	6-1	Fr.	Winter Garden, Fla.	Montverde Academy
20	Khadija Faye	F	6-4	Jr.	Dakar, Senegal	Father Lopez Catholic/Texas Tech
5	DeYona Gaston	F	6-2	Jr.	Pearland, Texas	Pearland
2	Shaylee Gonzales	G	5-10	Sr.	Gilbert, Ariz.	Mesquite/BYU
25	Sarah Graves	G	5-9	So.	Keller, Texas	Keller
3	Rori Harmon	G	5-6	So.	Houston, Texas	Cypress Creek
8	Tionna Herron	С	6-4	Fr.	DeSoto, Texas	DeSoto/Kentucky
10	Shay Holle	G	6-0	Jr.	Austin, Texas	Westlake
44	Taylor Jones	F	6-4	Jr.	Forney, Texas	Dallas Christian School/Oregon State
21	Gisella Maul	G	5-11	Fr.	Cedar Park, Texas	Cedar Park
23	Aaliyah Moore	F	6-1	So.	Moore, Okla.	Moore
14	Amina Muhammad	F	6-4	Fr	Desoto, Texas	Desoto
32	Ndjakalenga Mwenentanda	F	6-2	Fr.	Sioux Falls, S.D.	Washington

COACHING STAFF

Head Coach: Vic Schaefer, 4th Season [Texas A&M, '84]

Record at Texas: 102-31 [fourth season]

Record at Mississipi State: 221-62 [eight seasons]

Career Record: 403-203 [19th season]

Associate Head Coach: Elena Lovato, 2nd Season, [Missouri Southern State '05]

Assistant Coach: Lindsay Wisdom-Hylton, 2nd Season [Purdue, 09]
Assistant Coach: Blair Schaefer, 2nd, 4th overall [Mississippi State, '18]

SUPPORT STAFF

Director of Basketball Operations: Christy Smith Director of Player Development: Sydney Carter Sports Performance Coach: Zack Zillner Assistant Athletic Trainer: Cheyanne Goyen

Video/Director of Recruiting Digital Services: Kristen Grant

Administrative Associate: Dennis Colwell Communications Director: Jeremy Rosenthal

PRONUNCIATION GUIDE

DeYona Gaston	DEE-yon-UH
Shay Holle	
Aaliyah Moore	Uh-LEE-Uh

Ndjakalenga Mwenentanda.......JACK-EL-ENGA, MWEN-EN-TANDA

2023-24 TEXAS WOMEN'S BASKETBALL



SHAYLEE GONZALES 5-10 • GR • G GILBERT, ARIZ.



RORI 3 HARMON 5-6 • JR • G HOUSTON, TEXAS



DEYONA **GASTON** 6-2 • SR • F PEARLAND, TEXAS



TIONNA HERRON 6-4 • FR • C DESOTO, TEXAS



SHAY 10 HOLLE 5-10 • SR • G AUSTIN, TEXAS



JORDANA CODIO 6-1 • SO • G WINTER GARDEN, FLA.



AMINA MUHAMMAD 6-4 • SO • F DESOTO, TEXAS



20 KHADIJA **FAYE** 6-4 • SR • F DAKAR, SENEGAL



GISELLA MAUL 5-11 • FR • G CEDAR PARK, TEXAS



AALIYAH MOORE 6-1 • JR • F MOORE, OKLA.



SARAH GRAVES 5-9 • SO • G KELLER, TEXAS



NDJAKALENGA 35 MADISON MWENENTANDA 6-2 • SO • G SIOUX FALLS, S.D.



BOOKER 6-1 • FR • F RIDGELAND, MISS.



TAYLOR IONES 6-4 • SR • F FORNEY, TEXAS



ABBIE BOUTILIER 6-9 • FR • C FLOWER MOUND, TEXAS



VIC **SCHAEFER** HEAD COACH



ELENA LOVATO ASSOCIATE HEAD COACH



LINDSAY WISDOM-HYLTON ASSISTANT COACH



BLAIR SCHAEFER ASSISTANT COACH



SYDNEY CARTER DIRECTOR OF PLAYER DEVELOPMENT



CHRISTY SMITH DIRECTOR OF **OPERATIONS**

TEXAS BASKETBALL GAME NOTES | 2023-24 SEASON STATISTICS

ALL GAMES

Game Records				
Record	Overall	Home	Away	Neutral
ALL GAMES	26-4	14-2	9-2	3-0
CONFERENCE	13-4	6-2	7-2	0-0
NON-CONFERENCE	13-0	8-0	2-0	3-0

	Score by Periods						
I	Team	1st	2nd	3rd	4th	ОТ	тот
ı	Texas	622	602	665	584	0	2473
١	Opponents	367	387	486	509	0	1749

Team Box Score

NI -	Diaman				Tota	I	3-Poi	nt	F-Throw			Reb	ounds									
NO.	Player	GP-GS	MIN	AVG	FG-FGA	FG%	3FG-3FGA	3FG%	FT-FTA	FT%	OFF	DEF	TOT	AVG	PF	DQ	Α	то	BLK	STL	PTS	AVG
35	BOOKER, Madison	29-29	867:39	29.9	171-379	.451	16-56	.286	117-133	.880	24	120	144	5.0	70	0	142	86	10	45	475	16.4
3	HARMON, Rori	12-12	332:17	27.7	69-132	.523	7-22	.318	24-36	.667	16	51	67	5.6	12	0	93	14	2	37	169	14.1
44	JONES, Taylor	26-21	546:47	21.0	125-201	.622	0-1	.000	83-122	.680	61	122	183	7.0	71	1	6	39	47	28	333	12.8
23	MOORE, Aaliyah	25-11	506:16	20.3	94-175	.537	3-11	.273	61-93	.656	43	92	135	5.4	54	2	22	40	3	16	252	10.1
2	GONZALES, Shaylee	30-30	921:15	30.7	112-262	.427	46-124	.371	20-25	.800	19	82	101	3.4	52	0	75	62	3	46	290	9.7
5	GASTON, DeYona	17-2	305:46	18.0	62-112	.554	0-0	.000	21-29	.724	29	36	65	3.8	33	0	7	26	15	12	145	8.5
10	HOLLE, Shay	30-18	937:45	31.3	92-181	.508	28-77	.364	21-37	.568	29	47	76	2.5	67	0	64	36	15	27	233	7.8
14	MUHAMMAD, Amina	30-20	650:17	21.7	84-153	.549	0-0	.000	47-83	.566	71	76	147	4.9	71	1	28	38	1	30	215	7.2
20	FAYE, Khadija	21-7	296:26	14.1	45-87	.517	0-0	.000	43-56	.768	41	41	82	3.9	38	1	5	24	16	19	133	6.3
25	GRAVES, Sarah	1-0	05:43	5.7	2-2	1.000	2-2	1.000	0-0	.000	0	0	0	0.0	0	0	1	0	0	0	6	6.0
32	MWENENTANDA, Ndjakalenga	28-0	307:00	11.0	49-107	.458	2-7	.286	20-31	.645	19	28	47	1.7	31	0	21	26	8	9	120	4.3
21	MAUL, Gisella	22-0	226:32	10.3	20-58	.345	12-31	.387	8-13	.615	7	19	26	1.2	13	0	31	14	3	7	60	2.7
13	CODIO, Jordana	14-0	59:08	4.2	10-16	.625	5-8	.625	1-2	.500	3	5	8	0.6	9	0	0	3	1	2	26	1.9
8	HERRON, Tionna	11-0	37:10	3.4	7-13	.538	0-0	.000	2-4	.500	5	3	8	0.7	5	0	1	0	2	1	16	1.5
Tea	m										62	65	127					15				
Tot	al	30	6000		942-1878	.502	121-339	.357	468-664	.705	429	787	1216	40.5	526	5	496	423	126	279	2473	82.4
Ор	ponents	30	6000		635-1655	.384	165-536	.308	314-463	.678	299	592	891	29.7	631	23	338	607	68	208	1749	58.3

Team Statistics

	UT	OPP
Scoring	2473	1749
Points per game	82.4	58.3
Scoring margin	+24.1	-
Field goals-att	942-1878	635-1655
Field goal pct	.502	.384
3 point fg-att	121-339	165-536
3-point FG pct	.357	.308
3-pt FG made per game	4.0	5.5
Free throws-att	468-664	314-463
Free throw pct	.705	.678
F-Throws made per game	15.6	10.5
Rebounds	1216	891
Rebounds per game	40.5	29.7
Rebounding margin	+10.8	-
Assists	496	338
Assists per game	16.5	11.3
Turnovers	423	607
Turnovers per game	14.1	20.2
Turnover margin	+6.1	-
Assist/turnover ratio	1.2	0.6
Steals	279	208
Steals per game	9.3	6.9
Blocks	126	68
Blocks per game	4.2	2.3
Winning streak	0	-
Home win streak	4	-
Attendance	101661	54436
Home games-Avg/Game	16-6354	11-4949
Neutral site-Avg/Game	-	3-1824

Team Results

Date	Opponent		Score	Att.
11/08/2023	Southern U.	Ιw	80-35	5106
11/12/2023	Liberty	W	75-57	5189
11/12/2023	UT Arlington	w	110-64	5016
11/19/2023	Louisiana Tech	W	96-44	5532
11/23/2023	vs Arizona St.	W	84-42	1224
11/24/2023	vs High Point	W	101-39	1824
11/24/2023	vs South Fla.	w	76-44	2424
11/29/2023	Oral Roberts	l w	112-74	7211
12/03/2023	UConn	w	80-68	10763
12/05/2023	Long Beach St.	W	106-62	5087
12/13/2023	at Arizona	W	88-75	7261
12/20/2023	at UTRGV	W	104-51	6591
12/27/2023	lackson St.	w	97-52	5988
12/30/2023	Baylor	L	79-85	8207
01/03/2024	at Texas Tech	W	74-47	8207
01/06/2024	at West Virginia	l w	70-49	2601
01/10/2024	TCU	w	72-60	6009
01/10/2024	at Kansas St.	L	58-61	7062
01/16/2024	Kansas	l w	91-56	4837
01/20/2024	at Oklahoma St.	W	76-66	3405
01/24/2024	Oklahoma	L	87-91	5478
01/27/2024	Cincinnati	l w	67-50	6008
02/01/2024	at Baylor	W	67-55	6015
02/04/2024	Kansas St.	W	61-54	8325
	at TCU	W	65-43	3685
02/10/2024 02/14/2024	at Houston	W	82-66	1610
	lowa St.	W	81-60	
02/17/2024	Texas Tech	W	77-72	7013 5892
02/21/2024	at UCF	W	87-56	
02/24/2024				1621
02/28/2024	at Oklahoma	L	70-71	6378

TEXAS BASKETBALL GAME NOTES | 2023-24 BIG 12 STATISTICS

ALL GAMES

Game Records				
Record	Overall	Home	Away	Neutral
ALL GAMES	13-4	6-2	7-2	0-0
CONFERENCE	13-4	6-2	7-2	0-0
NON-CONFERENCE	0-0	0-0	0-0	0-0

_	Score by Periods						
I	Team	1st	2nd	3rd	4th	ОТ	тот
	Texas	309	293	346	316	0	1264
	Opponents	239	232	299	272	0	1042

Team Box Score

NIa	Diaman				Total		3-Point		F-Throw		Rebounds			;								
NO.	Player	GP-GS	MIN	AVG	FG-FGA	FG%	3FG-3FGA	3FG%	FT-FTA	FT%	OFF	DEF	тот	AVG	PF	DQ	Α	то	BLK	STL	PTS	AVG
35	BOOKER, Madison	16-16	556:18	34.8	111-234	.474	8-26	.308	93-101	.921	6	82	88	5.5	38	0	88	62	4	29	323	20.2
23	MOORE, Aaliyah	17-11	389:08	22.9	74-137	.540	1-8	.125	47-71	.662	32	74	106	6.2	34	1	16	24	1	9	196	11.5
44	JONES, Taylor	15-12	330:49	22.1	53-100	.530	0-0	.000	49-70	.700	31	71	102	6.8	45	1	4	25	30	14	155	10.3
2	GONZALES, Shaylee	17-17	626:04	36.8	61-151	.404	23-76	.303	9-13	.692	12	54	66	3.9	35	0	52	49	2	26	154	9.1
5	GASTON, DeYona	13-1	246:40	19.0	47-90	.522	0-0	.000	14-19	.737	19	28	47	3.6	26	0	7	22	12	9	108	8.3
10	HOLLE, Shay	17-17	633:11	37.2	54-105	.514	19-49	.388	14-22	.636	17	30	47	2.8	47	0	37	19	12	20	141	8.3
14	MUHAMMAD, Amina	17-7	311:51	18.3	39-84	.464	0-0	.000	21-40	.525	33	41	74	4.4	38	1	8	23	0	12	99	5.8
20	FAYE, Khadija	9-4	105:45	11.8	12-28	.429	0-0	.000	17-20	.850	11	12	23	2.6	22	1	3	13	5	4	41	4.6
32	MWENENTANDA, Ndjakalenga	15-0	108:27	7.2	13-30	.433	1-4	.250	3-7	.429	4	9	13	0.9	11	0	6	8	2	1	30	2.0
21	MAUL, Gisella	11-0	80:57	7.4	5-12	.417	1-7	.143	4-6	.667	3	4	7	0.6	5	0	8	2	1	4	15	1.4
8	HERRON, Tionna	2-0	03:07	1.6	1-1	1.000	0-0	.000	0-0	.000	0	0	0	0.0	1	0	0	0	0	0	2	1.0
13	CODIO, Jordana	4-0	07:42	1.9	0-1	.000	0-0	.000	0-0	.000	0	0	0	0.0	2	0	0	0	0	1	0	0.0
Tea	m										33	40	73					10				
Tot	al	17	3400		470-973	.483	53-170	.312	271-369	.734	201	445	646	38.0	304	4	229	257	69	129	1264	74.4
Op	ponents	17	3400		375-959	.391	113-366	.309	179-262	.683	175	346	521	30.6	350	12	202	298	44	126	1042	61.3

Team Statistics

	UT	OPF
Scoring	1264	1042
Points per game	74.4	61.3
Scoring margin	+13.1	-
Field goals-att	470-973	375-959
Field goal pct	.483	.391
3 point fg-att	53-170	113-366
3-point FG pct	.312	.309
3-pt FG made per game	3.1	6.6
Free throws-att	271-369	179-262
Free throw pct	.734	.683
F-Throws made per game	15.9	10.5
Rebounds	646	521
Rebounds per game	38.0	30.6
Rebounding margin	+7.4	-
Assists	229	202
Assists per game	13.5	11.9
Turnovers	257	298
Turnovers per game	15.1	17.5
Turnover margin	+2.4	-
Assist/turnover ratio	0.9	0.7
Steals	129	126
Steals per game	7.6	7.4
Blocks	69	44
Blocks per game	4.1	2.6
Winning streak	0	-
Home win streak	4	-
Attendance	51769	40584
Home games-Avg/Game	8-6471	9-4509
Neutral site-Avg/Game	-	0-0

Team Results

Date	Opponent		Score	Att.
12/30/2023	Baylor	L	79-85	8207
01/03/2024	at Texas Tech	W	74-47	8207
01/06/2024	at West Virginia	W	70-49	2601
01/10/2024	TCU	W	72-60	6009
01/13/2024	at Kansas St.	L	58-61	7062
01/16/2024	Kansas	W	91-56	4837
01/20/2024	at Oklahoma St.	W	76-66	3405
01/24/2024	Oklahoma	L	87-91	5478
01/27/2024	Cincinnati	W	67-50	6008
02/01/2024	at Baylor	W	67-55	6015
02/04/2024	Kansas St.	W	61-54	8325
02/10/2024	at TCU	W	65-43	3685
02/14/2024	at Houston	W	82-66	1610
02/17/2024	Iowa St.	W	81-60	7013
02/21/2024	Texas Tech	W	77-72	5892
02/24/2024	at UCF	W	87-56	1621
02/28/2024	at Oklahoma	L	70-71	6378



2023-24 Texas Women's Basketball Team Game-by-Game All games

Page 1/1 as of Feb 29, 2024

				Total		3-Pointe	ers	Free thr	ows		Reb	ounds								
Opponent	Date	Score		FG-FGA	PCT	3FG-3FGA	PCT	FT-FTA	PCT	OFF	DEF	TOT	AVG	PF	Α	то	BLK	STL	PTS	AVG
Southern U.	11/08/2023	80-35	W	32-72	.444	6-22	.273	10-23	.435	22	32	54	54.0	13	23	11	3	12	80	80.0
Liberty	11/12/2023	75-57	W	31-75	.413	2-15	.133	11-18	.611	19	15	34	44.0	11	17	10	2	18	75	77.5
UT Arlington	11/14/2023	110-64	W	50-90	.556	5-13	.385	5-14	.357	27	30	57	48.3	14	30	12	6	11	110	88.3
Louisiana Tech	11/19/2023	96-44	W	38-68	.559	5-11	.455	15-18	.833	18	25	43	47.0	17	25	13	7	13	96	90.3
vs Arizona St.	11/23/2023	84-42	W	31-72	.431	4-11	.364	18-27	.667	21	26	47	47.0	14	18	9	5	7	84	89.0
vs High Point	11/24/2023	101-39	W	38-62	.613	7-11	.636	18-30	.600	15	31	46	46.8	20	18	15	4	17	101	91.0
vs South Fla.	11/25/2023	76-44	W	31-59	.525	3-7	.429	11-13	.846	9	27	36	45.3	17	11	11	3	6	76	88.9
Oral Roberts	11/29/2023	112-74	W	48-78	.615	3-8	.375	13-18	.722	13	32	45	45.3	18	27	15	8	11	112	91.8
UConn	12/03/2023	80-68	W	31-68	.456	5-15	.333	13-17	.765	16	16	32	43.8	18	18	9	2	6	80	90.4
Long Beach St.	12/06/2023	106-62	W	39-72	.542	3-11	.273	25-42	.595	26	30	56	45.0	17	14	21	4	17	106	92.0
at Arizona	12/13/2023	88-75	W	32-62	.516	5-13	.385	19-25	.760	11	22	33	43.9	22	18	15	3	12	88	91.6
at UTRGV	12/20/2023	104-51	W	39-71	.549	11-16	.688	15-17	.882	18	31	49	44.3	21	29	11	2	11	104	92.7
Jackson St.	12/27/2023	97-52	W	32-56	.571	9-16	.563	24-33	.727	13	25	38	43.8	20	19	14	8	9	97	93.0
Baylor	12/30/2023	79-85	L	31-60	.517	4-16	.250	13-22	.591	10	23	33	43.1	16	12	23	2	10	79	92.0
at Texas Tech	01/03/2024	74-47	W	28-60	.467	1-8	.125	17-20	.850	16	26	42	43.0	20	13	18	4	12	74	90.8
at West Virginia	01/06/2024	70-49	W	25-47	.532	3-7	.429	17-19	.895	13	34	47	43.3	21	12	24	3	6	70	89.5
TCU	01/10/2024	72-60	W	22-53	.415	4-8	.500	24-32	.750	14	21	35	42.8	14	10	16	5	7	72	88.5
at Kansas St.	01/13/2024	58-61	L	22-62	.355	2-11	.182	12-14	.857	15	18	33	42.2	17	6	12	4	8	58	86.8
Kansas	01/16/2024	91-56	W	36-61	.590	7-11	.636	12-20	.600	12	24	36	41.9	21	22	17	7	8	91	87.0
at Oklahoma St.	01/20/2024	76-66	W	29-55	.527	1-6	.167	17-21	.810	9	30	39	41.8	18	8	17	2	9	76	86.5
Oklahoma	01/24/2024	87-91	L	31-66	.470	3-9	.333	22-28	.786	12	27	39	41.6	19	10	10	5	3	87	86.5
Cincinnati	01/27/2024	67-50	W	20-54	.370	4-15	.267	23-29	.793	15	31	46	41.8	11	13	11	9	7	67	85.6
at Baylor	02/01/2024	67-55	W	27-57	.474	1-7	.143	12-18	.667	9	29	38	41.7	20	16	18	3	10	67	84.8
Kansas St.	02/04/2024	61-54	W	23-56	.411	3-12	.250	12-17	.706	13	26	39	41.5	20	12	15	1	5	61	83.8
at TCU	02/10/2024	65-43	W	27-58	.466	4-14	.286	7-13	.538	13	23	36	41.3	12	20	9	5	9	65	83.0
at Houston	02/14/2024	82-66	W	33-59	.559	2-6	.333	14-20	.700	16	26	42	41.3	17	12	16	1	7	82	83.0
Iowa St.	02/17/2024	81-60	W	32-61	.525	5-15	.333	12-16	.750	7	31	38	41.2	15	19	10	5	8	81	82.9
Texas Tech	02/21/2024	77-72	W	25-55	.455	3-12	.250	24-34	.706	15	27	42	41.3	20	18	15	4	5	77	82.7
at UCF	02/24/2024	87-56	W	35-56	.625	4-7	.571	13-18	.722	7	24	31	40.9	20	14	12	2	7	87	82.9
at Oklahoma	02/28/2024	70-71	L	24-53	.453	2-6	.333	20-28	.714	5	25	30	40.5	23	12	14	7	8	70	82.4
Total		2473		942-1878	.502	121-339	.357	468-664	.705	429	787	1216	40.5	526	496	423	126	279	2473	82.4
Opponents		1749		635-1655	.384	165-536	.308	314-463	.678	299	592	891	29.7	631	338	607	68	208	1749	58.3

Texas Averages

Games Played	Points/ game	FG Pct	3FG Pct	FT Pct	Rebounds/ game	Assists/ game	Turnovers/ game	Assist/Turnover ratio	Steals/ game	Blocks/ game
30	82.4	50.2	35.7	70.5	40.5	16.5	14.1	1.2	9.3	4.2

Chaliatia	National (Conference	Value National Leader	Value Conference	Value
Statistic	Rank	Rank	value National Leader	Value Leader	value
Assist/Turnover Ratio (349 ranked)	32	5	1.17 Green Bay	1.72 Kansas St.	1.36
Assists Per Game (349 ranked)	37	6	16.5 lowa	21.6 Oklahoma	20.6
Bench Points Per Game (349 ranked)	34	4	24.4 Murray St.	37.1 Houston	26.7
Blocks Per Game (349 ranked)	52	4	4.2 South Carolina	8.5 Kansas St.	5.6
Field Goal Percentage (349 ranked)	5	1	50.2 Indiana	51.8 Texas	50.2
Field Goal Percentage Defense (349 ranked)	90	3	38.4 South Carolina	31.1 Kansas St.	35.8
Fouls Per Game (349 ranked)	224	10	17.5 Dartmouth	10.9 Iowa St.	14.1
Free Throw Attempts Per Game (349 ranked)	15	1	22.13 LSU	27.79 Texas	22.13
Free Throw Percentage (349 ranked)	195	9	70.5 Santa Clara	81.8 Texas Tech	76.2
Free Throws Made Per Game (349 ranked)	16	2	15.60 LSU	20.57 Cincinnati	15.71
Rebound Margin (349 ranked)	5	1	10.8 LSU	14.5 Texas	10.8
Rebounds (Defensive) Per Game (349 ranked)	108	7	26.2 South Carolina	32.6 lowa St.	31.1
Rebounds (Offensive) Per Game (349 ranked)	29	2	14.3 Ga. Southern	17.8 Cincinnati	15.1
Rebounds Per Game (349 ranked)	39	4	40.53 Troy	47.79 Oklahoma	44.04
Scoring Defense (349 ranked)	49	3	58.3 UAlbany	51.2 Kansas St.	57.2
Scoring Margin (349 ranked)	3	1	24.1 South Carolina	32.9 Texas	24.1
Scoring Offense (349 ranked)	8	1	82.4 lowa	92.7 Texas	82.4
Steals Per Game (349 ranked)	65	3	9.3 Niagara	14.7 West Virginia	13.9
Three Point Attempts Per Game (348 ranked)	345	14	11.3 Marshall	31.2 TCU	26.3
Three Point Percentage (349 ranked)	32	4	35.7 Indiana	40.8 TCU	36.8
Three Point Percentage Defense (349 ranked)	184	10	30.8 VCU	23.1 Baylor	25.7
Three Pointers Per Game (349 ranked)	318	14	4.0 Montana	11.2 TCU	9.7
Turnover Margin (349 ranked)	10	3	6.13 West Virginia	8.75 West Virginia	8.75
Turnovers Forced Per Game (349 ranked)	25	3	20.23 Niagara	26.78 West Virginia	24.00
Turnovers Per Game (349 ranked)	77	4	14.1 Colorado St.	9.0 Kansas	13.6
Winning Percentage (349 ranked)	8	1	86.7 South Carolina	100.0 Texas	86.7

Statistic	Player	National (Rank	Conference Rank	Value	National Leader	Value	Conference	Value
Assist/Turnover Ratio (250 ranked)	Madison Booker	Hank 113	Hank 9	1.65	Kiara Jackson, UNLV		Nevaeh Tot, Oklahoma	2.57
Assists (146 ranked)	Madison Booker	37	3		Caitlin Clark, Iowa		Serena Sundell, Kansas St.	156
Assists Per Game (250 ranked)	Madison Booker	48	4		Caitlin Clark, Iowa		Jordan Harrison, West Virginia	5.4
Blocks (146 ranked)	Taylor Jones	43	4		Cameron Brink, Stanford		Taiyanna Jackson, Kansas	90
Blocks Per Game (248 ranked)	Taylor Jones	43	3		Cameron Brink, Stanford		Taiyanna Jackson, Kansas	3.33
Double Doubles (47 ranked)	,				Lauren Gustin. BYU		Lauren Gustin. BYU	28
Field Goal Attempts (148 ranked)	Madison Booker	79	6	379	Caitlin Clark. Iowa		Kaitlin Peterson, UCF	471
Field Goal Percentage (250 ranked)	Madison Booker	144	10	45.1	Mackenzie Holmes, Indiana	66.6	Ayoka Lee, Kansas St.	62.4
Field Goals (145 ranked)	Madison Booker	73	7	171	Caitlin Clark, Iowa	307	Lauren Gustin, BYU	229
Free Throw Attempts (147 ranked)	Madison Booker	87	6	133	Angel Reese, LSU	211	Jillian Hayes, Cincinnati	186
	Taylor Jones	133	11	122				
Free Throw Percentage (250 ranked)	Madison Booker	24	2	88.0	Maya McDermott, UNI	95.5	Laila Blair, Houston	88.8
Free Throws (146 ranked)	Madison Booker	35	5	117	Izzy Higginbottom, Arkansas St.	175	Jillian Hayes, Cincinnati	135
Minutes Per Game (150 ranked)					Benthe Versteeg, Sacramento St.	38.39	Kaitlin Peterson, UCF	37.40
Points (195 ranked)	Madison Booker	60	5	475	Caitlin Clark, Iowa	933	Ja'Naiya Quinerly, West Virginia	549
Points Per Game (250 ranked)	Madison Booker	97	7	16.4	Caitlin Clark, Iowa	32.2	Ayoka Lee, Kansas St.	20.2
Rebounds (146 ranked)					Lauren Gustin, BYU	461	Lauren Gustin, BYU	461
Rebounds (Defensive) Per Game (30 ranked)					Lauren Gustin, BYU	10.3	Lauren Gustin, BYU	10.3
Rebounds (Offensive) Per Game (30 ranked)					Angel Reese, LSU	5.8	Lauren Gustin, BYU	5.0
Rebounds Per Game (249 ranked)	Taylor Jones	209	11	7.0	Lauren Gustin, BYU	15.4	Lauren Gustin, BYU	15.4
Steals (147 ranked)					Hannah Hidalgo, Notre Dame	132	Ja'Naiya Quinerly, West Virginia	86
Steals Per Game (248 ranked)					Hannah Hidalgo, Notre Dame	4.89	Ja'Naiya Quinerly, West Virginia	3.07
Three Point Attempts (149 ranked)					Caitlin Clark, Iowa	395	Madison Conner, TCU	218
Three Point Percentage (157 ranked)					Te-Hina Paopao, South Carolina	48.9	Kailey Woolston, BYU	45.2
Three Pointers (146 ranked)					Caitlin Clark, Iowa	156	Madison Conner, TCU	87
Three Pointers Per Game (246 ranked)					Caitlin Clark, Iowa	5.38	Madison Conner, TCU	3.95
Triple Doubles (6 ranked)					Caitlin Clark, Iowa	6		



TROPHY CASE

- 2023 Big 12 Coach of the Year
- 2022 Texas Association of Basketball Coaches Division I Coach of the Year
- 2019 espnW National Coach of the Year
- 2019 SEC Coach of the Year [Associated Press & SEC Coaches]
- 2018 Naismith National Coach of the Year
- 2018 WBCA National Coach of the Year
- 2018 USBWA National Coach of the Year
- 2018 College Sports Madness National Coach of the Year
- 2018 SEC Coach of the Year [Associated Press & SEC Coaches]
- 2017 WBCA Region Coach of the Year
- 2017 Naismith National Coach of the Year Finalist
- 2017 ESPY [Best Upset]
- 2015 Associated Press SEC Coach of the Year & SEC Coaches' Co-Coach of the Year
- 2015 Naismith National Coach of the Year Semifinalist
- 2009 BasketballScoop.com Assistant Coach of the Year
- 1996 Southland Conference Coach of the Year

VIC SCHAEFER

Two-Time National Coach of the Year Vic Schaefer preps to enter his fourth season at the helm of the Texas Women's Basketball program in 2023-24 and his 39th year in coaching.

Schaefer, a Texas native who has spent 24 of his 38 years in coaching within the state of Texas and 29 years in the Southwest, is the fifth head coach in program history.

In 18 seasons as a collegiate head coach, which also includes seven seasons at Sam Houston State, Schaefer now owns a career record of 403-203 [.667].

In the 2022-23 season the Longhorns went 26-10 and captured the Big 12 regular season title, their first regular season crown since the 2003-04 season. Schaefer earned Big 12 Coach of the Year honors. Rori Harmon earned All-America honorable mentions honors and was selected the Big 12 Defensive Player of the Year and an All-Big 12 First Team honoree. Joining Harmon the All-Big 12 First Team was DeYona Gastona. Shaylee Gonzales earned Big 12 Newcomer of the Year and a spot on the All-Big 12 Second Team. Amina Muhammad earned selection to the Big 12 All Freshman Team.

The Longhorns put together a historic 2021-22 campaign during Schaefer's second year on the Forty Acres, culminating in the program claiming its first Big 12 Championship Title since 2003 and making a second-consecutive run to the Elite Eight round of the NCAA Tournament.

UT finished the season 29-7 overall, which marked its highest win total since the 2015-16 season, and finished as the No. 6-ranked team in the county in the final Associated Press Top-25 poll, its highest finish since the 2003-04 season.

Entering the Phillips 66 Big 12 Championship in Kansas City as the No. 3 seed, the Longhorns earned victories over Kansas State, No. 2-seeded lowa State and top-seeded Baylor to capture the crown. The Longhorns' victory over the Lady Bears snapped a 13-game losing streak dating back to Feb. 20, 2017.

With its automatic bid, Texas earned a No. 2 seed in the NCAA Tournament and the right to host the regional rounds. The Longhorns took down No. 15 seed Fairfield in the opening round before defeating No. 7 seed Utah in the Round of 32, in what was the final game played inside the historic Frank Erwin Center.

Securing a trip the Sweet Sixteen in Spokane, Wash., the Longhorns earned a wire-to-wire victory over No. 5 seed Ohio State to punch a ticket to their second-straight Elite Eight, where they fell just short of the Final Four with a narrow 59-50 loss to No. 1 seed Stanford. UT's back-to-back appearances in the regional final was their first repeat appearance since the Longhorns made five-straight Elite 8 appearances from 1986-90.

As a head or assistant coach, Schaefer has now been a part of one NCAA Championship, three NCAA Championship Games, four Final Fours, Eight Elite Eights and 11 Sweet 16s. Schaefer has led his teams to an astounding five-straight Elite Eight appearances and has made the Sweet Sixteen in six-straight years dating back to the 2015-16 season.

Four Longhorns received All-Big 12 recognition in 2021-22 under Schaefer's watch, highlighted my freshman phenom point guard Rori Harmon, who was tabbed the Big 12 Freshman of the Year and named to the All-Big 12 Second Team, All-Defensive Team and All-Freshman Team. Senior guard Joanne Allen-Taylor earned a spot on the All-Big 12 Second Team while senior center Lauren Ebo and junior guard Aliyah Matharu received All-Big 12 Honorable Mention.

Harmon also garnered plenty of national attention as she put together one of the best seasons by a freshman in school history. The Houston native received All-America Honorable Mention honors from the Associated Press and the Women's Basketball Coaches Association, becoming the first freshman in school history to earn All-American status from either organization.

Harmon finished the 2021-22 season with 180 total assists which ranked No. 17 in the NCAA and broke the school record for single-season assists by a freshman. She also led the Big 12, ranked No.17 nationally with 86 steals on the year which placed her at the No. 2 spot in program history for single-season steals by a freshman.

Schaefer made quite an impression during his initial campaign on the Forty Acres by leading the Longhorns to 21 wins in 2020-21 as well as to the program's 10th all-time NCAA Elite Eight (first since 2016). With a magical run through the NCAA Tournament, that included victories over No. 2-seed Maryland, No. 3-seed UCLA and No. 11-seed Bradley, Schaefer became just the ninth coach in Division I history to lead two different programs to the Elite Eight.

During the 2020-21 season, Schaefer helped mentor No. 1 WNBA Draft pick (Dallas Wings - first Texas player

TEXAS BASKETBALL GAME NOTES | VIC SCHAEFER FILE

to be the top selection) and 2021 USBWA and WBCA (honorable mention) All-America center Charli Collier. The Mont Belvieu, Texas, native averaged 19.0 points and 11.3 rebounds per game, making her just the second Longhorn to average a double-double in multiple years (Retha Swindell; 1976-77 & 1977-78). She recorded 19 double-doubles, the second-most of any Division I player, and ranked in the top-15 nationally in field goals made (211), final points (590), free throws made (153), minutes played (1010:31), offensive rebounds per game (4.4) and rebounds (35). Collier also scored at least 20 points on 17 occasions, the second-most of any Big 12 player.

Schaefer also boasted four All-Big 12 Conference selections as Collier received unanimous first-team recognition, while guards Joanne Allen-Taylor, Celeste Taylor and Kyra Lambert all reaped honorable mention All-Big 12 accolades.

Before coming to Texas, Schaefer spent eight seasons as the head coach at Mississippi State (2011-20), where he led the Bulldogs to a 221-62 [.781] record and five NCAA Tournament berths, including two NCAA Championship Game appearances. Under his direction, Mississippi State won the program's first SEC regular-season championship and SEC Tournament championship and made five consecutive appearances in the SEC Tournament Championship Game, tying the University of Tennessee's record for consecutive tournament final appearances.

As a head or assistant coach, Schaefer has now been a part of one NCAA Championship, three NCAA Championship Games, four Final Fours, seven Elite Eights and 10 Sweet 16s.

Schaefer's last seven teams at Mississippi State won 20 or more games, including 30-win campaigns in three of the last four years. Under his leadership, the Bulldogs posted a school record for victories each season from 2014-18, capped by a nation-best 37-2 mark during the 2017-18 run to the NCAA Championship Game.

In 2019, Schaefer was the SEC Coach of the Year and the espnW National Coach of the Year. In 2018, he was named the Naismith National Coach of the Year and earned the same accolade from the USBWA, WBCA and College Sports Madness, in addition to being selected as the SEC Coach of the Year.

During his time in Starkville, Schaefer mentored a pair of All-Americans in Teaira McCowan and Victoria Vivians, who finished their careers as two of the most decorated players in program history. McCowan was the 2019 SEC Player of the Year and a two-time WBCA All-American. Vivians was a 2018 Associated Press All-American and won the Ann Meyers Drysdale Award as the nation's top shooting guard that same year.

Schaefer's success quickly translated to the stands, as Mississippi State was one of the national leaders in attendance in each of his final seven seasons. The top-20 largest crowds in school history occurred during his time at the helm. In 2018-19, Mississippi State set program records for total attendance [143,578] and average attendance [8,446], which ranked fourth and fifth in the country, respectively. The Bulldogs were 118-17 [.874] inside Humphrey Coliseum during his tenure.

During the summer of 2019, he was tabbed an assistant coach for the USA Basketball women's team at the Pan American Games in Lima, Peru, helping the team win the silver medal. That same summer, his Mississippi State squad represented Team USA at the World University Games in Naples, Italy, earning a silver medal at that event, as well. In 2007, he became the first associate head coach to be named head coach of the United States William Jones Cup Team, guiding the team to a bronze medal in Taipei, Taiwan.

Schaefer spent nine years as associate head coach to Gary Blair at Texas A&M. Nicknamed the "Secretary of Defense," Schaefer's teams consistently placed atop the Big 12 rankings in turnovers forced, steals and turnover margin. In 2011, the Aggies won the National Championship in the program's first trip to the Final Four.

Schaefer was also part of Texas A&M squads that won two Big 12 Tournament titles [2010 & 2008] and the conference regular-season title in 2007.

Schaefer accompanied Blair to Texas A&M following a six-year stint as associate head coach at Arkansas from 1997-2003. During that run, he helped the Razorbacks to four NCAA Tournament appearances, including a Final Four berth in his inaugural season.

Schaefer went to Arkansas after serving as head women's coach at Sam Houston State from 1990-97. In 1996, he was tabbed the Southland Conference Coach of the Year after leading the Bearkats to their most wins in a decade [18]. During his first year with the program, he coached Sierena Autman to Southland Conference Player of the Year accolades.

A native of Austin, Texas, Schaefer served as a men's assistant coach at Sam Houston State [1987-89] between stints as the assistant boys' basketball coach and head tennis coach at Houston's Milby High School. As a player, Schaefer was an all-state performer in basketball, football and baseball at Houston Lutheran High School before going on to play two seasons of collegiate basketball at Alvin Community College. He graduated from Texas A&M in 1984.

Coaching history for Vic Schaefer

2020-present	Texas	Head Coach
2011-20	Mississippi State	Head Coach
2003-11	Texas A&M	Associate Head Coach
1997-03	Arkansas	Associate Head Coach
1990-97	Sam Houston State	Head Coach
1989-90	Milby HS (Houston)	Assistant Boys Coach
1987-89	Sam Houston State	Assistant Men's Coach
1985-87	Milby HS (Houston)	Assistant Boys Coach



#2 · SHAYLEE GONZALES

Gr. • G • 5-10
Gilbert, Ariz • Mesquite
Major: Human Dimensions of Organizations

NOTES ON GONZALES

- 2023-24 Preseason Honorable Mention All-Big 12
- 2023 Big 12 Newcomer of the Year

#2 GONZALES, Shaylee

- Scored her 2,000th career point in the 2023-24 season. Has the sixth most active points in NCAA DI women's college basketball.
- 2,000K points, 200+ 3-pointers, 500+ career assists.

2023-24 GAME-BY-GAME

2023-24 Game Highs Points.....21 (JSU, 12/27/23)

Rebounds......8 (KSU, 1/13/24)

Assists.....8 (TCU, 2/10/24)

Steals......6 (Baylor, 12/30/23)

Blocks.....

Field Goals......7 (ORU, 11/29/23)

3-Point FG......6 (JSU, 12/27/23)

Free Throws......2 (LA Tech, 1/19/23)

Career Highs

				Tota	I	3-Point	ers	Free th	irows		Rebo	ounds	5							
Opponent	Date	GS	MIN	FG-FGA	PCT	3FG-3FGA	PCT	FT-FTA	PCT	OFF	DEF	TOT	AVG	PF	Α	то	BLK	STL	PTS	AVG
Southern U.	11/08/2023	*	21:20	2-11	.182	1-6	.167	0-0	.000	0	2	2	2.0	1	0	1	0	0	5	5.0
Liberty	11/12/2023	*	25:18	3-11	.273	1-5	.200	0-0	.000	2	1	3	2.5	0	0	0	0	1	7	6.0
UT Arlington	11/14/2023	*	20:36	4-8	.500	2-5	.400	0-0	.000	0	2	2	2.3	0	5	0	0	1	10	7.3
Louisiana Tech	11/19/2023	*	19:39	4-6	.667	2-3	.667	2-2	1.000	1	1	2	2.3	1	1	1	1	3	12	8.5
vs Arizona St.	11/23/2023	*	25:45	5-15	.333	0-3	.000	0-0	.000	3	3	6	3.0	1	2	0	0	1	10	8.8
vs High Point	11/24/2023	*	18:54	5-6	.833	3-3	1.000	2-2	1.000	0	1	1	2.7	1	1	0	0	5	15	9.8
vs South Fla.	11/25/2023	*	22:33	1-7	.143	0-1	.000	0-0	.000	0	3	3	2.7	1	1	0	0	2	2	8.7
Oral Roberts	11/29/2023	*	24:51	7-10	.700	0-0	.000	2-2	1.000	1	1	2	2.6	2	4	2	0	3	16	9.6
UConn	12/03/2023	*	31:15	3-9	.333	2-5	.400	2-2	1.000	0	1	1	2.4	0	0	0	0	1	10	9.7
Long Beach St.	12/06/2023	*	06:36	1-2	.500	0-0	.000	2-2	1.000	0	2	2	2.4	3	0	4	0	0	4	9.1
at Arizona	12/13/2023	*	21:54	4-7	.571	4-6	.667	0-0	.000	0	1	1	2.3	4	1	3	0	0	12	9.4
at UTRGV	12/20/2023	*	23:06	5-7	.714	2-2	1.000	0-0	.000	0	7	7	2.7	3	3	0	0	2	12	9.6
Jackson St.	12/27/2023	*	33:23	7-12	.583	6-9	.667	1-2	.500	0	3	3	2.7	0	5	2	0	1	21	10.5
Baylor	12/30/2023	*	40:00	5-11	.455	2-6	.333	0-0	.000	1	3	4	2.8	3	2	5	0	6	12	10.6
at Texas Tech	01/03/2024	*	39:40	2-9	.222	0-3	.000	2-2	1.000	1	1	2	2.7	2	3	4	0	3	6	10.3
at West Virginia	01/06/2024	*	40:00	6-10	.600	3-6	.500	0-0	.000	2	3	5	2.9	2	2	3	1	0	15	10.6
TCU	01/10/2024	*	38:14	3-8	.375	2-4	.500	0-0	.000	2	2	4	2.9	3	2	8	0	0	8	10.4
at Kansas St.	01/13/2024	*	36:06	2-9	.222	2-5	.400	0-0	.000	1	7	8	3.2	2	1	1	0	2	6	10.2
Kansas	01/16/2024	*	35:27	4-7	.571	2-4	.500	2-2	1.000	1	3	4	3.3	1	5	2	0	2	12	10.3
at Oklahoma St.	01/20/2024	*	40:00	7-12	.583	1-5	.200	0-0	.000	0	1	1	3.2	3	0	1	0	1	15	10.5
Oklahoma	01/24/2024	*	37:25	1-10	.100	0-5	.000	3-4	.750	2	4	6	3.3	1	5	2	0	1	5	10.2
Cincinnati	01/27/2024	*	39:26	5-10	.500	3-8	.375	0-0	.000	0	6	6	3.4	2	3	1	1	1	13	10.4
at Baylor	02/01/2024	*	27:21	0-4	.000	0-2	.000	0-0	.000	0	4	4	3.4	4	3	2	0	0	0	9.9
Kansas St.	02/04/2024	*	26:28	1-7	.143	1-4	.250	0-0	.000	2	4	6	3.5	3	0	4	0	0	3	9.6
at TCU	02/10/2024	*	37:00	2-6	.333	1-5	.200	0-0	.000	0	2	2	3.5	1	8	3	0	2	5	9.4
at Houston	02/14/2024	*	32:33	2-6	.333	0-2	.000	1-2	.500	0	2	2	3.4	2	4	3	0	2	5	9.3
Iowa St.	02/17/2024	*	38:42	8-15	.533	2-6	.333	0-0	.000	0	2	2	3.4	2	2	4	0	0	18	9.6
Texas Tech	02/21/2024	*	40:00	3-9	.333	2-6	.333	0-0	.000	0	5	5	3.4	2	6	4	0	3	8	9.5
at UCF	02/24/2024	*	37:43	6-10	.600	1-2	.500	0-1	.000	0	5	5	3.5	2	6	0	0	2	13	9.7
at Oklahoma	02/28/2024	*	40:00	4-8	.500	1-3	.333	1-2	.500	0	0	0	3.4	0	0	2	0	1	10	9.7
Totals		30	921:15	112-262	.427	46-124	.371	20-25	.800	19	82	101	3.4	52	75	62	3	46	290	9.7

CAREER STATISTICS

GONZALES, Shaylee

				Field Go	als	3-Poi	nt	F-Thro	ws		Rebo	unds							Sco	ring
SEASON	TEAM	GP-GS	MIN/AVG	FG-FGA	FG%	3FG-3FGA	3FG%	FT-FTA	FT%	OFF	DEF	TOT	AVG	PF-FO	Α	TO	BLK	STL	PTS	AVG
2018-19	BYU	33-26	1147/34.8	199-441	.451	54-154	.351	108-149	.725	53	132	185	5.6	53-0	134	89	10	63	560	17.0
2020-21	BYU	25-25	862/34.5	172-384	.448	38-122	.311	63-84	.750	52	81	133	5.3	46-0	90	77	5	59	445	17.8
2021-22	BYU	30-30	947/31.6	209-422	.495	22-97	.227	110-132	.833	61	116	177	5.9	53-0	134	81	7	70	550	18.3
2022-23	UT	36-36	1200/33.3	155-372	.417	54-154	.351	94-109	.862	55	99	154	4.3	86-0	96	84	17	56	458	12.7
2023-24	UT	30-30	921/30.7	112-262	.427	46-124	.371	20-25	.800	19	82	101	3.4	52-0	75	62	3	46	290	9.7
TOTAL F	OR UT	66-66	2121/32.1	267-634	.421	100-278	.360	114-134	.851	74	181	255	3.9	138-0	171	146	20	102	748	11.3
тот	AL	154-147	5077/33.0	847-1881	.450	214-651	.329	395-499	.792	240	510	750	4.9	290-0	529	393	42	294	2303	15.0



2023-24 Game Highs

11/8/23)

Career Highs

Free Throws......2 (Liberty, 11/12/23)

Points......30 (Iowa St. 3/12/22)

#3 · RORI HARMON

Jr. • G • 5-6

Houston, Texas • Cypress Creek Major: Applied Movement Science NOTES ON HARMON

- 2023-24 Preseason Big 12 Player of the Year
- 2023-24 Preseason AP Honorable Mention All-America
- 2023 Big 12 Defensive Player of the Year
- Set school record 7.4 assists per game in the 2022-23 season

2023-24 GAME-BY-GAME

#3 HARMON, Rori

				Tota	ıl	3-Pointe	ers	Free th	nrows	F	Rebo	unds	5							
Opponent	Date	GS	MIN	FG-FGA	PCT	3FG-3FGA	PCT	FT-FTA	PCT	OFF	DEF	тот	AVG	PF	Α	то	BLK	STL	PTS	AVG
Southern U.	11/08/2023	*	28:04	3-9	.333	1-4	.250	1-4	.250	0	7	7	7.0	0	9	2	0	4	8	8.0
Liberty	11/12/2023	*	35:54	6-14	.429	0-2	.000	2-3	.667	1	0	1	4.0	1	5	2	0	3	14	11.0
UT Arlington	11/14/2023	*	24:37	9-12	.750	0-0	.000	2-3	.667	1	5	6	4.7	1	7	1	0	4	20	14.0
Louisiana Tech	11/19/2023	*	30:23	4-9	.444	0-1	.000	0-0	.000	3	4	7	5.3	1	11	1	0	5	8	12.5
vs Arizona St.	11/23/2023	*	26:55	6-11	.545	1-2	.500	1-2	.500	2	3	5	5.2	1	7	0	0	0	14	12.8
vs High Point	11/24/2023	*	19:36	2-5	.400	0-0	.000	1-2	.500	0	2	2	4.7	1	6	0	0	4	5	11.5
vs South Fla.	11/25/2023	*	25:08	6-12	.500	1-2	.500	2-2	1.000	2	6	8	5.1	1	2	0	0	0	15	12.0
Oral Roberts	11/29/2023	*	25:14	5-12	.417	0-2	.000	0-2	.000	3	5	8	5.5	1	13	2	2	5	10	11.8
UConn	12/03/2023	*	39:27	9-17	.529	2-5	.400	7-8	.875	1	4	5	5.4	1	13	2	0	1	27	13.4
Long Beach St.	12/06/2023	*	21:39	7-10	.700	0-1	.000	3-4	.750	1	3	4	5.3	1	1	0	0	6	17	13.8
at Arizona	12/13/2023	*	39:20	7-15	.467	0-0	.000	5-6	.833	2	7	9	5.6	1	11	4	0	2	19	14.3
at UTRGV	12/20/2023	*	16:00	5-6	.833	2-3	.667	0-0	.000	0	5	5	5.6	2	8	0	0	3	12	14.1
Totals		12	332:17	69-132	.523	7-22	.318	24-36	.667	16	51	67	5.6	12	93	14	2	37	169	14.1

CAREER STATISTICS

HARMON, Rori

				Field G	oals	3-Poi	nt	F-Thro	ws		Rebo	unds							Sco	ring
SEASON	TEAM	GP-GS	MIN/AVG	FG-FGA	FG%	3FG-3FGA	3FG%	FT-FTA	FT%	OFF	DEF	TOT	AVG	PF-FO	Α	то	BLK	STL	PTS	AVG
2021-22	UT	36-34	1081/30.0	144-363	.397	22-69	.319	99-135	.733	26	134	160	4.4	92-2	180	80	1	86	409	11.4
2022-23	UT	31-31	1117/36.0	140-380	.368	8-51	.157	59-105	.562	34	129	163	5.3	55-2	228	99	8	72	347	11.2
2023-24	UT	12-12	332/27.7	69-132	.523	7-22	.318	24-36	.667	16	51	67	5.6	12-0	93	14	2	37	169	14.1
TOT	AL	79-77	2530/32.0	353-875	.403	37-142	.261	182-276	.659	76	314	390	4.9	159-4	501	193	11	195	925	11.7



2023-24 Game Highs

Career Highs

Points......24 (KU, 2/4/23) Rebounds...16 (ASU, 12/11/22) Assists.....4 (TCU, 2/11/23) Steals......4 (KU 2/4/23)

Field Goals....12 (KU, 2/4/23)

3-Point Field Goals..1 (CSUN 11/27/21)

Free Throws......5 (San Diego 12/19/21)

#5 · DEYONA GASTON

Sr. • F • 6-2

Pearland, Texas • Pearland Major: Physical Culture & Sports

NOTES ON GASTON

- 2023-24 Preseason All-Big 12
- 2023 First Team All-Big 12
- Increased scoring average from 7.1 ppg in 21-22 to 12.1 ppg in 22-23.
- Mother played basketball at Texas Southern

2023-24 GAME-BY-GAME

#5 GASTON, DeYona

				Tot	al	3-Point	ers	Free th	irows		Rebo	unds	5							
Opponent	Date	GS	MIN	FG-FGA	PCT	3FG-3FGA	PCT	FT-FTA	PCT	OFF	DEF	тот	AVG	PF	Α	то	BLK	STL	PTS	AVG
Long Beach St.	12/06/2023		13:48	3-5	.600	0-0	.000	3-4	.750	2	3	5	5.0	1	0	0	2	1	9	9.0
at Arizona	12/13/2023		02:53	1-1	1.000	0-0	.000	1-1	1.000	0	1	1	3.0	1	0	1	0	1	3	6.0
at UTRGV	12/20/2023		21:44	6-9	.667	0-0	.000	0-0	.000	3	1	4	3.3	2	0	1	0	0	12	8.0
Jackson St.	12/27/2023	*	20:41	5-7	.714	0-0	.000	3-5	.600	5	3	8	4.5	3	0	2	1	1	13	9.3
Baylor	12/30/2023		18:08	1-6	.167	0-0	.000	2-2	1.000	0	0	0	3.6	2	0	2	0	0	4	8.2
at Texas Tech	01/03/2024		29:39	8-13	.615	0-0	.000	1-1	1.000	6	5	11	4.8	2	2	2	3	1	17	9.7
at West Virginia	01/06/2024		09:39	0-6	.000	0-0	.000	0-0	.000	1	4	5	4.9	2	1	2	1	0	0	8.3
TCU	01/10/2024		10:25	1-1	1.000	0-0	.000	0-0	.000	1	0	1	4.4	2	1	2	1	0	2	7.5
at Kansas St.	01/13/2024	*	21:31	2-6	.333	0-0	.000	0-2	.000	2	0	2	4.1	3	0	3	1	0	4	7.1
at Baylor	02/01/2024		08:15	2-3	.667	0-0	.000	0-0	.000	0	3	3	4.0	2	0	1	0	0	4	6.8
Kansas St.	02/04/2024		22:51	4-4	1.000	0-0	.000	0-0	.000	0	2	2	3.8	1	0	2	0	3	8	6.9
at TCU	02/10/2024		20:43	4-7	.571	0-0	.000	1-2	.500	2	2	4	3.8	1	0	0	1	2	9	7.1
at Houston	02/14/2024		24:34	9-15	.600	0-0	.000	3-3	1.000	4	4	8	4.2	1	0	0	0	0	21	8.2
Iowa St.	02/17/2024		17:23	4-5	.800	0-0	.000	0-0	.000	0	2	2	4.0	1	1	0	1	2	8	8.1
Texas Tech	02/21/2024		19:44	4-11	.364	0-0	.000	4-5	.800	0	1	1	3.8	4	0	2	1	0	12	8.4
at UCF	02/24/2024		21:38	6-6	1.000	0-0	.000	0-0	.000	2	0	2	3.7	3	0	3	0	1	12	8.6
at Oklahoma	02/28/2024		22:11	2-7	.286	0-0	.000	3-4	.750	1	5	6	3.8	2	2	3	3	0	7	8.5
Totals		2	305:46	62-112	.554	0-0	.000	21-29	.724	29	36	65	3.8	33	7	26	15	12	145	8.5

CAREER STATISTICS

GASTON, Deyona

		-		Field G	oals	3-Poi	nt	F-Thro	ws		Rebo	unds							Sco	ring
SEASON	TEAM	GP-GS	MIN/AVG	FG-FGA	FG%	3FG-3FGA	3FG%	FT-FTA	FT%	OFF	DEF	TOT	AVG	PF-FO	Α	то	BLK	STL	PTS	AVG
2020-21	UT	11-3	188/17.1	32-70	.457	0-2	.000	9-18	.500	23	29	52	4.7	27-0	2	17	21	7	73	6.6
2021-22	UT	34-28	625/18.4	98-189	.519	1-2	.500	43-63	.683	51	73	124	3.6	80-3	10	38	28	26	240	7.1
2022-23	UT	36-32	917/25.5	183-355	.515	0-1	.000	71-103	.689	84	123	207	5.8	94-3	39	56	40	35	437	12.1
2023-24	UT	17-2	306/18.0	62-112	.554	0-0	.000	21-29	.724	29	36	65	3.8	33-0	7	26	15	12	145	8.5
TOTA	AL	98-65	2035/20.8	375-726	.517	1-5	.200	144-213	.676	187	261	448	4.6	234-6	58	137	104	80	895	9.1



2023-24 Game Highs

Assists......1 (U1 Ariington, 11/14/23)

11/14/23)

Steals.....

Blocks......1 (UT Arlington, 11/14/23)

Field Goals......

3-Point Field Goals......

Free Throws.....

Career Highs

Assists......1 (UT Arlington,

11/14/23)

Steals.....

Blocks.....1 (UT Arlington,

11/14/23)

Field Goals......

3-Point Field Goals.....

Free Throws.....

#8 · TIONNA HERRON

Fr. • C • 6-4
DeSoto, Texas • DeSoto
Major: Public Health

NOTES ON HERRON

- Joined the team this summer from Kentucky.
- Underwent open heart surgery prior to freshman year at Kentucky.
- Nicknamed Tree because of her size.
- Teammates at DeSoto with Amina Muhammad. Also childhood friend with Amina

2023-24 GAME-BY-GAME

#8 HERRON, Tionna

,				Tot	al	3-Pointe	ers	Free th	rows		Rebo	und	5							
Opponent	Date	GS	MIN	FG-FGA	PCT	3FG-3FGA	PCT	FT-FTA	PCT	OFF	DEF	тот	AVG	PF	A	то	BLK	STL	PTS	AVG
Southern U.	11/08/2023		00:49	0-0	.000	0-0	.000	0-0	.000	0	0	0	0.0	0	0	0	0	0	0	0.0
Liberty	11/12/2023		02:02	0-1	.000	0-0	.000	0-0	.000	0	1	1	0.5	2	0	0	0	0	0	0.0
UT Arlington	11/14/2023		11:47	3-5	.600	0-0	.000	0-0	.000	2	1	3	1.3	1	1	0	1	0	6	2.0
Louisiana Tech	11/19/2023		04:48	0-0	.000	0-0	.000	0-0	.000	0	0	0	1.0	0	0	0	0	0	0	1.5
vs High Point	11/24/2023		02:34	0-1	.000	0-0	.000	1-2	.500	1	1	2	1.2	0	0	0	0	0	1	1.4
vs South Fla.	11/25/2023		01:21	0-0	.000	0-0	.000	0-0	.000	0	0	0	1.0	0	0	0	0	0	0	1.2
Oral Roberts	11/29/2023		02:45	1-1	1.000	0-0	.000	0-0	.000	0	0	0	0.9	1	0	0	0	0	2	1.3
Long Beach St.	12/06/2023		07:33	1-3	.333	0-0	.000	1-2	.500	2	0	2	1.0	0	0	0	1	1	3	1.5
at UTRGV	12/20/2023		00:24	1-1	1.000	0-0	.000	0-0	.000	0	0	0	0.9	0	0	0	0	0	2	1.6
Kansas	01/16/2024		02:33	1-1	1.000	0-0	.000	0-0	.000	0	0	0	8.0	1	0	0	0	0	2	1.6
Cincinnati	01/27/2024		00:34	0-0	.000	0-0	.000	0-0	.000	0	0	0	0.7	0	0	0	0	0	0	1.5
Totals		0	37:10	7-13	.538	0-0	.000	2-4	.500	5	3	8	0.7	5	1	0	2	1	16	1.5

CAREER STATISTICS

HERRON, Tionna

				Field (Goals	3-Poi	nt	F-Thr	ows	R	ebo	unds						Scoring
SEASON	TEAM	GP-GS	MIN/AVG	FG-FGA	FG%	3FG-3FGA	3FG%	FT-FTA	FT%	OFF [)EF	TOT AVG	PF-FO	Α	TO I	3LK	STL	PTS AVG
2023-24	UT	11-0	37/3.4	7-13	.538	0-0	.000	2-4	.500	5	3	8 0.7	5-0	1	0	2	1	16 1.5
ТОТ	AL	11-0	37/3.4	7-13	.538	0-0	.000	2-4	.500	5	3	8 0.7	5-0	1	0	2	1	16 1.5



GAME AND CAREER HIGHS

3-Point FG....3 (KSU, 12/31/22) Free Throws........4 (HCU, 12/21/22)

#10 · SHAY HOLLE

Sr. • G • 6-0
Austin, Texas • Westlake
Major: Finance

NOTES ON HOLLE

- Graduated from McCombs Business school in 3 years. Now doing a masters in strategic communications.
- Father, Eric (who she shares a birthday with Sept. 5) played college football for Texas from 1980-83 and for the NFL's Kansas City Chiefs.
- Also competed in track and field at Westlake, where she holds several records in the sprints.

2023-24 GAME-BY-GAME

#10	HOLLE,	Shay
-----	--------	------

				Tota	al	3-Point	ers	Free to	hrows		Rebo	unds	5							
Opponent	Date	GS	MIN	FG-FGA	PCT	3FG-3FGA	PCT	FT-FTA	PCT	OFF	DEF	тот	AVG	PF	Α	то	BLK	STL	PTS	AVG
Southern U.	11/08/2023		26:43	3-9	.333	0-3	.000	1-4	.250	1	1	2	2.0	2	3	0	0	0	7	7.0
Liberty	11/12/2023		21:53	3-5	.600	0-2	.000	0-0	.000	1	2	3	2.5	1	5	2	0	1	6	6.5
UT Arlington	11/14/2023		28:47	7-10	.700	3-4	.750	0-2	.000	5	2	7	4.0	2	2	2	1	0	17	10.0
Louisiana Tech	11/19/2023		22:09	1-6	.167	0-2	.000	0-0	.000	0	1	1	3.3	0	3	0	0	0	2	8.0
vs Arizona St.	11/23/2023		25:59	3-5	.600	1-2	.500	2-2	1.000	0	1	1	2.8	1	1	0	1	0	9	8.2
vs High Point	11/24/2023		20:33	2-6	.333	0-2	.000	1-2	.500	0	0	0	2.3	3	2	3	0	1	5	7.7
vs South Fla.	11/25/2023		23:44	2-3	.667	0-0	.000	0-0	.000	0	1	1	2.1	0	1	1	0	0	4	7.1
Oral Roberts	11/29/2023		28:07	3-7	.429	0-0	.000	0-0	.000	1	3	4	2.4	1	3	2	0	1	6	7.0
UConn	12/03/2023		09:18	0-1	.000	0-1	.000	0-0	.000	1	1	2	2.3	1	1	0	0	0	0	6.2
Long Beach St.	12/06/2023		22:41	1-4	.250	0-2	.000	1-2	.500	2	0	2	2.3	2	1	1	0	1	3	5.9
at Arizona	12/13/2023		20:49	5-8	.625	0-2	.000	2-3	.667	0	2	2	2.3	3	2	2	0	0	12	6.5
at UTRGV	12/20/2023		21:00	4-5	.800	3-4	.750	0-0	.000	0	0	0	2.1	3	1	3	0	1	11	6.8
Jackson St.	12/27/2023	*	32:51	4-7	.571	2-4	.500	0-0	.000	1	3	4	2.2	1	2	1	1	2	10	7.1
Baylor	12/30/2023	*	40:00	6-7	.857	1-1	1.000	0-0	.000	2	2	4	2.4	2	1	2	1	1	13	7.5
at Texas Tech	01/03/2024	*	37:42	2-6	.333	0-2	.000	2-2	1.000	0	2	2	2.3	4	1	1	0	3	6	7.4
at West Virginia	01/06/2024	*	38:42	1-4	.250	0-1	.000	2-3	.667	1	2	3	2.4	4	1	1	0	1	4	7.2
TCU	01/10/2024	*	40:00	2-6	.333	2-3	.667	0-2	.000	0	2	2	2.4	3	0	0	1	1	6	7.1
at Kansas St.	01/13/2024	*	40:00	0-3	.000	0-3	.000	0-0	.000	0	1	1	2.3	2	0	1	1	0	0	6.7
Kansas	01/16/2024	*	29:01	3-5	.600	2-3	.667	0-0	.000	2	1	3	2.3	4	4	2	2	1	8	6.8
at Oklahoma St.	01/20/2024	*	32:04	3-4	.750	0-1	.000	1-1	1.000	1	2	3	2.4	4	1	3	1	2	7	6.8
Oklahoma	01/24/2024	*	40:00	10-12	.833	2-2	1.000	0-0	.000	1	0	1	2.3	3	1	0	2	0	22	7.5
Cincinnati	01/27/2024	*	39:26	2-7	.286	1-5	.200	4-6	.667	4	1	5	2.4	2	3	3	1	1	9	7.6
at Baylor	02/01/2024	*	40:00	1-4	.250	0-1	.000	0-1	.000	1	1	2	2.4	1	2	0	1	5	2	7.3
Kansas St.	02/04/2024	*	40:00	0-3	.000	0-2	.000	0-0	.000	0	2	2	2.4	4	6	0	0	0	0	7.0
at TCU	02/10/2024	*	31:51	4-9	.444	2-5	.400	4-4	1.000	1	2	3	2.4	2	4	1	0	0	14	7.3
at Houston	02/14/2024	*	40:00	3-5	.600	2-3	.667	0-1	.000	1	1	2	2.4	2	1	0	0	2	8	7.3
Iowa St.	02/17/2024	*	40:00	6-13	.462	3-8	.375	1-2	.500	0	4	4	2.4	3	6	0	0	3	16	7.7
Texas Tech	02/21/2024	*	30:25	2-6	.333	1-4	.250	0-0	.000	2	3	5	2.5	1	3	2	1	0	5	7.6
at UCF	02/24/2024	*	37:25	6-7	.857	2-3	.667	0-0	.000	1	3	4	2.6	2	1	1	1	0	14	7.8
at Oklahoma	02/28/2024	*	36:35	3-4	.750	1-2	.500	0-0	.000	0	1	1	2.5	4	2	2	0	0	7	7.8
Totals		18	937:45	92-181	.508	28-77	.364	21-37	.568	29	47	76	2.5	67	64	36	15	27	233	7.8

CAREER STATISTICS

HOLLE, Shay

		_		Field G	oals	3-Poir	nt	F-Thre	ows		Rebo	unds							Sco	ring
SEASON	TEAM	GP-GS	MIN/AVG	FG-FGA	FG%	3FG-3FGA	3FG%	FT-FTA	FT%	OFF	DEF	TOT	AVG	PF-FO	Α	то	BLK	STL	PTS	AVG
2020-21	UT	23-0	172/7.5	10-32	.313	3-14	.214	3-7	.429	10	23	33	1.4	22-0	12	14	5	10	26	1.1
2021-22	UT	35-14	565/16.1	55-134	.410	9-33	.273	12-26	.462	30	37	67	1.9	36-0	17	31	13	13	131	3.7
2022-23	UT	36-14	914/25.4	80-195	.410	35-90	.389	19-31	.613	22	48	70	1.9	75-2	57	54	19	35	214	5.9
2023-24	UT	30-18	938/31.3	92-181	.508	28-77	.364	21-37	.568	29	47	76	2.5	67-0	64	36	15	27	233	7.8
тоти	AL	124-46	2588/20.9	237-542	.437	75-214	.350	55-101	.545	91	155	246	2.0	200-2	150	135	52	85	604	4.9



GAME AND CAREER HIGHS

2023-24 Game Highs

Career Highs

#13 · JORDANA CODIO

So. • G • 6-1

Winter Garden, Fla. • Montverde Academy Major: Business

NOTES ON CODIO

- Coming back from knee injury from high school and missed all of freshman season.
- No. 67 recruit in 2022 class.
- Daughter of two college basketball coaches.
- Nickname is Jordy

2023-24 GAME-BY-GAME

#13 CODIO, Jordana

				Tot	al	3-Point	ers	Free th	rows	1	Rebo	unds	5							
Opponent	Date	GS	MIN	FG-FGA	PCT	3FG-3FGA	PCT	FT-FTA	PCT	OFF	DEF	тот	AVG	PF	A	TO I	BLK	STL	PTS	AVG
Southern U.	11/08/2023		00:49	0-0	.000	0-0	.000	0-0	.000	0	0	0	0.0	0	0	0	0	0	0	0.0
Liberty	11/12/2023		02:02	0-1	.000	0-0	.000	0-0	.000	0	0	0	0.0	0	0	0	0	1	0	0.0
UT Arlington	11/14/2023		07:32	2-2	1.000	0-0	.000	0-0	.000	0	3	3	1.0	2	0	0	1	0	4	1.3
Louisiana Tech	11/19/2023		07:57	3-3	1.000	2-2	1.000	0-0	.000	1	1	2	1.3	0	0	1	0	0	8	3.0
vs Arizona St.	11/23/2023		06:21	1-1	1.000	1-1	1.000	0-0	.000	0	0	0	1.0	1	0	0	0	0	3	3.0
vs High Point	11/24/2023		06:05	1-1	1.000	1-1	1.000	0-0	.000	0	1	1	1.0	1	0	0	0	0	3	3.0
vs South Fla.	11/25/2023		03:22	0-0	.000	0-0	.000	0-0	.000	0	0	0	0.9	1	0	1	0	0	0	2.6
Oral Roberts	11/29/2023		05:44	2-3	.667	1-2	.500	0-0	.000	0	0	0	0.8	0	0	0	0	0	5	2.9
Long Beach St.	12/06/2023		09:18	1-4	.250	0-2	.000	1-2	.500	2	0	2	0.9	1	0	1	0	0	3	2.9
Jackson St.	12/27/2023		02:16	0-0	.000	0-0	.000	0-0	.000	0	0	0	0.8	1	0	0	0	0	0	2.6
at Texas Tech	01/03/2024		00:20	0-0	.000	0-0	.000	0-0	.000	0	0	0	0.7	0	0	0	0	0	0	2.4
Kansas	01/16/2024		03:04	0-1	.000	0-0	.000	0-0	.000	0	0	0	0.7	1	0	0	0	0	0	2.2
at TCU	02/10/2024		01:44	0-0	.000	0-0	.000	0-0	.000	0	0	0	0.6	0	0	0	0	1	0	2.0
at UCF	02/24/2024		02:35	0-0	.000	0-0	.000	0-0	.000	0	0	0	0.6	1	0	0	0	0	0	1.9
Totals		0	59:08	10-16	.625	5-8	.625	1-2	.500	3	5	8	0.6	9	0	3	1	2	26	1.9

CAREER STATISTICS

CODIO, Jordana

				Field G	ioals	3-Poir	nt	F-Thr	ows	R	lebo	unds							Sco	ring
SEASON 7	TEAM	GP-GS	MIN/AVG	FG-FGA	FG%	3FG-3FGA	3FG%	FT-FTA	FT%	OFF	DEF	TOT A	VG	PF-FO	Α	то	BLK	STL	PTS	AVG
2023-24	UT	14-0	59/4.2	10-16	.625	5-8	.625	1-2	.500	3	5	8 (0.6	9-0	0	3	1	2	26	1.9
TOTA	۱L	14-0	59/4.2	10-16	.625	5-8	.625	1-2	.500	3	5	8 (0.6	9-0	0	3	1	2	26	1.9



GAME AND CAREER HIGHS

2023-24 Game Highs

2022-23 Career Highs

Points17 (Baylor, 12/30/23)
Rebounds15 (TTU, 2/21/24)
Assists3 (Louisiana, 11/11/22)
Steals4 (Liberty, 11/12/23)
Blocks2 (ASU, 12/11/22)
Field Goals6 (Rutgers, 11/11/22)
3-Point FG
Free Throws4 (Liberty, 11/12/23)

#14 · AMINA MUHAMMAD

So. • F • 6-4
Desoto, Texas • Desoto
Major: Kinesiology

NOTES ON MUHAMMAD

- 2023 Big 12 All-Freshman Team selection
- No. 63 recruit in the nation and the No. 13 forward overall in her class according to ESPNW/HoopGurlz rankings.
- 2022 McDonald's All-American nominee
- Helped lead Desoto to the 2022 6A Texas State Championship

2023-24 GAME-BY-GAME

				Tot	al	3-Pointe	ers	Free th	irows		Rebo	ounds	5							
Opponent	Date	GS	MIN	FG-FGA	PCT	3FG-3FGA	PCT	FT-FTA	PCT	OFF	DEF	тот	AVG	PF	Α	то	BLK	STL	PTS	AVG
Southern U.	11/08/2023	*	31:47	6-8	.750	0-0	.000	2-6	.333	8	6	14	14.0	1	0	1	0	3	14	14.0
Liberty	11/12/2023	*	37:26	5-9	.556	0-0	.000	4-4	1.000	5	2	7	10.5	1	1	2	1	4	14	14.0
UT Arlington	11/14/2023	*	19:28	1-2	.500	0-0	.000	0-2	.000	3	2	5	8.7	2	2	0	0	0	2	10.0
Louisiana Tech	11/19/2023	*	20:04	4-5	.800	0-0	.000	4-6	.667	1	1	2	7.0	4	2	0	0	1	12	10.5
vs Arizona St.	11/23/2023	*	25:46	2-6	.333	0-0	.000	2-4	.500	4	2	6	6.8	3	2	3	0	2	6	9.6
vs High Point	11/24/2023	*	33:12	5-5	1.000	0-0	.000	2-3	.667	2	5	7	6.8	3	2	1	0	2	12	10.0
vs South Fla.	11/25/2023	*	28:35	3-5	.600	0-0	.000	2-2	1.000	3	4	7	6.9	4	1	1	0	0	8	9.7
Oral Roberts	11/29/2023	*	26:39	4-5	.800	0-0	.000	3-3	1.000	0	5	5	6.6	3	2	2	0	0	11	9.9
UConn	12/03/2023	*	33:34	6-8	.750	0-0	.000	3-4	.750	6	2	8	6.8	3	0	1	0	2	15	10.4
Long Beach St.	12/06/2023	*	11:34	2-4	.500	0-0	.000	1-3	.333	1	1	2	6.3	0	1	1	0	0	5	9.9
at Arizona	12/13/2023	*	28:17	2-3	.667	0-0	.000	0-2	.000	2	1	3	6.0	4	1	0	0	2	4	9.4
at UTRGV	12/20/2023	*	18:04	2-4	.500	0-0	.000	2-3	.667	2	2	4	5.8	3	3	1	0	1	6	9.1
Jackson St.	12/27/2023	*	24:00	3-5	.600	0-0	.000	1-1	1.000	1	2	3	5.6	2	3	2	0	1	7	8.9
Baylor	12/30/2023	*	29:59	6-9	.667	0-0	.000	5-10	.500	1	4	5	5.6	4	0	3	0	2	17	9.5
at Texas Tech	01/03/2024	*	13:03	0-4	.000	0-0	.000	0-0	.000	2	1	3	5.4	2	0	0	0	0	0	8.9
at West Virginia	01/06/2024	*	18:30	4-7	.571	0-0	.000	0-0	.000	1	5	6	5.4	0	1	2	0	2	8	8.8
TCU	01/10/2024	*	22:30	3-8	.375	0-0	.000	4-6	.667	3	4	7	5.5	2	0	1	0	2	10	8.9
at Kansas St.	01/13/2024		14:17	3-5	.600	0-0	.000	0-0	.000	1	2	3	5.4	2	0	1	0	0	6	8.7
Kansas	01/16/2024		15:16	4-8	.500	0-0	.000	1-2	.500	1	0	1	5.2	1	2	2	0	1	9	8.7
at Oklahoma St.	01/20/2024		09:20	0-1	.000	0-0	.000	0-0	.000	0	3	3	5.1	1	0	3	0	0	0	8.3
Oklahoma	01/24/2024		23:12	2-5	.400	0-0	.000	4-5	.800	2	3	5	5.0	3	0	2	0	1	8	8.3
Cincinnati	01/27/2024	*	30:37	2-7	.286	0-0	.000	0-0	.000	2	3	5	5.0	3	3	1	0	0	4	8.1
at Baylor	02/01/2024		11:01	1-2	.500	0-0	.000	0-0	.000	0	4	4	5.0	3	1	3	0	0	2	7.8
Kansas St.	02/04/2024		09:55	0-0	.000	0-0	.000	0-0	.000	0	0	0	4.8	2	0	0	0	0	0	7.5
at TCU	02/10/2024		18:13	3-7	.429	0-0	.000	0-2	.000	3	3	6	4.8	2	0	0	0	2	6	7.4
at Houston	02/14/2024		14:47	3-7	.429	0-0	.000	1-2	.500	4	0	4	4.8	3	1	2	0	0	7	7.4
lowa St.	02/17/2024		12:27	0-1	.000	0-0	.000	1-2	.500	2	1	3	4.7	0	0	0	0	0	1	7.2
Texas Tech	02/21/2024	*	34:48	6-8	.750	0-0	.000	4-9	.444	10	5	15	5.1	3	0	1	0	0	16	7.5
at UCF	02/24/2024	*	25:21	2-4	.500	0-0	.000	0-0	.000	1	0	1	5.0	2	0	1	0	1	4	7.4
at Oklahoma	02/28/2024		08:35	0-1	.000	0-0	.000	1-2	.500	0	3	3	4.9	5	0	1	0	1	1	7.2
Totals		20	650:17	84-153	.549	0-0	.000	47-83	.566	71	76	147	4.9	71	28	38	1	30	215	7.2

CAREER STATISTICS

MUHAMMAD, Amina

				Field G	oals	3-Poi	nt	F-Thre	ows		Rebo	unds							Sco	ring
SEASON	TEAM	GP-GS	MIN/AVG	FG-FGA	FG%	3FG-3FGA	3FG%	FT-FTA	FT%	OFF	DEF	TOT	AVG	PF-FO	Α	то	BLK	STL	PTS	AVG
2022-23	UT	36-0	672/18.7	60-124	.484	0-0	.000	22-50	.440	74	103	177	4.9	88-1	34	53	14	26	142	3.9
2023-24	UT	30-20	650/21.7	84-153	.549	0-0	.000	47-83	.566	71	76	147	4.9	71-1	28	38	1	30	215	7.2
тот	AL	66-20	1322/20.0	144-277	.520	0-0	.000	69-133	.519	145	179	324	4.9	159-2	62	91	15	56	357	5.4



2023-24 Game Highs

Points.....15 (ASU, 11/23/23)

Career Highs

Points......22 (Texas St. 11/22/21)

Rebounds14 (Kansas St. 2/3/21)
Assists3 (2X last Kansas St. 2/24/21)
Steals5 (Kansas St. 1/15/22)
Blocks6 (Georgia 12/2/21)
Field Goals9 (3X last Texas St. 11/22/21)
3-Point Field Goals1 (Baylor 2/10/21)

Free Throws......5 (ODU 11/27/21)

#20 · KHADIJA FAYE

Sr. • F • 6-4

Dakar, Senegal • Father Lopez Catholic HS (Fla.)/Texas Tech Major: Health Promotion & Behavioral Science

NOTES ON FAYE

- Second year at Texas after transferring from Texas Tech
- In win at then No. 9 Texas in the 21-22 season grabbed 11 rebounds and had three blocked shots
- Born in Senegal and is one of five siblings. First sport was soccer as a goalie.

2023-24 GAME-BY-GAME

#20 FAYE, Khadija

				Tot	al	3-Point	ers	Free ti	irows		Rebo	unds	5							
Opponent	Date	GS	MIN	FG-FGA	PCT	3FG-3FGA	PCT	FT-FTA	PCT	OFF	DEF	тот	AVG	PF	Α	то	BLK	STL	PTS	AVG
Southern U.	11/08/2023	*	17:25	2-4	.500	0-0	.000	2-2	1.000	3	2	5	5.0	1	0	1	2	1	6	6.0
Liberty	11/12/2023	*	17:45	2-5	.400	0-0	.000	1-2	.500	3	3	6	5.5	1	1	0	1	4	5	5.5
UT Arlington	11/14/2023		11:17	5-9	.556	0-0	.000	0-0	.000	4	1	5	5.3	0	0	2	0	1	10	7.0
Louisiana Tech	11/19/2023		14:49	1-5	.200	0-0	.000	3-3	1.000	2	2	4	5.0	1	0	2	0	0	5	6.5
vs Arizona St.	11/23/2023		28:53	5-7	.714	0-0	.000	5-8	.625	5	2	7	5.4	1	0	0	2	3	15	8.2
vs High Point	11/24/2023		19:35	4-5	.800	0-0	.000	2-2	1.000	3	5	8	5.8	1	0	2	1	2	10	8.5
vs South Fla.	11/25/2023		05:17	0-0	.000	0-0	.000	0-0	.000	0	2	2	5.3	2	0	0	1	1	0	7.3
UConn	12/03/2023		10:29	2-4	.500	0-0	.000	0-0	.000	1	0	1	4.8	4	0	1	0	0	4	6.9
Long Beach St.	12/06/2023		13:16	3-3	1.000	0-0	.000	4-8	.500	2	5	7	5.0	0	0	2	1	1	10	7.2
at Arizona	12/13/2023		15:28	2-3	.667	0-0	.000	1-2	.500	2	2	4	4.9	2	0	0	0	1	5	7.0
at UTRGV	12/20/2023	*	16:29	2-6	.333	0-0	.000	4-4	1.000	4	1	5	4.9	1	1	0	1	1	8	7.1
Jackson St.	12/27/2023		19:58	5-8	.625	0-0	.000	4-5	.800	1	4	5	4.9	2	0	1	2	0	14	7.7
Baylor	12/30/2023	*	21:13	1-2	.500	0-0	.000	0-2	.000	2	2	4	4.8	3	0	3	1	0	2	7.2
at Texas Tech	01/03/2024	*	10:21	1-3	.333	0-0	.000	3-4	.750	1	0	1	4.6	4	1	3	0	1	5	7.1
at West Virginia	01/06/2024	*	15:59	2-2	1.000	0-0	.000	4-4	1.000	1	1	2	4.4	5	0	1	1	1	8	7.1
TCU	01/10/2024	*	09:33	1-5	.200	0-0	.000	4-4	1.000	3	0	3	4.3	0	0	0	0	1	6	7.1
Kansas	01/16/2024		25:08	6-11	.545	0-0	.000	2-2	1.000	3	5	8	4.5	4	1	5	2	1	14	7.5
at Oklahoma St.	01/20/2024		05:15	0-0	.000	0-0	.000	0-0	.000	0	0	0	4.3	3	0	1	0	0	0	7.1
Oklahoma	01/24/2024		08:31	1-3	.333	0-0	.000	0-0	.000	0	1	1	4.1	2	0	0	1	0	2	6.8
Cincinnati	01/27/2024		06:20	0-2	.000	0-0	.000	4-4	1.000	1	3	4	4.1	1	1	0	0	0	4	6.7
at Oklahoma	02/28/2024		03:25	0-0	.000	0-0	.000	0-0	.000	0	0	0	3.9	0	0	0	0	0	0	6.3
Totals		7	296:26	45-87	.517	0-0	.000	43-56	.768	41	41	82	3.9	38	5	24	16	19	133	6.3

CAREER STATISTICS

FAYE, Khadija

	.,		,~																		
					Field G	oals	3-Poii	nt	F-Thro	ws		Rebo	unds							Sco	ring
SEAS	ON .	TEAM	GP-GS	MIN/AVG	FG-FGA	FG%	3FG-3FGA	3FG%	FT-FTA	FT%	OFF	DEF	TOT	AVG	PF-FO	Α	то	BLK	STL	PTS	AVG
2020-	21	TTU	19-15	301/15.8	48-101	.475	0-1	.000	11-22	.500	42	52	94	4.9	57-2	17	26	20	10	107	5.6
2021-	22	TTU	19-9	345/18.1	48-112	.429	0-0	.000	26-39	.667	47	69	116	6.1	44-2	7	37	24	15	122	6.4
2022-	23	UT	36-27	537/14.9	76-140	.543	0-0	.000	61-88	.693	88	96	184	5.1	97-2	17	39	34	37	213	5.9
2023-	24	UT	21-7	296/14.1	45-87	.517	0-0	.000	43-56	.768	41	41	82	3.9	38-1	5	24	16	19	133	6.3
TOTA	L FC	R UT	57-34	834/14.6	121-227	.533	0-0	.000	104-144	.722	129	137	266	4.7	135-3	22	63	50	56	346	6.1
T	ОТА	L	95-58	1479/15.6	217-440	.493	0-1	.000	141-205	.688	218	258	476	5.0	236-7	46	126	94	81	575	6.1



2023-24 Game Highs

Career Highs

#21 · GISELLA MAUL

Fr. • G • 5-11
Cedar Park, Texas • Cedar Park
Major: Accounting

NOTES ON MAUL

- Coming back from ACL injury.
- Led Cedar Park to first ever HS state championship in 2020-21 season.
- 2021-22 Texas Gatorade Player of the Year.
- No. 38 ranked recruit in 2023 class.

2023-24 GAME-BY-GAME

#21 MAUL, Gisella

				Tot	al	3-Point	ers	Free th	irows	ı	Rebo	unds	5							
Opponent	Date	GS	MIN	FG-FGA	PCT	3FG-3FGA	PCT	FT-FTA	PCT	OFF	DEF	тот	AVG	PF	Α	то	BLK	STL	PTS	AVG
Southern U.	11/08/2023		11:56	3-6	.500	3-5	.600	0-0	.000	0	0	0	0.0	1	2	2	0	0	9	9.0
Liberty	11/12/2023		04:06	0-1	.000	0-1	.000	0-0	.000	0	1	1	0.5	0	0	0	0	1	0	4.5
UT Arlington	11/14/2023		15:03	0-6	.000	0-2	.000	0-0	.000	3	0	3	1.3	0	3	4	1	2	0	3.0
Louisiana Tech	11/19/2023		15:54	0-4	.000	0-2	.000	0-0	.000	0	1	1	1.3	1	1	0	0	0	0	2.3
vs Arizona St.	11/23/2023		14:08	1-4	.250	1-1	1.000	0-0	.000	0	1	1	1.2	1	3	0	0	0	3	2.4
vs High Point	11/24/2023		19:12	3-6	.500	2-3	.667	1-2	.500	1	4	5	1.8	1	3	1	0	0	9	3.5
vs South Fla.	11/25/2023		14:54	2-5	.400	2-3	.667	0-0	.000	0	1	1	1.7	0	1	1	0	0	6	3.9
Oral Roberts	11/29/2023		12:56	3-6	.500	1-3	.333	0-0	.000	0	1	1	1.6	0	2	0	0	0	7	4.3
Long Beach St.	12/06/2023		18:21	1-2	.500	1-2	.500	0-0	.000	0	4	4	1.9	2	2	3	0	0	3	4.1
at UTRGV	12/20/2023		14:36	1-5	.200	1-2	.500	0-0	.000	0	1	1	1.8	1	6	0	0	0	3	4.0
Jackson St.	12/27/2023		04:29	1-1	1.000	0-0	.000	3-5	.600	0	1	1	1.7	1	0	1	1	0	5	4.1
at Texas Tech	01/03/2024		07:14	1-2	.500	1-2	.500	1-2	.500	0	0	0	1.6	0	0	0	0	2	4	4.1
at West Virginia	01/06/2024		01:18	0-0	.000	0-0	.000	0-0	.000	0	0	0	1.5	0	0	0	0	0	0	3.8
at Kansas St.	01/13/2024		04:40	1-1	1.000	0-0	.000	0-0	.000	0	0	0	1.4	1	0	0	0	1	2	3.6
Kansas	01/16/2024		04:33	1-1	1.000	0-0	.000	2-2	1.000	0	0	0	1.3	0	0	1	0	0	4	3.7
Oklahoma	01/24/2024		06:15	0-0	.000	0-0	.000	0-0	.000	0	1	1	1.3	1	0	0	0	0	0	3.4
Cincinnati	01/27/2024		00:34	0-0	.000	0-0	.000	0-0	.000	0	0	0	1.2	0	0	0	0	0	0	3.2
Kansas St.	02/04/2024		02:49	0-1	.000	0-0	.000	0-0	.000	0	0	0	1.1	0	0	0	0	0	0	3.1
at TCU	02/10/2024		13:50	1-3	.333	0-2	.000	0-0	.000	3	2	5	1.3	0	3	0	0	1	2	3.0
at Houston	02/14/2024		10:18	0-1	.000	0-1	.000	0-0	.000	0	0	0	1.3	0	1	0	0	0	0	2.9
Texas Tech	02/21/2024		20:29	1-3	.333	0-2	.000	1-2	.500	0	1	1	1.2	1	4	0	1	0	3	2.9
at UCF	02/24/2024		08:57	0-0	.000	0-0	.000	0-0	.000	0	0	0	1.2	2	0	1	0	0	0	2.7
Totals		0	226:32	20-58	.345	12-31	.387	8-13	.615	7	19	26	1.2	13	31	14	3	7	60	2.7

CAREER STATISTICS

MAUL, Gisella

			Field G	ioals	3-Poi	nt	F-Thr	ows	ı	Rebo	unds	5						Sco	ring
SEASON TEAM	GP-GS	MIN/AVG	FG-FGA	FG%	3FG-3FGA	3FG%	FT-FTA	FT%	OFF	DEF	тот	AVG	PF-FO	Α	то	BLK	STL	PTS	AVG
2023-24 UT	22-0	227/10.3	20-58	.345	12-31	.387	8-13	.615	7	19	26	1.2	13-0	31	14	3	7	60	2.7
TOTAL	22-0	227/10.3	20-58	.345	12-31	.387	8-13	.615	7	19	26	1.2	13-0	31	14	3	7	60	2.7



#23 · AALIYAH MOORE

Jr. • F • 6-1
Moore, Okla. • Moore
Major: Communication & Leadership

NOTES ON MOORE

- Nickname is AMO
- Played 9 games in 2022-23 season before tearing her ACL.
- 2X Oklahoma Gatorade Player of the Year
- Participated in USA Basketball U23 3X3 Nations League Final in Romania

2023-24 Game Highs

Points18 (TTU, 1/3	/24)
Rebounds12 (TTU, 1/3	/24)
Assists3 (KU, 1/16/2	24)
Steals3 (KSU, 1/1	3/24)
Blocks1 (USF, 11/25,	/23)
Field Goals8 (TTU, 1/3	3/24)
3-Point Field Goals1 (UTR	GV,
12/20/23	
Free Throws8 (UC, 1/27/	24)

Career Highs

Points21 (2X last Lo	ouisville 11/20/22)
Rebounds1	5 (UTRGV 1/9/22)
Assists4	(Rutgers 11/21/22)
Steals	3 (KSU,
1/13/24)	
Blocks2 (2X las	t Ohio St. 3/25/22)
Field Goals	9 (Utah 3/20/22)
3-Point Field Goals	NA
Free Throws10	(Fairfield 3/18/22)

2023-24 GAME-BY-GAME

				Tot	al	3-Point	ers	Free ti	hrows		Rebo	unds	;							
Opponent	Date	GS	MIN	FG-FGA	PCT	3FG-3FGA	PCT	FT-FTA	PCT	OFF	DEF	TOT	AVG	PF	Α	то	BLK	STL	PTS	AVG
vs High Point	11/24/2023		12:21	6-7	.857	0-0	.000	1-4	.250	1	1	2	2.0	2	2	1	0	1	13	13.0
vs South Fla.	11/25/2023		15:24	1-2	.500	0-0	.000	2-3	.667	0	2	2	2.0	2	1	3	1	1	4	8.5
Oral Roberts	11/29/2023		15:06	4-12	.333	0-0	.000	1-2	.500	4	2	6	3.3	2	0	3	0	1	9	8.7
UConn	12/03/2023		12:09	1-4	.250	0-0	.000	0-0	.000	1	0	1	2.8	2	0	2	0	0	2	7.0
Long Beach St.	12/06/2023		14:38	2-3	.667	0-0	.000	0-2	.000	2	2	4	3.0	3	0	4	0	1	4	6.4
at Arizona	12/13/2023		08:50	1-1	1.000	1-1	1.000	2-2	1.000	0	1	1	2.7	2	1	0	0	0	5	6.2
at UTRGV	12/20/2023		23:19	3-6	.500	1-2	.500	5-6	.833	2	7	9	3.6	2	2	1	1	2	12	7.0
Jackson St.	12/27/2023		15:21	2-3	.667	0-0	.000	3-3	1.000	1	3	4	3.6	5	0	2	0	1	7	7.0
Baylor	12/30/2023		10:40	3-4	.750	0-0	.000	0-1	.000	2	1	3	3.6	0	1	1	0	0	6	6.9
at Texas Tech	01/03/2024		26:57	8-10	.800	0-0	.000	2-3	.667	3	9	12	4.4	2	0	1	1	1	18	8.0
at West Virginia	01/06/2024		14:44	5-7	.714	0-0	.000	2-2	1.000	2	3	5	4.5	3	0	3	0	0	12	8.4
TCU	01/10/2024		16:12	2-2	1.000	0-0	.000	2-2	1.000	0	2	2	4.3	0	0	0	0	0	6	8.2
at Kansas St.	01/13/2024	*	26:22	5-10	.500	0-0	.000	5-5	1.000	4	2	6	4.4	1	1	1	0	3	15	8.7
Kansas	01/16/2024	*	24:44	7-7	1.000	1-1	1.000	2-4	.500	1	3	4	4.4	0	3	0	0	1	17	9.3
at Oklahoma St.	01/20/2024	*	30:40	7-14	.500	0-0	.000	3-4	.750	2	6	8	4.6	4	2	1	0	0	17	9.8
Oklahoma	01/24/2024	*	26:16	4-12	.333	0-1	.000	3-6	.500	3	5	8	4.8	4	1	1	0	0	11	9.9
Cincinnati	01/27/2024	*	34:54	4-14	.286	0-2	.000	8-11	.727	2	5	7	4.9	1	2	1	0	1	16	10.2
at Baylor	02/01/2024	*	33:02	8-16	.500	0-2	.000	3-5	.600	3	4	7	5.1	4	2	5	0	0	19	10.7
Kansas St.	02/04/2024	*	30:05	2-8	.250	0-2	.000	6-10	.600	4	11	15	5.6	2	0	1	0	0	10	10.7
at TCU	02/10/2024	*	21:47	4-6	.667	0-0	.000	1-3	.333	0	3	3	5.5	1	1	1	0	1	9	10.6
at Houston	02/14/2024	*	25:13	4-7	.571	0-0	.000	4-6	.667	3	5	8	5.6	3	1	5	0	2	12	10.7
Iowa St.	02/17/2024	*	27:33	5-10	.500	0-0	.000	2-2	1.000	1	6	7	5.6	3	0	1	0	0	12	10.7
Texas Tech	02/21/2024		01:58	0-1	.000	0-0	.000	0-0	.000	0	1	1	5.4	0	0	0	0	0	0	10.3
at UCF	02/24/2024		14:39	2-3	.667	0-0	.000	3-5	.600	0	3	3	5.3	1	1	0	0	0	7	10.1
at Oklahoma	02/28/2024	*	23:22	4-6	.667	0-0	.000	1-2	.500	2	5	7	5.4	5	1	2	0	0	9	10.1
Totals		11	506:16	94-175	.537	3-11	.273	61-93	.656	43	92	135	5.4	54	22	40	3	16	252	10.1

CAREER STATISTICS

MOORE, Aaliyah

				Field G	oals	3-Poii	nt	F-Thro	ws		Rebo	unds							Sco	ring
SEASO	N TEAI	4 GP-GS	MIN/AVG	FG-FGA	FG%	3FG-3FGA	3FG%	FT-FTA	FT%	OFF	DEF	TOT	AVG	PF-FO	Α	то	BLK	STL	PTS	AVG
2021-2	2 UT	28-9	362/12.9	58-113	.513	0-4	.000	52-70	.743	41	46	87	3.1	62-2	7	30	6	14	168	6.0
2022-2	3 UT	9-9	186/20.7	34-61	.557	0-1	.000	33-46	.717	16	27	43	4.8	23-1	16	27	3	4	101	11.2
2023-2	4 UT	25-11	506/20.3	94-175	.537	3-11	.273	61-93	.656	43	92	135	5.4	54-2	22	40	3	16	252	10.1
ТО	TAL	62-29	1055/17.0	186-349	.533	3-16	.188	146-209	.699	100	165	265	4.3	139-5	45	97	12	34	521	8.4



#25 · SARAH GRAVES

So. • G • 5-9 Keller, Texas • Keller Major: Finance

NOTES ON GRAVES

- Walk on, was put on scholarship prior to 2023-24 season.
- HS record holder for charges taken.
- Came into gym at 5AM to shoot in the summer with Rori Harmon.

2023-24 GAME-BY-GAME

2023-24 Game Highs

Points6 (1	UTRGV, 12/20/23)
Rebounds	
Assists1	(UTRGV, 12/20/23)
Steals	
Blocks	
Field Goals2	(UTRGV, 12/20/23)
3-Point FG	2 (UTRGV, 12/20/23)
Free Throws	

Career Highs

Points	6 (UTRGV, 12/20/23)
Rebounds	
Assists	1 (UTRGV, 12/20/23)
Steals	••
Blocks	
Field Goals	2 (UTRGV, 12/20/23)
3-Point FG	2 (UTRGV, 12/20/23)
Free Throws	

#25 GRAVES, Sarah

				Tot	al	3-Point	ers	Free th	rows	F	Rebo	unds	5							
Opponent	Date	GS	MIN	FG-FGA	PCT	3FG-3FGA	PCT	FT-FTA	PCT	OFF	DEF	тот	AVG	PF	Α	то	BLK	STL	. PTS	AVG
at UTRGV	12/20/2023		05:43	2-2	1.000	2-2	1.000	0-0	.000	0	0	0	0.0	0	1	0	0	0	6	6.0
Totals		0	05:43	2-2	1.000	2-2	1.000	0-0	.000	0	0	0	0.0	0	1	0	0	0	6	6.0

CAREER STATISTICS

GRAVES, Sarah

				Field (Goals	3-Poi	nt	F-Thr	ows	1	Rebo	und	S						Scoring
SEASON	TEAM	GP-GS	MIN/AVG	FG-FGA	FG%	3FG-3FGA	3FG%	FT-FTA	FT%	OFF	DEF	тот	AVG	PF-FO	A	то	BLK	STL	PTS AVG
2022-23	UT	1-0	1/1.1	0-0	.000	0-0	.000	0-0	.000	0	0	0	0.0	0-0	0	0	0	0	0.0
2023-24	UT	1-0	6/5.7	2-2	1.000	2-2	1.000	0-0	.000	0	0	0	0.0	0-0	1	0	0	0	6 6.0
TOTA	AL	2-0	7/3.4	2-2	1.000	2-2	1.000	0-0	.000	0	0	0	0.0	0-0	1	0	0	0	6 3.0



2023-24 Game Highs

Points..16 (Long Beach St. 12/4/23) Rebounds..9 (High Point, 11/24/23) Assists.....4 (UT Arlington, 11/14/23)

Steals.....2 (LA Tech, 1/19/23)

Blocks....2 (ORU, 11/29/23)

Field Goals......7 (Long Beach St, 12/4/34)

3-Point Field Goals.....

Free Throws......3 (LA Tech, 1/19/23)

2022-23 Career Highs

Points......16 (2X last Long Beach St. 12/4/23)

Rebounds.....9 (Marquette, 11/19/22)

Assists......4 (Louisville, 11/20/22)

Steals.....4 (HCU, 12/21/22)

Blocks.....

Field Goals......7 (Long Beach St.

12/4/23)

3-Point Field Goals.....

Free Throws......8 Louisiana, 11/11/22)

#32 · NDJAKALENGA MWENENTANDA

So. • G • 6-2
Sioux Falls, S.D. • Washinton HS

Major: African & African Diaspora Studies

NOTES ON MWENENTANDA

- Mother Mamissa played at Old Dominion and represented Congo in 1996 Olympics.
- 2022 South Dakota Gatorade Player of the Year

2023-24 GAME-BY-GAME

#32 MWENENTANDA, Ndjakalenga

				Tot	al	3-Point	ers	Free ti	irows		Rebo	unds	5							
Opponent	Date	GS	MIN	FG-FGA	PCT	3FG-3FGA	PCT	FT-FTA	PCT	OFF	DEF	тот	AVG	PF	Α	то	BLK :	STL	PTS	AVG
Southern U.	11/08/2023		13:51	2-5	.400	0-0	.000	1-2	.500	0	1	1	1.0	1	1	1	0	0	5	5.0
Liberty	11/12/2023		09:31	2-5	.400	0-1	.000	1-2	.500	0	0	0	0.5	1	2	1	0	0	5	5.0
UT Arlington	11/14/2023		20:32	3-9	.333	0-1	.000	0-0	.000	2	2	4	1.7	3	4	1	1	1	6	5.3
Louisiana Tech	11/19/2023		23:50	6-9	.667	0-0	.000	3-3	1.000	4	2	6	2.8	4	2	3	0	2	15	7.8
vs Arizona St.	11/23/2023		18:01	3-11	.273	0-0	.000	4-6	.667	2	1	3	2.8	0	1	1	0	1	10	8.2
vs High Point	11/24/2023		21:00	3-7	.429	0-0	.000	1-3	.333	2	7	9	3.8	1	0	2	1	0	7	8.0
vs South Fla.	11/25/2023		14:39	5-7	.714	0-0	.000	0-0	.000	0	0	0	3.3	2	3	0	0	0	10	8.3
Oral Roberts	11/29/2023		11:32	0-2	.000	0-0	.000	2-2	1.000	0	0	0	2.9	2	0	1	2	0	2	7.5
UConn	12/03/2023		04:44	0-1	.000	0-0	.000	0-0	.000	1	0	1	2.7	1	0	0	0	0	0	6.7
Long Beach St.	12/06/2023		23:09	7-11	.636	0-0	.000	2-2	1.000	3	2	5	2.9	3	2	4	0	1	16	7.6
at Arizona	12/13/2023		03:21	0-0	.000	0-0	.000	0-0	.000	0	0	0	2.6	0	0	1	0	1	0	6.9
at UTRGV	12/20/2023		19:22	4-9	.444	0-0	.000	2-2	1.000	1	2	3	2.7	0	0	2	0	0	10	7.2
Jackson St.	12/27/2023		15:01	1-1	1.000	1-1	1.000	1-2	.500	0	2	2	2.6	2	0	1	2	2	4	6.9
Baylor	12/30/2023		06:37	0-3	.000	0-1	.000	0-0	.000	0	0	0	2.4	0	0	1	0	0	0	6.4
at Texas Tech	01/03/2024		02:18	0-0	.000	0-0	.000	0-0	.000	0	1	1	2.3	1	0	0	0	0	0	6.0
TCU	01/10/2024		01:46	0-0	.000	0-0	.000	0-0	.000	0	0	0	2.2	0	0	0	0	0	0	5.6
Kansas	01/16/2024		15:16	2-3	.667	0-0	.000	1-4	.250	1	1	2	2.2	1	1	0	1	0	5	5.6
at Oklahoma St.	01/20/2024		07:56	0-1	.000	0-0	.000	0-0	.000	0	1	1	2.1	0	0	0	0	0	0	5.3
Oklahoma	01/24/2024		02:35	0-1	.000	0-0	.000	0-0	.000	0	0	0	2.0	0	0	1	0	0	0	5.0
Cincinnati	01/27/2024		13:56	3-3	1.000	0-0	.000	2-2	1.000	1	2	3	2.1	1	1	1	0	1	8	5.2
at Baylor	02/01/2024		16:33	2-4	.500	0-1	.000	0-0	.000	0	1	1	2.0	3	2	1	0	0	4	5.1
Kansas St.	02/04/2024		13:32	3-6	.500	1-1	1.000	0-1	.000	1	0	1	2.0	1	0	0	0	0	7	5.2
at TCU	02/10/2024		09:15	1-2	.500	0-0	.000	0-0	.000	0	2	2	2.0	2	1	1	1	0	2	5.0
at Houston	02/14/2024		04:11	1-2	.500	0-0	.000	0-0	.000	0	0	0	1.9	0	0	0	0	0	2	4.9
Iowa St.	02/17/2024		02:16	1-1	1.000	0-0	.000	0-0	.000	0	0	0	1.8	1	0	1	0	0	2	4.8
Texas Tech	02/21/2024		03:37	0-1	.000	0-0	.000	0-0	.000	1	1	2	1.8	1	0	2	0	0	0	4.6
at UCF	02/24/2024		05:13	0-3	.000	0-1	.000	0-0	.000	0	0	0	1.7	0	1	0	0	0	0	4.4
at Oklahoma	02/28/2024		03:25	0-0	.000	0-0	.000	0-0	.000	0	0	0	1.7	0	0	0	0	0	0	4.3
Totals		0	307:00	49-107	.458	2-7	.286	20-31	.645	19	28	47	1.7	31	21	26	8	9	120	4.3

CAREER STATISTICS

MWENENTANDA, Ndjakalenga

			Tajakaic	9																
				Field G	oals	3-Poi	nt	F-Thr	ows	I	Rebo	ounds	;						Sco	ring
SEASON	I TEAM	GP-GS	MIN/AVG	FG-FGA	FG%	3FG-3FGA	3FG%	FT-FTA	FT%	OFF	DEF	TOT	AVG	PF-FO	Α	то	BLK	STL	PTS	AVG
2022-23	UT	31-3	373/12.0	44-131	.336	3-17	.176	44-63	.698	36	33	69	2.2	52-2	18	29	4	15	135	4.4
2023-24	UT	28-0	307/11.0	49-107	.458	2-7	.286	20-31	.645	19	28	47	1.7	31-0	21	26	8	9	120	4.3
тот	AL	59-3	680/11.5	93-238	.391	5-24	.208	64-94	.681	55	61	116	2.0	83-2	39	55	12	24	255	4.3



2023-24 Game Highs

Career Highs

#35 · MADISON BOOKER

Fr. • G/F • 6-1
Riddeland, Miss • Germantown HS
Major: Mechanical Engineering

NOTES ON BOOKER

- Ranked No. 12 in 2023 class.
- 3X Gold Medalist with USA Basketball.
- Father Carlos is 6-10 and played at USM.
- McDonald All-American and Naismith All-American.
- Mississippi Gatorade Player of the Year.

2023-24 GAME-BY-GAME

#35 BOOKER, Madison

				Tota	ı	3-Point	ers	Free th	rows		Rebo	ounds								
Opponent	Date	GS	MIN	FG-FGA	PCT	3FG-3FGA	PCT	FT-FTA	PCT	OFF	DEF	TOT	AVG	PF	Α	то	BLK	STL	PTS	AVG
Southern U.	11/08/2023	*	25:30	3-8	.375	1-4	.250	0-0	.000	2	5	7	7.0	3	7	2	0	2	7	7.0
Liberty	11/12/2023	*	23:50	5-12	.417	1-3	.333	0-0	.000	2	1	3	5.0	1	3	2	0	2	11	9.0
UT Arlington	11/14/2023	*	23:26	6-15	.400	0-1	.000	2-3	.667	2	4	6	5.3	1	6	1	0	1	14	10.7
Louisiana Tech	11/19/2023	*	18:05	3-5	.600	1-1	1.000	2-2	1.000	1	3	4	5.0	2	4	3	1	1	9	10.3
vs Arizona St.	11/23/2023	*	17:05	1-7	.143	0-2	.000	3-4	.750	3	4	7	5.4	2	2	3	0	0	5	9.2
vs High Point	11/24/2023	*	18:06	3-6	.500	1-2	.500	4-6	.667	0	2	2	4.8	3	2	2	0	1	11	9.5
vs South Fla.	11/25/2023	*	19:42	5-10	.500	0-1	.000	2-2	1.000	0	2	2	4.4	3	1	1	0	1	12	9.9
Oral Roberts	11/29/2023	*	20:32	8-9	.889	1-1	1.000	0-0	.000	1	1	2	4.1	4	3	2	2	0	17	10.8
UConn	12/03/2023	*	40:00	9-21	.429	1-4	.250	1-3	.333	0	3	3	4.0	2	4	3	1	2	20	11.8
Long Beach St.	12/06/2023	*	18:16	3-11	.273	2-4	.500	0-0	.000	2	3	5	4.1	1	7	0	0	3	8	11.4
at Arizona	12/13/2023	*	34:36	6-18	.333	0-4	.000	0-0	.000	1	3	4	4.1	3	2	2	1	1	12	11.5
at UTRGV	12/20/2023	*	20:13	4-11	.364	0-1	.000	2-2	1.000	4	4	8	4.4	4	4	2	0	1	10	11.3
Jackson St.	12/27/2023	*	32:00	4-12	.333	0-2	.000	8-10	.800	0	3	3	4.3	3	9	1	1	1	16	11.7
Baylor	12/30/2023	*	33:23	9-18	.500	1-8	.125	6-7	.857	0	7	7	4.5	2	8	5	0	1	25	12.6
at Texas Tech	01/03/2024	*	32:46	6-13	.462	0-1	.000	6-6	1.000	0	6	6	4.6	3	6	6	0	1	18	13.0
at West Virginia	01/06/2024	*	40:00	4-7	.571	0-0	.000	7-8	.875	0	12	12	5.1	2	7	8	0	1	15	13.1
TCU	01/10/2024	*	40:00	7-15	.467	0-1	.000	7-9	.778	1	6	7	5.2	1	6	3	0	2	21	13.6
at Kansas St.	01/13/2024	*	38:32	8-21	.381	0-3	.000	7-7	1.000	1	4	5	5.2	2	4	4	0	2	23	14.1
Kansas	01/16/2024	*	32:39	6-12	.500	2-3	.667	1-2	.500	0	5	5	5.2	4	6	3	0	1	15	14.2
at Oklahoma St.	01/20/2024	*	40:00	7-16	.438	0-0	.000	5-5	1.000	0	6	6	5.2	1	5	6	0	5	19	14.4
Oklahoma	01/24/2024	*	33:45	10-19	.526	1-1	1.000	8-8	1.000	3	3	6	5.2	3	3	4	0	1	29	15.1
at Baylor	02/01/2024	*	36:06	8-15	.533	1-1	1.000	5-6	.833	0	4	4	5.2	1	3	3	1	1	22	15.4
Kansas St.	02/04/2024	*	37:11	7-18	.389	1-3	.333	5-5	1.000	0	3	3	5.1	2	6	7	0	1	20	15.6
at TCU	02/10/2024	*	26:20	6-12	.500	1-2	.500	0-0	.000	0	3	3	5.0	1	3	2	1	0	13	15.5
at Houston	02/14/2024	*	32:58	9-13	.692	0-0	.000	5-5	1.000	0	7	7	5.1	4	4	2	0	1	23	15.8
Iowa St.	02/17/2024	*	39:02	6-11	.545	0-1	.000	6-6	1.000	0	1	1	4.9	1	10	2	1	3	18	15.9
Texas Tech	02/21/2024	*	25:29	2-7	.286	0-0	.000	10-10	1.000	0	5	5	4.9	4	5	1	0	1	14	15.8
at UCF	02/24/2024	*	28:07	8-17	.471	1-1	1.000	5-5	1.000	0	3	3	4.9	4	5	3	0	2	22	16.0
at Oklahoma	02/28/2024	*	40:00	8-20	.400	0-1	.000	10-12	.833	1	7	8	5.0	3	7	3	1	6	26	16.4
Totals		29	867:39	171-379	.451	16-56	.286	117-133	.880	24	120	144	5.0	70	142	86	10	45	475	16.4

CAREER STATISTICS

BOOKER, Madison

				Field G	oals	3-Poi	nt	F-Thro	ws		Rebo	unds							Sco	ring
SEASON	TEAM	GP-GS	MIN/AVG	FG-FGA	FG%	3FG-3FGA	3FG%	FT-FTA	FT%	OFF	DEF	TOT	AVG	PF-FO	Α	то	BLK	STL	PTS	AVG
2023-24	UT	29-29	868/29.9	171-379	.451	16-56	.286	117-133	.880	24	120	144	5.0	70-0	142	86	10	45	475	16.4
TOTA	AL	29-29	868/29.9	171-379	.451	16-56	.286	117-133	.880	24	120	144	5.0	70-0	142	86	10	45	475	16.4



2023-24 Game Highs

Points.....27 (ORU, 11/29/23)
Rebounds......16 (ORU, 11/29/23)
Assists...........1 (LA Tech 11/19/23)
Steals...........4 (Arizona, 12/13/23)
Blocks............7 (UC, 1/27/24)
Field Goals.........11 (ORU, 11/29/23)
3-Point FG..........1 (Liberty, 11/12/23)
Free Throws............8 (Arizona, 12/13/23)

2022-23 Career Highs

Points.......27 (ORU, 11/29/23))
Rebounds........16 (ORU, 11/29/23)
Assists........3 (Northern Az. 12/18/19)
Steals......4 (Arizona, 12/13/23)
Blocks...7 (UC, 1/27/24)
Field Goals...12 (2X last LA Tech, 1/19/23)
3-Point Field Goals.......NA
Free Throws...9 (San Francisco 12/3/20)

#44 • TAYLOR JONES

Sr. • F • 6-4

Forney, Texas • Dallas Christian School/Oregon State Major: Human Dimensions of Organizations

NOTES ON JONES

- Scored her 1,000th career point in the 2022-23 season.
- Father played Rugby at Texas A&M and growing up Jones never considered going to Texas.
- 62 blocks in 22-23 season to help Texas set single season blocks record with 214.

2023-24 GAME-BY-GAME

#44 JONES, Taylor

				Tota	ıl	3-Point	ers	Free th	rows		Rebo	ounds	;							
Opponent	Date	GS	MIN	FG-FGA	PCT	3FG-3FGA	PCT	FT-FTA	PCT	OFF	DEF	TOT	AVG	PF	Α	то	BLK	STL	PTS	AVG
Southern U.	11/08/2023		21:46	8-12	.667	0-0	.000	3-5	.600	5	7	12	12.0	3	1	1	1	2	19	19.0
Liberty	11/12/2023		20:13	5-11	.455	0-1	.000	3-7	.429	4	3	7	9.5	3	0	1	0	1	13	16.0
UT Arlington	11/14/2023	*	16:56	10-12	.833	0-0	.000	1-4	.250	2	3	5	8.0	2	0	1	1	1	21	17.7
Louisiana Tech	11/19/2023	*	22:22	12-16	.750	0-0	.000	1-2	.500	3	5	8	8.0	3	1	2	5	1	25	19.5
vs Arizona St.	11/23/2023	*	11:07	4-5	.800	0-0	.000	1-1	1.000	0	4	4	7.2	3	0	2	2	0	9	17.4
vs High Point	11/24/2023	*	08:52	4-7	.571	0-0	.000	2-2	1.000	4	1	5	6.8	3	0	3	2	1	10	16.2
vs South Fla.	11/25/2023	*	25:21	6-8	.750	0-0	.000	3-4	.750	0	4	4	6.4	1	0	1	1	1	15	16.0
Oral Roberts	11/29/2023	*	26:34	11-11	1.000	0-0	.000	5-7	.714	3	12	15	7.5	2	0	1	2	1	27	17.4
UConn	12/03/2023	*	19:04	1-3	.333	0-0	.000	0-0	.000	1	4	5	7.2	4	0	0	1	0	2	15.7
Long Beach St.	12/06/2023	*	19:11	7-10	.700	0-0	.000	7-11	.636	6	4	10	7.5	0	0	0	0	2	21	16.2
at Arizona	12/13/2023	*	24:32	4-6	.667	0-0	.000	8-9	.889	2	4	6	7.4	2	0	2	2	4	16	16.2
at West Virginia	01/06/2024		21:08	3-4	.750	0-0	.000	2-2	1.000	1	2	3	7.0	3	0	3	0	1	8	15.5
TCU	01/10/2024		21:20	3-8	.375	0-0	.000	7-9	.778	2	3	5	6.8	3	1	1	3	1	13	15.3
at Kansas St.	01/13/2024		18:32	1-7	.143	0-0	.000	0-0	.000	5	2	7	6.9	4	0	1	2	0	2	14.4
Kansas	01/16/2024	*	12:19	2-5	.400	0-0	.000	1-2	.500	1	4	5	6.7	4	0	2	2	1	5	13.7
at Oklahoma St.	01/20/2024	*	34:45	5-7	.714	0-0	.000	8-11	.727	5	9	14	7.2	2	0	1	1	1	18	14.0
Oklahoma	01/24/2024	*	22:01	3-4	.750	0-0	.000	4-5	.800	0	4	4	7.0	2	0	0	2	0	10	13.8
Cincinnati	01/27/2024	*	34:13	4-11	.364	0-0	.000	5-6	.833	1	8	9	7.1	1	0	2	7	3	13	13.7
at Baylor	02/01/2024	*	27:42	5-9	.556	0-0	.000	4-6	.667	3	6	9	7.2	2	3	3	1	4	14	13.7
Kansas St.	02/04/2024	*	17:09	6-9	.667	0-0	.000	1-1	1.000	5	3	8	7.3	5	0	1	1	1	13	13.7
at TCU	02/10/2024	*	19:17	2-6	.333	0-0	.000	1-2	.500	4	2	6	7.2	2	0	1	2	0	5	13.3
at Houston	02/14/2024	*	15:26	2-3	.667	0-0	.000	0-1	.000	0	3	3	7.0	2	0	3	1	0	4	12.9
Iowa St.	02/17/2024	*	22:37	2-5	.400	0-0	.000	2-4	.500	0	13	13	7.3	4	0	2	3	0	6	12.6
Texas Tech	02/21/2024	*	23:31	7-9	.778	0-0	.000	5-8	.625	2	4	6	7.2	4	0	2	1	1	19	12.8
at UCF	02/24/2024	*	18:22	5-6	.833	0-0	.000	5-7	.714	1	6	7	7.2	3	0	2	1	1	15	12.9
at Oklahoma	02/28/2024	*	22:27	3-7	.429	0-0	.000	4-6	.667	1	2	3	7.0	4	0	1	3	0	10	12.8
Totals		21	546:47	125-201	.622	0-1	.000	83-122	.680	61	122	183	7.0	71	6	39	47	28	333	12.8

CAREER STATISTICS

JONES, Taylor

				Field G	oals	3-Poir	nt	F-Thro	ws		Rebo	unds							Sco	ring
SEASON	TEAM	GP-GS	MIN/AVG	FG-FGA	FG%	3FG-3FGA	3FG%	FT-FTA	FT%	OFF	DEF	TOT	AVG	PF-FO	Α	TO	BLK	STL	PTS	AVG
2019-20	OSU	32-32	749/23.4	165-283	.583	0-0	.000	63-94	.670	79	155	234	7.3	86-4	15	57	60	9	393	12.3
2020-21	OSU	20-20	479/23.9	99-178	.556	0-0	.000	47-72	.653	46	130	176	8.8	57-2	14	28	36	10	245	12.3
2021-22	OSU	9-9	182/20.2	48-74	.649	0-0	.000	16-27	.593	14	48	62	6.9	15-0	3	13	10	0	112	12.4
2022-23	UT	27-4	532/19.7	102-180	.567	0-0	.000	53-79	.671	57	97	154	5.7	66-2	4	32	62	11	257	9.5
2023-24	UT	26-21	547/21.0	125-201	.622	0-1	.000	83-122	.680	61	122	183	7.0	71-1	6	39	47	28	333	12.8
TOTAL F	OR UT	53-25	1079/20.4	227-381	.596	0-1	.000	136-201	.677	118	219	337	6.4	137-3	10	71	109	39	590	11.1
TOT	AL	114-86	2489/21.8	539-916	.588	0-1	.000	262-394	.665	257	552	809	7.1	295-9	42	169	215	58	1340	11.8



2023-24 Game Highs

Career Highs

Points
Rebounds
Assists
Steals
Blocks
Field Goals
3-Point FG
Free Throws

#50 · ABBIE BOUTILIER

Fr. • C • 6-9

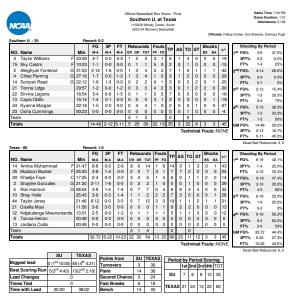
Flower Mound, Texas • Flower Mound HS Major: Human Dimensions of Organizations

NOTES ON BOUTILIER

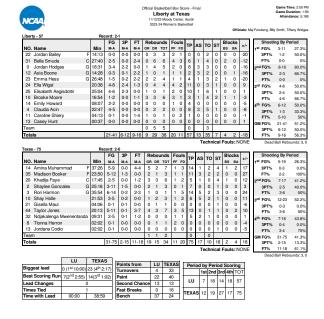
- 6-9 center and wears size 18 shoes.
- Averaged 7.5 points, 4.5 rebounds and 1.6 blocks per game in the 2021-22 season, whie shooting 54 percent from the field.
- Her most notable game came against Denton Guyer, when she poured in 24 points to go along with six rebounds and two blocked shots.

2023-24 GAME-BY-GAME

CAREER STATISTICS









NCAA

								al Basket T Arlin												Same Tir Same Du	
M	70.0							1/14/23 M												Attend	ance: :
							2	2023-24 W	/omen's	Bas	ketball										
			_												Offici	iars: A	ngenca	Suttren, Titt	any Bi	rd, Metta	Christe
JT A	rlington - 64		He	cord: 0-	3 3P	FT		bound	-		_				ъ.		_	- 01		a By Pe	and a second
	Name									ouls	TP	AS	то	ST	Blo		+/-				
			Min	M-A	M-A	M-A		DR TO		FD	-	_	_	_	BS	BA		1 st FG		5-13	38.
12	Avery Brittingh		31:31	4-11	0-1	4-5	0	5 5	3	4	12	5	2	2	0	0	-39	3P1		0-2	0.0
31	Adela Valkova		29:34	4-7	0-1	0-0	1	1 2	3	1	8	0	4	0	1	0	-36	FT9		2-4	5
3	Masengo Muta		16:09	1-4	0-1	0-0	0	0 0	4	0	2	0	1	1	0	0	-2	2 nd FG		8-15	53.3
5	Nya Threatt	G	20:45	1-3	0-0	1-2	1	4 5	3	2	3	4	5	0	0	1	-33	3P1	Г%	0-0	0.
13	Gia Adams	G	31:37	9-18	1-3	1-2	1	3 4	1	1	20	1	4	2	0	1	-27	FT9	%	1-2	5
23	Taliyah Clark		14:42	1-6	0-1	2-2	0	0 0	0	-1	4	2	4	2	0	1	-23	3rd FG	%	7-15	46.
22	Hannah Hump		15:26	2-5	0-2	0-1	0	0 0	0	2	4	0	0	1	0	0	-14	3P1	T%	1-3	33.
24	Miraya Perkins	s	09:23	0-2	0-0	2-4	1	1 2	1	2	2	0	0	0	0	1	-15	FT9	%	3-3	10
2	Keiori Lee		18:18	4-4	0-0	1-1	1	3 4	0	1	9	1	0	0	0	0	-25	4th FG	%	6-19	31.
0	Kali Haizlip		12:35	0-2	0-0	0-0	0	0 0	3	0	0	0	0	1	0	2	-16	3P1	194	0-4	0
Tear	n			•			4	1 5			0		1					FT		5-8	62.
Tota	de			26-62	1-9	11-17	9	18 27	7 18	14	64	13	21	9	1	6	-46	GM FG		26-62	41
												-			F		ONE	201			
												Т	echr	ical	Fou	ls::N	ONE	3P1	%	1-9 11-17	64.
	. 110		D.	d. 2	•							т	echr	ical	Fou	ls::N	ONE	FT	%		64.
exas	s - 110		Re	cord: 3-		ET	Po	hound	. I E	le							ONE	FT	% ead B	11-17 all Rebo	64. iunds:
				FG	3P	FT		bound	- 11	uls	TP	AS	TO	ST	Blo	ocks	e/-	FT ^s	% ead B	11-17 all Rebo	64. unds:
NO.	Name	amad E	Min	FG M-A	3P M-A	M-A	OR	DR TO	T PF	FD		AS	то	ST	Blo	ocks BA	+/-	She 1st FG	% ead B ooting	11-17 all Rebo g By Pe 13-22	64. nunds: eriod 59.
NO.	Name Amina Muham		Min 19:28	FG M-A 1-2	3P M-A 0-0	M-A 0-2	OR 3	DR TO	T PF	FD 2	2	AS 2	TO	ST 0	Blo BS	ocks BA	+/- 29	Sho 1st FG 3P1	% ead B ooting % F%	11-17 all Rebo g By Pe 13-22 0-1	64. sunds sriod 59.
NO. 14 35	Name Amina Muham Madison Book	er F	Min 19:28 23:26	FG M-A 1-2 6-15	3P M-A 0-0 0-1	M-A 0-2 2-3	OR 3 2	DR TO	7 PF	2 4	2	AS 2 6	TO 0 1	ST 0 1	BIG BS 0	OCKS BA 0 0	+/- 29 26	Sho 1st FG 3P1 FT	% cad B coting % F%	11-17 all Rebo g By Pe 13-22 0-1 1-8	64. sunds: eriod 59. 0. 12.
NO. 14 35 44	Name Amina Muham Madison Book Taylor Jones	er F	Min 19:28 23:26 16:56	FG M-A 1-2 6-15 10-12	3P M-A 0-0 0-1 0-0	M-A 0-2 2-3 1-4	OR 3 2 2	DR TO 2 5 4 6 3 5	2 1 2	2 4 2	2 14 21	AS 2 6 0	0 1	ST 0 1 1	BIG BS 0 0	DCKS BA 0 0	+/- 29 26 28	She 1st FG 3P1 FT	% coad B cooting % F% %	11-17 all Rebo g By Pe 13-22 0-1 1-8 14-24	64. sunds: 59. 0. 12. 58.
NO. 14 35 44 2	Name Amina Muham Madison Book Taylor Jones Shaylee Gonz	er F ales G	Min 19:28 23:26 16:56 20:36	FG M-A 1-2 6-15 10-12 4-8	3P M-A 0-0 0-1 0-0 2-5	M-A 0-2 2-3 1-4 0-0	OR 3 2 2	DR TO 2 5 4 6 3 5 2 2	2 1 2 0	2 4 2 1	2 14 21 10	2 6 0 5	0 1 1 0	ST 0 1 1 1 1	Blc BS 0 0 1	0 0 0 0	+/- 29 26 28 36	Sho 1st FG 3P1 FT 2nd FG 3P1	% cad B coting % F% % F%	11-17 all Rebo g By Pe 13-22 0-1 1-8 14-24 3-5	64. eriod 59. 0. 12. 58. 60.
NO. 14 35 44 2 3	Name Amina Muham Madison Book Taylor Jones Shaylee Gonzi Rori Harmon	er F	Min 19:28 23:26 16:56 20:36 24:37	FG M-A 1-2 6-15 10-12 4-8 9-12	3P M-A 0-0 0-1 0-0 2-5 0-0	M-A 0-2 2-3 1-4 0-0 2-3	OR 3 2 2 0 1	DR TO 2 5 4 6 3 5 2 2 5 6	1 PF 2 1 2 0 1	2 4 2 1 3	2 14 21 10 20	2 6 0 5 7	0 1 1 0	ST 0 1 1 1	Blc BS 0 0 1 0	0 0 0 0 0	+/- 29 26 28 36 39	Sho 1st FG' 3P1 FT' 2nd FG' 3P1 FT'	% cad B cooting % F% % F% %	11-17 all Rebo g By Pe 13-22 0-1 1-8 14-24 3-5 3-4	64. sriod 59. 0. 12. 58. 60. 7
NO. 14 35 44 2 3 10	Amina Muham Madison Book Taylor Jones Shaylee Gonz: Rori Harmon Shay Holle	er F F ales G	Min 19:28 23:26 16:56 20:36 24:37 28:47	FG M-A 1-2 6-15 10-12 4-8 9-12 7-10	3P M-A 0-0 0-1 0-0 2-5 0-0 3-4	M-A 0-2 2-3 1-4 0-0 2-3 0-2	OR 3 2 2 0 1 5	DR TO 2 5 4 6 3 5 2 2 5 6 2 7	7 PF 2 1 2 0 1 1 2 2	2 4 2 1 3 3	2 14 21 10 20 17	2 6 0 5 7 2	0 1 1 0 1 2	ST 0 1 1 1 4 0	BIG BS 0 0 1 0 0	0 0 0 0 0 0	+/- 29 26 28 36 39 31	Shot 1st FG' 3PI FT' 2nd FG' 3PI FT' 3rd FG'	% coad B cooting % F% % F% % %	11-17 all Rebo g By Pe 13-22 0-1 1-8 14-24 3-5	64. sunds: 59. 0: 12. 58. 60. 7
NO. 14 35 44 2 3 10 32	Amina Muham Madison Book Taylor Jones Shaylee Gonza Rori Harmon Shay Holle Ndjakalenga M	er F F ales G	Min 19:28 23:26 16:56 20:36 24:37 28:47 20:32	FG M-A 1-2 6-15 10-12 4-8 9-12 7-10 3-9	3P M-A 0-0 0-1 0-0 2-5 0-0 3-4 0-1	M-A 0-2 2-3 1-4 0-0 2-3 0-2 0-0	OR 3 2 2 0 1 5 2	DR TO 2 5 4 6 3 5 2 2 5 6 2 7 2 4	7 PF 2 1 2 0 1 2 2 3	2 4 2 1 3 3	2 14 21 10 20 17 6	2 6 0 5 7 2 4	TO 0 1 0 1 2 1	ST 0 1 1 1 4 0 1	BIC BS 0 0 1 0 0 1	0 0 0 0 0 0	+/- 29 26 28 36 39 31	She 1st FG 3P1 2nd FG 3P1 FT' 3rd FG' 3P1	% coad B cooting % F% % F% % F% F% F% F% F% F% F% F% F%	11-17 all Rebo g By Pe 13-22 0-1 1-8 14-24 3-5 3-4 13-22 1-5	64. sunds: 59. 0. 12. 58. 60. 7 59.
NO. 14 35 44 2 3 10 32 20	Name Amina Muham Madison Book Taylor Jones Shaylee Gonzi Rori Harmon Shay Holle Ndjakalenga M Khadija Faye	er F F ales G	Min 19:28 23:26 16:56 20:36 24:37 28:47 20:32 11:17	FG M-A 1-2 6-15 10-12 4-8 9-12 7-10 3-9 5-9	3P M-A 0-0 0-1 0-0 2-5 0-0 3-4 0-1 0-0	M-A 0-2 2-3 1-4 0-0 2-3 0-2 0-0 0-0	OR 3 2 2 0 1 5 2 4	DR TO 2 5 4 6 3 5 2 2 5 6 2 7 2 4 1 5	7 PF 2 1 2 0 1 2 3 0 0	2 4 2 1 3 3 0 0	2 14 21 10 20 17 6 10	2 6 0 5 7 2 4	TO 0 1 1 0 1 2 1 2	ST 0 1 1 4 0 1 1 1	Bld BS 0 0 1 1 0 0 1 1 1 0 0	0 0 0 0 0 0 0	+/- 29 26 28 36 39 31 17	Shot 1st FG' 3PI FT' 2nd FG' 3PI FT' 3rd FG'	% coad B cooting % F% % F% % F% F% F% F% F% F% F% F% F%	11-17 all Rebo g By Pe 13-22 0-1 1-8 14-24 3-5 3-4 13-22	64. sunds: 59. 0. 12. 58. 60. 7 59.
NO. 14 35 44 2 3 10 32 20 21	Name Amina Muham Madison Book Taylor Jones Shaylee Gonz. Rori Harmon Shay Holle Ndjakalenga M Khadija Faye Gisella Maul	er F F ales G G fwenentanda	Min 19:28 23:26 16:56 20:36 24:37 28:47 20:32 11:17 15:03	FG M-A 1-2 6-15 10-12 4-8 9-12 7-10 3-9 5-9 0-6	3P M-A 0-0 0-1 0-0 2-5 0-0 3-4 0-1 0-0 0-2	M-A 0-2 2-3 1-4 0-0 2-3 0-2 0-0 0-0	OR 3 2 2 0 1 5 2 4 3	DR TO 2 5 4 6 3 5 2 2 5 6 2 7 2 4 1 5 0 3	T PF 2 1 2 0 1 2 3 0 0 0	2 4 2 1 3 3 0 0	2 14 21 10 20 17 6 10	AS 2 6 0 5 7 2 4 0 3	TO 0 1 1 0 1 2 1 2 4	ST 0 1 1 1 4 0 1 1 2	Bic BS 0 0 1 0 0 1 1 1 0 0	0 0 0 0 0 0 0 0	+/- 29 26 28 36 39 31 17 12	She 1st FG 3P1 2nd FG 3P1 FT' 3rd FG' 3P1	% pooting % F% % F% % F% % F% %	11-17 all Rebo g By Pe 13-22 0-1 1-8 14-24 3-5 3-4 13-22 1-5	64. sunds: 59. 0. 12. 58. 60. 7 59. 20.
NO. 14 35 44 2 3 10 32 20 21 13	Name Amina Muham Madison Book Taylor Jones Shaylee Gorz: Rori Harmon Shay Holle Ndjakalenga M Khadija Faye Gisella Maul Jordana Codio	er F F ales G G Mwenentanda	Min 19:28 23:26 16:56 20:36 24:37 28:47 20:32 11:17 15:03 07:32	FG M-A 1-2 6-15 10-12 4-8 9-12 7-10 3-9 5-9 0-6 2-2	3P M-A 0-0 0-1 0-0 2-5 0-0 3-4 0-1 0-0 0-2 0-0	M-A 0-2 2-3 1-4 0-0 2-3 0-2 0-0 0-0 0-0	OR 3 2 2 0 1 5 2 4 3 0	DR TO 2 5 4 6 3 5 2 2 5 6 2 7 2 4 1 5 0 3 3 3	T PF 2 1 2 0 1 2 3 0 0 0 2	2 4 2 1 3 3 0 0 1 0	2 14 21 10 20 17 6 10 0 4	2 6 0 5 7 2 4 0 3 0	TO 0 1 1 0 1 2 1 2 4 0	ST 0 1 1 4 0 1 1 2 0	Bic BS 0 0 1 0 0 1 1 1 0 0 1 1	0 0 0 0 0 0 0 0	+/- 29 26 28 36 39 31 17 12 12 -6	She 1st FG' 3P1 2nd FG' 3P1 FT' 3rd FG' 3P1 FT'	% cad B coting % F% % F% % F% % %	11-17 all Rebo g By Pe 13-22 0-1 1-8 14-24 3-5 3-4 13-22 1-5 1-2	64. sunds: 59. 0: 12. 58. 60. 7 59. 20. 5.
NO. 14 35 44 2 3 10 32 20 21	Name Amina Muham Madison Book Taylor Jones Shaylee Gonz. Rori Harmon Shay Holle Ndjakalenga M Khadija Faye Gisella Maul	er F F ales G G Mwenentanda	Min 19:28 23:26 16:56 20:36 24:37 28:47 20:32 11:17 15:03	FG M-A 1-2 6-15 10-12 4-8 9-12 7-10 3-9 5-9 0-6	3P M-A 0-0 0-1 0-0 2-5 0-0 3-4 0-1 0-0 0-2	M-A 0-2 2-3 1-4 0-0 2-3 0-2 0-0 0-0	OR 3 2 2 0 1 5 2 4 3 0 2	DR TO 2 5 4 6 3 5 2 2 5 6 2 7 2 4 1 5 0 3 3 3 1 3	T PF 2 1 2 0 1 2 3 0 0 0	2 4 2 1 3 3 0 0	2 14 21 10 20 17 6 10 0 4 6	AS 2 6 0 5 7 2 4 0 3	TO 0 1 1 0 1 2 1 2 4 0 0	ST 0 1 1 1 4 0 1 1 2	Bic BS 0 0 1 0 0 1 1 1 0 0	0 0 0 0 0 0 0 0	+/- 29 26 28 36 39 31 17 12	Shot Shot Shot Shot Shot Shot Shot Shot	% cad B cad	11-17 all Rebo g By Pe 13-22 0-1 1-8 14-24 3-5 3-4 13-22 1-5 1-2 10-22	64. seriod 59. 0: 12. 58. 60. 7 59. 20. 59.
NO. 14 35 44 2 3 10 32 20 21	Name Amina Muham Madison Book Taylor Jones Shaylee Gonz Rori Harmon Shay Holle Ndjakalenga M Khadija Faye Gisella Maul Jordana Codio Tionna Herron	er F F ales G G Mwenentanda	Min 19:28 23:26 16:56 20:36 24:37 28:47 20:32 11:17 15:03 07:32	FG M-A 1-2 6-15 10-12 4-8 9-12 7-10 3-9 5-9 0-6 2-2	3P M-A 0-0 0-1 0-0 2-5 0-0 3-4 0-1 0-0 0-2 0-0	M-A 0-2 2-3 1-4 0-0 2-3 0-2 0-0 0-0 0-0	OR 3 2 2 0 1 5 2 4 3 0	DR TO 2 5 4 6 3 5 2 2 5 6 2 7 2 4 1 5 0 3 3 3	T PF 2 1 2 0 1 2 3 0 0 0 2	2 4 2 1 3 3 0 0 1 0	2 14 21 10 20 17 6 10 0 4	2 6 0 5 7 2 4 0 3 0	TO 0 1 1 0 1 2 1 2 4 0	ST 0 1 1 4 0 1 1 2 0	Bic BS 0 0 1 0 0 1 1 1 0 0 1 1	0 0 0 0 0 0 0 0	+/- 29 26 28 36 39 31 17 12 12 -6	Shot Shot Shot Shot Shot Shot Shot Shot	% oad B ootin; % F% % F% % F% % F% %	11-17 all Rebo g By Pe 13-22 0-1 1-8 14-24 3-5 3-4 13-22 1-5 1-2 10-22 1-2	64. sunds: eriod 59. 0. 12. 58. 60. 7 59. 20. 5
NO. 14 35 44 2 3 10 32 20 21 13 8	Name Amina Muham Madison Book Taylor Jones Shaylee Gonzi Rori Harmon Shay Holle Ndjakalenga M Khadija Faye Gisella Maul Jordana Codio Tionna Herron	er F F ales G G Mwenentanda	Min 19:28 23:26 16:56 20:36 24:37 28:47 20:32 11:17 15:03 07:32	FG M-A 1-2 6-15 10-12 4-8 9-12 7-10 3-9 5-9 0-6 2-2	3P M-A 0-0 0-1 0-0 2-5 0-0 3-4 0-1 0-0 0-2 0-0	M-A 0-2 2-3 1-4 0-0 2-3 0-2 0-0 0-0 0-0 0-0	OR 3 2 2 0 1 5 2 4 3 0 2	DR TO 2 5 4 6 3 5 2 2 5 6 2 7 2 4 1 5 0 3 3 3 1 3	7 PF 2 1 2 0 1 2 3 0 0 2 1	2 4 2 1 3 3 0 0 1 0	2 14 21 10 20 17 6 10 0 4 6	2 6 0 5 7 2 4 0 3 0	TO 0 1 1 0 1 2 1 2 4 0 0	ST 0 1 1 4 0 1 1 2 0	Bic BS 0 0 1 0 0 1 1 1 0 0 1 1	0 0 0 0 0 0 0 0	+/- 29 26 28 36 39 31 17 12 12 -6	She 1st FG 3P1 2nd FG 3P1 3rd FG 3P1 4th FG 3P1 4th FG	% ead B ootin; % F% % F% % F% % % F% % % %	11-17 all Rebo g By Pe 13-22 0-1 1-8 14-24 3-5 3-4 13-22 1-5 1-2 10-22 1-2 0-0	
NO. 14 35 44 2 3 10 32 20 21 13 8	Name Amina Muham Madison Book Taylor Jones Shaylee Gonzi Rori Harmon Shay Holle Ndjakalenga M Khadija Faye Gisella Maul Jordana Codio Tionna Herron	er F F ales G G Mwenentanda	Min 19:28 23:26 16:56 20:36 24:37 28:47 20:32 11:17 15:03 07:32	FG M-A 1-2 6-15 10-12 4-8 9-12 7-10 3-9 5-9 0-6 2-2 3-5	3P M-A 0-0 0-1 0-0 2-5 0-0 3-4 0-1 0-0 0-2 0-0 0-0	M-A 0-2 2-3 1-4 0-0 2-3 0-2 0-0 0-0 0-0 0-0	OR 3 2 2 0 1 5 2 4 3 0 2 3	DR TO 2 5 4 6 3 5 2 2 5 6 2 7 2 4 1 5 0 3 3 3 1 3 5 8	7 PF 2 1 2 0 1 2 3 0 0 2 1	2 4 2 1 3 3 0 0 1 0 2	2 14 21 10 20 17 6 10 0 4 6	2 6 0 5 7 2 4 0 3 0 1	TO 0 1 1 0 1 2 1 2 4 0 0 0 12	ST 0 1 1 1 4 0 1 1 2 0 0 0	Bic 88 0 0 0 1 1 0 0 1 1 1 1 1 1 1 6	0 0 0 0 0 0 0 0 0 0 0	+/- 29 26 28 36 39 31 17 12 12 -6 6	She 1st FG' 3PT 2nd FG' 3PT 3rd FG' 3PT FT' 4th FG' 3PT FT' GM FG'	% ead B ootin; % F% % F% % F% % F% % F% % F% %	11-17 all Rebo g By Pe 13-22 0-1 1-8 14-24 3-5 3-4 13-22 1-5 1-2 10-22 1-2 0-0 50-90	64.3 59. 0.1 12.5 58.3 60.1 77 59. 20.1 59. 45.5 50.1
NO. 14 35 44 2 3 10 32 20 21 13 8	Name Amina Muham Madison Book Taylor Jones Shaylee Gonzi Rori Harmon Shay Holle Ndjakalenga M Khadija Faye Gisella Maul Jordana Codio Tionna Herron	er F F ales G G Mwenentanda	Min 19:28 23:26 16:56 20:36 24:37 28:47 20:32 11:17 15:03 07:32	FG M-A 1-2 6-15 10-12 4-8 9-12 7-10 3-9 5-9 0-6 2-2 3-5	3P M-A 0-0 0-1 0-0 2-5 0-0 3-4 0-1 0-0 0-2 0-0 0-0	M-A 0-2 2-3 1-4 0-0 2-3 0-2 0-0 0-0 0-0 0-0	OR 3 2 2 0 1 5 2 4 3 0 2 3	DR TO 2 5 4 6 3 5 2 2 5 6 2 7 2 4 1 5 0 3 3 3 1 3 5 8	7 PF 2 1 2 0 1 2 3 0 0 2 1	2 4 2 1 3 3 0 0 1 0 2	2 14 21 10 20 17 6 10 0 4 6	2 6 0 5 7 2 4 0 3 0 1	TO 0 1 1 0 1 2 1 2 4 0 0 0 12	ST 0 1 1 1 4 0 1 1 2 0 0 0	Bic 88 0 0 0 1 1 0 0 1 1 1 1 1 1 1 6	0 0 0 0 0 0 0 0 0 0 0	+/- 29 26 28 36 39 31 17 12 12 6 6	Shot Shot Shot Shot Shot Shot Shot Shot	% oad B ooding % T% % F% % F% % F% % F% % F% % %	11-17 all Rebo g By Pe 13-22 0-1 1-8 14-24 3-5 3-4 13-22 1-5 1-2 10-22 1-2 0-0 50-90 5-13	64unds: seriod 59 0.1 12.!. 58 77 59 20.!. 59 59 1 50 1 1 50 1 1 50 1 50 1 1 50 1 1 50 1 1 50 1 1 50 1 1 50 1 1 1 1 1 1 1 1 1 1 1
NO. 14 35 44 2 3 10 32 20 21 13 8	Name Amina Muham Madison Book Taylor Jones Shaylee Gonzi Rori Harmon Shay Holle Ndjakalenga M Khadija Faye Gisella Maul Jordana Codio Tionna Herron	er F F ales G G Mwenentanda	Min 19:28 23:26 16:56 20:36 24:37 28:47 20:32 11:17 15:03 07:32	FG M-A 1-2 6-15 10-12 4-8 9-12 7-10 3-9 5-9 0-6 2-2 3-5	3P M-A 0-0 0-1 0-0 2-5 0-0 3-4 0-1 0-0 0-2 0-0 0-0 5-13	M-A 0-2 2-3 1-4 0-0 2-3 0-2 0-0 0-0 0-0 0-0 0-0	OR 3 2 2 0 1 5 2 4 3 0 2 3	DR TO 2 5 4 6 3 5 2 2 5 6 2 7 2 4 1 5 0 3 3 3 1 3 5 8 30 57	T PF 2 1 2 0 1 2 0 0 1 2 3 0 0 0 2 1 1 1 4 1 4	FD 2 4 2 1 3 3 0 0 1 0 2 18	2 14 21 10 20 17 6 10 0 4 6	AS 2 6 0 5 7 2 4 0 3 0 1 T	0 1 1 0 1 2 1 2 4 0 0 0	ST 0 1 1 1 4 0 1 1 2 0 0 0 111 iical	Bic BS 0 0 1 1 0 0 1 1 1 1 1 1 6 Four	0 0 0 0 0 0 0 0 0 0 0 0 0 0 0 0 0 0 0	+/- 29 26 28 36 39 31 17 12 12 -6 6	Shot Shot Shot Shot Shot Shot Shot Shot	% oad B ooding % T% % F% % F% % F% % F% % F% % %	11-17 all Rebo g By Pe 13-22 0-1 1-8 14-24 3-5 3-4 13-22 1-5 1-2 10-22 1-2 0-0 50-90 5-13 5-14	64unds: seriod 59 0.1 12.!. 58 77 59 20.!. 59 59 1 50 1 1 50 1 1 50 1 50 1 1 50 1 1 50 1 1 50 1 1 50 1 1 50 1 1 1 1 1 1 1 1 1 1 1
NO. 14 35 44 2 3 10 32 20 21 13 8 Tear	Name Amina Muham Madison Book Taylor Jones Shaylee Gonz. Rori Harmon Shay Holle Ndjakalenga M Khadija Faye Golala Maul Jordana Codio Tionna Herron n	ales G diwenentanda	Min 19:28 23:26 16:56 20:36 24:37 28:47 20:32 11:17 15:03 07:32 11:47	FG M-A 1-2 6-15 10-12 4-8 9-12 7-10 3-9 5-9 0-6 2-2 3-5	3P M-A 0-0 0-0 0-1 0-0 0-0 0-0 0-0 0-0 0-0 0-0	M-A 0-2 2-3 1-4 0-0 2-3 0-2 0-0 0-0 0-0 0-0 5-14	OR 3 2 2 0 1 5 2 4 3 0 2 3	DR TO 2 5 4 6 3 5 2 2 5 6 2 7 2 4 1 5 0 3 3 3 1 3 5 8 30 57	T PF 2 1 2 0 1 2 2 3 0 0 2 2 1 1 7 144	FD 2 4 2 1 3 3 0 0 1 0 2 18	2 14 21 10 20 17 6 10 0 4 6	AS 2 6 0 5 7 2 4 0 3 0 1 T	0 1 1 0 1 2 1 2 4 0 0 0	ST 0 1 1 1 4 0 1 1 2 0 0 0 111 iical	Bic BS 0 0 1 1 0 0 1 1 1 1 1 1 6 Four	0 0 0 0 0 0 0 0 0 0 0	+/- 29 26 28 36 39 31 17 12 12 -6 6	Shot Shot Shot Shot Shot Shot Shot Shot	% oad B ooding % T% % F% % F% % F% % F% % F% % %	11-17 all Rebo g By Pe 13-22 0-1 1-8 14-24 3-5 3-4 13-22 1-5 1-2 10-22 1-2 0-0 50-90 5-13 5-14	64. sunds: seriod 59. 0. 12. 58. 60. 7 59. 20. 55. 45. 50. 55. 38. 35.
NO. 14 35 44 2 3 10 32 20 21 13 8 Tear Tota	Name Amina Muham Madison Book Taylor Jones Shaylee Gonz. Rori Harmon Shay Holle Ndjakalenga M Khadija Faye Gisella Maul Jordana Codio Tionna Herron n sils	er F ales G G Mwenentanda	Min 19:28 23:26 16:56 20:36 24:37 28:47 20:32 11:17 15:03 07:32 11:47	FG M-A 1-2 6-15 10-12 4-8 9-12 7-10 3-9 0-6 2-2 3-5 50-90	3P M-A 0-0 0-0 0-1 0-0 2-5 0-0 0-0 0-0 0-0 0-0 0-0 0-0 0-0 0-0 0	M-A 0-2 2-3 1-4 0-0 2-3 0-2 0-0 0-0 0-0 0-0 5-14	OR 3 2 2 0 1 5 2 4 3 0 2 3	DR TO 2 5 4 6 3 5 2 2 5 6 2 7 2 4 1 5 0 3 3 3 1 3 5 8 30 57	T PF 2 1 1 2 0 1 1 2 3 0 0 0 2 1 1 7 144	FD 2 4 2 1 3 3 0 0 1 0 2 18	2 14 21 10 20 17 6 10 0 4 6	2 6 0 5 7 2 4 0 0 3 0 1 1 30 Tri	0 1 1 0 1 2 1 2 4 0 0 0	ST 0 1 1 1 4 0 1 1 1 2 0 0 0 11 ical	Bic 88 0 0 1 0 0 1 1 1 1 1 1 1 1 6 Four i Scott	0 0 0 0 0 0 0 0 0 0 0 0 0 0 0 0 0 0 0	+/- 29 26 28 36 39 31 17 12 12 -6 6	Shot Shot Shot Shot Shot Shot Shot Shot	% oad B ooding % T% % F% % F% % F% % F% % F% % %	11-17 all Rebo g By Pe 13-22 0-1 1-8 14-24 3-5 3-4 13-22 1-5 1-2 10-22 1-2 0-0 50-90 5-13 5-14	64. sunds: eriod 59. 0. 12. 58. 60. 7 59. 20. 55. 45. 50. 55. 38. 35.
NO. 14 35 44 2 3 10 32 20 21 13 8 Tear	Name Amina Muham Madison Book Taylor Jones Shaylee Gonz. Rori Harmon Shay Holle Ndjakalenga M Khadija Faye Gisella Maul Jordana Codio Tionna Herron n sils	er F ales G G Mwenentanda	Min 19:28 23:26 16:56 20:36 24:37 28:47 20:32 11:17 15:03 07:32 11:47	FG M-A 1-2 6-15 10-12 4-8 9-12 7-10 3-9 0-6 2-2 3-5 50-90	3P M-A 0-0 0-0 0-1 0-0 0-0 0-0 0-0 0-0 0-0 0-0	M-A 0-2 2-3 1-4 0-0 2-3 0-2 0-0 0-0 0-0 0-0 5-14	OR 3 2 2 0 1 5 2 4 3 0 2 3	DR TO 2 5 4 6 3 5 2 2 5 6 2 7 2 4 1 5 0 3 3 3 1 3 5 8 30 57	T PF 2 1 2 0 1 2 2 3 0 0 2 2 1 1 7 144	FD 2 4 2 1 3 3 0 0 1 0 2 18	2 14 21 10 20 17 6 10 0 4 6 0	AS 2 6 0 5 7 2 4 0 3 0 1 30 Tri	TO 0 1 1 0 1 2 1 2 4 0 0 1 12 echr	ST 0 1 1 1 4 0 1 1 2 0 0 0 1 1 1 ical	Bic BS 0 0 1 0 0 1 1 1 1 1 1 1 1 1 1 1	0 0 0 0 0 0 0 0 0 0 0 0 0 0 0 0 0 0 0	29 26 28 36 39 31 17 12 12 -6 6 ONE	Shot Shot Shot Shot Shot Shot Shot Shot	% oad B ooding % T% % F% % F% % F% % F% % F% % %	11-17 all Rebo g By Pe 13-22 0-1 1-8 14-24 3-5 3-4 13-22 1-5 1-2 10-22 1-2 0-0 50-90 5-13 5-14	64. sunds: eriod 59. 0. 12. 58. 60. 7 59. 20. 55. 45. 50. 55. 38. 35.
NO. 14 35 44 2 3 10 32 20 21 13 8 Tear Tota	Name Amina Muham Madison Book Taylor Jones Shaylee Gonz. Rori Harmon Shay Holle Ndjakalenga M Khadija Faye Gisella Maul Jordana Codio Tionna Herron n sils	er F ales G G Mwenentanda	Min 19:28 23:26 16:56 20:36 24:37 28:47 20:32 11:17 15:03 07:32 11:47	FG M-A 1-2 6-15 10-12 4-8 9-12 7-10 3-9 5-9 0-6 2-2 3-5 50-90	3P M-A 0-0 0-1 0-0 2-5 0-0 3-4 0-1 0-0 0-2 0-0 0-0 0-1	M-A 0-2 2-3 1-4 0-0 2-3 0-2 0-0 0-0 0-0 0-0 5-14	OR 3 2 2 0 1 5 2 4 3 0 2 3 27	DR TO 2 5 4 6 3 5 2 2 5 6 2 7 2 4 1 5 0 3 3 3 1 3 5 8 30 57	T PF 2 1 1 2 0 1 1 2 3 0 0 0 2 1 1 7 144	FD 2 4 2 1 3 3 0 0 1 0 2 18	2 14 21 10 20 17 6 10 0 4 6	AS 2 6 0 5 7 2 4 0 3 0 1 30 Tri	TO 0 1 1 0 1 2 1 2 4 0 0 1 12 echr	ST 0 1 1 1 4 0 1 1 2 0 0 0 1 1 1 ical	Bic 88 0 0 1 0 0 1 1 1 1 1 1 1 1 6 Four i Scott	0 0 0 0 0 0 0 0 0 0 0 0 0 0 0 0 0 0 0	29 26 28 36 39 31 17 12 12 -6 6 ONE	Shot Shot Shot Shot Shot Shot Shot Shot	% oad B ooding % T% % F% % F% % F% % F% % F% % %	11-17 all Rebo g By Pe 13-22 0-1 1-8 14-24 3-5 3-4 13-22 1-5 1-2 10-22 1-2 0-0 50-90 5-13 5-14	64unds: seriod 59 0.1 12.!. 58 77 59 20.!. 59 59 1 50 1 1 50 1 1 50 1 50 1 1 50 1 1 50 1 1 50 1 1 50 1 1 50 1 1 1 1 1 1 1 1 1 1 1
NO. 14 35 44 2 3 10 32 20 21 13 8 Tear Tota	Name Amina Muham Madison Book Taylor Jones Shaylee Gonz: Rori Harmon Shaylee Gonz: Rori Harmon Shaylee Gonz: Rori Harmon Ndjakalenga M kidakalenga M kidakalenga M inona Herron Tina Herron Tina Berson Tina Berso	### F #### F ### F #### F #### F ######	Min 19:28 23:26 16:56 20:36 24:37 28:47 20:32 11:17 15:03 07:32 11:47	FG M-A 1-2 6-15 10-12 4-8 9-12 7-10 3-9 5-9 0-6 2-2 3-5 50-90 S (48)	3P M-A 0-0 0-1 0-0 2-5 0-0 3-4 0-1 0-0 0-2 0-0 0-0 5-13	M-A 0-2 2-3 1-4 0-0 2-3 0-2 0-0 0-0 0-0 0-0 0-0 15-14	OR 3 2 2 0 1 5 2 4 3 0 2 3 27	DR TO 2 5 4 6 3 5 2 2 5 6 2 7 2 4 1 5 0 3 3 3 1 3 5 8 30 57	T PF 2 1 1 2 2 0 1 1 2 2 3 3 0 0 2 2 1 1 2 2 8 80	FD 2 4 2 1 3 3 0 0 1 0 2 18	2 14 21 10 20 17 6 10 0 4 6 0	AS 2 6 0 5 7 2 4 0 3 0 1 1 30 To	0 1 1 2 1 2 4 0 0 0 12 echr	ST 0 1 1 1 4 0 1 1 2 0 0 0 1 1 1 ical	Bic BS 0 0 1 0 0 1 1 1 1 1 1 1 1 1 1 1	0 0 0 0 0 0 0 0 0 0 0 1 0 0 0 0 0 0 0 0	+/- 29 26 28 36 39 31 17 12 12 -6 6	Shot Shot Shot Shot Shot Shot Shot Shot	% oad B ooding % T% % F% % F% % F% % F% % F% % %	11-17 all Rebo g By Pe 13-22 0-1 1-8 14-24 3-5 3-4 13-22 1-5 1-2 10-22 1-2 0-0 50-90 5-13 5-14	64. uninds eriod 59. 0. 12. 58. 60. 7 59. 20. 5 45. 50.

ouisi	ana Tech - 44		R	ecord: 2	2-1																	
				FG	3P	FT	Reb	ou	nds	Fo	uls	TP	AS	TO	ст	Blo	cks	+/-	16	Shooti	ng By P	
NO.	Name		Min	M-A	M-A	M-A	OR	DR	TOT	PF	FD			.0	31	BS	BA	Ψ/-	12	t FG%	3-10	30.0%
44	Anna Larr Rol	person	F 24:18	3-5	1-2	0-0	0	2	2	2	4	7	0	3	1	0	0	-32	11	3PT%	2-4	50.0%
3	Robyn Lee		3 15:18	3 1-6	0-1	1-2	1	0	1	4	3	3	1	2	3	0	- 1	-22	11	FT%	2-2	100%
10	Salma Bates	(3 28:4	4-10	3-6	2-2	0	1	1	2	1	13	2	3	2	0	1	-46	2	nd FG%	4-11	36.4%
22	Jianna Morris	(30:0	1 1-4	0-0	0-0	0	2	2	2	1	2	2	4	0	0	2	-42	ш	3PT%	1-3	33.3%
23	Silvia Nativi		3 22:56	1-3	1-1	0-0	1	1	2	4	1	3	1	2	1	1	1	-23	ш	FT%	0-0	0%
1	Autumn Smith	1	14:40	1-2	0-0	0-0	0	0	0	0	0	2	0	0	0	0	0	-17	3	d FG%	5-15	33.3%
4	Paris Guillory		16:51	3 2-8	1-3	2-2	2	1	3	2	2	7	0	2	2	0	1	-29	ПĒ	3PT%	3-4	75.0%
33	Mackenzie W	urm	10:55	5 1-4	0-0	1-1	1	0	1	0	1	3	2	1	0	2	- 1	-10	41	FT%	2-2	100%
0	Evie Goetz		09:0	5 0-2	0-1	0-0	0	0	0	1	0	0	0	2	0	0	0	-16	l la	h FG%	4-12	33.3%
34	Ayen Angoi		14:58	1-2	0-1	0-0	0	2	2	1	2	2	1	4	0	0	0	-12	ıľ	3PT%	0-4	0.0%
32	Kate Thomps	on	04:4	7 1-2	0-0	0-0	0	1	1	2	0	2	0	1	0	0	0	-10	ш	FT%	2.3	66.7%
45	Anja Bukvic		07:15	5 0-0	0-0	0-0	0	1	1	0	2	0	1	0	0	0	0	-1	16	M FG%	16-48	33.3%
Team	1						3	1	4			0		5					٦ľ	3PT%	6-15	40.0%
Total	s.			16-4	8 6-15	6-7	8	12	20	20	17	44	10	29	9	3	7	-52	d I	FT%	6-7	85.7%
								_				•		-		-		ION	-		Ball Rebi	
			_											ecm	ııcaı	FOL	iis:.i	VOIN	_	Dead	Dall Neul	unus. u,
exas	- 96		В	ecord:					-		-						-					
NO.	Name		Min	FG M-A	3P M-A	FT M-A			unds		ouls FD	TF	AS	то	ST	BI BS	ocks BA	+/-	٠L.	Shootii	ng By P	810d 64.7%
	Amina Muhan		F 20:04		0-0	4-6	1	1	2	4		12	2 2	0	1	0	0	33		3PT%	2-3	66.7%
	Madison Book		F 18:05		1-1	2-2		3		2		9	4	3	1	1	0	28		5P1%	6-8	75%
	Taylor Jones		F 22-22			1-2	3	5		3		25		2	1	5	1	41		nd FG%	10-18	55.6%
	Shavlee Gonz		3 19:39		2-3	2-2	1	1	2	1	2	12		1	3	1	0	31	2	3PT%	1-3	33.3%
	Rori Harmon	ares (0-1	0-0	3	4		1	2	8	11	1	5	0	0	48	ш	3P1%	3-3	100%
	Shav Holle	,	22:09		0-2	0-0	0	1	1	0		2	3	0	0	0	0	13				
	Khadija Faye		14:49		0-2	3-3	2	2		1	3	5	0	2	0	0	1	15		d FG%	7-16	43.8%
	Ndjakalenga N				0-0	3-3	4	2		4		15		3	2	0	1	27	ш	3PT%	0-1	0.0%
	Nujakalenga i Gisella Maul	nwerieritarioa	15:50		0-0	0-0	0	1		1	4	0	2	0	0	0	0	14	ш	FT%	5-6	83.3%
	Jordana Codio		07:57		2-2	0-0	1	1	2	0		8	0	1	0	0	0	8	41	h FG%	10-17	58.8%
																			ш	3PT%	2-4	50.0%
	Tionna Herron		04:48	0-0	0-0	0-0	0	0		0	0	0	0	0	0	0	0	2	41	FT%	1-1	100%
Team				_			2	4	-	_		0	_	0	_					M FG%	38-68	55.9%
Γotal	s			38-68	5-11	15-1	8 18	2	5 43	17	7 20	96			13		3	52		3PT%	5-11	45.5%
													T	echr	nical	Fou	ils::N	NON	E	FT%	15-18	83.3%
																				Dead	Ball Rebi	unds: 3,
		LATECH	TEX	AS	Points	from		ΙΛ	TECH	тс	VAC	51 c	_		_	_		_	_			
Bigge	est lead	0 (1 st 10:00)	53 (4 th		Turno		_	LA	6		41	41	Per					orin 4th				
Best	Scoring Run	6(3 rd 4:05)	14(151)	2:39)	Paint				14		54	┨}			ISI.	znu	Sru	4(11	101			
ead	Changes	(0)		/	Secon	d Cha	ance	_	0		24	ا ا	LATE	СН	10	9	15	10	44			
	s Tied				Fast B			_	2		12	1 F		_		-	_	-	_			
lime:												_ 1	TEX	AS	30	24	19	23	96			
	with Lead	00:00	39:4		Bench				16		30											

Official Basketball Box Score - Fina Louisiana Tech at Texas 11/19/23 Moody Center, Austin 2023-24 Women's Basketball Game Time: 2:00 PM Game Duration: 1:59 Attendance: 5:532



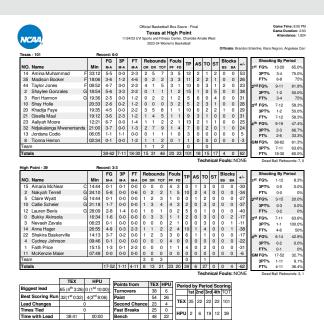


	na St 42		D.	cord: 4	,												Official	s: White	ney Armstrong,	TimResch	, Dave Rafal
		Т		FG	3P	FT	Re	bou	ınds	Fo	uls	ΤP	AS	то	ST	Blo	cks	+/-		ng By P	eriod
NO.	Name		Min	M-A	M-A	M-A	œ	DR	TOT		FD	IP.	2	2		BS	BA		1st FG%	2-7	28.6%
1			16:17	2-4	0-0	0-0	0	4	4	3	0	4	0	1	0	0	1	-10	3PT%	0-0	0.0%
11			13:29	0-3	0-1	0-0	0	5	5	5	1	0	1	1	0	0	0	-12	FT% and FG%	4-6	66.7%
22			11:25	0-1	0-0	1-2	0	1	1	3	1	1	0	1	0	0	0	-6	2 ^{nu} FG% 3PT%	7-11	63.6%
2			26:30	2-5	0-0	1-2	0	1	1	2	0	5	1	8	0	0	1	-27	5P1%	1-2	50%
4			32:51	4-10	0-0	3-3	0	2	2	3	1	11	0	8	0	0	1	-34	3rd FG%	2-15	13.3%
12	Treasure Hunt		27:03	5-9 3-12	0-1	1-3	0	3	3	4	6	11	0	3	0	0	0	-35 -41	3PT%	0.2	0.0%
24	Jalyn Brown		14:33	0-3	0-0	0-0	1	1	2	0	1	0	0	2	0	0	1	-41 -18	FT%	2-4	50%
30	Mallory Miller		14:33	1-1	0-0	0-0	1	0	1	2	0	2	0	1	0	0	0	-18	4th FG%	6-16	37.5%
	Morasha Wiggins Sandra Magolico		13:43	0-1	0-0	1-2	3	1	4	0	2	1	0	0	1	0	0	-8 -16	3PT%	0-1	0.0%
	Adison Novosel		01:40	0-1	0-0	0-0	0	0	0	2	0	0	0	0	0	0	0	-3	FT%	1-2	50%
Tear			01:40	0-0	0-0	0-0	2	3	5	-	U	0	U	1	U	U	U	-3	GM FG%	17-49	34.7%
Tota			_	17-49			_	24	32	-	13	42	3	27	2	1	-	-42	3PT%	0-3	0.0%
lota	ils			17-49	0-3	8-14	8	24	32	26	13	42					uls: N		FT%	8-14	57.1%
	s - 84		De.	cord: 5										ı ecn	inica	I FOI	uis: N	ONE	Dead	Ball Reb	ounds: 3, 0
				FG	3P	FT	F	Rebo	ounds	s F	ouls	TF	AS	тс	ST	BI	ocks	+/-	Shooti	ng By P	eriod
NO.	Name	П	Min	M-A	M-A	M-A	. 0	R D	R TO	ТР	FR	, "	A	9110	ופוי	BS	BA	+/-	1st FG%	7-20	35.0%
14	Amina Muhammad	F 2	25:46	2-6	0-0	2-4	4	1 2	2 6	- 3	3 4	- 6	2	3	2	0	0	21	3PT%	1-3	33.3%
35	Madison Booker	F 1	17:05	1-7	0-2	3-4	3	3 4	1 7	2	2	5	2	3	0	0	0	17	FT%	3-6	50%
44	Taylor Jones	F 1	11:07	4-5	0-0	1-1	0) 4	4	3			0		0	2	0	5	2 nd FG%	8-18	44.4%
2			25:45	5-15	0-3	0-0				1					1	0	0	28	3PT%	0-1	0.0%
3			26:55	6-11	1-2	1-2				1			7	0	0	0	0	29	FT% and FG%	6-7	85.7%
10	Shay Holle		25:59	3-5	1-2	2-2				1			1	0	0	1	0	30	3ru FG% 3PT%	8-20 2-6	40.0%
20	Khadija Faye		28:53	5-7	0-0	5-8				1					3	2	0	37	5P1%	3-5	60%
32	Ndjakalenga Mwenentanda		18:01	3-11	0-0	3-4	2			(1	1	1	0	0	25	4th FG%	8-14	57 1%
21	Gisella Maul		14:08	1-4	1-1	0-0	0			1		3	3		0	0	- 1	13	3PT%	1-1	100.0%
	Jordana Codio	0	06:21	1-1	1-1	1-2	2			1	0	0	0	0	0	0	0	5	FT%	6.9	66.7%
Tear		_	_							-			+	-	_		_		GM FG%	31-72	43.1%
	ıls			31-72	4-11	18-2	7 2	1 2	6 47	1	4 2		18	-	7	5	1	42	3PT%	4-11	36.4%
Tota												Tech	nnic	al Fo	uls:	Jone	s 3 ^{rc}	6:54	FT%	18-27	66.7%
Tota	ASU	_	TFX	_															Dead	Ball Reb	ounds: 5, 1
Tota		H		_	Poin	ts fro	m	,	ASU	TE	<	Peri	od b	y Pe	riod	Sco	ring				
			(4 th 1			oven	5		8	24			1st	2nd	3rd	4th	TOT				
Bigg	gest lead 2 (1 st 6:17)			02)	Pain			_	28	46		ASU	8	15	6	13	42				
Bigg Bes	gest lead 2 (1 st 6:17) t Scoring Run 7 (2 nd 7:01)	9 ((1 st 3:													13					
Bigg Besi Lead	gest lead 2 (1 st 6:17) t Scoring Run 7 (2 nd 7:01) d Changes	91	(1 = 3:			ond C		ce	1	18	4	_	_			_	_				
Bigg Best Lead	gest lead 2 (1 st 6:17) t Scoring Run 7 (2 nd 7:01) d Changes	9 (37:36			Brea		ce	1 5 21	21	1	TEX	18	22	21	23	84				

of steer

NC	уда,				11/	25/23 UV	1 Spo	South	etball E Fitness Women	at Te	xas Char	lotte Ar	naše V	West					Game Di	ime: 8:10 uration: 1 dance: 2,4
	h Fla 44		D.	ord: 5											Offic	ials: E	Ed Sidal	sky, Ryan Durhi	am, Whitne	ey Armstro
outr	1 F18 44		Het	FG	3P	FT	Ret	ooung	ls F	ouls					Blo	cks		Shootii	ng By P	eriod
NO.	. Name		Min	M-A	M-A	M-A	OR	DR T	OT PE	FD	TP	AS	то	ST	BS	ВА	+/-	1st FG%	3-10	30.09
21	L'or Mputu	F	18:01	0-2	0-0	0-0	0	2 :	2 3	4	0	0	1	0	0	1	-2	3PT%	0-3	0.01
55	Carla Brito	F	27:05	3-7	0-1	3-6	0	2 :	2 0	2	9	0	1	0	0	0	-39	FT%	0-0	01
5	Vittoria Blasig	h G	29:18	4-12	2-7	0-0	0	2 :	2 1	1	10	1	2	0	0	0	-17	2nd FG%	3-11	27.3
10	Janette Aarni	. G	10:06	0-1	0-0	0-0	0	1 1	1 2	0	0	0	2	0	0	0	-19	3PT%	0.3	0.09
22	Aerial Wilson	G	21:43	0-2	0-2	0-0	0	0 1	1	1	0	2	1	0	0	0	-38	FT%	1-2	501
24	Evelien Lutje	Schipholt	16:21	2-6	0-0	1-2	0	3 :	3 5	3	5	0	1	0	1	1	-19	and FG%	3-13	23.19
23	Romi Levy		15:28	5-7	0-0	0-0	0	1	1 1	1	10	2	1	1	0	1	2	3PT%	0-5	0.0
20	Daniela Gonz	alez	24:13	1-5	1-4	0-0	1	1 :	2 5	3	3	1	4	0	0	0	-14	FT%	1-3	33.3
1	Maria Alvarez		15:38	2-4	0-1	0-0	0	1	1 0	0	4	1	1	0	0	0	-19	4th FG%	9-16	56.3
12	Marina Asens	in	18:17	1-3	1-2	0-0	0	5	5 0	2	3	2	1	0	0	0	6	3PT%	4-7	57 19
11	Judit Valero F	Rodriguez	03:50	0-1	0-1	0-0	0	0 1	0	0	0	0	0	0	0	0	-1	3P1% FT%	2-3	66.7
Tear					1		4		5	-	0		2	_	Ť	Ť	-			
Tota				18-50	4-18	4-8			4 18	17	44	9	17	1	1	3	-32	GM FG% 3PT%	18-50 4-18	36.05
1018	iis .			10-00	4-10	4-0	5	19 2	×4 10	- 17	44	-		-	_	-		3P1% FT%	4-18	
exas	s - 76		Rec	ord: 7-	-0 3P	FT	Re	bour	ds F	ouls	то		echr			cks	UNE	Dead		ounds:
exas	s - 76 . Name		Res			FT M-A			ds F		TP		TO	ST			+/-	Dead	Ball Reb	ounds: 4
	Name Amina Muhar		Min 28:35	FG M-A 3-5	3P	M-A 2-2	OR 3	DR 4	7 A	F FD	TP 8	AS 1			BIO BS	BA 0	+/-	Dead Shootii	Ball Reb ng By P 9-17 0-1	ounds: 4 eriod 52.9
NO.	. Name		Min 28:35	FG M-A	3P M-A	M-A	OR	DR	TOT P	F FD		AS 1	то	ST	Blo	cks BA	+/-	Shootii 1st FG%	Ball Reb ng By P 9-17	eriod 52.9
NO. 14 35 44	. Name Amina Muhar Madison Bool Taylor Jones	ker F	Min 28:35 19:42 25:21	FG M-A 3-5 5-10 6-8	3P M-A 0-0	M-A 2-2	OR 3 0	DR 4 2 4	7 4 2 3	F FD 2 3 2 6	8 12 15	1 1 0	TO 1 1 1	0 1	BIC BS 0 0	BA 0 0	+/- 19 21 32	Shootii 1st FG% 3PT%	Ball Reb ng By P 9-17 0-1	ounds: 4 eriod 52.9 0.0 75
NO. 14 35	Amina Muhar Madison Bool Taylor Jones Shaylee Gonz	ker F Fales G	Min 28:35 19:42 25:21 22:33	FG M-A 3-5 5-10 6-8 1-7	3P M-A 0-0 0-1 0-0 0-1	M-A 2-2 2-2 3-4 0-0	OR 3 0 0 0	DR 4 2 4 3	7 4 2 3 4 3	F FD 2 3 2 6 6 2	8 12 15 2	1 1 0 1	1 1 1 0	0 1 1 2	BIO BS 0	0 0 1	+/- 19 21 32 28	Shootii 1st FG% 3PT% FT%	9-17 0-1 3-4	eriod 52.9 0.0 75 35.3
NO. 14 35 44	. Name Amina Muhar Madison Bool Taylor Jones	ker F	Min 28:35 19:42 25:21 22:33	FG M-A 3-5 5-10 6-8 1-7 6-12	3P M-A 0-0 0-1 0-0	M-A 2-2 2-2 3-4	OR 3 0	DR 4 2 4	7 4 2 3	F FD 2 3 2 1 6 1 2 1	8 12 15	1 1 0 1 2	TO 1 1 1 0 0	0 1	BIG BS 0 0 1 0 0	0 0 1 0	+/- 19 21 32 28 36	Shootii 1st FG% 3PT% FT% 2 nd FG%	9-17 0-1 3-4 6-17	eriod 52.9 0.0 75 35.3 100.0
NO. 14 35 44 2	Amina Muhar Madison Bool Taylor Jones Shaylee Gonz	ker F Fales G	Min 28:35 19:42 25:21 22:33 25:08 23:44	FG M-A 3-5 5-10 6-8 1-7 6-12 2-3	3P M-A 0-0 0-1 0-0 0-1	M-A 2-2 2-2 3-4 0-0 2-2 0-0	OR 3 0 0 0	DR 4 2 4 3 6 1	7 4 2 3 4 3 8 1 1 1	F FD 2 3 2 6 6 1 2 1 1 0 0	8 12 15 2	1 1 0 1	1 1 1 0 0	0 1 1 2	BIO BS 0 0 1	0 0 0 1 0 0	+/- 19 21 32 28 36 8	Shootii 1st FG% 3PT% FT% 2 nd FG% 3PT%	9-17 0-1 3-4 6-17 2-2	eriod 52.9 0.0 75 35.3 100.0
NO. 14 35 44 2 3 10 23	Amina Muhar Madison Bool Taylor Jones Shaylee Gonz Rori Harmon Shay Holle Aaliyah Moore	ker F F zales G	Min 28:35 19:42 25:21 22:33 25:08 23:44 15:24	FG M-A 3-5 5-10 6-8 1-7 6-12 2-3 1-2	3P M-A 0-0 0-1 0-0 0-1 1-2 0-0 0-0	M-A 2-2 2-2 3-4 0-0 2-2 0-0 2-3	0R 3 0 0 0 2 0	DR 4 2 4 3 6 1 2	7 4 2 3 4 3 8 1 1 1 2 2 2	F FD 2 3 2 1 6 1 2 1 1 0 0 2 3	8 12 15 2 15 4 4	1 1 0 1 2 1 1 1	1 1 1 0 0 1 3	0 1 1 2 0 0	BIO BS 0 0 1 0 0 0	0 0 0 1 0 0 0	+/- 19 21 32 28 36 8 3	Dead Shootii 1st FG% 3PT% FT% 2nd FG% 3PT% FT%	9-17 0-1 3-4 6-17 2-2 3-3	eriod 52.9 0.0 75 35.3 100.0 84.6
NO. 14 35 44 2 3 10	Name Amina Muhar Madison Bool Taylor Jones Shaylee Gon Rori Harmon Shay Holle Aaliyah Moori Khadija Faye	ker F F zales G	Min 28:35 19:42 25:21 22:33 25:08 23:44 15:24 05:17	FG M-A 3-5 5-10 6-8 1-7 6-12 2-3 1-2 0-0	3P M-A 0-0 0-1 0-0 0-1 1-2 0-0 0-0 0-0	M-A 2-2 2-2 3-4 0-0 2-2 0-0 2-3 0-0	OR 3 0 0 0 2 0 0	DR 4 2 4 3 6 1	7 4 2 3 4 3 8 1 1 1	F FD 2 3 2 1 6 1 2 1 1 0 0 2 3	8 12 15 2 15 4 4 0	1 1 0 1 2	1 1 1 0 0	0 1 1 2 0	BIG BS 0 0 1 0 0	0 0 1 0 0 0 0	+/- 19 21 32 28 36 8	Shootii 1st FG% 3PT% FT% 2nd FG% 3PT% FT% 3rd FG%	9-17 0-1 3-4 6-17 2-2 3-3 11-13	eriod 52.9 0.0 75 35.3 100.0 84.6 0.0
NO. 14 35 44 2 3 10 23	Amina Muhar Madison Bool Taylor Jones Shaylee Gonz Rori Harmon Shay Holle Aaliyah Mooru Khadija Faye Gisella Maul	ker F Fzales G G	Min 28:35 19:42 25:21 22:33 25:08 23:44 15:24 05:17 14:54	FG M-A 3-5 5-10 6-8 1-7 6-12 2-3 1-2 0-0 2-5	3P M-A 0-0 0-1 0-0 0-1 1-2 0-0 0-0 0-0 2-3	M-A 2-2 2-2 3-4 0-0 2-2 0-0 2-3 0-0 0-0	OR 3 0 0 0 2 0 0 0 0 0 0	DR 4 2 4 3 6 1 2 2 1	7 4 2 3 4 3 8 1 1 1 2 2 2 1 1 1 1 1	F FD 2 3 1 1 1 1 1 1 1 1 1 1 1 1 1 1 1 1 1 1	8 12 15 2 15 4 4 0 6	1 1 0 1 2 1 1 0 1 1	TO 1 1 1 0 0 1 3 0 1	0 1 1 2 0 0	BIC BS 0 0 1 0 0 0 1 1 0	0 0 0 1 0 0 0 0 0	+/- 19 21 32 28 36 8 3 8 -4	Shootii 1st FG% 3PT% FT% 2nd FG% 3PT% FT% 3rd FG% 3PT%	9-17 0-1 3-4 6-17 2-2 3-3 11-13 0-1	9 0.00 75 35.3 100.0 84.6 0.00 100
NO. 14 35 44 2 3 10 23 20 21 32	Name Amina Muhar Amina Muhar Madison Bool Taylor Jones Shaylee Gonz Rori Harmon Shay Holle Aaliyah Moorn Khadija Faye Gisella Maul Ndjakalenga I	ker F Fzales G G	Min 28:35 19:42 25:21 22:33 25:08 23:44 15:24 05:17 14:54 14:39	FG M-A 3-5 5-10 6-8 1-7 6-12 2-3 1-2 0-0 2-5 5-7	3P M-A 0-0 0-1 1-2 0-0 0-0 0-0 2-3 0-0	M-A 2-2 2-2 3-4 0-0 2-2 0-0 2-3 0-0 0-0 0-0	OR 3 0 0 0 2 0 0 0 0 0 0 0	DR 4 2 4 3 6 1 2 2 1 0	7 4 2 3 4 3 8 1 1 1 2 2 2 1 1 0 1 0 1	F FD 2 3 2 1 1 1 1 1 1 1 1 1 1 1 1 1 1 1 1 1	8 12 15 2 15 4 4 0 6	1 1 0 1 2 1 1 0 1 3	TO 1 1 1 0 0 1 3 0 1 0	ST 0 1 1 2 0 0 1 1 1 0 0	BIG BS 0 0 1 0 0 0 1 1 1 0	0 0 1 0 0 0 0 0 0 0 0	+/- 19 21 32 28 36 8 3 8 -4 8	Dead Shootin 1st FG% 3PT% FT% 2nd FG% 3PT% FT% 3rd FG% 3PT% FT%	Ball Reb ng By P 9-17 0-1 3-4 6-17 2-2 3-3 11-13 0-1 4-4	ounds: 4 eriod 52.9' 0.0' 75' 35.3' 100.0' 100' 84.6' 0.0' 100'
NO. 14 35 44 2 3 10 23 20 21 32 13	Amina Muhar Madison Bool Taylor Jones Shaylee Gonz Rori Harmon Shay Holle Aaliyah Moor Khadija Faye Gisella Maul Ndjakalenga I Jordana Codi	ker F Fzales G G Wwenentanda	Min 28:35 19:42 25:21 22:33 25:08 23:44 15:24 05:17 14:54 14:39 03:22	FG M-A 3-5 5-10 6-8 1-7 6-12 2-3 1-2 0-0 2-5 5-7 0-0	3P M-A 0-0 0-1 1-2 0-0 0-0 0-0 2-3 0-0 0-0	M-A 2-2 2-2 3-4 0-0 2-2 0-0 2-3 0-0 0-0 0-0	0R 3 0 0 0 2 0 0 0 0 0	DR 4 2 4 3 6 1 2 2 1 0 0	7 4 2 3 4 3 8 1 1 0 2 2 2 1 0 0 0 0 0	F FD 2 3 2 1 1 1 2 0 1 1 2 0 1 0 1 0 1 0 1 0 1 0	8 12 15 2 15 4 4 0 6 10	1 1 0 1 2 1 1 0 1 3 0	TO 1 1 1 0 0 1 3 0 1 0 1 1	ST 0 1 1 2 0 0 1 1 1 0 0 0 0	Bio 0 0 1 0 0 1 1 0 0 0 0	0 0 1 0 0 0 0 0 0 0 0 0	+/- 19 21 32 28 36 8 3 8 -4 8 -2	Dead Shootin 1st FG% 3PT% FT% 2nd FG% 3PT% FT% 3rd FG% 3PT% FT% 4th FG%	9-17 0-1 3-4 6-17 2-2 3-3 11-13 0-1 4-4 5-12	eriod 52.9° 0.0° 75° 35.3° 100.0° 100° 84.6° 0.0° 100° 41.7° 33.3°
NO. 14 35 44 2 3 10 23 20 21 32	Name Amina Muhar Amina Muhar Madison Bool Taylor Jones Shaylee Gonz Rori Harmon Shay Holle Aaliyah Moorn Khadija Faye Gisella Maul Ndjakalenga I	ker F Fzales G G Wwenentanda	Min 28:35 19:42 25:21 22:33 25:08 23:44 15:24 05:17 14:54 14:39	FG M-A 3-5 5-10 6-8 1-7 6-12 2-3 1-2 0-0 2-5 5-7	3P M-A 0-0 0-1 1-2 0-0 0-0 0-0 2-3 0-0	M-A 2-2 2-2 3-4 0-0 2-2 0-0 2-3 0-0 0-0 0-0	OR 3 0 0 0 0 0 0 0 0 0 0 0 0 0	DR 4 2 4 3 6 1 2 2 1 0 0 0	7 4 2 3 4 3 8 1 1 1 2 2 2 2 1 1 0 0 0 0 0 0	F FD 2 3 2 1 1 1 2 0 1 1 2 0 1 0 1 0 1 0 1 0 1 0	8 12 15 2 15 4 4 0 6 10 0	1 1 0 1 2 1 1 0 1 3	TO 1 1 1 0 0 1 3 0 1 0 1 0 0	ST 0 1 1 2 0 0 1 1 1 0 0	BIG BS 0 0 1 0 0 0 1 1 1 0	0 0 1 0 0 0 0 0 0 0 0	+/- 19 21 32 28 36 8 3 8 -4 8	Dead Shootii 1st FG% 3PT% FT% 2nd FG% 3PT% FT% 3rd FG% 3PT% FT% 4th FG% 3PT%	9-17 0-1 3-4 6-17 2-2 3-3 11-13 0-1 4-4 5-12 1-3	eriod 52.9° 0.0° 75° 35.3° 100.0° 84.6° 0.0° 100° 41.7° 33.3° 50°
NO. 14 35 44 2 3 10 23 20 21 32 13	Name Amina Muhar Madison Bool Taylor Jones Shaylee Gonz Rori Harmon Shay Holle Asliyah Moore Khadija Faye Gisella Maul Ndjakalenga I Jordana Codi	ker F Fzales G G Wwenentanda	Min 28:35 19:42 25:21 22:33 25:08 23:44 15:24 05:17 14:54 14:39 03:22	FG M-A 3-5 5-10 6-8 1-7 6-12 2-3 1-2 0-0 2-5 5-7 0-0	3P M-A 0-0 0-1 1-2 0-0 0-0 0-0 2-3 0-0 0-0	M-A 2-2 2-2 3-4 0-0 2-2 0-0 2-3 0-0 0-0 0-0	0R 3 0 0 0 2 0 0 0 0 0	DR 4 2 4 3 6 1 2 2 1 0 0	7 4 2 3 4 3 8 1 1 0 2 2 2 1 0 0 0 0 0	F FD 2 3 2 1 1 1 2 0 1 1 2 0 1 0 1 0 1 0 1 0 1 0	8 12 15 2 15 4 4 0 6 10	1 1 0 1 2 1 1 0 1 3 0	TO 1 1 1 0 0 1 3 0 1 0 1 1	ST 0 1 1 2 0 0 1 1 1 0 0 0 0	Bio 0 0 1 0 0 1 1 0 0 0 0	0 0 1 0 0 0 0 0 0 0 0 0	+/- 19 21 32 28 36 8 3 8 -4 8 -2	Dead Shootii 1st FG% 3PT% FT% 2nd FG% 3PT% FT% 3PT% 5PT% 4th FG% 3PT% FT% FT%	9-17 0-1 3-4 6-17 2-2 3-3 11-13 0-1 4-4 5-12 1-3 1-2	eriod 52.9° 0.0° 75° 35.3° 100.0° 84.6° 0.0° 100° 41.7° 33.3° 50° 52.5°
NO. 14 35 44 2 3 10 23 20 21 32 13 8	Name Amina Muhar Madison Bool Taylor Jones Shaylee Gonz Rori Harmon Shay Holle Aallyah Moore Khadija Faye Gisella Maul Ndjakalenga I Jordana Codi Tionna Herror	ker F Fzales G G Wwenentanda	Min 28:35 19:42 25:21 22:33 25:08 23:44 15:24 05:17 14:54 14:39 03:22	FG M-A 3-5 5-10 6-8 1-7 6-12 2-3 1-2 0-0 2-5 5-7 0-0	3P M-A 0-0 0-1 1-2 0-0 0-0 0-0 2-3 0-0 0-0 0-0	M-A 2-2 2-2 3-4 0-0 2-2 0-0 2-3 0-0 0-0 0-0	OR 3 0 0 0 0 0 0 0 0 0 0 0 0 0	DR 4 2 4 3 6 1 2 2 1 0 0 0 0 2	7 4 2 3 4 3 8 1 1 1 2 2 2 2 1 1 0 0 0 0 0 0	F FD 2 3 2 1 1 0 0 2 3 1 0 0 0 0 0 0	8 12 15 2 15 4 4 0 6 10 0 0	AS 1 1 1 0 1 2 1 1 1 0 1 3 0 0 0	TO 1 1 1 0 0 1 3 0 1 0 1 0 0	ST 0 1 1 2 0 0 1 1 1 0 0 0 0	Bio 0 0 1 0 0 1 1 0 0 0 0	0 0 1 0 0 0 0 0 0 0 0 0	+/- 19 21 32 28 36 8 3 8 -4 8 -2	Dead Shootil 1st FG% 3PT% FT% 2nd FG% 3PT% 5rd FG% 3PT% FT% 4sh FG% 3PT% FT% GM FG%	Ball Reb ng By P 9-17 0-1 3-4 6-17 2-2 3-3 11-13 0-1 4-4 5-12 1-3 1-2 31-59	eriod 52.9° 0.0° 75° 35.3° 100.0° 100° 84.6° 0.0° 100° 41.7° 33.3° 50° 52.5° 42.9°
NO. 14 35 44 2 3 10 23 20 21 32 13 8 Tear	Name Amina Muhar Madison Bool Taylor Jones Shaylee Gonz Rori Harmon Shay Holle Aallyah Moore Khadija Faye Gisella Maul Ndjakalenga I Jordana Codi Tionna Herror	ker F Fzales G G Wwenentanda	Min 28:35 19:42 25:21 22:33 25:08 23:44 15:24 05:17 14:54 14:39 03:22	FG M-A 3-5 5-10 6-8 1-7 6-12 2-3 1-2 0-0 2-5 5-7 0-0 0-0	3P M-A 0-0 0-1 1-2 0-0 0-0 0-0 2-3 0-0 0-0 0-0	M-A 2-2 2-2 3-4 0-0 2-2 0-0 2-3 0-0 0-0 0-0 0-0	0R 3 0 0 0 2 0 0 0 0 0 0 0 0	DR 4 2 4 3 6 1 2 2 1 0 0 0 0 2	7 4 2 3 4 3 8 1 1 1 2 2 2 1 1 0 0 0 0 0 6	F FD 2 3 2 1 1 0 0 2 3 1 0 0 0 0 0 0	8 12 15 2 15 4 4 0 6 10 0 0	1 1 0 1 2 1 1 1 0 0 1 3 0 0 0	TO 1 1 1 0 0 1 3 0 1 0 1 0 2 11	ST 0 1 1 2 0 0 0 1 1 1 0 0 0 0 0 0 6	Blo BS 0 0 1 0 0 0 1 1 0 0 0 0 0	0 0 0 1 0 0 0 0 0 0 0 0 0 0	+/- 19 21 32 28 36 8 3 8 -4 8 -2 3	Dead Shootii 1st FG% 3PT% FT% 2nd FG% 3PT% FT% 3rd FG% 3PT% 5PT% 4th FG% 3PT% FT% GM FG% 3PT% FT% 5PT% FT%	Ball Reb 9-17 0-1 3-4 6-17 2-2 3-3 11-13 0-1 4-4 5-12 1-3 1-2 31-59 3-7 11-13	ounds: 4 eriod 52.9' 0.0' 75' 35.3' 100.0' 100' 84.6' 0.0' 110' 41.7' 33.3' 52.5' 42.9' 84.6'
NO. 14 35 44 2 3 10 23 20 21 32 13 8 Tear	Name Amina Muhar Madison Bool Taylor Jones Shaylee Gonz Rori Harmon Shay Holle Aallyah Moore Khadija Faye Gisella Maul Ndjakalenga I Jordana Codi Tionna Herror	ker F Fzales G G Wwenentanda	Min 28:35 19:42 25:21 22:33 25:08 23:44 15:24 05:17 14:54 14:39 03:22	FG M-A 3-5 5-10 6-8 1-7 6-12 2-3 1-2 0-0 2-5 5-7 0-0 0-0 31-59	3P MA 0-0 0-1 0-0 0-1 1-2 0-0 0-0 0-0 2-3 0-0 0-0 0-0	M-A 2-2 2-2 3-4 0-0 2-2 0-0 2-3 0-0 0-0 0-0 0-0	0R 3 0 0 0 2 0 0 0 0 0 0 0 0	DR 4 2 4 3 6 1 2 2 1 0 0 0 2 27	77 2 2 2 4 4 3 3 8 8 1 1 1 2 2 2 2 2 1 1 1 0 0 0 0 6 6 6 6 6 6 6 6 6 6 6 6 6	F FD 2 3 2 1 6 1 2 2 1 1 1 1 2 2 1 1 1 0 0 0 0 7 18	8 12 15 2 15 4 4 0 6 10 0 0	AS 1 1 0 1 2 1 1 0 1 3 0 0 1 1 T	TO 1 1 1 0 0 1 3 0 1 0 1 1 0 2 11	ST 0 1 1 2 0 0 0 1 1 1 0 0 0 0 0 0 6 ical	Bio BS 0 0 0 1 1 0 0 0 1 1 0 0 0 0 0 0 0 0 0	0 0 1 0 0 0 0 0 0 0 0 0 0 0 0 0 0 0 0 0	+/- 19 21 32 28 36 8 3 8 -4 8 -2 3	Dead Shootii 1st FG% 3PT% FT% 2nd FG% 3PT% FT% 3rd FG% 3PT% 5PT% 4th FG% 3PT% FT% GM FG% 3PT% FT% 5PT% FT%	Ball Reb 9-17 0-1 3-4 6-17 2-2 3-3 11-13 0-1 4-4 5-12 1-3 1-2 31-59 3-7 11-13	ounds: 4 eriod 52.9' 0.0' 75' 35.3' 100.0' 100' 84.6' 0.0' 110' 41.7' 33.3' 52.5' 42.9' 84.6'
NO. 14 35 44 2 3 10 23 20 21 32 13 8 Tear	Name Amina Muhar Madison Bool Taylor Jones Shaylee Gonz Rori Harmon Shay Holle Aallyah Moore Khadija Faye Gisella Maul Ndjakalenga I Jordana Codi Tionna Herror	ker F F zales G G G Mwenentanda	Min 28:35 19:42 25:21 22:33 25:08 23:44 15:24 05:17 14:54 14:39 03:22 01:21	FG MA 3-5 5-10 6-8 1-7 6-12 2-3 1-2 0-0 2-5 5-7 0-0 0-0 31-59	3P M-A 0-0 0-1 0-0 0-1 1-2 0-0 0-0 0-0 0-0 0-0 0-0 0-0 0-0 0-0 0	M-A 2-2 2-2 3-4 0-0 2-2 0-0 2-3 0-0 0-0 0-0 0-0 11-13	0R 3 0 0 0 2 0 0 0 0 0 0 0 0	DR 4 2 4 3 6 1 2 2 1 0 0 0 2 27	7 2 3 4 4 3 8 8 1 1 1 2 2 2 2 2 1 1 1 1 0 0 0 0 1 6 6 336 1 1	F FD 2 3 2 1 6 1 2 2 1 1 1 1 2 2 1 1 1 0 0 0 0 7 18	8 12 15 2 15 4 4 0 6 10 0 0 76	AS 1 1 0 1 2 1 1 0 1 3 0 0 1 11 T	TO 1 1 1 0 0 1 3 0 1 0 1 1 0 2 11	ST 0 1 1 2 0 0 0 1 1 1 0 0 0 0 0 0 0 0 0 0	Bio 88 0 0 0 1 0 0 0 1 1 0 0 0 0 0 0 0 0 0	0 0 0 0 0 0 0 0 0 0 0 0 0 0 0 0 0 0 0	+/- 19 21 32 28 36 8 3 8 -4 8 -2 3	Dead Shootii 1st FG% 3PT% FT% 2nd FG% 3PT% FT% 3rd FG% 3PT% 5PT% 4th FG% 3PT% FT% GM FG% 3PT% FT% 5PT% FT%	Ball Reb 9-17 0-1 3-4 6-17 2-2 3-3 11-13 0-1 4-4 5-12 1-3 1-2 31-59 3-7 11-13	ounds: 4 eriod 52.9' 0.0' 75' 35.3' 100.0' 100' 84.6' 0.0' 110' 41.7' 33.3' 52.5' 42.9' 84.6'
NO. 14 35 44 2 3 10 23 20 21 32 13 8 Tear	Name Amina Muhar Amina Muhar Madison Bool Taylor Jones Shaylee Gon. Shaylee Gon. Shay Holle Aallyah Moon Khadija Faye Gisella Maul Ndjakalenga I Jordana Codh Tionna Herror Tionna Herror Tiona Herror Tions Herror Tions Herror	Wwenentanda	Min 28:35 19:42 25:21 22:33 25:08 23:44 15:24 05:17 14:54 14:39 03:22 01:21	FG M-A 3-5 5-10 6-8 1-7 6-12 2-3 1-2 0-0 2-5 5-7 0-0 0-0 31-59	3P MA 0-0 0-1 0-0 0-1 1-2 0-0 0-0 0-0 0-0 0-0 0-0 0-0 0-0 0-0 0	M-A 2-2 2-2 3-4 0-0 2-2 0-0 2-3 0-0 0-0 0-0 0-0 11-13	0R 3 0 0 0 2 0 0 0 0 0 0 0 0	DR 4 4 2 4 3 6 1 2 2 1 0 0 2 27	7 2 3 3 8 8 1 1 2 2 2 3 1 1 0 0 0 0 0 6 6 1 19	F FD 2 3 2 3 2 1 6 6 1 2 1 1 1 1 1 1 1 1 1 1 1 1 1 1	8 122 155 2 155 4 4 4 0 6 6 100 0 76 Perioc	AS 1 1 0 1 2 1 1 1 0 0 1 1 3 0 0 0 1 1 1 To I by F	TO 1 1 1 0 0 1 3 0 1 0 1 0 2 11 echr	ST 0 1 1 2 0 0 0 1 1 1 0 0 0 0 0 0 0 0 0 0	Bio BS 0 0 1 0 0 1 1 0 0 0 0 7 Foul	0 0 0 0 0 0 0 0 0 0 0 0 0 0 0 0 0 0 0	+/- 19 21 32 28 36 8 3 8 -4 8 -2 3	Dead Shootii 1st FG% 3PT% FT% 2nd FG% 3PT% FT% 3rd FG% 3PT% 5PT% 4th FG% 3PT% FT% GM FG% 3PT% FT% 5PT% FT%	Ball Reb 9-17 0-1 3-4 6-17 2-2 3-3 11-13 0-1 4-4 5-12 1-3 1-2 31-59 3-7 11-13	ounds: 4 eriod 52.9' 0.0' 75' 35.3' 100.0' 100' 84.6' 0.0' 110' 41.7' 33.3' 52.5' 42.9' 84.6'
NO. 14 35 44 2 3 10 23 20 21 32 13 8 Tear Tota	Name Amina Muhar Madison Bool Taylor Jones Shaylee Gonz Rori Harmon Shay Hole Asilyah Moore Khadija Faye Gisella Maul Nidjakalenga I Jordana Codi Tionna Herrori II Jordana Codi Staylee Secoring Run	### Ref F F F F F F F F F	Min 28:35 19:42 25:21 22:33 25:08 23:44 15:24 05:17 14:54 14:39 03:22 01:21	FG M-A 3-5 5-10 6-8 1-7 6-12 2-3 1-2 0-0 2-5 5-7 0-0 0-0 31-59	3P M-A 0-0 0-1 0-0 0-1 1-2 0-0 0-0 0-0 0-0 0-0 0-0 0-0 0-0 0-0 0	M-A 2-2 2-2 3-4 0-0 2-2 0-0 2-3 0-0 0-0 0-0 0-0 11-13	OR 3 0 0 0 2 0 0 0 0 0 0 0 0 0 0 0 0 0 0 0	DR 4 4 2 4 3 6 1 2 2 1 0 0 2 27 USF	TEX. 19 36	F FD 2 3 2 3 2 1 6 6 1 2 1 1 1 1 1 1 1 1 1 1 1 1 1 1	8 12 15 2 15 4 4 0 6 10 0 0 76	AS 1 1 0 1 2 1 1 1 0 0 1 1 3 0 0 0 1 1 1 To I by F	TO 1 1 1 0 0 1 3 0 1 0 1 0 2 11 echr	ST 0 1 1 2 0 0 0 1 1 1 0 0 0 0 0 0 0 0 0 0	Bio BS 0 0 1 0 0 1 1 0 0 0 0 7 Foul	0 0 0 0 0 0 0 0 0 0 0 0 0 0 0 0 0 0 0	+/- 19 21 32 28 36 8 3 8 -4 8 -2 3	Dead Shootii 1st FG% 3PT% FT% 2nd FG% 3PT% FT% 3rd FG% 3PT% 5PT% 4th FG% 3PT% FT% GM FG% 3PT% FT% 5PT% FT%	Ball Reb 9-17 0-1 3-4 6-17 2-2 3-3 11-13 0-1 4-4 5-12 1-3 1-2 31-59 3-7 11-13	ounds: 4, eriod 52.91 0.01 751 35.31 100.01 1001 84.61 0.01 11.71 33.31 501 52.51 84.61 84
NO. 14 35 44 2 3 10 23 20 21 32 13 8 Tear Tota	Name Amina Muhar Amina Muhar Madison Bool Taylor Jones Shaylee Gon. Shaylee Gon. Shay Holle Aallyah Moon Khadija Faye Gisella Maul Ndjakalenga I Jordana Codh Tionna Herror Tionna Herror Tiona Herror Tions Herror Tions Herror	Wwenentanda	Min 28:35 19:42 25:21 22:33 25:08 23:44 15:24 05:17 14:54 14:39 03:22 01:21	FG M-A 3-5 5-10 6-8 1-7 6-12 2-3 1-2 0-0 2-5 5-7 0-0 0-0 31-59	3P M-A 0-0 0-1 0-0 0-1 1-2 0-0 0-0 0-0 0-0 0-0 0-0 0-0 0-0 0-0 0	M-A 2-2 2-2 3-4 0-0 2-2 0-0 0-0 0-0 0-0 0-0 11-13 i from vers	OR 3 0 0 0 2 0 0 0 0 0 0 0 0 0 0 0 0 0 0 0	DR 4 4 2 4 3 6 1 2 2 1 0 0 2 27	7 2 3 3 8 8 1 1 2 2 2 3 1 1 0 0 0 0 0 6 6 1 19	F FD 2 2 3 2 1 6 1 2 1 1 1 1 1 2 2 0 1 1 0 0 0 0 7 18	8 122 155 2 155 4 4 4 0 6 100 0 766 10 T66 11 156 1	AS 1 1 0 1 2 1 1 0 1 3 0 0 1 T T I by F	TO 1 1 1 0 0 1 3 0 1 0 1 0 2 11 echrid d 3r 7	ST 0 1 1 2 0 0 0 1 1 1 0 0 0 0 0 0 0 0 0 0	Blo BS 0 0 0 1 0 0 0 1 1 0 0 0 0 0 0 0 0 0 0	0 0 0 0 0 0 0 0 0 0 0 0 0 0 0 0 0 0 0	+/- 19 21 32 28 36 8 3 8 -4 8 -2 3	Dead Shootii 1st FG% 3PT% FT% 2nd FG% 3PT% FT% 3rd FG% 3PT% 5PT% 4th FG% 3PT% FT% GM FG% 3PT% FT% 5PT% FT%	Ball Reb 9-17 0-1 3-4 6-17 2-2 3-3 11-13 0-1 4-4 5-12 1-3 1-2 31-59 3-7 11-13	50.00 counds: 4. feriod 52.91 0.00 1.00 1.00 1.00 1.00 1.00 1.00 1
NO. 14 35 44 2 3 10 23 20 21 32 13 8 Fear Fota	Name Amina Muhar Amina Muhar Madison Bool Taylor Jones Shaylee Gon: Rori Harmon Shay Holle Aaliyah Moore Khadija Faye Gisella Maul Ndjakalenga la Jordana Codi Tionna Herror n als gest lead I Scoring Run I Changes	Wwenentanda D 1 (1st 10.00) 4 (4th 7:19) 1 (1st 10.00) 4 (4th 7:19) 1	Min 28:35 19:42 25:21 22:33 25:08 23:44 15:24 05:17 14:54 14:39 03:22 01:21	FG M-A 3-5 5-10 6-8 1-7 6-12 2-3 1-2 0-0 2-5 5-7 0-0 0-0 31-59	3P M-A 0-0 0-1 0-0 0-1 1-2 0-0 0-0 0-0 0-0 0-0 0-0 0-0 0	MA 2-2 2-2 3-4 0-0 2-2 2-3 0-0 0-0 0-0 0-0 0-0 11-13 is from evers	OR 3 0 0 0 2 0 0 0 0 0 0 0 0 0 0 0 0 0 0 0	0 0 0 2 27 USF 15 12 6	TEX 19 36 8	F FD 2 3 2 3 2 1 6 6 1 2 1 1 1 1 1 1 1 1 1 1 1 1 1 1	8 122 155 2 155 4 4 4 0 6 100 0 766 10 T66 11 156 1	AS 1 1 0 1 2 1 1 0 1 3 0 0 1 T T I by F	TO 1 1 1 0 0 1 3 0 1 0 1 0 2 11 echrid d 3r 7	ST 0 1 1 2 0 0 0 1 1 1 0 0 0 0 0 0 0 0 0 0	Blo BS 0 0 0 1 0 0 0 1 1 0 0 0 0 0 0 0 0 0 0	0 0 0 0 0 0 0 0 0 0 0 0 0 0 0 0 0 0 0	+/- 19 21 32 28 36 8 3 8 -4 8 -2 3	Dead Shootii 1st FG% 3PT% FT% 2nd FG% 3PT% FT% 3rd FG% 3PT% 5PT% 4th FG% 3PT% FT% GM FG% 3PT% FT% 5PT% FT%	Ball Reb 9-17 0-1 3-4 6-17 2-2 3-3 11-13 0-1 4-4 5-12 1-3 1-2 31-59 3-7 11-13	52.1. 52.1. 52.1. 52.1. 52.1. 52.1. 52.1. 52.1. 52.1. 53.3. 55. 52.1. 642.1.

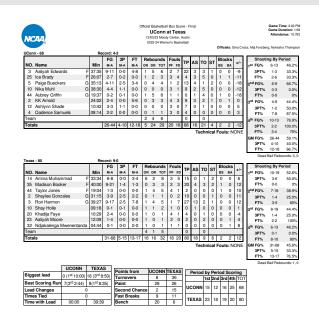






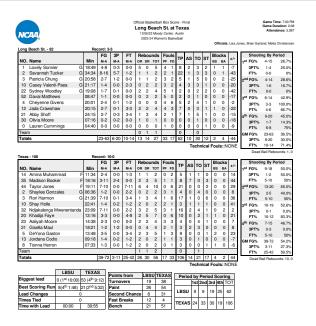
NC	да					0	ral R	obe Mood	I Box S rts at y Cente en's Bas	Texa:					Offic	cials: C	lee Kantner, Kirr	Game Du Attend	ie: 11:00 Al iration: 1:5 lance: 7,21 emoya Pug
ral F	Roberts - 74	Re	cord: 4-	3															
NO.	Name	Min	FG M-A	3P M-A	FT M-A		ebou	nds	Foul PF F		AS	то	ST	Bloo	ks BA	+/-	Shooti	ng By Po 5-19	eriod 26.3%
22	Ruthie Udoumoh E		6-12	0-0	1-1	5	3	8	5 4	13	2	2	2	0	2	-26	3PT%	0.3	0.0%
23	Emily Robinson F	32:57	3-10	1-4	0-0	1	3	4	0 0		2	1	3	0	1	-35	FT%	1-2	50%
2	Hannah Cooper G	35:59	4-13	1-1	2-4	0	4	4	2 6	11	7	6	2	0	2	-33	2nd FG%	4-16	25.0%
10	Taleyah Jones G	31:45	8-13	3-5	4-4	0	2	2	2 2	23	2	3	0	0	0	-26	3PT%	2-4	50.0%
20	Meghan Weinrich G	21:53	0-1	0-0	3-4	2	2	4	1 2	3	3	6	1	0	0	-33	FT%	3-4	75%
30	Sara Rodrigues	10:47	1-6	0-2	0-0	2	0	2	3 2	2	2	0	1	0	1	-3	ard FG%	8-15	53.3%
15	Ashlyn Sage	07:42	0-2	0-1	1-2	0	0	0	0 1	1	0	1	0	0	0	-15	3PT%	2-3	66.7%
11	Jalei Oglesby	18:07	4-10	1-1	2-2	0	1	1	2 1	11	0	1	1	0	2	-1	FT%	3-4	75%
3	Gentry Baldwin	08:40	1-2	1-1	0-0	0	1	1	0 0		1	0	1	0	0	-11	4th FG%	10-19	52.6%
1	Annyka Hellendrung	04:57	0-0	0-0	0-0	0	0	0	0 0	0	0	0	0	0	0	-5	3PT%	3-5	60.0%
33	Tara Biocanin	01:27	0-0	0-0	0-0	0	0	0	0 0		0	0	0	0	0	-2	FT%	6-7	85.7%
Tear	n					1	1	2		0		2					GM FG%	27-69	39.1%
Tota	ls.		27-69	7-15	13-17	11	17	28											
	-			, 10	10 17	100	1/	28	15 1	74	19 Te	22 chn	11 ical	Foul	8 s::N	-38 ONE	3PT% FT%	7-15 13-17 Rall Rebr	46.7% 76.5%
	- 112	Re	cord: 8-	0	FT		1/		Fouls		Te	chn	ical	Foul	s::N	ONE	FT% Dead	13-17 Ball Rebo	76.5% ounds: 3, 1
exas	- 112 Name	Re	cord: 8-			Re	bour	nds		74 TP			•••	_	s::N		FT% Dead	13-17	76.5% ounds: 3, 1
exas			cord: 8-	0 3P	FT	Re	bour	nds	Fouls		Te	chn	ical	Foul	s::N	ONE	FT% Dead Shooti	13-17 Ball Rebo	76.5% ounds: 3, 1
exas	Name	Min	cord: 8- FG M-A	0 3P M-A	FT M-A	Re	bour	nds TOT	Fouls	TP	AS	TO	ical	Blo BS	s::N	e/-	FT% Dead Shooti 1 st FG%	13-17 Ball Rebo ng By Pe 12-19	76.5% ounds: 3, 1 eriod 63.2%
exas NO.	Name Amina Muhammad F	Min 26:39	FG M-A	3P M-A	FT M-A 3-3	Re or	bour DR 5	nds TOT 5	Fouls	TP	AS 2	TO 2	ST 1	Blo BS 0	cks BA	+/- 33	FT% Dead Shooti 1st FG% 3PT%	13-17 Ball Rebo ng By Pr 12-19 0-0	76.5% ounds: 3, 1 eriod 63.2% 0.0%
NO. 14 35	Name Amina Muhammad F Madison Booker F	Min 26:39 20:32	FG M-A 4-5 8-9	3P M-A 0-0 1-1	FT M-A 3-3 0-0	Re or 0	bour DR 5	nds TOT 5	Fouls	TP 11 17	AS 2 3	TO 2 2	ST 1 0	Blo BS 0 2	cks BA 0	+/- 33 25	FT% Dead Shooti 1st FG% 3PT% FT%	13-17 Ball Rebo ng By Pe 12-19 0-0 4-8	76.5% bunds: 3, 1 eriod 63.2% 0.0% 50%
NO. 14 35 44	Name Amina Muhammad F Madison Booker F Taylor Jones F	Min 26:39 20:32 26:34	FG M-A 4-5 8-9 11-11	3P M-A 0-0 1-1 0-0	FT M-A 3-3 0-0 5-7	Re or 0 1	bour DR 5 1	nds TOT 5 2 15	Fouls PF FD 3 3 4 0 2 5	TP 11 17 27	AS 2 3 0 4 13	TO 2 2	ST 1 0 1	Blo BS 0 2 2	cks BA 0 0	+/- 33 25 32	FT% Dead Shooti 1st FG% 3PT% FT% 2nd FG%	13-17 Ball Rebo ng By Pe 12-19 0-0 4-8 11-18	76.5% bunds: 3, 1 eriod 63.2% 0.0% 50% 61.1%
NO. 14 35 44 2	Name Amina Muhammad F Madison Booker F Taylor Jones F Shaylee Gonzales G	Min 26:39 20:32 26:34 24:51	FG M-A 4-5 8-9 11-11 7-10	3P M-A 0-0 1-1 0-0 0-0	FT M-A 3-3 0-0 5-7 2-2	Re 0R 0 1 3	bour DR 5 1 12	nds TOT 5 2 15 2	Fouls PF FD 3 3 3 4 0 2 5 2 2 1 2 1 1	TP 11 17 27 16	AS 2 3 0 4 13 3	TO 2 2 1 2 2 2 2	ST 1 0 1 2	Blo BS 0 2 2	cks BA 0 0 0	+/- 33 25 32 30	FT% Dead Shooti 1st FG% 3PT% FT% 2nd FG% 3PT%	13-17 Ball Rebo ng By Pe 12-19 0-0 4-8 11-18 0-0	76.5% ounds: 3, 1 eriod 63.2% 0.0% 50% 61.1% 0.0%
NO. 14 35 44 2 3 10 23	Name Amina Muhammad F Madison Booker F Taylor Jones F Shaylee Gonzales G Rori Harmon G Shay Holle Aaliyah Moore	Min 26:39 20:32 26:34 24:51 25:14 28:07 15:06	FG M-A 4-5 8-9 11-11 7-10 5-12 3-7 4-12	3P M-A 0-0 1-1 0-0 0-0 0-2 0-0 0-0	FT M-A 3-3 0-0 5-7 2-2 0-2 0-0 1-2	Re 0 1 3 1 3 1 4	5 1 12 1 5 3 2	5 2 15 2 8 4 6	Fouls PF FD 3 3 3 4 0 2 5 2 2 1 2 1 1 2 1	TP 11 17 27 16 10 6	AS 2 3 0 4 13 3 0	TO 2 2 1 2 2 3	ST 1 0 1 2 5 1 1	Blo BS 0 2 2 0 2 0	cks BA 0 0 0 0 0	+/- 33 25 32 30 27 21 3	FT% Dead Shooti 1st FG% 3PT% FT% 2nd FG% 3PT% FT%	13-17 Ball Rebo ng By Pe 12-19 0-0 4-8 11-18 0-0 1-1	76.5% sunds: 3, 1 eriod 63.2% 0.0% 50% 61.1% 0.0% 100%
NO. 14 35 44 2 3 10 23 32	Amina Muhammad F Madison Booker F Taylor Jones F Shaylee Gonzales G Rori Harmon G Shay Holle Aaliyah Moore	Min 26:39 20:32 26:34 24:51 25:14 28:07 15:06 11:32	FG M-A 4-5 8-9 11-11 7-10 5-12 3-7 4-12 0-2	3P M-A 0-0 1-1 0-0 0-0 0-2 0-0 0-0 0-0	FT M-A 3-3 0-0 5-7 2-2 0-2 0-0 1-2 2-2	Re 0R 0 1 3 1 3 1 4 0	5 1 12 1 5 3	101 5 2 15 2 8 4	Fouls PF FD 3 3 3 4 0 2 5 2 2 1 2 1 1 2 1	TP 11 17 27 16 10 6 9 2	AS 2 3 0 4 13 3 0 0	TO 2 2 1 2 2 2 3 1	ST 1 0 1 2 5 1 1 0 0	Blo BS 0 2 2 0 2 0 0 2 2	Cks BA 0 0 0 0 0 0	+/- 33 25 32 30 27 21 3 3	FT% Dead Shooti 1st FG% 3PT% FT% 2nd FG% 3PT% FT% 3rd FG%	13-17 Ball Rebo ng By Pe 12-19 0-0 4-8 11-18 0-0 1-1 15-23	76.5% bunds: 3, 1 briod 63.2% 0.0% 61.1% 0.0% 100% 65.2%
NO. 14 35 44 2 3 10 23 32 21	Name Amina Muhammad F Madison Booker F Taylor Jones F Shaylee Gonzales G Rori Harmon G Shay Holle Aaliyah Moore Ndjakalenga Mwenentanda	Min 26:39 20:32 26:34 24:51 25:14 28:07 15:06 11:32 12:56	FG M-A 4-5 8-9 11-11 7-10 5-12 3-7 4-12 0-2 3-6	0-0 1-1 0-0 0-0 0-2 0-0 0-0 0-0 1-3	FT M-A 3-3 0-0 5-7 2-2 0-2 0-0 1-2	Re 0 1 3 1 3 1 4	5 1 12 1 5 3 2	5 2 15 2 8 4 6	Fouls PF FD 3 3 4 0 2 5 2 2 1 1 2 1 2 1 0 0	TP 11 17 27 16 10 6 9 2 7	AS 2 3 0 4 13 3 0 0 2	TO 2 2 1 2 2 2 3 1 0	ST 1 0 1 2 5 1 1 0 0 0	Blo BS 0 2 2 0 2 0	cks BA 0 0 0 0 0	+/- 33 25 32 30 27 21 3 3	FT% Dead Shooti 1st FG% 3PT% FT% 2nd FG% 3PT% FT% 3rd FG% 3PT% 3PT%	13-17 Ball Rebo ng By Pe 12-19 0-0 4-8 11-18 0-0 1-1 15-23 1-3	76.5% bunds: 3, 1 briod 63.2% 0.0% 50% 61.1% 0.0% 100% 65.2% 33.3%
NO. 14 35 44 2 3 10 23 32 21 13	Name Amina Muhammad F Madison Booker F Taylor Jones F Shaylee Gonzales G Rori Harmon G Shay Holle Asilyah Moore Nojakalenga Mwenentanda Gisella Maul Jordana Codio	Min 26:39 20:32 26:34 24:51 25:14 28:07 15:06 11:32 12:56 05:44	FG M-A 4-5 8-9 11-11 7-10 5-12 3-7 4-12 0-2 3-6 2-3	3P M-A 0-0 1-1 0-0 0-0 0-2 0-0 0-0 1-3 1-2	FT M-A 3-3 0-0 5-7 2-2 0-2 0-0 1-2 2-2 0-0 0-0	Re 0R 0 1 3 1 3 1 4 0 0 0 0	5 1 12 1 5 3 2 0 1	5 2 15 2 8 4 6 0 1 0	Fouls PF FD 3 3 3 4 0 2 5 2 2 1 1 1 1 2 1 0 0 0 0	TP 11 17 27 16 10 6 9 2 7 5	AS 2 3 0 4 13 3 0 0 2 0	TO 2 2 1 2 2 2 3 1 0 0 0	ST 1 0 1 2 5 1 1 0 0 0 0	Blo B8 0 2 2 0 0 2 0 0 0 0 0 0	Cks BA 0 0 0 0 0 0 0	+/- 33 25 32 30 27 21 3 3 7	FT% Dead Shooti 1st FG% 3PT% FT% 2nd FG% 3PT% FT% 3rd FG% 3PT% FT%	13-17 Ball Rebo ng By Pe 12-19 0-0 4-8 11-18 0-0 1-1 15-23 1-3 6-7	76.5% bunds: 3, 1 eriod 63.2% 0.0% 50% 61.1% 0.0% 100% 65.2% 33.3% 85.7%
NO. 14 35 44 2 3 10 23 32	Name Amina Muhammad F Madison Booker F Taylor Jones F Shaylee Gonzales G Rori Harmon G Shay Holle Aaliyah Moore Ndjakalenga Mwenentanda	Min 26:39 20:32 26:34 24:51 25:14 28:07 15:06 11:32 12:56	FG M-A 4-5 8-9 11-11 7-10 5-12 3-7 4-12 0-2 3-6	0-0 1-1 0-0 0-0 0-2 0-0 0-0 0-0 1-3	FT M-A 3-3 0-0 5-7 2-2 0-0 1-2 2-2 0-0	Re 0R 1 3 1 3 1 4 0	5 1 12 1 5 3 2 0 1 0 0	5 2 15 2 8 4 6 0 1 0 0	Fouls PF FD 3 3 4 0 2 5 2 2 1 1 2 1 2 1 0 0	TP 11 17 27 16 10 6 9 2 7 5 2	AS 2 3 0 4 13 3 0 0 2	TO 2 2 1 2 2 3 1 0 0 0 0	ST 1 0 1 2 5 1 1 0 0 0	Blo BS 0 2 2 0 0 2 0 0 2 0 0 0 0 0 0 0 0 0 0	Cks BA 0 0 0 0 0 0 0 0 0 0	+/- 33 25 32 30 27 21 3 3	FT% Dead Shooti 1 ⁸¹ FG% 3PT% FT% 2 nd FG% 3PT% 3 rd FG% 3PT% FT% 4 th FG%	13-17 Ball Rebo ng By Pe 12-19 0-0 4-8 11-18 0-0 1-1 15-23 1-3 6-7 10-18	76.5% punds: 3, 1 priod 63.2% 0.0% 50% 61.1% 100% 65.2% 33.3% 85.7%
NO. 14 35 44 2 3 10 23 32 21 13 8	Amme Amina Muhammad F Madison Booker T Taylor Jones F Shaylee Gonzales G Rori Harmon G Shay Holle Aaliyah Moore Noljekalenga Mwenentanda Gisella Maul Jordana Codio Tionna Herron	Min 26:39 20:32 26:34 24:51 25:14 28:07 15:06 11:32 12:56 05:44	FG M-A 4-5 8-9 11-11 7-10 5-12 3-7 4-12 0-2 3-6 2-3	3P M-A 0-0 1-1 0-0 0-0 0-2 0-0 0-0 1-3 1-2	FT M-A 3-3 0-0 5-7 2-2 0-2 0-0 1-2 2-2 0-0 0-0	Re 0R 0 1 3 1 3 1 4 0 0 0 0	5 1 12 1 5 3 2 0 1	5 2 15 2 8 4 6 0 1 0	Fouls PF FD 3 3 3 4 0 2 5 2 2 1 1 1 1 2 1 0 0 0 0	TP 11 17 27 16 10 6 9 2 7 5	AS 2 3 0 4 13 3 0 0 2 0	TO 2 2 1 2 2 2 3 1 0 0 0	ST 1 0 1 2 5 1 1 0 0 0 0	Blo B8 0 2 2 0 0 2 0 0 0 0 0 0	Cks BA 0 0 0 0 0 0 0	+/- 33 25 32 30 27 21 3 3 7	FT% Dead Shooti 1 st FG% 3PT% FT% 2 nd FG% 3PT% FT% 3 rd FG% 3PT% 4 th FG% 3PT%	13-17 Ball Rebo ng By Pr 12-19 0-0 4-8 11-18 0-0 1-1 15-23 1-3 6-7 10-18 2-5	76.5% punds: 3, 1 priod 63.2% 0.0% 50% 61.1% 100% 65.2% 33.3% 85.7% 55.6% 40.0%
NO. 14 35 44 2 3 10 23 32 21 13 8	Name Amina Muhammad F Amina Muhammad F Madison Booker F Taylor Jones F Shaylee Gonzales G Shay Holle Aallyah Moore Ndjakalenga Mwenentanda Gisella Maul Jordana Codio Tionna Herron	Min 26:39 20:32 26:34 24:51 25:14 28:07 15:06 11:32 12:56 05:44	FG M-A 4-5 8-9 11-11 7-10 5-12 3-7 4-12 0-2 3-6 2-3	3P M-A 0-0 1-1 0-0 0-0 0-2 0-0 0-0 0-0 1-3 1-2 0-0	FT M-A 3-3 0-0 5-7 2-2 0-2 0-0 1-2 2-2 0-0 0-0	Re OR 0 1 3 1 4 0 0 0 0 0	5 1 12 1 5 3 2 0 1 0 0 2	5 2 15 2 8 4 6 0 1 0 0 2	Fouls PF FD 3 3 3 4 0 2 5 2 2 1 1 1 1 2 1 0 0 0 0	TP 11 17 27 16 10 6 9 2 7 5 2	AS 2 3 0 4 13 3 0 0 2 0	TO 2 2 1 2 2 3 1 0 0 0 0	ST 1 0 1 2 5 1 1 0 0 0 0	Blo B8 0 2 2 0 0 2 0 0 0 0 0 0	Cks BA 0 0 0 0 0 0 0	+/- 33 25 32 30 27 21 3 3 7	FT% Dead Shooti 1st FG% 3PT% FT% 2nd FG% 3PT% 3rd FG% 3PT% FT% 3rd FG% 3PT% FT% 4th FG% 3PT% FT% 3PT% 5PT%	13-17 Ball Rebo ng By Pr 12-19 0-0 4-8 11-18 0-0 1-1 15-23 1-3 6-7 10-18 2-5 2-2	76.5% punds: 3, 1 priod 63.2% 0.0% 50% 61.1% 100% 65.2% 40.0% 100% 100% 100%
NO. 14 35 44 2 3 10 23 32 21 13 8	Name Amina Muhammad F Amina Muhammad F Madison Booker F Taylor Jones F Shaylee Gonzales G Shay Holle Aallyah Moore Ndjakalenga Mwenentanda Gisella Maul Jordana Codio Tionna Herron	Min 26:39 20:32 26:34 24:51 25:14 28:07 15:06 11:32 12:56 05:44	FG M-A 4-5 8-9 11-11 7-10 5-12 3-7 4-12 0-2 3-6 2-3 1-1	3P M-A 0-0 1-1 0-0 0-0 0-2 0-0 0-0 0-0 1-3 1-2 0-0	FT M-A 3-3 0-0 5-7 2-2 0-2 0-0 1-2 2-2 0-0 0-0 0-0	Re OR 0 1 3 1 4 0 0 0 0 0 0	5 1 12 1 5 3 2 0 1 0 0 2	5 2 15 2 8 4 6 0 1 0 0 2	Fouls PF FD 3 3 4 0 2 5 2 2 1 2 1 1 2 1 2 1 0 0 0 0 0 1 0	TP 11 17 27 16 10 6 9 2 7 5 2 0	AS 2 3 0 4 13 3 0 0 2 0 0 0 27	TO 2 2 1 2 2 3 1 0 0 0 0 15	ST 1 0 1 2 5 1 1 0 0 0 0 0 111	Blo BS 0 2 2 0 0 0 0 0 0 0	Cks BA 0 0 0 0 0 0 0 0 0 0 0 0	+/- 33 25 32 30 27 21 3 3 7 3 6	FT% Dead Shooti 1st FG% 3PT% FT% 2nd FG% 3PT% FT% 3rd FG% 3PT% FT% 4th FG% 3PT% FT% GM FG%	13-17 Ball Rebo ng By Pe 12-19 0-0 4-8 11-18 0-0 1-1 15-23 1-3 6-7 10-18 2-5 2-2 48-78	76.5% punds: 3, 1 priod 63.2% 0.0% 50% 61.1% 100% 65.2% 33.3% 40.0% 100% 61.5% 61.5%
NO. 14 35 44 2 3 10 23 32 21 13 8	Name Amina Muhammad F Amina Muhammad F Madison Booker F Taylor Jones F Shaylee Gonzales G Shay Holle Aallyah Moore Ndjakalenga Mwenentanda Gisella Maul Jordana Codio Tionna Herron	Min 26:39 20:32 26:34 24:51 25:14 28:07 15:06 11:32 12:56 05:44 02:45	FG M-A 4-5 8-9 11-11 7-10 5-12 3-7 4-12 0-2 3-6 2-3 1-1	0 3P M-A 0-0 1-1 0-0 0-0 0-0 0-0 0-0 1-3 1-2 0-0	FT MA 3-3 0-0 5-7 2-2 0-0 0-0 0-0 0-0 13-18	Re OR 0 1 3 1 4 0 0 0 0 0 0	bour DR 5 1 12 1 5 3 2 0 1 0 0 2 32	nds rot 5 2 15 2 8 4 6 0 1 0 0 2	Fouls 7 FD FD 7 FD 7 FD 7 FD 7 FD 7 FD 7 FD	TP 11 17 27 16 10 6 9 2 7 5 2 0 112	AS 2 3 0 4 13 3 0 0 2 0 0 0 Te	TO 2 2 1 2 2 3 1 0 0 0 0 15 chn	ST 1 0 1 2 5 1 1 0 0 0 0 0 111 ical	Blo BS 0 2 2 0 0 2 0 0 0 0 0 8 Foul:	0 0 0 0 0 0 0 0 0 0 0 0 0 0 0 0 0 0 0	*/- 33 25 32 30 27 21 3 3 7 3 6	FT% Dead Shooti 14 FG% 3PT% FT% 2nd FG% 3PT% FT% 3rd FG% 3PT% FT% 4th FG% 3PT% FT% GM FG% 3PT% FT% FT%	13-17 Ball Rebo ng By Pe 12-19 0-0 4-8 11-18 0-0 1-1 15-23 1-3 6-7 10-18 2-5 2-2 48-78 3-8 13-18	76.5% bunds: 3, 1 briod 63.2% 0.0% 50% 61.1% 100% 65.2% 33.3% 85.7% 40.0% 61.5% 37.5% 61.5%
NO. 14 35 44 2 3 10 23 32 21 13 8 Fear	Name Amina Muhammad F Amina Muhammad F Taylor Jones F Taylor Jones F Shaylee Gonzales G Roi Harmon G Shay Holle Asilyah Moore Najkakenga Mwenentanda Giselia Maul Joordana Codio Tionna Herron 1 Is	Min 26:39 20:32 26:34 24:51 25:14 28:07 15:06 11:35 05:44 02:45	oord: 8- FG M-A 4-5 8-9 11-11 7-10 5-12 3-7 4-12 0-2 3-6 2-3 1-1 48-78	0 3P M-A 0-0 1-1 0-0 0-0 0-0 0-0 0-0 1-3 1-2 0-0	FT MA 3-3 0-0 5-7 2-2 0-0 0-0 0-0 0-0 13-18	Re OR 0 1 3 1 4 0 0 0 0 0 0	5 1 12 1 5 3 2 0 1 0 0 2 32	nds rot 5 2 15 2 8 4 6 0 1 0 0 2 45	Fouls PF FD 3 3 3 4 0 0 2 5 2 2 1 1 1 1 2 1 2 1 0 0 0 1 0 18 15	TP 11 17 27 16 10 6 9 2 7 5 2 0 112	AS 2 3 0 4 13 3 0 0 2 0 0 0 27	TO 2 2 1 2 2 3 1 0 0 0 0 15 chn	ST 1 0 1 2 5 1 1 0 0 0 0 0 111 ical	Blo BS 0 2 2 0 0 2 0 0 0 0 0 8 Foul:	0 0 0 0 0 0 0 0 0 0 0 0 0 0 0 0 0 0 0	*/- 33 25 32 30 27 21 3 3 7 3 6	FT% Dead Shooti 14 FG% 3PT% FT% 2nd FG% 3PT% FT% 3rd FG% 3PT% FT% 4th FG% 3PT% FT% GM FG% 3PT% FT% FT%	13-17 Ball Rebo ng By Pe 12-19 0-0 4-8 11-18 0-0 1-1 15-23 1-3 6-7 10-18 2-5 2-2 48-78 3-8 13-18	76.5% bunds: 3, 1 briod 63.2% 0.0% 50% 61.1% 0.0% 65.2% 85.7% 55.6% 40.0% 61.5% 72.2%
NO. 14 35 44 2 3 10 23 32 21 13 8 Fear	Name Amina Muhammad Amina Muhammad Amina Muhammad Fayler Jones Shaylee Gonzales G Ron Harmon G Shaylee Gonzales G Ron Harmon G Shaylee Gonzales G Ron Harmon G Single Manual Jordana Codio Tionna Herron In Is ORU est lead 0 (18*10.00)	Min 26:39 20:32 26:34 24:51 25:14 28:07 15:06 11:32 12:56 05:44 02:45	Coord: 8-FG M-A 4-5 8-9 11-11 7-10 5-12 3-7 4-12 0-2 3-6 2-3 1-1 48-78	3P M-A 0-0 1-1 0-0 0-0 0-0 0-0 0-0 1-3 1-2 0-0	FT MA 3-3 0-0 5-7 2-2 0-0 0-0 0-0 0-0 13-18	Re OR 0 1 3 1 4 0 0 0 0 0 0	bour DR : 5 1 12 1 5 3 2 0 1 0 0 2 32	nds TOT 5 2 15 2 8 4 6 0 1 0 2 45	Fouls PF FD 3 3 3 4 0 0 2 5 2 2 2 1 1 1 1 2 1 2 1 0 0 0 0 1 1 0 1 18 15 15 15 15 15 15 15 15 15 15 15 15 15	TP 11 17 27 16 10 6 9 2 7 5 2 0 112	AS 2 3 0 4 13 3 0 0 2 0 0 0 Te	TO 2 2 1 2 2 2 3 1 0 0 0 0 15 chn	ST 1 0 1 2 5 1 1 0 0 0 0 0 111 ical	Blo BS 0 2 2 0 0 0 0 0 0 8 Fouls	cks BA 0 0 0 0 0 0 0 0 0 0 0 0 0 0 0 0 0 0	*/- 33 25 32 30 27 21 3 7 3 6	FT% Dead Shooti 14 FG% 3PT% FT% 2nd FG% 3PT% FT% 3rd FG% 3PT% FT% 4th FG% 3PT% FT% GM FG% 3PT% FT% FT%	13-17 Ball Rebo ng By Pe 12-19 0-0 4-8 11-18 0-0 1-1 15-23 1-3 6-7 10-18 2-5 2-2 48-78 3-8 13-18	76.5% bunds: 3, 1 briod 63.2% 0.0% 50% 61.1% 0.0% 65.2% 85.7% 55.6% 40.0% 61.5% 72.2%
NO. 14 35 44 2 3 10 23 32 21 13 8 Tearr Tota	Name Amina Muhammad F Madison Booker F Taylor Jones S Shaylee Gonzales G Rori Harmon G Shay Holie Asilyah Moore Najkakenga Mwenentanda Gisefla Maul Joordana Cedio Tonna Herron S S S ORU est lead O(1 ²¹ 10.00) SCoring Run (4 ²⁸ 8.26)	Min 26:39 20:32 26:34 24:51 25:14 28:07 15:06 11:35 05:44 02:45	Coord: 8-8-9 M-A 4-5 8-9 11-11 7-10 5-12 3-7 4-12 0-2 3-6 2-3 1-1 48-78	3P M-A 0-0 1-1 0-0 0-0 0-2 0-0 0-0 1-3 1-2 0-0 3-8	FT M-A 3-3 0-0 5-7 2-2 0-2 0-0 0-0 1-2 2-2 0-0 0-0 13-18	Re OR 0 1 3 1 3 1 4 0 0 0 0 0 1 13	bour DR : 5 1 12 1 5 3 2 0 1 0 0 0 2 32	nds TOT 5 2 15 2 8 4 6 0 1 0 2 45	Fouls PF F0 3 3 3 4 0 0 2 5 2 2 2 1 1 1 1 2 1 1 2 1 0 0 0 0 1 1 0 1 18 15 XAS 32	TP 11 17 27 16 10 6 9 2 7 5 2 0 1112	AS 2 3 0 4 13 3 0 0 2 0 0 Te iod b	TO 2 2 1 2 2 2 3 1 0 0 0 0 15 chn	ST 1 0 1 2 5 1 1 0 0 0 0 0 111 ical	Blo BS 0 2 2 0 0 0 0 0 0 0 0 8 Foul:	0 0 0 0 0 0 0 0 0 0 0 0 0 0 0 0 0 0 0	*/- 33 25 32 30 27 21 3 3 7 3 6	FT% Dead Shooti 14 FG% 3PT% FT% 2nd FG% 3PT% FT% 3rd FG% 3PT% FT% 4th FG% 3PT% FT% GM FG% 3PT% FT% FT%	13-17 Ball Rebo ng By Pe 12-19 0-0 4-8 11-18 0-0 1-1 15-23 1-3 6-7 10-18 2-5 2-2 48-78 3-8 13-18	76.5% bunds: 3, 1 briod 63.2% 0.0% 50% 61.1% 0.0% 65.2% 85.7% 55.6% 40.0% 61.5% 72.2%
NO. 14 35 44 2 3 10 23 32 21 13 8 Tear Tota	Name Amina Muhammad F Amina Muhammad F Taylor Jones ST Taylor Jones ST Staylee Gonzales G Ron Harmon G Staylee G	Min 26:39 20:32 26:34 24:51 25:14 28:07 15:06 11:32 12:56 05:44 02:45	Coord: 8-8-9 M-A 4-5 8-9 11-11 7-10 5-12 3-7 4-12 0-2 3-6 2-3 1-1 48-78	3P M-A 0-0 1-1 0-0 0-0 0-2 0-0 0-0 1-3 1-2 0-0 3-8	FT MA 3-3 0-0 5-7 2-2 0-0 0-0 0-0 0-0 13-18	Re OR 0 1 3 1 3 1 4 0 0 0 0 0 1 13	5 1 12 1 5 3 2 0 1 0 0 0 2 32 32 ORIU	5 2 15 2 8 4 6 0 1 1 0 0 2 45	Foulstreet F0	TP 11 17 27 16 10 6 9 2 7 5 2 0 112	AS 2 3 0 4 13 3 0 0 2 0 0 Te iod b	TO 2 2 1 2 2 3 1 0 0 0 0 15 cchn	ST 1 0 1 2 5 1 1 0 0 0 0 0 111 ical	Blo BS 0 2 2 0 0 0 0 0 0 0 0 8 Foul:	0 0 0 0 0 0 0 0 0 0 0 0 0 0 0 0 0 0 0	*/- 33 25 32 30 27 21 3 3 7 3 6	FT% Dead Shooti 14 FG% 3PT% FT% 2nd FG% 3PT% FT% 3rd FG% 3PT% FT% 4th FG% 3PT% FT% GM FG% 3PT% FT% FT%	13-17 Ball Rebo ng By Pe 12-19 0-0 4-8 11-18 0-0 1-1 15-23 1-3 6-7 10-18 2-5 2-2 48-78 3-8 13-18	76.5% bunds: 3, 1 briod 63.2% 0.0% 50% 61.1% 0.0% 65.2% 85.7% 55.6% 40.0% 61.5% 72.2%
NO. 14 35 44 2 3 10 23 32 21 13 8 Tear Tota Bigg Best Leac	Name Amina Muhammad F Madison Booker F Taylor Jones S Shaylee Gonzales G Rori Harmon G Shay Holie Asilyah Moore Najkakenga Mwenentanda Gisefla Maul Joordana Cedio Tonna Herron S S S ORU est lead O(1 ²¹ 10.00) SCoring Run (4 ²⁸ 8.26)	Min 26:39 20:32 26:34 24:51 25:14 28:07 15:06 11:32 12:56 05:44 02:45	FG MA 4-5 8-9 11-11 7-10 5-12 3-7 4-12 3-6 2-3 1-1 48-78	3P M-A 0-0 1-1 0-0 0-0 0-0 0-0 1-3 1-2 0-0 3-8	FT MA 3-3 0-0 5-7 2-2 0-0 1-2 2-2 0-0 0-0 13-18 s from evers	Re OR 0 1 3 1 3 1 4 0 0 0 0 0 1 13	bour DR : 5 1 12 1 5 3 2 0 1 0 0 0 2 32	5 2 15 2 8 4 6 0 1 0 0 2 45	Fouls PF F0 3 3 3 4 0 0 2 5 2 2 2 1 1 1 1 2 1 1 2 1 0 0 0 0 1 1 0 1 18 15 XAS 32	TP 11 17 27 16 10 6 9 2 7 5 2 0 1112	AS 2 3 0 4 13 3 0 0 2 0 0 Te iod b	TO 2 2 1 2 2 2 3 1 0 0 0 0 15 chn	ST 1 0 1 2 5 1 1 0 0 0 0 111 ical	Blo BS 0 2 2 0 0 2 0 0 0 0 0 0 0 0 0 0 0 0 0	cks BA 0 0 0 0 0 0 0 0 0 0 0 0 0 0 0 0 0 0	*/- 33 25 32 30 27 21 3 3 7 3 6 38 ONE	FT% Dead Shooti 14 FG% 3PT% FT% 2nd FG% 3PT% FT% 3rd FG% 3PT% FT% 4th FG% 3PT% FT% GM FG% 3PT% FT% FT%	13-17 Ball Rebo ng By Pe 12-19 0-0 4-8 11-18 0-0 1-1 15-23 1-3 6-7 10-18 2-5 2-2 48-78 3-8 13-18	76.5% bunds: 3, 1 briod 63.2% 0.0% 61.1% 100% 65.2% 33.3% 85.7% 40.0% 61.5% 37.5% 72.2%







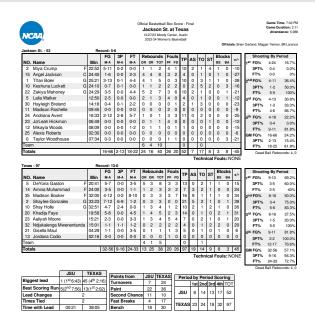


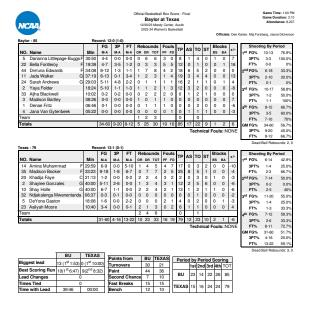




NC	ZAA						20/2	Tex 3 Bert	ketbal as a Ogder 4 Worr	t UT	RC	iV sinbury									Game Ti Game Du Attend	
•			_	cord: 1			2	023-2	4 Worr	ens t	Sasau	erto esti					0	fficials	s: Sea	ın Martin, L	ee Mullen,	Ashley E
exas	- 104		Re	FG FG	2-0 3P	FT	Re	ebou		Fo		TP	AS	то	ST	Ble	ocks	+/-	Г	Shooti	ing By Pi	eriod
	Name		Min	M-A	M-A	M-A	OR		TOT	• •	FD				-	BS	BA		15	- FG 76	10-19	52.€
14	Amina Muhamr			2-4	0-0	2-3	2	2	4	3	2	6	3	1	1	0	0	31	Ш	3PT%	2-3	66.7
	Madison Booke		20:13	4-11	0-1	2-2	4	4	8	4	2	10	4	2	1	0	0	16	Ш	FT%	4-5	80
	Khadija Faye	С	16:29	2-6	0-0	4-4	4	1	5	1	4	8	1	0	1	1	2	18	2 ⁿ	d FG%	9-15	60.0
2	Shaylee Gonza		23:06	5-7	2-2	0-0	0	7	7	3	0	12	3	0	2	0	0	41	Ш	3PT%	3-5	60.0
3	Rori Harmon	G	16:00	5-6	2-3	0-0	0	5	5	2	3	12	8	0	3	0	0	36		FT%	8-8	100
	Ndjakalenga M		19:22	4-9	0-0	2-2	1	2	3	0	2	10	0	2	0	0	- 1	14	3"	d FG%	13-23	56.5
5	DeYona Gastor	n	21:44	6-9	0-0	0-0	3	1	4	2	0	12	0	1	0	0	0	25	П	3PT%	2-3	66.7
	Shay Holle		21:00	4-5	3-4	0-0	0	0	0	3	0	11	1	3	1	0	0	35	П	FT%	0-0	
	Aaliyah Moore		23:19	3-6	1-2	5-6	2	7	9	2	4	12	2	1	2	1	0	31	411	h FG%	7-14	50.0
21	Gisella Maul		14:36	1-5	1-2	0-0	0	1	1	1	0	3	6	0	0	0	0	8	Ш	3PT%	4-5	80.0
8	Tionna Herron		00:24	1-1	0-0	0-0	0	0	0	0	0	2	0	0	0	0	0	1	П	FT%	3-4	75
25	Sarah Graves		05:43	2-2	2-2	0-0	0	0	0	0	0	6	1	0	0	0	0	9	GI	M FG%	39-71	54.5
Tear	n						2	1	3			0		1					Ш	3PT%	11-16	68.8
Tota	ils			39-71	11-16	15-17	18	31	49	21	17	104	29	11	11	2	3	53	П	FT%	15-17	88.2
				cord: 0			р.			F	.1-					DI-	-1			Chast	as D. D.	and and
NO	Nama		Min	FG M.A	3P	FT M.A		bou		Fo		TP	AS	то	ST	Blo	cks	+/-	.,		ing By P	
NO.	Name Charlotte O'Kee	ete F	Min 25:36	FG		FT M-A						TP	AS 0	-				+/-	15		4-15	26.3
1	Charlotte O'Ker	efe F		FG M-A	3P M-A 3-5	M-A	OR O	DR	тот	PF 5	FD 0		0	2	2	BS 3	BA O	-34	15	FG%	4-15	26.7 14.3
		efe F	25:36 15:03	FG M-A 4-8	3P M-A	M-A 0-0	OR	DR 1	тот	PF	FD	TP 11 0 19	_	-		BS	ВА		ľ	FG% 3PT% FT%	4-15 1-7	26.1 14.3 100
3 2	Charlotte O'Kee Zariah Sango Iyana Dorsey	F	25:36 15:03 33:14	FG M-A 4-8 0-4	3P M-A 3-5 0-0 1-10	M-A 0-0 0-0	0R 0 3	DR 1	1 4	PF 5 5	0 2	0 19	0 0 1	2	0 0	3 0 0	0 2 0	-34 -19	ľ	FG% 3PT% FT% d FG%	4-15 1-7 2-2 4-15	26.1 14.3 100 26.1
3 2	Charlotte O'Ker Zariah Sango	F	25:36 15:03 33:14 38:49	FG M-A 4-8 0-4 4-16	3P M-A 3-5 0-0	M-A 0-0 0-0 10-10	0R 0 3 0	DR 1 1 0	1 4 0	PF 5 5 2	0 2 8	0	0	2 0 1	2	88 3 0	0 2	-34 -19 -50 -49	ľ	FG% 3PT% FT%	4-15 1-7 2-2	26.1 14.1 100 26.1 25.0
1 3 2 12 20	Charlotte O'Ker Zariah Sango Iyana Dorsey Kade Hackerot Mele Kallahi	F G t G	25:36 15:03 33:14 38:49	FG M-A 4-8 0-4 4-16 1-10	3P M-A 3-5 0-0 1-10 1-5 0-0	M-A 0-0 0-0 10-10 7-12 0-0	0 3 0 0	DR 1 1 0 7	1 4 0 7	PF 5 5 2 2 0	0 2 8 9	0 19 10 2	0 0 1 5	2 0 1 4 5	2 0 0 0	3 0 0 0	0 2 0 0 0	-34 -19 -50 -49 -24	2 ⁿ	FG% 3PT% FT% id FG% 3PT% FT%	4-15 1-7 2-2 4-15 2-8 3-4	26.1 14.1 10 26.1 25.0 7
1 3 2 12 20	Charlotte O'Kee Zariah Sango Iyana Dorsey Kade Hackerot	F G t G	25:36 15:03 33:14 38:49 20:11	FG M-A 4-8 0-4 4-16 1-10 1-1	3P M-A 3-5 0-0 1-10 1-5	M-A 0-0 0-0 10-10 7-12	OR 0 3 0 0	DR 1 1 0 7	1 4 0 7 0	PF 5 5 2 2	0 2 8 9	0 19 10	0 0 1 5	2 0 1 4	2 0 0	3 0 0 0	0 2 0 0	-34 -19 -50 -49	2 ⁿ	FG% 3PT% FT% d FG% 3PT% FT% d FG%	4-15 1-7 2-2 4-15 2-8 3-4 2-7	26.1 10.0 26.1 25.0 75 28.6
1 3 2 12 20 10	Charlotte O'Ker Zariah Sango Iyana Dorsey Kade Hackerot Mele Kailahi Ashton McCorr	F G t G	25:36 15:03 33:14 38:49 20:11 28:09	FG M-A 4-8 0-4 4-16 1-10 1-1 1-3	3P M-A 3-5 0-0 1-10 1-5 0-0 1-3	M-A 0-0 0-0 10-10 7-12 0-0 0-0	OR 0 3 0 0 0 0 0	DR 1 1 0 7 0	TOT 1 4 0 7 0 0 0	PF 5 5 2 2 0 2	0 2 8 9 1	0 19 10 2	0 0 1 5 0	2 0 1 4 5	2 0 0 0 0	8S 0 0 0 0	BA 0 2 0 0 0 0 0 0	-34 -19 -50 -49 -24 -33	2 ⁿ	FG% 3PT% FT% 3PT% 3PT% FG% 3PT%	4-15 1-7 2-2 4-15 2-8 3-4 2-7 1-3	26.1 14.1 100 26.1 25.0 79 28.0 33.1
1 3 2 12 20 10 21 0	Charlotte O'Ker Zariah Sango Iyana Dorsey Kade Hackerot Mele Kailahi Ashton McCorr Arianna Sturdiv	F G t G	25:36 15:03 33:14 38:49 20:11 28:09 19:49	FG M-A 4-8 0-4 4-16 1-10 1-1 1-3 2-4	3P M-A 3-5 0-0 1-10 1-5 0-0 1-3 0-1	M-A 0-0 0-0 10-10 7-12 0-0 0-0 0-0	OR 0 3 0 0 0 0 1	DR 1 1 0 7 0 0 0	1 4 0 7 0 0	PF 5 5 2 2 0 2 1	0 2 8 9 1 0	0 19 10 2 3 4	0 0 1 5 0	2 0 1 4 5 0	2 0 0 0 0 1	8S 0 0 0 0 0	0 2 0 0 0 0	-34 -19 -50 -49 -24 -33 -29	2 ⁿ	FG% 3PT% FT% d FG% 3PT% FG% 3PT% FF%	4-15 1-7 2-2 4-15 2-8 3-4 2-7 1-3 10-14	26.1 14.1 100 26.1 25.0 7! 28.6 33.1 71.4
1 3 2 12 20 10 21 0	Charlotte O'Ker Zariah Sango Iyana Dorsey Kade Hackerot Mele Kailahi Ashton McCorr Arianna Sturdiv Tierra Trotter Faith Phillips	F G t G	25:36 15:03 33:14 38:49 20:11 28:09 19:49 13:25	FG M-A 4-8 0-4 4-16 1-10 1-1 1-3 2-4 1-2	3P M-A 3-5 0-0 1-10 1-5 0-0 1-3 0-1 0-0	M-A 0-0 0-0 10-10 7-12 0-0 0-0 0-0	OR 0 0 0 0 1 0 0	DR 1 1 0 7 0 0 0	1 4 0 7 0 0 1	PF 5 5 2 2 0 2 1 0	FD 0 2 8 9 1 0 1 0	0 19 10 2 3 4	0 0 1 5 0 1 0 2	2 0 1 4 5 0 1 4	2 0 0 0 0 1 0	8S 0 0 0 0 0 0	0 2 0 0 0 0 0	-34 -19 -50 -49 -24 -33 -29 -23	2 ⁿ	FG% 3PT% FT% d FG% 3PT% FT% d FG% 3PT% FT%	4-15 1-7 2-2 4-15 2-8 3-4 2-7 1-3 10-14 4-11	26.1 14.3 100 26.1 25.0 79 28.0 33.1 71.4
1 3 2 12 20 10 21 0 22	Charlotte O'Ker Zariah Sango Iyana Dorsey Kade Hackerot Mele Kailahi Ashton McCorr Arianna Sturdiv Tierra Trotter Faith Phillips	F G t G	25:36 15:03 33:14 38:49 20:11 28:09 19:49 13:25	FG M-A 4-8 0-4 4-16 1-10 1-1 1-3 2-4 1-2 0-0	3P M-A 3-5 0-0 1-10 1-5 0-0 1-3 0-1 0-0 0-0	M-A 0-0 0-0 10-10 7-12 0-0 0-0 0-0 0-0	OR 0 0 0 0 1 0 0 0	DR 1 1 0 7 0 0 0 1	TOT 1 4 0 7 0 0 1 1 1 0	PF 5 5 2 2 0 2 1 0 0	FD 0 2 8 9 1 0 1 0	0 19 10 2 3 4 2	0 0 1 5 0 1 0 2	2 0 1 4 5 0 1 4 0	2 0 0 0 0 1 0	8S 0 0 0 0 0 0	0 2 0 0 0 0 0	-34 -19 -50 -49 -24 -33 -29 -23	2 ⁿ	FG% 3PT% FT% d FG% 3PT% FG% 3PT% FF%	4-15 1-7 2-2 4-15 2-8 3-4 2-7 1-3 10-14	26.1 14.1 100 26.1 25.0 7! 28.6 33.1 71.4
1 3 2 12 20 10 21 0 22 Tear	Charlotte O'Ker Zariah Sango Iyana Dorsey Kade Hackerot Mele Kailahi Ashton McCorr Arianna Sturdiv Tierra Trotter Faith Phillips	F G t G	25:36 15:03 33:14 38:49 20:11 28:09 19:49 13:25	FG M-A 4-8 0-4 4-16 1-10 1-1 1-3 2-4 1-2 0-0	3P M-A 3-5 0-0 1-10 1-5 0-0 1-3 0-1 0-0 0-0	M-A 0-0 0-0 10-10 7-12 0-0 0-0 0-0 0-0	0R 0 3 0 0 0 0 1 0 0 3	DR 1 1 0 7 0 0 0 1 0	TOT 1 4 0 7 0 0 1 1 1 0 7	PF 5 5 2 2 0 2 1 0 0	0 2 8 9 1 0 1 0	0 19 10 2 3 4 2 0	0 0 1 5 0 1 0 2 1	2 0 1 4 5 0 1 4 0 3	2 0 0 0 0 1 0 0 0	8S 3 0 0 0 0 0 0 0	BA 0 2 0 0 0 0 0 0 0 0 0 0	-34 -19 -50 -49 -24 -33 -29 -23 -4	2 ⁿ	FG% 3PT% FT% ad FG% 3PT% FT% d FG% 3PT% FT% h FG% 3PT%	4-15 1-7 2-2 4-15 2-8 3-4 2-7 1-3 10-14 4-11 2-6	26.1 10.0 26.1 25.0 79 28.6 33.0 71.4 36.4 33.1 100
1 3 2 12 20 10 21 0 22 Tear	Charlotte O'Ker Zariah Sango Iyana Dorsey Kade Hackerot Mele Kailahi Ashton McCorr Arianna Sturdiv Tierra Trotter Faith Phillips	F G t G	25:36 15:03 33:14 38:49 20:11 28:09 19:49 13:25	FG M-A 4-8 0-4 4-16 1-10 1-1 1-3 2-4 1-2 0-0	3P M-A 3-5 0-0 1-10 1-5 0-0 1-3 0-1 0-0 0-0	M-A 0-0 0-0 10-10 7-12 0-0 0-0 0-0 0-0	0R 0 3 0 0 0 0 1 0 0 3	DR 1 1 0 7 0 0 0 1 0	TOT 1 4 0 7 0 0 1 1 1 0 7	PF 5 5 2 2 0 2 1 0 0	0 2 8 9 1 0 1 0	0 19 10 2 3 4 2 0	0 0 1 5 0 1 0 2 1	2 0 1 4 5 0 1 4 0 3	2 0 0 0 0 1 0 0 0	8S 3 0 0 0 0 0 0 0	BA 0 2 0 0 0 0 0 0	-34 -19 -50 -49 -24 -33 -29 -23 -4	2 ⁿ	FG% 3PT% FT% ad FG% 3PT% FT% d FG% 3PT% FT% h FG% 3PT% FT%	4-15 1-7 2-2 4-15 2-8 3-4 2-7 1-3 10-14 4-11 2-6 2-2	26.1 10.0 26.1 25.0 79 28.6 33.1 71.4 36.4 33.1 100 29.1
1 3 2 12 20 10 21 0 22 Tear	Charlotte O'Ker Zariah Sango Iyana Dorsey Kade Hackerot Mele Kailahi Ashton McCorr Arianna Sturdiv Tierra Trotter Faith Phillips	F G t G	25:36 15:03 33:14 38:49 20:11 28:09 19:49 13:25	FG M-A 4-8 0-4 4-16 1-10 1-1 1-3 2-4 1-2 0-0	3P M-A 3-5 0-0 1-10 1-5 0-0 1-3 0-1 0-0 0-0	M-A 0-0 0-0 10-10 7-12 0-0 0-0 0-0 0-0	0R 0 3 0 0 0 0 1 0 0 3	DR 1 1 0 7 0 0 0 1 0	TOT 1 4 0 7 0 0 1 1 1 0 7	PF 5 5 2 2 0 2 1 0 0	0 2 8 9 1 0 1 0	0 19 10 2 3 4 2 0	0 0 1 5 0 1 0 2 1	2 0 1 4 5 0 1 4 0 3	2 0 0 0 0 1 0 0 0	8S 3 0 0 0 0 0 0 0	BA 0 2 0 0 0 0 0 0	-34 -19 -50 -49 -24 -33 -29 -23 -4	2 ⁿ	FG% 3PT% FT% d FG% 3PT% FT% d FG% 3PT% FT% M FG% M FG%	4-15 1-7 2-2 4-15 2-8 3-4 2-7 1-3 10-14 4-11 2-6 2-2 14-48	26.1 14.3 100 26.1 25.0 75 28.6 33.3 71.4 36.4 33.1 100 29.1 25.0
1 3 2 12 20 10 21 0 22 Tear	Charlotte O'Ker Zariah Sango Iyana Dorsey Kade Hackerot Mele Kailahi Ashton McCorr Arianna Sturdiv Tierra Trotter Faith Phillips	F G t G	25:36 15:03 33:14 38:49 20:11 28:09 19:49 13:25	FG M-A 4-8 0-4 4-16 1-10 1-1 1-3 2-4 1-2 0-0	3P M-A 3-5 0-0 1-10 1-5 0-0 1-3 0-1 0-0 0-0	M-A 0-0 0-0 10-10 7-12 0-0 0-0 0-0 0-0	0R 0 3 0 0 0 0 1 0 0 3	DR 1 1 0 7 0 0 0 1 0	TOT 1 4 0 7 0 0 1 1 1 0 7	PF 5 5 2 2 0 2 1 0 0	0 2 8 9 1 0 1 0	0 19 10 2 3 4 2 0	0 0 1 5 0 1 0 2 1	2 0 1 4 5 0 1 4 0 3	2 0 0 0 0 1 0 0 0	8S 3 0 0 0 0 0 0 0	BA 0 2 0 0 0 0 0 0	-34 -19 -50 -49 -24 -33 -29 -23 -4	2 ⁿ	FG% 3PT% FT% d FG% 3PT% FT% d FG% 3PT% FT% M FG% 3PT% FT% M FG% 3PT% FT%	4-15 1-7 2-2 4-15 2-8 3-4 2-7 1-3 10-14 4-11 2-6 2-2 14-48 6-24	26.1 14.3 100 26.1 25.0 79 28.4 33.1 71.4 36.4 33.1 100 29.3 25.0 77.3
1 3 2 12 20 10 21 0 22 Tear	Charlotte O'Ker Zariah Sango Iyana Dorsey Kade Hackerot Mele Kailahi Ashton McCorr Arianna Sturdiv Tierra Trotter Faith Phillips	F G t G	25:36 15:03 33:14 38:49 20:11 28:09 19:49 13:25	FG M-A 4-8 0-4 4-16 1-10 1-1 1-3 2-4 1-2 0-0	3P M-A 3-5 0-0 1-10 1-5 0-0 1-3 0-1 0-0 0-0	M-A 0-0 0-0 10-10 7-12 0-0 0-0 0-0 0-0 17-22	0R 0 3 0 0 0 0 1 0 0 3	DR 1 1 0 7 0 0 0 1 0 4 14	TOT 1 4 0 7 0 0 1 1 1 0 7 21	PF 5 5 2 2 0 2 1 0 0 0	FD 0 2 8 9 1 0 1 0 0 21	0 19 10 2 3 4 2 0 51	0 0 1 5 0 1 0 2 1	2 0 1 4 5 0 1 4 0 3 20	2 0 0 0 0 1 0 0 0 0	88 3 0 0 0 0 0 0 0 0	BA 0 2 0 0 0 0 0 0 0 0 0 0 0 0 0 0 0 0 0	-34 -19 -50 -49 -24 -33 -29 -23 -4	2 ⁿ	FG% 3PT% FT% d FG% 3PT% FT% d FG% 3PT% FT% M FG% 3PT% FT% M FG% 3PT% FT%	4-15 1-7 2-2 4-15 2-8 3-4 2-7 1-3 10-14 4-11 2-6 2-2 14-48 6-24 17-22	26.1 14.3 100 26.1 25.0 79 28.4 33.1 71.4 36.4 33.1 100 29.3 25.0 77.3
1 3 2 12 20 10 21 0 22 Tear	Charlotte O'Kei Zariah Sango Iyana Dorsey Kade Hackerot Mele Kallahi Ashton McCorn Arianna Sturdiv Tierra Trotter Faith Phillips	t G t G fy rant	25:36 15:03 33:14 38:49 20:11 28:09 19:49 13:25 05:44	FG M-A 4-8 0-4 4-16 1-10 1-1 1-3 2-4 1-2 0-0	3P M-A 3-5 0-0 1-10 1-5 0-0 1-3 0-1 0-0 0-0	M-A 0-0 0-0 10-10 7-12 0-0 0-0 0-0 0-0 17-22	0R 0 3 0 0 0 0 1 0 0 3	DR 1 1 0 7 0 0 0 1 0	TOT 1 4 0 7 0 0 1 1 0 7 21	PF 5 5 2 2 0 2 1 0 0	FD 0 2 8 9 1 0 1 0 0 21	0 19 10 2 3 4 2 0 51	0 0 1 5 0 1 0 2 1	2 0 1 4 5 0 1 4 0 3 20	2 0 0 0 0 1 0 0 0 0	88 3 0 0 0 0 0 0 0 0 7	BA 0 2 0 0 0 0 0 0 0 0 0 0 0 0 0 0 0 0 0	-34 -19 -50 -49 -24 -33 -29 -23 -4 -53 ONE	2 ⁿ	FG% 3PT% FT% d FG% 3PT% FT% d FG% 3PT% FT% M FG% 3PT% FT% M FG% 3PT% FT%	4-15 1-7 2-2 4-15 2-8 3-4 2-7 1-3 10-14 4-11 2-6 2-2 14-48 6-24 17-22	26.1 14.3 100 26.1 25.0 79 28.4 33.1 71.4 36.4 33.1 100 29.3 25.0 77.3
1 3 2 12 20 10 21 0 22 Tear	Charlotte O'Kei Zariah Sango Iyana Dorsey Kade Hackerot Mele Kailahi Ashton McCorr Arianna Sturdiv Tierra Trotter Faith Phillips Is	F G G T G G G G G G G G G G G G G G G G	25:36 15:03 33:14 38:49 20:11 28:09 19:49 13:25 05:44	FG M-A 4-8 0-4 4-16 1-10 1-1 1-3 2-4 1-2 0-0 14-48	3P M-A 3-5 0-0 1-10 1-5 0-0 1-3 0-1 0-0 0-0	M-A 0-0 0-0 10-10 7-12 0-0 0-0 0-0 0-0 17-22	0R 0 3 0 0 0 0 1 0 0 3	DR 1 1 0 7 0 0 0 1 0 4 14	TOT 1 4 0 7 0 0 1 1 1 0 7 21	PF 5 5 2 2 0 2 1 0 0 17	FD 0 2 8 9 1 0 1 0 0 21	0 19 10 2 3 4 2 0 51	0 0 1 5 0 1 0 2 1	2 0 1 4 5 0 1 4 0 3 20 by P	2 0 0 0 0 1 0 0 0 0 3 ical	8S 3 0 0 0 0 0 0 0 0 0 0 0 0 0 0 0 0 0 0	0 2 0 0 0 0 0 0 0 0 0 0 0 0 0 0 0 0 0 0	-34 -19 -50 -49 -24 -33 -29 -23 -4 -53 ONE	2 ⁿ	FG% 3PT% FT% d FG% 3PT% FT% d FG% 3PT% FT% M FG% 3PT% FT% M FG% 3PT% FT%	4-15 1-7 2-2 4-15 2-8 3-4 2-7 1-3 10-14 4-11 2-6 2-2 14-48 6-24 17-22	26.1 14.3 100 26.1 25.0 79 28.4 33.1 71.4 36.4 33.1 100 29.3 25.0 77.3
1 3 2 12 20 10 21 0 22 Tear Tota	Charlotte O'Kei Zariah Sango Iyana Dorsey Kade Hackerot Mele Kailahi Ashton McCorr Arianna Sturdiv Tierra Trotter Faith Phillips Is	F G G T G G G G G G G G G G G G G G G G	25:36 15:03 33:14 38:49 20:11 28:09 19:49 13:25 05:44	FG M-A 4-8 0-4 4-16 1-10 1-1 1-3 2-4 1-2 0-0 14-48	3P M-A 3-5 0-0 1-10 1-5 0-0 1-3 0-1 0-0 0-0 6-24	M-A 0-0 0-0 10-10 7-12 0-0 0-0 0-0 0-0 17-22	0R 0 3 0 0 0 0 1 0 0 3 7	DR 1 1 0 7 0 0 0 1 0 4 14	TOT 1 4 0 0 7 0 0 1 1 1 0 7 21	PF 5 5 2 2 0 2 1 0 0 177	FD 0 2 8 9 1 0 1 0 0 21	0 19 10 2 3 4 2 0 51	0 0 1 5 0 1 0 2 1	2 0 1 4 5 0 1 4 0 3 20 by P	2 0 0 0 0 1 0 0 0 0 3 ical	8S 3 0 0 0 0 0 0 0 0 0 0 0 0 0 0 0 0 0 0	0 2 0 0 0 0 0 0 0 0 0 0 0 0 0 0 0 0 0 0	-34 -19 -50 -49 -24 -33 -29 -23 -4 -53 ONE	2 ⁿ	FG% 3PT% FT% d FG% 3PT% FT% d FG% 3PT% FT% M FG% 3PT% FT% M FG% 3PT% FT%	4-15 1-7 2-2 4-15 2-8 3-4 2-7 1-3 10-14 4-11 2-6 2-2 14-48 6-24 17-22	26.1 14.3 100 26.1 25.0 79 28.4 33.1 71.4 36.4 33.1 100 29.3 25.0 77.3
1 3 2 12 20 10 21 0 22 Tear Tota Bigg Besi Leac	Charlotte O'Kei Zariah Sango Iyana Dorsey Kade Hackerot Mele Kailahi Ashtton McCorr Arianna Sturdiv Tierra Trotter Faith Phillips Tiers Is gest lead E Scoring Run	F G G G G G G G G G G G G G G G G G G G	25:36 15:03 33:14 38:49 20:11 28:09 19:49 13:25 05:44	FG M-A 4-8 0-4 4-16 1-10 1-1 1-3 2-4 1-2 0-0 14-48	3P M-A 3-5 0-0 1-10 1-5 0-0 1-3 0-1 0-0 0-0 6-24	M-A 0-0 0-0 10-10 7-12 0-0 0-0 0-0 0-0 0-0 17-22	0R 0 3 0 0 0 0 1 0 0 3 7	DR 1 1 0 7 0 0 0 1 0 4 14 14	TOT 1 4 4 0 7 7 0 0 1 1 1 0 7 7 21	PF 5 5 2 2 0 0 2 1 0 0 0 177	FD 0 2 8 9 1 0 0 0 21	0 19 10 2 3 4 2 0 51	0 0 1 5 0 1 0 2 1 10 Te	2 0 1 4 5 0 1 4 0 3 20 echn	2 0 0 0 1 0 0 0 3 ical	88 3 0 0 0 0 0 0 0 0 0 0 0 0 0 0 0 0 0 0	BA 0 2 0 0 0 0 0 0 0 0 0 0 0 0 0 0 0 0 0	-34 -19 -50 -49 -24 -33 -29 -23 -4 -53 ONE	2 ⁿ	FG% 3PT% FT% d FG% 3PT% FT% d FG% 3PT% FT% M FG% 3PT% FT% M FG% 3PT% FT%	4-15 1-7 2-2 4-15 2-8 3-4 2-7 1-3 10-14 4-11 2-6 2-2 14-48 6-24 17-22	26.1 14.3 100 26.1 25.0 79 28.4 33.1 71.4 36.4 33.1 100 29.3 25.0 77.3

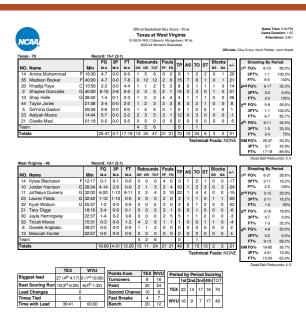








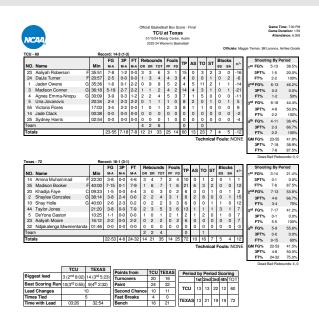
NC	ZAA					Te 3/24 Ur	Basket XAS A ited Sup 23-24 W	t Te	xas '	Tech	1	sk			Offici	ale: Fri	Brow	don Natas	Game Du Attend	me: 6:00 PM tration: 1:58 lance: 8,207 Doug Knight
Texas	- 74	Do	cord: 14	u no	0										011161	mg. Lin	Liver	races, remand	ma Canny,	Dody resgin
10,00	- 14		FG	3P	FT	Reh	ound	0 F	ouls					Ric	cks			Shooti	ng By Po	eriod
NO	Name	Min	M.A	M.A	M-A	OR I				TP	AS	то	ST	RS	RA	+/-	+ 91	FG%	9-19	47.4%
14	Amina Muhammad F	13:03	0-4	0-0	0-0	2	1 3	2	0	0	0	0	0	0	2	0	1.	3PT%	0.3	0.0%
35	Madison Booker F	32:46	6-13	0-1	6-6	0	6 6			18	6	6	1	0	1	25		FT%	5-5	100%
20	Khadia Fave C	10:21	1-3	0-0	3-4	1	0 1			5	1	3	1	0	1	5	201	FG%	R-14	42 9%
2	Shavlee Gonzales G	39:41	2-9	0-3	2-2	1	1 2	2	2	6	3	4	3	0	1	27	1	3PT%	1.3	33.3%
10	Shav Holle G	37:42	2-6	0-2	2-2	0	2 2	. 4	3	6	1	1	3	0	0	26		FT%	4-5	80%
5	DeYona Gaston	29:39	8-13	0-0	1-1		5 11			17	2	2	1	3	0	22	ard	FG%	8-14	57 1%
23	Aaliyah Moore	26:57	8-10	0-0	2-3	3	9 12	2 2	8	18	0	1	1	1	0	27	3	3PT%	0-2	0.0%
21	Gisella Maul	07:14	1-2	1-2	1-2	0	0 0	1 0	2	4	0	0	2	0	0	2		FT%	5-6	83.3%
32	Ndjakalenga Mwenentanda	02:18	0-0	0-0	0-0	0	1 1	1	0	0	0	0	0	0	0	1	-10	FG%	5-13	38.5%
13	Jordana Codio	00:20	0-0	0-0	0-0	0	0 0	1 0	0	0	0	0	0	0	0	0	4	3PT%	0-0	0.0%
Tea	n					3	1 4			0		1						FT%	3-4	75%
Tota	ls		28-60	1-8	17-20	16 2	26 42	2 2	0 23	74	13	18	12	4	5	27	GI	LEG%	28-60	46.7%
_										_	T	chn	ical	Fou	ls::N	ONE	1	3PT%	1-8	12.5%
													icui			0.42		FT%	17-20	85.0%
																		Dead	Ball Rebo	unds: 2. 0
Texas	Tech - 47	Re	cord: 12		1)												Ξ			
			cord: 12	3P	fT		oound		ouls	тр	ΔS	TO	ST	Blo		*/-		Shooti	Ball Rebo	eriod
NO.	Name	Min	FG M-A	3P M-A	FT M-A	OR	DR TO	OT P	F FD	TP	AS	то	ST	BS	ВА	+/-	191	Shooti FG%	ng By Po 3-10	ariod 30.0%
NO.	Name Kilah Freelon F	Min 12:35	FG M-A 0-1	3P M-A 0-0	FT M-A 2-3	OR 1	DR TO	OT P	F FD	TP 2	0	1	1	BS 2	BA 1	-17	151	Shooti FG% 3PT%	3-10 1-3	30.0% 33.3%
NO. 2 12	Name Kilah Freelon F Jordyn Merritt F	Min 12:35 26:41	FG M-A 0-1 3-6	3P M-A 0-0 1-3	FT M-A 2-3 0-0	0R 1 2	DR TO	OT P	F FD	7	0	1 4	1	8S 2 3	1 0	-17 -14	ľ	Shooti FG% 3PT% FT%	ng By Po 3-10	ariod 30.0%
NO. 2 12 3	Name Kilah Freelon F Jordyn Merritt F Jasmine Shavers G	Min 12:35 26:41 21:07	FG M-A 0-1 3-6 3-10	3P M-A 0-0 1-3 1-4	FT M-A 2-3 0-0 2-2	OR 1 2 1	1 2 4 6 2 3	OT P	F FD	7 9	0 0	1 4 3	1 1 1	2 3 0	1 0 1	-17 -14 -14	ľ	Shooti FG% 3PT%	3-10 1-3	30.0% 33.3%
NO. 2 12 3 20	Name Kitah Freelon F Jordyn Merritt F Jasmine Shavers G Bailey Maupin G	Min 12:35 26:41 21:07 33:05	FG M-A 0-1 3-6 3-10 4-12	3P M-A 0-0 1-3 1-4 2-6	FT M-A 2-3 0-0 2-2 6-7	OR 1 2 1 2	DR TO 1 2 4 6 2 3 3 5	OT P	F FD 3 1 1 1 1 4	7 9 16	0 0 0 4	1 4 3 7	1 1 1 1	2 3 0	1 0 1 0	-17 -14 -14	ľ	Shooti FG% 3PT% FT% FG% 3PT%	3-10 1-3 4-5 3-8 1-3	30.0% 33.3% 80% 37.5% 33.3%
NO. 2 12 3 20 25	Name Kilah Freelon F Jordyn Merritt F Jasmine Shavers G Balley Maupin G Ashley Chevalier G	Min 12:35 26:41 21:07 33:05 27:59	FG M-A 0-1 3-6 3-10 4-12 1-3	3P M-A 0-0 1-3 1-4 2-6 0-0	FT M-A 2-3 0-0 2-2 6-7 0-0	OR 1 2 1 2 0	DR TO 1 2 4 6 2 3 3 5 0 0	OT P	F FD 1 3 1 1 0 1 1 4 2 3	7 9 16 2	0 0 0 4 1	1 4 3 7 0	1 1 1 1 1 1	2 3 0 0	1 0 1 0	-17 -14 -14 -16 -18	ľ	Shooti FG% 3PT% FT%	3-10 1-3 4-5 3-8	30.0% 33.3% 80% 37.5%
NO. 2 12 3 20 25 13	Name Kilah Freelon F Jordyn Merritt F Jasmine Shavers G Balley Maupin G Ashley Chevalier G Elina Arike	Min 12:35 26:41 21:07 33:05 27:59 27:06	FG M-A 0-1 3-6 3-10 4-12 1-3 1-3	3P M-A 0-0 1-3 1-4 2-6 0-0 0-0	FT M-A 2-3 0-0 2-2 6-7 0-0 0-0	0R 1 2 1 2 0 2	1 2 4 6 2 3 5 0 0 0 2	OT P	F FD 3 1 1 1 1 4 2 3 3 1	7 9 16 2 2	0 0 0 4 1	1 4 3 7 0 2	1 1 1 1 1 0	2 3 0 0 0	BA 1 0 1 0 1 1 1	-17 -14 -14 -16 -18 -20	2"	Shooti FG% 3PT% FT% FG% 3PT%	3-10 1-3 4-5 3-8 1-3	30.0% 33.3% 80% 37.5% 33.3%
NO. 2 12 3 20 25 13 23	Name Kilah Freelon F Jordyn Merritt F Jasmine Shavers G Balley Maupin G Ashley Chevalier G Elina Arike Loghan Johnson	Min 12:35 26:41 21:07 33:05 27:59 27:06 17:01	FG M-A 0-1 3-6 3-10 4-12 1-3 1-3 1-4	3P M-A 0-0 1-3 1-4 2-6 0-0 0-0 0-1	FT M-A 2-3 0-0 2-2 6-7 0-0 0-0 0-3	OR 1 2 1 2 0 2 0	1 2 4 6 2 3 3 5 0 0 0 2 2 2 2	OT P	F FD 3 1 1 1 4 2 3 3 1 5	7 9 16 2 2	0 0 0 4 1 2	1 4 3 7 0 2	1 1 1 1 1 0 0	8S 2 3 0 0 0 0 0 0 0	1 0 1 0 1 1 1	-17 -14 -14 -16 -18 -20 -19	2"	Shooti FG% 3PT% FT% FG% 3PT% FT%	3-10 1-3 4-5 3-8 1-3 5-6	30.0% 33.3% 80% 37.5% 33.3% 83.3%
NO. 2 12 3 20 25 13 23 24	Name Kilah Freelon F Jordyn Merritt F Jasmine Shavers G Balley Maupin G Ashley Chevaller G Elina Arrike Loghan Johnson Jada Wynn	Min 12:35 26:41 21:07 33:05 27:59 27:06 17:01 17:41	FG M-A 0-1 3-6 3-10 4-12 1-3 1-3 1-4 0-3	3P M-A 0-0 1-3 1-4 2-6 0-0 0-0 0-1 0-2	FT M-A 2-3 0-0 2-2 6-7 0-0 0-3 0-0	0R 1 2 1 2 0 2 0	DR TO 1 2 4 6 2 3 3 5 0 0 0 2 2 2 2 2	OT P 2 4 6 4 6 4 7 2 2 7 2 4 7 2 4 7 2 4 7 2 4 7 2 4 7 2 4 7 2 4 7 2 4 7 2 4 7 2 4 7 2 4 7 2 4 7 3 4 7 4 7 5 7 7 7 7 7 7 7 7 7 7 7 7 7 7 7 7 7 7	F FD 1 3 1 1 1 4 2 3 3 1 1 5 2 1	7 9 16 2 2 2	0 0 0 4 1 2 1	1 4 3 7 0 2 1	1 1 1 1 1 0 0	2 3 0 0 0 0	1 0 1 0 1 1 1 0	-17 -14 -14 -16 -18 -20 -19	2"	Shooti FG% 3PT% FT% FG% 3PT% FT%	3-10 1-3 4-5 3-8 1-3 5-6 6-15	30.0% 33.3% 80% 37.5% 33.3% 83.3% 40.0%
NO. 2 12 3 20 25 13 23 24 5	Name Kilah Freelon F Jordyn Merritt F Joseph Merritt F Jasmine Shavers G Bailey Maupin G Ashley Chevalier G Elina Arike Loghan Johnson Jada Wynn Rhyle McKinney	Min 12:35 26:41 21:07 33:05 27:59 27:06 17:01 17:41 11:47	FG MA 0-1 3-6 3-10 4-12 1-3 1-3 1-4 0-3 2-3	3P M-A 0-0 1-3 1-4 2-6 0-0 0-0 0-1 0-2 2-2	FT M-A 2-3 0-0 2-2 6-7 0-0 0-3 0-0 0-0	OR 1 2 1 2 0 2 0 0 0 0	DR TO 1 2 4 6 2 3 3 5 0 0 0 2 2 2 2 2 1 1	DT P 2 4 3 4 3 0 5 4 0 2 2 3 2 4 2 2 1 0	F FD 3 3 1 1 4 2 3 3 1 5 2 1 0 0	7 9 16 2 2 2 0 6	0 0 0 4 1 2 1 1	1 4 3 7 0 2 1 4 0	1 1 1 1 1 0 0	2 3 0 0 0 0 0	1 0 1 0 1 1 1 0 0 0	-17 -14 -14 -16 -18 -20 -19 -11 -6	2 ^{nt}	Shooti FG% 3PT% FT% 3PT% FT% FG% 3PT%	3-10 1-3 4-5 3-8 1-3 5-6 6-15 3-7	30.0% 33.3% 80% 37.5% 33.3% 83.3% 40.0% 42.9%
NO. 2 12 3 20 25 13 23 24 5	Name Kilah Freelon F Jordyn Merritt F Jordyn Merritt F Jasmine Shavers G Balley Maupin G Ashley Chevalier G Elina Arkie Loghan Johnson Jada Wynn Rhyle McKinney Saga Ukkonen	Min 12:35 26:41 21:07 33:05 27:59 27:06 17:01 17:41	FG M-A 0-1 3-6 3-10 4-12 1-3 1-3 1-4 0-3	3P M-A 0-0 1-3 1-4 2-6 0-0 0-0 0-1 0-2	FT M-A 2-3 0-0 2-2 6-7 0-0 0-3 0-0	OR 1 2 1 2 0 2 0 0 0 0 0 0	DR TO 1 2 4 6 2 3 3 5 0 0 0 2 2 2 2 1 1 1 0 0	DT P 2 4 6 4 6 4 6 4 7 4 7 5 7 6 7 7 7 7 7 7 7 7 7 7 7 7 7 7 7 7 7 7	F FD 3 3 1 1 4 2 3 3 1 5 2 1 0 0	7 9 16 2 2 2 0 6	0 0 0 4 1 2 1	1 4 3 7 0 2 1 4 0	1 1 1 1 1 0 0	2 3 0 0 0 0	1 0 1 0 1 1 1 0	-17 -14 -14 -16 -18 -20 -19	2 ^{nt}	Shooti FG% 3PT% FT% 3PT% FT% FG% 3PT% FG% 3PT%	3-10 1-3 4-5 3-8 1-3 5-6 6-15 3-7 1-2	30.0% 33.3% 80% 37.5% 33.3% 83.3% 40.0% 42.9% 50%
NO. 2 12 3 20 25 13 23 24 5	Name Kilah Freelon F Jordyn Merritt F Jordyn Merritt F Jasmine Shavers G Balley Maupin G Ashley Chevalier G Elina Arkie Loghan Johnson Jada Wynn Rhyle McKinney Saga Ukkonen	Min 12:35 26:41 21:07 33:05 27:59 27:06 17:01 17:41 11:47	FG MA 0-1 3-6 3-10 4-12 1-3 1-3 1-4 0-3 2-3	3P M-A 0-0 1-3 1-4 2-6 0-0 0-0 0-1 0-2 2-2	FT M-A 2-3 0-0 2-2 6-7 0-0 0-3 0-0 0-0	OR 1 2 1 2 0 2 0 0 0 0	DR TO 1 2 4 6 2 3 3 5 0 0 0 2 2 2 2 1 1 1	DT P 2 4 6 4 6 4 6 4 7 4 7 5 7 6 7 7 7 7 7 7 7 7 7 7 7 7 7 7 7 7 7 7	F FD 3 3 1 1 4 2 3 3 1 5 2 1 0 0	7 9 16 2 2 2 0 6	0 0 0 4 1 2 1 1	1 4 3 7 0 2 1 4 0 1	1 1 1 1 1 0 0	2 3 0 0 0 0 0	1 0 1 0 1 1 1 0 0 0	-17 -14 -14 -16 -18 -20 -19 -11 -6	2 ^{nt}	Shooti FG% 3PT% FT% 1 FG% 3PT% FT% FG% 3PT% FG% 3PT% FG%	3-10 1-3 4-5 3-8 1-3 5-6 6-15 3-7 1-2 3-12	30.0% 33.3% 80% 37.5% 33.3% 83.3% 40.0% 42.9% 50% 25.0%
NO. 2 12 3 20 25 13 23 24 5	Name Kilah Freelon F Jordyn Merritt Jasmine Shavers G Bailey Maupin G Ashley Chevalier Eina Arike Loghan Johnson Jada Wynn Rhyle McKinney Saga Ukkonen	Min 12:35 26:41 21:07 33:05 27:59 27:06 17:01 17:41 11:47	FG MA 0-1 3-6 3-10 4-12 1-3 1-3 1-4 0-3 2-3	3P M-A 0-0 1-3 1-4 2-6 0-0 0-0 0-1 0-2 2-2	FT M-A 2-3 0-0 2-2 6-7 0-0 0-3 0-0 0-0	OR 1 2 1 2 0 2 0 0 0 0 0 0 0	DR TO 1 2 4 6 2 3 3 5 0 0 0 2 2 2 2 1 1 1 0 0	DT P 2 4 6 4 6 4 7 2 7 2 7 2 7 2 7 1 7 1 7 1 7 1 7 1 7 1 7 1 7 1 7 1 7 1	F FD 3 3 1 1 4 2 3 3 1 5 2 1 0 0	7 9 16 2 2 2 0 6	0 0 0 4 1 2 1 1	1 4 3 7 0 2 1 4 0	1 1 1 1 1 0 0	2 3 0 0 0 0 0	1 0 1 0 1 1 1 0 0 0	-17 -14 -14 -16 -18 -20 -19 -11 -6	2 ^{nt} 3 rd	Shooti FG% 3PT% FT% 1 FG% 3PT% FT% PG% 3PT% FG% 3PT%	ng By Pe 3-10 1-3 4-5 3-8 1-3 5-6 6-15 3-7 1-2 3-12 1-5	30.0% 33.3% 80% 37.5% 33.3% 83.3% 40.0% 42.9% 50% 25.0% 20.0%
NO. 2 12 3 20 25 13 23 24 5 11 Teai	Name Kilah Freelon F Jordyn Merritt Jasmine Shavers G Bailey Maupin G Ashley Chevalier Eina Arike Loghan Johnson Jada Wynn Rhyle McKinney Saga Ukkonen	Min 12:35 26:41 21:07 33:05 27:59 27:06 17:01 17:41 11:47	FG M-A 0-1 3-6 3-10 4-12 1-3 1-3 1-4 0-3 2-3 0-0	3P M-A 0-0 1-3 1-4 2-6 0-0 0-1 0-2 2-2 0-0	FT M-A 2-3 0-0 2-2 6-7 0-0 0-3 0-0 0-0 1-2	OR 1 2 1 2 0 2 0 0 0 0 0 0 0	DR TO 1 2 4 6 2 3 3 5 0 0 0 2 2 2 2 2 1 1 0 0 1 1	DT P 2 4 6 4 6 4 7 2 7 2 7 2 7 2 7 1 7 1 7 1 7 1 7 1 7 1 7 1 7 1 7 1 7 1	F FD 1 3 1 1 1 4 2 3 3 1 1 5 2 1 0 0	7 9 16 2 2 2 0 6 1	0 0 0 4 1 2 1 1 0 0	1 4 3 7 0 2 1 4 0 1 2	1 1 1 1 1 1 0 0 0 0	8S 2 3 0 0 0 0 0 0 0 0 0 0 0 0 5	BA 1 0 1 0 1 1 0 0 0 0 0 0	-17 -14 -14 -16 -18 -20 -19 -11 -6 0	2 ^{nt} 3 rd	Shooti FG% 3PT% FT% 1 FG% 3PT% FG% 3PT% FT% FG% 3PT% FT%	3-10 1-3 4-5 3-8 1-3 5-6 6-15 3-7 1-2 3-12 1-5 1-4	30.0% 33.3% 80% 37.5% 33.3% 83.3% 40.0% 42.9% 50% 25.0% 25.0%
NO. 2 12 3 20 25 13 23 24 5 11 Teai	Name Kilah Freelon F Jordyn Merritt Jasmine Shavers G Bailey Maupin G Ashley Chevalier Eina Arike Loghan Johnson Jada Wynn Rhyle McKinney Saga Ukkonen	Min 12:35 26:41 21:07 33:05 27:59 27:06 17:01 17:41 11:47	FG M-A 0-1 3-6 3-10 4-12 1-3 1-3 1-4 0-3 2-3 0-0	3P M-A 0-0 1-3 1-4 2-6 0-0 0-1 0-2 2-2 0-0	FT M-A 2-3 0-0 2-2 6-7 0-0 0-3 0-0 0-0 1-2	OR 1 2 1 2 0 2 0 0 0 0 0 0 0	DR TO 1 2 4 6 2 3 3 5 0 0 0 2 2 2 2 2 1 1 0 0 1 1	DT P 2 4 6 4 6 4 7 2 7 2 7 2 7 2 7 1 7 1 7 1 7 1 7 1 7 1 7 1 7 1 7 1 7 1	F FD 1 3 1 1 1 4 2 3 3 1 1 5 2 1 0 0	7 9 16 2 2 2 0 6 1	0 0 0 4 1 2 1 1 0 0	1 4 3 7 0 2 1 4 0 1 2	1 1 1 1 1 1 0 0 0 0	8S 2 3 0 0 0 0 0 0 0 0 0 0 0 0 5	BA 1 0 1 0 1 1 0 0 0 0 0	-17 -14 -14 -16 -18 -20 -19 -11 -6 0	2 ^{nt} 3 rd	Shooti FG% 3PT% FT% 1 FG% 3PT% FG% 3PT% FT% 1 FG% 3PT% FT% 1 FG%	3-10 1-3 4-5 3-8 1-3 5-6 6-15 3-7 1-2 3-12 1-5 1-4	30.0% 33.3% 80% 37.5% 33.3% 83.3% 40.0% 25.0% 20.0% 25% 33.3%
NO. 2 12 3 20 25 13 23 24 5 11 Teai	Name Kitah Freeton Floorlyn Merritt Joseph Marpin Ashley Chevaler Glanley	Min 12:35 26:41 21:07 33:05 27:59 27:06 17:01 17:41 11:47	FG M-A 0-1 3-6 3-10 4-12 1-3 1-3 1-4 0-3 2-3 0-0	3P M-A 0-0 1-3 1-4 2-6 0-0 0-1 0-2 2-2 0-0	FT M-A 2-3 0-0 2-2 6-7 0-0 0-3 0-0 0-0 1-2	OR 1 2 1 2 0 2 0 0 0 0 0 0 0	DR TO 1 2 4 6 2 3 3 5 0 0 0 2 2 2 2 2 1 1 0 0 1 1	DT P 2 4 6 4 6 4 7 2 7 2 7 2 7 2 7 1 7 1 7 1 7 1 7 1 7 1 7 1 7 1 7 1 7 1	F FD 1 3 1 1 1 4 2 3 3 1 1 5 2 1 0 0	7 9 16 2 2 2 0 6 1	0 0 0 4 1 2 1 1 0 0	1 4 3 7 0 2 1 4 0 1 2	1 1 1 1 1 1 0 0 0 0	8S 2 3 0 0 0 0 0 0 0 0 0 0 0 0 5	BA 1 0 1 0 1 1 0 0 0 0 0	-17 -14 -14 -16 -18 -20 -19 -11 -6 0	2 ^{nt} 3 rd	Shooti FG% 3PT% FT% 3PT% FG% 3PT% FG% 3PT% FG% 3PT% FT% FG% 3PT% FT%	3-10 1-3 4-5 3-8 1-3 5-6 6-15 3-7 1-2 3-12 1-5 1-4 15-45 6-18 11-17	sriod 30.0% 33.3% 80% 37.5% 33.3% 83.3% 40.0% 42.9% 50% 25.0% 20.0% 25% 33.3% 33.3% 33.3%
NO. 2 12 3 20 25 13 23 24 5 11 Teai	Name Kilah Freelon F Jordyn Merritt Jasmine Shavers G Bailey Maupin G Ashley Chevalier Eina Arike Loghan Johnson Jada Wynn Rhyle McKinney Saga Ukkonen	Min 12:35 26:41 21:07 33:05 27:59 27:06 17:01 17:41 11:47	FG MA 0-1 3-6 3-10 4-12 1-3 1-3 1-4 0-3 2-3 0-0	3P M-A 0-0 1-3 1-4 2-6 0-0 0-0 0-1 0-2 2-2 0-0	FT M-A 2-3 0-0 2-2 6-7 0-0 0-3 0-0 1-2 11-17	0R 1 2 1 2 0 2 0 0 0 0 0 0 8	DR TO 1 2 4 6 2 3 3 5 0 0 0 2 2 2 2 1 1 0 0 1 1 16 2	PDDT P 22 4 33 4 35 4 20 20 20 20 20 20 20 20 20 20 20 20 20 2	F FD 1 3 3 1 1 1 1 4 4 1 5 1 1 5 1 1 1 1 1 1 1 1 1	7 9 16 2 2 2 0 6 1 0	0 0 0 4 1 2 1 1 0 0	1 4 3 7 0 2 1 4 0 1 2 25 echn	1 1 1 1 1 0 0 0 0 0	88 2 3 0 0 0 0 0 0 0 0 0 Fou	BA 1 0 1 0 1 1 0 0 0 0 0 0 4 Is::N	-17 -14 -14 -16 -18 -20 -19 -11 -6 0	2 ^{nt} 3 rd	Shooti FG% 3PT% FT% 3PT% FG% 3PT% FG% 3PT% FG% 3PT% FT% FG% 3PT% FT%	3-10 1-3 4-5 3-8 1-3 5-6 6-15 3-7 1-2 3-12 1-5 1-4 15-45 6-18 11-17	sriod 30.0% 33.3% 80% 37.5% 33.3% 40.0% 42.9% 25.0% 25.0% 25.0% 33.3% 64.7%
NO. 2 12 3 20 25 13 23 24 5 11 Tear	Name Klaih Freelon Jordyn Merritt Jasmine Shavers Jasmine Shavers Jasmine Shavers Ashley Maugin G Ashley Chevaler Loghan Johnson Jada Wynn Rhyle McKinney Saga Ulkkonen In	Min 12:35 26:41 21:07 33:05 27:59 27:06 17:01 17:41 11:47 04:58	FG MA 0-1 3-6 3-10 4-12 1-3 1-3 1-4 0-3 2-3 0-0	3P M-A 0-0 1-3 1-4 2-6 0-0 0-1 0-2 2-2 0-0 6-18	FT M-A 2-3 0-0 2-2 6-7 0-0 0-3 0-0 0-0 1-2 11-17	0R 1 2 1 2 0 2 0 0 0 0 0 8	1 2 4 6 2 3 3 5 0 0 0 2 2 2 2 2 1 1 1 1 6 2	PDT P 22 4 33 4 33 (0 1) 22 3 4 5 1 (0 1) (0 1) (1) (1) (1) (1) (1) (1) (1) (1) (1)	F FD 1 3 3 1 1 1 1 4 4 1 5 1 1 5 1 1 1 1 1 1 1 1 1	7 9 16 2 2 0 6 1 0 47	0 0 0 4 1 2 1 1 0 0	1 4 3 7 0 2 1 4 0 1 2 25 eechn	1 1 1 1 1 1 0 0 0 0 0	88 2 3 0 0 0 0 0 0 0 0 0 Fou	BA 1 0 1 0 1 1 0 0 0 0 0 0 0 0 0 0 0 0 0	-17 -14 -14 -16 -18 -20 -19 -11 -6 0	2 ^{nt} 3 rd	Shooti FG% 3PT% FT% 3PT% FG% 3PT% FG% 3PT% FG% 3PT% FT% FG% 3PT% FT%	3-10 1-3 4-5 3-8 1-3 5-6 6-15 3-7 1-2 3-12 1-5 1-4 15-45 6-18 11-17	sriod 30.0% 33.3% 80% 37.5% 33.3% 40.0% 42.9% 25.0% 25.0% 25.0% 33.3% 64.7%
NO. 2 12 3 20 25 13 23 24 5 11 Tean	Name Klais Freelon Filian Freelon Jordyn Merritt Jasmine Shavers Jasmine Shavers Garling Mayori Ashley Chevaler Garling Mayori Garlin	Min 12:35 26:41 21:07 33:05 27:59 27:06 17:01 17:41 11:47 04:58	FG M-A 0-1 3-6 3-10 4-12 1-3 1-3 1-4 0-3 2-3 0-0 15-45	3P M-A 0-0 1-3 1-4 2-6 0-0 0-1 0-2 2-2 0-0 6-18	FT M-A 2-3 0-0 2-2 6-7 0-0 0-3 0-0 0-0 1-2 11-17	0R 1 2 1 2 0 2 0 0 0 0 0 0 8	1 2 4 6 2 3 3 5 3 0 0 0 2 2 2 2 2 2 1 1 1 1 1 6 2 2 1 1 1 1 6 2 2 2 2	PDT P 22 4 33 4 33 (0 1) 22 3 4 5 1 1 (0 1) 1 1 1 1 1 1 1 1 1 1 1 1 1 1 1 1 1 1	F FD 1 3 3 1 1 1 1 4 4 1 5 1 1 5 1 1 1 1 1 1 1 1 1	7 9 16 2 2 2 0 6 1 0	0 0 0 4 1 2 1 1 0 0	1 4 3 7 0 2 1 4 0 1 2 25 eechn	1 1 1 1 1 0 0 0 0 0	88 2 3 0 0 0 0 0 0 0 0 0 Fou	BA 1 0 1 0 1 1 0 0 0 0 0 0 0 0 0 0 0 0 0	-17 -14 -14 -16 -18 -20 -19 -11 -6 0	2 ^{nt} 3 rd	Shooti FG% 3PT% FT% 3PT% FG% 3PT% FG% 3PT% FG% 3PT% FT% FG% 3PT% FT%	3-10 1-3 4-5 3-8 1-3 5-6 6-15 3-7 1-2 3-12 1-5 1-4 15-45 6-18 11-17	sriod 30.0% 33.3% 80% 37.5% 33.3% 40.0% 42.9% 25.0% 25.0% 25.0% 33.3% 64.7%
NO. 2 12 3 20 25 13 23 24 5 11 Tean Tota	Name Klaih Freedon Klaih Freedon Jodnyn Merrit Jamines Shavens Balley Maupin Ashley Chrevaler Clerka Arke Loghan Johnson Jadas Wyrn Rhyle McKoneny Saga Ukkonen I TEX seet lead 27 (4 th 140) Scoring Run 115(17 th 242)	Min 12:35 26:41 21:07 33:05 27:59 27:06 17:01 17:41 11:47 04:58	FG M-A 0-1 3-6 3-10 4-12 1-3 1-4 0-3 2-3 0-0 15-45	3P M-A 0-0 1-3 1-4 2-6 0-0 0-1 0-2 2-2 0-0 6-18	FT M-A 2-3 0-0 2-2 6-7 0-0 0-3 0-0 1-2 11-17	0R 1 2 1 2 0 0 0 0 0 0 0 8	1 2 4 6 2 3 3 5 5 0 0 0 2 2 2 2 2 1 1 1 0 0 0 1 1 1 1 1 1	TTU 9 14	F FD 1 3 3 1 1 1 1 4 4 1 5 1 1 5 1 1 1 1 1 1 1 1 1	7 9 16 2 2 2 2 0 6 1 0 47	0 0 0 4 1 2 1 1 0 0	1 4 3 7 0 2 1 4 0 1 2 25 eechn	1 1 1 1 1 1 0 0 0 0 0	88 2 3 0 0 0 0 0 0 0 0 0 Fou	BA 1 0 1 0 1 1 0 0 0 0 0 4 Is::N	-17 -14 -14 -16 -18 -20 -19 -11 -6 0	2 ^{nt} 3 rd	Shooti FG% 3PT% FT% 3PT% FG% 3PT% FG% 3PT% FG% 3PT% FT% FG% 3PT% FT%	3-10 1-3 4-5 3-8 1-3 5-6 6-15 3-7 1-2 3-12 1-5 1-4 15-45 6-18 11-17	sriod 30.0% 33.3% 80% 37.5% 33.3% 40.0% 42.9% 25.0% 25.0% 25.0% 33.3% 64.7%
NO. 2 12 3 20 25 13 23 24 5 11 Tean Tota Bigg Bes Lear	Name Klaih Freelon Klaih Freelon Jodgy Merrit Jasmine Shares Allering Klay	Min 12:35 26:41 21:07 33:05 27:59 27:06 17:01 17:41 11:47 04:58	FG MA 0-1 3-6 3-10 4-12 1-3 1-4 0-3 2-3 0-0 15-45	3P M-A 0-0 1-3 1-4 2-6 0-0 0-1 0-2 2-2 0-0 6-18	FT M-A 2-3 0-0 2-2 6-7 0-0 0-3 0-0 1-2 11-17	0R 1 2 1 2 0 0 0 0 0 0 0 8	1 2 4 6 2 3 3 5 0 0 0 2 2 2 2 2 1 1 1 1 0 0 1 1 1 1 1 1	TTU 9 14 3	F FD 1 3 1 1 1 1 1 1 1 1 1 1 1 1 1 1 1 1 1	7 9 16 2 2 2 2 0 6 1 0 47	0 0 0 4 1 2 1 1 0 0	1 4 3 7 0 2 1 4 0 1 2 25 eechn	1 1 1 1 1 0 0 0 0 0 0 0 5 ical	88 2 3 0 0 0 0 0 0 0 0 0 Fou	BA 1 0 1 0 1 1 0 0 0 0 0 4 Is::N	-17 -14 -14 -16 -18 -20 -19 -11 -6 0	2 ^{nt} 3 rd	Shooti FG% 3PT% FT% 3PT% FG% 3PT% FG% 3PT% FG% 3PT% FT% FG% 3PT% FT%	3-10 1-3 4-5 3-8 1-3 5-6 6-15 3-7 1-2 3-12 1-5 1-4 15-45 6-18 11-17	sriod 30.0% 33.3% 80% 37.5% 33.3% 40.0% 42.9% 25.0% 25.0% 25.0% 33.3% 64.7%
NO. 2 12 3 20 25 13 23 24 5 11 Tean Tota Bigg Bes Lean	Name Klaih Freedon Klaih Freedon Jodnyn Merrit Jamines Shavens Balley Maupin Ashley Chrevaler Clerka Arke Loghan Johnson Jadas Wyrn Rhyle McKoneny Saga Ukkonen I TEX seet lead 27 (4 th 140) Scoring Run 115(17 th 242)	Min 12:35 26:41 21:07 33:05 27:59 27:06 17:01 17:41 11:47 04:58	FG MA 0-1 3-6 3-10 4-12 1-3 1-3 1-3 1-4 0-3 2-3 0-0 15-45	3P M-A 0-0 1-3 1-4 2-6 0-0 0-1 0-2 2-2 0-0 6-18	FT M-A 2-3 0-0 2-2 6-7 0-0 0-0 0-3 0-0 1-2 11-17 is from seeks of Chairman and Chai	0R 1 2 1 2 0 2 0 0 0 0 0 0 8	1 2 4 6 2 3 3 5 5 0 0 0 2 2 2 2 2 1 1 1 0 0 0 1 1 1 1 1 1	TTU 9 14	F FD 1 3 1 1 1 1 1 1 1 1 1 1 1 1 1 1 1 1 1	7 9 16 2 2 2 0 6 1 0 47	0 0 0 4 1 2 1 1 1 0 0 0 P To	1 4 3 7 0 2 1 4 0 1 2 25 eechnool	1 1 1 1 1 0 0 0 0 0 0 0 5 ical	88 2 3 0 0 0 0 0 0 0 0 0 Fou	BA 1 0 1 1 0 0 1 1 1 0 0 0 0 0 4 Is::N	-17 -14 -14 -16 -18 -20 -19 -11 -6 0	2 ^{nt} 3 rd	Shooti FG% 3PT% FT% 3PT% FG% 3PT% FG% 3PT% FG% 3PT% FT% FG% 3PT% FT%	3-10 1-3 4-5 3-8 1-3 5-6 6-15 3-7 1-2 3-12 1-5 1-4 15-45 6-18 11-17	sriod 30.0% 33.3% 80% 37.5% 33.3% 40.0% 42.9% 25.0% 25.0% 25.0% 33.3% 64.7%



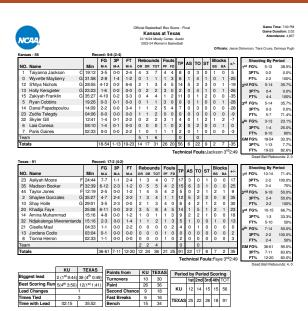




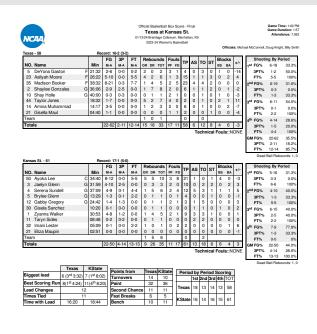
LIVESTATS











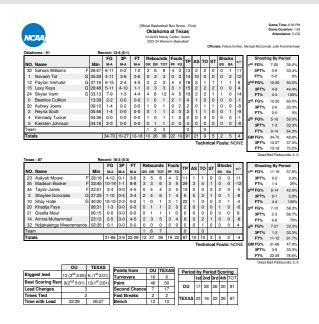


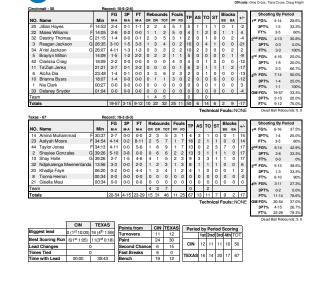
NC	'AA						Te	X85	at C allaghe 24 Wor	kla r-lba	hon	na S	t.			Off	icials	Natas	ha Car	ny, Angel	Game Du Attend	me: 2:00 F gration: 1: dance: 3,4
Texas	- 76		Re	ord: 18			_			_		_			_				_			
				FG M-A	3P	FT MA		bou DR	nds	Fo	uls	TP	AS	то	ST	Blo	cks R4	+/-	١.	Shooti FG%	ng By Po	
23	Name Aaliyah Moon	e F	Min 30:40	7-14	M-A 0-0	3-4	2	6	8	4	5	17	2	1	0	0	1	16	134	FG% 3PT%	7-16	43.8%
	Madison Bool			7-14	0-0	5-5	0	6	6	1	3	19	5	6	5	0	1	10		SP1%	6.8	75%
44	Taylor Jones	r F		5-7	0-0	8-11	5	9	14	2	8	18	0	1	1	1	0	14	- 84	FG%	8-15	53.3%
2	Shavlee Gonz			7-12	1-5	0-11	0	1	1	3	2	15	0	1	1	0	0	10	2	3PT%	1-2	50.0%
10	Shay Holle	G		3-4	0-1	1-1	1	2	3	4	1	7	1	3	2	1	0	7		FT%	2.3	66.7%
20	Khadia Fave		05:15	0-0	0-0	0-0	0	0	0	3	0	0	0	1	0	0	0	-4	ard	FG%	8-12	66.7%
14	Amina Muhan	mmad	09:20	0-1	0-0	0-0	0	3	3	1	0	0	0	3	0	0	0	-6	3	3PT%	0-1	0.00
32	Ndjakalenga I	Mwenentanda	07:56	0-1	0-0	0-0	0	1	1	0	0	0	0	0	0	0	0	3		FT%	2-2	100%
Tean	n						1	2	3			0		1				į	4th	FG%	6-12	50.0%
Tota	ls			29-55	1-6	17-21	9	30	39	18	19	76	8	17	9	2	2	10	-	3PT%	0-1	0.0%
													Te	echr	ical	Foul	s::N	ONE		FT%	7-8	87.5%
																			GM	FG%	29-55	52.7%
klah	oma St 66		Re	ord: 11			D-		- 4-							DI-			L			81.09 ounds: 4,
	oma St 66		Re	FG	3P	FT	Re	bou	nds	For		ΤP	AS	то	ST	Blo		*/-	. st	FT% Dead	17-21	81.09 ounds: 4, eriod
	Name	F	Min		3P M-A	FT M-A			тот		FD			то		BS	ВА		1 st	FT% Dead Shooti	17-21 Ball Rebo ng By Pe 6-16	81.0% ounds: 4, eriod 37.5%
NO.		F ers C	Min 38:49	FG M-A	3P	FT	OR	DR		PF		TP	AS 0 0	-	ST 1			*/- -8 -2	1 st	PT% Dead Shooti FG%	17-21 Ball Rebo	81.0% ounds: 4, eriod 37.5% 40.0%
NO.	Name Lior Garzon	ers C	Min 38:49 27:53	FG M-A 4-9	3P M-A 2-6	FT M-A 1-2	OR 1	DR 4	тот	PF 1	FD 1	11	0	1	1	BS 0	BA O	-8		Dead Shooti FG% 3PT%	17-21 Ball Rebo ng By Po 6-16 2-5	81.0% ounds: 4, eriod 37.5% 40.0%
NO. 12 21	Name Lior Garzon Hannah Gusti	ers C	Min 38:49 27:53 32:47	FG M-A 4-9 7-11	3P M-A 2-6 0-0	FT M-A 1-2 0-1	OR 1 0	DR 4	тот 5	PF 1 5	FD 1	11	0	1	1	BS 0	BA 0 0	-8 -2		Dead Shooti FG% 3PT% FT%	17-21 Ball Rebo ng By Pe 6-16 2-5 0-1	81.0% ounds: 4, eriod 37.5% 40.0% 0%
NO. 12 21 0	Name Lior Garzon Hannah Gustr Quincy Noble Anna Gret As Stallee Heard	ers C G i G	Min 38:49 27:53 32:47 36:40 34:30	FG M-A 4-9 7-11 2-10 8-10 3-13	3P M-A 2-6 0-0 1-5	FT M-A 1-2 0-1 3-4	OR 1 0 1	DR 4 1 2 2 3	5 1 3 2 5	PF 1 5 1 3 2	1 3 4	11 14 8 22 9	0 0 2	1 1 4	1 1 2 1 1	0 1 0	0 0 0	-8 -2 -13 -7 -6		PT% Dead Shooti FG% 3PT% FT% FG%	17-21 Ball Rebo ng By Pe 6-16 2-5 0-1 7-14	81.0% ounds: 4, eriod 37.5% 40.0% 50.0% 20.0%
NO. 12 21 0 4 32 24	Name Lior Garzon Hannah Gustr Quincy Noble Anna Gret As Stallee Heard Praise Eghare	ers C G I G Gevba	Min 38:49 27:53 32:47 36:40 34:30 12:14	FG M-A 4-9 7-11 2-10 8-10 3-13 1-2	3P M-A 2-6 0-0 1-5 3-4 1-4 0-0	FT M-A 1-2 0-1 3-4 3-4 2-4 0-0	OR 1 0 1 0 2 0	DR 4 1 2 2 3 0	5 1 3 2 5 0	PF 1 5 1 3 2 3	FD 1 3 4 5 4 1	11 14 8 22 9	0 0 2 5 0	1 1 4 3 4 0	1 1 2 1 1 0	0 1 0 1 0 0	BA 0 0 0 0 0 1 0	-8 -2 -13 -7 -6 -8	2 nd	FT% Dead Shooti FG% 3PT% FG% 3PT%	17-21 Ball Rebo ng By Pe 6-16 2-5 0-1 7-14 1-5	81.0% bunds: 4, eriod 37.5% 40.0% 50.0% 20.0% 33.3%
NO. 12 21 0 4 32 24 11	Name Lior Garzon Hannah Gustr Quincy Noble Anna Gret As Stallee Heard Praise Eghare Rylee Langer	ers C G I G Gevba	Min 38:49 27:53 32:47 36:40 34:30 12:14 15:32	FG M-A 4-9 7-11 2-10 8-10 3-13 1-2 0-3	3P M-A 2-6 0-0 1-5 3-4 1-4 0-0 0-1	FT M-A 1-2 0-1 3-4 3-4 2-4 0-0 0-0	OR 1 0 1 0 2 0 1	DR 4 1 2 2 3 0 1	5 1 3 2 5 0 2	PF 1 5 1 3 2 3 4	FD 1 3 4 5 4 1 0	11 14 8 22 9 2	0 0 2 5 0 1	1 1 4 3 4 0 0	1 1 2 1 1 0 4	0 1 0 1 0 0 0	BA 0 0 0 0 0 1 0 1	-8 -2 -13 -7 -6 -8 -6	2 nd	FT% Dead Shooti FG% 3PT% FG% 3PT% FF% FG% 3PT% FG% 3PT%	17-21 Ball Rebo eng By Pe 6-16 2-5 0-1 7-14 1-5 1-3 8-14 2-6	81.0% ounds: 4, eriod 37.5% 40.0% 50.0% 20.0% 33.3% 57.1% 33.3%
NO. 12 21 0 4 32 24 11 45	Name Lior Garzon Hannah Guste Quincy Noble Anna Gret As Stallee Heard Praise Eghare Rylee Langer Emilee Ebert	ers C G I G Gevba	Min 38:49 27:53 32:47 36:40 34:30 12:14	FG M-A 4-9 7-11 2-10 8-10 3-13 1-2	3P M-A 2-6 0-0 1-5 3-4 1-4 0-0	FT M-A 1-2 0-1 3-4 3-4 2-4 0-0	OR 1 0 1 0 2 0 1 0	DR 4 1 2 2 3 0 1 0	5 1 3 2 5 0 2	PF 1 5 1 3 2 3	FD 1 3 4 5 4 1	11 14 8 22 9 2 0	0 0 2 5 0	1 1 4 3 4 0 0	1 1 2 1 1 0	0 1 0 1 0 0	BA 0 0 0 0 0 1 0	-8 -2 -13 -7 -6 -8	2 nd	FT% Dead Shooti FG% 3PT% FT% FG% 3PT% FT% FG% 3PT% FT% FF%	17-21 Ball Rebo eng By Pe 6-16 2-5 0-1 7-14 1-5 1-3 8-14 2-6 5-6	81.0% punds: 4, eriod 37.5% 40.0% 0% 50.0% 33.3% 57.1% 33.3% 83.3%
NO. 12 21 0 4 32 24 11 45 Tean	Name Lior Garzon Hannah Guste Quincy Noble Anna Gret As Stallee Heard Praise Eghare Rylee Langert Emilee Ebert	ers C G I G Gevba	Min 38:49 27:53 32:47 36:40 34:30 12:14 15:32	FG M-A 4-9 7-11 2-10 8-10 3-13 1-2 0-3 0-0	3P M-A 2-6 0-0 1-5 3-4 1-4 0-0 0-1 0-0	FT M-A 1-2 0-1 3-4 3-4 2-4 0-0 0-0	OR 1 0 1 0 2 0 1 0 2	DR 4 1 2 2 3 0 1 0	5 1 3 2 5 0 2 0	PF 1 5 1 3 2 3 4 0	FD 1 3 4 5 4 1 0 0	11 14 8 22 9 2 0 0	0 0 2 5 0 1 1	1 1 4 3 4 0 0 0	1 1 2 1 1 0 4	0 1 0 1 0 0 0 0	BA 0 0 0 0 0 1 0 1 0 0	-8 -2 -13 -7 -6 -8 -6 0	2 nd	FT% Dead Shooti FG% 3PT% FG% 3PT% FG% 3PT% FG% 5PT% FG% FF% FG% FF% FG%	17-21 Ball Rebo eng By Pe 6-16 2-5 0-1 7-14 1-5 1-3 8-14 2-6 5-6 4-14	81.0% punds: 4, eriod 37.5% 40.0% 0% 50.0% 33.3% 57.1% 33.3% 83.3% 28.6%
NO. 12 21 0 4 32 24 11 45 Tean	Name Lior Garzon Hannah Guste Quincy Noble Anna Gret As Stallee Heard Praise Eghare Rylee Langert Emilee Ebert	ers C G I G Gevba	Min 38:49 27:53 32:47 36:40 34:30 12:14 15:32	FG M-A 4-9 7-11 2-10 8-10 3-13 1-2 0-3	3P M-A 2-6 0-0 1-5 3-4 1-4 0-0 0-1	FT M-A 1-2 0-1 3-4 3-4 2-4 0-0 0-0	OR 1 0 1 0 2 0 1 0 2	DR 4 1 2 2 3 0 1 0	5 1 3 2 5 0 2	PF 1 5 1 3 2 3 4	FD 1 3 4 5 4 1 0 0	11 14 8 22 9 2 0	0 0 2 5 0 1 1 0	1 4 3 4 0 0 0 2	1 1 2 1 1 0 4 0	BS 0 1 0 1 0 0 0 0 0 2	BA 0 0 0 0 1 0 1	-8 -2 -13 -7 -6 -8 -6 0	2 nd	FT% Dead Shooti FG% 3PT% FT% FG% 3PT% FT% FG% 3PT% FT% FG% 3PT% FG% 3PT% FG% 3PT%	17-21 Ball Rebs ng By Pr 6-16 2-5 0-1 7-14 1-5 1-3 8-14 2-6 5-6 4-14 2-4	81.0% ounds: 4, eriod 37.5% 40.0% 50.0% 20.0% 33.3% 57.1% 33.3% 83.3% 28.6% 50.0%
NO. 12 21 0 4 32 24 11 45 Tean	Name Lior Garzon Hannah Guste Quincy Noble Anna Gret As Stallee Heard Praise Eghare Rylee Langert Emilee Ebert	ers C G I G Gevba	Min 38:49 27:53 32:47 36:40 34:30 12:14 15:32	FG M-A 4-9 7-11 2-10 8-10 3-13 1-2 0-3 0-0	3P M-A 2-6 0-0 1-5 3-4 1-4 0-0 0-1 0-0	FT M-A 1-2 0-1 3-4 3-4 2-4 0-0 0-0	OR 1 0 1 0 2 0 1 0 2	DR 4 1 2 2 3 0 1 0	5 1 3 2 5 0 2 0	PF 1 5 1 3 2 3 4 0	FD 1 3 4 5 4 1 0 0	11 14 8 22 9 2 0 0	0 0 2 5 0 1 1 0	1 4 3 4 0 0 0 2	1 1 2 1 1 0 4 0	0 1 0 1 0 0 0 0	BA 0 0 0 0 1 0 1	-8 -2 -13 -7 -6 -8 -6 0	2 nd 3 rd	FT% Dead Shooti FG% 3PT% FT% 3PT% FG% 3PT% FT% FT% FT% FT% FT% FT% FT% FT% FT% F	17-21 Ball Rebs ng By Pr 6-16 2-5 0-1 7-14 1-5 1-3 8-14 2-6 5-6 4-14 2-4 3-5	81.0% punds: 4, eriod 37.5% 40.0% 50.0% 50.0% 33.3% 57.1% 33.3% 83.3% 60.0% 60.0%
NO. 12 21 0 4 32 24 11 45 Tean	Name Lior Garzon Hannah Guste Quincy Noble Anna Gret As Stallee Heard Praise Eghare Rylee Langert Emilee Ebert	ers C G I G Gevba	Min 38:49 27:53 32:47 36:40 34:30 12:14 15:32	FG M-A 4-9 7-11 2-10 8-10 3-13 1-2 0-3 0-0	3P M-A 2-6 0-0 1-5 3-4 1-4 0-0 0-1 0-0	FT M-A 1-2 0-1 3-4 3-4 2-4 0-0 0-0	OR 1 0 1 0 2 0 1 0 2	DR 4 1 2 2 3 0 1 0	5 1 3 2 5 0 2 0	PF 1 5 1 3 2 3 4 0	FD 1 3 4 5 4 1 0 0	11 14 8 22 9 2 0 0	0 0 2 5 0 1 1 0	1 4 3 4 0 0 0 2	1 1 2 1 1 0 4 0	BS 0 1 0 1 0 0 0 0 0 2	BA 0 0 0 0 1 0 1	-8 -2 -13 -7 -6 -8 -6 0	2 nd 3 rd	FT% Dead Shooti FG% 3PT% FG%	17-21 Ball Rebs ng By Pe 6-16 2-5 0-1 7-14 1-5 1-3 8-14 2-6 4-14 2-4 3-5 25-58	81.0% ounds: 4, eriod 37.5% 40.0% 50.0% 20.0% 33.3% 57.1% 33.3% 28.6% 60% 43.1%
NO. 12 21 0 4 32 24 11 45 Tean	Name Lior Garzon Hannah Guste Quincy Noble Anna Gret As Stallee Heard Praise Eghare Rylee Langert Emilee Ebert	ers C G I G Gevba	Min 38:49 27:53 32:47 36:40 34:30 12:14 15:32	FG M-A 4-9 7-11 2-10 8-10 3-13 1-2 0-3 0-0	3P M-A 2-6 0-0 1-5 3-4 1-4 0-0 0-1 0-0	FT M-A 1-2 0-1 3-4 3-4 2-4 0-0 0-0	OR 1 0 1 0 2 0 1 0 2	DR 4 1 2 2 3 0 1 0	5 1 3 2 5 0 2 0	PF 1 5 1 3 2 3 4 0	FD 1 3 4 5 4 1 0 0	11 14 8 22 9 2 0 0	0 0 2 5 0 1 1 0	1 4 3 4 0 0 0 2	1 1 2 1 1 0 4 0	BS 0 1 0 1 0 0 0 0 0 2	BA 0 0 0 0 1 0 1	-8 -2 -13 -7 -6 -8 -6 0	2 nd 3 rd	FT% Dead Shooti FG% 3PT% FT% 3PT% FG% 3PT% FT% FT% FT% FT% FT% FT% FT% FT% FT% F	17-21 Ball Rebs ng By Pr 6-16 2-5 0-1 7-14 1-5 1-3 8-14 2-6 5-6 4-14 2-4 3-5	81.0% ounds: 4, eriod 37.5% 40.0% 50.0% 20.0% 33.3% 57.1% 33.3% 28.6% 60% 43.1%
NO. 12 21 0 4 32 24 11 45 Tean	Name Lior Garzon Hannah Guste Quincy Noble Anna Gret As Stallee Heard Praise Eghare Rylee Langert Emilee Ebert	ers C G I G Gevba	Min 38:49 27:53 32:47 36:40 34:30 12:14 15:32	FG M-A 4-9 7-11 2-10 8-10 3-13 1-2 0-3 0-0	3P M-A 2-6 0-0 1-5 3-4 1-4 0-0 0-1 0-0	FT M-A 1-2 0-1 3-4 3-4 2-4 0-0 0-0	OR 1 0 1 0 2 0 1 0 2	DR 4 1 2 2 3 0 1 0	5 1 3 2 5 0 2 0	PF 1 5 1 3 2 3 4 0	FD 1 3 4 5 4 1 0 0	11 14 8 22 9 2 0 0	0 0 2 5 0 1 1 0	1 4 3 4 0 0 0 2	1 1 2 1 1 0 4 0	BS 0 1 0 1 0 0 0 0 0 2	BA 0 0 0 0 1 0 1	-8 -2 -13 -7 -6 -8 -6 0	2 nd 3 rd	FT% Dead Shooti FG% 3PT% FG% 3PT% FT% FF% FF% FF% FF% FF% FF% FF% FF% F	17-21 Ball Rebi eng By Pe 6-16 2-5 0-1 7-14 1-5 1-3 8-14 2-6 5-6 4-14 2-4 3-5 25-58 7-20 9-15	81.0% punds: 4, period 37.5% 40.0% pm 40.0% pm 50.0% 50.0% 50.0% 57.1% 33.3% 83.3% 57.1% 50.0% 60.0% 43.1% 35.0% 60.0%
NO. 12 21 0 4 32 24 11 45 Tean	Name Lior Garzon Hannah Guste Quincy Noble Anna Gret As Stallee Heard Praise Eghare Rylee Langert Emilee Ebert	ers C G I G Gevba	Min 38:49 27:53 32:47 36:40 34:30 12:14 15:32	FG M-A 4-9 7-11 2-10 8-10 3-13 1-2 0-3 0-0 25-58	3P M-A 2-6 0-0 1-5 3-4 1-4 0-0 0-1 0-0 7-20	FT M-A 1-2 0-1 3-4 3-4 2-4 0-0 0-0 0-0	OR 1 0 1 0 2 0 1 0 2 7	DR 4 1 2 2 3 0 1 0 4 17	TOT 5 1 3 2 5 0 2 0 6 24	PF 1 5 1 3 2 3 4 0 19	FD 1 3 4 5 4 1 0 0 0 18	11 14 8 22 9 2 0 0 0 66	0 0 2 5 0 1 1 0	1 1 4 3 4 0 0 0 2 15	1 1 2 1 1 0 4 0	88 0 1 0 1 0 0 0 0 0	BA 0 0 0 0 1 0 1	-8 -2 -13 -7 -6 -8 -6 0	2 nd 3 rd	FT% Dead Shooti FG% 3PT% FG% 3PT% FT% FF% FF% FF% FF% FF% FF% FF% FF% F	17-21 Ball Rebi eng By Pe 6-16 2-5 0-1 7-14 1-5 1-3 8-14 2-6 5-6 4-14 2-4 3-5 25-58 7-20 9-15	81.0% punds: 4, period 37.5% 40.0% pm 40.0% pm 50.0% 50.0% 50.0% 57.1% 33.3% 83.3% 57.1% 50.0% 60.0% 43.1% 35.0% 60.0%
NO. 12 21 0 4 32 24 11 45 Tear	Name Lior Garzon Hannah Guste Quincy Noble Anna Gret As Stallee Heard Praise Eghare Rylee Langert Emilee Ebert	ers C G I G G evba man	Min 38:49 27:53 32:47 36:40 34:30 12:14 15:32 01:35	FG M-A 4-9 7-11 2-10 8-10 3-13 1-2 0-3 0-0 25-58	3P M-A 2-6 0-0 1-5 3-4 1-4 0-0 0-1 0-0 7-20	FT M-A 1-2 0-1 0-1 3-4 2-4 0-0 0-0 0-0 9-15	OR 1 0 1 0 2 0 1 0 2 7	DR 4 1 2 2 3 0 1 0 4 17	TOT 5 1 3 2 5 0 2 0 6 24 OS	PF 1 5 1 3 2 3 4 0	FD 1 3 4 5 4 1 0 0 0 18	11 14 8 22 9 2 0 0 0 66	0 0 2 5 0 1 1 0	1 1 4 3 4 0 0 0 2 15 echr	1 1 2 1 1 0 4 0 10 iical	8S 0 1 0 1 0 0 0 0 0 0 Foul	BA 0 0 0 0 1 0 1	-8 -2 -13 -7 -6 -8 -6 0	2 nd 3 rd	FT% Dead Shooti FG% 3PT% FG% 3PT% FT% FF% FF% FF% FF% FF% FF% FF% FF% F	17-21 Ball Rebi eng By Pe 6-16 2-5 0-1 7-14 1-5 1-3 8-14 2-6 5-6 4-14 2-4 3-5 25-58 7-20 9-15	81.0% punds: 4, period 37.5% 40.0% pm 40.0% pm 50.0% 50.0% 50.0% 57.1% 33.3% 83.3% 57.1% 50.0% 60.0% 43.1% 35.0% 60.0%
NO. 12 21 0 4 32 24 11 45 Tear Tota	Name Lior Garzon Hannah Gusta Quincy Noble Anna Gret As Stallee Heard Praise Eghare Rylee Langer Emilee Ebert n Is	ers C G G G G g evba man Tex 16 (4 th 0:59)	Min 38:49 27:53 32:47 36:40 34:30 12:14 15:32 01:35	FG M-A 4-9 7-11 2-10 8-10 3-13 1-2 0-3 0-0 25-58	3P M-A 2-6 0-0 1-5 3-4 1-4 0-0 0-1 0-0 7-20	FT M-A 1-2 0-1 0-1 3-4 2-4 0-0 0-0 0-0 9-15	OR 1 0 1 0 2 0 1 0 2 7	DR 4 1 2 2 3 0 1 0 4 17	TOT 5 1 3 2 5 0 2 0 6 24 OSi	PF 1 5 1 3 2 3 4 0 0 19	FD 1 3 4 5 4 1 0 0 0 18	11 14 8 22 9 2 0 0 0 66	0 0 2 5 0 1 1 0	1 1 4 3 4 0 0 0 2 15 echr	1 1 2 1 1 0 4 0 10 lical	88 0 1 0 1 0 0 0 0 0	BA 0 0 0 0 1 0 1	-8 -2 -13 -7 -6 -8 -6 0	2 nd 3 rd	FT% Dead Shooti FG% 3PT% FG% 3PT% FT% FF% FF% FF% FF% FF% FF% FF% FF% F	17-21 Ball Rebi eng By Pe 6-16 2-5 0-1 7-14 1-5 1-3 8-14 2-6 5-6 4-14 2-4 3-5 25-58 7-20 9-15	81.0% punds: 4, period 37.5% 40.0% pm 40.0% pm 50.0% 50.0% 50.0% 57.1% 33.3% 83.3% 57.1% 50.0% 60.0% 43.1% 35.0% 60.0%
NO. 12 21 0 4 32 24 11 45 Tear Tota	Name Lior Garzon Hannah Gusto Quincy Noble Anna Gret As Staliee Heard Praise Eghare Rylee Langer Emiliee Ebert In Is	ers C G G G G G W B G G Tex 16 (4 th 0:59) 10(4 th 6:56)	Min 38:49 27:53 32:47 36:40 34:30 12:14 15:32 01:35	FG M-A 4-9 7-11 2-10 8-10 3-13 1-2 0-3 0-0 25-58	3P M-A 2-6 0-0 1-5 3-4 1-4 0-0 0-1 0-0 7-20	FT M-A 1-2 0-1 0-1 3-4 2-4 0-0 0-0 0-0 9-15	OR 1 0 1 0 2 0 1 0 2 7	DR 4 1 2 2 3 0 1 0 4 17	TOT 5 1 3 2 5 0 2 0 6 24 OS	PF 1 5 1 3 2 3 4 0 0 19	FD 1 3 4 5 4 1 0 0 0 18	11 14 8 22 9 2 0 0 0 66	0 0 2 5 0 1 1 0 9	1 1 4 3 4 0 0 0 2 15 echr	1 1 2 1 1 0 4 0 10 iical	8S 0 1 0 1 0 0 0 0 0 0 Foul	BA 0 0 0 0 1 0 1	-8 -2 -13 -7 -6 -8 -6 0	2 nd 3 rd	FT% Dead Shooti FG% 3PT% FG% 3PT% FT% FF% FF% FF% FF% FF% FF% FF% FF% F	17-21 Ball Rebi eng By Pe 6-16 2-5 0-1 7-14 1-5 1-3 8-14 2-6 5-6 4-14 2-4 3-5 25-58 7-20 9-15	81.0% punds: 4, period 37.5% 40.0% pm 43.3% 83.3% 28.6% 60.0% 43.1% 35.0% 60.0%
NO. 12 21 0 4 32 24 11 Team Tota	Name Lior Garzon Hannah Gusta Quincy Noble Anna Gret As Stallee Heard Praise Eghare Rylee Langer Emilee Ebert n Is	ers C G G G G g evba man Tex 16 (4 th 0:59)	Min 38:49 27:53 32:47 36:40 34:30 12:14 15:32 01:35	FG M-A 4-9 7-11 2-10 8-10 3-13 1-2 0-3 0-0 25-58	3P M-A 2-6 0-0 1-5 3-4 1-4 0-0 0-1 0-0 7-20	FT M-A 1-2 0-1 3-4 3-4 2-4 0-0 0-0 0-0 0-0 9-15	OR 1 0 1 0 2 0 1 0 2 7	DR 4 1 2 2 3 0 1 0 4 17 Tex 18 40	TOT 5 1 3 2 5 0 2 0 6 24 OSi 14 24	PF 1 5 1 3 2 3 4 0 19	FD 1 3 4 5 4 1 0 0 0 18	11 14 8 22 9 2 0 0 0 66 1si 1si 20	0 0 2 5 0 1 1 0 9	1 1 4 3 4 0 0 0 0 2 15	1 1 2 1 1 0 4 0 10 lical Seco	88 0 1 0 1 0 0 0 0 0 0 0 Foul TOT	BA 0 0 0 0 1 0 1	-8 -2 -13 -7 -6 -8 -6 0	2 nd 3 rd	FT% Dead Shooti FG% 3PT% FG% 3PT% FT% FF% FF% FF% FF% FF% FF% FF% FF% F	17-21 Ball Rebi eng By Pe 6-16 2-5 0-1 7-14 1-5 1-3 8-14 2-6 5-6 4-14 2-4 3-5 25-58 7-20 9-15	37.5% 40.0% 50.0% 20.0% 33.3% 57.1% 33.3% 83.3% 28.6% 60% 43.1% 35.0%



NC44

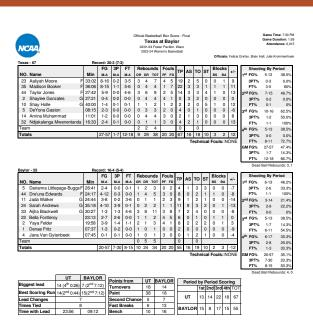
LIVESTATS

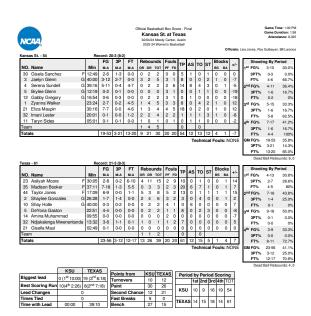




ficial Basketball Box Score - Final Cincinnati at Texas 01/27/24 Moody Center, Austin Game Time: 2:00 PM Game Duration: 2:05 Attendance: 6,008

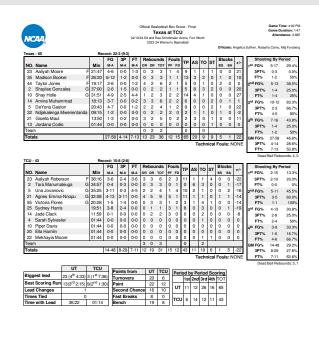


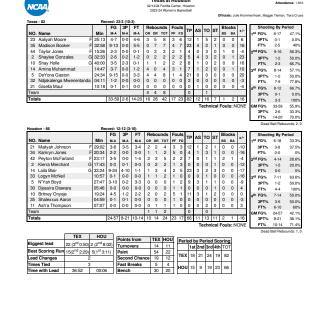






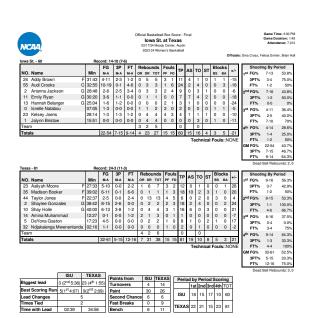


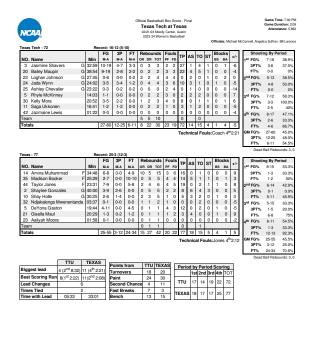




Official Basketball Box Score - Final Texas at Houston 02/14/24 Fertita Center, Houston Game Time: 7:00 PM Game Duration: 1:53 Attendance: 1,610











LIVESTATS

