2024 BYU MEN'S VOLLEYBALL MEDIA GUIDE







紹SCHEDULE

JAN 5-6 BALL STATE

JAN 11 @ LOYOLA-CHICAGO

AN 13 @ LEWIS

JAN 19-20 @ SANTA BARBARA

JAN 22-23 PRINCETON

JAN 26-27 UC IRVINE

FEB 8, 10 LONG ISLAND

FEB 16-17 GRAND CANYON

FEB 23-24 UCLA

MAR 8-9 @ STANFORD

MAR 22-23 @ PEPPERDINE

MAR 29-30 CONCORDIA-IRVINE

APR 5-6 @USC



TABLE OF CONTENTS

1	By the Numbers
2	
3	
4	
5	
6	
7	
8	
9	
10-13	
13-18	
19-23	
24	
25-26	
27-31	
32	
33	
JJ	IICUUSIIUUS





x NATIONAL CHAMPS

Nineteen ninety-one, two-thousand and one, two-thousand and four

HEAD COACH SHAWN OLMSTEAD

IS A TWO-TIME NATIONAL CHAMPION AND AS THE HEAD COACH HAS ADVANCED BYU TO THE NATIONAL CHAMPIONSHIP MATCH IN 2016, 2017 AND 2021. HE ALSO HAS THE 2ND HIGHEST WINNING PERCENTAGE OUT OF ALL ACTIVE NCAA DI MEN'S VOLLEYBALL HEAD COACHES.





MPSF CHAMPIONSHIPS

1991, 2001, 2004, 2013, 2014, 2016, 2018, 2021







BYU ATHLETICS HALL OF FAME

The three National Championship teams from BYU men's volleyball (1999, 2001 and 2004) were inducted into the BYU Athletics Hall of Fame in September 2023 at BYU's 46th Annual Induction Banquet. The teams were then honored at halftime during the BYU vs Sam Houston football game in LaVell Edwards Stadium on September 2, 2023.

BYU has won a total of 12 national championships in NCAA competition history, with men's volleyball earning 25% of those titles. Current BYU men's volleyball head coach Shawn Olmstead helped the Cougars to National Championships in 2001 and 2004 as a libero.



1999

The National Championship was the perfect ending to a 1999 season, marked by unprecedented success. It took Carl McGown just 10 years to assemble one of the greatest collegiate volleyball teams ever, posting a record of 30-1 in 1999. The Cougars were able to avenge their only loss of the season by defeating Long Beach State to capture the university's first-ever volleyball national championship. For his efforts, McGown was named the 1999 AVCA National Coach of the Year.

After compiling a 25-1 regular-season mark, BYU defeated Pacific, Hawaii and USC to win its first MPSF title and advance to the NCAA Final Four for the first time in history.




2001

Led by seniors Mac Wilson and Scott Bunker, the BYU Men's Volleyball team knocked off 18-time National Champs UCLA in 2001.

After defeating Penn State 3-1 in the semi finals, BYU swept the Bruins 3–0, marking the 15th three-game sweep for the Cougars during the 2001 season. The 2001 team was the most decorated in BYU history.

The team finished with a record of 23–4, the second-highest winning total in school history. Coach Carl McGown was honored a second time as the AVA National Coach of the year, while Hector Lebron was named Volleyball Magazine National Player of the Year.



2004

The Cougars set a new school record of 21-straight victories and spent 10-straight weeks ranked No.1 in the nation. BYU head coach Tom Peterson also made NCAA history by becoming the first men's volleyball coach to win a National Championship with two different schools. Peterson led Penn State to a national title in 1994.

With the 15-30, 30-18, 20-30, 32-30, 19-17 win over Long Beach in the finals, the Cougars finished the year with a 29-4 record — the second highest single-season win total in BYU history.

BYU vs. Concordia

Games 21+22. BYU vs Concordia. Provo, Utah. Smith Fieldhouse. March 29-30. Live on BYUtv.



VS



13-7 2024 Record AVCA Poli 7th 19-7 2023 Record **Shawn Olmstead Head Coach** 165-64 (.721) Cnach's Record Luke Benson (225) Top Kills Teon Taylor (62.0) **Top Blocks Top Assists** Tyler Herget (667) Tyler Herget (115) Top Digs Kupono Browne (29) Top Aces Top Points Luke Benson (257.5) Teon Taylor (.448) Top Attack %

6-12
Not ranked
8-19
Chris Seiffert
6-12 (.333)
Ties Cornelissen (186)
Max Mccullough (55.0)
Yotam Briger (585)
Yotam Briger (98)
Christian Galoppo (13)
Ties Cornelissen (208.5)
Max Mccullough (.378)

Series History

Overal	l		12-2	(first	match	nup in	2017)
Home							. 5-1
Away							. 6-l
Neutra	l Site						. 1-0
Olmste	ead vs. Co	ncordia					12-2
Last M	eeting	BYU w	on 3-	1 in 20)53 MI	PSF To	urney
Last B	√U Win	3-1 win or	ı 4/19,	/23 in I	MPSF ()uarter	finals
Last C	oncordia V	Nin	3-2 (win in	Irvine	e on 3/a	28/19

2024 Team Stats

BYU		Category		CUI
919	•	Kills	0	711
11.78	•	Kills per Set	0	10.94
.290	•	Hitting Percentage	0	.243
149.5	•	Blocks	0	136.0
1.92	0	Blocks per Set	•	2.09
866	•	Assists	0	661
108		Service Aces	0	86
619	•	Digs	0	489



BYU Game Notes

Senior Weekend

After two road wins against No. 8 Pepperdine, the Cougars will host conference opponent Concordia in a pair of matches from March 29-30. Following Saturday's match, BYU will honor its three seniors: Kupono Browne, Gavin Julien and Jon Stanley.

In the Rankings

The Cougars stayed at No. 7 in Week 12 of the AVCA Coaches Poll. Overall, BYU has been ranked in the top-10 since February 6, 2023 for a total of 25 consecutive weeks in a row. BYU's highest rank this year has been six, with two previous rankings at No. 6 on the week of February 12, 2024 and the week of March 4, 2024.

AVCA National Player of the Week

Junior outside hitter Luke Benson was named AVCA National Collegiate Men's Volleyball Player of the Week. Benson led the Cougars with 47 kills on a .412 hitting percentage through two five-set victories over No. 8 Pepperdine on the road, averaging 4.70 kills per set. On Friday, Benson led the Cougars with 21 kills in the match on a .318 clip, tying his career high in kills. The following day, Benson led all players in kills with 26 to set a new career high. His record-setting performance on Saturday included a .512 clip and five blocks.

Cougars vs. Golden Eagles

BYU is currenly on a nine-game win streak against the Golden Eagles, dating back to 2020. Concordia has only defeated BYU one time in Provo, with a 3-2 win on March 28, 2019.

Teon Taylor in the Record Books

Junior middle blocker Teon Taylor currently has 26 solo blocks throughout his career, putting himself at No. 9 all-time in the BYU men's volleyball rally scoring era for career solo blocks. The eighth most is Rob Nielson with 28.

Taylor is also the only Cougar to have started in all of BYU's 20 matches this season, playing in all 78 sets.

Ace King Kupono Browne

Senior opposite Kupono Browne leads the Cougars with 29 aces on the season. Browne also has 70 career aces in three seasons with BYU, recently surpassing Rob Stowelll and holding the record for 10th most in BYU MVB history (rally scoring era). Browne would need four more to secure ninth place as the next closest is Carlos Moreno who finished with 73 career aces at BYU.

BYU Game Notes continued

Jon Stanley Sets Played

Senior Jon Stanley has currenlty played in 369 sets during his collegiate career, recently surpassing Michael Hatch (2013-2016) as the 10th most all-time in BYU men's volleyball history (rally scoring era).

Gavin Julien in the Record Books

After this weekend, Julien is now tied for 11th all-time in BYU men's volleyball history for career solo blocks, with 22 total. His career hitting percentage is also currently at .400 which would put him at sixth place in BYU men's volleyball history.

MPSF Players of the Week

Luke Benson and Gavin Julien swept this week's MPSF weekly honors, with Benson winning Offensive POW and Julien claiming Defensive POW. It was the second-ever award for Benson, and first-ever for Julien.

Home Court Advantage

BYU currently averages 3,460 fans per game so far in 2024, leading the MPSF in attendance. The Cougars have accumlated 41,518 fans at their 20 matches so far this year, with the second-highest attendance in the country. Hawaii leads with an average of 6,035 as its venue can hold up to 10,300 fans compared to the Fieldhouse's 5,000.

Concordia Highlight

The Golden Eagles are 6-12 on the season, and have not won a match since February 27, 2024 when they defeated University of Charleston 3-1 at home. Concordia is also 0-4 on the road this year.

Concordia is led by freshman Ties Cornelissen of Holland who averages 3.32 kills per set. Cornelissen's career high of 24 kills occurred against Charleston.

MPSF Season

The Cougars are 4-4 in conference play this season, coming off a 2-0 sweep over Pepperdine. It was the first time BYU won back-to-back games on the road against the Waves since 2021.

BYU men's volleyball has been a member of the MPSF since 1993 and are eight-time conference champions, with the last taking place in 2021. Last year, the Cougars were 8-4 in conference play during the regular season, ending their season after a five-set loss to Stanford in the MPSF Semifinal match.

2024 Schedule

Overall 13-7 | Home 7-5 | Away 6-2 | MPSF 4-4

January

5 vs. No. 11 Ball State 7 PM BYUtv Provo, UT
6 vs. No. 11 Ball State 7 PM BYUtv Provo, UT
11 at No. 10 Loyola Chicago 7 PM Chicago, IL
13 at No. 15 Lewis 7 PM Romeoville, IL
19 at No. 15 UCSB 6 PM Santa Barbara, CA
20 at No. 15 UCSB 6 PM Santa Barbara, CA
22 vs. No. 14 Princeton 7 PM BYUtv Provo, UT
23 vs. No. 14 Princeton 7 PM BYUtv Provo, UT
26 vs. No. 7 UC Irvine 7 PM BYUtv Provo, UT
27 vs. No. 7 UC Irvine 7 PM BYUtv Provo, UT

February

8 vs. Long Island 7 PM BYUtv Provo, UT
10 vs. Long Island 7 PM BYUtv Provo, UT
16 vs. No. 2 GCU 7 PM BYUtv Provo, UT
17 vs. No. 2 GCU 7 PM BYUtv Provo, UT
23 vs. No. 4 UCLA 7 PM BYUtv Provo, UT
24 vs. No. 4 UCLA 7 PM BYUtv Provo, UT

March

8	at Stanford	7 PM	Stanford,	<u>(A</u>
9	. at Stanford	6 PM	Stanford,	CA
22	at Pepperdine	6 PN	1 Malibu,	CA
23	. at Pepperdine	5 PN	<u> 1 Malibu,</u>	CA
23				_

April

5	at USC 6	5 PM	Los Angeles
6	at USC 6	5 PM	Los Angeles
17-20 MPS	F Tournam	ent	Stanford, CA

May

2-4 NCAA Tournament | Long Beach, CA

Wins are in bold All times listed are local to site MPSF and NCAA Tournament games are underlined

2024 Season Preview

BYU men's volleyball achieved a perfect 14-0 home record in the Smith Fieldhouse for the first time since 2014.

Head coach Shawn Olmstead accomplished 150 career wins as the BYU men's volleyball head coach when the Cougars defeated Stanford in four sets on April 14, 2023.

The Cougars bring back outside hitter Miks Ramanis who was an All-American honorable mention by the American Volleyball Coaches Association as part of its 2023 awards. It was the sophomore's first honor from the AVCA. Ramanis was also named to the 2023 All-MPSF First Team.

Middle blocker Gavin Julien was named 2023 All-MPSF Honorable Mention and Trent Moser was named to the 2023 MPSF All-Freshman Team.

On the defensive side, junior middle blocker Teon Taylor returns as a 2023 finalist for Off the Block's Blocker of the Year, finishing the 2023 season with a career-high of 14 solo blocks and 135 total blocks.

Taylor was also named to the Preseason Second-Team All-American by Off the Block.

BYU finished in fifth for most blocks per set with an average of 2.39 blocks per set, totaling 102 blocks as a team in the 2023 season.

Overall, the Cougars were ranked for 12 consecutive weeks in the 2023 campaign. BYU held a top-10 ranking in the AVCA Coaches Poll for all but four weeks during the regular season. The Cougars entered the 2023 season unranked.

BYU led the MPSF in attendance, with an average of 3,890 fans per home game.

BYU led the nation in percentage capacity, with home games averaging 77.79% full attendance in 2023.

BYU drew 5,071 fans at its home game against Ohio State in the Smith Fieldhouse, for a top-two attendance record in the last five years.

The team finished with 1,220 kills, 1,157 assists, 117 aces, 786 digs and 259 blocks in 2023.

The Cougars finished with a final ranking of No. 8 in the AVCA Coaches Poll.



Quick Facts

LocationProvo, UtahFounded1875Enrollment34,737
Nickname
Colors White, navy and royal blue
University President C. Shane Reese
Athletics Director Tom Holmoe Head Coach Shawn Olmstead
Conference Mountain Pacific Sports Federation
Home Court Smith Fieldhouse
Capacity
Surface Teraflex
First Year of Men's Volleyball 1990
Overall Record
Last Five Years Record (2019-2023)
National Championships
1999, 2001, 2004
National Championship Appearances
1999, 2001, 2003, 2004, 2013, 2016, 2017, 2021 MPSF Tournament Champions
1991, 2001, 2004, 2013, 2014, 2016, 2018, 2021
First Team All-Americans
23 players, 34 times
First Team All-Conference
25 players, 44 times
NCAA Tournament Apperances

Athletic Communications

Sports Information Director Lauren Thomas Bosco
Email mvolleyball_sid@byu.edu
Phone
Twitter @byumvolleyball
Associate Athletic Director of
Communications and Media Strategy Jon McBride
Email jonathanmcbride@byu.edu

Alphabetical Roster

Numerical Roster

LAST, First
15 ADAM, Bernardo
1 BENSON, Luke
11 BRADY, Jared
13 BROWNE, Kupono
6 FIFE, Jackson
19 GANT, Ethan
7 HAINE, Noa
3 HERGET, Tyler
20 JARMAN, Cooper
10 JULIEN, Gavin
14 LITTLE, lan
23 RAMANIS, Miks
2 SAURER, Kyle
8 SORENSON, Caleb
24SPLISBURY, Brigham
4 STANLEY, Jon
22 SUTTON, Jack
21 TAYLOR, Teon
5 WATTS, Tyler

#	Name	Pos.	Class	Hometown	Previous School
1	Luke Benson	OH	Jr.	Newbury Park, Calif.	Newbury Park High School
2	Kyle Saurer	S	Fr.	Elgin, Illinois	Elgin Academy
3	Tyler Herget	S	So.	Darien, Connecticut	Penn State University
4	Jon Stanley	L/OH	Sr.	Honolulu, Hawaii	Kaiser High School
5	Tyler Watts	MB	So.	Gilbert, Arizona	Benedictine University Mesa
6	Jackson Fife	L	So.	Los Angeles, Calif.	Palo Verde High School
7	Noa Haine	S	Jr.	Honolulu, Hawaii	Punahou School
8	Caleb Sorenson	MB	Fr.	Wheaton, Illinois	Wheaton North High School
10	Gavin Julien	MB	Sr.	Whitefish Bay, Wis.	Whitefish Bay High School
11	Jared Brady	OH	So.	Las Vegas, Nevada	Palo Verde High Schooll
13	Kupono Browne	OPP	Sr.	Honolulu, Hawaii	Stanford University
14	lan Little	OH	So.	Temecula, Calif.	Temecula Valley High Schoo
15	Bernardo Adam	L	So.	Santa Catarina, Brazil	Colégio de Aplicação Univali
19	Ethan Gant	MB	So.	Laguna Hills, Calif	Laguna Hills High School
20	Cooper Jarman	S	So.	Las Vegas, Nevada	Palo Verde High School
21	Teon Taylor	MB	Jr.	Las Vegas, Nevada	Centennial High School
22	Jack Sutton	OH	So.	San Diego, Calif.	Rancho Bernardo High Scho
23	Miks Ramanis	OH	Jr.	Walnut Creek, Calif.	Northgate High School
24	Brigham Spilsbury	OH	So.	Mesa, Arizona	Mesa High School

	Elgin Academy
	Penn State University
	Kaiser High School
	Benedictine University Mesa
	Palo Verde High School
	Punahou School
	Wheaton North High School
	Whitefish Bay High School
	Palo Verde High Schooll
	Stanford University
	Temecula Valley High School
il	Colégio de Aplicação Univali
	Laguna Hills High School
	Palo Verde High School
	Centennial High School
	Rancho Bernardo High School
	Northgate High School
	Mesa High School

Coaching Staff

Head Coach	Shawn Olmstead
Assistant Coach	Devin Young
Assistant Coach	Otavio Souza
Director of Operations	. Aubrev Rushing

Support Staff

Deputy Athletic Director Brian Santiago
Athletic Trainer
Strength & ConditioningTurreal Moore
Equipment Chris Andersor
Communications Lauren Thomas Bosco
Marketing Katelyn Williams
Social Media Sophie Candland
Creative ContentBen Thornock
Director of Events R.J. Matte
Academics Bryan Walker

Pronunciations

KUPONO BROWNE Koo-poe-no Brown	
(Jackson) FIFE Rhymes with "life"	
NOA HAINE No-uh Hane	
(Tyler) HERGET HER-get	
MIKS RAMANIS Mix raw-men-iss	
(Kyle) SAURER Sounds like "sour"	
OTAVIO SOUZAOh-tah-vee-o Soh-zah	
TEON (Taylor) Tee-on	
Find audio clips on byucougars.com/sports/mens-volleyball/roster	

By Position

Libero (2)

Jackson Fife	Fr.
Bernardo Adam	So.
Middle Blocker (5)	
Caleb Sorenson	Fr.
Ethan Gant	Fr.
Tyler Watts	So.
Teon Taylor	. Jr
Gavin Julien	Sr.
Opposite Hitter (2) lan Little	
Outside Hitter (6)	
Jared Brady	So.
Brigham Spilsbury	So
Luke Benson	Jr.
Miks Ramanis	Jr.
Jack Sutton	So.
Jon Stanley	Sr.
Setter (4) Kyle Saurer	Fr.
Tyler Herget	So.
Cooper Jarman	So.

Noa Haine. Jr.

By Class

Senior (3)

Kupono Browne OPP
Jon StanleyL/DS
Gavin Julien MB
Junior (4)
Teon Taylor MB
Luke Benson OH
Miks Ramanis OH
Noa Haine
Sophomore (9)
Ethan Gant MB
Tyler Watts MB
Bernardo Adam OH
Jared Brady OH
Brigham Spilsbury OH
Jack SuttonOH
Jackson Fife L
Cooper Jarman
Tyler Herget
,
Freshman (3)
Kyle Saurer S
Caleb Sorenson MB
lan Little OPP

By Hometown

Tyler Watts Gilbert Brigham Spilsbury Mesa
California (5) Jack Sutton San Diego Luke Benson
Connecticut (1) Tyler Herget Darien
Hawaii (3) Noa Haine
Illinois (2) Kyle Saurer Elgin Caleb Sorenson Wheaton
Nevada (4) Teon Taylor Las Vegas Jared Brady Las Vegas Cooper Jarman Las Vegas Jackson Fife Las Vegas
Wisconsin (1) Gavin Julien Whitefish Bay
International (1) Bernardo Adam Brazil

2024 MPSF Preseason Poll	BYU's Record in 2024 When	Division 1 Winningest Teams
Team (Place) 2023 Record (Overall, MPSF)	Overall	The Cougars historically rank among the best in the
	Conference	NCAA. Since BYU's men's volleyball program debut
UCLA (1)	Nonconference	in 1990, the Cougars are one of the most winningest
Stanford (2)	Home	teams of all-time.
BYU (3)	Away 6-2	
GCU (3)	Neutral	All-time by Percentage*
USC (5)		1
Pepperdine (6)	Largest margin won 25-11 (at Lewis 1/13)	2
Concordia (7) 8-19, 2-10	Largest by an opponent 16-25 (at Lewis 1/13)	3 Ohio State
	Most points won in a set 31-29 (vs UCLA 2/23)	4
2024 MPSF Standings - March 25	Longest set	5 Loyola Chicago
Town Down (Conference Orong II)	g	6Lewis
Team Record (Conference, Overall)	Playing top-10 ranked opponents 5-6	7BYU688
	Playing unranked/non top-10 oppponents 8-1	,,,,,,,,,,,,,,,,,,,,,,,,,,,,,,,,,,,,,,,
1. Grand Canyon (8-0, 20-2)	ridying dilidirked/horr top to oppporients o r	Last Five Years by Wins**
2. UCLA (5-1, 16-4)	In three sets	
3. BYU(4-4, 13-7)		2Lewis
4. Pepperdine		
5. Stanford (2-4, 9-9)	III IIVE SEIS	3
6. USC(2-5, 11-10)	Winning the Sort act	4
6. Condordia(0-6, 6-12)	Winning the first set	
2024 AVCA Conshar Dell - Morek 25	Winning the second set	
2024 AVCA Coaches Poll - March 25	=	7
Team 2024 Overall Record	Winning the fourth set 5-2	8 BYU 80
Team Team Record	Losing the first set	Last Five Years by Percentage**
1. Long Beach State		1
2. UCLA	=	2
3. UC Irvine		3. Lewis
4. Grand Canyon	Losing the lourth set	4UCLA
5. Hawaii	Litting 250 or bottor 10.7	5
6. Stanford	3	6Loyola Chicaho
7. BYU	_	
8. Pepperdine		7
• •	Opponent nitting .249 or worse 5-2	1
9. Ohio State	0.111.11	2UC Santa Barbara
10. Penn State	Outblocking opponent 6-2	10
11. USC	Getting outblocked6-5	
12. Ball State		All-time by Victories*
13. Loyola Chicago	Monday	1
14. Lewis	Tuesday	2 Ball State 1242
15. Princeton	Wednesday 0-0	3 Ohio State
	Thursday 2-0	4 Penn State 1039
For the full top-20 rankings this week, go to avca.	Friday 4-3	5 Long Beach State 908
org/polls.	Saturday 4-5	
2027 vs 2024 Team Information	2024 Team Statistics	10
2023 vs 2024 Team Information	2024 Tedili Statistics	11
2023 Record	W. I. nevertone	12 Purdue Fort Wayne 657
2023 Final AVCA Ranking 8th	W-L percentage	13
2023 Postseason Finish1-1, MPSF Semifinals	Blocks per set 1.91 (31st in NCAA)	14Lewis
•	Aces per set	15 BYU 623
2023 MPSF Record	Assists per set	.5
All-Americans Returning/Lost	Hitting percentage	*minimum of 10 years as a National College institution
Starters Returning/Lost	Kills per set	**minimum of 5 years as a National College institution
NAWEDITARS / IFIIA FRASHMAN 5/1	Highest attendance F 024 vs HCLA (2/24)	,

Highest attendance 5,024 vs UCLA (2/24)

Newcomers/True Freshmen 5/1

^{*}minimum of 10 years as a National College institution **minimum of 5 years as a National College institution

2024 Starting Lineups by Position

Date	Opponent	Setter	Libero	OH	OPP	OH	MB	MB
1.5	Ball State	Noa Haine	Bernardo Adam	M. Ramanis	T. Moser	L. Benson	G. Julien	T. Taylor
1.6	Ball State	Noa Haine	Bernardo Adam	M. Ramanis	K. Browne	L. Benson	G. Julien	T. Taylor
1.11	@ Loyola Chicago	Noa Haine	Bernardo Adam	M. Ramanis	K. Browne	L. Benson	G. Julien	T. Taylor
1.13	@ Lewis	Noa Haine	Bernardo Adam	M. Ramanis	K. Browne	L. Benson	G. Julien	T. Taylor
1.19	@ UC Santa Barbara	T. Herget	Bernardo Adam	M. Ramanis	K. Browne	T. Moser	G. Julien	T. Taylor
1.20	@ UC Santa Barbara	T. Herget	Bernardo Adam	M. Ramanis	K. Browne	T. Moser	G. Julien	T. Taylor
1.22	Princeton	T. Herget	Bernardo Adam	M. Ramanis	T. Moser	L. Benson	G. Julien	T. Taylor
1.23	Princeton	T. Herget	Jackson Fife	Jon Stanley	T. Moser	L. Benson	G. Julien	T. Taylor
1.26	UC Irvine	T. Herget	Jackson Fife	M. Ramanis	T. Moser	L. Benson	G. Julien	T. Taylor
1.27	UC Irvine	T. Herget	Jackson Fife	M. Ramanis	T. Moser	L. Benson	G. Julien	T. Taylor
2.8	LIU	T. Herget	Jackson Fife	M. Ramanis	T. Moser	L. Benson	G. Julien	T. Taylor
2.10	LIU	T. Herget	Jackson Fife	M. Ramanis	K. Browne	T. Moser	Ethan Gant	T. Taylor
2.16	GCU	T. Herget	Jackson Fife	M. Ramanis	K. Browne	L. Benson	G. Julien	T. Taylor
2.17	GCU	T. Herget	Jackson Fife	M. Ramanis	K. Browne	L. Benson	G. Julien	T. Taylor
2.23	UCLA	T. Herget	Bernardo Adam	M. Ramanis	K. Browne	L. Benson	G. Julien	T. Taylor
2.24	UCLA	T. Herget	Bernardo Adam	M. Ramanis	K. Browne	L. Benson	G. Julien	T. Taylor
3.8	@ Stanford	T. Herget	Bernardo Adam	M. Ramanis	K. Browne	L. Benson	G. Julien	T. Taylor
3.9	@ Stanford	T. Herget	Bernardo Adam	M. Ramanis	K. Browne	L. Benson	G. Julien	T. Taylor
3.22	@ Pepperdine	T. Herget	Bernardo Adam	M. Ramanis	K. Browne	L. Benson	G. Julien	T. Taylor
3.23	@ Pepperdine	T. Herget	Jackson Fife	M. Ramanis	K. Browne	L. Benson	G. Julien	T. Taylor
3.29	CUI	. 3						7.22
3.30	(III							

2024 Match-by-Match Statistical Leaders

4.5

4.6

@USC

@USC

Date	Opponent	Assists	Digs	Hitting % (Min. 10 Att.)	Kills	Aces	Attacks	Blocks
1.5	Ball State	Haine (30)	Luke Benson (7)	Luke Benson (.762)	Luke Benson (17)	Kupono Browne (2)	Luke Benson (21)	T. Taylor (3)
1.6	Ball State	Haine (23)	Luke Benson (7)	Miks Ramanis (.727)	Kupono Browne (9)	Luke Benson (4)	K. Browne (18)	G. Julien (4)
1.11	@ Loyola Chicago	Haine (50)	Bernardo Adam (15)	Teon Taylor (.800)	Luke Benson (21)	Luke Benson (4)	Luke Benson (39)	G. Julien (6)
1.13	@ Lewis	Herget (32)	Miks Ramanis (11)	Gavin Julien (.467)	Trent Moser (14)	Tyler Herget (4)	Trent Moser (24)	G. Julien (5)
1.19	@ UC Santa Barbara	Herget (45)	Tyler Herget (9)	Luke Benson (.727)	Trent Moser (22)	Kupono Browne (4)	Trent Moser (41)	G. Julien (3)
1.20	@ UC Santa Barbara	Herget (40)	Tyler Herget (5)	Trent Moser (.522)	Trent Moser (14)	Tyler Herget (2)	Ramanis/Moser (23)	Julien/Browne (5)
1.22	Princeton	Herget (27)	Tyler Herget (8)	Luke Benson (.467)	Trent Moser (12)	Luke Benosn (2)	Trent Moser (21)	G. Julien (5)
1.23	Princeton	Herget (33)	Jackson Fife (7)	Luke Benson (.650)	Luke Benson (13)	Four players (1)	Trent Moser (26)	Four players (1)
1.26	UC Irvine	Herget (37)	Trent Moser (8)	Gavin Julien (.364)	Trent Moser (15)	Stanley/Moser (1)	Trent Moser (40)	T. Taylor (8)
1.27	UC Irvine	Herget (51)	Jackson Fife (11)	Gavin Julien (.357)	Luke Benson (21)	Miks Ramanis (5)	Luke Benson (48)	T. Taylor (5)
2.8	LIU	Herget (32)	Jackson Fife (8)	K. Browne (.462)	Trent Moser (10)	Kupono Browne (4)	Trent Moser (21)	T. Taylor (5)
2.10	LIU	Herget (31)	Tyler Herget (8)	K. Browne (.480)	Kupono Browne (14)	Kupono Browne (3)	Kupono Browne (25)	Gant/Taylor (4)
2.16	GCU	Herget (41)	Luke Benson (8)	Teon Taylor (.643)	Luke Benson (13)	Kupono Browne (2)	Luke Benson (36)	G. Julien (4)
2.17	GCU	Herget (30)	Tyler Herget (6)	Miks Ramanis (.313)	Kupono Browne (11)	Jon Stanley (2)	Kupono Browne (21)	T. Taylor (4)
2.23	UCLA	Herget (52)	Adam/Browne (6)	Gavin Julien (.500)	Luke Benson (16)	Kupono Browne (4)	Kupono Browne (33)	L. Benson (1)
2.24	UCLA	Herget (34)	Tyler Herget (12)	Teon Taylor (.429)	Miks Ramanis (12)	Luke Benson (2)	Miks Ramanis (37)	T. Herget (4)
3.8	@ Stanford	Herget (50)	Miks Ramanis (13)	Gavin Julien (.417)	Kupono Browne (26)	Benson/Browne (2)	Browne (46)	T. Taylor (5)
3.9	@ Stanford	Herget (34)	#1, #3 and #23 (6)	Miks Ramanis (.444)	Miks Ramanis (16)	Miks Ramanis (2)	Miks Ramanis (27)	Browne/Taylor (2)
3.22	@ Pepperdine	Herget (45)	Tyler Herget (10)	Luke Benson (.318)	Luke Benson (21)	lan Little (4)	Luke Benson (44)	T. Taylor (6)
3.23	@ Pepperdine	Herget (52)	Kupono Browne (13)	Luke Benson (.512)	Luke Benson (26)	Miks Ramanis (2)	Benson/Ramanis (41)	G. Julien (11)
3.29	CUI							
3.30	CUI							
4.5	@ USC							
4.6	@ USC							

2024 Individual Season Highs - Impact Players

#1 Luke Benson	
Kills	26 (at Pepperdine 3/23)
Hitting % (min. 10 kills)	0.762 (vs Ball State 1/5)
Aces	4 (two times)
Digs	9 (vs UC Irvine 1/27)
Total Blocks	
#3 Tyler Herget	
•	52 (twice, 2/23 and 3/23)
•	
Assists	4 (at Lewis 1/13)
AssistsAces	4 (at Lewis 1/13) 12 (vs UCLA 2/24)
Assists	4 (at Lewis 1/13) 12 (vs UCLA 2/24)

Aces	2 (vs GCU 2/17)
	5 (at Stanford 3/9)
Total Blocks	
#7 Noa Haine	

#/ Noa Haine	
Assists	50 (at Loyola Chicago 1/11)
Aces	
Digs	
Total Blocks	2 (at Loyola Chicago 1/11)

#10 Gavin Julien	
Total Blocks	11 (at Pepperdine 3/23)
Solo Blocks	2 (at Pepperdine 3/23)
Block Assists	
Kills	
Digs	

#13 Kupono Browne	
Kills	26 (at Stanford 3/8)
Hitting % (min. 10 kills)	
Aces	4 (three times)
Digs	13 (at Pepperdine 3/23)
Total Placks	5 (twico)

#14 Ian Little	
Aces	. 4 (at Pepperdine 3/22)
#15 Bernardo Adam	
	15 (-1.1 Ch. 1 /11)
Digs	
Assists	.8 (at Loyola Chicago I/II)
#19 Ethan Gant	
Kills	. 3 (vs LIU 2/10)
Total Blocks	. 4 (vs LIU 2/10)
Block Assists	. 4 (vs LIU 2/10)
#21 Teon Taylor	
Total Blocks	. 8 (vs UC Irvine 1/26)
Solo Blocks	.1 (six times)
Block Assists	. 8 (vs UC Irvine 1/26)
Kills	. 9 (vs GCU 2/16 + vs UCLA 2/24)
Digs	. 4 (at Stanford 3/8)
Aces	
#23 Miks Ramanis	
Kills	. 17 (at Pepperdine 3/23)
Hitting % (min. 10 kills)	522 (vs UCLA 2/23)
Aces	. 5 (vs UC Irvine 1/27)
Digs	. 13 (at Stanford 3/8)
Total Blocks	.5 (at Pepperdine 3/23)
#6 Jackson Fife	
Digs	. 12 (at Pepperdine 3/23)
Assists	.5 (at Pepperdine 3/23)



2024 Team Game Highs

Attack Percentage	
.455	at UCSB (1/20)
.390	vs UCLA (2/23)
.379	vs. Ball State (1/6)
.370	
.370	at Pepperdine (3/23)

Kills	
67	at Pepperdine (3/23)
64	
	. at Loyola Chicago (1/11)
61	. vs UCLA (2/23)
55	` ' '
	,

Kills 3-Sets	
46	at UCSB (1/20)
45	vs GCU (2/16)
39	
39	
37	vs. Princeton (1/23)

KIIIS 4-SetS	
49	at UCSB (1/19)
44	vs UC Irvine (1/27)

VIIIS 2-2612	
67	at Pepperdine (3/23)
64	
61	at Loyola Chicago (1/11)

Total Attempts	
143	at Stanford (3/8)
138	at Pepperdine (3/23)
137	vs UC Irvine (1/27)
131	vs UCLA (2/24)
126	at Loyola Chicago (1/11)

Assists	
60	at Loyola Chicago (1/11)
60	at Stanford (3/8)
60	at Pepperdine (3/23)
56	vs UCLA (2/23)
51	vs. UC Irvine (1/27)

פעוע	
53	at Pepperdine (3/23)
47	

Aces	
11	vs UCLA (2/23)
9	at Lewis (1/13)
9	

Blocks	
17.0	at Pepperdine (3/23)
12.5	vs. UC Irvine (1/26)
	at Pepperdine (3/22)







Coaching History

2016-present	Head Coach, BYU
2011-14	Head Coach (WVB), BYU
2008-10	. Assistant Coach (WVB), BYU
2006-07	. Assistant Coach, Utah State
2005	Assistant Coach, Cal Poly
2004	Volunteer Coach, Utah Valley

College

2000-04..... Brigham Young University

Collegiate Career Highlights

Helped BYU win National Championships in 2001 and 2004, along with a national runner-up finish in 2003. During his senior season in 2004, Olmstead recorded the third-most digs in a single season in school history with 230. Overall, he recorded 320 digs in his career.

High School Highlights

Played volleyball at Carpinteria High School. He was named the high school league's MVP during his senior season. Set a school record with 47 kills in a match.

Year-by-Year

Year	Record	Pct.	MPSF	Pct.
2016	27-4	.871	19-3	.864
2017	26-5	.839	18-2	.889
2018	22-7	.759	10-2	.833
2019	13-12	.520	6-6	.500
2020	17-1	.944	6-0	1.00
2021	20-4	.833	19-3	.864
2022	8-17	.320	3-9	.250
2023	19-7	.731	8-4	.667
TOTALS	152-57	.727	89-29	.754

Conference Championships

MPSF Tournament Champs.. Three (2016, 2018, 2021)

SHAWN OLMSTEAD

Shawn Olmstead has been the head coach of the BYU Men's Volleyball program since 2015, with the 2016 season being his first. Olmstead has advanced BYU to the national championship match of the NCAA Tournament three times so far in his coaching career: 2016, 2017 and 2021. He also helped BYU to three-straight NCAA Final Four appearances for the first time in program history from 2016-2018. Olmstead led BYU to three MPSF regular-season titles in his first three season as head coach from 2016-2018 as well. Along with this, he guided BYU to three MPSF Tournament championships in 2016, 2018 and 2021. He is a four-time MPSF Coach of the Year (2016, 2018, 2020, 2021). Nine athletes that he has coached are All-Americans, with a total of 19 AVCA All-America honors. At the end of the 2020 season, his winning percentage of .784 (105-29) is the highest of any active men's volleyball coach in the NCAA Division I-II. Olmstead coached BYU to a winning record for six years in-a-row (2016-2021) at the helm of the program. For the first time since 1996 in BYU Men's Volleyball history, the Cougars finished with a losing record last season in 2022. When asked about the 2022 season, Olmstead said, "I was proud of our team and the way they stayed the course throughout the entire season. It was a difficult season no doubt as it relates to overall wins and losses. Despite this, the team never hung their heads and never shied away from the task at hand. I'm proud of them for that. The amount of gratitude we have as a coaching staff for them and their heart, can't be put into words." Two seasons prior, Olmstead and the Cougars got their magical 2020 season devistatingly cut short due to the COVID-19 pandemic. During that time, Olmstead guided BYU to a 17-1 (6-0 MPSF) record and No. 1 national ranking. He also coached the AVCA National Player in 2020 as well, Gabi Garcia Fernandez. Throughout Olmstead's career, he's coached six AVCA First Team All-Americans, namely Gabi Garcia Fernandez (2021, 20), Davide Gardini (2020, 21, 22), Wil Stanley (2020), Brenden Sander (2018, 16), Ben Patch (2016) and Jake Langlois (2017). In his first year with the men's volleyball team, Olmstead coached the squad to the national championship match of the 2016 NCAA Tournament. He led his team to an outright MPSF regular-season and tournament title while being named the 2016 MPSF Coach of the Year. The Cougars finished with a 27-4 (19-3) record in 2016.

BYU Women's Volleyball Era

Olmstead saw his most successful season as head coach of the BYU women's volleyball team in 2014. He coached BYU to the national championship match of the NCAA tournament for its first time in program history. The Cougars became the first unseeded team in tournament history to make it to the final match. To get there, BYU upset No. 11 Arizona, No. 6 Florida State, No. 14 Nebraska and No. 2 Texas. The Cougars also won an outright West Coast Conference title after Olmstead led his squad to a 16-2 league record. Olmstead coached three All-Americans in 2014, including Jennifer Hamson, Alexa Gray and Amy Boswell. In 2012, Olmstead led the Cougars to their first conference title since 2005 and best season record (28-4) since 1998. Olmstead and the Cougars hosted the first two rounds of the 2012 NCAA tournament before losing in the round of 16 to No. 5 seeded Oregon, who went on to play in the natty against Texas. In 2011, Olmstead's first year as head coach and BYU's first year in the WCC, he led the team to a 21-9 record, its first season with 20 or more wins since 2007.





Director of Operations Aubrey Rushing

Oversees daily operations and administration for the BYU Men's Volleyball Program including:

- Event management liaison
- Apparel and equipment liaison
- Travel
- Statistician
- Video and compliance coordination
- Alumni relations
- Community support
- Incoming Freshmen matriculation
- Social media and academic liaison.

Education: Bachelor of Science (Southern Utah University)

Hometown: Greenville, North Carolina

Personal: Daughter of BYU Men's Volleyball Alumnus, Chris Rushing and BYU Swim Alumnus, Jeannine Rushing



Assistant Coach Devin Young


Former Cougar Devin Young joined the BYU men's volleyball team as an assistant coach ahead of the 2019 season. Young played middle blocker for the Cougars from 2008, 2011-14.

As a player, Young helped the Cougars win the 2013 and 2014 Mountain Pacific Sports Federation regular-season and tournament titles. BYU played in the NCAA tournament both years and advanced to the national championship match in 2013.

Young was named to the All-MPSF Second Team as a senior and made the MPSF All-Tournament Team in both 2013 and 2014. During his career, he averaged 1.38 kills per set as well as 1.09 blocks per set.

After graduating from BYU with a degree in business management, Young moved to Wisconsin where he stayed close to volleyball by coaching high school and club teams. In 2017, he returned to Utah to work for VolleyMetrics, a volleyball analytics company, where he worked with Division I volleyball coaches from across the country.

Young served a mission in Long Beach, California, after redshirting during the 2008 season. He hails from McMurray, Pennsylvania, and is married to Marie. The couple have three children.



Assistant Coach Otavio Souza

Souza came to BYU with three years of experience as the assistant coach for Cal's women's volleyball team, as well as two-year stints at both Saint Mary's College and Missouri Western State. Before that, he also coached at Georgetown. In Souza's first year at SMC in 2018, the Gaels finished the regular season 19-9, their best winning percentage since going 20-8 in 2010. The Gaels also went 2-0 against Pac-12 programs that season and punched their first ticket to the NCAA Tournament since 2012.

Souza wore a BYU jersey from 2009-2011, starting in 22 matches during his senior year, while collecting 119 kills, 94 blocks, 35 digs, 16 assists and seven service aces, with a .431 hitting percentage.

"Playing volleyball in the Smith Fieldhouse in front of thousands of fans at BYU is where I created great memories as a student-athlete," Souza said. "Our program has been competitive for many years. Coming back now as a coach is something really special for me to be a part of."

A Florianópolis, Brazil native, Souza went on to play professionally for Itajai Pro-Volei and Florianopolis Voleibol in Brazil, along with the Florida Wave.

Souza debuted as an assitant coach on January 6th, 2023 for Brigham Young University.



Individual Single Match Records - RSE*

KILLS	(most to 1	Oth most)
No.	Name Opponent	Date
35	Ben Patch at UC Irvine	3/1/13
33	Mike Wall vs. Stanford	4/20/02
32	Ben Patch vs. UCSB	4/21/16
32	Yosleyder Cala at UC Irvine	3/10/06
<u>31</u>	Gabi G. Fernandez at Concordia	3/28/19
<u>31</u>	Mike Wall at UCLA	2/23/02
30	Jonathan Alleman at Stanford	1/17/03
30	Mike Wall vs. Pacific	1/19/02
30	Mike Wall vs. Lewis	1/27/01
30	Davide Gardini vs. UCLA	4/16/22
29	Taylor Sander at USC	3/4/11
29	Mike Wall at Pepperdine	3/3/01
29	Davide Gardini vs GCU	2/26/22

KILLS IN T	THREE SETS (most to 6	th most)
No.	Name Opponent	Date
24	Ivan Perez vs. Stanford	2/23/08
23	Victor Batista at UC Santa Barbara	1/21/05
22	Ben Patch at Hawaii	3/2/16
22	Ivan Perez vs. Long Beach State	3/10/06
21	Joe Hillman at CSUN	1/16/04
20	Taylor Sander (twice)	
20	Yosleyder Cala vs. Pepperdine	2/4/06
20	Fernando Pessoa vs. Stanford	2/21/04
20	Mike Wall (twice)	
20	Joaquin Acosta vs. UCSB	3/29/02

KILLS IN	FOUR SETS (most to	8th most)
No.	Name Opponent	Date
30	Mike Wall vs. Pacific	1/19/02
27	Taylor Sander vs. Stanford (N)	4/26/12
27	Andrew Stewart vs. USC	3/19/10
26	Robb Stowell	
26	Ivan Perez at Long Beach State	3/21/08
26	Yosleyder Cala vs. Hawaii	2/21/08
26	Joe Hillman vs. Pepperdine	3/13/04
25	Gabi Garcia Fernandez vs. USC	2/16/19
25	Davide Gardini at UCSB	2/19/22
25	Ben Patch at Loyola Chicago	1/7/17

No.	Name Opponent	Date
72	Gabi G. Fernandez at Concordia	3/28/19
64	Ben Patch at UC Irvine	3/1/13
58	Taylor Sander (two times)	
58	Ivan Perez at UC Irvine	2/15/08
57	Mike Wall at UCLA	2/23/02
56	Taylor Sander vs. Stanford (N)	5/1/14
56	Davide Gardini at Stanford	4/9/22
55	Taylor Sander (two times)	
54	Taylor Sander vs. Stanford	2/23/13

e Wall (two times)	
TS IN THREE SETS (most to	6th most)
me Opponent	<u>Date</u>
tor Batista vs. Lewis (N)	1/5/05
n Perez vs. Long Beach State	3/25/05
leyder Cala vs. Pepperdine	2/4/06
lor Sander vs. UC Irvine (N)	5/4/13
n Perez vs. Stanford	2/23/08
e Langlois at Pepperdine	3/11/17
tt Underwood vs. Long Beach	2/20/15
lor Sander vs. Stanford	4/26/14
bb Stowell at Pepperdine	4/9/11
e Wall (two times)	
	IS IN THREE SETS (most to me Opponent tor Batista vs. Lewis (N) n Perez vs. Long Beach State sleyder Cala vs. Pepperdine flor Sander vs. UC Irvine (N) n Perez vs. Stanford e Langlois at Pepperdine tt Underwood vs. Long Beach flor Sander vs. Stanford ob Stowell at Pepperdine te Wall (two times)

TOTAL AT	TEMPTS IN FOUR SETS (most to 9	9th most)
No.	Name Opponent	<u>Date</u>
<u>55</u>	Taylor Sander (two times)	
54	Mike Wall vs. Pacific	1/19/02
51	Ben Patch at Loyola Chicago	1/7/17
49	Gabi Garcia Fernandez vs. USC	2/16/19
48	Ivan Perez at Long Beach State	1/11/14
48	Andrew Stuart vs. USC	3/19/10
47	Gabi G. Fernandez vs. UC Irvine	3/19/19
47	Taylor Sander vs. Long Beach	1/11/14
46	Gabi Garcia Fernandez (twice)	
46	Robb Stowell vs. Penn State (N)	3/12/10
46	Joe Hillman vs. Pepperdine	3/13/04

HITTING PERCENTAGE:	: MINIMUM OF 10 KILLS (1	st-10th)
Percentage	Name	<u>Date</u>
<u>.923 (12-0-13)</u>	Michael Burke	4/15/04
<u>.909 (10-0-11)</u>	Aaron Ferre	2/26/04
.905 (19-0-21)	Yosleyder Cala	3/3/07
.857 (12-0-14)	Felipe de Brito Ferreira	3/9/19
.857 (12-0-14)	Yosleyder Cala	3/3/06
<u>.857 (12-0-14)</u>	Jonathan Alleman	3/27/04
.846 (11-0-13)	Russell Holmes	3/13/08
.846 (11-0-13)	Chris Gorny	3/24/07
<u>.846 (11-0-13)</u>	Russ Lavaja	1/12/03
.842 (16-0-19)	Trent Sorensen	3/24/07

HITTING PERCENTAGE	: MINIMUM OF 13 KILLS (1	st-10th)
Percentage	Name	Date
<u>.905 (19-0-21)</u>	Yosleyder Cala	3/3/07
<u>.857 (18-0-21)</u>	Jonathan Alleman	3/27/04
<u>.842 (16-0-19)</u>	Trent Sorensen	3/24/07
<u>.833 (15-0-18</u>	Gabi Garcia Fernandez	3/12/21
<u>.800 (13-1-15)</u>	Russell Holmes	3/4/06
<u>.789 (15-0-19)</u>	Yosleyder Cala	1/12/07
<u>.783 (18-0-23)</u>	Victor Batista	3/12/04.
765 (13-0-17)	Taylor Evans	2/16/06

765 (14-1-18)	Joaquin Acosta	3/8/02
<u>.765 (17-1-21)</u>	Taylor Sander	3/30/13
<u>.750 (13-1-16)</u>	Davide Gardini	1/10/20

HITTING PERCENTAGE:	MINIMUM OF 15 KILLS (1	st-10th)
Percentage	Name	Date
<u>.905 (19-0-21)</u>	Yosleyder Cala	3/3/07
<u>.857 (18-0-21)</u>	Jonathan Alleman	3/27/04
<u>.842 (16-0-19)</u>	Trent Sorensen	3/24/07
<u>.833 (15-0-18)</u>	Gabi Garcia Fernandez	2/12/21
<u>.789 (15-0-19)</u>	Yosleyder Cala	1/12/07
<u>.783 (18-0-23)</u>	Victor Batista	3/12/04
<u>.765 (17-1-21)</u>	Taylor Sander	3/30/13
<u>.750 (16-1-20)</u>	Taylor Sander (two time	es)
<u>.750 (18-0-24)</u>	Luka Slabe	3/9/02
.737 (15-1-19)	Futi Tavana	3/31/11

SER	VICE ACES		
Rk.	No.	Name	Date
<u>1. </u>	9	Taylor Sander	1/18/14
2.	8	Gabi Garcia Fernandez	1/17/20
	8	Kevin Sagers	2/11/11
4.	7	Gabi Garcia Fernandez	1/4/20
	7	Taylor Evans	3/4/05
6.	6	Taylor Sander	4/6/12
	6	Yosleyder Cala	4/15/06
8.	5	Gabi G. Fernandez (3x)	
	5	Davide Gardini (2x)	
	5	Storm Fa'agata-Tufuga	2/21/18
	5	Kupono Browne	3/25/22

ASSISTS			
Rk.	No.	Name	Date
1	84	Carlos Moreno	4/20/02
2.	79	Carlos Moreno	4/26/03
3.	78	Jeremiah Larsen	1/12/02
4.	77	Carlos Moreno	3/13/04
<u>5.</u>	76	Carlos Moreno	4/19/03
6.	75	Hector Lebron	4/14/01
7.	74	Carlos Moreno	2/23/02
8.	73	Yamil Perez	3/21/09
	73	Carlos Moreno	1/30/04
<u>10.</u>	72	Reed Chilton	2/19/10
	72	Yamil Perez	2/3/07
TOTAL B	LOCKS		

Rk.	No.	Name	Date
1.	15	Futi Tavana	4/21/12
	15	Futi Tavana	3/27/10
3.	14	Futi Tavana	3/16/12
4.	13	Felipe de Brito Ferreira	3/16/19
	13	Michael Hatch	4/24/14
	13	Otavio Souza	1/7/11

BLOCK S	SOLOS			2.	506	Taylor Sander	2014	TOTAL BLO)CKS		
Rk.	No.	Name	Date	<u>3.</u>	492	Fernando Pessoa	2004	Rank	No.	Name	Year
1.	4	Jeff Robinson	4/20/02	4.	463	Andrew Stewart	2010	1.	172	Russell Holmes	2008
	4	Russ Lavaja	4/26/03	<u>5.</u>	461	Taylor Sander	2013	2.	169	Futi Tavana	2009
	4	Russell Holmes	1/12/02					<u>3.</u>	168	Russ Lavaja	2012
	4	Russell Holmes	3/13/04	KILLS PE	R SET			4.	165	Russ Lavaja	2010
5.	3	Miki Jauhiainen	2/27/21	Rank	No.	Name	Year	<u>5</u> .	162	Scott Bunker	2001
	3	Felipe de Brito Ferreira	4/19/03	1.	4.90	Mike Wall	2002				
	3	Joseph Grosh	4/14/01	2.	4.89	Taylor Sander	2012	SOLO BLO	CKS		
	3	Robb Stowell	2/23/02	3.	4.60	Taylor Sander	2014	Rank	No.	Name	Year
	3	Futi Tavana	3/21/09	4.	4.41	Mike Wall	2001	1.	28	Russell Holmes	2007
	3	Russ Lavaja	1/30/04	5.	4.32	Ben Patch	2016	2.	20	Michael Burke	2005
	3	Teon Taylor	3/4/23						20	Scott Bunker	2001
		,		TOTAL AT	TEMPTS			4.	19	Rob Neilson	2005
BLOCK A	ASSISTS			Rank	No.	Name	Year	5.	17	Russ Lavaja	2010
Rk.	No.	Name	Date	1.	1,021	Taylor Sander	2014	-			
1	14	Futi Tavana	3/27/10	2.	1,020	Mike Wall	2002	BLOCK AS	STSIS		
2.	13	Michael Hatch	4/24/14	3.	976	Andrew Stewart	2010	Rank	No.	Name	Year
	13	Futi Tavana (3x)	.,,	4.	947	Taylor Sander	2013	1	157	Russ Lavaja	2012
	13	Otavio Souza	1/7/11	5.	901	Ivan Perez	2008		157	Russell Holmes	2008
	13	Andrew Stewart	4/16/10	<u>J.</u>	301	TVAITT CICE	2000	3.	153	Futi Tavana	2009
	13	Scott Bunker	4/14/01	HITTING	DEDCENTAGE	(MIN. 250 ATTEMPTS)		<u>J.</u> 1	148	Russ Lavaja	2010
	13	Teon Taylor	1/27/23	Rank	Name	Percentage	Year	4. 5.	144	Michael Hatch	2016
7	12	Felipe de Brito Ferreira		1	Matt Olser		<u>2001</u>	<u>J.</u>	144	Futi Tavana	2010
0	11	Michael Hatch	4/1/16	<u>1.</u> 2.	Price Jarm		2016		144	TULI TAVATIA	
8.	11	Russ Lavaj	2/24/12	<u>z.</u> 3.	Michael Bu		2004	ASSISTS			
	II	KUSS Lavaj	Z/ Z4/ 1Z	<u>3.</u> 4.	Price Jarm		2017	Rank	No.	Name	Year
DIGS				<u>4.</u> 5.				<u>Kalik</u> 1	1,689	Carlos Moreno	
Rk.	No.	Namo	Data	<u>).</u>	Michael Bu	<u>urke .460 (270-52-474)</u>	2005	<u>l.</u>	1,567		2004
KK	No	Name Joel Silva	<u>Date</u>	HITTING	DEDCENTACE	(MIN. 500 ATTEMPTS)		<u>Z.</u>	1,467	Carlos Moreno Rob Neilson	2002
<u>ı. </u>			4/3/08			` '	Voor	<u>3.</u>			2005
<u>2.</u>	20	Robb Stowell	2/19/10	Rk. Nam		Percentage	<u>Year</u>	<u>4.</u>	1,372	Carlos Moreno	2002
3.	19	Joel Silva	3/19/10	1. Michae		.458 (302-57-535)	2003	<u>5.</u>	1,252	Yamil Perez	2007
4.	18	Jaylen Reyes	3/7/15	2. Russel		.450 (301-65-520)	2008	DICC			
5.	17	Jaylen Reyes	4/25/15		en Sander	.395 (335-82-641)	2016	DIGS	M.	Na	V
	17	Andrew Stewart	2/4/10	3. Taylor		.395 (435-114-812)	2012	Rank	No.	Name	<u>Year</u>
	17	Joel Silva	1/23/10	<u>5. Futi Ta</u>	vana	.386 (255-60-505)	2009	<u>l</u>	249	Joel Silva	2009
8.	16	Tim Dobbert	3/24/17						249	Joel Silva	2008
	16	Jaylen Reyes (2x)				(MIN. 750 ATTEMPTS)	.,	3.	236	Ivan Perez	2008
				Rk.Name		Percentage Task (175 114 115)	<u>Year</u>	<u>4.</u>	230	Shawn Olmstead	2004
Individ	dual Singl	e Season Records - RSE	*	1. Taylor		.395 (435-114-812)	2012	<u>5.</u>	224	Jaylen Reyes	2015
				2. Ben Pa		.379 (402-113-763)	2016	<u>6.</u>	223	Joel Silva	2010
SETS PL				3. Joaqui		.370 (427-128-808)	2002	7.	223	Andrew Stewart	2010
Rank	No.	Name	Year		nan Alleman	.365 (440-145-808)	2003	8.	208	Joel Silva	2007
1.	125	Shawn Olmstead	2004	<u>5. Fernar</u>	ndo Pessoa	.360 (492-176-878)	2004	<u>9.</u>	206	Brian Rowley	2005
	125	Jonathan Alleman	2004					<u>10.</u>	199	Jaylen Reyes	2014
3.	122	Fernando Pessoa	2004	SERVICE	ACES						
4.	121	Carlos Moreno	2004	Rank	No.	Name	Year	_	_	I, the NCAA men's volle	-
5.	118	Andrew Stewart	2010	1.	56	Gabi Garcia Fernandez	2020		-	d the international scorin	_
	118	Joe Hillman	2004	2.	55	Taylor Sander	2014	for all me	n's volley	ball matches. Using the	rally-scor-
	118	Josue Rivera	2012	3.	52	Jake Langlois	2017	ing meth	od, the fir	rst team to 25 points is	considered
	118	Russ Lavaja	2012	<u>4.</u>	51	Gabi Garcia Fernandez	2018	the winne	er of a set	. The first team to win th	ree sets is
KILLS			_		51	Rafael Paal	2003	considere	d the mat	ch winner. (RSE= rally sco	oring era)
		Nama	Voor	6.	11	Taylor Sander	2012				
Rank	No.	Name	Year	0.	44	Taylul Salluel	2012				

Team Si	ngle Mat	ch Records - RSE*		DIGS				TOTAL BLOCKS
				Rank	No.	Name	Year	Rank Amount (Year)
KILLS				<u>1. </u>	69	at Hawai'i	3/16/12	1
Rank.#	Name		Year	2.	68	at Hawai'i	4/3/08	2 403.5 (2009)
1. 91	vs. Stanf	ord	4/20/02	3.	66	at UC Irvine	2/15/08	3 398.5 (2012)
2.89	at UCLA		2/23/02	<u>4.</u>	65	at USC	4/25/15	4 381.5 (2001)
3.87	vs. Stanf	ord	1/12/02	5.	64	at UC Irvine	1/7/10	5 371 (2004)
4.87	at Peppe	rdine	4/26/03					
<u>5.84</u>	vs. UCSB		3/28/08	Team S	Single Se	ason Records - RS	E*	ACES
_ 84	vs. Hawa	i'i	2/23/07					Rank Amount (Year)
_ 84	vs. Pepp	erdine	2004	KILLS				1 179 (2017)
84	at Pacific		2001	Rank		A	mount (Year)	2
				1			2,056 (2004)	3174 (2005)
TOTAL AT	TEMPTS			2			1,880 (2010)	4 152 (2013)
Rank	No.	Name	Year	3			1,866 (2003)	5149 (2014)
<u>1</u>	191	at Pepperdine	4/26/08	4			1,807 (2002)	
2.	186	at UC Irvine	2/15/08	5			1,764 (2009)	ASSISTS
3.	185	at Long Beach State	1/30/04					Rank Amount (Year)
4.	179	vs. UCSB	3/28/08	TOTAL A	ATTEMPTS			1
	179	at UCLA	2/23/02	Rank .		A	mount (Year)	2
				1			3,894 (2010)	3
HITTING I	PERCENTAG	E		2			3,859 (2004)	4
Rank	Pct.	Name	Year	3			3,749 (2009)	5
<u>1. </u>	.655	at USC	1/31/01	4			3,650 (2008)	
2.	.603	at Hawai'i	3/5/20	5			3,613 (2003)	DIGS
3.	.573	at UCSD	2/16/06					Rank Amount (Year)
4.	.571	at USC	3/3/07		G PERCENT			1
	.556	vs. USC	4/8/16	Rank .		Perce	entage (Year)	2
				1			0.370 (2001)	3
SERVICE /	ACES			2			0.361 (2004)	4 1,084 (2012)
Rank	No.	Name	<u>Year</u>	3			0.360(2016)	5
<u>1. </u>	16	vs. Penn State	5/1/03	4		k	*0.358 (2020)	
2.	15	at UCSD	1/18/14	5			0.345 (2021)	WINS
2.	15	at Pepperdine	3/25/22				, ,	Rank Amount (Year)
4.	13	at CSUN	4/1/05	7			0.340 (2003)	1
	13	at UCSB	4/6/17				0.340 (2002)	2
								3
TEAM BLO	OCKS			*2020 9	Season ca	nceled due to the C	OVID-19 Pan-	4 26 (2013)
Rank	No.	Name	Year	demic ((only 18 m	atches played)		5
<u>1.</u>	24.5	vs. UCSB	3/27/10					
2.	24	vs. CSUN	1/13/06	SOLO B	LOCKS			CONSECUTIVE WINS
3.	23.5	at Long Beach State	4/1/10	Rank .		A	mount (Year)	Rank Amount (Year)
4.	22.5	vs. UCLA	4/25/13				, ,	1
	22.5	at UCSD	2/11/12					2
								3
ASSISTS								4
Rank	No.	Name	<u>Year</u>	5			58 (2003)	
<u>1. </u>	91	vs. Stanford	4/20/02					
<u>2.</u>	85	at UCLA	2/23/02	BLOCK I				Most 3-0 Wins
<u>3.</u>	83	at Pepperdine	4/26/03			A		Most 3-1 Wins
4.	82	vs. Hawai'i	2/23/07				, ,	Most 3-2 Wins 8 (2012)
	82	vs. Pepperdine	3/13/04				, ,	*C' 2001 II NCLL
	82	vs. Stanford	1/12/02				, ,	*Since 2001, the NCAA men's volleyball committee ad-
								opted the international scoring method for all men's
				5			. 648 (2013)	volleyball matches using the rally scoring method.

Name Years Played Years Played	KILLC		(most to 0th most)	110	Davide Gardini	2019-2
			,			
2007-12 90 Rafael Paal 2002 2003-08 80 Victor Batista 2004 2004 2005-08 80 Victor Batista 2004 2005-08 2005-0	1,743				I D	
194	1,557					
1999-02 73 Carlos Moreno 2002 2025 6abi Garcia Fernandez 2018-2021 2019-2022 2018-2021 2019-2022 2019-20	1,494					
Next active: K. Browne with 70 (as of March 25, 202)	1,433					
Brenden Sander 2019-2022 19 Brenden Sander 2015-18 2000-02 1042 Ben Patch 2013, 16-17 565 Futi Tavana 2006, 09 1042 1042 1044	1,326					
19 Brenden Sander 2015-18 BLOCK ASSISTS Most to 10th most	1,185			110/11 010		
No. Name Years Place Nike Wall Name Years Place Nike Wall Name Years Place Name Years Place	1,119			BLOCK /	ASSISTS	(most to 10th mo
Description Color Color	1,088					•
SSB Russ Lavaia 200	1,042					
Mare Years Played Arrowsty Arrowsty	.,	5011 41411	20.0, .0			
Name Years Played 477 Russell Holmes 2005	KILLS PE	R GAME	(most to 7th most)			
Mike Wall 1999-02 357 Scott Bunker 1998-26 Taylor Sander 2011-14 349 Price Jarman 2011-299 Ben Patch 2013, 16-17 346 Michael Burke 2003-339 Miki Jauhiainen 2017-27 349 Miki Jauhiainen 2017-27 340 Miki Jauhiainen 2017-27 340 Miki Jauhiainen 2017-27 340 Miki Jauhiainen 2017-27 340 Miki Jauhiainen 2018-27 340 Miki Jauhiainen 2018-27 240 Michael Burke 2003-27 240 Miki Jauhiainen 2018-27 240 Miki Jauhiainen 2018-27 240 Miki Jauhiainen 2017-27 240 Miki J			,			
266 Taylor Sander 2011-14 349 Price Jarman 2011-299 Ben Patch 2013, 16-17 346 Michael Burke 2003-203 339 Miki Jauhiainen 2017-2 346 Michael Burke 2007-2 339 Miki Jauhiainen 2017-2 346 Michael Burke 2007-2 339 Miki Jauhiainen 2017-2 346 Michael Burke 2007-2 339 Miki Jauhiainen 2017-2 309 Taylor Sander 2018-2018 340 Michael Hatch 2007-12 46 Russell Holmes 2005-08 42 Michael Burke 2003-08 43 Michael Burke 2003-08 44 Michael Burke 2003-08 45 Michael Burke 2003-08 45 Michael Burke 2003-08 45 Michael Burke 2003-08 45 Michael Burke 2003-08 46 Michael Burke 2003-08 47 Miki Jauhiainen 2004-08 48 Michael Hatch 2013-16 538 Russell Holmes 2005-08 70 Mike Burke 2003-05 625 Futi Tavana 2006, 09-12 500 Michael Hatch 2013-16 538 Russell Holmes 2005-08 70 Michael Hatch 2013-16 538 Michael Burke 2003-05 500 Michael Hatch 2013-16 538 Michael B	4.86			357		
Ben Patch 2013_16-17 346 Michael Burke 2003_89 Joaquin Acosta 2000-01 339 Miki Jauhiainen 2017-2 309 Taylor Sander 2018_2 Van Perez 2005-08 317 Hector Lebron 199_30 Taylor Sander 2018_35 Russell Holmes 2005-08 BLOCK SOLOS. (most to 10th most t	4.26			349	Price Jarman	
Section Sect	3.99	•		346	Michael Burke	2003
Name Years Years	3.89			339		
Robb Stowell 2007-12 309 Taylor Sander 2018 305 Russell Holmes 2005-08 309 Taylor Sander 2018 309 Taylor Sander 2018 309 Taylor Sander 3018 309 Taylor Sander 3019 3018	3.82			317	Hector Lebron	199
No. Name Years Played Same Years Played Years Pla	3.70			309	Taylor Sander	201
No. Name Years Played Same Years Played Years Pla	3.35	Russell Holmes				
409 Robb Stowell 2007-12 46 Russ Lavaja 200 888 Ivan Perez 2005-08 42 Michael Burke 2003 802 Mike Wall 1999-02 31 Scott Bunker 1998 795 Gabi Garcia Fernandez 2018- 2021 Victor Batista 2004 396 Davide Gardini 2019-2022 Mac Wilson 1998 374 Brenden Sander 2015-18 28 Rob Neilson 2003 162 Joaquin Acosta 2000-02 26 Teon Taylor 2021-pres 052 Ben Patch 2013, 16-17 25 Carlos Moreno 2002 20 TITING PERCENTAGE (most to 11th most) Name Years Played 94 Russell Holmes 2005-08 No. Name Years Played 94 Russell Holmes 2005-08 No. Name Years Played 90 Mike Burke 2003-05 625 Futi Tavana 200 90 Michael Hatch	TOTAL AT	ITFMPTS	(most to 9th most)	NΩ	Name	Years Pla
888 Ivan Perez 2005-08 42 Michael Burke 2003-08 802 Mike Wall 1999-02 31 Scott Bunker 1998-02 795 Gabi Garcia Fernandez 2018-2021 Victor Batista 2004-03 396 Davide Gardini 2019-2022 Mac Wilson 1998-03 374 Brenden Sander 2015-18 28 Rob Neilson 2003-03 162 Joaquin Acosta 2000-02 26 Teon Taylor 2021-press 052 Ben Patch 2013, 16-17 25 Carlos Moreno 2002-02 20 Miki Jauhiainen 2017-2 22 Miki Jauhiainen 2017-2 TTING PERCENTAGE (most to 11th most) Name Years Played Years Played No. Name Years Played 94 Russell Holmes 2005-08 No. Name Years Played 70 Mike Burke 2003-05 625 Futi Tavana 200 63 Price Jarman 2014-18 584	No.		•			
Mike Wall 1999-02 31		Name	Years Played	61	Russell Holmes	2005
Victor Batista 2004 2018-2021 Victor Batista 2004 2018-2022 Mac Wilson 1998 2018-2022 Mac Wilson 1998 2018-2022 Mac Wilson 2003-2023 28 Rob Neilson 2003-2023 28 Rob Neilson 2003-2023 29 Ren Patch 2013, 16-17 25 Carlos Moreno 2007-2027 27 Miki Jauhiainen 2017-2027 27 Miki Jauhiainen 2017-2027 27 Miki Jauhiainen 2017-2027 28 Rob Neilson 2008-2008 29 Miki Jauhiainen 2017-2027	3,464	Name Taylor Sander	Years Played 2011-14	61 60	Russell Holmes Futi Tavana	2005 200
396 Davide Gardini 2019-2022 Mac Wilson 1998 374 Brenden Sander 2015-18 28 Rob Neilson 2003 162 Joaquin Acosta 2000-02 26 Teon Taylor 2021-pres 052 Ben Patch 2013, 16-17 25 Carlos Moreno 2007-2 1TTING PERCENTAGE (most to 11th most) Name Years Played TOTAL BLOCKS (most to 10th most) 94 Russell Holmes 2005-08 No. Name Years Played 70 Mike Burke 2003-05 625 Futi Tavana 200 63 Price Jarman 2014-18 584 Russ Lavaja 200 09 Michael Hatch 2013-16 538 Russell Holmes 2005 01 Futi Tavana 2006, 09-12 500 Michael Hatch 201 78 Victor Batista 2004-06 388 Michael Burke 2003 50 Taylor Sander 2011-14 Scott Bunker 1998 <t< td=""><td>3,464 3,409</td><td>Name Taylor Sander Robb Stowell</td><td>Years Played 2011-14 2007-12</td><td>61 60 46</td><td>Russell Holmes Futi Tavana Russ Lavaja</td><td>2005 200 200 2003</td></t<>	3,464 3,409	Name Taylor Sander Robb Stowell	Years Played 2011-14 2007-12	61 60 46	Russell Holmes Futi Tavana Russ Lavaja	2005 200 200 2003
374 Brenden Sander 2015-18 28 Rob Neilson 2003 162 Joaquin Acosta 2000-02 26 Teon Taylor 2021-pres 052 Ben Patch 2013, 16-17 25 Carlos Moreno 2002 1TTING PERCENTAGE (most to 11th most) Vears Played TOTAL BLOCKS (most to 10th most) 94 Russell Holmes 2005-08 No. Name Years Played 70 Mike Burke 2003-05 625 Futi Tavana 200 63 Price Jarman 2014-18 584 Russ Lavaja 200 09 Michael Hatch 2013-16 538 Russell Holmes 2005 01 Futi Tavana 2006, 09-12 500 Michael Hatch 201 78 Victor Batista 2004-06 388 Michael Burke 2003 50 Taylor Sander 2011-14 Scott Bunker 1990 48 Jonathan Alleman 2001-04 369 Price Jarman 201	3,464 3,409 2,888	Name Taylor Sander Robb Stowell Ivan Perez	Years Played 2011-14 2007-12 2005-08	61 60 46 42	Russell Holmes Futi Tavana Russ Lavaja Michael Burke Scott Bunker	2005 200 200 2003 1998
162 Joaquin Acosta 2000-02 26 Teon Taylor 2021-press 052 Ben Patch 2013, 16-17 25 Carlos Moreno 2007-20 17TING PERCENTAGE (most to 11th most) Name Years Played Pears Played No. Name Years Played No. Name Year	3,464 3,409 2,888 2,802	Name Taylor Sander Robb Stowell Ivan Perez Mike Wall Gabi Garcia Fernandez	Years Played 2011-14 2007-12 2005-08 1999-02 2018- 2021	61 60 46 42	Russell Holmes Futi Tavana Russ Lavaja Michael Burke Scott Bunker	2005 200 200 2003 1998 2004
D52 Ben Patch 2013, 16-17 25 Carlos Moreno 2002 TTING PERCENTAGE (most to 11th most) Vears Played TOTAL BLOCKS (most to 10th most) 94 Russell Holmes 2005-08 No. Name Years Played 70 Mike Burke 2003-05 625 Futi Tavana 200 63 Price Jarman 2014-18 584 Russ Lavaja 200 09 Michael Hatch 2013-16 538 Russell Holmes 2005 01 Futi Tavana 2006, 09-12 500 Michael Hatch 201 78 Victor Batista 2004-06 388 Michael Burke 2003 50 Taylor Sander 2011-14 Scott Bunker 1998 48 Jonathan Alleman 2001-04 369 Price Jarman 201	3,464 3,409 2,888 2,802 2,795	Name Taylor Sander Robb Stowell Ivan Perez Mike Wall Gabi Garcia Fernandez	Years Played 2011-14 2007-12 2005-08 1999-02 2018- 2021	61 60 46 42 31	Russell Holmes Futi Tavana Russ Lavaja Michael Burke Scott Bunker Victor Batista Mac Wilson	2005 200 200 2003 1998 2004
TTING PERCENTAGE	3,464 3,409 2,888 2,802 2,795 2,396 2,374	Name Taylor Sander Robb Stowell Ivan Perez Mike Wall Gabi Garcia Fernandez Davide Gardini Brenden Sander	Years Played 2011-14 2007-12 2005-08 1999-02 2018- 2021 2019-2022 2015-18	61 60 46 42 31	Russell Holmes Futi Tavana Russ Lavaja Michael Burke Scott Bunker Victor Batista Mac Wilson Rob Neilson	2005 200 200 2003 1998 2004 1998 2003
TTING PERCENTAGE	3,464 3,409 2,888 2,802 2,795 2,396 2,374	Name Taylor Sander Robb Stowell Ivan Perez Mike Wall Gabi Garcia Fernandez Davide Gardini Brenden Sander	Years Played 2011-14 2007-12 2005-08 1999-02 2018- 2021 2019-2022 2015-18 2000-02	61 60 46 42 31 	Russell Holmes Futi Tavana Russ Lavaja Michael Burke Scott Bunker Victor Batista Mac Wilson Rob Neilson Teon Taylor	2005 200 2003 1998 2004 1998 2003 2021-pres
Name Years Played TOTAL BLOCKS (most to 10th most) 94 Russell Holmes 2005-08 No. Name Years Played 70 Mike Burke 2003-05 625 Futi Tavana 200 63 Price Jarman 2014-18 584 Russ Lavaja 200 09 Michael Hatch 2013-16 538 Russell Holmes 2005 01 Futi Tavana 2006, 09-12 500 Michael Hatch 201 78 Victor Batista 2004-06 388 Michael Burke 2003 50 Taylor Sander 2011-14 Scott Bunker 1998 48 Jonathan Alleman 2001-04 369 Price Jarman 201	3,464 3,409 2,888 2,802 2,795 2,396 2,374 2,162	Name Taylor Sander Robb Stowell Ivan Perez Mike Wall Gabi Garcia Fernandez Davide Gardini Brenden Sander Joaquin Acosta	Years Played 2011-14 2007-12 2005-08 1999-02 2018- 2021 2019-2022 2015-18 2000-02	61 60 46 42 31 	Russell Holmes Futi Tavana Russ Lavaja Michael Burke Scott Bunker Victor Batista Mac Wilson Rob Neilson Teon Taylor Carlos Moreno	2005 200 200 2003 1998 2004 1998 2003 2021-pres 2002
94 Russell Holmes 2005-08 No. Name Years Pla 70 Mike Burke 2003-05 625 Futi Tavana 200 63 Price Jarman 2014-18 584 Russ Lavaja 200 09 Michael Hatch 2013-16 538 Russell Holmes 2005 01 Futi Tavana 2006, 09-12 500 Michael Hatch 201 78 Victor Batista 2004-06 388 Michael Burke 2003 50 Taylor Sander 2011-14 Scott Bunker 1998 48 Jonathan Alleman 2001-04 369 Price Jarman 201	3,464 3,409 2,888 2,802 2,795 2,396 2,374 2,162 2,052	Name Taylor Sander Robb Stowell Ivan Perez Mike Wall Gabi Garcia Fernandez Davide Gardini Brenden Sander Joaquin Acosta Ben Patch	Years Played 2011-14 2007-12 2005-08 1999-02 2018- 2021 2019-2022 2015-18 2000-02 2013, 16-17	61 60 46 42 31 	Russell Holmes Futi Tavana Russ Lavaja Michael Burke Scott Bunker Victor Batista Mac Wilson Rob Neilson Teon Taylor Carlos Moreno	2005 200 200 2003 1998 2004 1998 2003 2021-pres 2002
70 Mike Burke 2003-05 625 Futi Tavana 200 63 Price Jarman 2014-18 584 Russ Lavaja 200 09 Michael Hatch 2013-16 538 Russell Holmes 2005 01 Futi Tavana 2006, 09-12 500 Michael Hatch 201 78 Victor Batista 2004-06 388 Michael Burke 2003 50 Taylor Sander 2011-14 Scott Bunker 1998 48 Jonathan Alleman 2001-04 369 Price Jarman 201	3,464 3,409 2,888 2,802 2,795 2,396 2,374 2,162 2,052	Name Taylor Sander Robb Stowell Ivan Perez Mike Wall Gabi Garcia Fernandez Davide Gardini Brenden Sander Joaquin Acosta Ben Patch	Years Played 2011-14 2007-12 2005-08 1999-02 2018- 2021 2019-2022 2015-18 2000-02 2013, 16-17 (most to 11th most)	61 60 46 42 31 28 26 25 22	Russell Holmes Futi Tavana Russ Lavaja Michael Burke Scott Bunker Victor Batista Mac Wilson Rob Neilson Teon Taylor Carlos Moreno Miki Jauhiainen	2005 200 2003 1998 2004 1998 2003 2021-pres 2007
63 Price Jarman 2014-18 584 Russ Lavaja 200 09 Michael Hatch 2013-16 538 Russell Holmes 2005 01 Futi Tavana 2006, 09-12 500 Michael Hatch 201 78 Victor Batista 2004-06 388 Michael Burke 2003 50 Taylor Sander 2011-14 Scott Bunker 1998 48 Jonathan Alleman 2001-04 369 Price Jarman 201	3,464 3,409 2,888 2,802 2,795 2,396 2,374 2,162 2,052 HITTING	Name Taylor Sander Robb Stowell Ivan Perez Mike Wall Gabi Garcia Fernandez Davide Gardini Brenden Sander Joaquin Acosta Ben Patch PERCENTAGE Name	Years Played 2011-14 2007-12 2005-08 1999-02 2018- 2021 2019-2022 2015-18 2000-02 2013, 16-17 (most to 11th most) Years Played	61 60 46 42 31 28 26 25 22	Russell Holmes Futi Tavana Russ Lavaja Michael Burke Scott Bunker Victor Batista Mac Wilson Rob Neilson Teon Taylor Carlos Moreno Miki Jauhiainen	2005 200 2003 1998 2004 1998 2003 2021-pres 2002 2017- 2
09 Michael Hatch 2013-16 538 Russell Holmes 2005 01 Futi Tavana 2006, 09-12 500 Michael Hatch 201 78 Victor Batista 2004-06 388 Michael Burke 2003 50 Taylor Sander 2011-14 Scott Bunker 1998 48 Jonathan Alleman 2001-04 369 Price Jarman 201	3,464 3,409 2,888 2,802 2,795 2,396 2,374 2,162 2,052 HITTING %	Name Taylor Sander Robb Stowell Ivan Perez Mike Wall Gabi Garcia Fernandez Davide Gardini Brenden Sander Joaquin Acosta Ben Patch PERCENTAGE Name Russell Holmes	Years Played 2011-14 2007-12 2005-08 1999-02 2018- 2021 2019-2022 2015-18 2000-02 2013, 16-17 (most to 11th most) Years Played 2005-08	61 60 46 42 31 28 26 25 22 TOTAL E	Russell Holmes Futi Tavana Russ Lavaja Michael Burke Scott Bunker Victor Batista Mac Wilson Rob Neilson Teon Taylor Carlos Moreno Miki Jauhiainen	2005 200 2003 2004 1998 2004 1998 2003 2021-pres 2002 2017- 2
01 Futi Tavana 2006, 09-12 500 Michael Hatch 201 78 Victor Batista 2004-06 388 Michael Burke 2003 50 Taylor Sander 2011-14 Scott Bunker 1998 48 Jonathan Alleman 2001-04 369 Price Jarman 201	3,464 3,409 2,888 2,802 2,795 2,396 2,374 2,162 2,052 HITTING %	Name Taylor Sander Robb Stowell Ivan Perez Mike Wall Gabi Garcia Fernandez Davide Gardini Brenden Sander Joaquin Acosta Ben Patch PERCENTAGE Name Russell Holmes Mike Burke	Years Played 2011-14 2007-12 2005-08 1999-02 2018- 2021 2019-2022 2015-18 2000-02 2013, 16-17 (most to 11th most) Years Played 2005-08 2003-05	61 60 46 42 31 28 26 25 22 TOTAL E	Russell Holmes Futi Tavana Russ Lavaja Michael Burke Scott Bunker Victor Batista Mac Wilson Rob Neilson Teon Taylor Carlos Moreno Miki Jauhiainen BLOCKS Name Futi Tavana	2005 2001 2003 1998 2004 1998 2003 2001-pres 2002 2017- 2 (most to 10th me Years Pla 2000
Victor Batista 2004-06 388 Michael Burke 2003 50 Taylor Sander 2011-14 Scott Bunker 1998 48 Jonathan Alleman 2001-04 369 Price Jarman 201-04	3,464 3,409 2,888 2,802 2,795 2,396 2,374 2,162 2,052 HITTING % .494 .470 .463	Name Taylor Sander Robb Stowell Ivan Perez Mike Wall Gabi Garcia Fernandez Davide Gardini Brenden Sander Joaquin Acosta Ben Patch PERCENTAGE Name Russell Holmes Mike Burke Price Jarman	Years Played 2011-14 2007-12 2005-08 1999-02 2018- 2021 2019-2022 2015-18 2000-02 2013, 16-17 (most to 11th most) Years Played 2005-08 2003-05 2014-18	61 60 46 42 31 28 26 25 22 TOTAL E No. 625 584	Russell Holmes Futi Tavana Russ Lavaja Michael Burke Scott Bunker Victor Batista Mac Wilson Rob Neilson Teon Taylor Carlos Moreno Miki Jauhiainen BLOCKS Name Futi Tavana Russ Lavaja	2005 2001 2002 2003 1998 2004 1998 2003 2021-pres 2002 2017- 2 (most to 10th mo
50 Taylor Sander 2011-14 Scott Bunker 1998 48 Jonathan Alleman 2001-04 369 Price Jarman 201-	3,464 3,409 2,888 2,802 2,795 2,396 2,374 2,162 2,052 HITTING % .494 .470 .463	Name Taylor Sander Robb Stowell Ivan Perez Mike Wall Gabi Garcia Fernandez Davide Gardini Brenden Sander Joaquin Acosta Ben Patch PERCENTAGE Name Russell Holmes Mike Burke Price Jarman Michael Hatch	Years Played 2011-14 2007-12 2005-08 1999-02 2018- 2021 2019-2022 2015-18 2000-02 2013, 16-17 (most to 11th most) Years Played 2005-08 2003-05 2014-18 2013-16	61 60 46 42 31 28 26 25 22 TOTAL E No. 625 584 538	Russell Holmes Futi Tavana Russ Lavaja Michael Burke Scott Bunker Victor Batista Mac Wilson Rob Neilson Teon Taylor Carlos Moreno Miki Jauhiainen BLOCKS Name Futi Tavana Russ Lavaja Russell Holmes	2005 2000 2007 2008 2004 1998 2003 2021-pres 2002 2017- 2 (most to 10th me Years Pla 2000 2000 2000
48 Jonathan Alleman 2001-04 369 Price Jarman 201	3,464 3,409 2,888 2,802 2,795 2,396 2,374 2,162 2,052 HITTING % .494 .470 .463 .409	Name Taylor Sander Robb Stowell Ivan Perez Mike Wall Gabi Garcia Fernandez Davide Gardini Brenden Sander Joaquin Acosta Ben Patch PERCENTAGE Name Russell Holmes Mike Burke Price Jarman Michael Hatch Futi Tayana	Years Played 2011-14 2007-12 2005-08 1999-02 2018- 2021 2019-2022 2015-18 2000-02 2013, 16-17 (most to 11th most) Years Played 2005-08 2003-05 2014-18 2013-16 2006, 09-12	61 60 46 42 31 28 26 25 22 TOTAL E No. 625 584 538 500	Russell Holmes Futi Tavana Russ Lavaja Michael Burke Scott Bunker Victor Batista Mac Wilson Rob Neilson Teon Taylor Carlos Moreno Miki Jauhiainen BLOCKS Name Futi Tavana Russ Lavaja Russell Holmes Michael Hatch	2005 2000 2007 2008 2008 2004 1998 2003 2021-pres 2002 2017- 2 (most to 10th me Years Pla 2000 2005 2005
	% .494 .470 .463 .409 .401	Name Taylor Sander Robb Stowell Ivan Perez Mike Wall Gabi Garcia Fernandez Davide Gardini Brenden Sander Joaquin Acosta Ben Patch PERCENTAGE Name Russell Holmes Mike Burke Price Jarman Michael Hatch Futi Tavana Victor Batista	Years Played 2011-14 2007-12 2005-08 1999-02 2018- 2021 2019-2022 2015-18 2000-02 2013, 16-17 (most to 11th most) Years Played 2005-08 2003-05 2014-18 2013-16 2006, 09-12 2004-06	61 60 46 42 31 28 26 25 22 TOTAL E No. 625 584 538 500	Russell Holmes Futi Tavana Russ Lavaja Michael Burke Scott Bunker Victor Batista Mac Wilson Rob Neilson Teon Taylor Carlos Moreno Miki Jauhiainen BLOCKS Name Futi Tavana Russ Lavaja Russell Holmes Michael Burke	2005 2006 2007 2008 2008 2004 1998 2003 2001-pres 2002 2017-2 (most to 10th mo Years Pla 2000 2009 2009 2009 2001 2009 2001
	3,464 3,409 2,888 2,802 2,795 2,396 2,374 2,162 2,052 HITTING % 4,494 4,470 4,463 4,409 4,401 3,378 3,50	Name Taylor Sander Robb Stowell Ivan Perez Mike Wall Gabi Garcia Fernandez Davide Gardini Brenden Sander Joaquin Acosta Ben Patch PERCENTAGE Name Russell Holmes Mike Burke Price Jarman Michael Hatch Futi Tavana Victor Batista Taylor Sander	Years Played 2011-14 2007-12 2005-08 1999-02 2018- 2021 2019-2022 2015-18 2000-02 2013, 16-17 (most to 11th most) Years Played 2005-08 2003-05 2014-18 2006, 09-12 2004-06 2011-14	61 60 46 42 31 28 26 25 22 TOTAL E No. 625 584 538 500 388	Russell Holmes Futi Tavana Russ Lavaja Michael Burke Scott Bunker Victor Batista Mac Wilson Rob Neilson Teon Taylor Carlos Moreno Miki Jauhiainen BLOCKS Name Futi Tavana Russ Lavaja Russell Holmes Michael Burke Scott Bunker	2005 2006 2007 2008 2008 2004 1998 2003 2021-pres 2002 2017- 2 (most to 10th mo Years Pla 2009 2005 2005 2003 2003 2003
45 Ben Patch 2013, 16-17 339 Victor Batista 2004	3,464 3,409 2,888 2,802 2,795 2,396 2,374 2,162 2,052 HITTING % .494 .470 .463 .409 .401 .378 .350	Name Taylor Sander Robb Stowell Ivan Perez Mike Wall Gabi Garcia Fernandez Davide Gardini Brenden Sander Joaquin Acosta Ben Patch PERCENTAGE Name Russell Holmes Mike Burke Price Jarman Michael Hatch Futi Tavana Victor Batista Taylor Sander Jonathan Alleman	Years Played 2011-14 2007-12 2005-08 1999-02 2018- 2021 2019-2022 2015-18 2000-02 2013, 16-17 (most to 11th most) Years Played 2005-08 2003-05 2014-18 2013-16 2006, 09-12 2004-06 2011-14 2001-04	61 60 46 42 31 28 26 25 22 TOTAL E No. 625 584 538 500 388	Russell Holmes Futi Tavana Russ Lavaja Michael Burke Scott Bunker Victor Batista Mac Wilson Rob Neilson Teon Taylor Carlos Moreno Miki Jauhiainen BLOCKS Name Futi Tavana Russ Lavaja Russell Holmes Michael Hatch Michael Burke Scott Bunker Price Jarman	2005 2006 2007 2008 2008 2004 1998 2003 2021-pres 2002 2017- 2 (most to 10th mo Years Pla 2009 2005 2005 2017 2003 2008 2008 2008 2008 2008 2008 2008

2019-2022	1.60	Hector Lebron	1997-01
2014-17			2006-12
2005-08			1995, 00-01
2002-08			2013-16
2004-06			2009-13
2002-04			2003-05
5, 2024)			
	ASSISTS .		. (most to 10th most)
th most)			Years Played
ırs Played			2002-04
06, 09-12			1997-01
			2014-18
2013-16			2006-10
2005-08	3,061	Carlos Moreno	2002-04
1998-01	2,790		2003-06
2014-18	2,198	Joe Kauliakamoa	2008-12
2003-05	2,060	Wil Stanley	2017-2021
<u> 2017- 2021</u>	2,031	Reed Chilton	2007-2010
1997-01	<u>1,921</u>		
2011-14			
	DIGS		. (most to 10th most)
th most)	No.	Name	Years Played
ırs Played	925	Joel Silva	2007-10
2005-08	762	Jaylen Reyes	2012-15
2006-12			2005-08
2009-13			2001-04
2003-05	616	Robb Stowell	2007-12

DIGS		(most to 10th most)
No.	Name	Years Played
925	Joel Silva	2007-10
762	Jaylen Reyes	2012-15
672	Ivan Perez	2005-08
629	Fernando Pessoa	2001-04
616	Robb Stowell	2007-12
590	Mitchel Worthington	2017, 2020-2023
<u>586</u>	Taylor Sander	2011-14
<u>498</u>	Davide Gardini	2019-2022
490	Gabi Garcia Fernandez	2018- 2021
466	Erik Sikes	2015-18
449	Jonathan Alleman	2001-04

1997-01

2011-14

1995, 00-01

CETC DI AVEN

2E12 LTVI	:V	(most to 11th most)
No.	Name	Years Played
431	Jaylen Reyes	2012-15
426	Russ Lavaja	2009-13
414	Russell Holmes	2005-08
412	Robb Stowell	2007-12
409	Taylor Sander	2011-14
404	Futi Tavana	2006-12
<u>391</u>	Ivan Perez	2005-08
<u>379</u>	Mitchel Worthington	2017, 2020-2023
376	Fernando Pessoa	2001-04
<u>369</u>	Jon Stanley	2020-present
362	Michael Hatch	2013-16

(most to 11th most)

*Beginning in 2001, the NCAA men's volleyball rules committee adopted the international scoring method. Using the rally-scoring method, the first team to 25 points is considered the winner of a set. The first team to win 3 sets is considered the match winner.

SERVICE ACES (most to 10th most)

Davide Gardini

Brenden Sander

Mike Wall

.340

.339

161

BLOCKS	PER GAME	(most to 8th most)		
No.	Name	Years Played		
1.76	Scott Bunker	1998-01		
1.75	Mac Wilson	1998-01		

Hector Lebron

Taylor Sander

Matt Olsen

<u>338</u>

<u>316</u>

<u>312</u>

2019-2022

1999-02

2015-18

BYU Program Records

Most Consecutive Winning Seasons	Road Record (through 2023 season)
1997-2021	MPSF Record (1993-2023)
Most Consecutive 20-Win Seasons	NCAA Tournament Record. 11-
2001-2005, 2010-2014	Neutral Record (through 2023 season)
SEASON RECORDS	Monday Record (though 2023 season)
Most Wins.	Tuesday Record (though 2023 season)
Fewest Losses	Wednesday Record (though 2023 season)
Best Win-Loss Percentage	Thursday Record (though 2023 season)
Best Start to a Season	Friday Record (though 2023 season)
Most Overall Sweeps	Saturday Record (though 2023 season)
Most Consecutive 3-0 Sweeps	
Most Losses	ALL-TIME ATTENDANCE RECORDS
Most Consecutive Losses to Start a Season	14,156 (Marriott Center)
Worst Start to Season	11,513 (Marriott Center)
Largest Margin in a Game Won	7,046 (Marriott Center) Long Beach State (Mar. 19, 1999
Jan. 26, 2006 at UCLA	6,119 UCLA (Feb. 3, 2001
Mar. 13. 2010 at St. Francis	6,072 UCLA (Jan. 29, 2005
Largest Margin in a Game Lost	5,864
Feb. 12, 2005 at Pepperdine	5,834 UCLA (Feb. 26, 1999
Apr. 14, 2006 at Hawai'i	5,817 Stanford (Feb. 29, 2020
Most Points in a Game Won	5,789
May. 3, 2003 vs. Lewis	HOME ATTENDANCE RECORDS IN LAST FIVE YEARS (2019–2023)
Most Points in a Game Lost	5,817 vs Stanford on February 29, 2020
Feb. 11, 2012 at UC San Diego	5,071vs. Ohio State on March 11, 202
ALL-TIME RECORDS	5,024 vs. UCLA on February, 24 2024
Home Record (through 2023 season)	
Tionic Record (universit 2023 Scason)	4,572vs. Hawaii on March 23, 2019
	1,572 ¥3. Nawali on Haich 25, 201.





Newbury Park, Calif. OH | Junior | 6-7

LUKE BENSON

FRESHMAN (2022): Played in all but nine games in his true freshman season. Ended w/ 43 kills on a 0.348 clip.

SOPHOMORE (2023): 212 kills, .267 clip, 77 digs, 16 MS

HIGH SCHOOL AND PERSONAL DATA: Parents are Jennifer and Steven. He is majoring in Molecular Biology High School: Marmonte League Champions (2018, 2019) Los Angeles Daily News All-Area Player of the Year (2019) Marmonte League MVP (2019) All-County Team (2018, 2019) USA 17 Open All-Tournament Team (2019) NPHS MVP (2019) First-Team All-League (2018)

BENSON'S CAREER STATS						
K	PCT.	SA	DIGS	TB		
480	0.304	44	169	75		

BENSON'S INDIVIDUAL CAREER BESTS

Kills	. 26 (at Pepperdine 3/23/24)
Digs	15 vs. Stanford (4/20/23)
Service Aces	4 (twice)
Total Attempts	48 (vs UC Irvine 1/27/24)





Elgin, Illinois S | Freshman | 6-9

KYLE SAURER

HIGH SCHOOL AND PERSONAL DATA: Kyle Saurer is the only true freshman on the team this season, coming from his hometown of Elgin, Illinois. Saurer was also recruited by Harvard, USC, Ball State, Pepperdine, GCU, UCSD, UC Irvine and Loyola-Chicago. His mother Kelly played volleyball at University of Wisconsin-Madison. He has three siblings: Kadeen, Kolby and Kellen.

SAURER'S CAREER STATS					
K	AST	SA	DIGS	TB	
-	-	-	-	-	



3

Darien, Connecticut S | Sophomore | 6-2

TYLER HERGET

HIGH SCHOOL AND PERSONAL DATA: Tyler Herget is a sophomore transfer coming from Penn State University. In 2023, he played in eight sets for Penn State, including one ace. Before college, Tyler was a a four-year letterwinner as a setter and outside hitter at Darien High School from 2016-2019. He is one of six siblings, including Todd, Tim, Rachel, Trevor and Thomas. At Penn State, Herget used to play alongside his brother Tim.

HERGET'S CAREER STATS					
K	AST	SA	DIGS	TB	
14	667	17	115	33	



4

Honolulu, Hawaii L/DS | Senior | 6-2

JON STANLEY

MEDICAL REDSHIRT YEAR: 2019

FRESHMAN (2020): The 2020 season was canceled early due to COVID-19. But, Stanley played in 16 of the 18 mathces, 53 sets, primarily as the team's service specialist. Stanley recorded six aces on the season and only had seven service errors. He served in his first career match against No. 15 Penn State (1/10). Recorded a career-high two aces against No. 3 UCSB (1/31).

SOPHOMORE (2021): Played in 49 sets across 23 matches, with three service aces. Went on a service run to help BYU win the NCAA Semifinal match against Lewis.

JUNIOR (2022): Played in 95 sets, tallying 25 digs, 10 aces and 20.5 points. Achieved a career-high of six kills against Mount Olive (1/29). At the 2022 Y Awards, Stanley received the Dale R. McCann Spirit of Sport Award.

This award is given to a male athlete whose participation best exemplifies the true spirit of sport in athletics and life.

SENIOR (2023): Played in a career-high of 96 in 2023. Recorded five service aces, five assists and 10 digs. With an extra year of eligibility due to the COVID-19 pandemic, Stanley will play for the Cougars in his fifth and final season during 2024.

HIGH SCHOOL AND PERSONAL DATA: Brother Wil played on the BYU men's volleyball team (they played together from 2019-2021). Brother Clay played in the Olympics for Team USA. Father, Jon, played basketball and volleyball at BYU. Mom is Tamie. Has six brothers and four sisters. In high school, Stanley was named Player of the Year as a senior. Picked up six UC16 awards. Named a captain all four years. Named Fab15 as a junior (13th) and senior (4th). Played for the Outrigger Canoe Club in high school as well. Named to the Aloha Region Team. Helped his team finish second in U21.

STANLEY'S CAREER STATS					
SETS	AST.	SA	DIGS	KILLS	
369	18	31	67	40	

STANLEY'S INDIVIDUAL MATCH CAREER BESTS Service Aces 2 (four times) Kills 6 vs. Mount Olive (1/29/22) Digs 8 vs. Pepperdine (4/20/22) Assists 2 (twice) Blocks 4 at Lewis (1/13/24)



5

Gilbert, Arizona MB | Sophomore | 6-7

TYLER WATTS

HIGH SCHOOL AND PERSONAL DATA: Tyler Watts is a sophomore transfer from Benedictine University Mesa. He has four siblings: Jessica, Ashley, Kyle and Kelsey. His parents are David and Lori. His father David played football at BYU. Before BYU, Watts was named AVCA NAIA First Team All-American in 2023 at Benedictine University Mesa as a freshman.

WATTS	' CAREER ST	ATS		
K	AST	SA	DIGS	TB





Las Vegas, Nevada L | Sophomore | 6-0

JACKSON FIFE

REDSHIRT YEAR: 2022

FRESHMAN YEAR (2023): Recorded four digs and appeared in 28 sets.

HIGH SCHOOL AND PERSONAL DATA: Parents are David and Becky Fife. He is the second oldest of seven children. His father played for BYU baseball and his mother was a BYU cheerleader. Majoring in Biology (Pre-Med) In high school, Fife was First Team All-Region in Nevada (2019). High School State champions (2019). All-State Academic (2018, 2019). Played for Vegas United Volleyball Club. Fife served a mission for The Church of Jesus Christ of Latter-day Saints in Brazil and California.

FIFE'S CAREER STATS					
DIGS	AST.	SETS			
74	16	87			





Honolulu, Hawaii S | Junior | 6-3

NOA HAINE

FRESHMAN YEAR (2022): Haine started in a total of four matches and played in 19 sets. He had a career-high of 58 assists against Stanford on April 9th. Haine's 58 assists are tied with Sławiński for the most from the 2022 season.

SOPHOMORE YEAR (2023): Started in eight games, playing in 31 total sets. 2023 individual team-high of 53 assists against Concordia on 2/25. Recorded 295 sets and 51 digs.

HIGH SCHOOL AND PERSONAL DATA: Parents are Marc and Kim. Haine comes from long line of collegiate volleyball players. His grandfather, Thomas Haine, played

volleyball at San Jose State. His father, Marc, played volleyball at SDSU and his mother, Kim, played at UCI. His uncle, Thomas Haine, played for BYU. Currently, his sister, Aria McComber, plays on the BYU women's volleyball. McComber was a starter for the BYU women's volleyball team in 2022. In high school, Haine was named the Most Inspirational Player on Varsity in 2021. He was a State Varsity Champion in both 2019 and 2021. Hawaii State High School Beach Champions in 2019. Aloha Region Junior Beach Champions in 2019. Dukes OceanFest Junior Beach Doubles Champions in 2019. No. 1 in the USA division for BJNC (2018). AVP AVP First National Champions (2017, beach volleyball).

HAINE'S CAREER STATS						
K	AST.	SA	DIGS	TB		
16	594	2	gg	31		

HAINE'S INDIVIDUA	L MATCH CAREER BESTS
Kills	2 vs. Pepperdine (4/20/22)
Assists	58 vs. Stanford (4/9/22)
Digs	14 vs CUI (2/25/23)
Blocks	5 vs Pepperdine (4/20/22)





Wheaton, Illinois MB | Freshman | 6-7

CALEB SORENSON

REDSHIRT YEAR: 2023

HIGH SCHOOL AND PERSONAL DATA: Caleb Sorenson is a middle blocker from Illinois. He was also recruited by Loyola Chicago, Ball State and Lewis. In high school, Sorenson was DuKane All-Conference in 2019, DuKane Conference Champions in 2019 and Academic All-Conference in 2019. After high school, he chose to serve a mission for The Church of Jesus Christ of Latter-day Saints. He served in three different places throughout his entire service: Pennsylvania (2020-2021), Ukraine (2021-2022) and Germany (2022). In school, he is studying chemical engineering, and finished 2023 with a perfect 4.0 GPA. Parents are Ann and Ken. His father Ken played basketball at Jacksonville State University.

SORENSON'S CAREER STATS					
K	AST	SA	DIGS	TB	
1	-	1	-	-	



10

Whitefish Bay, Wisconsin MB | Senior | 6-8

GAVIN JULIEN

REDSHIRT/COVID YEAR: 2020

FRESHMAN YEAR (2021): Played in 11 sets across eight matches. Had his first career start, seven total blocks.

SOPHOMORE (2022): Played in 24 matches and 95 sets. Had 106 kills, 78 blocks, 18 digs and five aces. Boasted a career-high of 12 kills against the University of Mount Olive (1/29).

JUNIOR (2023): 2023 All-MPSF Honorable Mention. Led all middle blockers in kills for BYU with 114 on a .433 hitting percentage. Totaled 11 solo blocks and 67 blocks assists for a total of 78 blocks. Played in all 47 sets through 12 conference matches for the Cougars.

HIGH SCHOOL AND PERSONAL DATA: Parents are Ula and Reggie Julien. Has one younger sibling. Majoring in Public Health - Health Science. Julien can speak Polish. In high school, he was named to the 2018 USA Volleyball Youth National Training Team and 2019 USA Volleyball Youth National Training Team. Competed at the 2019 World Championships with the USA Volleyball Youth National Training Team. On his club team in high school, Julien was a two-time member of the Junior Olympics All-Tournament Team (2017, 2019). Finished third place at the Junior Olympics in 2016 and 2017. Took fifth at the Junior Olympics in 2019.

JULIEN	JULIEN'S CAREER STATS					
K	BS	BA	PCT.	TB		
317	22	201	0.400	223		

JULIEN'S INDIVIDUAL MATCH CAREER BESTS

Kills 12 vs	s. University of Mount Olive (1/29/22)
Block Assists	9 (twice: 4/20/22 and 3/23/24)
Solo blocks	2 (four times)
Total Blocks	
Service Aces	3 vs. Ball State (3/2/23)
Hitting Percentage	(min. 10 kills) 0.69 (2/12/22)
Digs	. 4 vs. Fairleigh Dickinson (1/21/23)
Points	16.5 vs. Mount Olive (1/29/22)



11

Las Vegas, Nevada OH | Sophomore | 6-4

JARED BRADY

REDSHIRT YEAR: 2022

FRESHMAN (2023): Recorded three kills while appearing in one set.

HIGH SCHOOL AND PERSONAL DATA: Parents are Travis and Laura Brady. Majoring in Finance. Plays the guitar and cello. In high school, brady was a Nevada State champion in 2017 and 2019. He was named First Team All-State in 2019, First Team All-Region in 2019, First Team All-Region in 2018, Second Team All-State in 2018.

MISSION FOR THE CHURCH OF JESUS CHRIST OF LAT-TER-DAY SAINTS (2019-2021): México, Tuxtla Gutiérrez

BRADY'S CAREER STATS					
KILLS	TA	Κ%	AST		
5	9	0.111	-		



13

Honolulu, Hawaii OPP | Senior | 6-5 KUPONO BROWNE

SOPHOMORE (2022): Started in 14 matches and 71 sets He boasted 214.5 points, 187 kills, 78 digs, 33 blocks and 11 aces on the season. His five aces against Pepperdine on 3/25 was a team-high in 2022.

JUNIOR (2023): Started in 17 games and played in 93 total sets. Led the team in aces with 30. Finished with 204 kills, 66 digs and 45 digs. 2023 MPSF All-Academic team. Named Off the Block's National Opposite of the Week (April 3, 2023).

HIGH SCHOOL AND PERSONAL DATA: Parents are Dave and Vanessa. Browne is a transfer from Stanford University and has been active on the roster since the 2022

season. During his freshman year at Stanford, he was recognized as a member of the Off the Block Freshmen All-American Team. In high school, he finished No. 1 in the Interscholastic League of Honolulu (2019). He was also ranked second in the Hawaii High School Athletic Association State Tournament in 2019. Browne was No. 3 in the Hawaii All-State Fab 15 (2019). He received the OC16 Spectrum Impact Player award on two occasions (2019). And he was a runner-up in the Interscholastic League of Honolulu (2018).

BROWNE'S CAREER STATS					
K	PCT.	SA	DIGS	TE	
547	0.247	70	226	109	

BROWNE'S INDIVIDUAL MATCH CAREER BESTS
Kills
Service aces 5 vs. Pepperdine (3/25/22)
Total Attempts 49 at Stanford (3/8/24)
Digs
Total Blocks 7 vs FDU (1/20/23)
Assists 2 (four times)
Points
Hitting % (min. 10 kills) 0.522 vs Lewis (1/7/23)



14

Temecula, California OPP | Sophomore | 6-5

IAN LITTLE

FRESHMAN YEAR (2021): Did not see action.

HIGH SCHOOL AND PERSONAL DATA: Little is back on the BYU men's volleyball team after serving a two-year mission for The Church of Jesus Christ of Latter-day Saints in the Arkansas Bentonville Mission from 2021-2023. Little is one of three siblings, including sister Claire and brother Scott. His sister, Claire Little, is currently a freshman on the BYU women's volleyball roster listed as an outside hitter. Before BYU, Little was an All-League First Team for three years in a row. He was also named to the 2018 All-CIF Team Division 5 in high school.

LITTLE'S CAREER STATS						
K	AST	SA	DIGS	TE		
7	0	11	5	(



15

Santa Catarina, Brazil OH | Sophomore | 6-3 BERNARDO ADAM

FRESHMAN YEAR (2023): Recorded three kills, four digs and one assist.

HIGH SCHOOL AND PERSONAL DATA: Adam joined the BYU men's volleyball roster in December 2022, as he had just graduated from high school in Brazil a couple days prior. Before BYU, Alfredo was named a State Champion in 2017 and 2019. He was his team's MVP in 2021. He also earned 7th place at the World Championship U19.

ADAM'S CAREER STATS			
K	AST.	DIGS	TA
4	20	60	11



19

Laguna Hills, California MB | Freshman | 6-5 ETHAN GANT

REDSHIRT YEAR: 2022

FRESHMAN (2023): Recorded one kill and one assist while appearing in two sets.

HIGH SCHOOL AND PERSONAL DATA: Parents are Jesse and Amy Gant. Both of his parents played for BYU Volleyball. Oldest of five children. Enjoys art and writing novels in his free time. In high school, he earned BJNC Third Place in 2019. Was the MVP of Laguna Hills High School volleyball team in 2018 and 2019. Scholar Athlete of the year (2019).

MISSION FOR THE CHURCH OF JESUS CHRIST OF LATTER-

DAY SAINTS (2019–2021): China Hong Kong Mission, Hawaii Honolulu Mission and Four Corners Mission.

GANT'S CAREER STATS					
DIGS	SETS	AST.	SA	ŀ	
0	8	1	0	6	
GANT'S	INDIVIDUA	L MATCH CA	REER BESTS		
Kills			3 vs. L	IU (2/10/24)	
Total BI	ocks		4 vs. L	IU (2/10/24)	





Las Vegas, Nevada S | Sophomore | 6-4

COOPER JARMAN

FRESHMAN YEAR (2023): Did not see action.

HIGH SCHOOL AND PERSONAL DATA: Cooper Jarman is a setter from Las Vegas, Nevada. In high school, Jarman made it to the State Championship and was named First Team All-Region and First Team All-State in 2019. His parents are Kaleen and Dix Jarman. His older brother, Price, played volleyball for Brigham Young University from 2014-2018 who was a two-time All-American. His father Dix also played golf at BYU.

MISSION FOR THE CHURCH OF JESUS CHRIST OF LAT-TER-DAY SAINTS (2020-2022): Anaheim California and Johannesburg, South Africa

JARMAN'S CAREER STATS			
K	AST	DIGS	SETS PLAYED
_	_	_	_





Encinitas, California OH | Sophomore | 6-8

TEON TAYLOR

REDSHIRT YEAR: 2021

FRESHMAN YEAR (2022): Started in 14 matches and

played in 63 sets. Tallied 59 blocks, 34 kills and 16 digs. Taylor was added to the MPSF All-Freshman Team. He was also named to the 2022 MPSF men's volley-ball all-academic scholar athletes team, finishing the school year with a 3.71 GPA in biology. His 10 blocks against UCLA was a team-high for the season. Taylor was named to the 2022 MPSF All-Freshman Team.

SOPHOMORE YEAR (2023): Finalist for Off the Block's 2023 Blocker of the Year. MPSF Defensive Player of the Week (three times). In the 2023 regular season, Taylor led the nation in blocks, with 135 total blocks.Career-high of 14 solo blocks as well as 121 block assists in 2023. Held the 2023 NCAA season single-match high for most block assists in a match with 13 against UC Irvine in January.


HIGH SCHOOL AND PERSONAL DATA: Parents are Jamel and Wendy. Taylor has four sisters. He is currently majoring in Biologly. In high school, Taylor was named the Nevada Volleyball Player of the Year in 2018. He was All-Tournament at the La Jolla Beach Cities Invitational in 2018. He was also All-Tournament at the Las Vegas Invitational in 2018. Taylor is married to Abby Taylor who played for the BYU women's volleyball team as a setter in 2022.

MISSION FOR THE CHURCH OF JESUS CHRIST OF LAT-TER-DAY SAINTS (2018-2020): California Santa Rosa Mission

TAYLOR'S CAREER STATS					
K	BS	BA	TOTAL BLOCKS	PCT.	
219	26	230	256	0.413	

TAYLOR'S INDIVIDUAL MATCH CAREER BESTS			
Kills	9 (three times)		
Total Blocks	13 vs UC Irvine (1/27/23)		
Solo blocks	3 vs GCU (3/4/23)		







San Diego, California OH | Sophomore | 6-3

JACK SUTTON

HIGH SCHOOL AND PERSONAL DATA: Sutton has three siblings: Robbie. Randy and Michael. His brother Robert, used to play for the BYU men's volleyball team from 2013-2016 as a setter. Before BYU, he was a three-year men's volleyball varsity player in high school at Rancho Bernardo High School. Some of his other high school accolades include: San Diego High School Beach Volleyball Champions (2019), Seaside Volleyball Club (2016-2018), achieved a 4.0 in High School (Scholar-Athlete), high school varsity basketball and All-League Honorable Mention in Avocado League (2019).

SUTTO	N'S CAREER S	STATS		
K	SETS	SA	DIGS	TB
	2			





Walnut Creek, California **OH | Junior | 6-6**

REDSHIRT YEAR: 2021

FRESHMAN YEAR (2022): Ramanis started in 23 matches and played in 89 sets. Tallied 308 points, 255 kills, 101 digs and 49 blocks. He was named to the MPSF All-Freshman Team.

SOPHOMORE YEAR (2023): Led the team in kills with 313. Started in 24 games, playing in 96 total sets. Tallied 135 digs, 51 blocks and 24 assists. 2023 All-MPSF First Team. 2023 AVCA Honorable Mention All-American.

HIGH SCHOOL AND PERSONAL DATA: His parents are Laura and Ervin. Has one sister named Marlena who played volleyball for University of Redlands. At his high school, Northgate High School, Ramanis was a twotime league MVP. Ramanis is also fluent in Latvian.

RAMANIS' CAREER STATS					
K	AST.	SA	DIGS	PCT.	
755	49	64	325	0.283	

RAMANIS' INDIVIDUAL MA	TCH CAREER BESTS
Kills	. 23 vs. Mount Olive (1/27/22)
Assists	3 (two times)
Digs	13 at Stanford (3/8/24)
Total Blocks	5 (four times)
Service Aces	5 vs. UC Irvine (1/27/24)





Mesa, Arizona OH | Sophomore | 6-6 **BRIGHAM SPILSBURY**

FRESHMAN YEAR (2023): Did not see action.

HIGH SCHOOL AND PERSONAL DATA: Brigham Spilsbury is an outside hitter from Arizona. In high school, he won a championship title with his Arizona club team in 2019. He was also named to the 2019 All-State First Team. Spilsbury led the state in kills in 2018-2019. He is a two-time All-Region First Team member and was named to the 2020 AVCA All-America Watch List. He has six sisters. Parents are Julie and Jeremy.

MISSION FOR THE CHURCH OF JESUS CHRIST OF LAT-TER-DAY SAINTS (2020-2022): Denver Colorado North Mission, Spanish speaking

SPILSE	BURY'S CARE	ER STATS	
K	AST	DIGS	SETS PLAYED
-	-	_	1



Name	Position	Class	Height	Hometown	Previous School
Tyler Herget	S	So.	6-2	Darien, CT	Penn State University
lan Little	OPP	So.	6-5	Temecula, CA	Temecula Valley High School
Kyle Saurer	S	Fr.	6-9	Elgin, IL	Elgin Academy
<u>Jack Sutton</u>	OH	So.	6-3	San Diego, CA	Rancho Bernardo HS
<u>Tyler Watts</u>	MB	So.	6-7	Gilbert, AZ	Benedictine University Mesa

TYLER HERGET

Tyler Herget is a sophomore transfer coming from Penn State University. Before college, Tyler was a a four-year letterwinner as a setter and outside hitter at Darien High School from 2016-2019. He also won the 2019 FCIAC title with his club team Blue Wave. In the FCIAC tournament, he was named finals MVP after a 22-kill, 10-ace performance in the championship match. Herget also finished as a runner-up in the 2019 Connecticut state tournament with a 24-2 overall record on the season. Besides volleyball, Herget played four years of football at Darien as a wide receiver and defensive back. After high school, Herget served a two-year mission in Argentina for the Church of Jesus Christ of Latter-day Saints from 2019-2021. He is one of six siblings, including Todd, Tim, Rachel, Trevor and Thomas. At Penn State, Herget used to play alongside his brother Tim. One fun fact about Herget is that he can speak Spanish. Herget is one of four setters on the team this season, including Noa Haine, Kyle Sauer and Cooper Jarman.

IAN LITTLE

lan Little is a sophomore out of Temecula, California. Little was previously on the BYU men's volleyball roster in 2021 as a freshman. After his first year on the team, Little decided to serve a mission for The Church of Jesus Christ of Latter-day Saints. He got called to serve in the Arkansas Bentonville Mission and served from 2021-2023. Little is one of three siblings, including sister Claire and brother Scott. His sister, Claire Little, is currently a freshman on the BYU women's volleyball roster listed as an outside hitter. Before BYU, Little was an All-League First Team for three years in a row. He was also named to the 2018 All-CIF Team Division 5 in high school. Little is listed as one of the two opposite hitters on this year's roster, including Kupono Browne. Little is majoring in mechanical engineering at BYU. In his free time, he loves to play Spike Ball. This season, the BYU men's volleyball roster has 13 underclassmen listed on it, and Little is one of them as a sophomore on the team.

KYLE SAURER

Kyle Saurer is the only true freshman on the team this season, coming from his hometown of Elgin, Illinois. Saurer was also recruited by Harvard, USC, Ball State, Pepperdine, GCU, UCSD, UC Irvine and Loyola-Chicago. His mother Kelly played volleyball at University of Wisconsin-Madison. He has three siblings: Kadeen, Kolby and Kelle. Before BYU, Saurer received many accolades in high school. He was a Silver Medalist in the 2022 AAU National Championships and a Bronze Medalist in the 2019 AAU Nationals. In 2023, Saurer was the AAU Boys Open National Championships and was named All-American that same year. Some of his other accolades from high school include: 2022 AAU Boys Club Nationals Championships All-Star, 2022 and 2023 JVA Boys All-National Team Honoree, Volleyball Mag "Fab 50" member, 2023 SoCal Cup: Open Championships All-Tournament, 2020 Palos Point Series "MVP", 2019 Palos Point Series "Best Setter". Besides volleyball, he was 2019 ISL All-Conference in basketball as well.

JACK SUTTON

Jack Sutton is a sophomore out of San Diego, California. He has three siblings: Robbie, Randy and Michael. His brother Robert, used to play for the BYU men's volleyball team from 2013-2016 as a setter. When he's not playing volleyball, Sutton enjoys rock climbing, surfing and traveling. Before BYU, he was a three-year men's volleyball varsity player in high school at Rancho Bernardo High School. Some of his other high school accolades include: San Diego High School Beach Volleyball Champions (2019), Seaside Volleyball Club (2016-2018), achieved a 4.0 in High School (Scholar-Athlete), high school varsity basketball and All-League Honorable Mention in Avocado League (2019). After high school, he chose to serve a mission for The Church of Jesus Christ of Latter-day Saints. He was called to serve in the Kentucky Louisville Mission, and served for two years from 2020-2022. Sutton is one of five players from California on the roster this year.

TYLER WATTS

Tyler Watts is a sophomore transfer from Benedictine University Mesa. He has four siblings: Jessica, Ashley, Kyle and Kelsey. His parents are David and Lori. His father David played football at BYU. Before BYU, Watts was named AVCA NAIA First Team All-American in 2023 at Benedictine University Mesa as a freshman. That season, he finished with 92 total blocks, a .504 clip and averaged 1.16 blocks per set. As one of the country's top blockers in the NAIA, Watts' defense helped the team earn the No. 1 seed in the NAIA Championship. In 2023, he ranked inside the top 10 in three major blocking categories. At Benedictine University Mesa, he was also named the Cal Pac Defender of the Year 2023 and was added to the Cal Pac First Team All Conference. In high school, Watts was named 2019 First Team All State, 2019 First Team All Region and a 2019 5A State Champion. He was a four-year varsity letterman in high school as well. Besides volleyball, he was All-State in basketball.



2023-24 BYU Men's Volleyball **Overall Individual Statistics** All games

Page 1/1 as of Mar 25, 2024

Game Records

Overall	Conference	Home	Away	Neutral
13 - 7	4 - 4	7 - 5	6 - 2	0 - 0

Team Box Score

						Attacl	(Se	et				Serve	e	
##	Player	SP	MP-MS	K	K/S	E	TA	PCT	A	A/S	TA	PCT	SA	SA/S	SE	TA	PCT
1	Benson, Luke	68	19-17	225	3.31	69	468	.333	7	0.10	44	.159	18	0.26	60	229	.738
3	Herget, Tyler	72	19-16	14	0.19	11	52	.058	667	9.26	1400	.476	17	0.24	39	259	.849
4	Stanley, Jon	76	20-1	31	0.41	12	86	.221	5	0.07	21	.238	7	0.09	12	143	.916
6	Fife, Jackson	54	15-0	0	0.00	0	2	.000	15	0.28	64	.234	0	0.00	0	0	.000
7	Haine, Noa	20	7-4	6	0.30	2	15	.267	114	5.70	243	.469	1	0.05	6	47	.872
8	Sorenson, Caleb	1	1-0	1	1.00	0	2	.500	0	0.00	0	.000	1	1.00	0	1	1.000
9	Moser, Trent	43	13-9	115	2.67	50	252	.258	9	0.21	18	.500	5	0.12	32	116	.724
10	Julien, Gavin	74	19-19	83	1.12	17	162	.407	3	0.04	22	.136	3	0.04	11	185	.941
11	Brady, Jared	1	1-0	2	2.00	3	5	200	0	0.00	0	.000	0	0.00	1	1	.000
13	Browne, Kupono	70	18-14	156	2.23	78	376	.207	11	0.16	41	.268	29	0.41	68	258	.736
14	Little, lan	55	17-0	7	0.13	6	17	.059	0	0.00	1	.000	11	0.20	20	92	.783
15	Adam, Bernardo	46	13-0	1	0.02	0	1	1.000	19	0.41	66	.288	0	0.00	0	0	.000
19	Gant, Ethan	6	4-1	5	0.83	1	10	.400	0	0.00	2	.000	0	0.00	0	8	1.000
21	Taylor, Teon	78	20-20	90	1.15	17	163	.448	5	0.06	21	.238	1	0.01	13	197	.934
22	Sutton, Jack	2	2-0	0	0.00	0	4	.000	0	0.00	1	.000	0	0.00	1	2	.500
23	Ramanis, Miks	66	19-19	183	2.77	66	409	.286	11	0.17	66	.167	15	0.23	52	226	.770
24	Spilsbury, Brigham	1	1-0	0	0.00	0	0	.000	0	0.00	0	.000	0	0.00	0	1	1.000
BYU		78	20-20	919	11.78	332	2024	.290	866	11.10	2010	.431	108	1.38	315	1765	.822
Opp	onents	78	20-20	906	11.62	354	2041	.270	860	11.03	2079	.414	108	1.38	364	1688	.784

			R	eception	ns	D	ig			Blocking				Poin	ts
##	Player	SP	RE	TA	PCT	DIG	DIG/S	BS	BA	TOTAL	BLK/S	BE	BHE	PTS	PTS/S
1	Benson, Luke	68	23	323	.929	74	1.09	1	27	28	0.41	3	0	257.5	3.79
3	Herget, Tyler	72	0	2	1.000	115	1.60	1	32	33	0.46	0	4	48.0	0.67
4	Stanley, Jon	76	9	77	.883	22	0.29	1	11	12	0.16	0	0	44.5	0.59
6	Fife, Jackson	54	12	213	.944	70	1.30	0	0	0	0.00	0	0	0.0	0.00
7	Haine, Noa	20	0	1	1.000	23	1.15	1	3	4	0.20	0	0	9.5	0.48
8	Sorenson, Caleb	1	0	0	.000	0	0.00	0	0	0	0.00	0	0	2.0	2.00
9	Moser, Trent	43	12	87	.862	38	0.88	1	20	21	0.49	0	0	131.0	3.05
10	Julien, Gavin	74	0	2	1.000	23	0.31	7	51	58	0.78	4	0	118.5	1.60
11	Brady, Jared	1	0	0	.000	0	0.00	0	0	0	0.00	0	0	2.0	2.00
13	Browne, Kupono	70	2	2	.000	82	1.17	1	30	31	0.44	4	1	201.0	2.87
14	Little, lan	55	0	0	.000	5	0.09	0	0	0	0.00	1	0	18.0	0.33
15	Adam, Bernardo	46	21	220	.905	56	1.22	0	0	0	0.00	0	0	1.0	0.02
19	Gant, Ethan	6	0	1	1.000	0	0.00	0	5	5	0.83	0	0	7.5	1.25
21	Taylor, Teon	78	1	5	.800	24	0.31	8	54	62	0.79	1	0	126.0	1.62
22	Sutton, Jack	2	0	0	.000	0	0.00	0	0	0	0.00	0	0	0.0	0.00
23	Ramanis, Miks	66	22	385	.943	87	1.32	2	20	22	0.33	6	1	210.0	3.18
24	Spilsbury, Brigham	1	0	0	.000	0	0.00	0	0	0	0.00	0	0	0.0	0.00
-	TEAM	-	6	-	-	-	-	-	-	-	-	-	-	-	-
BYU		78	108	1324	.918	619	7.94	23	253	149.5	1.92	19	6	1176.5	15.08
Opp	onents	78	109	1450	.925	598	7.67	24	326	187.0	2.40	49	6	1201.0	15.40



2023-24 BYU Men's Volleyball **Overall Team Results All games**

Page 1/1 as of Mar 25, 2024

Team Results

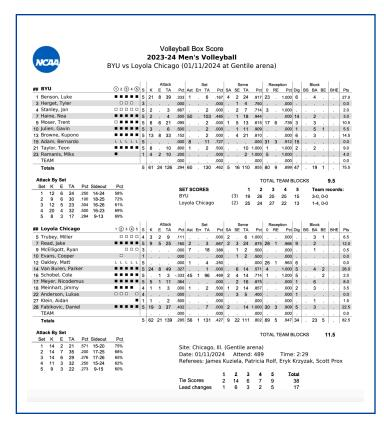
	Date	Opponent		Score	Score-by-set	Overall	Conf	Time	Att.
	01/05/2024	Ball St.	W	3-0	25-19,25-21,25-20	1-0	0-0	00:02	3242
	01/06/2024	Ball St.	W	3-0	25-19,25-17,25-16	2-0	0-0	01:22	1800
	01/11/2024	at Loyola Chicago	W	3-2	19-25,26-24,25-27,25-22,15-13	3-0	0-0	02:30	489
	01/13/2024	at Lewis	L	2-3	16-25,23-25,25-16,25-11,13-15	3-1	0-0	00:00	900
	01/19/2024	at UC Santa Barbara	W	3-1	28-26,19-25,25-22,25-20	4-1	0-0	02:21	642
	01/20/2024	at UC Santa Barbara	W	3-0	25-23,25-20,27-25	5-1	0-0	01:41	502
	01/22/2024	Princeton	W	3-0	25-23,25-19,25-21	6-1	0-0	01:38	2735
	01/23/2024	Princeton	W	3-0	25-22,25-18,25-23	7-1	0-0	01:36	2473
	01/26/2024	UC Irvine	L	1-3	25-22,25-27,18-25,20-25	7-2	0-0	02:08	3662
	01/27/2024	UC Irvine	L	2-3	25-23,24-26,18-25,25-23,13-15	7-3	0-0	02:35	3880
	02/08/2024	LIU	W	3-0	25-23,25-22,25-16	8-3	0-0	01:32	2911
	02/10/2024	LIU	W	3-0	25-18,25-18,25-21	9-3	0-0	00:01	3184
*	02/16/2024	Grand Canyon	L	0-3	32-34,23-25,23-25	9-4	0-1	00:02	3944
*	02/17/2024	Grand Canyon	L	0-3	21-25,20-25,23-25	9-5	0-2	01:40	4149
*	02/23/2024	UCLA	W	3-2	31-29,23-25,18-25,25-21,15-12	10-5	1-2	02:35	4514
*	02/24/2024	UCLA	L	2-3	21-25,25-21,25-19,23-25,10-15	10-6	1-3	00:03	5024
*	03/08/2024	at Stanford	W	3-2	25-13,16-25,23-25,25-23,18-16	11-6	2-3	02:39	745
*	03/09/2024	at Stanford	L	0-3	19-25,20-25,21-25	11-7	2-4	01:32	980
*	03/22/2024	at Pepperdine	W	3-2	24-26,25-19,25-22,20-25,15-12	12-7	3-4	02:38	1273
*	03/23/2024	at Pepperdine	W	3-2	23-25,25-17,21-25,25-19,15-7	13-7	4-4	02:28	1263

Team Record	W-L-T
Overall:	13-7
Conference:	4-4
Home:	7-5
Away:	6-2
Neutral:	0-0
3 sets:	7-3
4 sets:	1-1
5 sets:	5-3

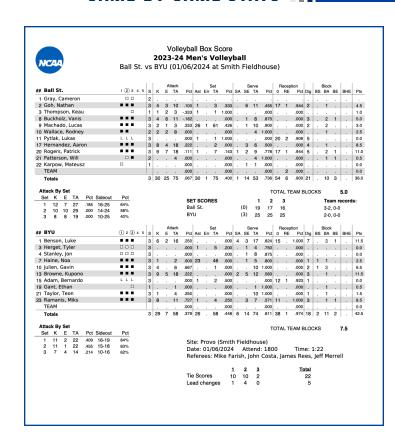
Attendance	Dates	Total	Avg.
Total:	20	48312	2416
Home:	12	41518	3460
Away:	8	6794	849
Neutral:	0	0	0

				20			eyba 4 M					hal												
A	ICAA	Ball St.	VS											ldh	ous	e)								
##	Ball St.	①2345	s	ĸ	A E	tack TA	Pct	Ast	Err	Set TA	Pct	SA		erve TA	Pct		ecep		Dia	BS	Block BA		вне	Pts
1	Grav, Cameron	LDL	3	1.			.000				.000				.000	5		1.000						0.0
	Goh, Nathan		1	2	1	5	.200	i.	i	Ċ	.000	i	1	4	.750	4	Ė	1.000	Ė	i.	Ė	÷	i i	2.0
5	Zurawski, Peter		1			1	.000	9		16	.562			2	1.000			.000	1					0.0
6	Satterfield, Griffin		3		2	3	667	19	1	48	.396		3	8	.625			.000	1		1	1		0.5
7	Phillips, Trevor	• •	2	4	4	11	.000				.000		2	6	.667	7	2	.778	2					4.0
	Buckholz, Vanis		3	4		7	.571			1	.000		1	14	.929			.000			2	2		5.0
	Wallace, Rodney	••	2			2	.000	1		2	.500			5	1.000			.000	2	1	1			1.5
	Pytlak, Lukas		3				.000		1	1	.000				.000	15	1	.938	1					0.0
	Ball, Dyer	□ ■	2	1	2	8	125			1	.000		3	5	.400			.000	3					1.0
	McPhillips, Wil	•	1	2		2	1.000				.000			3	1.000			.000				1		2.0
	Hernandez, Aaron		1				.000			1	.000				.000			.000						0.0
	Savitski-Lynde, Braydon	••	2	3	3		.000				.000		2	5	.600			.000	3					3.0
	Rogers, Patrick	D	3	16	1	21	.714			6	.167		3	9	.667		1	.962	5	1	2			18.0
	Karpow, Mateusz	П	1				.000				.000		1	1	.000			.000						0.0
	TEAM		_	32			.000		2	76	.000	-	16		.742		4	.000		2	6	4		37.0
At	Totals T	Pct 58%						T St	COR		.000	(0)	1 19	2		3	EAM B	LO	CKS		am r	5.0 ecord	ls:
At	tack By Set iet K E TA Pct Sideout 1 8 7 25 .040 14-24 2 13 2 25 .440 17-25	58% 68%						II St						19	2 21	2	3	EAM B	LO	CKS	3-1	am r	ecord	ls:
At	tack By Set left K E TA Pct Sideout 1 8 7 25 .040 14-24 2 13 2 25 .440 17-25 3 11 4 23 .304 14-24	58% 68% 58%				ttack	Ba BY	II St		ES		(3) Se	19 25 erve	2 21 25	2 2 R	3 20 25 ecep	tion			3-1 1-0 Block	am r , 0-0 , 0-0	ecord	
At S	tack By Set left K E TA Pct Sideout 1 8 7 25 .040 14-24 2 13 2 25 .440 17-25 3 11 4 23 .304 14-24 BYU	58% 68% 58%	s	к	Ε	TA	Ba BY Pct	II St		ES Set TA	Pct		3) Se SE	19 25 erve TA	2 21 25 Pct	2 2 R 0	3 20 25 ecep RE	tion Pct	Dig		3-1 1-0 Block BA	am r , 0-0	ecord	Pts
At S	tack By Set tet K E TA Pct Sideout 1 8 7 25 .040 14-24 2 13 2 2 5 .440 17-24 BYU Benson, Luke	58% 68% 58% 1 ② 3 4 5	8 3	K 17			Ba BY Pct	II St		ES	Pct .000	(Se SE 3	19 25 erve TA 12	21 25 Pct	2 2 R	3 20 25 ecep	tion Pct 1.000	Dig 7		3-1 1-0 Block	am r , 0-0 , 0-0	BHE	Pts 17.5
At S	tack By Set iet K E TA Pct Sideout 1 8 7 25 040 14-24 2 13 2 25 440 17-25 3 11 4 23 304 14-24 BYU Benson, Luke Stanley, Jon	58% 68% 58% 1 ② 3 4 5	S 3 3	17	1	TA 21	Pct .762 .000	II St U	Err	ES Get TA 3	Pct .000	SA	3) SE SE 3	19 25 erve TA 12 6	2 21 25 Pct .750 .833	2 2 R 0	3 20 25 ecep RE	tion Pct 1.000	Dig 7		3-1 1-0 Block BA	am r , 0-0 , 0-0	BHE	Pts 17.5 0.0
At S	tack By Set et K E TA Pct Sideout 1 8 7 25 040 14-24 2 13 2 25 440 17-25 3 11 4 23 304 14-24 BYU Benson, Luke Stanley, Jon Haline, Noa	58% 68% 58% 1 ② 3 4 5	S 3 3 3 3	17	1	TA 21 7	Pct .762 .000 .143	Ast	Err	ES Set TA 3	Pct .000 .000	(3) SE 3 1	19 25 TA 12 6 9	21 25 Pct .750 .833 .889	2 2 R 0 15	3 20 25 RE	1.000 .000	Dig 7		3-1 1-0 Block BA 1	am r , 0-0 , 0-0	BHE	Pts 17.5 0.0 4.0
At S	tack By Set tet K E TA Pct Sideout 1 8 7 25 .040 14-24 21 3 2 25 .440 17-25 3 11 4 23 .304 14-24 BYU Bru	58% 68% 58% 1 ② 3 4 5	S 3 3 3 3 3	17 3	1 2	TA 21 7 12	Pct .762 .000 .143 .167	Ast	Err	ES Get TA 3 . 62 2	Pct .000 .000 .484 1.000	SA	3) SE SE 3	19 25 TA 12 6 9 10	21 25 Pct .750 .833 .889	2 2 R 0 15	3 20 25 ecep RE	1.000 .000 .000	Dig 7 3	BS	3-1 1-0 Block BA	am r , 0-0 , 0-0	BHE	Pts 17.5 0.0 4.0 3.5
At S	tack By Set tet K E TA Pct Sideout 1 8 7 25 040 14-24 2 13 2 25 440 17-25 3 11 4 23 304 14-24 BYU Benson, Luke Stanley, Jon Haine, Noa Moser, Trent Julien, Gavin	58% 68% 58% 1 ② 3 4 5	S 3 3 3 3 2	17 3 3	1 2 1 3	7 7 12 6	Pct .762 .000 .143 .167333	Ast	Err	ES Set TA 3 62 2	Pct .000 .000 .484 1.000	SA	3) SE 3 1 1 3	19 25 TA 12 6 9 10 3	21 25 Pct .750 .833 .889 .700	2 2 R 0 15	3 20 25 RE	tion Pct 1.000 .000 .000 1.000	Dig 7 3 2		3-1 1-0 Block BA 1	am r , 0-0 , 0-0	BHE	Pts 17.5 0.0 4.0 3.5 2.0
At S	tack By Set tet K E TA Pct Sideout 1 8 7 25 .040 14-24 21 3 2 25 .440 17-25 3 11 4 23 .304 14-24 BYU Bru	58% 68% 58% 1 ② 3 4 5	S 3 3 3 2 3	17 3	1 2	7 7 12 6	Pct .762 .000 .143 .167333 .143	Ast	Err	ES Set TA 3 62 2	Pct .000 .000 .484 1.000	SA	3) SE 3 1	19 25 TA 12 6 9 10 3	21 25 Pct .750 .833 .889 .700 1.000	2 2 R 0 15	3 20 25 RE	1.000 .000 .000 1.000 .000	Dig 7 3	BS	3-1 1-0 Block BA 1	am r , 0-0 , 0-0	BHE	Pts 17.5 0.0 4.0 3.5
At S	tack By Set Fet Sideout tet K E TA Pet Sideout 1 8 7 25 040 14-24 2 13 2 25 440 17-25 3 11 4 23 304 14-24 BBUU Benson, Luke Stanley, Jon Haline, Noa Moser, Trent Julien, Gavin Browne, Kupono Adam, Bernardo	58% 68% 58% 1 ② 3 4 5	S 3 3 3 2 3 3 3	17 3 3	1 2 1 3 2	7 7 12 6	Pct .762 .000 .143 .167333	Ast	Err	60 TA 3 . 62 2 1 1	Pct .000 .000 .484 1.000 .000	SA	3) SE 3 1 1 3	19 25 TA 12 6 9 10 3	21 25 Pct .750 .833 .889 .700 1.000 .800	2 2 R 0 15	3 20 25 RE	1.000 .000 .000 1.000 .000	Dig 7 3 2 1 2	BS	3-1 1-0 Block BA 1	am r , 0-0 , 0-0	BHE	Pts 17.5 0.0 4.0 3.5 2.0 5.0
At S	tack By Set tet K E TA Pct Sideout 1 8 7 25 .040 14-24 2 13 2 25 .440 17-25 3 11 4 23 .304 14-24 BYU BYU Borson, Luke Stanley, Jon Haine, Noa Moser, Trent Julien, Gavin Browne, Kupono	58% 68% 58% 1 ② 3 4 5	S 3 3 3 2 3	17 3 3 1 3	1 2 1 3 2	TA 21 7 12 6 7	Pct .762 .000 .143 .167333 .143 .000	Ast	Err	60 TA 3 . 62 2 1 1	Pct .000 .000 .484 1.000 .000 1.000	SA	3) SE SE 3 1 1 3	19 25 TA 12 6 9 10 3	21 25 Pct .750 .833 .889 .700 1.000	2 2 2 R 0 15	3 20 25 RE	1.000 .000 .000 1.000 .000	Dig 7 3 2 1 2	BS	3-1 1-0 Block BA 1	am r , 0-0 , 0-0	BHE	Pts 17.5 0.0 4.0 3.5 2.0 5.0 0.0
At S	tack By Set tet K E TA Pct Sideout 1 8 7 25 040 14-24 2 13 2 25 440 17-25 3 31 1 2 304 17-24 Berson Use 1 14-24 BYU Benson Leg 14-24 BWU Benson Long Leg Woser Trent Julien Rosan Rosan Moser Trent Julien Rosan Rosan Browne Kupono Adam Bernardo Gant Ethan	58% 68% 58% 1 ② 3 4 5	S 3 3 3 2 3 3 1	17 3 3 1 3	1 . 2 1 3 2 2	TA 21 7 12 6 7	Pct .762 .000 .143 .167 -333 .143 .000 1.000	Ast	Err	62 2 1 1 3	Pct .000 .000 .484 11.000 .000 11.000 .333	SA	3) SE SE 3 1 1 3	19 25 TA 12 6 9 10 3 10	21 25 Pct .750 .833 .889 .700 1.000 .800 .000	2 2 2 R 0 15	3 20 25 RE	tion Pct 1.000 .000 .000 1.000 .000 .000 1.000	Dig 7 3 2 1 2 4	BS	3-1 1-0 Block BA 1 	am r , 0-0 , 0-0	BHE	Pts 17.5 0.0 4.0 3.5 2.0 5.0 0.0 2.0
At S	tack By Set tet K E TA Pet Sideout 1 8 7 25 040 14-24 2 13 2 25 440 17-25 3 31 1 4 23 304 14-24 BBYU Benson, Luke Stanley, Jon Haline, Noa Moser, Trent Jullein, Gavin Browne, Kupono Adam, Bernardo Gant, Ethan Taylor, Teon	58% 68% 58% 1 ② 3 4 5	S 3 3 3 2 3 3 1 3	17 3 3 1 3 2	1 . 2 1 3 2 2	TA 21 7 12 6 7 2 9	Pct .762 .000 .143 .167333 .143 .000 .111	Ast	Err	62 2 1 1 3	Pct .000 .000 .484 1.000 .000 1.000 .333 .000	SA	3) Se SE 3 1 1 3	19 25 TA 12 6 9 10 3 10	21 25 Pct .750 .833 .889 .700 1.000 .800 .000	2 2 8 0 15	3 20 025 RE	1.000 .000 .000 .000 .000 .000 .000 1.000 1.000	Dig 7 3 2 1 2 4	BS	3-1 1-0 Block BA 1 	am r , 0-0 , 0-0	BHE	Pts 17.5 0.0 4.0 3.5 2.0 5.0 0.0 2.0 5.0
At S	tack By Set tet K E TA Pet Sideout 1 8 7 25 040 14-24 2 13 2 25 440 17-25 3 31 1 4 23 304 14-24 BBVU Benson, Luke Staniery, Jon Haline, Noa Moser, Trent Julien, Gavin Browne, Kupono Adam, Bernardo Gant, Ethan Taylor, Teon Ramanis, Miks TEAM TEAM	58% 68% 58% 1 ② 3 4 5	S 3 3 3 2 3 3 1 3 3	17 3 3 1 3 2 3 8	1 . 2 1 3 2 2 4 .	TA 21 7 12 6 7 2 9 14	Pct .762 .000 .143 .167 -333 .143 .000 .111 .286 .000	Ast	S Err	62 2 1 1 3	Pct .000 .000 .484 1.000 .000 1.000 .500 1.000	SA	3) SE 3 1 1 3	19 25 TA 12 6 9 10 3 10	21 25 Pct .750 .833 .889 .700 .000 .000 1.000 .900 .833 .000	2 2 8 0 15	3 20 25 RE	Pct 1.000 .000 .000 .000 1.000 1.000 1.000 1.000 1.000 1.000 1.000 1.000 .000 .000	Dig 7 3 2 1 2 4 1 4	BS	3-1 1-0 Block BA 1 	am r , 0-0), 0-0 k BE	BHE	Pts 17.5 0.0 4.0 3.5 2.0 5.0 0.0 2.0 5.0 10.5 0.0
At S	tack By Set tet K E TA Pet Sideout 1 8 7 25 040 14-24 2 13 2 25 440 17-25 3 31 1 4 23 304 14-24 BBYU Benson, Luke Stanley, Jon Haline, Noa Moser, Trent Jullein, Gavin Browne, Kupono Adam, Bernardo Gant, Ethan Taylor, Teon Ramanis, Miks TEAM Totals	58% 68% 58% 1 ② 3 4 5	S 3 3 3 2 3 3 1 3 3	17 3 3 1 3 2	1 . 2 1 3 2 2 4 .	TA 21 7 12 6 7 2 9 14	Pct .762 .000 .143 .167333 .143 .000 .111 .286	Ast	S Err	62 2 1 1 3	Pct .000 .484 1.000 .000 1.000 .333 .000 .500	SA	3) Se SE 3 1 1 3	19 25 TA 12 6 9 10 3 10	21 25 Pct .750 .833 .889 .700 1.000 .000 1.000 .900 .833	2 2 8 0 15	3 20 025 RE	1.000 .000 .000 .000 .000 .000 .000 1.000 1.000 1.000	Dig 7 3 2 1 2 4 1 4	BS	3-1 1-0 Block BA 1 	am r , 0-0 , 0-0	BHE	Pts 17.5 0.0 4.0 3.5 2.0 5.0 0.0 2.0 5.0 10.5
At S	tack By Set tet K E TA Pct Sideout 1 8 7 25 040 14-24 2 13 2 25 440 17-25 3 11 4 23 304 14-24 BBYU Benson, Lybe Haine, Noa Moser, Trent Julien, Gavin Browne, Kupono Adam, Bernardo Gant, Ethan Taylor, Teon Ramanis, Miks TEAM Totals Tetals tack By Set	58% 68% 58% 1 ② 3 4 5	S 3 3 3 2 3 3 1 3 3	17 3 3 1 3 2 3 8	1 . 2 1 3 2 2 4 .	TA 21 7 12 6 7 2 9 14	Pct .762 .000 .143 .167 -333 .143 .000 .111 .286 .000	Ast	S Err	62 2 1 1 3	Pct .000 .000 .484 1.000 .000 1.000 .500 1.000	SA	3) SE 3 1 1 3	19 25 TA 12 6 9 10 3 10	21 25 Pct .750 .833 .889 .700 1.000 .000 1.000 .900 .833 .000 .822	2 2 8 0 15	3 20 25 RE	Pct 1.000 .000 .000 .000 1.000 1.000 1.000 1.000 1.000 1.000 1.000 1.000 .000 .000	Dig 7 3 2 1 2 4 1 4	BS	3-1 1-0 Block BA 1 	am r , 0-0 , 0-0 k BE	BHE	Pts 17.5 0.0 4.0 3.5 2.0 5.0 0.0 2.0 5.0 10.5 0.0
At S 1 4 7 9 10 13 15 19 21 23 At S	tack By Set tet K E TA Pct Sideout 1 8 7 25 040 14-24 2 13 2 25 440 17-25 3 11 4 23 304 14-24	58% 68% 58% 1 ② 3 4 5	S 3 3 3 2 3 3 1 3 3	17 3 3 1 3 2 3 8	1 . 2 1 3 2 2 4 .	TA 21 7 12 6 7 2 9 14	Pct .762 .000 .143 .167 -333 .143 .000 .111 .286 .000	Ast	S Err	62 2 1 1 3	Pct .000 .000 .484 1.000 .000 1.000 .500 1.000	SA	3) SE 3 1 1 3	19 25 TA 12 6 9 10 3 10	21 25 Pct .750 .833 .889 .700 1.000 .000 1.000 .900 .833 .000 .822	2 2 8 0 15	3 20 25 RE	1,000 ,000 ,000 ,000 ,000 ,000 1,000 1,000 1,000 ,000	Dig 7 3 2 1 2 4 1 4	BS	3-1 1-0 Block BA 1 	am r , 0-0 , 0-0 k BE	BHE	Pts 17.5 0.0 4.0 3.5 2.0 5.0 0.0 2.0 5.0 10.5 0.0
At S 1 4 7 9 10 13 15 19 21 23 At S	tack By Set tet K E TA Pot Sideout 1 8 7 25 040 14-24 2 13 2 25 440 17-25 3 31 1 2 23 304 14-24 Benson, Law Benson, Lybe Haline, Noa Moser, Trent Julien, Gawin Browne, Kuppon Adam, Bernardo Gant, Ethan Taylor, Teon Ramanis, Miks TEAM Totals Tatack By Set tet K E TA Pot Sideout 1 9 6 26 115 15-20	58% 68% 58% 1 ② 3 4 5	S 3 3 3 2 3 3 1 3 3	17 3 3 1 3 2 3 8	1 . 2 1 3 2 2 4 .	TA 21 7 12 6 7 2 9 14	Pct .762 .000 .143 .167 -333 .143 .000 .111 .286 .000 .321	Ast	Err	ES 3 . 62 2 1 1 3 . 2 2 . 76	Pct .000 .000 .484 1.000 .000 1.000 .500 1.000	SA	3) Se SE 3 1 1 3 2 1 2	19 25 TA 12 6 9 10 3 10	2 21 25 Pct .750 .833 .889 .700 1.000 .900 .833 .000 .822	2 2 8 0 15	3 20 25 RE	1,000 ,000 ,000 ,000 ,000 ,000 1,000 1,000 1,000 ,000	Dig 7 3 2 1 2 4 1 4	BS	3-1 1-0 Block BA 1 	am r , 0-0 , 0-0 k BE	BHE	Pts 17.5 0.0 4.0 3.5 2.0 5.0 0.0 2.0 5.0 10.5 0.0
At S 1 4 7 9 10 13 15 19 21 23 At S	tack By Set tet K E TA Pet Sideout 1 8 7 25 040 14-24 2 13 2 25 440 17-25 3 31 1 4 23 304 14-24 BBYU Benson, Luke Stanley, Jon Haline, Noa Moser, Trent Jullein, Gavin Browne, Kuppono Gant, Ethan Taylor, Teon Ramanis, Miks Teon TEAM Totals Totals 1 tet K E TA Pet Sideout 1 9 6 26 .115 15-20 2 17 4 26 50 17-21 5	58% 68% 58% 1 ② 3 4 5	S 3 3 3 2 3 3 1 3 3	17 3 3 1 3 2 3 8	1 . 2 1 3 2 2 4 .	TA 21 7 12 6 7 2 9 14	Pct .762 .000 .143 .167 .333 .143 .100 .111 .286 .000 .321	Ast	Err 	ES 3 . 62 2 1 1 3 . 2 2 . 76	Pct .000 .484 1.000 .000 .333 .000 .500 1.000 .487	SA	3) Se SE 3 1 1 3 2 1 1 2	19 25 TA 12 6 9 10 3 10	2 21 25 Pct .750 .833 .889 .700 1.000 .900 .833 .000 .822	2 2 15	3 20 25 RE	1,000 ,000 ,000 ,000 ,000 ,000 1,000 1,000 1,000 ,000	Dig 7 . 3 2 1 2 4 . 1 4 . 24	BS	3-1 1-0 Block BA 1	am r , 0-0 , 0-0 k BE	BHE	Pts 17.5 0.0 4.0 3.5 2.0 5.0 0.0 2.0 5.0 10.5 0.0
At S 1 1 4 7 9 10 13 15 19 21 23 At S	tack By Set tet K E TA Pot Sideout 1 8 7 25 040 14-24 2 13 2 25 440 17-25 3 31 1 2 23 304 14-24 Benson, Law Benson, Lybe Haline, Noa Moser, Trent Julien, Gawin Browne, Kuppon Adam, Bernardo Gant, Ethan Taylor, Teon Ramanis, Miks TEAM Totals Tatack By Set tet K E TA Pot Sideout 1 9 6 26 115 15-20	58% 68% 58% 1 ② 3 4 5	S 3 3 3 2 3 3 1 3 3	17 3 3 1 3 2 3 8	1 . 2 1 3 2 2 4 .	TA 21 7 12 6 7 2 9 14	Pct .762 .000 .143 .167 .333 .143 .000 .111 .286 .000 .321 Sit Da	Ast	Err 	Set TA 3	Pct .000 .000 .484 1.000 .000 .333 .000 .500 .1.000 .487	SA	3) Se SE 3 1 1 3 2 1 1 2	19 25 TA 12 6 9 10 3 10	2 21 25 Pct .750 .833 .889 .700 1.000 .900 .833 .000 .822 T	2 2 15	3 20 25 RE	1.000 .000 .000 .000 .000 .000 .000 .00	Dig 7 . 3 2 1 2 4 . 1 4 . 24	BS	3-1 1-0 Block BA 1	am r , 0-0 , 0-0 k BE	BHE	Pts 17.5 0.0 4.0 3.5 2.0 5.0 0.0 2.0 5.0 10.5 0.0
At S 1 1 4 7 9 10 13 15 19 21 23 At S	tack By Set tet K E TA Pet Sideout 1 8 7 25 040 14-24 2 13 2 25 440 17-25 3 31 1 4 23 304 14-24 BBYU Benson, Luke Stanley, Jon Haline, Noa Moser, Trent Jullein, Gavin Browne, Kuppono Gant, Ethan Taylor, Teon Ramanis, Miks Teon TEAM Totals Totals 1 tet K E TA Pet Sideout 1 9 6 26 .115 15-20 2 17 4 26 50 17-21 5	58% 68% 58% 1 ② 3 4 5	S 3 3 3 2 3 3 1 3 3	17 3 3 1 3 2 3 8	1 . 2 1 3 2 2 4 .	TA 21 7 12 6 7 2 9 14	Pct .762 .000 .143 .167 .333 .143 .000 .111 .286 .000 .321 Sit Da	Ast		Set TA 3	Pct .000 .000 .484 1.000 .000 .000 .500 .500 .000 .487	SA	3) Se SE 3 1 1 3	19 25 TA 12 6 9 10 1 10	2 21 25 Pct .750 .833 .889 .700 1.000 .900 .833 .000 .822 T	2 2 15	3 20 25 RE	1.000 .000 .000 .000 .000 1.000 1.000 1.000 1.000 1.000 .000	Dig 7 . 3 2 1 2 4	BS	3-1 1-0 Block BA 1	am r , 0-0 , 0-0 k BE	BHE	Pts 17.5 0.0 4.0 3.5 2.0 5.0 0.0 2.0 5.0 10.5 0.0
At S 1 1 4 7 9 10 13 15 19 21 23 At S	tack By Set tet K E TA Pet Sideout 1 8 7 25 040 14-24 2 13 2 25 440 17-25 3 31 1 4 23 304 14-24 BBYU Benson, Luke Stanley, Jon Haline, Noa Moser, Trent Jullein, Gavin Browne, Kuppono Gant, Ethan Taylor, Teon Ramanis, Miks Teon TEAM Totals Totals 1 tet K E TA Pet Sideout 1 9 6 26 .115 15-20 2 17 4 26 50 17-21 5	58% 68% 58% 1 ② 3 4 5	S 3 3 3 2 3 3 1 3 3	17 3 3 1 3 2 3 8	1 . 2 1 3 2 2 4 .	TA 21 7 12 6 7 2 9 14	Pot 7:62	Ast	Err	Set TA 3 . 62 2 1 1 3 2 2 76	Pct .000 .000 .484 11.000 .000 11.000 .500 .000 .487 Smith	SA	3) Se SE 3 1 1 3	19 25 TA 12 6 9 10 3 10	2 21 25 Pct .750 .833 .889 .700 1.000 .900 .833 .000 .822 T	2 2 15	3 20 25 RE	1.000 .000 .000 .000 .000 1.000 .000 1.000 1.000 1.000 1.000 T.000	Dig 7 3 2 1 2 4 1 4 24 LO0	BS	3-1 1-0 Block BA 1	am r , 0-0 , 0-0 k BE	BHE	Pts 17.5 0.0 4.0 3.5 2.0 5.0 0.0 2.0 5.0 10.5 0.0
## 1 4 7 9 10 13 15 19 21 23	tack By Set tet K E TA Pet Sideout 1 8 7 25 040 14-24 2 13 2 25 440 17-25 3 31 1 4 23 304 14-24 BBYU Benson, Luke Stanley, Jon Haline, Noa Moser, Trent Jullein, Gavin Browne, Kuppono Gant, Ethan Taylor, Teon Ramanis, Miks TEAM Totals Text TEAM Totals Totals tack By Set tet K E TA Pct Sideout 1 9 6 26 .115 15-20 2 2 17 4 26 500 17-21 5	58% 68% 58% 1 ② 3 4 5	S 3 3 3 2 3 3 1 3 3	17 3 3 1 3 2 3 8	1 . 2 1 3 2 2 4 .	TA 21 7 12 6 7 2 9 14	Pot 7:62	Ast		Set TA 3 . 62 2 1 1 3 2 2 76	Pct .000 .000 .484 1.000 .000 .000 .500 .500 .000 .487	SA	3) Se SE 3 1 1 3	19 25 TA 12 6 9 10 1 10	2 21 25 Pct .750 .833 .889 .700 1.000 .900 .833 .000 .822 T	2 2 15	3 20 25 RE	1.000 .000 .000 .000 .000 1.000 .000 1.000 1.000 1.000 1.000 T.000	Dig 7 . 3 2 1 2 4	BS	3-1 1-0 Block BA 1	am r , 0-0 , 0-0 k BE	BHE	Pts 17.5 0.0 4.0 3.5 2.0 5.0 0.0 2.0 5.0 10.5 0.0

GAME ONE VS BALL STATE (1/5): 3-0 WIN



GAME THREE @ LOYOLA (1/11): 3-2 WIN



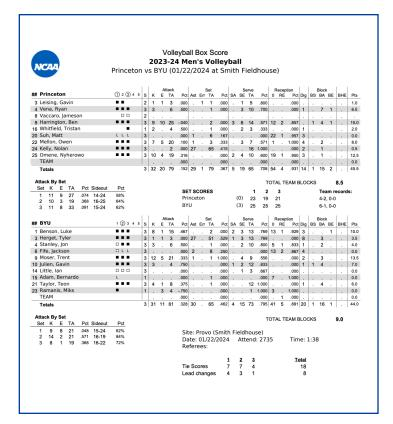
GAME TWO VS BALL STATE (1/6): 3-0 WIN

		olleyball Box So				
NORE	2023	-24 Men's Vo	lleyball			
MCAA	BYU vs Lewis (01/12/2024 at I	Neil Carey	Arena)		
## BYU		ack Set TA Pct Ast Err TA	Pct SA SE	ve Reco	eption E Pct Dig BS	Block B BA BE BHE Pts
1 Benson, Luke	■■□□■ 5 7 5	22 .091 2	.000 2 4	14 .714 9 2	.818 1 .	9.0
3 Herget, Tyler	□■■■ 4 1 .	1 1.000 32 1 64		14 .786	.000 5 .	1 5.5
4 Stanley, Jon	□□■■□52.	11 .182 1 . 1	1.000 1 .	8 1.000 2 1		4 5.0
6 Fife, Jackson 7 Haine, Noa	LLLLL 5	2 .000 9 . 27	.000	000 8 . 5 .800 1 .	1.000 5 .	0.0
9 Moser, Trent	2	2 .000 9 . 27		5 .800 1 . 20 .850	.000 2 .	1 15.5
10 Julien, Gavin	**** 5 8 1	15 .467		11 1.000 1 .		
13 Browne, Kupono	■■□□□ 5 2 4	9222 2		11 .727	.000 2 .	
14 Little, lan	□ 1	000	.000	1 1.000	.000	0.0
15 Adam, Bernardo	LLLLL 5	000 4	.000	000 6 1		0.0
21 Taylor, Teon	5 3 .	7 .429 2		6 1.000	.000 1 .	3 4.5
23 Ramanis, Miks TEAM	■■■■ 5 10 2			12 .667 35 1		1 10.0
	5 47 40	000	.000	000 . 4		0.0 16 . 1 64.0
Totals	5 47 16	113 .274 42 1 111	.3/8 9 18 1	102 .824 62 9	.873 34 .	16 . 1 64.0
Attack By Set				TOTAL	TEAM BLOCKS	8.0
Set K E TA Pct Sideout	Pct	SET SCORES		1 2 3	4 5	Team records:
1 6 6 20 .000 12-24 2 11 6 25 .200 13-25	50% 52%	BYU	(2)	16 23 25	25 13	3-1, 0-0
3 10 2 28 286 13-16	81%	Lewis	(3)	25 25 16	11 15	2-2, 0-0
4 11 1 22 455 10-12	83%					
5 9 1 18 .444 11-15	73%					
## Lewis	1 ② 3 ④⑤ S K E	ack Set TA Pct Ast Err TA	Pct SA SE		eption E Pct Dig BS	Block BA BE BHE Pts
1 Wymoczyl, Piotr	■■■■□ 5 1 .	4 .250 2	.000 . 3	13 .769	.000 2 .	2 2.0
2 Simpson, Tyler	□■21.	2 .500 1		2 .500		
3 Morgan, Tyler	5 2 .	3 .667 37 . 84		19 .947	.000 4 .	1 4.5
4 Paula, Nico 7 Drolsum, Syver		000 6	.000	000 25 2		0.0
9 Roquet, Max	3 . 2	2 -1.000 1 . 2		1 .000 1 2 13 .615 27 1		3 14.5
11 Collins, Ryan	L L L L L 5	37 .100 3	.000 3 5	13 .010 27 1	.504 9 .	3
12 Estrada, Diego	D 1	000 5 . 12	.417 . 1	2 .500		0.0
14 Haber, Daniel	■■■■ 5 15 4	23 .478 1 . 7	.143 1 2	11 .818 18 3	.857 4 .	1 16.5
17 Sack, Michael	■■■■ 5 4 2	9 .222 . 1 2	.000 . 2	10 .800	.000	3 5.5
20 DeGraaf, Nathan	□ 1 . 2	3667 1	.000	000	.000	0.0
22 Davis, John	□ 1	000 1	.000	000 1 .		0.0
23 Prayer, Christian TEAM	5 14 8		.500 3 5		1.000 4 .	2 18.0
TEAM Totals	5 47 24	000	.000	000 . 1 92 .772 75 9		12 62.0
	-1 24					
Attack By Set Set K E TA Pct Sideout	Det.			TOTAL	TEAM BLOCKS	6.0
Set K E TA Pct Sideout 1 12 2 19 .526 13-17	Pct 76%					
1 12 2 19 .526 13-17 2 12 5 24 .292 13-23	76% 56%	Site: Romeo				
	52%	Date: 01/12/		nd: 900	Time: 2:23	
3 8 9 28036 13-25	37%	Referees: Jos		on, Krystian	Krzyzak, Zac	chary Wiles,
3 8 9 28036 13-25 4 6 6 25 .000 9-24		Philip Cough			Total	
3 8 9 28036 13-25	84%					
3 8 9 28036 13-25 4 6 6 25 .000 9-24	84%	Tie Scores	1 2 4 3	3 4 5	22	

GAME FOUR @ LEWIS (1/13): 3-2 LOSS

						eyba																	
			20	23	3-24	1 M	en'	's '	Vol	ley	ba	Ш											
NC44 BYU	vs UC Sa	an	ta I	Bai	rbai	ra ((1/	19	/20:	24 a	at I	Rol	o G	vmn	as	ium	1)						
														,			,						
					ttack											ecepti				Block			
## BYU	1 ② 3 ④ 5	s	к		TA	Pct	Ast		Set TA	Pct	SA	SE	erve TA	Pct		RE		Dig		BA		BHE	Pts
1 Benson, Luke	••	2			11	.727	1			1.000		2	8	.750	12	2	.857	4		1	1		8.5
3 Herget, Tyler		4		1	3	333	45	1	83	.542	1	1	16	.938			.000	9		1		1	1.5
4 Stanley, Jon 6 Fife, Jackson		4				.000				.000			4	1.000			.000						0.0
9 Moser, Trent		4		4	41	.439				.000	1	4	15	.733	15		.750	6		2			24.0
10 Julien, Gavin		4		1	9	.444		1	2	.000	1	*		1.000	13	5	.000		i	3	1		7.5
13 Browne, Kupono		4		5	20	.150	1		3	.333	4	4	22	.818	i.	1	.000	6					12.0
14 Little, lan	000	3		i.		.000	i	i		.000	i	2	5	.600	i		.000		i.	i			0.0
15 Adam, Bernardo		4				.000	1		7	.143				.000	23		1.000						0.0
21 Taylor, Teon		4		1		.429				.000		2	6	.667		1	.000		2				6.0
23 Ramanis, Miks	••	2	2	4	10	200	1		3	.333		1	8	.875	14	1	.933	4					2.0
TEAM		l.				.000				.000				.000			.000						0.0
Totals		4	49	16	101	.327	49	2	99	.495	7	16	96	.833	64	10	.865	34	2	7	2	1	61.5
Attack By Set														-	от,	AL TE	A & A E		ove			5.5	
Set K E TA Pct Sideout	Pct																	LO	JNO	_			
1 13 7 28 .214 19-27	70%					BY	TSC	OR	ES			(3)	28			3	4 25				m re	cord	s:
2 9 6 26 .115 15-24	62%								Barb			(1)	28				25 20				0-0		
3 12 1 24 .458 14-23 4 15 2 23 .565 16-20	60% 80%					UC	Jai	ita i	Daib	ara		(1)	20	25	-		20			2-4,	0-0		
4 15 2 23 .565 16-20	80%																						
## UC Santa Barbara	①2345	s	ĸ		ttack	Pet	Ast		Set TA	Det	SA	SE	erve TA	Pct		ecepti RE	ion Pct	Dia		Block BA		BHE	Pts
1 Glenn, Jaden	LLLL	4		_							-				Ť				-	-			
2 Bianchi, Geste		4	24	5	48	.396				.000	3	6	17	.647			.000	3		3	1	i.	28.5
5 Bruening, George		4	8	4	14	.286				.000		2	12	.833	27	5	.844	6		8			12.0
6 Walmer, Jack		4	1	1	3	.000	45	1	98	.459	1	5	16	.688			.000	5		2	1	1	3.0
7 Coordt, Ben		1			2	.500				.000	2		4	1.000	5		1.000						3.0
8 Collins, Sam	000	3				.000				.000	1	1	4	.750			.000						1.0
11 Lang, Dominic		1	. 8			.000				.000	1	1	1	.000			.000			2			10.0
12 Kane, Patrick 15 Johnson, Dain		4		5		.130			1	.000	1	3	20 8	.850	16	2	.889	6		8		1	6.0
16 Aruya, Josh		4			11	.007			1	.000	2	2		1.000			.000		1	5	2		9.5
17 Wallace, Joe	LLLL	4				.000	3		6	.500			- 1	.000	25		1.000	8	Ľ				0.0
24 Loncar, Owen		1		i.	Ė	.000		Ė		.000	Ė	Ċ	1	1.000		i.	.000		i.	ė	ċ	i.	0.0
TEAM		Г				.000				.000				.000			.000						0.0
Totals		4	48	18	104	.288	48	1	106	.453	10	20	94	.787	73	7	.912	28	1	28	4	2	73.0
Attack By Set Set K E TA Pct Sideout	Pct													Т	OTA	AL TE	AM E	LO	CKS		1	5.0	
1 13 5 29 .276 18-27	66%																						
2 11 2 20 .450 16-20	80%													Rob (20				
3 13 8 30 .167 13-24	54%									2024				: 642			Fime				1.0		
4 11 3 25 .320 16-25	64%						tere ba	ees	. bul	con	rul	ner,	261	rgio C	on	zaie	2, 10	m	UIID	dIII	, LII	iase	У
						Co	Ja					2	3	4			т	otal					
						Tie	Sc	ores	s	1		ō	6	7			- 15	27					
						Le	ad c	han	nges	4	ļ	0	- 1	1				6					

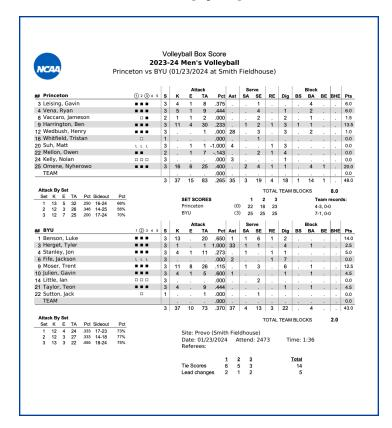
GAME FIVE AT UCSB (1/19): 3-1 WIN



GAME 7 VS PRINCETON (1/22): 3-0 WIN

				٧	'olle	yba	II E	Sox S	core													
			20	23	-24	Me	en'	s V	lley	ba	II											
NCAA)	BYU vs UC	San										G	vmn	as	ium	1)						
	510 15 00	Jui		Ju.	Du.	٠,٠	-,.	-0,2	··		100	_	,	us		.,						
## BYU	① 2 ③	4 5 S	ĸ		tack TA	Pct	Δet	Set Err T	. Prt	SΔ	Se SE	rve TA	Pct		ecept RE		Dia		Block		BHE	Pts
1 Benson, Luke		1	1	_	.,,	.000	7101		.000	0,1	1	2	.500	Ť	1112	.000	Ung			-		0.0
3 Herget, Tyler		3	1	2	3		40	. 6		2		14	1.000	i	i	.000	5		1	i.		3.5
4 Stanley, Jon	000	3				.000			.000			3	1.000	3		1.000						0.0
6 Fife, Jackson	LLL	3																				
9 Moser, Trent		3	14		23	.522	2	. 2			5	9		14	1	.933			2			15.
10 Julien, Gavin		3	2		3	.667		. 1	.000		3	9	.667			.000			5			4.5
13 Browne, Kupono	000	3	10	3		.412	1					14	.571			.000	3		5	1		13.
14 Little, Ian 15 Adam, Bernardo	111	3				.000			.000	1	1	6	.833	21		.000	3					0.0
21 Taylor, Teon		3	6	÷	8	.750			.000	i.	2	8	.750			.000	3		2		i	7.0
23 Ramanis, Miks		3		4		.391	1	. 4			3		.727		1	.941	4	l i				13.
TEAM						.000			.000				.000			.000		i.	i.	i.		0.0
Totals		3	46	11	77	.455	44	1 7	.564	4	21	76	.724	54	3	.947	18		15	1		57.
Attack By Set													T	ATC	AL TE	EAM B	LO	CKS			7.5	
	Sideout Pct					SE	T SC	ORES				1	2		3				Tea	am n	ecord	s:
1 13 3 22 .455 2 18 5 30 .433	17-23 73% 19-21 90%					BYU	J				(3)	25	25	2	7				5-1	, 0-0		
3 15 3 25 .480	18-25 72%					UC	Sar	ita Ba	rbara		(0)	23	20	2	5				2-5	, 0-0		
0 10 0 20 .400	10-25 72.0																					
## UC Santa Barbara					tack			Set				rve			ecept				Block			
	1 ② 3		K		TA			Err T.		SA	SE	TA	Pct		RE			BS	ВА	BE	BHE	Pts
1 Glenn, Jaden 2 Bianchi, Geste	LLL	3	7			.000		. 1	.000	1			.000	6		1.000	1		2			0.0
3 Birg, Owen	- 55	2	6		15	.333		. 1	.000	1	2	12	.833	17	1	.000	1 2		2	1		9.0
					13					·	2	5	.600	9	1	.900	1		1			5.5
5 Bruening, George 6 Walmer, Jack		3	5		1	.077		1 6			2	12	833			.000	2		2	1		1.0
6 Walmer, Jack 7 Coordt, Ben		3		1			29	1 6		Ī.	2	12	.833	7	1	.000	1	1	2	1		1.0 5.0
6 Walmer, Jack	•••	3				.000	29	1 6	.468	Ī.						.000 .875		1	2	1		
6 Walmer, Jack 7 Coordt, Ben	•	3	2	1	5	.000	29	1 6	.468	Ī.		5	.800			.875		1		1		5.0
6 Walmer, Jack 7 Coordt, Ben 8 Collins, Sam 11 Lang, Dominic 12 Kane, Patrick		3 1 1 2 2	2	1	5	.000 .200 .000	29	1 6	.000 .000	Ī.		5 1 4	.800 1.000		1	.875 .000	1	1		1		5.0
6 Walmer, Jack 7 Coordt, Ben 8 Collins, Sam 11 Lang, Dominic 12 Kane, Patrick 15 Johnson, Dain		3 1 1 2 2 3	2	1	5 9	.000 .200 .000 .000 .222 .000	29	1 6	.000 .000 .000 .000 .000	2	1	5 1 4 3 8	.800 1.000 1.000 1.000 .625	7	1	.875 .000 .000 .833 .000	1	1	2	1		5.0 0.0 0.0 3.0 0.0
6 Walmer, Jack 7 Coordt, Ben 8 Collins, Sam 11 Lang, Dominic 12 Kane, Patrick 15 Johnson, Dain 16 Aruya, Josh		3 1 1 2 2 3 3	2	1	5 9	.000 .200 .000 .000 .222 .000 .833	29	1 6	.468 .000 .000 .000 .000 .000	2	1	5 1 4 3	.800 1.000 1.000 1.000 .625 .833	7 5	1	.875 .000 .000 .833 .000	1 1	1	2 4	1		5.0 0.0 3.0 0.0 8.0
6 Walmer, Jack 7 Coordt, Ben 8 Collins, Sam 11 Lang, Dominic 12 Kane, Patrick 15 Johnson, Dain 16 Aruya, Josh 17 Wallace, Joe		3 1 1 2 2 3 3 3	3 . 5 .	1	5 9 1 6	.000 .200 .000 .000 .222 .000 .833	29	1 6	.000 .000 .000 .000 .000 .000	2	1	5 1 4 3 8 6	.800 1.000 1.000 1.000 .625 .833	7	1	.875 .000 .000 .833 .000 .000	1 1 1 4					5.0 0.0 3.0 0.0 8.0 0.0
6 Walmer, Jack 7 Coordt, Ben 8 Collins, Sam 11 Lang, Dominic 12 Kane, Patrick 15 Johnson, Dain 16 Aruya, Josh 17 Wallace, Joe 24 Loncar, Owen		3 1 1 2 2 3 3	2	1	5 9 1 6	.000 .200 .000 .000 .222 .000 .833 .000 100	29	1 6	2 .468 .000 .000 .000 .000 .000 .000	2	1	5 1 4 3 8 6	.800 1.000 1.000 1.000 .625 .833 .000 1.000	7 5	1	.875 .000 .000 .833 .000 .000 1.000	1 1					5.0 0.0 3.0 0.0 8.0 0.0 4.0
6 Walmer, Jack 7 Coordt, Ben 8 Collins, Sam 11 Lang, Dominic 12 Kane, Patrick 15 Johnson, Dain 16 Aruya, Josh 17 Wallace, Joe 24 Loncar, Owen TEAM		3 1 1 2 2 3 3 3 1	3 . 5 . 4 .	1	5 9 1 6	.000 .200 .000 .000 .222 .000 .833 .000 100	29	1 6	2 .468 .000 .000 .000 .000 .000 .000	2	1	5 1 4 3 8 6 5	.800 1.000 1.000 1.000 .625 .833 .000 1.000	7 5 7	1	.875 .000 .000 .833 .000 .000 1.000 .000	1 1	1	4	1		5.0 0.0 3.0 0.0 8.0 0.0 4.0 0.0
6 Walmer, Jack 7 Coordt, Ben 8 Collins, Sam 11 Lang, Dominic 12 Kane, Patrick 15 Johnson, Dain 16 Aruya, Josh 17 Wallace, Joe 24 Loncar, Owen		3 1 1 2 2 3 3 3 1	3 . 5 .	1	5 9 1 6	.000 .200 .000 .000 .222 .000 .833 .000 100	29	1 6	2 .468 .000 .000 .000 .000 .000 .000	2	1	5 1 4 3 8 6 5	.800 1.000 1.000 1.000 .625 .833 .000 1.000	7 5 7	1	.875 .000 .000 .833 .000 .000 1.000	1 1	1				5.0 0.0 3.0 0.0 8.0 0.0 4.0
6 Walmer, Jack 7 Coordt, Ben 8 Collins, Sam 11 Lang, Dominic 12 Kane, Patrick 15 Johnson, Dain 16 Aruya, Josh 17 Wallace, Joe 24 Loncar, Owen TEAM Totals		3 1 1 2 2 3 3 3 1	3 . 5 . 4 .	1	5 9 1 6	.000 .200 .000 .000 .222 .000 .833 .000 100	29	1 6	2 .468 .000 .000 .000 .000 .000 .000	2	1	5 1 4 3 8 6 5	.800 1.000 1.000 1.000 .625 .833 .000 1.000 .000	7 5	1 4	.875 .000 .000 .833 .000 .000 1.000 .000 .000	1 1 4 1	1	4	1		5.0 0.0 3.0 0.0 8.0 0.0 4.0 0.0
6 Walmer, Jack 7 Coordt, Ben 8 Collins, Sam 11 Lang, Dominic 12 Kane, Patrick 15 Johnson, Dain 16 Aruya, Josh 17 Wallace, Joe 24 Loncar, Owen TEAM Totals Attack By Set		3 1 1 2 2 3 3 3 1	3 . 5 . 4 .	1	5 9 1 6	.000 .200 .000 .000 .222 .000 .833 .000 100	29	1 6	2 .468 .000 .000 .000 .000 .000 .000	2	1	5 1 4 3 8 6 5	.800 1.000 1.000 1.000 .625 .833 .000 1.000 .000	7 5	1 4	.875 .000 .000 .833 .000 .000 1.000 .000	1 1 4 1	1	4	1		5.0 0.0 3.0 0.0 8.0 0.0 4.0 0.0
6 Walmer, Jack 7 Coordt, Ben 8 Collins, Sam 11 Lang, Dominic 12 Kane, Patrick 15 Johnson, Dain 16 Aruya, Josh 17 Wallace, Joe 24 Loncar, Owen TEAM Totals Attack By Set		3 1 1 2 2 3 3 3 1	3 . 5 . 4 .	1	5 9 1 6	.000 .200 .000 .000 .222 .000 .833 .000 100 .000	29	1 6	2 .468 .000 .000 .000 .000 .000 .000 .000 .0	2	1	5 1 4 3 8 6 5	.800 1.000 1.000 1.000 .625 .833 .000 1.000 .000	7	1 	.875 .000 .000 .833 .000 .000 1.000 .000 .000	1 1 1 	1	4	1		5.0 0.0 3.0 0.0 8.0 0.0 4.0 0.0
6 Walmer, Jack 7 Coordt, Ben 8 Collins, Sam 11 Lang, Dominic 12 Kane, Patrick 15 Johnson, Dain 16 Aruya, Josh 17 Wallace, Joe 24 Loncar, Owen TEAM Totals Attack By Set Set K E TA Pet 1 14 5 26 346 2 6 2 19 211	Sideout Pct 17-25 68%	3 1 1 2 2 3 3 3 1	3 . 5 . 4 .	1	5 9 1 6	.000 .200 .000 .000 .222 .000 .833 .000 100 .000	29 	1 6	2 .468 .000 .000 .000 .000 .000 .000 .000 .0	2	1 	5 1 4 3 8 6 5	.800 1.000 1.000 1.000 .625 .833 .000 1.000 .000 .826	7 	1	.875 .000 .000 .833 .000 .000 1.000 .000 .927	1	1	4	1		5.0 0.0 3.0 0.0 8.0 0.0 4.0 0.0
6 Walmer, Jack 7 Coordt, Ben 8 Collins, Sam 11 Lang, Dominic 12 Kane, Patrick 15 Johnson, Dain 16 Aruya, Josh 17 Wallace, Joe 24 Loncar, Owen TEAM Totals Attack By Set Set K E TA Pct 1 14 5 26 346 2 6 2 19 211	Sideout Pct 17-25 68%	3 1 1 2 2 3 3 3 1	3 . 5 . 4 .	1	5 9 1 6	.000 .200 .000 .000 .222 .000 .833 .000 100 .000	29 	1 6	2 .468 .000 .000 .000 .000 .000 .000 .000 .0	2 	1 	5 1 4 3 8 6	.800 1.000 1.000 1.000 .625 .833 .000 1.000 .000 .826	7 	1 1 1	.875 .000 .000 .833 .000 .000 .000 .000 .927 EAM B	1	1 2 CKS	4	1		5.0 0.0 3.0 0.0 8.0 0.0 4.0 0.0
6 Walmer, Jack 7 Coordt, Ben 8 Collins, Sam 11 Lang, Dominic 12 Kane, Patrick 15 Johnson, Dain 16 Aruya, Josh 17 Wallace, Joe 24 Loncar, Owen TEAM Totals Attack By Set Set K E TA Pet 1 14 5 26 346 2 6 2 19 211	Sideout Pct 17-25 68%	3 1 1 2 2 3 3 3 1	3 . 5 . 4 .	1	5 9 1 6	.000 .200 .000 .000 .222 .000 .833 .000 100 .000	29 	1 6	2 .468 .000 .000 .000 .000 .000 .000 .000 .0	2 	1 	5 1 4 3 8 6	.800 1.000 1.000 1.000 .625 .833 .000 1.000 .000 .826	7 	1 1 1	.875 .000 .000 .833 .000 .000 .000 .000 .927 EAM B	1	1 2 CKS	4	1		5.0 0.0 3.0 0.0 8.0 0.0 4.0 0.0
6 Walmer, Jack 7 Coordt, Ben 8 Collins, Sam 11 Lang, Dominic 12 Kane, Patrick 15 Johnson, Dain 16 Aruya, Josh 17 Wallace, Joe 24 Loncar, Owen TEAM Totals Attack By Set Set K E TA Pet 1 14 5 26 346 2 6 2 19 211	Sideout Pct 17-25 68%	3 1 1 2 2 3 3 3 1	3 . 5 . 4 .	1	5 9 1 6	.000 .200 .000 .000 .222 .000 .833 .000 100 .000	29 	1 6	2 .468 .000 .000 .000 .000 .000 .000 .000 .0	2 	1 	5 1 4 3 8 6	.800 1.000 1.000 1.000 .625 .833 .000 1.000 .000 .826	7 	1 1 1	.875 .000 .000 .833 .000 .000 1.000 .000 .927 EAM B	1	1 2 CKS	4	1		5.0 0.0 3.0 0.0 8.0 0.0 4.0 0.0
6 Walmer, Jack 7 Coordt, Ben 8 Collins, Sam 11 Lang, Dominic 12 Kane, Patrick 15 Johnson, Dain 16 Aruya, Josh 17 Wallace, Joe 24 Loncar, Owen TEAM Totals Attack By Set Set K E TA Pet 1 14 5 26 346 2 6 2 19 211	Sideout Pct 17-25 68%	3 1 1 2 2 3 3 3 1	3 . 5 . 4 .	1	5 9 1 6	.000 .200 .000 .000 .222 .000 .833 100 .000 .250	29 	1 6	2 .468 .000 .000 .000 .000 .000 .000 .000 .0	2	1	5 1 4 3 8 6 5 69	.800 1.000 1.000 1.000 .625 .833 .000 1.000 .826 Tri	7 	1 1 1	.875 .000 .000 .833 .000 .000 .000 .000 .927 EAM B sium Time urst,	1 1 1 1 1 1 1 1 1 1 1 1 1 1 1 1 1 1 1	1 2 CKS	4	1		5.0 0.0 3.0 0.0 8.0 0.0 4.0 0.0

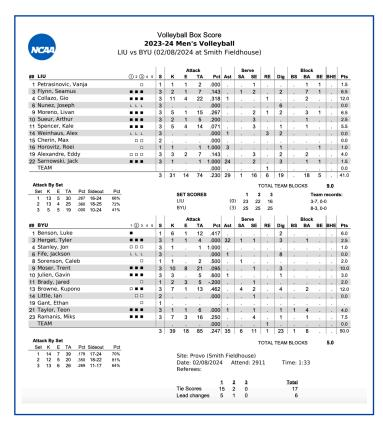
GAME SIX AT UCSB (1/20): 3-0 WIN



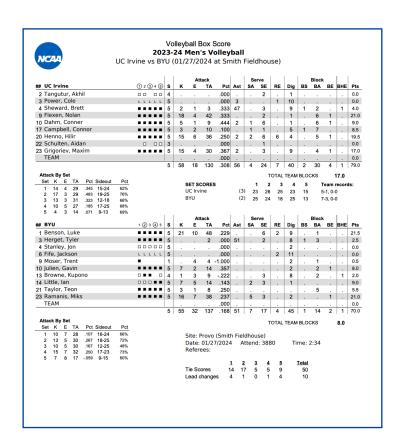
GAME 8 VS PRINCETON (1/23): 3-0 WIN

			Vc	lleyt	oall Bo	x Scor	е										
		202	23-	24 I	Men's	Volle	yba	Ш									
NCAA	UC Irv	ine vs B	'U (01/2	26/202	4 at S	miti	h Fi	eld	hou	se)						
## UC Irvine		①2345	s	к	Attac		at As		Sen	/e SE	RE	Dig	BS	Block BA	RE	вне	Pi
2 Tangutur, Akhil		00	2			00				OL.	- NL		- 50	-	-		0.
3 Power, Cole		LLLL	4			00				i		10		1	i	i	0.
4 Sheward, Brett			4			3 -1.00						5		- '			0.
9 Flexen, Nolan			4	12		32 .12			3	4	÷	5	1	2	2	i.	17
10 Dahm, Conner			4	5	-	10 .40			4	3		3		2	-		10
17 Campbell, Connor			4	7		12 .50			1	1		2	i.	3	÷	i	9.
20 Henno, Hilir			4	20		38 .50			1	4	2	6				1	21
22 Schulten, Aidan		п п	1			00		_			-				i	i.	0.
23 Grigoriev, Maxim			4	16		32 .21			:	6	•	10	1	3	2		18
TEAM			Ė			00					i.		i i		Ť.	i.	0.
			4	60		27 .29			9	18	2	41	2	11	4	1	76
				•••			., .,										
Attack By Set Set K E TA Pct Sideout	Pct									T	OTAL	TEAM	BLO	CKS		7.5	
1 16 7 34 .265 13-24	54%				SET SCO				1	2	3	4				ecore	ds:
2 20 4 33 .485 21-26	80%				JC Irvine			(3)	22	27	25	25			-1, 0-0		
3 13 6 34 206 12-18	66%			E	BYU			(1)	25	25	18	20		7-	2, 0-0)	
4 11 6 26 .192 13-21	61%																
					Attac		I.		Sen			l		Block			
		1 ② 3 ④ 5	s	к	Ε.	TA P	et As	-	SA	SE	RE	Dig	BS	ВА		вне	-
1 Benson, Luke			4	10	E :	TA P	0 .		5A	SE	RE 1	6	BS	BA	BE		13
3 Herget, Tyler		::::	4	10 1	3 :	TA Po 28 .25 3 .33	0 .	7		8 2	1	6		6 1			13.
1 Benson, Luke 3 Herget, Tyler 4 Stanley, Jon			4 4 4	10 1 1	3 :	TA Po 28 .25 3 .33 1 1.00	0 . 3 37 0 .	7	1	SE	1	6 6 2		BA			13.
1 Benson, Luke 3 Herget, Tyler 4 Stanley, Jon 6 Fife, Jackson		::::	4 4 4	10 1 1	3 :	TA Po 28 .25 3 .33 1 1.00 1 .00	0 3 37 0 0 2	7	1	8 2	1	6 6 2 7		6 1			13. 1.: 2.:
1 Benson, Luke 3 Herget, Tyler 4 Stanley, Jon 6 Fife, Jackson 9 Moser, Trent			4 4 4 4	10 1 1	3 : 	TA Po 28 .25 3 .33 1 1.00 1 .00 40 .27	0 3 37 0 0 2 5 1	7	1	8 2	1	6 6 2 7 8		6 1			13. 1.5 2.0 0.0
1 Benson, Luke 3 Herget, Tyler 4 Stanley, Jon 6 Fife, Jackson 9 Moser, Trent 10 Julien, Gavin			4 4 4 4 4	10 1 1 15 6	3 : 4 · 4 · 2	TA Po 28 .25 3 .33 1 1.00 1 .00 40 .27 11 .36	0 3 37 0 0 2 5 1 4 .	7		8 2	1	6 6 2 7 8 1		6 1 5			13. 1.3 2.0 0.0 18. 7.0
1 Benson, Luke 3 Herget, Tyler 4 Stanley, Jon 6 Fife, Jackson 9 Moser, Trent 10 Julien, Gavin 13 Browne, Kupono			4 4 4 4 4 4 3	10 1 1 15 6	3 : 4 · 4 · 2	TA Po 28 .25 3 .33 1 1.00 1 .00 40 .27 11 .36 250	0 . 3 37 0 . 0 2 5 1 4 .	7		8 2 2	1	6 6 2 7 8 1		6 1			13. 1.3 2.0 0.0 18. 7.0
1 Benson, Luke 3 Herget, Tyler 4 Stanley, Jon 6 Fife, Jackson 9 Moser, Trent 10 Julien, Gavin 13 Browne, Kupono 14 Little, Ian			4 4 4 4 4 3 1	10 1 1	E 3	TA Po 28 .25 3 .33 1 1.00 1 .00 40 .27 11 .36 250	0 . 3 37 0 . 0 2 5 1 4 . 0 .	7		8 2	3	6 6 2 7 8 1 2		BA 6 1			13. 1.5 2.0 18. 7.0 0.5 0.5
1 Benson, Luke 3 Herget, Tyler 4 Stanley, Jon 6 Fife, Jackson 9 Moser, Trent 10 Julien, Gavin 13 Browne, Kupono 14 Little, Ian 15 Adam, Bernardo			4 4 4 4 4 3 1	10 1 1	4 · · · · · · · · · · · · · · · · · · ·	TA Po 28 .25 3 .33 1 1.000 1 .000 40 .27 11 .36 25000	0 . 3 37 0 . 0 2 5 1 4 . 0 .	7	1	8 2	1	6 6 2 7 8 1 2		BA 6 1			13. 1.3 2.0 0.1 18. 7.0 0.1 0.1
1 Benson, Luke 3 Herget, Tyler 4 Stanley, Jon 6 Fife, Jackson 9 Moser, Trent 10 Julien, Gavin 13 Browne, Kupono 14 Little, Ian 15 Adam, Bernardo 21 Taylor, Teon			4 4 4 4 4 3 1 1	10 1 1	E 3 :	TA P. 228 .25 .3 .33 .1 1.00 .1 .00 .40 .27 .11 .36 .2 .500000 .8 .50	0 . 3 37 0 . 0 2 5 1 4 . 0 . 0 .	7		8 2	1	6 6 2 7 8 1 2		BA 6 1			13. 1.3 2.0 0.0 18. 7.0 0.0 0.0 9.0
1 Benson, Luke 3 Herget, Tyler 4 Stanley, Jon 6 Fife, Jackson 9 Moser, Trent 10 Julien, Gavin 13 Browne, Kupono 14 Little, Ian 15 Adam, Bernardo 21 Taylor, Teon 23 Ramanis, Miks			4 4 4 4 4 3 1	10 1 1	8 3	TA P. 228 .25 3 .33 1 1.00 1 .00 40 .27 11 .36 2 -500000 8 .50	0	7		SE 8 2	1	6 6 2 7 8 1 2		BA 6 1			13. 1.: 2.0 0.: 18. 7.: 0.: 0.: 0.: 9.: 7.:
1 Benson, Luke 3 Herget, Tyler 4 Stanley, Jon 6 Fife, Jackson 9 Moser, Trent 10 Julien, Gavin 13 Browne, Kupono 14 Little, Ian 15 Adam, Bernardo 21 Taylor, Teon			4 4 4 4 4 4 3 1 1 1 4 3	10 1 1 15 6	8 3 4 2 1 1 1 3	TA P. 28 .25 3 .33 1 1.00 1 .00 40 .27 11 .36 2 -5000 8 .50 18 .16	0 .3 37 0 . 0 . 2 5 1 4 . 0 . 0 . 0 . 0 . 7 . 0 0 0 0 0 0 0 0 0	7	5A 	SE 8 2	1	6 6 2 7 8 1 2		BA 6 1			13. 1.3 2.0 0.1 18. 7.1 0.0 0.0 9.1 7.0
1 Benson, Luke 3 Herget, Tyler 4 Stanley, Jon 6 Fife, Jackson 9 Moser, Trent 10 Julien, Gavin 13 Browne, Kupono 14 Little, Ian 15 Adam, Bernardo 21 Taylor, Teon 23 Ramanis, Miks			4 4 4 4 4 3 1 1	10 1 1	8 3 4 2 1 1 1 3	TA P. 28 .25 3 .33 1 1.00 1 .00 40 .27 11 .36 2 -5000 8 .50 18 .16	0	7		SE 8 2	1	6 6 2 7 8 1 2		BA 6 1			Ptt 13. 1.3 2.1 0.0 18. 7.0 0.0 0.0 9.1 7.1 0.1 58.
1 Benson, Luke 3 Herget, Tyler 4 Staniey, Jon 6 Fife, Jackson 9 Moser, Trent 10 Julien, Gavin 13 Browne, Kupono 14 Little, Jan 15 Adam, Bernardo 21 Taylor, Teon 23 Ramanis, Miks TEAM Attack By Set			4 4 4 4 4 4 3 1 1 1 4 3	10 1 1 15 6	8 3 4 2 1 1 1 3	TA P. 28 .25 3 .33 1 1.00 1 .00 40 .27 11 .36 2 -5000 8 .50 18 .16	0 .3 37 0 . 0 . 2 5 1 4 . 0 . 0 . 0 . 0 . 7 . 0 0 0 0 0 0 0 0 0	7	5A 	SE 8 2	1	6 6 2 7 8 1 2		BA 6 1			13. 1.3 2.0 0.1 18. 7.1 0.0 0.0 9.1 7.0
1 Benson, Luke 3 Herget, Tyler 4 Stanley, Jon 6 Fife, Jackson 9 Moser, Trent 10 Julien, Gavin 13 Browne, Kupono 14 Little, Ian 15 Adam, Bernardo 21 Taylor, Teon 23 Ramanis, Miks TEAM Attack By Set Set K E TA Pct Sideout			4 4 4 4 4 4 3 1 1 1 4 3	10 1 1 15 6	8 3 4 2 1 1 1 3	TA P. 28 .25 3 .33 1 1.00 1 .00 40 .27 11 .36 2 -5000 8 .50 18 .16	0 .3 37 0 . 0 . 2 5 1 4 . 0 . 0 . 0 . 0 . 7 . 0 0 0 0 0 0 0 0 0	7	5A 	SE 8 2	1	6 6 2 7 8 1 2		BA 6 1			13. 1.3 2.0 0.1 18. 7.1 0.0 0.0 9.1 7.0
1 Benson, Luke 3 Herget, Tyler 4 Staniey, Jon 6 Fife, Jackson 9 Moser, Trent 10 Julien, Gavin 11 Browne, Kupono 14 Little, Jan 15 Adam, Bernardo 21 Taylor, Teon 23 Ramanis, Miks TEAM Attack By Set Set K E TA 5 J 28 321 1423	60%		4 4 4 4 4 4 3 1 1 1 4 3	10 1 1	3 :	TA P. 28 .25 3 .33 1 1.00 1 .00 40 .27 11 .36 2 -5000 8 .50 18 .16	0	7	5A	8 2	1	6 6 2 7 8 1 2		BA 6 1			13. 1.3 2.0 0.1 18. 7.1 0.0 0.0 9.1 7.0
1 Benson, Luke 3 Herget, Tyler 4 Stanley, Jon 6 Fife, Jackson 9 Moser, Trent 10 Julien, Gavin 13 Browne, Kupono 14 Little, Ian 15 Adam, Bernardo 21 Taylor, Teon 23 Ramanis, Miks TEAM Attack By Set Set K E TA 1 12 3 28 21 31 12 23 28 21 31 22 545 20-26	60% 76%		4 4 4 4 4 4 3 1 1 1 4 3	10 1 1	3 :	TA Policy	0	7 Dieldh		8 2	1	6 6 2 7 8 1 2 2		BA 6 1			13. 1.3 2.0 0.1 18. 7.1 0.0 0.0 9.1 7.0
1 Benson, Luke 3 Herget, Tyler 4 Staniey, Jon 6 Fife, Jackson 9 Moser, Trent 10 Julien, Gavin 11 Browne, Kupono 14 Little, Jan 15 Adam, Bernardo 21 Taylor, Teon 23 Ramanis, Miks TEAM Attack By Set Set K E TA 5 J 28 321 1423	60%		4 4 4 4 4 4 3 1 1 1 4 3	10 1 1 1 15 6	3 :	TA Policy Property Pr	0	7 Dieldh		8 2	1	6 6 2 7 8 1 2 2		BA 6 1			13. 1.3 2.0 0.1 18. 7.1 0.0 0.0 9.1 7.0
1 Benson, Luke 3 Herget, Tyler 4 Stanley, Jon 6 Fife, Jackson 9 Moser, Trent 10 Julien, Gavin 13 Browne, Kupono 14 Little, Jan 15 Adam, Bernardo 21 Taylor, Teon 23 Ramanis, Miks TEAM Attack By Set Set K E TA 1 12 3 28 321 14/23 2 13 1 22 548 20-26 3 9 5 36 :111 12/25 61.	60% 76% 48%		4 4 4 4 4 4 3 1 1 1 4 3	10 1 1 1 15 6	E 3 :	TA Policy Property Pr	0	7 ieldh Atte	1 1	8 2	1	6 6 6 2 7 8 1 2	1 1 BLOG	BA 6 1			13. 1.3 2.0 0.1 18. 7.1 0.0 0.0 9.1 7.0
1 Benson, Luke 3 Herget, Tyler 4 Stanley, Jon 6 Fife, Jackson 9 Moser, Trent 10 Julien, Gavin 13 Browne, Kupono 14 Little, Jan 15 Adam, Bernardo 21 Taylor, Teon 23 Ramanis, Miks TEAM Attack By Set Set K E TA 1 12 3 28 321 14/23 2 13 1 22 548 20-26 3 9 5 36 :111 12/25 61.	60% 76% 48%		4 4 4 4 4 4 3 1 1 1 4 3	10 1 1 1	E 3 :	TA Policy Property Pr	0	7 Dieldh		8 2	1	6 6 6 2 7 8 1 2		BA 6 1			13. 1.3 2.0 0.1 18. 7.1 0.0 0.0 9.1 7.0

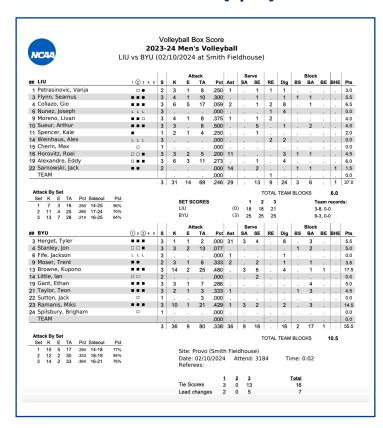
GAME 9 VS UC IRVINE (1/26): 3-1 LOSS



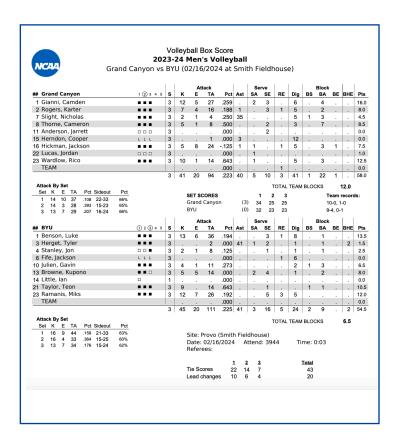
GAME 11 VS LONG ISLAND (2/8): 3-0 WIN



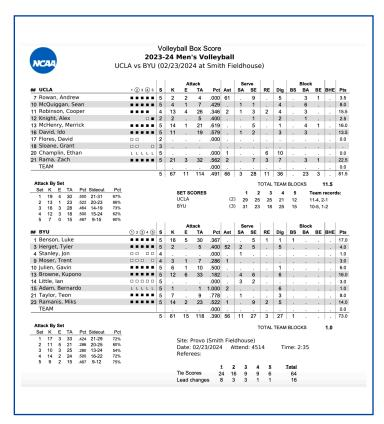
GAME 10 VS UC IRVINE (1/27): 3-2 LOSS



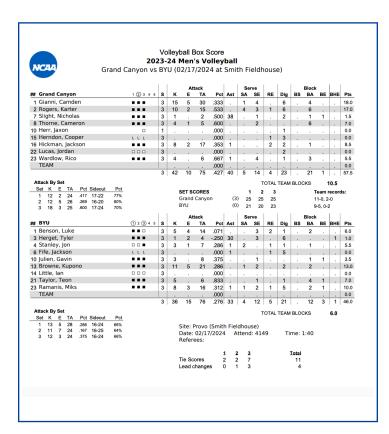
GAME 12 VS LIU (2/10): 3-0 WIN



GAME 13 VS GCU (2/16): 3-0 LOSS



GAME 16 VS UCLA (2/23): 3-2 WIN



GAME 14 VS GCU (2/17): 3-0 LOSS

		Vo	lleyb	all E	Sox S	core										
	202				s Vo											
NCAA)	UCLA vs BYU	(02	2/24	/202	4 at	Smit	h Fi	eldh	ouse	<u>e</u>)						
		,														
		1		ΔH	ack			Ser	rve		1		Block	,	1 1	
## UCLA	1 ② 3 ④ 5	s	ĸ	E	TA	Pct	Ast	SA	SE	RE	Dig	BS	BA		BHE	Pts
7 Rowan, Andrew		5	1		3	.333	41		6		5	1	2			3.0
9 Genis, Guy	□■■	3	3		5	.600					3		2	1		4.0
10 McQuiggan, Sean		4	3	1	6	.333		2	1		1		2			6.0
11 Robinson, Cooper		5	9	5	25	.160		2	5	1	6		1			11.5
12 Knight, Alex	0111	4		2	4	500	1			1	5		1			0.5
13 McHenry, Merrick 16 David, Ido	- :::::	5	8	1	13 22	.538		1	6 7		1 8		3	1		10.5
17 Flores, David	0000	4	11	4	22	.000	7	1			2		1	1		0.0
18 Sloane, Grant	0000	4	2	- :	5	.400	· .		- 1		1		1			2.5
20 Champlin, Ethan	110	5	14	1	20	.650			2	i.	6				i.	14.0
21 Rama, Zach		3	7	5	22	.091	1	2	5	1	3	1	2		1	11.0
TEAM						.000				1						0.0
		5	58	19	125	.312	53	8	32	4	41	2	15	2	1	75.5
Attack By Set									т	OTAL	TEAM	BLO	CKS		9.5	
	Pct		9	SET SC	ORES			1	2	3	4	5	,	Team	record	le.
	68%		Ū	JCLA			(3) 25	21	19	25	15	1	2-4. 3	l-1	
	45% 72%		В	BYU			(2) 21	25	25	23	10	1	10-6, 1	-3	
	82%															
5 9 2 16 .438 10-11	90%															
## DVII	0.0.0				ack	D-4		Sei			D:-		Block			D4-
## BYU	① 2 ③ 4 ⑤		K	E	TA		Ast	SA	SE	RE	Dig	BS	ВА		вне	Pts
1 Benson, Luke	①2348	5	10	E	TA 30	.167	1		SE	RE 2	1	BS	BA			12.5
1 Benson, Luke 3 Herget, Tyler		5		E	TA	.167	1	SA	2 5		1 12	BS	ВА			12.5 3.0
1 Benson, Luke 3 Herget, Tyler 4 Stanley, Jon		5	10	E	TA 30	.167 .000 .000	1	SA	2 5 1		1	BS 1	BA	BE		12.5
1 Benson, Luke 3 Herget, Tyler	00000	5 5 5	10 1	5 1	30 5	.167	1	SA	2 5		1 12 1		BA			12.5 3.0 0.0
1 Benson, Luke 3 Herget, Tyler 4 Stanley, Jon 9 Moser, Trent	00000	5 5 5 4	10 1	5 1	30 5	.167 .000 .000 167	1	SA	2 5 1		1 12 1 1		1 4	BE		12.5 3.0 0.0 2.0
1 Benson, Luke 3 Herget, Tyler 4 Stanley, Jon 9 Moser, Trent 10 Julien, Gavin		5 5 4 5	10 1 1 4	5 1	30 5 6	.167 .000 .000 167 .273	1 34	2	2 5 1		1 12 1 1		1 4	BE		12.5 3.0 0.0 2.0 5.5
1 Benson, Luke 3 Herget, Tyler 4 Stanley, Jon 9 Moser, Trent 10 Julien, Gavin 13 Browne, Kupono 14 Little, Ian 15 Adam, Bernardo		5 5 4 5 5 5 5	10 1 1 4 10	5 1	TA 30 5 6 11 28	.167 .000 .000 167 .273 .250 .000	1 34	2	2 5 1 4		1 12 1 1 1 5 1 6		1 4	BE		12.5 3.0 0.0 2.0 5.5 11.0
1 Benson, Luke 3 Herget, Tyler 4 Stanley, Jon 9 Moser, Trent 10 Julien, Gavin 13 Browne, Kupono 14 Little, Ian 15 Adam, Bernardo 21 Taylor, Teon		5 5 4 5 5 5 5	10 1 1 4 10	5 1 2 1 3	TA 30 5 6 11 28	.167 .000 .000 167 .273 .250 .000 .000	1 34 2	SA 2	\$E 2 5 1	2 4	1 12 1 1 1 5 1 6 2		BA 1 4			12.5 3.0 0.0 2.0 5.5 11.0 0.0 0.0 8.5
1 Benson, Luke 3 Herget, Tyler 4 Stanley, Jon 9 Moser, Trent 10 Julien, Gavin 13 Browne, Kupono 14 Little, Ian 15 Adam, Bernardo 21 Taylor, Teon 23 Ramanis, Miks		5 5 4 5 5 5 5	10 1 1 4 10	5 1 2 1 3	TA 30 5 6 11 28	.167 .000 .000 167 .273 .250 .000 .000 .357 .270	1 34	2	2 5 1 4	2	1 12 1 1 1 5 1 6		1 4			12.5 3.0 0.0 2.0 5.5 11.0 0.0 0.0 8.5 16.0
1 Benson, Luke 3 Herget, Tyler 4 Stanley, Jon 9 Moser, Trent 10 Julien, Gavin 13 Browne, Kupono 14 Little, Ian 15 Adam, Bernardo 21 Taylor, Teon		5 5 4 5 5 5 5 5	10 1 1 4 10 8 14	E 5 1	TA 30 5 . 6 11 28 14 37	.167 .000 .000 167 .273 .250 .000 .000 .357 .270	1 34 2 3	SA 2	SE 2 5 1	2	1 12 1 1 1 5 1 6 2 5	1	BA 1 4	BE		12.5 3.0 0.0 2.0 5.5 11.0 0.0 8.5 16.0 0.0
1 Benson, Luke 3 Herget, Tyler 4 Stanley, Jon 9 Moser, Trent 10 Julien, Gavin 13 Browne, Kupono 14 Little, Ian 15 Adam, Bernardo 21 Taylor, Teon 23 Ramanis, Miks TEAM		5 5 4 5 5 5 5	10 1 1 4 10	5 1 2 1 3	TA 30 5 6 11 28	.167 .000 .000 167 .273 .250 .000 .000 .357 .270	1 34 2 3	SA 2	\$E 2 5 1	2 4	1 12 1 1 1 5 1 6 2		BA 1 4			12.5 3.0 0.0 2.0 5.5 11.0 0.0 0.0 8.5 16.0
1 Benson, Luke 3 Herget, Tyler 4 Stanley, Jon 9 Moser, Trent 10 Julien, Gavin 13 Browne, Kupono 14 Little, Ian 15 Adam, Bernardo 21 Taylor, Teon 23 Ramanis, Miks TEAM Attack By Set		5 5 4 5 5 5 5 5	10 1 1 4 10 8 14	E 5 1	TA 30 5 . 6 11 28 14 37	.167 .000 .000 167 .273 .250 .000 .000 .357 .270	1 34 2 3	SA 2	SE 2 5 1	2	1 12 1 1 1 5 1 6 2 5	1	BA 1 4	BE		12.5 3.0 0.0 2.0 5.5 11.0 0.0 8.5 16.0 0.0
1 Benson, Luke 3 Herget, Tyler 4 Stanley, Jon 9 Moser, Trent 10 Julien, Gavin 13 Browne, Kupono 14 Little, Ian 15 Adam, Bernardo 21 Taylor, Teon 23 Ramanis, Miks TEAM Attack By Set Set K E TA Pct Sideout	Pet	5 5 4 5 5 5 5 5	10 1 1 4 10	E 5 1	TA 30 5 . 6 11 28 14 37 .	.167 .000 .000 167 .273 .250 .000 .000 .357 .270 .000	1 34	SA 2	SE 2 5 1	2	1 12 1 1 1 5 1 6 2 5	1	BA 1 4	BE		12.5 3.0 0.0 2.0 5.5 11.0 0.0 8.5 16.0 0.0
1 Benson, Luke 3 Herget, Tyler 4 Stanley, Jon 9 Moser, Trent 10 Julien, Gavin 13 Browne, Kupono 14 Little, Ian 15 Adam, Bernardo 21 Taylor, Teon 23 Ramanis, Miks TEAM Attack By Set Set K E TA Pct Sideout 1 14 3 30 367 14-24		5 5 4 5 5 5 5 5	10 1 1 4 10 8 14	5 1 2 1 3 3 4	30 5 6 11 28 14 37	.167 .000 .000 167 .273 .250 .000 .357 .270 .000 .221	1 34	SA 2	SE 2 5 1	2	1 12 1 1 1 5 1 6 2 5	1	BA 1 4	BE		12.5 3.0 0.0 2.0 5.5 11.0 0.0 8.5 16.0 0.0
1 Benson, Luke 3 Herget, Tyler 4 Stanley, Jon 9 Moser, Trent 10 Julien, Gavin 13 Browne, Kupono 14 Little, Ian 15 Adam, Bernardo 21 Taylor, Teon 22 Ramanis, Miks TEAM Attack By Set Set K E TA Pct Sideout 1 14 3 3 0 367 14-24 2 7 6 33 030 12-22 3 11 2 24 375 18-19	Pct - 58% 54% 94%	5 5 4 5 5 5 5 5	10 1 1 4 10 8 14	E 5 5 1	TA 30 5 . 6 11 28 14 37 131	.167 .000 .000 167 .273 .250 .000 .357 .270 .000 .221	1 34	SA 2	SE 2 5 1	2	1 12 1 1 1 5 1 6 2 5	1	BA 1 4	BE		12.5 3.0 0.0 2.0 5.5 11.0 0.0 8.5 16.0 0.0
1 Benson, Luke 3 Herget, Tyler 4 Stanley, Jon 9 Moser, Trent 10 Julien, Gavin 13 Browne, Kupono 14 Little, Ian 15 Adam, Bernardo 21 Taylor, Teon 23 Ramanis, Miks TEAM Attack By Set Set K E TA Pct Sideout 1 14 3 30 367 14-24 2 7 6 33 300 12-22 3 11 2 24 375 16-19 4 12 4 29 276 19-25	Pct Pct	5 5 4 5 5 5 5 5	10 1 1 4 10 8 14	5 1 2 1 3 3 4	TA 30 5 . 6 11 28 14 37 131	.167 .000 .000 167 .273 .250 .000 .357 .270 .000 .221	1 34	SA 2	SE 2 5 1	2	1 12 1 1 1 5 1 6 2 5	1	BA 1 4	BE		12.5 3.0 0.0 2.0 5.5 11.0 0.0 8.5 16.0 0.0
1 Benson, Luke 3 Herget, Tyler 4 Stanley, Jon 9 Moser, Trent 10 Julien, Gavin 13 Browne, Kupono 14 Little, Ian 15 Adam, Bernardo 21 Taylor, Teon 23 Ramanis, Miks TEAM Attack By Set Set K E TA Pct Sideout 1 14 3 30 367 14-24 2 7 6 33 300 12-22 3 11 2 24 375 18-19 4 12 4 29 276 19-25	Pct - 58% 54% 94%	5 5 4 5 5 5 5 5	10 1 1 4 10 8 14	E 5 5 1	TA 30 5 . 6 11 28 14 37 131	.167 .000 .000 167 .273 .250 .000 .357 .270 .000 .221	1 34	SA 2	SE 2 5 1	2	1 12 1 1 1 5 1 6 2 5	1	BA 1 4	BE		12.5 3.0 0.0 2.0 5.5 11.0 0.0 8.5 16.0 0.0
1 Benson, Luke 3 Herget, Tyler 4 Stanley, Jon 9 Moser, Trent 10 Julien, Gavin 13 Browne, Kupono 14 Little, Ian 15 Adam, Bernardo 21 Taylor, Teon 23 Ramanis, Miks TEAM Attack By Set Set K E TA Pct Sideout 1 14 3 30 367 14-24 2 7 6 33 300 12-22 3 11 2 24 375 16-19 4 12 4 29 276 19-25	Pct Pct	5 5 4 5 5 5 5 5	10 1 	E 5 5 1	TA 30 5	.167 .000 .000 -167 .273 .250 .000 .000 .357 .270 .000 .221	1 34	\$A 2	SE 2 5 1	2 	1 12 1 1 1 5 1 6 2 5	1 1 1 BLOO	BA 1 4	BE		12.5 3.0 0.0 2.0 5.5 11.0 0.0 0.0 8.5 16.0 0.0

GAME 16 VS UCLA (2/23): 3-2 LOSS

				Voll	eyba	II B	ox S	core												
		2	202	3-2	4 M	en'	s Vo	llev	ba	ш										
	BYU vs S										Pav	ilio	n)							
					,,,,,,,	-,-			~ P				.,							
## BYU	1 ② 3 ④ 5	s	K E	Attack TA	Pct	Ast	Set Err TA	Pct	SA	Ser		Pct	Re 0	ception RE Pc	Dia		Block		BHE	Pts
1 Benson, Luke		4	13 3	3 31	.323	2	. 2	1.000	2	3	11	.727	10	1 .909	7		1			15.5
3 Herget, Tyler		5		. 5	.000	50	. 112	.446	1	3	20	.850	1	. 1.000	9		3			2.5
4 Stanley, Jon	0000	5	3 2	6	.167	2	. 3	.667		1	11	.909	6	2 .750	1					3.0
6 Fife, Jackson		5																		
7 Haine, Noa		1			.000	2	. 5	.400				.000		000						0.0
10 Julien, Gavin		-	5.	. 12	.417	1	. 1	1.000				.000		000			1			5.5
13 Browne, Kupono			26 7	49	.388	1	. 3	.333				.733		000						28.0
14 Little, Ian		5			.000			.000		2	9	.778		000						1.0
15 Adam, Bernardo		5			.000	1	. 5	.200					26							0.0
21 Taylor, Teon 23 Ramanis, Miks			5 3 12 3	3 12 3 28	.167	1	. 1	.000		3		.947 .750	33		13	1	4			13.0
23 Ramanis, Miks TEAM		0 '	2 3	28	.000	1	. 6	.000		3		.000	33	2 .943			2			0.0
Totals		5 6		8 143		- 60	. 138			17 1		.840	76		46	1	11			76.5
iotais		0 0	,	0 143	.322	00	. 130	.435	0	.,	00	.040	70	9 .094	40	١.	"			76.5
Attack By Set												T	OTA	TEAM	BLO	cks			6.5	
Set K E TA Pct Sideout	Pct				ec.		ORES				1	2	2	4	5		Tor		cord	
1 16 2 28 .500 9-14	64%				BYI		UKLS			(3)	25	16	23		18			6. 2-		ъ.
2 11 3 31 .258 11-24	45%				Sta	nfor	d			(2)	13	25	25		16			. 1-4	•	
3 14 4 30 .333 15-25 4 15 7 40 .200 15-23	60% 65%				500		u			(2)	13	25	24	23	10		0.9	, 1-4		
5 8 2 14 .429 13-17	76%																			
0 0 2 14 112 10 11		1		Attack			Set			Ser		- 1		ception			Block			
## Stanford	1 2 3 4 6	s	K E		Pct	Ast	Err TA	Pct	SA	SE		Pct			Dia				BHE	Pts
6 Turner, Luke	LLLLL	5			.000	1	. 7	.143				.000	30	3 .909	11					0.0
7 Snoey, Theo			1 2	2 5	200	i.	. 1	.000		i.		.000	4	1 .800		i.	i.	i.	i.	1.0
9 Hill, Ethan		5	5 .	. 9	.556		. 1	.000		1	10	.900		000	2		1			5.5
10 Lamp, Kevin		5	14 6	3 26	.308	3	. 3	1.000		5			25	. 1.000						15.0
	0000	4			.000			.000				.800		000						0.0
11 Kelly, Chris		5	5 1			50	. 112					.909			8					9.0
12 Lietzke, Nathan									3	2		.882		000			4			12.0
12 Lietzke, Nathan 14 Wagner, Moses		5	7 4		.115		. 2	.000					24	2 .923	6		1			18.5
12 Lietzke, Nathan 14 Wagner, Moses 15 Rottman, Will		5	17 5	48	.250	1	. 5	.200	1				2.4							
12 Lietzke, Nathan 14 Wagner, Moses 15 Rottman, Will 16 Gates, Nathaniel		5 5		48	.250 .533	1		.200	1	2	12	.833		000	4	2	4			13.0
12 Lietzke, Nathan 14 Wagner, Moses 15 Rottman, Will 16 Gates, Nathaniel 17 DuRoss, Ryan		5	17 5	48	.250 .533 .000	1	. 5	.200 .000	1 .	2	12 7	.833 .714		000	4		4			0.0
12 Lietzke, Nathan 14 Wagner, Moses 15 Rottman, Will 16 Gates, Nathaniel 17 DuRoss, Ryan TEAM		5 5 4	17 £	5 48 1 15	.250 .533 .000 .000	1	. 5	.200 .000 .000		2	12 7	.833 .714 .000	:	000	4		į	:		0.0
12 Lietzke, Nathan 14 Wagner, Moses 15 Rottman, Will 16 Gates, Nathaniel 17 DuRoss, Ryan		5 5 4	17 £	48	.250 .533 .000 .000		. 5	.200 .000 .000		2	12 7	.833 .714	:	000	4		10	:		0.0
12 Lietzke, Nathan 14 Wagner, Moses 15 Rottman, Will 16 Gates, Nathaniel 17 DUROSS, Ryan TEAM		5 5 4	17 £	5 48 1 15	.250 .533 .000 .000		. 5	.200 .000 .000		2	12 7	.833 .714 .000 .825	83	000 000 000 6 .933	4 47	2	10			0.0
12 Lietzke, Nathan 14 Wagner, Moses 15 Rottman, Will 16 Gates, Nathaniel 17 DuRoss, Ryan TEAM		5 5 4	17 £	5 48 1 15	.250 .533 .000 .000	1	. 5	.200 .000 .000		2	12 7	.833 .714 .000 .825	83	000	4 47	2	10			0.0
12 Lietzke, Nathan 14 Wagner, Moses 15 Rottman, Will 16 Gates, Nathaniel 17 DuRoss, Ryan TEAM Totals Attack By Set		5 5 4	17 £	5 48 I 15	.250 .533 .000 .000		. 5	.200 .000 .000 .000	9	2 2	12 7	.833 .714 .000 .825	83	000 000 000 6 .933	4 47	2	10	:		0.0
12 Lietzke, Nathan 14 Wagner, Woses 15 Rottman, Will 16 Gates, Nathaniel 17 DuRoss, Ryan Team Totals Attack By Set Set K E TA Pct Sideout 1 8 4 27 . 148 8-24 2 18 3 28 .538 12-47	Pct 33% 70%	5 5 4	17 £	5 48 I 15	.250 .533 .000 .000 .285	e: S	. 5 . 2 	.200 .000 .000 .000 .414	1	2 2 18 1	12 7 103	.833 .714 .000 .825	83 OTAI	000 000 000 6 .933	47 3LO	2 CKS	10			0.0
12 Lietzke, Nathan 14 Wagner, Noses 15 Rottman, Will 16 Gates, Nathaniel 17 DuRoss, Ryan TEAM Attack By Set Set K E TA Pct Sideout 1 8 4 27 .148 8-24 2 18 3 28 .59 12-17 3 15 4 27 .407 15-23	Pct 33% 70% 65%	5 5 4	17 £	5 48 I 15	.250 .533 .000 .000 .285	e: S	. 5 . 2 	.200 .000 .000 .000 .414	9 aple	2 2 18 1	12 7 103 avilio	.833 .714 .000 .825 Ton) 745	83 OTAI	000 000 000 6 .933 . TEAM	47 3LO	2 CKS	10		7.0	0.0 0.0 74.0
12 Lietzke, Nathan 14 Wagner, Moses 15 Rottman, Will 16 Gates, Nathaniel 17 DuRoss, Ryan TEAM Totals Attack By Set Set K E TA Pot Sideout 1 8 4 27 .148 8.24 2 18 3 28 .599 12.17 3 15 4 27 .407 15.23 4 9 4 34 .147 15.25	Pct 33% 70% 65% 60%	5 5 4	17 £	5 48 I 15	.250 .533 .000 .000 .285	e: S	. 5 . 2 	.200 .000 .000 .000 .414	9 aple	2 2 18 1	12 7 103 avilio	.833 .714 .000 .825 Ton) 745		000 000 000 6 .933	47 3LO	2 CKS	10		7.0	0.0 0.0 74.0
12 Lietzke, Nathan 14 Wagner, Noses 15 Rottman, Will 16 Gates, Nathaniel 17 DuRoss, Ryan TEAM Attack By Set Set K E TA Pct Sideout 1 8 4 27 .148 8-24 2 18 3 28 .59 12-17 3 15 4 27 .407 15-23	Pct 33% 70% 65%	5 5 4	17 £	5 48 I 15	.250 .533 .000 .000 .285	e: S	. 5 . 2 	.200 .000 .000 .000 .414	aple	2 2 18 1 es Pa Atte	12 7 103 evilio end: Brian	.833 .714 .000 .825 Ton) 745 n Br	83 OTAI	000 000 6 .933 . TEAM	47 3LO	2 CKS	10		7.0	0.0 0.0 74.0
12 Lietzke, Nathan 14 Wagner, Moses 15 Rottman, Will 16 Gates, Nathaniel 17 DuRoss, Ryan TEAM Totals Attack By Set Set K E TA Pot Sideout 1 8 4 27 .148 8.24 2 18 3 28 .599 12.17 3 15 4 27 .407 15.23 4 9 4 34 .147 15.25	Pct 33% 70% 65% 60%	5 5 4	17 £	5 48 I 15	.250 .533 .000 .000 .285 Sitt Da Re	e: S	. 5 . 2 	.200 .000 .000 .000 .414	aple tres	2 2 18 1 es Pa Atte ter, I	12 7 103 avilio nd: Brian	.833 .714 .000 .825 Tron) 745 n Br	B3 OTAI	000 000 6 .933 . TEAM	47 BLOG	2 CKS	10		7.0	0.0 0.0 74.0
12 Lietzke, Nathan 14 Wagner, Moses 15 Rottman, Will 16 Gates, Nathaniel 17 DuRoss, Ryan TEAM Totals Attack By Set Set K E TA Pot Sideout 1 8 4 27 .148 8.24 2 18 3 28 .599 12.17 3 15 4 27 .407 15.23 4 9 4 34 .147 15.25	Pct 33% 70% 65% 60%	5 5 4	17 £	5 48 I 15	.250 .533 .000 .000 .285 Sitt Da Re	e: S te: (fere	. 5 . 2 	.200 .000 .000 .000 .414	aple	2 2 18 1 es Pa Atte	12 7 103 evilio end: Brian	.833 .714 .000 .825 Ton) 745 n Br	83 OTAI	000 000 000 6 .933 . TEAM! Time Rod Fr	47 3LO	2 CKS	10		7.0	0.0 0.0 74.0

GAME 17 AT STANFORD (3/8): 3-2 WIN

	Volle	yball Box Scor	re
	Pepp	erdine vs. B	YU
BY	U vs Pennerdine (03	/22/2024 at Fi	irestone Fieldhouse)
		,	,
	Attack	Set	Serve Reception Block
## BYU	1 ② 3 ④ 5 S K E TA		Serve Reception Block Pct SA SE TA Pct 0 RE Pct Dig BS BA BE BHE
1 Benson, Luke	■■■■ 5 21 7 44	.318 1 1 4 .2	250 1 3 14 .786 30 . 1.000 2
3 Herget, Tyler	■■■■ 5 1 1 2		133 18 1.000000 10 . 4
4 Stanley, Jon	□ □■□ 4 3 4 9	111 1 . 1 1.0	
6 Fife, Jackson	D L L 3		500000 13 1 .929 3
7 Haine, Noa 10 Iulien, Gavin	3		000 5 1.000000 3
13 Browne, Kupono	• • • • 5 11 6 26		167 3 5 21 .762 . 1 .000 8 . 5
14 Little, lan	000005		000 4 2 11 .818000 1
15 Adam, Bernardo	LLL 3		500000 10 1 .909 5
21 Taylor, Teon	■■■■ 5 5 3 9		000 6 1.000000 2 . 6
23 Ramanis, Miks	■■■□■ 5 9 6 24		000 12 1.000 24 . 1.000 7 . 3 1
TEAM			
Totals	5 53 28 121	.207 51 2 124 .4	411 9 12 108 .889 78 4 .951 45 1 22 . . 7
Attack By Set			TOTAL TEAM BLOCKS 12.0
Set K E TA Pct Sideout	Pct	SET SCORES	1 2 3 4 5 Team records:
1 14 2 27 .444 17-26	65%	BYU	(3) 24 25 25 20 15 12-7, 3-4
2 10 9 24 .042 12-19 3 12 6 28 .214 13-23	63% 56%	Pepperdine	(2) 26 19 22 25 12 16-6, 4-4
4 9 9 25 .000 14-24	58%		1-7 20 10 22 20 12 10 0,4 1
5 8 2 17 .353 9-13	69%		
	Attack	Set	Serve Reception Block
## Pepperdine	1 2 3 4 5 S K E TA		Pct SA SE TA Pct 0 RE Pct Dig BS BA BE BHE
1 Ketrzynski, Cole	5 9 7 37		300 1 4 19 .789 23 . 1.000 5 . 8 1
3 Cole, Trey 4 Read, Brendan	L L L L L 5		144
5 Fuller, Andersen	□ ■□ 3 2		000 . 2 6 .667 3 . 1.000 1
10 De Chavarria, Martin	•••• 5 3 1 12		333 . 1 12 .917000 1 1 4
11 Graves, Ryan	■■■■ 5 2 . 4	.500 47 2 112 .4	120 1 1 18 .944000 3 . 2
14 Barnett, Ryan	■■■ □ 4 9 4 22		000 . 3 7 .571 4 1 .800 1 . 2 1
15 Deluzio, Joe	0 003		000 . 1 3 .667000
22 Mrkalj, Alexander	5 6 1 10 5 24 7 41		000 1 2 13 .846 10 1 .909 2 . 1
25 Akinwumi, Akin 26 Eadie, James	5 24 7 41 3 5 1 8		000 1 5 14 .643 13 2 .867 10 . 1 2 . 2
TEAM	3 3 1 8		000
Totals	5 58 21 136		110 4 23 105 .781 87 9 .906 34 1 27 2
Attack By Set Set K E TA Pct Sideout	Pct		TOTAL TEAM BLOCKS 14.5
1 21 2 33 .576 17-24	70%	Cite Meliho Ce	alif. (Firestone Fieldhouse)
2 7 7 27 .000 12-25	48%	Date: 03/22/20	
3 12 7 34 .147 12-24	50%		hew Levoe, Heather Pickett, Adam Drewry, Ton
4 13 2 26 .423 15-21 5 5 3 16 .125 8-14	71% 57%	Ulibarri	zeres,
3 3 3 10 .123 8-14			1 2 3 4 5 Total
		Tie Scores	18 8 10 5 4 45
		Lead changes	6 5 6 2 2 21

@ PEPPERDINE (3/22): 3-2 WIN

								ox S														
	BYU vs							s Vo 024 a				Pav	/ilio	n)								
## BYU	1 ② 3 4 5	s	к		tack TA	Bet	Art	Set Err TA	Pct	e,	Se SE	rve	Pct		ecept RE	ion Pct	Dia		Block BA		вне	Pts
1 Benson, Luke		3	4		10	.100	net	1	.000	Un	1	5	.800	7	3	.700	6	00	1	DL	Ditt	4.5
3 Herget, Tyler		3	7	1	2	500	34	1 70	.486		1	12	.917			.000	6	i	ė		i i	0.0
4 Stanley, Jon	000	3	5			.400			.000				1.000	5	1	.833	2					5.0
6 Fife, Jackson	LLL	3				.000			.000				.000	9		1.000	1					0.0
10 Julien, Gavin	•••	3	5	1	8	.500		. 2	.000		1	9	.889			.000	2		1			5.5
13 Browne, Kupono		3	4	7	20	150	2	. 3	.667		2	5	.600			.000	2		2			5.0
14 Little, lan	000	3		1	3	333			.000		1	5	.800			.000	2			1		0.0
15 Adam, Bernardo	LLL	3				.000		. 2	.000				.000	12	4	.750	5					0.0
21 Taylor, Teon 23 Ramanis, Miks	***	3	3		5	.600			.000				1.000			.000	1	1	1			4.5
23 Ramanis, Miks TEAM		3	16	4	27	.000		. 4	.000	2	2	13	.846	18	4	.818	6			1		18.0
Totals		2	27	18	. 05	.224	20	1 82	.439	2	8	61	.869	E4	12	.810	. 22	1	5	2	-	42.5
Set K E TA Pct Sideout 1 11 9 31 .065 15-25 2 11 4 22 .318 13-24 3 15 5 32 .312 16-25	Pct 60% 54% 64%					BY	U	ORES		(0)	1 19	2 20		3					ım rı 7. 2-	ecord	ls:
	0476					Sta	anfor	d		(3)	25	25		:5					, 2-4		
## Stanford		s	ĸ		tack TA			Set	Pct		Se	25 rve	25	2 R	5 ecept		Dia		9-9 Block	, 2-4		Pts
## Stanford 6 Turner, Luke	① 2 ③ 4 5	s 3	ĸ		tack TA		Ast			SA	Se	25 rve		R 0	ecept RE		Dig 6		9-9 Block	, 2-4		Pts
	1 2 3 4 5		K .			Pct	Ast	Set Err TA	Pct .200	SA	Se	25 rve	25 Pct	R 0	ecept RE	Pct			9-9 Block	, 2-4		
6 Turner, Luke 9 Hill, Ethan 10 Lamp, Kevin	1 2 3 4 5	3 3	5 9	2 1	TA 10 19	Pct .000 .300 .421	Ast 1	Set Err TA . 5	.200 .000 1.000	SA	Se SE	25 TA 9	Pct .000 .778 .933	R 0 16	ecept RE	Pct 1.000 .000 .923	6 1 4		9-9 Block BA 5	, 2-4		0.0 7.5 12.5
6 Turner, Luke 9 Hill, Ethan 10 Lamp, Kevin 12 Lietzke, Nathan	1 2 3 4 5	3 3 3	5 9 2	2 1	10 19 8	Pct .000 .300 .421 .125	Ast 1	Set Err TA . 5 	.200 .000 1.000 .455	SA	SE SE	25 TA 9 15	Pct .000 .778 .933 .857	R 0 16	ecept RE	Pct 1.000 .000 .923 1.000	6 1 4 5		9-9 Block BA	, 2-4		0.0 7.5 12.5 6.0
6 Turner, Luke 9 Hill, Ethan 10 Lamp, Kevin 12 Lietzke, Nathan 14 Wagner, Moses	1 2 3 4 5	3 3 3 3	5 9 2 8	. 2 1 1 3	TA 10 19 8 19	Pct .000 .300 .421 .125 .263	Ast 1 1 30	Set Err TA . 5 . 1 . 66	.200 .000 1.000 .455	SA	Se SE	25 TA 9 15 14	Pct .000 .778 .933 .857	16 . 12 1	ecept RE	Pct 1.000 .000 .923 1.000	6 1 4 5 4	BS	9-9 Block BA	BE		0.0 7.5 12.5 6.0 10.5
6 Turner, Luke 9 Hill, Ethan 10 Lamp, Kevin 12 Lietzke, Nathan 14 Wagner, Moses 15 Rottman, Will	① 2 ③ 4 5	3 3 3 3 3	5 9 2 8 6	2 1 1 3 3	TA 10 19 8 19 21	Pct .000 .300 .421 .125 .263 .143	Ast 1 1 30	Set Err TA . 5 	.200 .000 1.000 .455 .000	SA 2 3 2	SE SE	25 TA 9 15 14 14	Pct .000 .778 .933 .857 1.000	R 0 16	ecept RE	Pct 1.000 .000 .923 1.000 .000 1.000	6 1 4 5 4 2	BS	9-9 Block BA	, 2-4		0.0 7.5 12.5 6.0 10.5 11.0
6 Turner, Luke 9 Hill, Ethan 10 Lamp, Kevin 12 Lietzke, Nathan 14 Wagner, Moses 15 Rottman, Will 16 Gates, Nathaniel	1 2 3 4 5	3 3 3 3 3 3	5 9 2 8	2 1 1 3 3	TA 10 19 8 19	Pct .000 .300 .421 .125 .263 .143	Ast 1 1 30	Set Err TA . 5 . 1 . 66	.200 .000 1.000 .455 .000 .200	SA	Se SE 2 1 2	25 TA 9 15 14 14 11 4	Pct .000 .778 .933 .857 1.000 .727	16 . 12 1	ecept RE	Pct 1.000 .000 .923 1.000 .000 1.000	6 1 4 5 4	BS	9-9 Block BA	BE		0.0 7.5 12.5 6.0 10.5 11.0 8.5
6 Turner, Luke 9 Hill, Ethan 10 Lamp, Kevin 12 Lietzke, Nathan 14 Wagner, Moses 15 Rottman, Will 16 Gates, Nathaniel 17 DuRoss, Ryan	① 2 ③ 4 5	3 3 3 3 3 3 3	5 9 2 8 6	2 1 1 3 3	TA 10 19 8 19 21	Pct .000 .300 .421 .125 .263 .143 .600	Ast 1 1 30	Set Err TA . 5 . 1 . 66	.200 .000 1.000 .455 .000 .200 .000	SA	Se SE	25 TA 9 15 14 14 11 4	Pct .000 .778 .933 .857 1.000 .727 1.000	16 . 12 1	ecept RE	Pct 1.000 .000 .923 1.000 .000 1.000 .000	6 1 4 5 4 2	BS	9-9 Block BA	BE	BHE	0.0 7.5 12.5 6.0 10.5 11.0 8.5
6 Turner, Luke 9 Hill, Ethan 10 Lamp, Kevin 12 Lietzke, Nathan 14 Wagner, Moses 15 Rottman, Will	① 2 ③ 4 5 L L L	3 3 3 3 3 3	5 9 2 8 6	2 1 1 3 3	TA 10 19 8 19 21	Pct .000 .300 .421 .125 .263 .143 .600 .000	Ast 1 1 30	Set Err TA . 5 . 1 . 66	.200 .000 1.000 .455 .000 .200 .000	SA	Se SE 2 1 2	25 TA 9 15 14 14 11 4	Pct .000 .778 .933 .857 1.000 .727 1.000 .500	16 . 12 1	ecept RE	Pct 1.000 .923 1.000 .000 1.000 .000 .000	6 1 4 5 4 2	BS	9-9 Block BA	BE		0.0 7.5 12.5 6.0 10.5 11.0 8.5 1.0
6 Turner, Luke 9 Hill, Ethan 10 Lamp, Kevin 12 Lietzke, Nathan 14 Wagner, Moses 15 Rottman, Will 16 Gates, Nathaniel 17 DuRoss, Ryan 23 Brouillette, Theoren	① 2 ③ 4 5 L L L	3 3 3 3 3 3 3 3	5 9 2 8 6 6	2 1 1 3 3	TA . 10 19 8 19 21 10	Pct .000 .300 .421 .125 .263 .143 .600	Ast 1	Set Err TA . 5 . 1 . 66	.200 .000 1.000 .455 .000 .200 .000	SA	Se SE	25 TA	Pct .000 .778 .933 .857 1.000 .727 1.000	R 0 16 . 12 1	ecept RE	Pct 1.000 .000 .923 1.000 .000 1.000 .000	6 1 4 5 4 2	BS	9-9 Block BA	BE	BHE	0.0 7.5 12.5 6.0 10.5 11.0 8.5
6 Turner, Luke 9 Hill, Ethan 10 Lamp, Keuhan 12 Lietzke, Nathan 14 Wagner, Moses 15 Rottman, Will 16 Gates, Nathaniel 17 DuRoss, Ryan TEAM Totals Attack By Set	① 2 ③ 4 5	3 3 3 3 3 3 3 3	5 9 2 8 6 6	E . 2 1 1 3 3	TA . 10 19 8 19 21 10	Pet .000 .300 .421 .125 .263 .143 .600 .000	Ast 1	Set Err TA . 5	.200 .000 1.000 .455 .000 .200 .000 .000	SA	Se SE	25 TA	Pct .000 .778 .933 .857 1.000 .727 1.000 .500 .667 .000	16 . 12 1 . 22 	ecept RE	Pct 1.000 .000 .923 1.000 .000 1.000 .000 .000	6 1 4 5 4 2	BS	9-9 Block BA . 5 3 2 1 2 1	BE	BHE	0.0 7.5 12.5 6.0 10.5 11.0 8.5 1.0 0.0
Turner, Luke 9 HIII, Ethian 10 Lamp, Kevin 10 Lamp, Kevin 12 Lietzke, Nathan 14 Wagner, Moses 15 Rottman, Will 16 Gates, Nathaniel 17 DuRoss, Ryan 28 Brouillette, Theoren TEAM Totals Attack By Set 8t K E TA Pct Sideout	① 2 ③ 4 5	3 3 3 3 3 3 3 3	5 9 2 8 6 6	E . 2 1 1 3 3	TA . 10 19 8 19 21 10	Pct .000 .300 .421 .125 .263 .443 .600 .000 .000 .299	Ast 1	Set Err TA	.200 .000 1.000 .455 .000 .200 .000 .000 .000	SA	Se SE	25 rrve TA	Pct .000 .778 .933 .857 1.000 .727 1.000 .500 .667 .000 .851	16 . 12 1 . 22 	ecept RE	Pct 1.000 .923 1.000 .000 1.000 .000 .000 .000	6 1 4 5 4 2	BS	9-9 Block BA . 5 3 2 1 2 1	BE	BHE	0.0 7.5 12.5 6.0 10.5 11.0 8.5 1.0 0.0
6 Turner, Luke 9 Hill, Ethan 10 Lamp, Keuhan 12 Lietzke, Nathan 14 Wagner, Moses 15 Rottman, Will 16 Gates, Nathaniel 17 DuRoss, Ryan TEAM Totals Attack By Set	① 2 ③ 4 5	3 3 3 3 3 3 3 3	5 9 2 8 6 6	E . 2 1 1 3 3	TA . 10 19 8 19 21 10	Pct .000 .300 .421 .125 .263 .143 .600 .000 .000 .299	Ast 1	Set Err TA	.200 .000 1.000 .455 .000 .200 .000 .000 .000 .418	SA	Se SE	25 rve TA . 9 15 14 14 11 4 4 3 . 74	Pct000778	16 . 12 1	ecept RE 	Pct 1.000 .000 .000 .000 .000 .000 .000 .0	6 1 4 5 4 2	BS	9-9 Block BA . 5 3 2 1 2 1	BE	BHE	0.0 7.5 12.5 6.0 10.5 11.0 8.5 1.0 0.0
6 Turner, Luke 9 Hill, Ethan 10 Lamp, Kevilan 12 Lietzke, Nathan 14 Wagner, Moses 15 Rottman, Will 16 Gates, Nathaniel 17 DuRoss, Ryan Totals Attack By Set Set K E TA Pct Sideout 1 10 2 30 267 15-19	① 2 ③ 4 5	3 3 3 3 3 3 3 3	5 9 2 8 6 6	E . 2 1 1 3 3	TA . 10 19 8 19 21 10	Pct .000 .300 .421 .125 .263 .600 .000 .000 .299 Sitt Da	Ast 1	Set Err TA . 5	.200 .000 1.000 .455 .000 .200 .000 .000 .000 .418	SA	Se SE	25 rve TA 9 15 14 14 4 4 3 74	Pct .000 .778 .933 .857 1.000 .727 1.000 .667 .000 .851 T	16	ecept RE	Pct 1.000 .000 .923 1.000 .000 .000 .000 .000 .000 .962 EAM E	6 1 4 5 4 2 	BS	9-9 Block BA	BE	BHE	0.0 7.5 12.5 6.0 10.5 11.0 8.5 1.0 0.0
Turner, Luke 9 HIII, Ethian 10 Lamp, Kevin 10 Lamp, Kevin 10 Lamp, Kevin 12 Lietzke, Nathan 14 Wapner, Moses 15 Rottman, Will 16 Gates, Nathaniel 17 DuRoss, Ryan 23 Brouillette, Theoren TEAM Totals Attack By Set 8 K E TA Pet Sideout 1 10 2 30 207 15-19 2 12 4 23 346 14-21	① 2 ③ 4 5 L L L L	3 3 3 3 3 3 3 3	5 9 2 8 6 6	E . 2 1 1 3 3	TA . 10 19 8 19 21 10	Pct .000 .300 .421 .125 .263 .600 .000 .000 .299 Sitt Da	Ast 1	Set Err TA	.200 .000 1.000 .455 .000 .000 .000 .000 .418	2 3 2 3 1 1	Se SE	25 TA 9 15 14 11 4 4 3 74	Pct .000 .778 .933 .857 1.000 .727 1.000 .667 .000 .851 T	16	ecept RE	Pct 1.000 .000 .000 .000 .000 .000 .000 .962 Time att W	6 1 4 5 4 2 	BS	9-9 Block BA	BE	BHE	0.0 7.5 12.5 6.0 10.5 11.0 8.5 1.0 0.0
Turner, Luke 9 HIII, Ethian 10 Lamp, Kevin 10 Lamp, Kevin 10 Lamp, Kevin 12 Lietzke, Nathan 14 Wapner, Moses 15 Rottman, Will 16 Gates, Nathaniel 17 DuRoss, Ryan 23 Brouillette, Theoren TEAM Totals Attack By Set 8 K E TA Pet Sideout 1 10 2 30 207 15-19 2 12 4 23 346 14-21	① 2 ③ 4 5 L L L L	3 3 3 3 3 3 3 3	5 9 2 8 6 6	E . 2 1 1 3 3	TA . 10 19 8 19 21 10	Pct .000 .300 .421 .125 .263 .143 .600 .000 .000 .299 Sitt Daa Re	Ast 1	Set Err TA . 5	.200 .000 1.000 .455 .000 .200 .000 .000 .000 .418	SA	Se SE	25 rve TA 9 15 14 14 4 4 3 74	Pct .000 .778 .933 .857 1.000 .727 1.000 .667 .000 .851 T	16	ecept RE	Pct 1.000 .000 .000 .000 .000 .000 .000 .962 Time att W	6 1 4 5 4 2 	BS	9-9 Block BA	BE	BHE	0.0 7.5 12.5 6.0 10.5 11.0 8.5 1.0 0.0

GAME 18 AT STANFORD (3/9): 3-0 LOSS

			٧	olle	eyba	II B	Box	Sc	ore													
					erd																	
DV	'U vs Pepp	ordi									nne	. Eic	Jdh		رم،							
ы	o vs repp	erui	He	(03	1231	20	24	at i	iie	Stt	אווכ	rie	iuii	lou	se,							
## BYU	12345	s k	A E	ttack TA	Dat		Err :		Pct	0.4	Se SE	erve	Pct		ecept RE		Dig		Block BA	DE	вне	Pts
1 Benson, Luke		5 26	5	41	.512	Ast		2	.000	3A		11			4	.833		БЭ	5	DE	DHE	28.5
3 Herget, Tyler		5 2	,	5	.400		. 1		.505	i	1	19	.947	20	•	.000			5		i.	4.5
4 Stanley, Jon	00000	5 .			.000			1	.000	1		10	.800	3	1	.750	4					1.0
6 Fife, Jackson	LLLLL	5 .		1	.000	5		13	.385				.000	21	1	.955	12					0.0
7 Haine, Noa		3 .			.000				.000		2	5	.600			.000						0.0
10 Julien, Gavin		5 7		11	.455			1	.000		2	9	.778	1		1.000		2	9			13.5
13 Browne, Kupono		5 12	5	32	.219	2		3	.667			18	.722			.000		1	2	1		14.0
14 Little, Ian 21 Taylor, Teon		5 .		7	.000	1		3	.000		1	6	.833			.000	1		. 2			4.0
21 Taylor, Teon 23 Ramanis, Miks		5 3	4		.429	1		4	.000	2				26	2	.929	10		5	2		4.0
TEAM		0 17	*	41	.000			4	.000		3	10	.000	20	2	.000	10		9	2		0.0
Totals		5 67	16	138	.370	60	. 1	30	.462		19	109	.826	71	8	.899	53	3	28	3		87.0
										-					-			-		-		
Attack By Set Set K E TA Pct Sideout													T	ОТА	L TE	AM E	LO	CKS		1	7.0	
	Pct				SE	T SC	ORE	S				1	2		3	4	5		Tea	m re	cord	s:
1 17 3 30 .467 14-24 2 13 4 30 .300 14-18	58% 77%				BY	U				(3)	23	25	2	1	25	15		13-7	7, 4-	4	
3 13 3 34 .294 16-24	66%				Per	oper	dine			(2)	25	17	2	5	19	7		16-7	7, 4-	5	
4 16 6 33 .303 14-20	70%																					
5 8 0 11 .727 6-7	85%																					
## Pepperdine				ttack	_		Se		_		Se	erve	_		ecept				Block			
1 Ketrzynski, Cole		S K	E	TA		Ast	Err '				SE		Pct		RE		Dig	BS			BHE	Pts
3 Cole. Trev		5 19	6	44	.295	2		8	.000	1	2	18		26 25		1.000			4	2	÷	22.0
4 Read, Brendan		5 .		2	.000	2		1	.000	2	1	9	.889	23		.000						2.0
5 Fuller, Andersen		2 3	2	8	.125	Ċ	i.	i	.000	ũ	2	6	.667	ù	Ė	.000	Ĩ.	1	i.		i.	4.0
7 Watson, Ethan		2 4	1	7	.429				.000				.000	1		1.000			2			5.0
10 De Chavarria, Martin		5 8	3	17	.294			3	.000		1	10	.900			.000	2	1	3	1		10.5
11 Graves, Ryan		5 2			1.000	38	. 1	01	.376		1	10	.900			.000	6		1	1		2.5
14 Barnett, Ryan		3 6	3	12	.250			4	.000	1	2	9	.778	3		1.000	2		1			7.5
15 Deluzio, Joe		3 .			.000				.000	1		4 1	.000			.000						1.0
19 Rasic, Cole			- 1	3	333				.000		1		.000	2		1.000						0.0
20 Stewart, Tyler 22 Mrkalj, Alexander	_	1 .		23	.000	2		3 2 1	.000	2	1	16	.000	21	1	.000	6	÷	1			7.5
25 Akinwumi, Akin		3 3	5	19	053	3		6	.500	1	3	16	.625	9	2	.818			1			4.5
26 Eadie, James		1 .	-	10	003				.500	i	,		.020		_	.010	J	i.				4.5
TEAM					.000				.000				.000			.000						0.0
Totals		5 50	25	137	.182	45	. 1	32	.341	8	14	93	.849	87	3	.967	45	2	13	4		66.5
Attack By Set																						
Set K E TA Pct Sideout	Pct												T	ОТА	L TE	AM E	LO	CKS			8.5	
1 13 3 27 .370 15-24	62%				Sit	e · 1	/alib	(Calif.	(F	ires	tone	Fie	ldb	OHE	e)						
2 8 8 29 .000 13-24	54%						03/2					end:			ous	e) Tim	ρ.	2.29	3			
3 14 5 32 .281 17-22	77%														. He	athe				Ma	rla	
4 10 6 32 .125 13-24 5 5 3 17 .118 6-15	54% 40%					lara			C	u.,	,03	Chii	510		, . 10			·CK	cct,			
J J J II . 110 6-15	-U70					-			1		2	3	4		5	I	otal					
									8		6	9	3		1		27					
					He	Sco	ores		0		О	9										

@ PEPPERDINE (3/23): 3-2 WIN



2023-24 CUI Men's Volleyball Overall Individual Statistics All games

Page 1/1 as of Mar 26, 2024

Game Records

Overall	Conference	Home	Away	Neutral
6 - 12	0 - 6	6 - 8	0 - 4	0 - 0

Team Box Score

						Attacl	(S	et				Serv	re	
##	Player	SP	MP-MS	K	K/S	E	TA	PCT	Α	A/S	TA	PCT	SA	SA/S	SE	TA	PCT
1	McCullough, Max	64	18-18	79	1.23	14	172	.378	2	0.03	26	.077	12	0.19	44	214	.794
2	Herold, Gil	21	8-8	14	0.67	3	26	.423	1	0.05	2	.500	2	0.10	11	35	.686
3	Anselmo, Johnny	44	14-0	2	0.05	0	7	.286	10	0.23	33	.303	0	0.00	1	25	.960
4	Briger, Yotam	64	18-17	13	0.20	1	33	.364	585	9.14	1382	.423	9	0.14	23	208	.889
6	Reilly, Jacob	61	18-0	0	0.00	0	1	.000	27	0.44	87	.310	0	0.00	0	0	.000
7	Lipson, Makai	2	1-0	0	0.00	0	0	.000	15	7.50	30	.500	1	0.50	2	8	.750
8	Cornelissen, Ties	56	17-17	186	3.32	70	395	.294	3	0.05	34	.088	10	0.18	31	202	.847
9	Galoppo, Christian	61	17-16	143	2.34	76	373	.180	3	0.05	22	.136	13	0.21	54	185	.708
13	Bilc, Stefan	2	1-0	3	1.50	4	8	125	0	0.00	2	.000	0	0.00	2	2	.000
14	Beeuwsaert, Wolf	7	4-0	11	1.57	2	16	.563	0	0.00	0	.000	2	0.29	4	15	.733
16	Vigo, Cole	3	1-0	2	0.67	0	2	1.000	1	0.33	1	1.000	1	0.33	2	8	.750
18	Doble, Gage	53	17-15	128	2.42	78	358	.140	0	0.00	20	.000	12	0.23	33	169	.805
20	Roberts, Liam	4	3-0	0	0.00	0	0	.000	0	0.00	0	.000	0	0.00	0	0	.000
21	Marumoto, Makua	36	15-5	60	1.67	31	162	.179	2	0.06	9	.222	13	0.36	23	120	.808
23	Biteau, Nathan	22	10-1	0	0.00	0	0	.000	11	0.50	25	.440	2	0.09	0	35	1.000
26	Morikawa, Chris	6	4-1	13	2.17	2	25	.440	1	0.17	4	.250	2	0.33	3	14	.786
30	Osahon Jr., Clement	43	13-10	51	1.19	14	102	.363	0	0.00	8	.000	7	0.16	20	116	.828
99	Fuhrman, Slater	7	4-0	6	0.86	4	16	.125	0	0.00	1	.000	0	0.00	3	10	.700
CUI		65	18-18	711	10.94	299	1696	.243	661	10.17	1686	.392	86	1.32	256	1366	.813
Opp	onents	65	18-18	782	12.03	278	1678	.300	746	11.48	1696	.440	82	1.26	270	1434	.812

			R	Receptio	ns	D	ig			Blocking				Poin	ts
##	Player	SP	RE	TA	PCT	DIG	DIG/S	BS	ВА	TOTAL	BLK/S	BE	BHE	PTS	PTS/S
1	McCullough, Max	64	0	6	1.000	16	0.25	5	50	55	0.86	4	1	121.0	1.89
2	Herold, Gil	21	0	1	1.000	3	0.14	1	10	11	0.52	0	0	22.0	1.05
3	Anselmo, Johnny	44	1	51	.980	45	1.02	0	0	0	0.00	0	0	2.0	0.05
4	Briger, Yotam	64	1	6	.833	98	1.53	6	25	31	0.48	5	5	40.5	0.63
6	Reilly, Jacob	61	13	365	.964	85	1.39	0	0	0	0.00	0	0	0.0	0.00
7	Lipson, Makai	2	0	0	.000	2	1.00	0	0	0	0.00	0	0	1.0	0.50
8	Cornelissen, Ties	56	17	330	.948	57	1.02	2	21	23	0.41	5	0	208.5	3.72
9	Galoppo, Christian	61	3	25	.880	76	1.25	6	32	38	0.62	5	0	178.0	2.92
13	Bilc, Stefan	2	0	0	.000	0	0.00	0	1	1	0.50	0	0	3.5	1.75
14	Beeuwsaert, Wolf	7	0	0	.000	2	0.29	0	2	2	0.29	0	0	14.0	2.00
16	Vigo, Cole	3	0	1	1.000	1	0.33	1	0	1	0.33	0	0	4.0	1.33
18	Doble, Gage	53	10	195	.949	47	0.89	6	20	26	0.49	5	1	156.0	2.94
20	Roberts, Liam	4	0	0	.000	0	0.00	0	0	0	0.00	1	0	0.0	0.00
21	Marumoto, Makua	36	7	129	.946	34	0.94	2	10	12	0.33	0	0	80.0	2.22
23	Biteau, Nathan	22	0	0	.000	3	0.14	0	0	0	0.00	0	0	2.0	0.09
26	Morikawa, Chris	6	1	16	.938	3	0.50	0	2	2	0.33	0	0	16.0	2.67
30	Osahon Jr., Clement	43	0	1	1.000	15	0.35	8	25	33	0.77	5	0	78.5	1.83
99	Fuhrman, Slater	7	0	9	1.000	2	0.29	0	0	0	0.00	0	0	6.0	0.86
-	TEAM	-	29	-	-	-	-	-	-	-	-	-	-	-	-
CUI		65	82	1164	.930	489	7.52	37	198	136.0	2.09	30	7	933.0	14.35
Opp	onents	65	86	1110	.923	569	8.75	23	240	143.0	2.20	22	5	1007.0	15.49

BYU MEN'S VOLLEYBALL 2024 HEADSHOTS | | 33



#1 • Luke Benson Jr. • Outside Hitter



#2 • Kyle Saurer Fr. • Setter







#5 • Tyler Watts So. • Middle Blocker



So. • Libero



#7 • Noa Haine Jr. • Setter



#8 • Caleb Sorenson Fr. • Middle Blocker



#10 • Gavin Julien Sr. • Middle Blocker



#11 • Jared Brady Fr. • Outside Hitter



#13 • Kupono Browne Sr. • Opposite Hitter



#14 • Ian Little So. • Opposite Hitter



#15 • Bernardo Adam So. • Outside Hitter



#19 • Ethan Gant So. • Middle Blocker



#20• Cooper Jarman So. • Setter





#22 • Jack Sutton So. • Outside Hitter



#23 • Miks Ramanis Jr. • Outside Hitter



#24 • Brigham Spilsbury So. • Outside Hitter

