2024 BYU MEN'S VOLLEYBALL MEDIA GUIDE







紹SCHEDULE

JAN 5-6 BALL STATE

JAN 11 @ LOYOLA-CHICAGO

AN 13 @ LEWIS

JAN 19-20 @ SANTA BARBARA

JAN 22-23 PRINCETON

JAN 26-27 UC IRVINE

FEB 8, 10 LONG ISLAND

FEB 16-17 GRAND CANYON

FEB 23-24 UCLA

MAR 8-9 @ STANFORD

MAR 22-23 @ PEPPERDINE

MAR 29-30 CONCORDIA-IRVINE

APR 5-6 @USC



TABLE OF CONTENTS

	By the Numbers
<u> </u>	
3	
4	
-)	
ĵ	Statistical Information
7	
3	
9	
0-13	
3-18	Record Book
9-23	Player Bios
24	
25-26	
27-32	
33	
34	Headshots





x NATIONAL CHAMPS

Nineteen ninety-one, two-thousand and one, two-thousand and four

HEAD COACH SHAWN OLMSTEAD

IS A TWO-TIME NATIONAL CHAMPION AND AS THE HEAD COACH HAS ADVANCED BYU TO THE NATIONAL CHAMPIONSHIP MATCH IN 2016, 2017 AND 2021. HE ALSO HAS THE 2ND HIGHEST WINNING PERCENTAGE OUT OF ALL ACTIVE NCAA DI MEN'S VOLLEYBALL HEAD COACHES.





MPSF CHAMPIONSHIPS

1991, 2001, 2004, 2013, 2014, 2016, 2018, 2021







BYU ATHLETICS HALL OF FAME

The three National Championship teams from BYU men's volleyball (1999, 2001 and 2004) were inducted into the BYU Athletics Hall of Fame in September 2023 at BYU's 46th Annual Induction Banquet. The teams were then honored at halftime during the BYU vs Sam Houston football game in LaVell Edwards Stadium on September 2, 2023.

BYU has won a total of 12 national championships in NCAA competition history, with men's volleyball earning 25% of those titles. Current BYU men's volleyball head coach Shawn Olmstead helped the Cougars to National Championships in 2001 and 2004 as a libero.



1999

The National Championship was the perfect ending to a 1999 season, marked by unprecedented success. It took Carl McGown just 10 years to assemble one of the greatest collegiate volleyball teams ever, posting a record of 30-1 in 1999. The Cougars were able to avenge their only loss of the season by defeating Long Beach State to capture the university's first-ever volleyball national championship. For his efforts, McGown was named the 1999 AVCA National Coach of the Year.

After compiling a 25-1 regular-season mark, BYU defeated Pacific, Hawaii and USC to win its first MPSF title and advance to the NCAA Final Four for the first time in history.




2001

Led by seniors Mac Wilson and Scott Bunker, the BYU Men's Volleyball team knocked off 18-time National Champs UCLA in 2001.

After defeating Penn State 3-1 in the semi finals, BYU swept the Bruins 3–0, marking the 15th three-game sweep for the Cougars during the 2001 season. The 2001 team was the most decorated in BYU history.

The team finished with a record of 23–4, the second-highest winning total in school history. Coach Carl McGown was honored a second time as the AVA National Coach of the year, while Hector Lebron was named Volleyball Magazine National Player of the Year.



2004

The Cougars set a new school record of 21-straight victories and spent 10-straight weeks ranked No.1 in the nation. BYU head coach Tom Peterson also made NCAA history by becoming the first men's volleyball coach to win a National Championship with two different schools. Peterson led Penn State to a national title in 1994.

With the 15-30, 30-18, 20-30, 32-30, 19-17 win over Long Beach in the finals, the Cougars finished the year with a 29-4 record — the second highest single-season win total in BYU history.

BYU at USC

No. 6 BYU at No. 13 USC. Los Angeles, California. Galen Center. April 5-6. Live on Pac-12 Network.



VS



15-7 2024 Record AVCA Poll 6th 19-7 2023 Record **Shawn Olmstead Head Coach** 167-64 (.723) Cnach's Record Luke Benson (225) Top Kills Teon Taylor (62.0) **Top Blocks Top Assists** Tyler Herget (667) Tyler Herget (115) **Top Digs** Kupono Browne (29) Top Aces **Top Points** Luke Benson (257.5) Teon Taylor (.448) Top Attack %

11-11 13th 10-16 Jeff Nygaard 100-125 (.444) Dillon Klein (288) Kyle Paulson (92.0) Caleb Blanchette (752) Autin Stuard (145) Kyle Paulson (28) Dillon Klien (327.5) Wesley Smith (.509)

Series History

Olmstead vs. USC
Last Meeting BYU won 3-1 in Provo
Last BYU Win 3-1 win in Provo on 3/31/23 (senior night) Last USC Win 3-0 win in LA on 3/5/22

2024 Team Stats

BYU		Category		USC
1,005	0	Kills	0	1,009
11.96	•	Kills per Set	0	11.87
.295	0	Hitting Percentage	0	.309
164.5	0	Blocks	0	210.0
1.95	0	Blocks per Set	0	2.47
944	•	Assists	0	932
116	•	Service Aces	0	100
681	•	Digs	0	655



BYU Game Notes

Final Games of the Regular Season

After senior night weekend in Provo, the Cougars will travel to face conference opponent USC in a pair of matches from April 5-6. It will be BYU's final two matches of the regular season.

In the Rankings

The Cougars moved up one spot to No. 6 in Week 13 of the AVCA Coaches Poll. Overall, BYU has been ranked in the top-10 since February 6, 2023 for a total of 26 consecutive weeks in a row. BYU's highest rank this year has been six, with two previous rankings at No. 6 on the week of February 12, 2024 and the week of March 4, 2024.

Cougars vs. Trojans

BYU is currenly on a two-game win streak against the Trojans, defeating USC in four sets in back-to-back games in Provo in 2023. BYU head coach Shawn Olmstead has never lost to USC in Provo as his overall record against USC is 13-3, with all three losses occurring on the road.

AVCA National Player of the Week

Junior outside hitter Luke Benson was named AVCA National Collegiate Men's Volleyball Player of the Week on March 26. Benson led the Cougars with 47 kills on a .412 hitting percentage through two five-set victories over No. 8 Pepperdine on the road, averaging 4.70 kills per set. On Friday, Benson led the Cougars with 21 kills in the match on a .318 clip, tying his career high in kills. The following day, Benson led all players in kills with 26 to set a new career high. His record-setting performance on Saturday included a .512 clip and five blocks.

Teon Taylor in the Record Books

Junior middle blocker Teon Taylor currently has 26 solo blocks throughout his career, putting himself at No. 9 all-time in the BYU men's volleyball rally scoring era for career solo blocks. The eighth most is Rob Nielson with 28. Taylor is also the only Cougar to have started in all of BYU's 22 matches this season, playing in 83 of BYU's 84 total sets.

Ace King Kupono Browne

Senior opposite Kupono Browne leads the Cougars with 32 aces on the season. Browne also has 73 career aces in three seasons with BYU, recently tying Rob Stowelll to hold the record for 9th most in BYU MVB history (rally scoring era). Browne would need eight more to secure eighth place as the next closest is Victor Batista (2004-06) who finished with 80 career aces at BYU.

BYU Game Notes continued

Jon Stanley Sets Played

Senior Jon Stanley has currenlty played in 375 sets during his collegiate career, recently surpassing Michael Hatch (2013-2016) as the 10th most all-time in BYU men's volleyball history (rally scoring era). Stanley would need to play in five more sets to secure 8th place and pass BYU's 2023 libero Mitchel Worthington who finished with 379 sets.

Gavin Julien in the Record Books

Senior middle blocker Gavin Julien is now tied for 11th all-time in BYU men's volleyball history for career solo blocks, with 22 total. The next closest is Carlos Moreno (2002-2004) who finished with 25 solo blocks and sits in 10th place all-time. His career hitting percentage is also currently at .401 which would tie him for fifth place all-time in BYU men's volleyball history.

Smith Fieldhouse Magic

BYU currently averages 3,460 fans per home game so far in 2024, leading the MPSF in attendance. The Cougars have accumlated 41,518 through games as of March 28th, with the second-highest attendance in the country. Hawaii leads with an average of 6,035 as its venue can hold up to 10,300 fans compared to the Fieldhouse's 5,000.

BYU under Head Coach Shawn Olmstead

Since becoming the BYU men's volleyball coach in 2016, Shawn Olmstead has coached the Cougars to four 20-win seasons and three Mountain Pacific Sports Federation Tournament Championships, with the most recent title in 2021 where the Cougars reached the NCAA National Championship match.

USC Highlight

The Trojans' 2.47 blocks per set ranks second in the MPSF and is eighth in the nation. USC has produced 10 matches in double-digit blocks and set a season-high mark with 15.5 blocks against No. 4 Ohio State on Jan. 20. In all, USC has out-blocked its opponent 14 times this season.

MPSF Season

BYU is 6-4 in MPSF Play in 2024. BYU has been a member of the MPSF since 1993 and are eight-time conference champions and 10-time regular season champions. Last year, the Cougars were 8-4 in conference play during the regular season, ending their season after a five-set loss to Stanford in the MPSF Semifinal match.

2024 Schedule

Overall 15-7 | Home 9-5 | Away 6-2 | MPSF 6-4

January

5 vs. No. 11 Ball State 7 PM BYUtv Provo, UT
6 vs. No. 11 Ball State 7 PM BYUtv Provo, UT
11 at No. 10 Loyola Chicago 7 PM Chicago, IL
13 at No. 15 Lewis 7 PM Romeoville, IL
19 at No. 15 UCSB 6 PM Santa Barbara, CA
20 at No. 15 UCSB 6 PM Santa Barbara, CA
22 vs. No. 14 Princeton 7 PM BYUtv Provo, UT
23 vs. No. 14 Princeton 7 PM BYUtv Provo, UT
26 vs. No. 7 UC Irvine 7 PM BYUtv Provo, UT
27 vs. No. 7 UC Irvine 7 PM BYUtv Provo, UT

February

8 vs. Long Island 7 PM BYUtv Provo, UT
10 vs. Long Island 7 PM BYUtv Provo, UT
16 vs. No. 2 GCU 7 PM BYUtv Provo, UT
17 vs. No. 2 GCU 7 PM BYUtv Provo, UT
23 vs. No. 4 UCLA 7 PM BYUtv Provo, UT
24vs. No. 4 UCLA 7 PM BYUtv Provo, UT

March

8	. at Stanford 7 PM Stanford, CA
9	at Stanford 6 PM Stanford, CA
22	at Pepperdine 6 PM Malibu, CA
23	at Pepperdine 5 PM Malibu, CA
29	vs. CUI 7 PM BYUtv Provo, UT
30	vs. CUI 7 PM BYUtv Provo, UT

April

5	at USC 6 PM	Los Angeles
6	at USC 6 PM	Los Angeles
17-20 MPSI	F Tournament	Stanford, CA

May

2-4 NCAA Tournament | Long Beach, CA

Wins are in bold All times listed are local to site MPSF and NCAA Tournament games are underlined

Home games.14Neutral games.0Away games.10Total regular season games.24
All-time home record (through 2023) 394-92
All-time away record (through 2023) 230-168
All-time neutral record (through 2023)

2024 Season Preview

BYU men's volleyball achieved a perfect 14-0 home record in the Smith Fieldhouse for the first time since 2014.

Head coach Shawn Olmstead accomplished 150 career wins as the BYU men's volleyball head coach when the Cougars defeated Stanford in four sets on April 14, 2023.

The Cougars bring back outside hitter Miks Ramanis who was an All-American honorable mention by the American Volleyball Coaches Association as part of its 2023 awards. It was the sophomore's first honor from the AVCA. Ramanis was also named to the 2023 All-MPSF First Team.

Middle blocker Gavin Julien was named 2023 All-MPSF Honorable Mention and Trent Moser was named to the 2023 MPSF All-Freshman Team.

On the defensive side, junior middle blocker Teon Taylor returns as a 2023 finalist for Off the Block's Blocker of the Year, finishing the 2023 season with a career-high of 14 solo blocks and 135 total blocks.

Taylor was also named to the Preseason Second-Team All-American by Off the Block.

BYU finished in fifth for most blocks per set with an average of 2.39 blocks per set, totaling 102 blocks as a team in the 2023 season.

Overall, the Cougars were ranked for 12 consecutive weeks in the 2023 campaign. BYU held a top-10 ranking in the AVCA Coaches Poll for all but four weeks during the regular season. The Cougars entered the 2023 season unranked.

BYU led the MPSF in attendance, with an average of 3,890 fans per home game.

BYU led the nation in percentage capacity, with home games averaging 77.79% full attendance in 2023.

BYU drew 5,071 fans at its home game against Ohio State in the Smith Fieldhouse, for a top-two attendance record in the last five years.

The team finished with 1,220 kills, 1,157 assists, 117 aces, 786 digs and 259 blocks in 2023.

The Cougars finished with a final ranking of No. 8 in the AVCA Coaches Poll.



Quick Facts

Location Provo, Utah
Founded
Enrollment
Nickname
Colors White, navy and royal blue
University President C. Shane Reese
Athletics Director Tom Holmoe
Head Coach Shawn Olmstead
Conference Mountain Pacific Sports Federation
Home Court Smith Fieldhouse
Capacity
Surface Teraflex
First Year of Men's Volleyball
Overall Record
Last Five Years Record (2019-2023)
National Championships
1999, 2001, 2004
National Championship Appearances
1999, 2001, 2003, 2004, 2013, 2016, 2017, 2021
MPSF Tournament Champions
1991, 2001, 2004, 2013, 2014, 2016, 2018, 2021
First Team All-Americans
First Team All-Conference
25 players, 44 times
NCAA Tournament Apperances
near roundinent appetunces

Athletic Communications

Sports Information Director Lauren Thomas Bosco
Email mvolleyball_sid@byu.edu
Phone
Twitter @byumvolleyball
Associate Athletic Director of
Communications and Media Strategy Jon McBride
Email jonathanmcbride@byu.edu

Alphabetical Roster

Numerical Roster

LAST, First
15 ADAM, Bernardo
1 BENSON, Luke
11 BRADY, Jared
13 BROWNE, Kupono
6 FIFE, Jackson
19 GANT, Ethan
7 HAINE, Noa
3 HERGET, Tyler
20 JARMAN, Cooper
10 JULIEN, Gavin
14 LITTLE, lan
23 RAMANIS, Miks
2 SAURER, Kyle
8 SORENSON, Caleb
24SPLISBURY, Brigham
4 STANLEY, Jon
22 SUTTON, Jack
21 TAYLOR, Teon
5 WATTS, Tyler

#	Name	Pos.	Class	Hometown	Previous School
1	Luke Benson	OH	Jr.	Newbury Park, Calif.	Newbury Park High School
2	Kyle Saurer	S	Fr.	Elgin, Illinois	Elgin Academy
3	Tyler Herget	S	So.	Darien, Connecticut	Penn State University
4	Jon Stanley	L/OH	Sr.	Honolulu, Hawaii	Kaiser High School
5	Tyler Watts	MB	So.	Gilbert, Arizona	Benedictine University Mesa
6	Jackson Fife	L	So.	Los Angeles, Calif.	Palo Verde High School
7	Noa Haine	S	Jr.	Honolulu, Hawaii	Punahou School
8	Caleb Sorenson	MB	Fr.	Wheaton, Illinois	Wheaton North High School
10	Gavin Julien	MB	Sr.	Whitefish Bay, Wis.	Whitefish Bay High School
11	Jared Brady	OH	So.	Las Vegas, Nevada	Palo Verde High Schooll
13	Kupono Browne	OPP	Sr.	Honolulu, Hawaii	Stanford University
14	lan Little	OH	So.	Temecula, Calif.	Temecula Valley High Schoo
15	Bernardo Adam	L	So.	Santa Catarina, Brazil	Colégio de Aplicação Univali
19	Ethan Gant	MB	So.	Laguna Hills, Calif	Laguna Hills High School
20	Cooper Jarman	S	So.	Las Vegas, Nevada	Palo Verde High School
21	Teon Taylor	MB	Jr.	Las Vegas, Nevada	Centennial High School
22	Jack Sutton	OH	So.	San Diego, Calif.	Rancho Bernardo High Scho
23	Miks Ramanis	OH	Jr.	Walnut Creek, Calif.	Northgate High School
24	Brigham Spilsbury	OH	So.	Mesa, Arizona	Mesa High School

	Elgin Academy
	Penn State University
	Kaiser High School
	Benedictine University Mesa
	Palo Verde High School
	Punahou School
	Wheaton North High School
	Whitefish Bay High School
	Palo Verde High Schooll
	Stanford University
	Temecula Valley High School
il	Colégio de Aplicação Univali
	Laguna Hills High School
	Palo Verde High School
	Centennial High School
	Rancho Bernardo High School
	Northgate High School
	Mesa High School

Coaching Staff

Head Coach	Shawn Olmstead
Assistant Coach	Devin Young
Assistant Coach	Otavio Souza
Director of Operations	. Aubrev Rushing

Support Staff

Deputy Athletic Director Brian Santiago
Athletic Trainer
Strength & ConditioningTurreal Moore
Equipment Chris Andersor
Communications Lauren Thomas Bosco
Marketing Katelyn Williams
Social Media Sophie Candland
Creative ContentBen Thornock
Director of Events R.J. Matte
Academics Bryan Walker

Pronunciations

KUPONO BROWNE Koo-poe-no Brown	
(Jackson) FIFE Rhymes with "life"	
NOA HAINE No-uh Hane	
(Tyler) HERGET HER-get	
MIKS RAMANIS Mix raw-men-iss	
(Kyle) SAURER Sounds like "sour"	
OTAVIO SOUZAOh-tah-vee-o Soh-zah	
TEON (Taylor) Tee-on	
Find audio clips on byucougars.com/sports/mens-volleyball/roster	

By Position

Libero (2)

Bernardo Adam So
Middle Blocker (5)
Caleb Sorenson F
Ethan Gant F
Tyler Watts So
Teon Taylor
Gavin Julien
Opposite Hitter (2) lan Little
Outside Hitter (6)
Outside Hitter (6) Jared Brady So
Jared Brady So
Jared Brady So Brigham Spilsbury S
Jared BradySoBrigham SpilsburySLuke BensonJMiks RamanisJ
Jared BradySoBrigham SpilsburySLuke BensonJ
Jared Brady So Brigham Spilsbury S Luke Benson J Miks Ramanis J Jack Sutton So Jon Stanley S
Jared Brady So Brigham Spilsbury S Luke Benson J Miks Ramanis J Jack Sutton So Jon Stanley S

Noa Haine. Jr.

By Class

Senior (3)

Kupono Browne OPP
Jon Stanley L/DS
Gavin Julien MB
Junior (4)
Teon Taylor MB
Luke Benson OH
Miks Ramanis OH
Noa Haine
Sophomore (9)
Ethan Gant MB
Tyler Watts MB
Bernardo Adam OH
Jared Brady OH
Brigham Spilsbury OH
Jack Sutton OH
Jackson Fife L
Cooper Jarman
Tyler Herget
,
Freshman (3)
Kyle Saurer S
Caleb Sorenson MB
lan Little OPP

By Hometown

Tyler Watts Gilbert Brigham Spilsbury Mesa
California (5) Jack Sutton San Diego Luke Benson. Newbury Park Ethan Gant . Laguna Hills Miks Ramanis . Walnut Creek lan Little Temecula
Connecticut (1) Tyler Herget Darien
Hawaii (3) Noa Haine
Illinois (2) Kyle Saurer
Nevada (4) Teon Taylor Las Vegas Jared Brady Las Vegas Cooper Jarman Las Vegas Jackson Fife Las Vegas
Wisconsin (1) Gavin Julien Whitefish Bay
International (1) Bernardo Adam Brazil

2024 MPSF Preseason Poll	BYU's Record in 2024 When	Division 1 Winningest Teams
Team (Place) 2023 Record (Overall, MPSF)	Overall	The Cougars historically rank among the best in the NCAA. Since BYU's men's volleyball program debut
UCLA (1)	Nonconference 9-3	in 1990, the Cougars are one of the most winningest
Stanford (2)	Home9-5	teams of all-time.
BYU (3) 19-7, 8-4	Away 6-2	
GCU (3)	Neutral0-0	All-time by Percentage*
USC (5)		1
Pepperdine (6)	Largest margin won 25-11 (at Lewis 1/13)	2
Concordia (7) 8-19, 2-10	Largest by an opponent 16-25 (at Lewis 1/13)	3 Ohio State
2024 MPSF Standings - April 1	Most points won in a set 31-29 (vs UCLA 2/23)	4
	Longest set	5 Loyola Chicago
Team Record (Conference, Overall)	Playing top-10 ranked opponents 5-6	6
	Playing unranked/non top-10 oppponents 10-1	/
1. Grand Canyon	ridying dilianked/non top to oppponents to t	Last Five Years by Wins**
2. UCLA	In three sets	1
3. BYU	In four sets	
4. Pepperdine. (5-5, 17-7) 5. USC (2-6, 11-11)		3 Long Beach State 94
6. Stanford (2-6, 9-11)		4 UCLA 92
6. Condordia	Winning the first set	5 Penn State 86
	Winning the second set 10-1	
2024 AVCA Coaches Poll - April 1	Winning the third set 9-2	= : :
7 2024 0 11 0 1	Winning the fourth set 5-2	8 BYU 80
Team 2024 Overall Record	7.5	1 IF' V 1 D 1 **
1. Long Beach State	Losing the first set	
2. UCLA		1
3. Grand Canyon		3. Lewis
4. Hawaii	Losing the louith set1-2	4
5. UC Irvine	Hitting .250 or better	
6. BYU	_	6 Loyola Chicaho
7. Stanford9-11	_	7 Penn State
8. Pepperdine 17-7	Opponent hitting .249 or worse 5-2	1Lincoln Memorial
9. Penn State17-6		2 UC Santa Barbara
10. Ohio State	Outblocking opponent 8-2	10
11. Ball State	Getting outblocked6-5	
12. Loyola Chicago		All-time by Victories*
13. USC	Monday	1
14. Lewis	Tuesday1-0	2
15. C3UN11-12	Wednesday	3. Ohio State 1144 4. Penn State 1039
For the full top-20 rankings this week, go to avca.	Thursday 2-0 Friday	5 Long Beach State 908
org/polls.	Saturday	5 Long beach state 900
		10
2023 vs 2024 Team Information	2024 Team Statistics	11
2023 Record	W.L	12
2023 Final AVCA Ranking 8th	W-L percentage	13 Stanford
2023 Postseason Finish1-1, MPSF Semifinals	Blocks per set	14
2023 MPSF Record. 9-5, 2nd	Aces per set	15
	Assists per set	

Kills per set. 11.96 (17th in NCAA)

Highest attendance 5,024 vs UCLA (2/24)

Starters Returning/Lost 6/2

Newcomers/True Freshmen 5/1

^{*}minimum of 10 years as a National College institution
**minimum of 5 years as a National College institution

2024 Starting Lineups by Position

Date	Opponent	Setter	Libero	OH	OPP	ОН	MB	MB
1.5	Ball State	Noa Haine	Bernardo Adam	M. Ramanis	T. Moser	L. Benson	G. Julien	T. Taylor
1.6	Ball State	Noa Haine	Bernardo Adam	M. Ramanis	K. Browne	L. Benson	G. Julien	T. Taylor
1.11	@ Loyola Chicago	Noa Haine	Bernardo Adam	M. Ramanis	K. Browne	L. Benson	G. Julien	T. Taylor
1.13	@ Lewis	Noa Haine	Bernardo Adam	M. Ramanis	K. Browne	L. Benson	G. Julien	T. Taylor
1.19	@ UC Santa Barbara	T. Herget	Bernardo Adam	M. Ramanis	K. Browne	T. Moser	G. Julien	T. Taylor
1.20	@ UC Santa Barbara	T. Herget	Bernardo Adam	M. Ramanis	K. Browne	T. Moser	G. Julien	T. Taylor
1.22	Princeton	T. Herget	Bernardo Adam	M. Ramanis	T. Moser	L. Benson	G. Julien	T. Taylor
1.23	Princeton	T. Herget	Jackson Fife	Jon Stanley	T. Moser	L. Benson	G. Julien	T. Taylor
1.26	UC Irvine	T. Herget	Jackson Fife	M. Ramanis	T. Moser	L. Benson	G. Julien	T. Taylor
1.27	UC Irvine	T. Herget	Jackson Fife	M. Ramanis	T. Moser	L. Benson	G. Julien	T. Taylor
2.8	LIU	T. Herget	Jackson Fife	M. Ramanis	T. Moser	L. Benson	G. Julien	T. Taylor
2.10	LIU	T. Herget	Jackson Fife	M. Ramanis	K. Browne	T. Moser	Ethan Gant	T. Taylor
2.16	GCU	T. Herget	Jackson Fife	M. Ramanis	K. Browne	L. Benson	G. Julien	T. Taylor
2.17	GCU	T. Herget	Jackson Fife	M. Ramanis	K. Browne	L. Benson	G. Julien	T. Taylor
2.23	UCLA	T. Herget	Bernardo Adam	M. Ramanis	K. Browne	L. Benson	G. Julien	T. Taylor
2.24	UCLA	T. Herget	Bernardo Adam	M. Ramanis	K. Browne	L. Benson	G. Julien	T. Taylor
3.8	@ Stanford	T. Herget	Bernardo Adam	M. Ramanis	K. Browne	L. Benson	G. Julien	T. Taylor
3.9	@ Stanford	T. Herget	Bernardo Adam	M. Ramanis	K. Browne	L. Benson	G. Julien	T. Taylor
3.22	@ Pepperdine	T. Herget	Bernardo Adam	M. Ramanis	K. Browne	L. Benson	G. Julien	T. Taylor
3.23	@ Pepperdine	T. Herget	Jackson Fife	M. Ramanis	K. Browne	L. Benson	G. Julien	T. Taylor
3.29	CUI	T. Herget	Jackson Fife	Jon Stanley	K. Browne	L. Benson	G. Julien	T. Taylor
3.30	CUI	T. Herget	Jackson Fife	Jon Stanley	K. Browne	M. Ramanis	G. Julien	T. Taylor
4.5	@USC							
4.6	@USC							

2024 Match-by-Match Statistical Leaders

Date	Opponent	Assists	Digs	Hitting % (Min. 10 Att.)	Kills	Aces	Attacks	Blocks
1.5	Ball State	Haine (30)	Luke Benson (7)	Luke Benson (.762)	Luke Benson (17)	Kupono Browne (2)	Luke Benson (21)	T. Taylor (3)
1.6	Ball State	Haine (23)	Luke Benson (7)	Miks Ramanis (.727)	Kupono Browne (9)	Luke Benson (4)	K. Browne (18)	G. Julien (4)
1.11	@ Loyola Chicago	Haine (50)	Bernardo Adam (15)	Teon Taylor (.800)	Luke Benson (21)	Luke Benson (4)	Luke Benson (39)	G. Julien (6)
1.13	@ Lewis	Herget (32)	Miks Ramanis (11)	Gavin Julien (.467)	Trent Moser (14)	Tyler Herget (4)	Trent Moser (24)	G. Julien (5)
1.19	@ UC Santa Barbara	Herget (45)	Tyler Herget (9)	Luke Benson (.727)	Trent Moser (22)	Kupono Browne (4)	Trent Moser (41)	G. Julien (3)
1.20	@ UC Santa Barbara	Herget (40)	Tyler Herget (5)	Trent Moser (.522)	Trent Moser (14)	Tyler Herget (2)	Ramanis/Moser (23)	Julien/Browne (5)
1.22	Princeton	Herget (27)	Tyler Herget (8)	Luke Benson (.467)	Trent Moser (12)	Luke Benosn (2)	Trent Moser (21)	G. Julien (5)
1.23	Princeton	Herget (33)	Jackson Fife (7)	Luke Benson (.650)	Luke Benson (13)	Four players (1)	Trent Moser (26)	Four players (1)
1.26	UC Irvine	Herget (37)	Trent Moser (8)	Gavin Julien (.364)	Trent Moser (15)	Stanley/Moser (1)	Trent Moser (40)	T. Taylor (8)
1.27	UC Irvine	Herget (51)	Jackson Fife (11)	Gavin Julien (.357)	Luke Benson (21)	Miks Ramanis (5)	Luke Benson (48)	T. Taylor (5)
2.8	LIU	Herget (32)	Jackson Fife (8)	K. Browne (.462)	Trent Moser (10)	Kupono Browne (4)	Trent Moser (21)	T. Taylor (5)
2.10	LIU	Herget (31)	Tyler Herget (8)	K. Browne (.480)	Kupono Browne (14)	Kupono Browne (3)	Kupono Browne (25)	Gant/Taylor (4)
2.16	GCU	Herget (41)	Luke Benson (8)	Teon Taylor (.643)	Luke Benson (13)	Kupono Browne (2)	Luke Benson (36)	G. Julien (4)
2.17	GCU	Herget (30)	Tyler Herget (6)	Miks Ramanis (.313)	Kupono Browne (11)	Jon Stanley (2)	Kupono Browne (21)	T. Taylor (4)
2.23	UCLA	Herget (52)	Adam/Browne (6)	Gavin Julien (.500)	Luke Benson (16)	Kupono Browne (4)	Kupono Browne (33)	L. Benson (1)
2.24	UCLA	Herget (34)	Tyler Herget (12)	Teon Taylor (.429)	Miks Ramanis (12)	Luke Benson (2)	Miks Ramanis (37)	T. Herget (4)
3.8	@ Stanford	Herget (50)	Miks Ramanis (13)	Gavin Julien (.417)	Kupono Browne (26)	Benson/Browne (2)	Browne (46)	T. Taylor (5)
3.9	@ Stanford	Herget (34)	#1, #3 and #23 (6)	Miks Ramanis (.444)	Miks Ramanis (16)	Miks Ramanis (2)	Miks Ramanis (27)	Browne/Taylor (2)
3.22	@ Pepperdine	Herget (45)	Tyler Herget (10)	Luke Benson (.318)	Luke Benson (21)	lan Little (4)	Luke Benson (44)	T. Taylor (6)
3.23	@ Pepperdine	Herget (52)	Kupono Browne (13)	Luke Benson (.512)	Luke Benson (26)	Miks Ramanis (2)	Benson/Ramanis (41)	G. Julien (11)
3.29	CUI	Herget (36)	Tyler Herget (10)	Jon Stanley (.429)	Luke Benson (20)	K. Browne (2)	Luke Benson (37)	T. Taylor (5)
3.30	CUI	Herget (32)	Kupono Browne (9)	K. Browne (.409)	Kupono Browne (13)	#4, #7, #11 and #13 (1)	Kupono Browne (22)	G. Julien (5)
4.5	@ USC							
4.6	@ USC							

2024 Individual Season Highs - Impact Players

#1 Luke Benson Kills	26 (at Pepperdine 3/23)
Aces	
Digs	9 (vs UC Irvine 1/27)
Total Blocks	6 (vs UC Irvine 1/26)

#3 Tyler Herget	
Assists	52 (twice, 2/23 and 3/23)
Aces	4 (at Lewis 1/13)
Digs	
Total Blocks	

#4 Jon Stanley	
Aces	2 (vs GCU 2/17)
Kills	
Total Blocks	

#7 Noa Haine	
Assists	50 (at Loyola Chicago 1/11)
Aces	1 (twice)
Digs	14 (at Loyola Chicago 1/11)
Total Blocks	

#10 Gavin Julien	
Total Blocks	11 (at Pepperdine 3/23)
Solo Blocks	2 (at Pepperdine 3/23)
Block Assists	
Kills	
Digs	

#13 Kupono Browne	
Kills	26 (at Stanford 3/8)
Hitting % (min. 10 kills)	0.480 (vs LIU 2/10)
Aces	4 (three times)
Digs	
Total Blocks	5 (twice)

#14 Ian Little	
Aces	.4 (at Pepperdine 3/22)
#15 Bernardo Adam	
Digs	. 15 (at Loyola Chicago 1/11)
Assists	.8 (at Loyola Chicago 1/11)
#19 Ethan Gant	
Kills	. 3 (vs LIU 2/10)
Total Blocks	. 4 (vs LIU 2/10)
Block Assists	. 4 (vs LIU 2/10)
#21 Teon Taylor	
Total Blocks	. 8 (vs UC Irvine 1/26)
Solo Blocks	. 2 (at UCSB 1/19)
Block Assists	. 8 (vs UC Irvine 1/26)
Kills	. 9 (vs GCU 2/16 + vs UCLA 2/24)
Digs	. 4 (at Stanford 3/8)
Aces	.1 (vs UCLA 2/23)
#23 Miks Ramanis	
Kills	. 17 (at Pepperdine 3/23)
Hitting % (min. 10 kills)	.522 (vs UCLA 2/23)
Aces	.5 (vs UC Irvine 1/27)
Digs	. 13 (at Stanford 3/8)
Total Blocks	.5 (at Pepperdine 3/23)
#6 Jackson Fife	
Digs	. 12 (at Pepperdine 3/23)
Assists	.5 (at Pepperdine 3/23)



2024 Team Game Highs

Attack Percentage	
.455	at UCSB (1/20)
.425	vs CUI (3/30)
.390	1 7
	vs. Ball State (1/6)
	vs. Princeton (1/23)
137 0	

Kills	
67	at Pepperdine (3/23)
	at Stanford (3/8)
61	at Loyola Chicago (1/11)
61	vs UCLA (2/23)
55	vs. UC Irvine (1/27)
	,

Kills 3–Sets	
46	at UCSB (1/20)
45	
45	
41	
39	
	(,,,

Kills 4-Sets	
49	at UCSB (1/19)
	vs UC Irvine (1/27)

Kills 5-Sets	
67	at Pepperdine (3/23)
64	at Stanford (3/8)
	at Loyola Chicago (1/11)

iolai Attempts	
143	at Stanford (3/8)
138	at Pepperdine (3/23)
137	
131	
126	

Assists	
60	
60	at Stanford (3/8)
60	
56	vs UCLA (2/23)
51	vs. UC Irvine (1/27)
Digs	
53	at Pepperdine (3/23)
47	at Loyola Chicago (1/11)

Aces	
11	vs UCLA (2/23)
9	at Lewis (1/13)
9	1111 (2 /10)

17.0at Pepperdine (3/23)
12.5vs. UC Irvine (1/26)
12.0at Pepperdine (3/22)







Coaching History

2016-present	Head Coach, BYU
2011-14	Head Coach (WVB), BYU
2008-10	Assistant Coach (WVB), BYU
2006-07	Assistant Coach, Utah State
2005	Assistant Coach, Cal Poly
2004	Volunteer Coach, Utah Valley

College

2000-04..... Brigham Young University

Collegiate Career Highlights

Helped BYU win National Championships in 2001 and 2004, along with a national runner-up finish in 2003. During his senior season in 2004, Olmstead recorded the third-most digs in a single season in school history with 230. Overall, he recorded 320 digs in his career.

High School Highlights

Played volleyball at Carpinteria High School. He was named the high school league's MVP during his senior season. Set a school record with 47 kills in a match.

Year-by-Year

Year	Record	Pct.	MPSF	Pct.
2016	27-4	.871	19-3	.864
2017	26-5	.839	18-2	.889
2018	22-7	.759	10-2	.833
2019	13-12	.520	6-6	.500
2020	17-1	.944	6-0	1.00
2021	20-4	.833	19-3	.864
2022	8-17	.320	3-9	.250
2023	19-7	.731	8-4	.667
TOTALS	152-57	.727	89-29	.754

Conference Championships

MPSF Tournament Champs.. Three (2016, 2018, 2021)

SHAWN OLMSTEAD

Shawn Olmstead has been the head coach of the BYU Men's Volleyball program since 2015, with the 2016 season being his first. Olmstead has advanced BYU to the national championship match of the NCAA Tournament three times so far in his coaching career: 2016, 2017 and 2021. He also helped BYU to three-straight NCAA Final Four appearances for the first time in program history from 2016-2018. Olmstead led BYU to three MPSF regular-season titles in his first three season as head coach from 2016-2018 as well. Along with this, he guided BYU to three MPSF Tournament championships in 2016, 2018 and 2021. He is a four-time MPSF Coach of the Year (2016, 2018, 2020, 2021). Nine athletes that he has coached are All-Americans, with a total of 19 AVCA All-America honors. At the end of the 2020 season, his winning percentage of .784 (105-29) is the highest of any active men's volleyball coach in the NCAA Division I-II. Olmstead coached BYU to a winning record for six years in-a-row (2016-2021) at the helm of the program. For the first time since 1996 in BYU Men's Volleyball history, the Cougars finished with a losing record last season in 2022. When asked about the 2022 season, Olmstead said, "I was proud of our team and the way they stayed the course throughout the entire season. It was a difficult season no doubt as it relates to overall wins and losses. Despite this, the team never hung their heads and never shied away from the task at hand. I'm proud of them for that. The amount of gratitude we have as a coaching staff for them and their heart, can't be put into words." Two seasons prior, Olmstead and the Cougars got their magical 2020 season devistatingly cut short due to the COVID-19 pandemic. During that time, Olmstead guided BYU to a 17-1 (6-0 MPSF) record and No. 1 national ranking. He also coached the AVCA National Player in 2020 as well, Gabi Garcia Fernandez. Throughout Olmstead's career, he's coached six AVCA First Team All-Americans, namely Gabi Garcia Fernandez (2021, 20), Davide Gardini (2020, 21, 22), Wil Stanley (2020), Brenden Sander (2018, 16), Ben Patch (2016) and Jake Langlois (2017). In his first year with the men's volleyball team, Olmstead coached the squad to the national championship match of the 2016 NCAA Tournament. He led his team to an outright MPSF regular-season and tournament title while being named the 2016 MPSF Coach of the Year. The Cougars finished with a 27-4 (19-3) record in 2016.

BYU Women's Volleyball Era

Olmstead saw his most successful season as head coach of the BYU women's volleyball team in 2014. He coached BYU to the national championship match of the NCAA tournament for its first time in program history. The Cougars became the first unseeded team in tournament history to make it to the final match. To get there, BYU upset No. 11 Arizona, No. 6 Florida State, No. 14 Nebraska and No. 2 Texas. The Cougars also won an outright West Coast Conference title after Olmstead led his squad to a 16-2 league record. Olmstead coached three All-Americans in 2014, including Jennifer Hamson, Alexa Gray and Amy Boswell. In 2012, Olmstead led the Cougars to their first conference title since 2005 and best season record (28-4) since 1998. Olmstead and the Cougars hosted the first two rounds of the 2012 NCAA tournament before losing in the round of 16 to No. 5 seeded Oregon, who went on to play in the natty against Texas. In 2011, Olmstead's first year as head coach and BYU's first year in the WCC, he led the team to a 21-9 record, its first season with 20 or more wins since 2007.





Director of Operations Aubrey Rushing

Oversees daily operations and administration for the BYU Men's Volleyball Program including:

- Event management liaison
- Apparel and equipment liaison
- Travel
- Statistician
- Video and compliance coordination
- Alumni relations
- Community support
- Incoming Freshmen matriculation
- Social media and academic liaison.

Education: Bachelor of Science (Southern Utah University)

Hometown: Greenville, North Carolina

Personal: Daughter of BYU Men's Volleyball Alumnus, Chris Rushing and BYU Swim Alumnus, Jeannine Rushing



Assistant Coach Devin Young


Former Cougar Devin Young joined the BYU men's volleyball team as an assistant coach ahead of the 2019 season. Young played middle blocker for the Cougars from 2008, 2011-14.

As a player, Young helped the Cougars win the 2013 and 2014 Mountain Pacific Sports Federation regular-season and tournament titles. BYU played in the NCAA tournament both years and advanced to the national championship match in 2013.

Young was named to the All-MPSF Second Team as a senior and made the MPSF All-Tournament Team in both 2013 and 2014. During his career, he averaged 1.38 kills per set as well as 1.09 blocks per set.

After graduating from BYU with a degree in business management, Young moved to Wisconsin where he stayed close to volleyball by coaching high school and club teams. In 2017, he returned to Utah to work for VolleyMetrics, a volleyball analytics company, where he worked with Division I volleyball coaches from across the country.

Young served a mission in Long Beach, California, after redshirting during the 2008 season. He hails from McMurray, Pennsylvania, and is married to Marie. The couple have three children.



Assistant Coach Otavio Souza

Souza came to BYU with three years of experience as the assistant coach for Cal's women's volleyball team, as well as two-year stints at both Saint Mary's College and Missouri Western State. Before that, he also coached at Georgetown. In Souza's first year at SMC in 2018, the Gaels finished the regular season 19-9, their best winning percentage since going 20-8 in 2010. The Gaels also went 2-0 against Pac-12 programs that season and punched their first ticket to the NCAA Tournament since 2012.

Souza wore a BYU jersey from 2009-2011, starting in 22 matches during his senior year, while collecting 119 kills, 94 blocks, 35 digs, 16 assists and seven service aces, with a .431 hitting percentage.

"Playing volleyball in the Smith Fieldhouse in front of thousands of fans at BYU is where I created great memories as a student-athlete," Souza said. "Our program has been competitive for many years. Coming back now as a coach is something really special for me to be a part of."

A Florianópolis, Brazil native, Souza went on to play professionally for Itajai Pro-Volei and Florianopolis Voleibol in Brazil, along with the Florida Wave.

Souza debuted as an assitant coach on January 6th, 2023 for Brigham Young University.



Individual Single Match Records - RSE*

KILLS	(most to 1	Oth most)
No.	Name Opponent	Date
35	Ben Patch at UC Irvine	3/1/13
33	Mike Wall vs. Stanford	4/20/02
32	Ben Patch vs. UCSB	4/21/16
32	Yosleyder Cala at UC Irvine	3/10/06
<u>31</u>	Gabi G. Fernandez at Concordia	3/28/19
<u>31</u>	Mike Wall at UCLA	2/23/02
30	Jonathan Alleman at Stanford	1/17/03
30	Mike Wall vs. Pacific	1/19/02
30	Mike Wall vs. Lewis	1/27/01
30	Davide Gardini vs. UCLA	4/16/22
29	Taylor Sander at USC	3/4/11
29	Mike Wall at Pepperdine	3/3/01
29	Davide Gardini vs GCU	2/26/22

KILLS IN THREE SETS (most to 6th most)		
No.	Name Opponent	Date
24	Ivan Perez vs. Stanford	2/23/08
23	Victor Batista at UC Santa Barbara	1/21/05
22	Ben Patch at Hawaii	3/2/16
22	Ivan Perez vs. Long Beach State	3/10/06
21	Joe Hillman at CSUN	1/16/04
20	Taylor Sander (twice)	
20	Yosleyder Cala vs. Pepperdine	2/4/06
20	Fernando Pessoa vs. Stanford	2/21/04
20	Mike Wall (twice)	
20	Joaquin Acosta vs. UCSB	3/29/02

KILLS IN FOUR SETS (most to 8th most)			
No.	Name Opponent	Date	
30	Mike Wall vs. Pacific	1/19/02	
27	Taylor Sander vs. Stanford (N)	4/26/12	
27	Andrew Stewart vs. USC	3/19/10	
26	Robb Stowell		
26	Ivan Perez at Long Beach State	3/21/08	
26	Yosleyder Cala vs. Hawaii	2/21/08	
26	Joe Hillman vs. Pepperdine	3/13/04	
25	Gabi Garcia Fernandez vs. USC	2/16/19	
25	Davide Gardini at UCSB	2/19/22	
25	Ben Patch at Loyola Chicago	1/7/17	

No.	Name Opponent	Date
72	Gabi G. Fernandez at Concordia	3/28/19
64	Ben Patch at UC Irvine	3/1/13
58	Taylor Sander (two times)	
58	Ivan Perez at UC Irvine	2/15/08
57	Mike Wall at UCLA	2/23/02
56	Taylor Sander vs. Stanford (N)	5/1/14
56	Davide Gardini at Stanford	4/9/22
55	Taylor Sander (two times)	
54	Taylor Sander vs. Stanford	2/23/13

e Wall (two times)	
TS IN THREE SETS (most to	6th most)
me Opponent	<u>Date</u>
tor Batista vs. Lewis (N)	1/5/05
n Perez vs. Long Beach State	3/25/05
leyder Cala vs. Pepperdine	2/4/06
lor Sander vs. UC Irvine (N)	5/4/13
n Perez vs. Stanford	2/23/08
e Langlois at Pepperdine	3/11/17
tt Underwood vs. Long Beach	2/20/15
lor Sander vs. Stanford	4/26/14
bb Stowell at Pepperdine	4/9/11
e Wall (two times)	
	IS IN THREE SETS (most to me Opponent tor Batista vs. Lewis (N) n Perez vs. Long Beach State sleyder Cala vs. Pepperdine flor Sander vs. UC Irvine (N) n Perez vs. Stanford e Langlois at Pepperdine tt Underwood vs. Long Beach flor Sander vs. Stanford ob Stowell at Pepperdine te Wall (two times)

TOTAL ATTEMPTS IN FOUR SETS (most to 9th most)			
No.	Name Opponent	<u>Date</u>	
<u>55</u>	Taylor Sander (two times)		
54	Mike Wall vs. Pacific	1/19/02	
51	Ben Patch at Loyola Chicago	1/7/17	
49	Gabi Garcia Fernandez vs. USC	2/16/19	
48	Ivan Perez at Long Beach State	1/11/14	
48	Andrew Stuart vs. USC	3/19/10	
47	Gabi G. Fernandez vs. UC Irvine	3/19/19	
47	Taylor Sander vs. Long Beach	1/11/14	
46	Gabi Garcia Fernandez (twice)		
46	Robb Stowell vs. Penn State (N)	3/12/10	
46	Joe Hillman vs. Pepperdine	3/13/04	

HITTING PERCENTAGE: MINIMUM OF 10 KILLS (1st-10th)				
Percentage	Name	<u>Date</u>		
<u>.923 (12-0-13)</u>	Michael Burke	4/15/04		
<u>.909 (10-0-11)</u>	Aaron Ferre	2/26/04		
.905 (19-0-21)	Yosleyder Cala	3/3/07		
.857 (12-0-14)	Felipe de Brito Ferreira	3/9/19		
.857 (12-0-14)	Yosleyder Cala	3/3/06		
<u>.857 (12-0-14)</u>	Jonathan Alleman	3/27/04		
<u>.846 (11-0-13)</u>	Russell Holmes	3/13/08		
.846 (11-0-13)	Chris Gorny	3/24/07		
.846 (11-0-13)	Russ Lavaja	1/12/03		
.842 (16-0-19)	Trent Sorensen	3/24/07		

HITTING PERCENTAGE:	: MINIMUM OF 13 KILLS (1	st-10th)
Percentage	Name	Date
.905 (19-0-21)	Yosleyder Cala	3/3/07
.857 (18-0-21)	Jonathan Alleman	3/27/04
.842 (16-0-19)	Trent Sorensen	3/24/07
.833 (15-0-18	Gabi Garcia Fernandez	3/12/21
.800 (13-1-15)	Russell Holmes	3/4/06
.789 (15-0-19)	Yosleyder Cala	1/12/07
.783 (18-0-23)	Victor Batista	3/12/04.
765 (13-0-17)	Taylor Evans	2/16/06

765 (14-1-18)	Joaquin Acosta	3/8/02
<u>.765 (17-1-21)</u>	Taylor Sander	3/30/13
<u>.750 (13-1-16)</u>	Davide Gardini	1/10/20

HITTING PERCENTAGE:	MINIMUM OF 15 KILLS (1	st-10th)
Percentage	Name	Date
<u>.905 (19-0-21)</u>	Yosleyder Cala	3/3/07
<u>.857 (18-0-21)</u>	Jonathan Alleman	3/27/04
<u>.842 (16-0-19)</u>	Trent Sorensen	3/24/07
<u>.833 (15-0-18)</u>	Gabi Garcia Fernandez	2/12/21
<u>.789 (15-0-19)</u>	Yosleyder Cala	1/12/07
<u>.783 (18-0-23)</u>	Victor Batista	3/12/04
<u>.765 (17-1-21)</u>	Taylor Sander	3/30/13
<u>.750 (16-1-20)</u>	Taylor Sander (two time	es)
<u>.750 (18-0-24)</u>	Luka Slabe	3/9/02
<u>.737 (15-1-19)</u>	Futi Tavana	3/31/11

SERV	ICE ACES		
Rk.	No.	Name	Date
1	9	Taylor Sander	1/18/14
2.	8	Gabi Garcia Fernandez	1/17/20
	8	Kevin Sagers	2/11/11
4.	7	Gabi Garcia Fernandez	1/4/20
	7	Taylor Evans	3/4/05
6.	6	Taylor Sander	4/6/12
	6	Yosleyder Cala	4/15/06
8.	5	Gabi G. Fernandez (3x)	
	5	Davide Gardini (2x)	
	5	Storm Fa'agata-Tufuga	2/21/18
	5	Kupono Browne	3/25/22

ASSISTS			
Rk.	No.	Name	Date
<u>1. </u>	84	Carlos Moreno	4/20/02
2.	79	Carlos Moreno	4/26/03
3.	78	Jeremiah Larsen	1/12/02
4.	77	Carlos Moreno	3/13/04
<u>5.</u>	76	Carlos Moreno	4/19/03
6.	75	Hector Lebron	4/14/01
<u>7. </u>	74	Carlos Moreno	2/23/02
8.	73	Yamil Perez	3/21/09
	73	Carlos Moreno	1/30/04
10.	72	Reed Chilton	2/19/10
	72	Yamil Perez	2/3/07
TOTAL B	LOCKS		

Rk.	No.	Name	Date
1.	15	Futi Tavana	4/21/12
	15	Futi Tavana	3/27/10
<u>3.</u>	14	Futi Tavana	3/16/12
4.	13	Felipe de Brito Ferreira	3/16/19
	13	Michael Hatch	4/24/14
	13	Otavio Souza	1/7/11

BLOCK S	SOLOS			2.	506	Taylor Sander	2014	TOTAL BLO	OCKS		
Rk.	No.	Name	Date	<u>3.</u>	492	Fernando Pessoa	2004	Rank	No.	Name	Year
1.	4	Jeff Robinson	4/20/02	4.	463	Andrew Stewart	2010	1.	172	Russell Holmes	2008
	4	Russ Lavaja	4/26/03	<u>5.</u>	461	Taylor Sander	2013	2.	169	Futi Tavana	2009
	4	Russell Holmes	1/12/02					<u>3.</u>	168	Russ Lavaja	2012
	4	Russell Holmes	3/13/04	KILLS PE	R SET			4.	165	Russ Lavaja	2010
5.	3	Miki Jauhiainen	2/27/21	Rank	No.	Name	Year	<u>5</u> .	162	Scott Bunker	2001
	3	Felipe de Brito Ferreira	4/19/03	1.	4.90	Mike Wall	2002				
	3	Joseph Grosh	4/14/01	2.	4.89	Taylor Sander	2012	SOLO BLO	CKS		
	3	Robb Stowell	2/23/02	3.	4.60	Taylor Sander	2014	Rank	No.	Name	Year
	3	Futi Tavana	3/21/09	4.	4.41	Mike Wall	2001	1.	28	Russell Holmes	2007
	3	Russ Lavaja	1/30/04	5.	4.32	Ben Patch	2016	2.	20	Michael Burke	2005
	3	Teon Taylor	3/4/23						20	Scott Bunker	2001
	-			TOTAL AT	TEMPTS			4.	19	Rob Neilson	2005
BLOCK A	ASSISTS			Rank	No.	Name	Year	5.	17	Russ Lavaja	2010
Rk.	No.	Name	Date	1.	1,021	Taylor Sander	2014	-			
1	14	Futi Tavana	3/27/10	2.	1,020	Mike Wall	2002	BLOCK AS	STSIS		
7	13	Michael Hatch	4/24/14	3.	976	Andrew Stewart	2010	Rank	No.	Name	Year
	13	Futi Tavana (3x)	., 2 .,	4.	947	Taylor Sander	2013	1	157	Russ Lavaja	2012
	13	Otavio Souza	1/7/11	5.	901	Ivan Perez	2008		157	Russell Holmes	2008
	13	Andrew Stewart	4/16/10	<u>J.</u>	301	TVAITT CICE	2000	3.	153	Futi Tavana	2009
	13	Scott Bunker	4/14/01	HITTING	DEDCENTAGE	(MIN. 250 ATTEMPTS)		<u>J.</u> 1	148	Russ Lavaja	2010
	13	Teon Taylor	1/27/23	Rank	Name	Percentage	Year	4. 5.	144	Michael Hatch	2016
7	12	Felipe de Brito Ferreira		1	Matt Olser		<u>2001</u>	<u>J.</u>	144	Futi Tavana	2010
0	11	Michael Hatch	4/1/16	<u>1.</u> 2.	Price Jarm		2016		144	TULI TAVATIA	
8.	11	Russ Lavaj	2/24/12	<u>z.</u> 3.	Michael Bu		2004	ASSISTS			
		KUSS Lavaj	Z/ Z4/ 1Z	<u>3.</u> 4.	Price Jarm		2017	Rank	No.	Name	Year
DIGS				<u>4.</u> 5.				<u>Kalik</u> 1	1,689	Carlos Moreno	
Rk.	No.	Nama	Data	<u>).</u>	Michael Bu	<u>urke .460 (270-52-474)</u>	2005	<u>l.</u>	1,567		2004
KK	No	Name Joel Silva	<u>Date</u>	HITTING	DEDCEMTACE	(MIN. 500 ATTEMPTS)		<u>Z.</u>	1,467	Carlos Moreno Rob Neilson	2002
<u>ı. </u>			4/3/08			` '	Voor	<u>3.</u>			2005
<u>2.</u>	20	Robb Stowell	2/19/10	Rk. Nam		Percentage	<u>Year</u>	<u>4.</u>	1,372	Carlos Moreno	2002
3.	19	Joel Silva	3/19/10	1. Michae		.458 (302-57-535)	2003	<u>5.</u>	1,252	Yamil Perez	2007
4.	18	Jaylen Reyes	3/7/15	2. Russel		.450 (301-65-520)	2008	DICC			
5.	17	Jaylen Reyes	4/25/15		en Sander	.395 (335-82-641)	2016	DIGS	Ma	Nama	V
	17	Andrew Stewart	2/4/10	3. Taylor		.395 (435-114-812)	2012	Rank	No.	Name	<u>Year</u>
	17	Joel Silva	1/23/10	<u>5. Futi Ta</u>	vana	.386 (255-60-505)	2009	<u>l</u>	249	Joel Silva	2009
8.	16	Tim Dobbert	3/24/17			(1411) (1-1-14)			249	Joel Silva	2008
	16	Jaylen Reyes (2x)				(MIN. 750 ATTEMPTS)	.,	3.	236	Ivan Perez	2008
				Rk.Name		Percentage 705 (475 114 012)	<u>Year</u>	<u>4.</u>	230	Shawn Olmstead	2004
Individ	dual Singl	e Season Records - RSE	*	1. Taylor		.395 (435-114-812)	2012	<u>5.</u>	224	Jaylen Reyes	2015
				2. Ben Pa		.379 (402-113-763)	2016	<u>6.</u>	223	Joel Silva	2010
SETS PL				3. Joaqui		.370 (427-128-808)	2002	7.	223	Andrew Stewart	2010
Rank	No.	Name	<u>Year</u>		nan Alleman	.365 (440-145-808)	2003	8.	208	Joel Silva	2007
1	125	Shawn Olmstead	2004	<u>5. Fernar</u>	ndo Pessoa	.360 (492-176-878)	2004	<u>9.</u>	206	Brian Rowley	2005
	125	Jonathan Alleman	2004					<u>10.</u>	199	Jaylen Reyes	2014
3.	122	Fernando Pessoa	2004	SERVICE							
4.	121	Carlos Moreno	2004	Rank	No.	Name	Year	_	_	I, the NCAA men's volle	-
5.	118	Andrew Stewart	2010	1.	56	Gabi Garcia Fernandez	2020		-	d the international scorin	_
	118	Joe Hillman	2004	2.	55	Taylor Sander	2014	for all me	n's volley	ball matches. Using the	rally-scor-
	118	Josue Rivera	2012	3.	52	Jake Langlois	2017	ing meth	od, the fir	rst team to 25 points is	considered
	118	Russ Lavaja	2012	4.	51	Gabi Garcia Fernandez	2018	the winne	er of a set	. The first team to win th	ree sets is
KILLS				-	51	Rafael Paal	2003	considere	d the mat	ch winner. (RSE= rally sco	oring era)
			V	C	4.4	Taylor Candor	2012				
Rank	No.	Name	<u>Year</u>	<u>6.</u>	44	Taylor Sander	2012				

Team Si	ngle Mat	ch Records - RSE*		DIGS				TOTAL BLOCKS
				Rank	No.	Name	Year	Rank Amount (Year)
KILLS				<u>1. </u>	69	at Hawai'i	3/16/12	1
Rank.#	Name		Year	2.	68	at Hawai'i	4/3/08	2 403.5 (2009)
<u>1. 91</u>	vs. Stanf	ord	4/20/02	3.	66	at UC Irvine	2/15/08	3 398.5 (2012)
2.89	at UCLA		2/23/02	<u>4.</u>	65	at USC	4/25/15	4 381.5 (2001)
3.87	vs. Stanf	ord	1/12/02	5.	64	at UC Irvine	1/7/10	5 371 (2004)
4.87	at Peppe	rdine	4/26/03					
5.84	vs. UCSB		3/28/08	Team S	Single Se	ason Records - RS	E*	ACES
_ 84	vs. Hawa	i'i	2/23/07					Rank Amount (Year)
_ 84	vs. Pepp	erdine	2004	KILLS				1 179 (2017)
84	at Pacific		2001	Rank		A	mount (Year)	2
				1			2,056 (2004)	3174 (2005)
TOTAL AT	TEMPTS			2			1,880 (2010)	4 152 (2013)
Rank	No.	Name	Year	3			1,866 (2003)	5149 (2014)
1.	191	at Pepperdine	4/26/08	4			1,807 (2002)	
2.	186	at UC Irvine	2/15/08	5			1,764 (2009)	ASSISTS
3.	185	at Long Beach State	1/30/04					Rank Amount (Year)
4.	179	vs. UCSB	3/28/08	TOTAL A	ATTEMPTS			1
	179	at UCLA	2/23/02	Rank .		A	mount (Year)	2
				1			3,894 (2010)	3
HITTING I	PERCENTAG	E		2			3,859 (2004)	4
Rank	Pct.	Name	Year	3			3,749 (2009)	5
1.	.655	at USC	1/31/01	4			3,650 (2008)	
<u>2.</u>	.603	at Hawai'i	3/5/20	5			3,613 (2003)	DIGS
3.	.573	at UCSD	2/16/06					Rank Amount (Year)
4.	.571	at USC	3/3/07		G PERCENT			1
	.556	vs. USC	4/8/16	Rank .		Perce	entage (Year)	2
				1			0.370 (2001)	3
SERVICE	ACES			2			0.361 (2004)	4 1,084 (2012)
Rank	No.	Name	<u>Year</u>	3			0.360(2016)	5
<u>1. </u>	16	vs. Penn State	5/1/03	4			0.358 (2020)	
2.	15	at UCSD	1/18/14	5			0.345 (2021)	WINS
2.	15	at Pepperdine	3/25/22				, ,	Rank Amount (Year)
4.	13	at CSUN	4/1/05	7			0.340 (2003)	1
	13	at UCSB	4/6/17				0.340 (2002)	2
								3
TEAM BLO	OCKS			*2020 9	Season ca	nceled due to the C	OVID-19 Pan-	4
Rank	No.	Name	Year	demic ((only 18 m	atches played)		5
1.	24.5	vs. UCSB	3/27/10					
2.	24	vs. CSUN	1/13/06	SOLO B	LOCKS			CONSECUTIVE WINS
3.	23.5	at Long Beach State	4/1/10	Rank .		A	mount (Year)	Rank Amount (Year)
4.	22.5	vs. UCLA	4/25/13				, ,	1
	22.5	at UCSD	2/11/12					2
								3
ASSISTS								4
Rank	No.	Name	<u>Year</u>	5			58 (2003)	
<u>1. </u>	91	vs. Stanford	4/20/02					
2.	85	at UCLA	2/23/02	BLOCK				Most 3-0 Wins
<u>3.</u>	83	at Pepperdine	4/26/03			A		Most 3-1 Wins
4.	82	vs. Hawai'i	2/23/07				, ,	Most 3-2 Wins 8 (2012)
	82	vs. Pepperdine	3/13/04				, ,	*C' 2001 II NCLL
	82	vs. Stanford	1/12/02				, ,	*Since 2001, the NCAA men's volleyball committee ad-
								opted the international scoring method for all men's
				5			. 648 (2013)	volleyball matches using the rally scoring method.

KILLS		(most to 9th most)	<u>110</u>	Davide Gardini	
No.	Name	Years Played	95	Jake Langlois	
<u>1,743</u>	Taylor Sander	2011-14	91	Ivan Perez	
1,557	Robb Stowell	2007-12	90	Rafael Paal	
1,494	Ivan Perez	2005-08	80	Victor Batista	2004-
1,433	Mike Wall	1999-02	73	Carlos Moreno	2002-
1,326	Gabi Garcia Fernandez	2018- 2021	Next ac	<u>tive: K. Browne with 72 (a</u>	<u>is of April 1, 2024)</u>
1,185	Davide Gardini	2019-2022			
1,119	Brenden Sander	2015-18	BLOCK	ASSISTS	(most to 10th mo
1,088	Joaquin Acosta	2000-02	No.	Name	Years Play
1,042	Ben Patch	2013, 16-17	<u>565</u>	Futi Tavana	2006, 09
			538	Russ Lavaja	2009
KILLS PE	R GAME	(most to 7th most)	482	Michael Hatch	2013
No.	Name	Years Played	477	Russell Holmes	2005-
4.86	Mike Wall	1999-02	<u>357</u>	Scott Bunker	1998
4.26	Taylor Sander	2011-14	<u>349</u>	Price Jarman	2014
3.99	Ben Patch	2013, 16-17	346	Michael Burke	2003-
3.89	Joaquin Acosta	2000-01	339	Miki Jauhiainen	2017- 2
3.82	Ivan Perez	2005-08	<u>317</u>	Hector Lebron	1997
3.70	Robb Stowell	2007-12	<u>309</u>	Taylor Sander	2011
3.35	Russell Holmes	2005-08			
			BLOCK	SOLOS	(most to 10th mo
TOTAL AT	ITEMPTS	(most to 9th most)	No.	Name	Years Play
No.	Name	Years Played	61	Russell Holmes	2005-
3,464	Taylor Sander	2011-14	60	Futi Tavana	2006
<u>3,409</u>	Robb Stowell	2007-12	46	Russ Lavaja	2009
<u>2,888</u>	Ivan Perez	2005-08	42	Michael Burke	
2,802	Mike Wall	1999-02	<u>31</u>	Scott Bunker	1998
<u>2,795</u>	Gabi Garcia Fernandez	2018- 2021		Victor Batista	2004-
<u>2,396</u>	Davide Gardini	2019-2022		Mac Wilson	1998
<u>2,374</u>	Brenden Sander	2015-18	28	Rob Neilson	2003-
2,162	Joaquin Acosta	2000-02	26	Teon Taylor	2021-pres
<u>2,052</u>	Ben Patch	2013, 16-17	25	Carlos Moreno	2002-
			22	Miki Jauhiainen	2017- 2
HITTING	PERCENTAGE	(most to 11th most)			
%	Name	Years Played	TOTAL E	BLOCKS	-
.494	Russell Holmes	2005-08	No.	Name	Years Play
.470	Mike Burke	2003-05	625	Futi Tavana	2006
.463	Price Jarman	2014-18	584	Russ Lavaja	2009
.409	Michael Hatch	2013-16	538	Russell Holmes	2005-
.401	Futi Tavana	2006, 09-12	500	Michael Hatch	2013
.378	Victor Batista	2004-06	388	Michael Burke	2003-
.5/0					
<u>.370</u>	Taylor Sander	2011-14		Scott Bunker	1998-
	Taylor Sander Jonathan Alleman	<u>2011-14</u> <u>2001-04</u>	369	Scott Bunker Price Jarman	1998 2014

2013, 16-17

2019-2022

1999-02

<u>339</u>

<u>338</u>

<u>316</u>

<u>312</u>

1.60	Hector Lebron	1997-01
1.55	Futi Tavana	2006-12
1.49	Matt Olsen	1995, 00-01
1.38	Michael Hatch	2013-16
1.37	Russ Lavaja	2009-13
1.32	Michael Burke	2003-05

	11001010	
ost to 10th most)	No.	Na
Years Played	4,628	Ca
2006, 09-12	4,284	He
2009-13	3,282	Le
2013-16	3,161	Ya
2005-08	3,061	Ca
<u> 1998-01</u>	2,790	Ro
2014-18	2,198	Jo
2003-05	2,060	W
2017- 2021	2,031	Re
1997-01	1,921	Br
2011-14		
	<u>1,921</u>	В

ASSISTS		. (most to 10th most)
No.	Name	Years Played
4,628	Carlos Moreno	2002-04
4,284	Hector Lebron	1997-01
<u>3,282</u>	Leo Durkin	2014-18
<u>3,161</u>	Yamil Perez	2006-10
3,061	Carlos Moreno	2002-04
2,790	Rob Neilson	2003-06
2,198	Joe Kauliakamoa	2008-12
2,060	Wil Stanley	2017-2021
2,031	Reed Chilton	2007-2010
1,921	Brian Congelliere	2005-08

	ייי כטוע	
)	No.	Name
d	925	Joel Silva
8	762	Jaylen Reyes
2	672	Ivan Perez
<u>2</u> 3	629	Fernando Pessoa
5	616	Robb Stowell
)1	590	Mitchel Worthing
	586	Taylor Sander
<u>6</u>) <u>1</u>	498	Davide Gardini
6	490	Gabi Garcia Ferna
<u>t</u>	466	Erik Sikes
	449	Jonathan Allema
<u>4</u> 21		

CETC DI AVED

2004-06

1997-01

2011-14

1995, 00-01

DIGS		(most to 10th most)
No.	Name	Years Played
925	Joel Silva	2007-10
762	Jaylen Reyes	2012-15
672	Ivan Perez	2005-08
629	Fernando Pessoa	2001-04
616	Robb Stowell	2007-12
590	Mitchel Worthington	2017, 2020-2023
<u>586</u>	Taylor Sander	2011-14
498	Davide Gardini	2019-2022
490	Gabi Garcia Fernandez	2018-2021
466	Erik Sikes	2015-18
449	Jonathan Alleman	2001-04

2F12 LTV	ED (MOST TO 11TH MOST)	
No.	Name	Years Played
431	Jaylen Reyes	2012-15
426	Russ Lavaja	2009-13
414	Russell Holmes	2005-08
412	Robb Stowell	2007-12
409	Taylor Sander	2011-14
404	Futi Tavana	2006-12
<u>391</u>	Ivan Perez	2005-08
<u>379</u>	Mitchel Worthington	2017, 2020-2023
<u>376</u>	Fernando Pessoa	2001-04
<u>375</u>	Jon Stanley	2020-present
362	Michael Hatch	2013-16

(most to 11th most)

*Beginning in 2001, the NCAA men's volleyball rules committee adopted the international scoring method. Using the rally-scoring method, the first team to 25 points is considered the winner of a set. The first team to win 3 sets is considered the match winner.

No.	Name	Years Played
182	Taylor Sander	2011-14
181	Gabi Garcia Fernandez	2018- 2021
161	Brenden Sander	2015-18

.345

.340

<u>.339</u>

Ben Patch

Mike Wall

Davide Gardini

BLOCKS PE	R GAME	. (most to 8th most)
No.	Name	Years Played

Victor Batista

Hector Lebron

Taylor Sander

Matt Olsen

No.	Name	Years Played
1.76	Scott Bunker	1998-0
1.75	Mac Wilson	1998-0

BYU Program Records

Most Consecutive Winning Seasons	Road Record (through 2023 season)
1997-2021	MPSF Record (1993-2023)
Most Consecutive 20-Win Seasons	NCAA Tournament Record
2001-2005, 2010-2014	Neutral Record (through 2023 season)
SEASON RECORDS	Monday Record (though 2023 season)
Most Wins. 30 (1999: 30-1)	Tuesday Record (though 2023 season)
Fewest Losses	Wednesday Record (though 2023 season)
Best Win-Loss Percentage	Thursday Record (though 2023 season)
Best Start to a Season. 18-0 (1999: 30-1)	Friday Record (though 2023 season)
Most Overall Sweeps.	Saturday Record (though 2023 season)
Most Consecutive 3-0 Sweeps	
Most Losses	ALL-TIME ATTENDANCE RECORDS
Most Consecutive Losses to Start a Season	14,156 (Marriott Center)
Worst Start to Season	11,513 (Marriott Center)
Largest Margin in a Game Won	7,046 (Marriott Center) Long Beach State (Mar. 19, 1999)
Jan. 26, 2006 at UCLA	6,119 UCLA (Feb. 3, 2001)
Mar. 13. 2010 at St. Francis	6,072 UCLA (Jan. 29, 2005)
Largest Margin in a Game Lost	5,864
Feb. 12, 2005 at Pepperdine	5,834 UCLA (Feb. 26, 1999)
Apr. 14, 2006 at Hawai'i	5,817
Most Points in a Game Won	5,789
May, 3, 2003 vs. Lewis	HOME ATTENDANCE RECORDS IN LAST FIVE YEARS (2019–2023)
Most Points in a Game Lost. 40	5,817 vs Stanford on February 29, 2020
Feb. 11, 2012 at UC San Diego	5,071vs. Ohio State on March 11, 202
ALL-TIME RECORDS	5,024
Home Record (through 2023 season)	4,692 vs. UC Santa Barbara on January 31, 2020
nome necona (anough 2023 season)	
Tionic Record (tillough 2023 season)	4,572 vs. Hawaii on March 23, 2019





Newbury Park, Calif. OH | Junior | 6-7

LUKE BENSON

FRESHMAN (2022): Played in all but nine games in his true freshman season. Ended w/ 43 kills on a 0.348 clip.

SOPHOMORE (2023): 212 kills, .267 clip, 77 digs, 16 MS

HIGH SCHOOL AND PERSONAL DATA: Parents are Jennifer and Steven. He is majoring in Molecular Biology High School: Marmonte League Champions (2018, 2019) Los Angeles Daily News All-Area Player of the Year (2019) Marmonte League MVP (2019) All-County Team (2018, 2019) USA 17 Open All-Tournament Team (2019) NPHS MVP (2019) First-Team All-League (2018)

BENSOI	N'S CAREER S	STATS		
K	PCT.	ACES	DIGS	TB
500	0.307	44	173	78

BENSON'S INDIVIDUAL CAREER BESTS

Kills	26 (at Pepperdine 3/23/24)
Digs	15 vs. Stanford (4/20/23)
Service Aces	4 (twice)
Total Attempts	48 (vs UC Irvine 1/27/24)





Elgin, Illinois S | Freshman | 6-9

KYLE SAURER

HIGH SCHOOL AND PERSONAL DATA: Kyle Saurer is the only true freshman on the team this season, coming from his hometown of Elgin, Illinois. Saurer was also recruited by Harvard, USC, Ball State, Pepperdine, GCU, UCSD, UC Irvine and Loyola-Chicago. His mother Kelly played volleyball at University of Wisconsin-Madison. He has three siblings: Kadeen, Kolby and Kellen.

SAURER'S CAREER STATS				
K	AST	ACES	DIGS	TB
-	-	-	-	-



3

Darien, Connecticut S | Sophomore | 6-2

TYLER HERGET

HIGH SCHOOL AND PERSONAL DATA: Tyler Herget is a sophomore transfer coming from Penn State University. In 2023, he played in eight sets for Penn State, including one ace. Before college, Tyler was a a four-year letterwinner as a setter and outside hitter at Darien High School from 2016-2019. He is one of six siblings, including Todd, Tim, Rachel, Trevor and Thomas. At Penn State, Herget used to play alongside his brother Tim.

HERGET'S CAREER STATS				
K	AST	ACES	DIGS	TB
16	735	18	129	37



4

Honolulu, Hawaii L/DS | Senior | 6-2

JON STANLEY

MEDICAL REDSHIRT YEAR: 2019

FRESHMAN (2020): The 2020 season was canceled early due to COVID-19. But, Stanley played in 16 of the 18 mathces, 53 sets, primarily as the team's service specialist. Stanley recorded six aces on the season and only had seven service errors. He served in his first career match against No. 15 Penn State (1/10). Recorded a career-high two aces against No. 3 UCSB (1/31).

SOPHOMORE (2021): Played in 49 sets across 23 matches, with three service aces. Went on a service run to help BYU win the NCAA Semifinal match against Lewis.

JUNIOR (2022): Played in 95 sets, tallying 25 digs, 10 aces and 20.5 points. Achieved a career-high of six kills against Mount Olive (1/29). At the 2022 Y Awards, Stanley received the Dale R. McCann Spirit of Sport Award.

This award is given to a male athlete whose participation best exemplifies the true spirit of sport in athletics and life.

SENIOR (2023): Played in a career-high of 96 in 2023. Recorded five service aces, five assists and 10 digs. With an extra year of eligibility due to the COVID-19 pandemic, Stanley will play for the Cougars in his fifth and final season during 2024.

HIGH SCHOOL AND PERSONAL DATA: Brother Wil played on the BYU men's volleyball team (they played together from 2019-2021). Brother Clay played in the Olympics for Team USA. Father, Jon, played basketball and volleyball at BYU. Mom is Tamie. Has six brothers and four sisters. In high school, Stanley was named Player of the Year as a senior. Picked up six UC16 awards. Named a captain all four years. Named Fab15 as a junior (13th) and senior (4th). Played for the Outrigger Canoe Club in high school as well. Named to the Aloha Region Team. Helped his team finish second in U21.

STANLEY'S CAREER STATS				
SETS	AST.	ACES	DIGS	KILLS
375	19	33	75	53

STANLEY'S INDIVIDUAL MA	TCH CAREER BESTS
Service Aces	2 (four times)
Kills	6 vs. Mount Olive (1/29/22)
Digs	8 vs. Pepperdine (4/20/22)
Assists	2 (twice)
Blocks	4 at Lewis (1/13/24)





Gilbert, Arizona MB | Sophomore | 6-7

TYLER WATTS

HIGH SCHOOL AND PERSONAL DATA: Tyler Watts is a sophomore transfer from Benedictine University Mesa. He has four siblings: Jessica, Ashley, Kyle and Kelsey. His parents are David and Lori. His father David played football at BYU. Before BYU, Watts was named AVCA NAIA First Team All-American in 2023 at Benedictine University Mesa as a freshman.

WATTS	' CAREER ST	ATS		
K	AST	ACES	DIGS	TB





Las Vegas, Nevada L | Sophomore | 6-0

JACKSON FIFE

REDSHIRT YEAR: 2022

FRESHMAN YEAR (2023): Recorded four digs and appeared in 28 sets.

HIGH SCHOOL AND PERSONAL DATA: Parents are David and Becky Fife. He is the second oldest of seven children. His father played for BYU baseball and his mother was a BYU cheerleader. Majoring in Biology (Pre-Med) In high school, Fife was First Team All-Region in Nevada (2019). High School State champions (2019). All-State Academic (2018, 2019). Played for Vegas United Volleyball Club. Fife served a mission for The Church of Jesus Christ of Latter-day Saints in Brazil and California.

FIFE'S CAREER STATS				
DIGS	AST.	SETS		
82	21	88		





Honolulu, Hawaii S | Junior | 6-3

NOA HAINE

FRESHMAN YEAR (2022): Haine started in a total of four matches and played in 19 sets. He had a career-high of 58 assists against Stanford on April 9th. Haine's 58 assists are tied with Sławiński for the most from the 2022 season.

SOPHOMORE YEAR (2023): Started in eight games, playing in 31 total sets. 2023 individual team-high of 53 assists against Concordia on 2/25. Recorded 295 sets and 51 digs.

HIGH SCHOOL AND PERSONAL DATA: Parents are Marc and Kim. Haine comes from long line of collegiate volleyball players. His grandfather, Thomas Haine, played

volleyball at San Jose State. His father, Marc, played volleyball at SDSU and his mother, Kim, played at UCI. His uncle, Thomas Haine, played for BYU. Currently, his sister, Aria McComber, plays on the BYU women's volleyball. McComber was a starter for the BYU women's volleyball team in 2022. In high school, Haine was named the Most Inspirational Player on Varsity in 2021. He was a State Varsity Champion in both 2019 and 2021. Hawaii State High School Beach Champions in 2019. Aloha Region Junior Beach Champions in 2019. Dukes OceanFest Junior Beach Doubles Champions in 2019. No. 1 in the USA division for BJNC (2018). AVP AVP First National Champions (2017, beach volleyball).

HAINE'S CAREER STATS					
K	AST.	ACES	DIGS	TB	
16	597	3	100	31	

HAINE'S INDIVIDUAL MATCH	I CAREER BESTS
Kills	2 vs. Pepperdine (4/20/22)
Assists	58 vs. Stanford (4/9/22)
Digs	14 vs CUI (2/25/23)
Blocks	. 5 vs Pepperdine (4/20/22)





Wheaton, Illinois MB | Freshman | 6-7

CALEB SORENSON

REDSHIRT YEAR: 2023

HIGH SCHOOL AND PERSONAL DATA: Caleb Sorenson is a middle blocker from Illinois. He was also recruited by Loyola Chicago, Ball State and Lewis. In high school, Sorenson was DuKane All-Conference in 2019, DuKane Conference Champions in 2019 and Academic All-Conference in 2019. After high school, he chose to serve a mission for The Church of Jesus Christ of Latter-day Saints. He served in three different places throughout his entire service: Pennsylvania (2020-2021), Ukraine (2021-2022) and Germany (2022). In school, he is studying chemical engineering, and finished 2023 with a perfect 4.0 GPA. Parents are Ann and Ken. His father Ken played basketball at Jacksonville State University.

SORENSON'S CAREER STATS					
K	AST	ACES	DIGS	TB	
1	-	1	-	-	



10

Whitefish Bay, Wisconsin MB | Senior | 6-8

GAVIN JULIEN

REDSHIRT/COVID YEAR: 2020

FRESHMAN YEAR (2021): Played in 11 sets across eight matches. Had his first career start, seven total blocks.

SOPHOMORE (2022): Played in 24 matches and 95 sets. Had 106 kills, 78 blocks, 18 digs and five aces. Boasted a career-high of 12 kills against the University of Mount Olive (1/29).

JUNIOR (2023): 2023 All-MPSF Honorable Mention. Led all middle blockers in kills for BYU with 114 on a .433 hitting percentage. Totaled 11 solo blocks and 67 blocks assists for a total of 78 blocks. Played in all 47 sets through 12 conference matches for the Cougars.

HIGH SCHOOL AND PERSONAL DATA: Parents are Ula and Reggie Julien. Has one younger sibling. Majoring in Public Health - Health Science. Julien can speak Polish. In high school, he was named to the 2018 USA Volleyball Youth National Training Team and 2019 USA Volleyball Youth National Training Team. Competed at the 2019 World Championships with the USA Volleyball Youth National Training Team. On his club team in high school, Julien was a two-time member of the Junior Olympics All-Tournament Team (2017, 2019). Finished third place at the Junior Olympics in 2016 and 2017. Took fifth at the Junior Olympics in 2019.

JULIEN'S CAREER STATS					
K	BS	BA	PCT.	TB	
324	22	208	0.401	230	

JULIEN'S INDIVIDUAL MATCH CAREER BESTS

Kills 12 vs	s. University of Mount Olive (1/29/22)
Block Assists	9 (twice: 4/20/22 and 3/23/24)
Solo blocks	2 (four times)
Total Blocks	
Service Aces	3 vs. Ball State (3/2/23)
Hitting Percentage	(min. 10 kills) 0.69 (2/12/22)
Digs	. 4 vs. Fairleigh Dickinson (1/21/23)
Points	16.5 vs. Mount Olive (1/29/22)



11

Las Vegas, Nevada OH | Sophomore | 6-4

JARED BRADY

REDSHIRT YEAR: 2022

FRESHMAN (2023): Recorded three kills while appearing in one set.

HIGH SCHOOL AND PERSONAL DATA: Parents are Travis and Laura Brady. Majoring in Finance. Plays the guitar and cello. In high school, brady was a Nevada State champion in 2017 and 2019. He was named First Team All-State in 2019, First Team All-Region in 2019, First Team All-Region in 2018, Second Team All-State in 2018.

MISSION FOR THE CHURCH OF JESUS CHRIST OF LAT-TER-DAY SAINTS (2019-2021): México, Tuxtla Gutiérrez

BRADY'S CAREER STATS					
KILLS	TA	Κ%	ACES		
6	10	0.200	1		



13

Honolulu, Hawaii OPP | Senior | 6-5 KUPONO BROWNE

SOPHOMORE (2022): Started in 14 matches and 71 sets He boasted 214.5 points, 187 kills, 78 digs, 33 blocks and 11 aces on the season. His five aces against Pepperdine on 3/25 was a team-high in 2022.

JUNIOR (2023): Started in 17 games and played in 93 total sets. Led the team in aces with 30. Finished with 204 kills, 66 digs and 45 digs. 2023 MPSF All-Academic team. Named Off the Block's National Opposite of the Week (April 3, 2023).

HIGH SCHOOL AND PERSONAL DATA: Parents are Dave and Vanessa. Browne is a transfer from Stanford University and has been active on the roster since the 2022

season. During his freshman year at Stanford, he was recognized as a member of the Off the Block Freshmen All-American Team. In high school, he finished No. 1 in the Interscholastic League of Honolulu (2019). He was also ranked second in the Hawaii High School Athletic Association State Tournament in 2019. Browne was No. 3 in the Hawaii All-State Fab 15 (2019). He received the OC16 Spectrum Impact Player award on two occasions (2019). And he was a runner-up in the Interscholastic League of Honolulu (2018).

BROWN	BROWNE'S CAREER STATS					
K	PCT.	ACES	DIGS	TB		
569	0.247	73	242	113		

BROWNE'S INDIVIDUAL MATCH CAREER BESTS					
Kills					
Service aces 5 vs. Pepperdine (3/25/22)					
Total Attempts 49 at Stanford (3/8/24)					
Digs					
Total Blocks 7 vs FDU (1/20/23)					
Assists					
Points					
Hitting % (min. 10 kills) 0.522 vs Lewis (1/7/23)					



IAN LITTLE

FRESHMAN YEAR (2021): Did not see action.

HIGH SCHOOL AND PERSONAL DATA: Little is back on the BYU men's volleyball team after serving a two-year mission for The Church of Jesus Christ of Latter-day Saints in the Arkansas Bentonville Mission from 2021-2023. Little is one of three siblings, including sister Claire and brother Scott. His sister, Claire Little, is currently a freshman on the BYU women's volleyball roster listed as an outside hitter. Before BYU, Little was an All-League First Team for three years in a row. He was also named to the 2018 All-CIF Team Division 5 in high school.

LITTLE'S CAREER STATS						
K	AST	ACES	DIGS	TE		
8	0	11	5	(



15

Santa Catarina, Brazil OH | Sophomore | 6-3 BERNARDO ADAM

FRESHMAN YEAR (2023): Recorded three kills, four digs and one assist.

HIGH SCHOOL AND PERSONAL DATA: Adam joined the BYU men's volleyball roster in December 2022, as he had just graduated from high school in Brazil a couple days prior. Before BYU, Alfredo was named a State Champion in 2017 and 2019. He was his team's MVP in 2021. He also earned 7th place at the World Championship U19.

ADAM	ADAM'S CAREER STATS				
K	AST.	DIGS	TA		
4	20	60	11		



19

Laguna Hills, California MB | Freshman | 6-5 ETHAN GANT

REDSHIRT YEAR: 2022

FRESHMAN (2023): Recorded one kill and one assist while appearing in two sets.

HIGH SCHOOL AND PERSONAL DATA: Parents are Jesse and Amy Gant. Both of his parents played for BYU Volleyball. Oldest of five children. Enjoys art and writing novels in his free time. In high school, he earned BJNC Third Place in 2019. Was the MVP of Laguna Hills High School volleyball team in 2018 and 2019. Scholar Athlete of the year (2019).

MISSION FOR THE CHURCH OF JESUS CHRIST OF LATTER-

DAY SAINTS (2019–2021): China Hong Kong Mission, Hawaii Honolulu Mission and Four Corners Mission.

GANT'S	CAREER STA	ATS		
DIGS	SETS	TB	ACES	ŀ
2	11	6	0	7
Kills			3 vs. LIU	(2/10/24)
Total BI	ocks		4 vs. LIU	(2/10/24)





Las Vegas, Nevada S | Sophomore | 6-4

COOPER JARMAN

FRESHMAN YEAR (2023): Did not see action.

HIGH SCHOOL AND PERSONAL DATA: Cooper Jarman is a setter from Las Vegas, Nevada. In high school, Jarman made it to the State Championship and was named First Team All-Region and First Team All-State in 2019. His parents are Kaleen and Dix Jarman. His older brother, Price, played volleyball for Brigham Young University from 2014-2018 who was a two-time All-American. His father Dix also played golf at BYU.

MISSION FOR THE CHURCH OF JESUS CHRIST OF LAT-TER-DAY SAINTS (2020-2022): Anaheim California and Johannesburg, South Africa

JARM <i>A</i>	N'S CAREER	STATS	
K	AST	DIGS	SETS PLAYED
_	_	_	_





Encinitas, California OH | Sophomore | 6-8

TEON TAYLOR

REDSHIRT YEAR: 2021

FRESHMAN YEAR (2022): Started in 14 matches and

played in 63 sets. Tallied 59 blocks, 34 kills and 16 digs. Taylor was added to the MPSF All-Freshman Team. He was also named to the 2022 MPSF men's volley-ball all-academic scholar athletes team, finishing the school year with a 3.71 GPA in biology. His 10 blocks against UCLA was a team-high for the season. Taylor was named to the 2022 MPSF All-Freshman Team.

SOPHOMORE YEAR (2023): Finalist for Off the Block's 2023 Blocker of the Year. MPSF Defensive Player of the Week (three times). In the 2023 regular season, Taylor led the nation in blocks, with 135 total blocks.Career-high of 14 solo blocks as well as 121 block assists in 2023. Held the 2023 NCAA season single-match high for most block assists in a match with 13 against UC Irvine in January.

HIGH SCHOOL AND PERSONAL DATA: Parents are Jamel and Wendy. Taylor has four sisters. He is currently majoring in Biologly. In high school, Taylor was named the Nevada Volleyball Player of the Year in 2018. He was All-Tournament at the La Jolla Beach Cities Invitational in 2018. He was also All-Tournament at the Las Vegas Invitational in 2018. Taylor is married to Abby Taylor who played for the BYU women's volleyball team as a setter in 2022.

MISSION FOR THE CHURCH OF JESUS CHRIST OF LAT-TER-DAY SAINTS (2018-2020): California Santa Rosa Mission

TAYLOR	TAYLOR'S CAREER STATS									
K	BS	BA	TOTAL BLOCKS	PCT.						
229	26	236	26	0.424						

TAYLOR'S INDIVIDUAL MATCH CA	AREER BESTS
Kills	9 (three times)
Total Blocks	13 vs UC Irvine (1/27/23)
Cala blacks	7 vs CCII (7/4/27)







San Diego, California OH | Sophomore | 6-3

JACK SUTTON

HIGH SCHOOL AND PERSONAL DATA: Sutton has three siblings: Robbie, Randy and Michael. His brother Robert, used to play for the BYU men's volleyball team from 2013-2016 as a setter. Before BYU, he was a three-year men's volleyball varsity player in high school at Rancho Bernardo High School. Some of his other high school accolades include: San Diego High School Beach Volleyball Champions (2019), Seaside Volleyball Club (2016-2018), achieved a 4.0 in High School (Scholar-Athlete), high school varsity basketball and All-League Honorable Mention in Avocado League (2019).

SUTTO	N'S CAREER S	STATS		
K	SETS	SA	DIGS	TB
-	7	-	-	_





Walnut Creek, California OH | Junior | 6-6

MIKS RAMANIS

REDSHIRT YEAR: 2021

FRESHMAN YEAR (2022): Ramanis started in 23 matches and played in 89 sets. Tallied 308 points, 255 kills, 101 digs and 49 blocks. He was named to the MPSF All-Freshman Team.

SOPHOMORE YEAR (2023): Led the team in kills with 313. Started in 24 games, playing in 96 total sets. Tallied 135 digs, 51 blocks and 24 assists. 2023 All-MPSF First Team. 2023 AVCA Honorable Mention All-American.

HIGH SCHOOL AND PERSONAL DATA: His parents are Laura and Ervin. Has one sister named Marlena who played volleyball for University of Redlands. At his high school, Northgate High School, Ramanis was a two-time league MVP. Ramanis is also fluent in Latvian.

RAMAN	IIS' CAREER	STATS		
K	AST.	ACES	DIGS	PCT.
764	49	64	328	0.283

RAMANIS' INDIVIDUAL MAT	TCH CAREER BESTS
Kills	23 vs. Mount Olive (1/27/22)
Assists	3 (two times)
Digs	13 at Stanford (3/8/24)
Total Blocks	5 (four times)
Service Aces	5 vs. UC Irvine (1/27/24)





Mesa, Arizona OH | Sophomore | 6-6 BRIGHAM SPILSBURY

FRESHMAN YEAR (2023): Did not see action.

HIGH SCHOOL AND PERSONAL DATA: Brigham Spilsbury is an outside hitter from Arizona. In high school, he won a championship title with his Arizona club team in 2019. He was also named to the 2019 All-State First Team. Spilsbury led the state in kills in 2018-2019. He is a two-time All-Region First Team member and was named to the 2020 AVCA All-America Watch List. He has six sisters. Parents are Julie and Jeremy.

MISSION FOR THE CHURCH OF JESUS CHRIST OF LAT-TER-DAY SAINTS (2020-2022): Denver Colorado North Mission, Spanish speaking

SPILSE	BURY'S CARE	ER STATS	
K	AST	DIGS	SETS PLAYED
-	-	_	1



Name	Position	Class	Height	Hometown	Previous School
<u>Tyler Herget</u>	S	So.	6-2	Darien, CT	Penn State University
lan Little	OPP	So.	6-5	Temecula, CA	Temecula Valley High School
Kyle Saurer	S	Fr.	6-9	Elgin, IL	Elgin Academy
<u>Jack Sutton</u>	OH	So.	6-3	San Diego, CA	Rancho Bernardo HS
<u>Tyler Watts</u>	MB	So.	6-7	Gilbert, AZ	Benedictine University Mesa

TYLER HERGET

Tyler Herget is a sophomore transfer coming from Penn State University. Before college, Tyler was a a four-year letterwinner as a setter and outside hitter at Darien High School from 2016-2019. He also won the 2019 FCIAC title with his club team Blue Wave. In the FCIAC tournament, he was named finals MVP after a 22-kill, 10-ace performance in the championship match. Herget also finished as a runner-up in the 2019 Connecticut state tournament with a 24-2 overall record on the season. Besides volleyball, Herget played four years of football at Darien as a wide receiver and defensive back. After high school, Herget served a two-year mission in Argentina for the Church of Jesus Christ of Latter-day Saints from 2019-2021. He is one of six siblings, including Todd, Tim, Rachel, Trevor and Thomas. At Penn State, Herget used to play alongside his brother Tim. One fun fact about Herget is that he can speak Spanish. Herget is one of four setters on the team this season, including Noa Haine, Kyle Sauer and Cooper Jarman.

IAN LITTLE

lan Little is a sophomore out of Temecula, California. Little was previously on the BYU men's volleyball roster in 2021 as a freshman. After his first year on the team, Little decided to serve a mission for The Church of Jesus Christ of Latter-day Saints. He got called to serve in the Arkansas Bentonville Mission and served from 2021-2023. Little is one of three siblings, including sister Claire and brother Scott. His sister, Claire Little, is currently a freshman on the BYU women's volleyball roster listed as an outside hitter. Before BYU, Little was an All-League First Team for three years in a row. He was also named to the 2018 All-CIF Team Division 5 in high school. Little is listed as one of the two opposite hitters on this year's roster, including Kupono Browne. Little is majoring in mechanical engineering at BYU. In his free time, he loves to play Spike Ball. This season, the BYU men's volleyball roster has 13 underclassmen listed on it, and Little is one of them as a sophomore on the team.

KYLE SAURER

Kyle Saurer is the only true freshman on the team this season, coming from his hometown of Elgin, Illinois. Saurer was also recruited by Harvard, USC, Ball State, Pepperdine, GCU, UCSD, UC Irvine and Loyola-Chicago. His mother Kelly played volleyball at University of Wisconsin-Madison. He has three siblings: Kadeen, Kolby and Kelle. Before BYU, Saurer received many accolades in high school. He was a Silver Medalist in the 2022 AAU National Championships and a Bronze Medalist in the 2019 AAU Nationals. In 2023, Saurer was the AAU Boys Open National Championships and was named All-American that same year. Some of his other accolades from high school include: 2022 AAU Boys Club Nationals Championships All-Star, 2022 and 2023 JVA Boys All-National Team Honoree, Volleyball Mag "Fab 50" member, 2023 SoCal Cup: Open Championships All-Tournament, 2020 Palos Point Series "MVP", 2019 Palos Point Series "Best Setter". Besides volleyball, he was 2019 ISL All-Conference in basketball as well.

JACK SUTTON

Jack Sutton is a sophomore out of San Diego, California. He has three siblings: Robbie, Randy and Michael. His brother Robert, used to play for the BYU men's volleyball team from 2013-2016 as a setter. When he's not playing volleyball, Sutton enjoys rock climbing, surfing and traveling. Before BYU, he was a three-year men's volleyball varsity player in high school at Rancho Bernardo High School. Some of his other high school accolades include: San Diego High School Beach Volleyball Champions (2019), Seaside Volleyball Club (2016-2018), achieved a 4.0 in High School (Scholar-Athlete), high school varsity basketball and All-League Honorable Mention in Avocado League (2019). After high school, he chose to serve a mission for The Church of Jesus Christ of Latter-day Saints. He was called to serve in the Kentucky Louisville Mission, and served for two years from 2020-2022. Sutton is one of five players from California on the roster this year.

TYLER WATTS

Tyler Watts is a sophomore transfer from Benedictine University Mesa. He has four siblings: Jessica, Ashley, Kyle and Kelsey. His parents are David and Lori. His father David played football at BYU. Before BYU, Watts was named AVCA NAIA First Team All-American in 2023 at Benedictine University Mesa as a freshman. That season, he finished with 92 total blocks, a .504 clip and averaged 1.16 blocks per set. As one of the country's top blockers in the NAIA, Watts' defense helped the team earn the No. 1 seed in the NAIA Championship. In 2023, he ranked inside the top 10 in three major blocking categories. At Benedictine University Mesa, he was also named the Cal Pac Defender of the Year 2023 and was added to the Cal Pac First Team All Conference. In high school, Watts was named 2019 First Team All State, 2019 First Team All Region and a 2019 5A State Champion. He was a four-year varsity letterman in high school as well. Besides volleyball, he was All-State in basketball.



2023-24 BYU Men's Volleyball **Overall Individual Statistics** All games

Page 1/1 as of Mar 31, 2024

Game Records

Overall	Conference	Home	Away	Neutral
15 - 7	6 - 4	9 - 5	6 - 2	0 - 0

Team Box Score

					-	Attack				S	et				Serv	e	
##	Player	SP	MP-MS	K	K/S	E	TA	PCT	A	A/S	TA	PCT	SA	SA/S	SE	TA	PCT
1	Benson, Luke	72	21-18	245	3.40	75	505	.337	7	0.10	45	.156	18	0.25	64	240	.733
3	Herget, Tyler	78	21-18	16	0.21	12	57	.070	735	9.42	1531	.480	18	0.23	43	285	.849
4	Stanley, Jon	82	22-3	44	0.54	13	119	.261	6	0.07	26	.231	9	0.11	13	170	.924
6	Fife, Jackson	60	17-0	0	0.00	0	2	.000	20	0.33	84	.238	0	0.00	0	0	.000
7	Haine, Noa	26	9-4	6	0.23	2	17	.235	117	4.50	252	.464	2	0.08	8	56	.857
8	Sorenson, Caleb	3	2-0	1	0.33	0	2	.500	0	0.00	0	.000	1	0.33	0	1	1.000
9	Moser, Trent	43	13-9	115	2.67	50	252	.258	9	0.21	18	.500	5	0.12	32	116	.724
10	Julien, Gavin	80	21-21	90	1.13	18	176	.409	3	0.04	23	.130	3	0.04	11	207	.947
11	Brady, Jared	2	2-0	3	1.50	3	6	.000	0	0.00	0	.000	1	0.50	2	3	.333
13	Browne, Kupono	76	20-16	178	2.34	89	422	.211	12	0.16	44	.273	32	0.42	78	288	.729
14	Little, lan	58	18-0	8	0.14	7	19	.053	0	0.00	2	.000	11	0.19	23	95	.758
15	Adam, Bernardo	46	13-0	1	0.02	0	1	1.000	19	0.41	66	.288	0	0.00	0	0	.000
19	Gant, Ethan	9	6-1	6	0.67	2	14	.286	0	0.00	2	.000	0	0.00	0	11	1.000
21	Taylor, Teon	83	22-22	100	1.20	17	176	.472	5	0.06	22	.227	1	0.01	14	207	.932
22	Sutton, Jack	2	2-0	0	0.00	0	4	.000	0	0.00	1	.000	0	0.00	1	2	.500
23	Ramanis, Miks	69	20-20	192	2.78	68	430	.288	11	0.16	68	.162	15	0.22	55	234	.765
24	Spilsbury, Brigham	1	1-0	0	0.00	0	0	.000	0	0.00	0	.000	0	0.00	0	1	1.000
BYU		84	22-22	1005	11.96	356	2202	.295	944	11.24	2184	.432	116	1.38	344	1916	.820
Opp	onents	84	22-22	963	11.46	385	2214	.261	913	10.87	2265	.403	112	1.33	393	1807	.783

			R	eception	ns	D	ig			Blocking				Poin	ts
##	Player	SP	RE	TA	PCT	DIG	DIG/S	BS	BA	TOTAL	BLK/S	BE	BHE	PTS	PTS/S
1	Benson, Luke	72	25	351	.929	78	1.08	1	30	31	0.43	3	0	279.0	3.88
3	Herget, Tyler	78	0	2	1.000	129	1.65	1	36	37	0.47	0	5	53.0	0.68
4	Stanley, Jon	82	11	95	.884	30	0.37	2	13	15	0.18	0	0	61.5	0.75
6	Fife, Jackson	60	12	245	.951	78	1.30	0	0	0	0.00	0	1	0.0	0.00
7	Haine, Noa	26	0	1	1.000	24	0.92	1	3	4	0.15	0	0	10.5	0.40
8	Sorenson, Caleb	3	0	0	.000	1	0.33	0	0	0	0.00	0	0	2.0	0.67
9	Moser, Trent	43	12	87	.862	38	0.88	1	20	21	0.49	0	0	131.0	3.05
10	Julien, Gavin	80	0	2	1.000	26	0.33	7	58	65	0.81	4	0	129.0	1.61
11	Brady, Jared	2	0	0	.000	0	0.00	0	0	0	0.00	0	0	4.0	2.00
13	Browne, Kupono	76	2	2	.000	98	1.29	1	34	35	0.46	4	1	228.0	3.00
14	Little, lan	58	0	0	.000	5	0.09	0	0	0	0.00	1	0	19.0	0.33
15	Adam, Bernardo	46	21	220	.905	56	1.22	0	0	0	0.00	0	0	1.0	0.02
19	Gant, Ethan	9	0	2	1.000	2	0.22	0	5	5	0.56	0	0	8.5	0.94
21	Taylor, Teon	83	1	5	.800	26	0.31	8	60	68	0.82	1	0	139.0	1.67
22	Sutton, Jack	2	0	0	.000	0	0.00	0	0	0	0.00	0	0	0.0	0.00
23	Ramanis, Miks	69	22	396	.944	90	1.30	2	22	24	0.35	6	1	220.0	3.19
24	Spilsbury, Brigham	1	0	0	.000	0	0.00	0	0	0	0.00	0	0	0.0	0.00
-	TEAM	-	6	-	-	-	-	-	-	-	-	-	-		-
BYU		84	112	1414	.921	681	8.11	24	281	164.5	1.96	19	8	1285.5	15.30
Opp	onents	84	117	1572	.926	653	7.77	27	345	199.5	2.38	55	6	1274.5	15.17



2023-24 BYU Men's Volleyball Overall Team Results All games

Page 1/1 as of Mar 31, 2024

Team Results

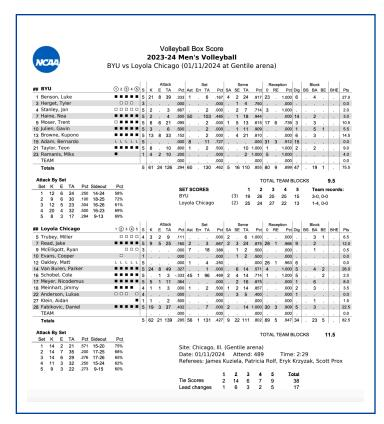
	Date	Opponent		Score	Score-by-set	Overall	Conf	Time	Att.
	01/05/2024	Ball St.	W	3-0	25-19,25-21,25-20	1-0	0-0	00:02	3242
	01/06/2024	Ball St.	W	3-0	25-19,25-17,25-16	2-0	0-0	01:22	1800
	01/11/2024	at Loyola Chicago	W	3-2	19-25,26-24,25-27,25-22,15-13	3-0	0-0	02:30	489
	01/13/2024	at Lewis	L	2-3	16-25,23-25,25-16,25-11,13-15	3-1	0-0	00:00	900
	01/19/2024	at UC Santa Barbara	W	3-1	28-26,19-25,25-22,25-20	4-1	0-0	02:21	642
	01/20/2024	at UC Santa Barbara	W	3-0	25-23,25-20,27-25	5-1	0-0	01:41	502
	01/22/2024	Princeton	W	3-0	25-23,25-19,25-21	6-1	0-0	01:38	2735
	01/23/2024	Princeton	W	3-0	25-22,25-18,25-23	7-1	0-0	01:36	2473
	01/26/2024	UC Irvine	L	1-3	25-22,25-27,18-25,20-25	7-2	0-0	02:08	3662
	01/27/2024	UC Irvine	L	2-3	25-23,24-26,18-25,25-23,13-15	7-3	0-0	02:35	3880
	02/08/2024	LIU	W	3-0	25-23,25-22,25-16	8-3	0-0	01:32	2911
	02/10/2024	LIU	W	3-0	25-18,25-18,25-21	9-3	0-0	00:01	3184
*	02/16/2024	Grand Canyon	L	0-3	32-34,23-25,23-25	9-4	0-1	00:02	3944
*	02/17/2024	Grand Canyon	L	0-3	21-25,20-25,23-25	9-5	0-2	01:40	4149
*	02/23/2024	UCLA	W	3-2	31-29,23-25,18-25,25-21,15-12	10-5	1-2	02:35	4514
*	02/24/2024	UCLA	L	2-3	21-25,25-21,25-19,23-25,10-15	10-6	1-3	00:03	5024
*	03/08/2024	at Stanford	W	3-2	25-13,16-25,23-25,25-23,18-16	11-6	2-3	02:39	745
*	03/09/2024	at Stanford	L	0-3	19-25,20-25,21-25	11-7	2-4	01:32	980
*	03/22/2024	at Pepperdine	W	3-2	24-26,25-19,25-22,20-25,15-12	12-7	3-4	02:38	1273
*	03/23/2024	at Pepperdine	W	3-2	23-25,25-17,21-25,25-19,15-7	13-7	4-4	02:28	1263
*	03/29/2024	CUI	W	3-0	25-21,29-27,25-21	14-7	5-4	01:44	4450
*	03/30/2024	CUI	W	3-0	25-16,25-12,25-19	15-7	6-4	01:20	4518

Team Record	W-L-T
Overall:	15-7
Conference:	6-4
Home:	9-5
Away:	6-2
Neutral:	0-0
3 sets:	9-3
4 sets:	1-1
5 sets:	5-3

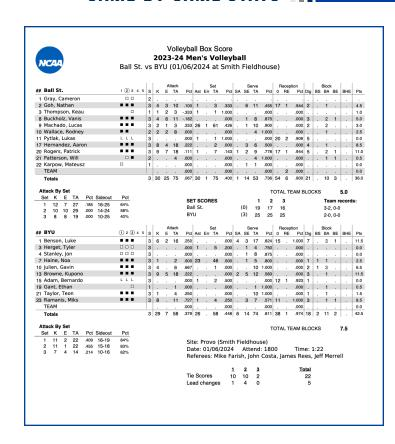
Attendance	Dates	Total	Avg.
Total:	22	57280	2604
Home:	14	50486	3606
Away:	8	6794	849
Neutral:	0	0	0

				20			eyba 4 M					hal												
V	ICAA	Ball St.	VS											ldh	ous	e)								
##	Ball St.	①2345	s	ĸ	A E	tack TA	Pct	Ast	Err	Set TA	Pct	SA		erve TA	Pct		ecep		Dia	BS	Block BA		вне	Pts
1	Grav, Cameron	LDL	3	1.			.000				.000				.000	5		1.000						0.0
	Goh, Nathan		1	2	1	5	.200	i.	i	Ċ	.000	i	1	4	.750	4	Ė	1.000	Ė	i.	Ė	÷	i i	2.0
5	Zurawski, Peter		1			1	.000	9		16	.562			2	1.000			.000	1					0.0
6	Satterfield, Griffin		3		2	3	667	19	1	48	.396		3	8	.625			.000	1		1	1		0.5
7	Phillips, Trevor	• •	2	4	4	11	.000				.000		2	6	.667	7	2	.778	2					4.0
	Buckholz, Vanis		3	4		7	.571			1	.000		1	14	.929			.000			2	2		5.0
	Wallace, Rodney	••	2			2	.000	1		2	.500			5	1.000			.000	2	1	1			1.5
	Pytlak, Lukas		3				.000		1	1	.000				.000	15	1	.938	1					0.0
	Ball, Dyer	□■	2	1	2	8	125			1	.000		3	5	.400			.000	3					1.0
	McPhillips, Wil	•	1	2		2	1.000				.000			3	1.000			.000				1		2.0
	Hernandez, Aaron		1				.000			1	.000				.000			.000						0.0
	Savitski-Lynde, Braydon	••	2	3	3		.000				.000		2	5	.600			.000	3					3.0
	Rogers, Patrick	D	3	16	1	21	.714			6	.167		3	9	.667		1	.962	5	1	2			18.0
	Karpow, Mateusz	П	1				.000				.000		1	1	.000			.000						0.0
	TEAM		_	32			.000		2	76	.000	-	16		.742		4	.000		2	6	4		37.0
At	Totals T	Pct 58%						T St	COR		.000	(0)	1 19	2		3	EAM B	LO	CKS		am r	5.0 ecord	ls:
At	tack By Set iet K E TA Pct Sideout 1 8 7 25 .040 14-24 2 13 2 25 .440 17-25	58% 68%						II St						19	2 21	2	3	EAM B	LO	CKS	3-1	am r	ecord	ls:
At	tack By Set left K E TA Pct Sideout 1 8 7 25 .040 14-24 2 13 2 25 .440 17-25 3 11 4 23 .304 14-24	58% 68% 58%				ttack	Ba BY	II St		ES		(3) Se	19 25 erve	2 21 25	2 2 R	3 20 25 ecep	tion			3-1 1-0 Block	am r , 0-0 , 0-0	ecord	
At S	tack By Set left K E TA Pct Sideout 1 8 7 25 .040 14-24 2 13 2 25 .440 17-25 3 11 4 23 .304 14-24 BYU	58% 68% 58%	s	к	Ε	TA	Ba BY Pct	II St		ES Set TA	Pct		3) Se SE	19 25 erve TA	2 21 25 Pct	2 2 R 0	3 20 25 ecep RE	tion Pct	Dig		3-1 1-0 Block BA	am r , 0-0	ecord	Pts
At S	tack By Set tet K E TA Pct Sideout 1 8 7 25 .040 14-24 2 13 2 2 5 .440 17-24 BYU Benson, Luke	58% 68% 58% 1 ② 3 4 5	8 3	K 17			Ba BY Pct	II St		ES	Pct .000	(Se SE 3	19 25 erve TA 12	21 25 Pct	2 2 R	3 20 25 ecep	tion Pct 1.000	Dig 7		3-1 1-0 Block	am r , 0-0 , 0-0	BHE	Pts 17.5
At S	tack By Set iet K E TA Pct Sideout 1 8 7 25 040 14-24 2 13 2 25 440 17-25 3 11 4 23 304 14-24 BYU Benson, Luke Stanley, Jon	58% 68% 58% 1 ② 3 4 5	S 3 3	17	1	TA 21	Pct .762 .000	II St U	Err	ES Get TA 3	Pct .000	SA	3) SE SE 3	19 25 erve TA 12 6	2 21 25 Pct .750 .833	2 2 R 0	3 20 25 ecep RE	tion Pct 1.000	Dig 7		3-1 1-0 Block BA	am r , 0-0 , 0-0	BHE	Pts 17.5 0.0
At S	tack By Set et K E TA Pct Sideout 1 8 7 25 040 14-24 2 13 2 25 440 17-25 3 11 4 23 304 14-24 BYU Benson, Luke Stanley, Jon Haline, Noa	58% 68% 58% 1 ② 3 4 5	S 3 3 3 3	17	1	TA 21 7	Pct .762 .000 .143	Ast	Err	ES Set TA 3	Pct .000 .000	(3) SE 3 1	19 25 TA 12 6 9	21 25 Pct .750 .833 .889	2 2 R 0 15	3 20 25 RE	1.000 .000	Dig 7		3-1 1-0 Block BA 1	am r , 0-0 , 0-0	BHE	Pts 17.5 0.0 4.0
At S	tack By Set tet K E TA Pct Sideout 1 8 7 25 .040 14-24 21 3 2 25 .440 17-25 3 11 4 23 .304 14-24 BYU Bru	58% 68% 58% 1 ② 3 4 5	S 3 3 3 3 3	17 3	1 2	TA 21 7 12	Pct .762 .000 .143 .167	Ast	Err	ES Get TA 3 . 62 2	Pct .000 .000 .484 1.000	SA	3) SE SE 3	19 25 TA 12 6 9 10	21 25 Pct .750 .833 .889	2 2 R 0 15	3 20 25 ecep RE	1.000 .000 .000	Dig 7 3	BS	3-1 1-0 Block BA	am r , 0-0 , 0-0	BHE	Pts 17.5 0.0 4.0 3.5
At S	tack By Set tet K E TA Pct Sideout 1 8 7 25 040 14-24 2 13 2 25 440 17-25 3 11 4 23 304 14-24 BYU Benson, Luke Stanley, Jon Haine, Noa Moser, Trent Julien, Gavin	58% 68% 58% 1 ② 3 4 5	S 3 3 3 3 2	17 3 3	1 2 1 3	7 7 12 6	Pct .762 .000 .143 .167333	Ast	Err	ES Set TA 3 . 62 2 1	Pct .000 .000 .484 1.000	SA	3) SE 3 1 1 3	19 25 TA 12 6 9 10 3	21 25 Pct .750 .833 .889 .700	2 2 R 0 15	3 20 25 RE	tion Pct 1.000 .000 .000 1.000	Dig 7 3 2		3-1 1-0 Block BA 1	am r , 0-0 , 0-0	BHE	Pts 17.5 0.0 4.0 3.5 2.0
At S	tack By Set tet K E TA Pct Sideout 1 8 7 25 .040 14-24 21 3 2 25 .440 17-25 3 11 4 23 .304 14-24 BYU Bru	58% 68% 58% 1 ② 3 4 5	S 3 3 3 2 3	17 3	1 2	7 7 12 6	Pct .762 .000 .143 .167333 .143	Ast	Err	ES Set TA 3 . 62 2 1	Pct .000 .000 .484 1.000	SA	3) SE 3 1	19 25 TA 12 6 9 10 3	21 25 Pct .750 .833 .889 .700 1.000	2 2 R 0 15	3 20 25 RE	1.000 .000 .000 1.000 .000	Dig 7 3	BS	3-1 1-0 Block BA 1	am r , 0-0 , 0-0	BHE	Pts 17.5 0.0 4.0 3.5
At S	tack By Set Fet Sideout tet K E TA 1 8 7 25 040 14-24 2 13 2 25 440 17-25 3 11 4 23 304 14-24 BBUU Benson, Luke Stanley, Jon Haline, Noa Moser, Trent Jullen, Cavin Browne, Kupono Browne, Kupono Adam, Bernardo	58% 68% 58% 1 ② 3 4 5	S 3 3 3 2 3 3 3	17 3 3	1 2 1 3 2	7 7 12 6	Pct .762 .000 .143 .167333	Ast	Err	60 TA 3 . 62 2 1 1	Pct .000 .000 .484 1.000 .000	SA	3) SE 3 1 1 3	19 25 TA 12 6 9 10 3	21 25 Pct .750 .833 .889 .700 1.000 .800	2 2 R 0 15	3 20 25 RE	1.000 .000 .000 1.000 .000	Dig 7 3 2 1 2	BS	3-1 1-0 Block BA 1	am r , 0-0 , 0-0	BHE	Pts 17.5 0.0 4.0 3.5 2.0 5.0
At S	tack By Set tet K E TA Pct Sideout 1 8 7 25 .040 14-24 2 13 2 25 .440 17-25 3 11 4 23 .304 14-24 BYU BYU Borson, Luke Stanley, Jon Haine, Noa Moser, Trent Julien, Gavin Browne, Kupono	58% 68% 58% 1 ② 3 4 5	S 3 3 3 2 3	17 3 3 1 3	1 2 1 3 2	TA 21 7 12 6 7	Pct .762 .000 .143 .167333 .143 .000	Ast	Err	60 TA 3 . 62 2 1 1	Pct .000 .000 .484 1.000 .000 1.000	SA	3) SE SE 3 1 1 3	19 25 TA 12 6 9 10 3	21 25 Pct .750 .833 .889 .700 1.000	2 2 2 R 0 15	3 20 25 RE	1.000 .000 .000 1.000 .000	Dig 7 3 2 1 2	BS	3-1 1-0 Block BA 1	am r , 0-0 , 0-0	BHE	Pts 17.5 0.0 4.0 3.5 2.0 5.0 0.0
At S	tack By Set tet K E TA Pct Sideout 1 8 7 25 040 14-24 2 13 2 25 440 17-25 3 31 1 2 304 17-24 Berson Use 1 4-24 4-24 Berson 1,0e 1-4-24 4-24 Browne 1,0e 1-4-24 1-4-24 Browne	58% 68% 58% 1 ② 3 4 5	S 3 3 3 2 3 3 1	17 3 3 1 3	1 . 2 1 3 2 2	TA 21 7 12 6 7	Pct .762 .000 .143 .167 -333 .143 .000 1.000	Ast	Err	62 2 1 1 3	Pct .000 .000 .484 11.000 .000 11.000 .333	SA	3) SE SE 3 1 1 3	19 25 TA 12 6 9 10 3 10	21 25 Pct .750 .833 .889 .700 1.000 .800 .000	2 2 2 R 0 15	3 20 25 RE	tion Pct 1.000 .000 .000 1.000 .000 .000 1.000	Dig 7 3 2 1 2 4	BS	3-1 1-0 Block BA 1 	am r , 0-0 , 0-0	BHE	Pts 17.5 0.0 4.0 3.5 2.0 5.0 0.0 2.0
At S	tack By Set tet K E TA Pet Sideout 1 8 7 25 040 14-24 2 13 2 25 440 17-25 3 31 1 4 23 304 14-24 BBYU Benson, Luke Stanley, Jon Haline, Noa Moser, Trent Jullen, Gavin Browne, Kupono Adam, Bernardo Gant, Ethan Taylor, Teon	58% 68% 58% 1 ② 3 4 5	S 3 3 3 2 3 3 1 3	17 3 3 1 3 2	1 . 2 1 3 2 2	TA 21 7 12 6 7 2 9	Pct .762 .000 .143 .167333 .143 .000 .111	Ast	Err	62 2 1 1 3	Pct .000 .000 .484 1.000 .000 1.000 .333 .000	SA	3) Se SE 3 1 1 3	19 25 TA 12 6 9 10 3 10	21 25 Pct .750 .833 .889 .700 1.000 .800 .000	2 2 8 0 15	3 20 025 RE	tion Pct 1.000 .000 .000 1.000 .000 1.000 1.000	Dig 7 3 2 1 2 4	BS	3-1 1-0 Block BA 1 	am r , 0-0 , 0-0	BHE	Pts 17.5 0.0 4.0 3.5 2.0 5.0 0.0 2.0 5.0
At S	tack By Set tet K E TA Pet Sideout 1 8 7 25 040 14-24 2 13 2 25 440 17-25 3 31 1 4 23 304 14-24 BBVU Benson, Luke Stanley, Jon Haline, Noa Moser, Trent Julien, Gavin Browne, Kupono Adam, Bernardo Gant, Ethan Taylor, Teon Ramanis, Miks TEAM TEAM	58% 68% 58% 1 ② 3 4 5	S 3 3 3 2 3 3 1 3 3	17 3 3 1 3 2 3 8	1 . 2 1 3 2 2 4 .	TA 21 7 12 6 7 2 9 14	Pct .762 .000 .143 .167 -333 .143 .000 .111 .286 .000	Ast	S Err	62 2 1 1 3	Pct .000 .000 .484 1.000 .000 1.000 .500 1.000	SA	3) SE 3 1 1 3	19 25 TA 12 6 9 10 3 10	21 25 Pct .750 .833 .889 .700 .000 .000 1.000 .900 .833 .000	2 2 8 0 15	3 20 25 RE	Pct 1.000 .000 .000 .000 1.000 1.000 1.000 1.000 1.000 1.000 1.000 1.000 .000 .000	Dig 7 3 2 1 2 4 1 4	BS	3-1 1-0 Block BA 1 	am r , 0-0), 0-0 k BE	BHE	Pts 17.5 0.0 4.0 3.5 2.0 5.0 0.0 2.0 5.0 10.5 0.0
At S	tack By Set tet K E TA Pet Sideout 1 8 7 25 040 14-24 2 13 2 25 440 17-25 3 31 1 4 23 304 14-24 BBYU Benson, Luke Stanley, Jon Haline, Noa Moser, Trent Jullein, Gavin Browne, Kupono Adam, Bernardo Gant, Ethan Taylor, Teon Ramanis, Miks TEAM Totals	58% 68% 58% 1 ② 3 4 5	S 3 3 3 2 3 3 1 3 3	17 3 3 1 3 2	1 . 2 1 3 2 2 4 .	TA 21 7 12 6 7 2 9 14	Pct .762 .000 .143 .167333 .143 .000 .111 .286	Ast	S Err	62 2 1 1 3	Pct .000 .484 1.000 .000 1.000 .333 .000 .500	SA	3) Se SE 3 1 1 3	19 25 TA 12 6 9 10 3 10	21 25 Pct .750 .833 .889 .700 1.000 .000 1.000 .900 .833	2 2 8 0 15	3 20 025 RE	1.000 .000 .000 .000 .000 .000 .000 1.000 1.000 1.000	Dig 7 3 2 1 2 4 1 4	BS	3-1 1-0 Block BA 1 	am r , 0-0 , 0-0	BHE	Pts 17.5 0.0 4.0 3.5 2.0 5.0 0.0 2.0 5.0 10.5
At S	tack By Set tet K E TA Pct Sideout 1 8 7 25 040 14-24 2 13 2 25 440 17-25 3 11 4 23 304 14-24 BBYU Benson, Lybe Haine, Noa Moser, Trent Julien, Gavin Browne, Kupono Adam, Bernardo Gant, Ethan Taylor, Teon Ramanis, Miks TEAM Totals Tetals tack By Set	58% 68% 58% 1 ② 3 4 5	S 3 3 3 2 3 3 1 3 3	17 3 3 1 3 2 3 8	1 . 2 1 3 2 2 4 .	TA 21 7 12 6 7 2 9 14	Pct .762 .000 .143 .167 -333 .143 .000 .111 .286 .000	Ast	S Err	62 2 1 1 3	Pct .000 .000 .484 1.000 .000 1.000 .500 1.000	SA	3) SE 3 1 1 3	19 25 TA 12 6 9 10 3 10	21 25 Pct .750 .833 .889 .700 1.000 .000 1.000 .900 .833 .000 .822	2 2 8 0 15	3 20 25 RE	Pct 1.000 .000 .000 .000 1.000 1.000 1.000 1.000 1.000 1.000 1.000 1.000 .000 .000	Dig 7 3 2 1 2 4 1 4	BS	3-1 1-0 Block BA 1 	am r , 0-0 , 0-0 k BE	BHE	Pts 17.5 0.0 4.0 3.5 2.0 5.0 0.0 2.0 5.0 10.5 0.0
At S 1 4 7 9 10 13 15 19 21 23 At S	tack By Set tet K E TA Pct Sideout 1 8 7 25 040 14-24 2 13 2 25 440 17-25 3 31 1 4 23 304 14-24 BBVU Benson, Luke Stanley, Jon Haline, Noa Moser, Trent Jullein, Gavin Browne, Kupono Gant, Ethan Taylor, Teon Ramanis, Miks Teon TEAM Totals Totals Text Sideout text By Set tet K E TA Pct Sideout	58% 68% 58% 1 ② 3 4 5	S 3 3 3 2 3 3 1 3 3	17 3 3 1 3 2 3 8	1 . 2 1 3 2 2 4 .	TA 21 7 12 6 7 2 9 14	Pct .762 .000 .143 .167 -333 .143 .000 .111 .286 .000	Ast	S Err	62 2 1 1 3	Pct .000 .000 .484 1.000 .000 1.000 .500 1.000	SA	3) SE 3 1 1 3	19 25 TA 12 6 9 10 3 10	21 25 Pct .750 .833 .889 .700 1.000 .000 1.000 .900 .833 .000 .822	2 2 8 0 15	3 20 25 RE	1,000 ,000 ,000 ,000 ,000 ,000 1,000 1,000 1,000 ,000	Dig 7 3 2 1 2 4 1 4	BS	3-1 1-0 Block BA 1 	am r , 0-0 , 0-0 k BE	BHE	Pts 17.5 0.0 4.0 3.5 2.0 5.0 0.0 2.0 5.0 10.5 0.0
At S 1 4 7 9 10 13 15 19 21 23 At S	tack By Set tet K E TA Pot Sideout 1 8 7 25 040 14-24 2 13 2 25 440 17-25 3 31 1 2 23 304 14-24 BROWD Benson, Ley Ley 4 24 24 BBYU Benson, Ley Ley 4 24 24 BWO Benson, Ley Ley 4 24	58% 68% 58% 1 ② 3 4 5	S 3 3 3 2 3 3 1 3 3	17 3 3 1 3 2 3 8	1 . 2 1 3 2 2 4 .	TA 21 7 12 6 7 2 9 14	Pct .762 .000 .143 .167 -333 .143 .000 .111 .286 .000 .321	Ast	Err	ES 3 . 62 2 1 1 3 . 2 2 . 76	Pct .000 .000 .484 1.000 .000 1.000 .500 1.000	SA	3) Se SE 3 1 1 3 2 1 2	19 25 TA 12 6 9 10 3 10	2 21 25 Pct .750 .833 .889 .700 1.000 .900 .833 .000 .822	2 2 8 0 15	3 20 25 RE	1,000 ,000 ,000 ,000 ,000 ,000 1,000 1,000 1,000 ,000	Dig 7 3 2 1 2 4 1 4	BS	3-1 1-0 Block BA 1 	am r , 0-0 , 0-0 k BE	BHE	Pts 17.5 0.0 4.0 3.5 2.0 5.0 0.0 2.0 5.0 10.5 0.0
At S 1 4 7 9 10 13 15 19 21 23 At S	tack By Set tet K E TA Pet Sideout 1 8 7 25 040 14-24 2 13 2 25 440 17-25 3 31 1 4 23 304 14-24 BBYU Benson, Luke Stanley, Jon Haline, Noa Moser, Trent Jullein, Gavin Browne, Kuppono Gant, Ethan Taylor, Teon Ramanis, Miks Teon TEAM Totals Totals 1 tet K E TA Pet Sideout 1 9 6 26 .115 15-20 2 17 4 26 50 17-21 5	58% 68% 58% 1 ② 3 4 5	S 3 3 3 2 3 3 1 3 3	17 3 3 1 3 2 3 8	1 . 2 1 3 2 2 4 .	TA 21 7 12 6 7 2 9 14	Pct .762 .000 .143 .167 .333 .143 .100 .111 .286 .000 .321	Ast	Err 	ES 3 . 62 2 1 1 3 . 2 2 . 76	Pct .000 .484 1.000 .000 .333 .000 .500 1.000 .487	SA	3) Se SE 3 1 1 3	19 25 TA 12 6 9 10 3 10	2 21 25 Pct .750 .833 .889 .700 1.000 .900 .833 .000 .822	2 2 15	3 20 25 RE	1,000 ,000 ,000 ,000 ,000 ,000 1,000 1,000 1,000 ,000	Dig 7 . 3 2 1 2 4 . 1 4 . 24	BS	3-1 1-0 Block BA 1	am r , 0-0 , 0-0 k BE	BHE	Pts 17.5 0.0 4.0 3.5 2.0 5.0 0.0 2.0 5.0 10.5 0.0
At S 1 1 4 7 9 10 13 15 19 21 23 At S	tack By Set tet K E TA Pot Sideout 1 8 7 25 040 14-24 2 13 2 25 440 17-25 3 31 1 2 23 304 14-24 BROWD Benson, Ley Ley 4 24 24 BBYU Benson, Ley Ley 4 24 24 BWO Benson, Ley Ley 4 24	58% 68% 58% 1 ② 3 4 5	S 3 3 3 2 3 3 1 3 3	17 3 3 1 3 2 3 8	1 . 2 1 3 2 2 4 .	TA 21 7 12 6 7 2 9 14	Pct .762 .000 .143 .167 .333 .143 .000 .111 .286 .000 .321 Sit Da	Ast	Err 	Set TA 3	Pct .000 .000 .484 1.000 .000 .333 .000 .500 .1.000 .487	SA	3) Se SE 3 1 1 3	19 25 TA 12 6 9 10 3 10	2 21 25 Pct .750 .833 .889 .700 .000 .000 .900 .833 .000 .822 T	2 2 15	3 20 25 RE	1.000 .000 .000 .000 .000 .000 .000 .00	Dig 7 . 3 2 1 2 4 . 1 4 . 24	BS	3-1 1-0 Block BA 1	am r , 0-0 , 0-0 k BE	BHE	Pts 17.5 0.0 4.0 3.5 2.0 5.0 0.0 2.0 5.0 10.5 0.0
At S 1 1 4 7 9 10 13 15 19 21 23 At S	tack By Set tet K E TA Pet Sideout 1 8 7 25 040 14-24 2 13 2 25 440 17-25 3 31 1 4 23 304 14-24 BBYU Benson, Luke Stanley, Jon Haline, Noa Moser, Trent Jullein, Gavin Browne, Kuppono Gant, Ethan Taylor, Teon Ramanis, Miks Teon TEAM Totals Totals 1 tet K E TA Pet Sideout 1 9 6 26 .115 15-20 2 17 4 26 50 17-21 5	58% 68% 58% 1 ② 3 4 5	S 3 3 3 2 3 3 1 3 3	17 3 3 1 3 2 3 8	1 . 2 1 3 2 2 4 .	TA 21 7 12 6 7 2 9 14	Pct .762 .000 .143 .167 .333 .143 .000 .111 .286 .000 .321 Sit Da	Ast		Set TA 3	Pct .000 .000 .484 1.000 .000 .000 .500 .500 .000 .487	SA	3) Se SE 3 1 1 3	19 25 TA 12 6 9 10 1 10	2 21 25 Pct .750 .833 .889 .700 .000 .000 .900 .833 .000 .822 T	2 2 15	3 20 25 RE	1.000 .000 .000 .000 .000 1.000 1.000 1.000 1.000 1.000 .000	Dig 7 . 3 2 1 2 4	BS	3-1 1-0 Block BA 1	am r , 0-0 , 0-0 k BE	BHE	Pts 17.5 0.0 4.0 3.5 2.0 5.0 0.0 2.0 5.0 10.5 0.0
At S 1 1 4 7 9 10 13 15 19 21 23 At S	tack By Set tet K E TA Pet Sideout 1 8 7 25 040 14-24 2 13 2 25 440 17-25 3 31 1 4 23 304 14-24 BBYU Benson, Luke Stanley, Jon Haline, Noa Moser, Trent Jullein, Gavin Browne, Kuppono Gant, Ethan Taylor, Teon Ramanis, Miks Teon TEAM Totals Totals 1 tet K E TA Pet Sideout 1 9 6 26 .115 15-20 2 17 4 26 50 17-21 5	58% 68% 58% 1 ② 3 4 5	S 3 3 3 2 3 3 1 3 3	17 3 3 1 3 2 3 8	1 . 2 1 3 2 2 4 .	TA 21 7 12 6 7 2 9 14	Pot 7:62	Ast	Err	Set TA 3 . 62 2 1 1 3 2 2 76	Pct .000 .000 .484 11.000 .000 11.000 .500 .000 .487 Smith	SA	3) Se SE 3 1 1 3	19 25 TA 12 6 9 10 3 10	2 21 25 Pct .750 .833 .889 .700 1.000 .900 .833 .000 .822 T	2 2 15	3 20 25 RE	1.000 .000 .000 .000 .000 1.000 .000 1.000 1.000 1.000 1.000 T.000	Dig 7 3 2 1 2 4 1 4 24 LO0	BS	3-1 1-0 Block BA 1	am r , 0-0 , 0-0 k BE	BHE	Pts 17.5 0.0 4.0 3.5 2.0 5.0 0.0 2.0 5.0 10.5 0.0
## 1 4 7 9 10 13 15 19 21 23	tack By Set tet K E TA Pet Sideout 1 8 7 25 040 14-24 2 13 2 25 440 17-25 3 31 1 4 23 304 14-24 BBYU Benson, Luke Stanley, Jon Haline, Noa Moser, Trent Jullein, Gavin Browne, Kuppono Gant, Ethan Taylor, Teon Ramanis, Miks Teon TEAM Totals Totals 1 tet K E TA Pet Sideout 1 9 6 26 .115 15-20 2 17 4 26 50 17-21 5	58% 68% 58% 1 ② 3 4 5	S 3 3 3 2 3 3 1 3 3	17 3 3 1 3 2 3 8	1 . 2 1 3 2 2 4 .	TA 21 7 12 6 7 2 9 14	Pot 7:62	Ast		Set TA 3 . 62 2 1 1 3 2 2 76	Pct .000 .000 .484 1.000 .000 .000 .500 .500 .000 .487	SA	3) Se SE 3 1 1 3	19 25 TA 12 6 9 10 1 10	2 21 25 Pct .750 .833 .889 .700 1.000 .900 .833 .000 .822 T	2 2 15	3 20 25 RE	1.000 .000 .000 .000 .000 1.000 .000 1.000 1.000 1.000 1.000 T.000	Dig 7 . 3 2 1 2 4	BS	3-1 1-0 Block BA 1	am r , 0-0 , 0-0 k BE	BHE	Pts 17.5 0.0 4.0 3.5 2.0 5.0 0.0 2.0 5.0 10.5 0.0

GAME ONE VS BALL STATE (1/5): 3-0 WIN



GAME THREE @ LOYOLA (1/11): 3-2 WIN



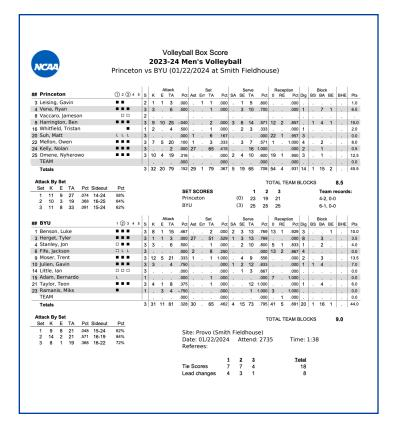
GAME TWO VS BALL STATE (1/6): 3-0 WIN

					eyba																	
NORE		20	23	-24	1 M	en'	S	Vol	ley	ba	Ш											
MCAIA	BYU vs Le	wi	s (01/	12/	202	4	at N	leil	Ca	re	/ Ai	rena)								
## BYU	① 2 ③ 4 5 S	к		TA	Pct	Ast		Set	Pct	SA	SE	erve TA	Pct	0 0	ecept RE		Dig		Block BA		BHE	Pts
1 Benson, Luke	■■□□■ 5	7	5	22	.091			2	.000	2	4	14	.714	9	2	.818	1					9.0
3 Herget, Tyler	□■■■ 4	1		1	1.000		1		.500	4	3	14	.786			.000			1			5.5
4 Stanley, Jon	00 5	2		11	.182	1			1.000	1		8	1.000	2	1	.667	5		4			5.0
6 Fife, Jackson 7 Haine, Noa	LLLLL 5			2	.000			3	.000		1		.000	8		1.000						0.0
9 Moser, Trent	2 D = 0 4	14	4	24	.417	9		27	.000	1	3	5	.850	1		.000		·	1			15.5
10 Julien, Gavin		8	1	15	.467				.000		3		1.000	1		1.000			5			10.5
13 Browne, Kupono	■■□□□□5	2	4	9	222	i.	i	2	.000	1	3		.727	Ė	i	.000	2	i	2	i		4.0
14 Little, lan	D 1				.000				.000				1.000			.000						0.0
15 Adam, Bernardo	LLLLL 5				.000			4	.000				.000	6	1	.857	1					0.0
21 Taylor, Teon	 5	3		7	.429			2	.000				1.000			.000			3			4.5
23 Ramanis, Miks TEAM	 5	10	2	22	.364			5	.000		4	12		35	1	.972					1	10.0
	-	-			.000	-	÷		.000				.000		4	.000		ŀ			1	64.0
Totals	5	47	16	113	.274	42	1	111	.3/6	9	18	102	.824	62	9	.073	34		16		1	64.0
Attack By Set													Т	ОТА	L TE	AM E	BLO	cks			8.0	
Set K E TA Pct Sideout	Pct				SE	T SC	OF	ES				1	2		3	4	5		Tea	m re	cord	s:
1 6 6 20 .000 12-24 2 11 6 25 .200 13-25	50% 52%				BY	U				- ((2)	16	23	2	5	25	13		3-1,	0-0		
3 10 2 28 286 13-16	81%				Le	wis				- ((3)	25	25	1	6	11	15		2-2,	0-0		
4 11 1 22 455 10-12	83%																					
5 9 1 18 .444 11-15	73%																					
## Lewis	1 @ 3 @ S	ĸ	At E	ack TA	Pct	Ast		Set TA	Pct	SA	SE	erve TA	Pct		ecept RE		Dig		Block BA		BHE	Pts
1 Wymoczyl, Piotr	■■■□ 5	1		4	.250			2	.000		3	13	.769			.000	2		2			2.0
2 Simpson, Tyler	□ ■ 2	1		2	.500			1	.000		1	2	.500			.000						1.0
3 Morgan, Tyler	 5	2		3	.667	37		84	.440	2	1	19	.947			.000			1			4.5
4 Paula, Nico				:	.000			6	.000				.000	25	2	.926						0.0
7 Drolsum, Syver 9 Roquet, Max		10	6		-1.000 .108	1		2	.500	3	5	1	.615	1	2	.333		Ŀ	3			14.5
11 Collins, Ryan	LLLLL 5	10	0	31	.100			3	.000	3	9	13	.010	21		.504	9		3			14.0
12 Estrada, Diego	D 1				.000	5		12	.417		1	2	.500			.000		i				0.0
14 Haber, Daniel	5	15	4	23	.478	1		7	.143	1	2	11	.818	18	3	.857	4		1			16.5
17 Sack, Michael		4	2	9	.222		1	2	.000		2	10	.800			.000			3			5.5
20 DeGraaf, Nathan	D 1		2	3	667			1	.000				.000			.000						0.0
22 Davis, John	D 1				.000			1	.000				.000	1		1.000						0.0
23 Prayer, Christian TEAM	 5	14	8	28	.214	1		2	.500	3	5	21	.762	3		1.000			2			18.0
Totals	5	47	24	111	.000	45	1	123	.000	9	21	92	.000	75	9	.000			12			62.0
	- 1												-1									
Attack By Set Set K E TA Pct Sideout	Pct												Т	OTA	L TE	AM E	BLO	CKS			6.0	
1 12 2 19 .526 13-17	76%				C !																	
2 12 5 24 292 13-23	56%												Arei			T1		22				
3 8 9 28036 13-25	52%								2024				: 900			Time			har		iloc	
4 6 6 25 .000 9-24	37%							: Jos uahl		GU!	stat	son	, Kry	Stia	ın Kı	Zyz	ıΚ,	∠ac	nan	y vv	nes,	
	84%				FII	mp	-0	ugill	" 1		2	3	4		5	т.	otal					
5 9 2 15 .467 11-13									- 1		-					11						
					Tie	Sco	ore	s	4		3	3	1	1	11		22					

GAME FOUR @ LEWIS (1/13): 3-2 LOSS

						eyba																	
			20	23	3-24	4 M	en	's '	Vol	ley	ba	ш											
NCAA BYU	vs UC Sa	an	ta I	Ba	rba	ra ((1/	19	/20	24 a	at F	Rob	G	vmn	as	iun	n)						
							,		,				_	,			-,						
## BYU	1 ② 3 ④ 5	s	к		ttack TA	Pct	Ast		Set TA	Pct	SA	SE SE	TA	Pct		ecep RE		Dig		Block BA		вне	Pts
1 Benson, Luke	•••	2	8		11	.727	1		1	1.000		2	8	.750	12	2	.857	4		1	1		8.5
3 Herget, Tyler		4		1	3	333	45	1	83	.542	1	1	16	.938			.000	9		1		1	1.5
4 Stanley, Jon	0000	4				.000				.000			4	1.000			.000						0.0
6 Fife, Jackson 9 Moser, Trent	LLLL	4				400				.000	:		45	700			750						24.0
10 Julien, Gavin		4		4		.439		1	2	.000	1	4		1.000	15	5	.750		i	2	1		7.5
13 Browne, Kupono		4			20	.150	1	-	3	.333	4	4	22	.818		1	.000	6		3			12.0
14 Little, lan	000	3			20	.000	i.			.000	-	2	5	.600	i	Ė	.000		i			i i	0.0
15 Adam, Bernardo	LLLL	4		-		.000	1		7	.143				.000	23		1.000						0.0
21 Taylor, Teon		4		1	7	.429				.000		2	6	.667		1	.000		2				6.0
23 Ramanis, Miks		2	2	4	10	200	1		3	.333		1	8	.875	14	1	.933	4					2.0
TEAM						.000				.000				.000			.000						0.0
Totals		4	49	16	101	.327	49	2	99	.495	7	16	96	.833	64	10	.865	34	2	7	2	1	61.5
Attack By Set																							
Set K E TA Pct Sideout	Pct																EAM E	BLO	CKS			5.5	
1 13 7 28 214 19-27	70%						T SC	OR	RES				1			3	4					ecord	s:
2 9 6 26 .115 15-24	62%					BY						(3)	28				25				0-0		
3 12 1 24 .458 14-23	60%					UC	Sar	nta	Barb	ara		(1)	26	25	- 2	22	20			2-4	, 0-0		
4 15 2 23 .565 16-20	80%																						
## UC Santa Barbara	①2345	L	١		ttack		١		Set		L.		erve			есер		L.		Block			
1 Glenn, laden	1111	S 4	K	E	TA	Pct	Ast	Err	IA	Pct	SA	SE	IA	Pct	0	RE	Pct	Dig	BS	BA	BE	BHE	Pts
2 Bianchi, Geste		4	24	5	48	.396				.000	3	6	17	.647			.000	3		3	1	i.	28.5
5 Bruening, George		4	8		14	.286				.000	3	2	12	.833	27	5	.844	6		8			12.0
6 Walmer, Jack		4			3	.000	45	1	98	.459	1	5	16	.688	-	ŭ	.000		i	2	1	1	3.0
7 Coordt, Ben		1				.500				.000	2			1.000	5		1.000						3.0
8 Collins, Sam	000	3				.000				.000	1	1	4	.750	i.	i.	.000		i.	i	i.		1.0
11 Lang, Dominic		1				.000				.000		1	1	.000			.000						0.0
12 Kane, Patrick		4		5		.130			1	.000	1	3	20	.850	16	2	.889	6		2		1	10.0
15 Johnson, Dain		4				.667			1	.000		2	8	.750			.000			8			6.0
16 Aruya, Josh		4		3	11	.091				.000	2		11	1.000			.000		1	5	2		9.5
17 Wallace, Joe		4				.000	3		6	.500				.000	25		1.000						0.0
24 Loncar, Owen TEAM	П	1				.000				.000			1	.000			.000						0.0
Totals		4	48	18	104	.288	48	1	106	.453	10	20	94	.787	73	7	.912	28	1	28	4	2	73.0
Totals		-	10				-10								,,,			120				-	
Attack By Set														т	оти	AL TE	EAM E	BLO	cks		1	5.0	
Set K E TA Pct Sideout	Pct																						
1 13 5 29 .276 18-27 2 11 2 20 .450 16-20	66% 80%					Sit	e: 9	San	ta B	arba				Rob (nna	sium	1)					
2 11 2 20 .450 16-20 3 13 8 30 .167 13-24	80% 54%									2024				: 642			Time						
4 11 3 25 320 16-25	64%							ees	: Bu	rton	Ful	ler,	Ser	rgio (Son	zale	ez, To	om	Ulib	arri	i, Li	ndse	y
						Ca	ba																
						-	_			1		2	3	4			L	otal					
							Sc			1		0	6	7				27					
						Le	ad c	nar	nges	4	٠	0	1	1				6					

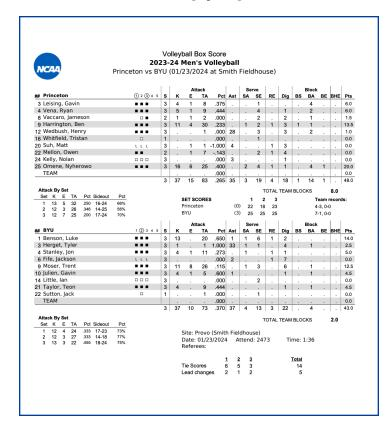
GAME FIVE AT UCSB (1/19): 3-1 WIN



GAME 7 VS PRINCETON (1/22): 3-0 WIN

				٧	olle	eyba	all E	Sox S	Score	,												
			20	23	-2	4 M	en'	s V	olley	ba	Ш											
NCAA	BYU vs UC	San										G	vmn	as	iun	n)						
	B.0 15 00	Jui	···	Du.	Du		J 1,	-0,-	02.			, .	<i>,</i>	us		,						
## BYU	(1) 2 (3)	4 5 S	k		tack TA	Pct	Δst	Set Err T	A Pri	SA	SE	TA	Pct		Recep		Dia		Bloc		BHE	Pts
1 Benson, Luke		1	1.	_	.,,	.000	7101		.000		1	2	.500	Ť	1112	.000	Ung	-				0.0
3 Herget, Tyler		3		2	3		40	. 6			Ċ	14	1.000	i	ú	.000	5	i.	1		i.	3.5
4 Stanley, Jon	000	3				.000			.000			3	1.000	3		1.000						0.0
6 Fife, Jackson	LLL	3																				
9 Moser, Trent		3	14		23	.522	2	. 2			5	9	.444	14	1	.933			2			15.0
10 Julien, Gavin	•••	3			3	.667		. 1			3	9	.667			.000			5			4.5
13 Browne, Kupono		3	10	3		.412	1					14	.571			.000	3		5	1		13.5
14 Little, Ian 15 Adam, Bernardo	000	3				.000			.000		1	6	.000		-	.000	3					0.0
21 Taylor, Teon		3			8	.750			.000		2	8	.750		1	.000	3		2		÷	7.0
23 Ramanis, Miks		3		4		.750	1	. 4				11	.727			.941	4		2			13.0
TEAM			10	-	20	.000	Ė		.000			•	.000		ė	.000	7	i	Ė	-	i i	0.0
Totals		3	46	11	77		44	1 7			21	76	.724	54	3	.947	18	i.	15	1		57.5
Attack By Set													T	ОТ	AL TI	EAM E	LO	CKS			7.5	
	Sideout Pct					SF	TSC	ORE				1	2		3				То	am r	ecord	łe.
1 13 3 22 .455	17-23 73%					BY					(3)	25			27					1, 0-0		
	19-21 90% 18-25 72%							nta Ba	rhara		(0)	23			25					5. 0-0		
## UC Santa Barbara	1 ② 3		_	Е	TA			Set Err T			SE	TA	Pct	0	RE	Pct		BS	Bloc		BHE	
1 Glenn, Jaden		3	1			.000		. 1					.000	6		1.000	1					0.0
2 Bianchi, Geste		2	7		15					1	2	12				.000			2			9.0
						.333	-	. 1	.000							044				-		
3 Birg, Owen		2	6	-1	12	.417	i.	. 4	.000		1	8	.875	17		.944	2			1		6.0
5 Bruening, George		3	5	1	12 13	.417		. 4	.000		2	5	.875 .600	9	1	.900	1					6.0 5.5
			5	-1	12 13 1	.417	. 29	. 4	.000		2		.875	9	1	.900		1				6.0
5 Bruening, George 6 Walmer, Jack		3	5	4	12 13 1	.417 .077 .000	. 29	1 6	.000		2	5	.875 .600 .833	9	1	.900	1	1				6.0 5.5 1.0
5 Bruening, George 6 Walmer, Jack 7 Coordt, Ben 8 Collins, Sam 11 Lang, Dominic		3 3 1 1 2	2	1 4	12 13 1 5	.417 .077 .000 .200	29	1 6	.000 .000 2 .468	2	2	5 12 5	.875 .600 .833 .800	9	1	.900 .000 .875	1	. 1				6.0 5.5 1.0 5.0
5 Bruening, George 6 Walmer, Jack 7 Coordt, Ben 8 Collins, Sam 11 Lang, Dominic 12 Kane, Patrick		3 3 1 1 2 2	5	1 4	12 13 1 5	.417 .077 .000 .200 .000 .000	29	1 6	.000 .000 2 .468 .000 .000	2	2 2 1	5 12 5 1 4 3	.875 .600 .833 .800 1.000 1.000	9 7	1	.900 .000 .875 .000 .000	1 2 1 .	. 1				6.0 5.5 1.0 5.0 0.0 0.0 3.0
5 Bruening, George 6 Walmer, Jack 7 Coordt, Ben 8 Collins, Sam 11 Lang, Dominic 12 Kane, Patrick 15 Johnson, Dain		3 3 1 1 2 2 3	5 . 2	1 4	12 13 1 5	.417 .077 .000 .200 .000 .000	29	1 6	.000 .000 2 .468 .000 .000 .000	2	2 2 1	5 12 5 1 4 3 8	.875 .600 .833 .800 1.000 1.000 1.000	9 7	1 1	.900 .000 .875 .000 .000 .833	1 2 1			1		6.0 5.5 1.0 5.0 0.0 0.0 3.0
5 Bruening, George 6 Walmer, Jack 7 Coordt, Ben 8 Collins, Sam 11 Lang, Dominic 12 Kane, Patrick 15 Johnson, Dain 16 Aruya, Josh		3 3 1 1 1 2 2 3 3	5 . 2	1 4	12 13 1 5 9 1 6	.417 .077 .000 .200 .000 .000 .222 .000	29	1 6	.000 .000 2 .468 .000 .000 .000	2	2 2 1	5 12 5 1 4 3 8 6	.875 .600 .833 .800 1.000 1.000 1.000 .625 .833	9 . 7 . 5	1	.900 .000 .875 .000 .000 .833 .000	1	1		1		6.0 5.5 1.0 5.0 0.0 0.0 3.0 0.0 8.0
5 Bruening, George 6 Walmer, Jack 7 Coordt, Ben 8 Collins, Sam 11 Lang, Dominic 12 Kane, Patrick 15 Johnson, Dain 16 Aruya, Josh 17 Wallace, Joe		3 3 1 1 1 2 2 3 3 3	3 . 5 .	1 4	12 13 1 5 9 1 6	.417 .077 .000 .200 .000 .000 .222 .000 .833	29	1 6	000 .000 2 .468 .000 .000 .000 .000 .000	2	2 2 1	5 12 5 1 4 3 8 6	.875 .600 .833 .800 1.000 1.000 1.000 .625 .833	9 . 7 . 5	1 1	.900 .000 .875 .000 .000 .833 .000 .000	1 2 1 4			1		6.0 5.5 1.0 5.0 0.0 0.0 3.0 0.0 8.0 0.0
5 Bruening, George 6 Walmer, Jack 7 Coordt, Ben 8 Collins, Sam 11 Lang, Dominic 12 Kane, Patrick 15 Johnson, Dain 16 Aruya, Josh 17 Wallace, Joe 24 Loncar, Owen		3 3 1 1 1 2 2 3 3	5 . 2	1 4	12 13 1 5 9 1 6	.417 .077 .000 .200 .000 .000 .222 .000 .833 .000 100	29	1 6	000 .000 2 .468 .000 .000 .000 .000 .000	2	2 2 1	5 12 5 1 4 3 8 6	.875 .600 .833 .800 1.000 1.000 .625 .833 .000 1.000	9 . 7 . 5	1	.900 .000 .875 .000 .000 .833 .000 .000	1			1		6.0 5.5 1.0 5.0 0.0 0.0 3.0 0.0 8.0 0.0 4.0
5 Bruening, George 6 Walmer, Jack 7 Coordt, Ben 8 Collins, Sam 11 Lang, Dominic 12 Kane, Patrick 15 Johnson, Dain 16 Aruya, Josh 17 Wallace, Joe 24 Loncar, Owen TEAM		3 3 1 1 1 2 2 2 3 3 3 1	5 . 2 . 3 . 5 . 4	1 4	12 13 1 5 9 1 6	.417 .077 .000 .200 .000 .000 .222 .000 .833 .000 100	29	1 6	000 .000 2 .468 .000 .000 .000 .000 .000	2	2 2 1	5 12 5 1 4 3 8 6	.875 .600 .833 .800 1.000 1.000 .625 .833 .000 1.000	9 . 7 5 7	1	.900 .000 .875 .000 .000 .833 .000 .000 1.000	1 2 1	1	2	1		6.0 5.5 1.0 5.0 0.0 0.0 3.0 0.0 8.0 0.0 4.0
5 Bruening, George 6 Walmer, Jack 7 Coordt, Ben 8 Collins, Sam 11 Lang, Dominic 12 Kane, Patrick 15 Johnson, Dain 16 Aruya, Josh 17 Wallace, Joe 24 Loncar, Owen		3 3 1 1 1 2 2 2 3 3 3 1	5 . 2 . 3 . 5 . 4	1 4	12 13 1 5 9 1 6	.417 .077 .000 .200 .000 .000 .222 .000 .833 .000 100	29	1 6	000 .000 2 .468 .000 .000 .000 .000 .000	2	2 2 1	5 12 5 1 4 3 8 6	.875 .600 .833 .800 1.000 1.000 .625 .833 .000 1.000	9 . 7 5 7	1	.900 .000 .875 .000 .000 .833 .000 .000	1 2 1	1		1		6.0 5.5 1.0 5.0 0.0 0.0 3.0 0.0 8.0 0.0 4.0
5 Bruening, George 6 Walmer, Jack 7 Coordt, Ben 8 Collins, Sam 11 Lang, Dominic 12 Kane, Patrick 15 Johnson, Dain 16 Aruya, Josh 17 Wallace, Joe 24 Loncar, Owen TEAM		3 3 1 1 1 2 2 2 3 3 3 1	5 . 2 . 3 . 5 . 4	1 4	12 13 1 5 9 1 6	.417 .077 .000 .200 .000 .000 .222 .000 .833 .000 100	29	1 6	000 .000 2 .468 .000 .000 .000 .000 .000	2	2 2 1	5 12 5 1 4 3 8 6	.875 .600 .833 .800 1.000 1.000 .625 .833 .000 1.000 .000	9 . 7 	1	.900 .000 .875 .000 .000 .833 .000 .000 .000 .000	1 2 1	1	2	1		6.0 5.5 1.0 5.0 0.0 0.0 3.0 0.0 8.0 0.0 4.0
5 Bruening, George 6 Walmer, Jack 7 Coordt, Ben 8 Collins, Sam 11 Lang, Dominic 12 Kane, Patrick 15 Johnson, Dain 16 Aruya, Josh 17 Wallace, Joe 24 Loncar, Owen TEAM Totals Attack By Set Set K E TA Pct	Sideout Pct	3 3 1 1 1 2 2 2 3 3 3 1	5 . 2 . 3 . 5 . 4	1 4	12 13 1 5 9 1 6	.417 .077 .000 .200 .000 .000 .222 .000 .833 .000 100	29	1 6	000 .000 2 .468 .000 .000 .000 .000 .000	2	2 2 1	5 12 5 1 4 3 8 6	.875 .600 .833 .800 1.000 1.000 .625 .833 .000 1.000 .000	9 . 7 	1	.900 .000 .875 .000 .000 .833 .000 .000 1.000	1 2 1	1	2	1		6.0 5.5 1.0 5.0 0.0 0.0 3.0 0.0 8.0 0.0 4.0
5 Bruening, George 6 Walmer, Jack 7 Coordt, Ben 8 Collins, Sam 11 Lang, Dominic 12 Kane, Patrick 15 Johnson, Dain 16 Aruya, Josh 17 Wallace, Joe 17 Wallace, Joe 17 Wallace, Joe 18 Lanca, Owen TEAM Attack By Set Set K E TA Pct 11 14 5 26 346	Sideout Pct 17-25 68%	3 3 1 1 1 2 2 2 3 3 3 1	5 . 2 . 3 . 5 . 4	1 4	12 13 1 5 9 1 6	.417 .077 .000 .200 .000 .222 .000 .833 .000 100 .250	29	1 6	000 .000 2 .468 .000 .000 .000 .000 .000	2	2 2 1	5 12 5 1 4 3 8 6 5	.875 .600 .833 .800 1.000 1.000 1.000 .625 .833 .000 1.000 .000	9 . 7 	1	.900 .000 .875 .000 .000 .833 .000 .000 .000 .000 .927	1 2 1	1	2	1		6.0 5.5 1.0 5.0 0.0 0.0 3.0 0.0 8.0 0.0 4.0
5 Bruening, George 6 Walmer, Jack 7 Coordt, Ben 8 Collins, Sam 11 Lang, Dominic 12 Kane, Patrick 15 Johnson, Dain 16 Aruya, Josh 17 Wallace, Jee 24 Loncar, Owen TEAM Totals Attack By Set Set K E TA Pct 1 14 5 26 346 2 6 2 19 211	Sideout Pct 17-25 68%	3 3 1 1 1 2 2 2 3 3 3 1	5 . 2 . 3 . 5 . 4	1 4	12 13 1 5 9 1 6	.417 .077 .000 .200 .000 .000 .222 .000 .833 .000 100 .250	29	1 6	000 .000 2 .468 .000 .000 .000 .000 .000 .000 .000	2	2 2 1 	5 12 5 1 4 3 8 6 5	.875 .600 .833 .800 1.000 1.000 1.000 .625 .833 .000 1.000 .000	9	1	.900 .000 .875 .000 .000 .833 .000 .000 .000 .000 .927	1 2 1	1	2	1		6.0 5.5 1.0 5.0 0.0 0.0 3.0 0.0 8.0 0.0 4.0
5 Bruening, George 6 Walmer, Jack 7 Coordt, Ben 8 Collins, Sam 11 Lang, Dominic 12 Kane, Patrick 15 Johnson, Dain 16 Aruya, Josh 17 Wallace, Joe 24 Loncar, Owen TEAM Totals Attack By Set Sot K E TA Pct 1 14 5 26 346 2 6 2 19 211	Sideout Pct 17-25 68%	3 3 1 1 1 2 2 2 3 3 3 1	5 . 2 . 3 . 5 . 4	1 4	12 13 1 5 9 1 6	.417 .077 .000 .200 .000 .222 .000 .833 .000 .000 .250	29	1 6 6	.000 .000 .000 .000 .000 .000 .000 .00	2 	2 1 	5 12 5 1 4 3 8 6 5	.875 .600 .833 .800 1.000 1.000 .625 .833 .000 1.000 .826	9	1	.900 .875 .000 .833 .000 .000 1.000 .927 EAM E	1 2 1	1 2 CKS	4	1		6.0 5.5 1.0 5.0 0.0 0.0 3.0 0.0 8.0 0.0 4.0
5 Bruening, George 6 Walmer, Jack 7 Coordt, Ben 8 Collins, Sam 11 Lang, Dominic 12 Kane, Patrick 15 Johnson, Dain 16 Aruya, Josh 17 Wallace, Jee 24 Loncar, Owen TEAM Totals Attack By Set Set K E TA Pct 1 14 5 26 346 2 6 2 19 211	Sideout Pct 17-25 68%	3 3 1 1 1 2 2 2 3 3 3 1	5 . 2 . 3 . 5 . 4	1 4	12 13 1 5 9 1 6	.417 .077 .000 .200 .000 .222 .000 .833 .000 .000 .250	29	1 6 6	.0000 .0000	2 	2 1 	5 12 5 1 4 3 8 6 5 69	.875 .600 .833 .800 1.000 1.000 .625 .833 .000 1.000 .826 Tr Rob (I: 502 Meyer	9	1	.900 .000 .875 .000 .000 .833 .000 .000 .000 .000 .927 EAM E	1 2 1	1	4	1		6.0 5.5 1.0 5.0 0.0 0.0 3.0 0.0 8.0 0.0 4.0
5 Bruening, George 6 Walmer, Jack 7 Coordt, Ben 8 Collins, Sam 11 Lang, Dominic 12 Kane, Patrick 15 Johnson, Dain 16 Aruya, Josh 17 Wallace, Jee 24 Loncar, Owen TEAM Totals Attack By Set Set K E TA Pct 1 14 5 26 346 2 6 2 19 211	Sideout Pct 17-25 68%	3 3 1 1 1 2 2 2 3 3 3 1	5 . 2 . 3 . 5 . 4	1 4	12 13 1 5 9 1 6	.417 .077 .000 .200 .000 .222 .000 .833 .000 .000 .250 Sit Da	29	1 6 6	.0000 .0000	2 	2 1 	5 12 5 1 4 3 8 6 5	.875 .600 .833 .800 1.000 1.000 .625 .833 .000 .000 .826 Tr Rob (I: 502 Meyer	9	1	.900 .000 .875 .000 .000 .000 .000 .000 .000 .000 .0	1 2 1	1	4	1		6.0 5.5 1.0 5.0 0.0 0.0 3.0 0.0 8.0 0.0 4.0

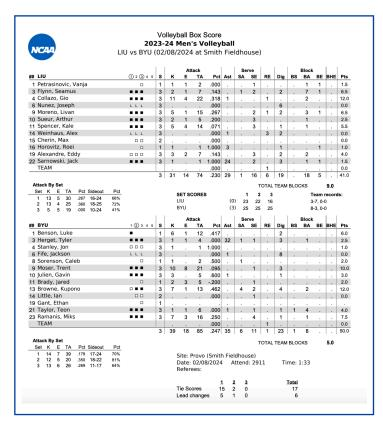
GAME SIX AT UCSB (1/20): 3-0 WIN



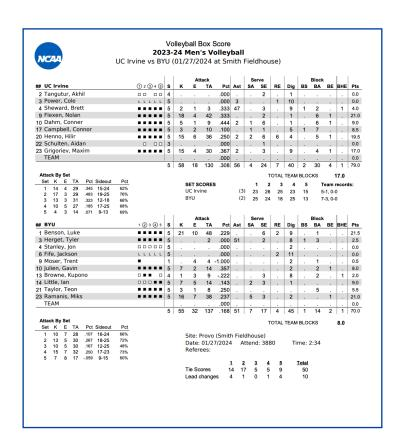
GAME 8 VS PRINCETON (1/23): 3-0 WIN

		V	'olley	ball E	Box S	Score										
		2023	-24	Men	's Vo	olley	ball	ı								
NCAA	UC Irvine	vs BYU	(01/	26/20	024	at Sn	nith	Field	lhou	se)						
## UC Irvine	0.21	3 4 5 5	K	Att	ack TA	Det	Ast	Sei SA	ve SE	RE	Dig	BS	Block BA	RE	вне	Pi
2 Tangutur, Akhil	0.2	-			<u>.</u>	.000	Aat		- OL	- NE		-	-	-		0.
3 Power, Cole						.000	5		i.		10		1	i	i.	0.
4 Sheward, Brett		4		3		-1.000					5		- '		i.	0.
9 Flexen, Nolan		4		-	32	.125	1	3	4	i.	5	1	2	2	i.	17
10 Dahm, Conner		4		1	10	.400		4	3		3	i i	2	-		10
17 Campbell, Connor		4		1	12	.500	1	1	1		2		3	÷	i	9.
20 Henno, Hilir		4			38	.500	1	1	4	2	6				1	21
22 Schulten, Aidan		1				.000		i.	•	_		i i		÷	i i	0.
23 Grigoriev, Maxim		4			32	.219	1		6		10	1	3	2	1	18
TEAM		4	10		32	.000					10				i.	0.1
		4	60	23	127	.291		9	18	2	41	2	11	4	1	76
		-	1 00	23	12/	.201	37	9						7		10.
Attack By Set									Т	OTAL	TEAM	BLO	CKS		7.5	
Set K E TA Pct Sideout	Pct			SET SC	ORES	3		1	2	3	4		T	eam i	record	ds:
1 16 7 34 .265 13-24 2 20 4 33 .485 21-26	54% 80%			UC Irvi	ne		(3) 22	27	25	25		4-	1, 0-0	0	
3 13 6 34 206 12-18	66%			BYU			(1) 25	25	18	20		7-	2, 0-0	0	
4 11 6 26 .192 13-21	61%															
					ack			Ser					Block			
## BYU		3 4 5 5	K	E												Pt
					TA	Pct	Ast	SA	SE	RE	Dig	BS	BA	BE	RHE	
1 Benson, Luke	••		10	3	28	.250		SA	8	RE 1	6	BS	6	BE		13
3 Herget, Tyler		== 4	10		28 3	.250					6				-	1.5
3 Herget, Tyler 4 Stanley, Jon		■ ■	10 1		28 3 1	.250 .333 1.000	37		8	1 .	6 6 2		6			1.
3 Herget, Tyler 4 Stanley, Jon 6 Fife, Jackson		■ ■ 4 □ □ □ 4 □ □ 4	10	3	28 3 1	.250 .333 1.000 .000	37	1	8 2 .	1	6 6 2 7		6			1.0
3 Herget, Tyler 4 Stanley, Jon 6 Fife, Jackson 9 Moser, Trent		- 4 - 0 4 - 1 4	10 1 1 1	3	28 3 1 1 40	.250 .333 1.000 .000 .275	37	. 1	8	1 .	6 6 2 7 8		6 1			1.: 2.: 0.: 18.
3 Herget, Tyler 4 Stanley, Jon 6 Fife, Jackson 9 Moser, Trent 10 Julien, Gavin		- 4 - 4 - 4	10 1 1 1 	3 4 2	28 3 1 1 40 11	.250 .333 1.000 .000 .275 .364	37	1	8 2 2	1 .	6 6 2 7 8 1		6 1 5 2			1.0 2.0 0.0 18.
3 Herget, Tyler 4 Stanley, Jon 6 Fife, Jackson 9 Moser, Trent 10 Julien, Gavin 13 Browne, Kupono		4 4 4 3	10 1 1 1 	3	28 3 1 1 40	.250 .333 1.000 .000 .275 .364 500	37 2 1	1 1	8 2	1	6 6 2 7 8		6 1			1.5 2.0 18. 7.0
3 Herget, Tyler 4 Stanley, Jon 6 Fife, Jackson 9 Moser, Trent 10 Julien, Gavin 13 Browne, Kupono 14 Little, Ian		1	10 1 1	3 4 2	28 3 1 1 40 11	.250 .333 1.000 .000 .275 .364 500	37 2 1	1 1	8 2 2	3	6 6 2 7 8 1		6 1 5 2			1.5 2.0 18. 7.0 0.5
3 Herget, Tyler 4 Stanley, Jon 6 Fife, Jackson 9 Moser, Trent 10 Julien, Gavin 13 Browne, Kupono 14 Little, Ian 15 Adam, Bernardo		- 4 - 4 - 4 - 4 - 3 - 1	10 1 1 1 15 6	3	28 3 1 1 40 11 2	.250 .333 1.000 .000 .275 .364 500 .000	37 2 1	1 1	8 2 2 1	3	6 6 2 7 8 1 2		6 1 5 2 1			1.3 2.0 0.1 18. 7.0 0.3 0.1
3 Herget, Tyler 4 Stanley, Jon 6 Fife, Jackson 9 Moser, Trent 10 Julien, Gavin 13 Browne, Kupono 14 Little, Ian 15 Adam, Bernardo 21 Taylor, Teon		4 4 4 3 - 1	10 1 1 1 1 15 6 6	3 4 2 1	28 3 1 1 40 11 2	.250 .333 1.000 .000 .275 .364 500 .000	37	1 1	8 2 2	1	6 6 2 7 8 1 2		6 1 5 2 1			1.0 2.0 18. 7.0 0.0 0.0 9.0
3 Herget, Tyler 4 Stanley, Jon 6 Fife, Jackson 9 Moser, Trent 10 Julien, Gavin 13 Browne, Kupono 14 Little, Ian 15 Adam, Bernardo 21 Taylor, Teon 23 Ramanis, Miks		- 4 - 4 - 4 - 4 - 3 - 1	10 1 1 1 1 15 6 6	3	28 3 1 1 40 11 2	.250 .333 1.000 .000 .275 .364 500 .000 .500	37	1 1	8 2 2 1	1	6 6 2 7 8 1 2		6 1 5 2 1			1.3 2.0 18.7 7.0 0.0 0.0 9.0 7.0
3 Herget, Tyler 4 Stanley, Jon 6 Fife, Jackson 9 Moser, Trent 10 Julien, Gavin 13 Browne, Kupono 14 Little, Ian 15 Adam, Bernardo 21 Taylor, Teon			10 1 1 1 15 6 6	3 4 2 1	28 3 1 1 40 11 2	.250 .333 1.000 .000 .275 .364 500 .000 .500 .167	37	1	8 2 2 1	1	6 6 2 7 8 1 2		6 1 5 2 1			1.3 2.0 18. 7.0 0.3 0.0 9.0 7.0
3 Herget, Tyler 4 Stanley, Jon 6 Fife, Jackson 9 Moser, Trent 10 Julien, Gavin 13 Browne, Kupono 14 Little, Ian 15 Adam, Bernardo 21 Taylor, Teon 23 Ramanis, Miks		4 4 4 3 - 1	10 1 1 1 15 6 6	3 	28 3 1 1 40 11 2	.250 .333 1.000 .000 .275 .364 500 .000 .500	37	1	8 2 2	1	6 6 2 7 8 1 2		6 1 5 2 1			1.3 2.0 18. 7.0 0.3 0.0 9.0 7.0
3 Herget, Tyler 4 Stanley, Jon 6 Fife, Jackson 9 Moser, Trent 10 Julien, Gavin 13 Browne, Kupono 14 Little, Ian 15 Adam, Bernardo 21 Taylor, Teon 23 Ramanis, Miks			10 1 1 1 15 6 6	3 4 2 1	28 3 1 1 40 11 2	.250 .333 1.000 .000 .275 .364 500 .000 .500 .167	37	1	8 2 2	1	6 6 2 7 8 1 2		6 1 5 2 1			1.0 2.0 18. 7.0 0.0 0.0 9.0
3 Herget, Tyler 4 Stanley, Jon 6 Fife, Jackson 9 Moser, Trent 10 Julien, Gavin 13 Browne, Kupono 14 Little, Ian 15 Adam, Bernardo 21 Taylor, Teon 23 Ramanis, Miks TEAM			10 1 1 1 15 6 6	3 4 2 1	28 3 1 1 40 11 2	.250 .333 1.000 .000 .275 .364 500 .000 .500 .167	37	1	8 2 2	1	6 6 2 7 8 1 2		6 1 5 2 1			1.3 2.0 18. 7.0 0.3 0.0 9.0 7.0
3 Herget, Tyler 4 Stanley, Jon 6 Fife, Jackson 9 Moser, Trent 10 Julien, Gavin 13 Browne, Kupono 14 Little, Jan 15 Adam, Bernardo 21 Taylor, Teon 22 Ramanis, Miks TEAM Attack By Set Set K E TA Pct Sideout 1 12 3 28 321 1423	Pct 60%		10 1 1 15 6 6 7 7 8	3 4 2 1	28 3 1 1 40 11 2	.250 .333 1.000 .000 .275 .364 500 .000 .500 .167 .000	37	1	8 2 2 1	1	6 6 2 7 8 1 2		6 1 5 2 1			1.3 2.0 18. 7.0 0.3 0.0 9.0 7.0
3 Herget, Tyler 4 Stanley, Jon 6 Fife, Jackson 9 Moser, Trent 10 Julien, Gavin 13 Browne, Kupono 14 Little, Ian 15 Adam, Bernardo 21 Taylor, Teon 23 Ramanis, Miks TEAM Attack By Set 8et K E TA Pet Sideout 1 12 3 28 321 1423 2 13 1 22 545 20-26	Pct 60% 76%		10 1 1 15 6 6	3	28 3 1 1 40 11 2	.250 .333 1.000 .000 .275 .364 500 .000 .500 .167 .000	37 . 2 1		8 2	1	6 6 2 7 8 1 2 2	1 1 1	6 1 5 2 1			1.3 2.0 18. 7.0 0.3 0.0 9.0 7.0
3 Herget, Tyler 4 Stanley, Jon 6 Fife, Jackson 9 Moser, Trent 10 Julien, Gavin 13 Browne, Kupono 14 Little, Jan 15 Adam, Bernardo 21 Taylor, Teon 22 Ramanis, Miks TEAM Attack By Set Set K E TA 1 12 3 28 22 1423 2 13 1 22 545 20-26 3 9 5 36 .111 1225	Pct 60% 76% 48%		10 11 11 15 6 6 1	3 4 2 1	28 3 1 1 40 11 2	.250 .333 1.000 .000 .275 .364 500 .000 .500 .167 .000	37 . 2 1	1	8 2	1	6 6 2 7 8 1 2 2		6 1 5 2 1			1.3 2.0 18. 7.0 0.3 0.0 9.0 7.0
3 Herget, Tyler 4 Stanley, Jon 6 Fife, Jackson 9 Moser, Trent 10 Julien, Gavin 13 Browne, Kupono 14 Little, Ian 15 Adam, Bernardo 21 Taylor, Teon 23 Ramanis, Miks TEAM Attack By Set 8et K E TA Pet Sideout 1 12 3 28 321 1423 2 13 1 22 545 20-26	Pct 60% 76%		10 11 11 15 6 6 1	3 	28 3 1 1 40 11 2	.250 .333 1.000 .000 .275 .364 500 .000 .500 .167 .000	37 . 2 1		8 2	1	6 6 2 7 8 1 2 2	1 1 1	6 1 5 2 1			1.3 2.0 18. 7.0 0.3 0.0 9.0 7.0
3 Herget, Tyler 4 Stanley, Jon 6 Fife, Jackson 9 Moser, Trent 10 Julien, Gavin 13 Browne, Kupono 14 Little, Jan 15 Adam, Bernardo 21 Taylor, Teon 22 Ramanis, Miks TEAM Attack By Set Set K E TA 1 12 3 28 22 1423 2 13 1 22 545 20-26 3 9 5 36 .111 1225	Pct 60% 76% 48%		100 1 1 1 1 1 1 1 1 1 1 1 1 1 1 1 1 1 1	3 	28 3 1 1 40 11 2 8 18 112	.250 .333 1.000 .000 .275 .364 500 .000 .500 .167 .000 .268	37 . 2 1		8 2	1	6 6 6 2 7 8 1 2	1 1 1	6 1 5 2 1			1.3 2.0 18. 7.0 0.3 0.0 9.0 7.0
3 Herget, Tyler 4 Stanley, Jon 6 Fife, Jackson 9 Moser, Trent 10 Julien, Gavin 13 Browne, Kupono 14 Little, Jan 15 Adam, Bernardo 21 Taylor, Teon 22 Ramanis, Miks TEAM Attack By Set Set K E TA Pct Sideout 1 12 3 28 321 1423 2 13 1 22 545 20-26 3 9 5 36 :111 1225 14	Pct 60% 76% 48%		100 1 1 1 1 1 1 1 1 1 1 1 1 1 1 1 1 1 1	3 	28 3 1 1 40 11 2 8 18 112	.250 .333 1.000 .000 .275 .364 500 .000 .500 .167 .000 .268	37 . 2 1	1 1	8 2	1	6 6 6 2 7 8 1 2		6 1 5 2 1			1.3 2.0 18. 7.0 0.3 0.0 9.0 7.0

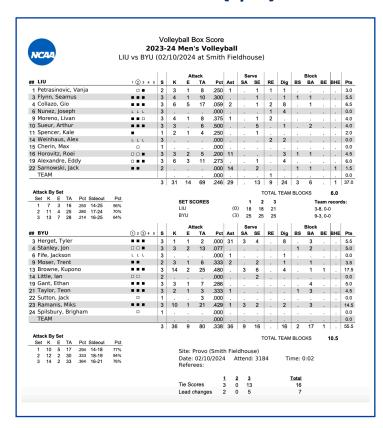
GAME 9 VS UC IRVINE (1/26): 3-1 LOSS



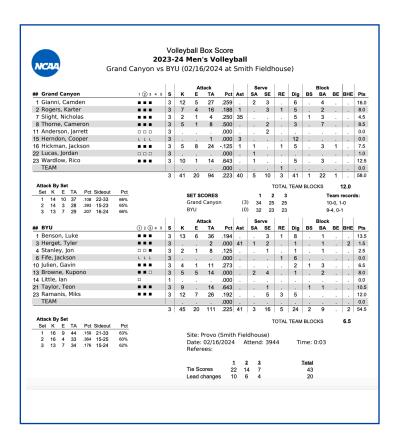
GAME 11 VS LONG ISLAND (2/8): 3-0 WIN



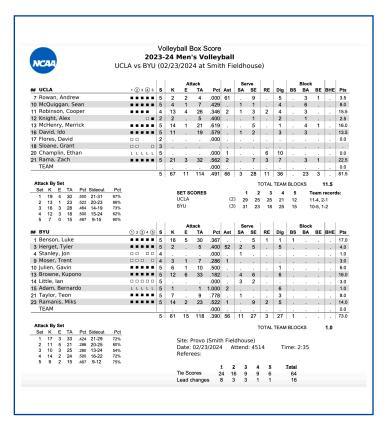
GAME 10 VS UC IRVINE (1/27): 3-2 LOSS



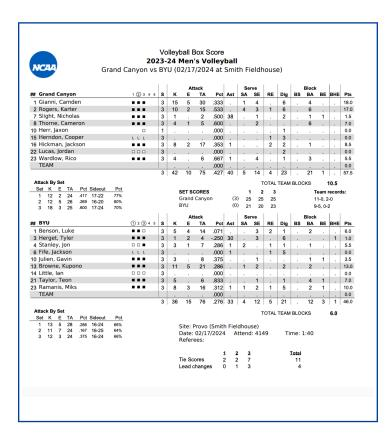
GAME 12 VS LIU (2/10): 3-0 WIN



GAME 13 VS GCU (2/16): 3-0 LOSS



GAME 16 VS UCLA (2/23): 3-2 WIN



GAME 14 VS GCU (2/17): 3-0 LOSS

		Vo	lleyb	all E	Box S	core										
	202	23-	24 N	1en'	's Vo	lley	ball									
NCAA)	UCLA vs BYU	(0)	2/24	/202	4 at	Smit	h Fi	eldh	ouse	2)						
		,			-											
				ΔH	tack			Ser	rve				Block	,	1 1	
## UCLA	1 2 3 4 5	s	ĸ	E	TA	Pct	Ast	SA	SE	RE	Dig	BS	BA		BHE	Pts
7 Rowan, Andrew		5	1		3	.333	41		6		5	1	2			3.0
9 Genis, Guy	□■■	3	3		5	.600					3		2	1		4.0
10 McQuiggan, Sean		4	3	1	6	.333		2	1		1		2			6.0
11 Robinson, Cooper		5	9	5	25	.160		2	5	1	6		1			11.5
12 Knight, Alex	0111	4		2	4	500	1			1	5		1			0.5
13 McHenry, Merrick 16 David, Ido		5	8	1	13 22	.538		1	6 7		1 8		3	1		10.5
17 Flores, David	0000	4	11	4	22	.000	7	1			2		1	1		0.0
18 Sloane, Grant	0000	4	2		5	.400	· .		- 1		1		1			2.5
20 Champlin, Ethan	L L D .	5	14	1	20	.650			2	i.	6				i.	14.0
21 Rama, Zach		3	7	5	22	.091	1	2	5	1	3	1	2		1	11.0
TEAM						.000				1						0.0
		5	58	19	125	.312	53	8	32	4	41	2	15	2	1	75.5
Attack By Set									т	OTAL	TEAM	BLO	cks		9.5	
	Pct		9	FT SC	ORES			1			4	5		Team	record	ie-
	58%			ICLA			(3		_	-	25	15		12-4. 3		
	15% 72%		Е	YU			(2) 21				10		10-6. 1		
	32%															
5 9 2 16 .438 10-11	90%															
PMI	0.0.0				tack		١	Ser			L.		Block		L	
## BYU	① 2 ③ 4 ⑤		K	E	TA		Ast	SA	SE	RE	Dig	BS	ВА		вне	_
1 Benson, Luke	① 2 ③ 4 ⑤	5	10	E	TA 30	.167	1		SE	RE 2	1	BS	BA			12.5
1 Benson, Luke 3 Herget, Tyler		5		E	TA	.167	1	SA	2 5		1 12	BS	ВА			12.5 3.0
1 Benson, Luke 3 Herget, Tyler 4 Stanley, Jon		5	10	E	TA 30	.167 .000 .000	1	SA	2 5 1		1	BS	BA	BE		12.5
1 Benson, Luke 3 Herget, Tyler	00000	5 5 5	10 1	5 1	30 5	.167	1	SA	2 5		1 12 1		BA			12.5 3.0 0.0
1 Benson, Luke 3 Herget, Tyler 4 Stanley, Jon 9 Moser, Trent	00000	5 5 4	10 1	5 1	30 5	.167 .000 .000 167	1	SA	2 5 1		1 12 1 1		1 4	BE		12.5 3.0 0.0 2.0
1 Benson, Luke 3 Herget, Tyler 4 Stanley, Jon 9 Moser, Trent 10 Julien, Gavin		5 5 4 5	10 1 1 4	5 1	30 5 6 11	.167 .000 .000 167 .273	1 34	2	2 5 1		1 12 1 1		1 4	BE		12.5 3.0 0.0 2.0 5.5
1 Benson, Luke 3 Herget, Tyler 4 Stanley, Jon 9 Moser, Trent 10 Julien, Gavin 13 Browne, Kupono 14 Little, Ian 15 Adam, Bernardo		5 5 4 5 5 5 5	10 1 1 4 10	5 1	30 5 6 11 28	.167 .000 .000 167 .273 .250 .000	1 34	2	2 5 1 4		1 12 1 1 1 5 1 6		1 4	BE		12.5 3.0 0.0 2.0 5.5 11.0
1 Benson, Luke 3 Herget, Tyler 4 Stanley, Jon 9 Moser, Trent 10 Julien, Gavin 13 Browne, Kupono 14 Little, Ian 15 Adam, Bernardo 21 Taylor, Teon		5 5 4 5 5 5 5 5	10 1 1 4 10	5 1 2 1 3	TA 30 5	.167 .000 .000 167 .273 .250 .000 .000	1 34 2	SA 2	\$E 2 5 1	2 4	1 12 1 1 1 5 1 6 2		BA 1 4			12.5 3.0 0.0 2.0 5.5 11.0 0.0 0.0 8.5
1 Benson, Luke 3 Herget, Tyler 4 Stanley, Jon 9 Moser, Trent 10 Julien, Gavin 13 Browne, Kupono 14 Little, Ian 15 Adam, Bernardo 21 Taylor, Teon 23 Ramanis, Miks		5 5 4 5 5 5 5	10 1 1 4 10	5 1 2 1 3	TA 30 5 6 11 28	.167 .000 .000 167 .273 .250 .000 .000 .357 .270	1 34	2	2 5 1 4	2	1 12 1 1 1 5 1 6		1 4			12.5 3.0 0.0 2.0 5.5 11.0 0.0 0.0 8.5 16.0
1 Benson, Luke 3 Herget, Tyler 4 Stanley, Jon 9 Moser, Trent 10 Julien, Gavin 13 Browne, Kupono 14 Little, Ian 15 Adam, Bernardo 21 Taylor, Teon		5 5 4 5 5 5 5 5	10 1 1 4 10 8 14	E 5 1	TA 30 5 . 6 11 28 14 37	.167 .000 .000 167 .273 .250 .000 .000 .357 .270	1 34 2 3	SA 2	SE 2 5 1	2	1 12 1 1 1 5 1 6 2 5	1	BA 1 4	BE		12.5 3.0 0.0 2.0 5.5 11.0 0.0 0.0 8.5 16.0 0.0
1 Benson, Luke 3 Herget, Tyler 4 Stanley, Jon 9 Moser, Trent 10 Julien, Gavin 13 Browne, Kupono 14 Little, Jan 15 Adam, Bernardo 21 Taylor, Teon 23 Ramanis, Miks TEAM		5 5 4 5 5 5 5 5	10 1 1 4 10	5 1 2 1 3	TA 30 5	.167 .000 .000 167 .273 .250 .000 .000 .357 .270	1 34 2 3	SA 2	\$E 2 5 1	2 4	1 12 1 1 1 5 1 6 2		BA 1 4			12.5 3.0 0.0 2.0 5.5 11.0 0.0 0.0 8.5 16.0
1 Benson, Luke 3 Herget, Tyler 4 Stanley, Jon 9 Moser, Trent 10 Julien, Gavin 13 Browne, Kupono 14 Little, Ian 15 Adam, Bernardo 21 Taylor, Teon 23 Ramanis, Miks TEAM Attack By Set		5 5 4 5 5 5 5 5	10 1 1 4 10 8 14	E 5 1	TA 30 5 . 6 11 28 14 37	.167 .000 .000 167 .273 .250 .000 .000 .357 .270	1 34 2 3	SA 2	SE 2 5 1	2	1 12 1 1 1 5 1 6 2 5	1	BA 1 4	BE		12.5 3.0 0.0 2.0 5.5 11.0 0.0 0.0 8.5 16.0 0.0
1 Benson, Luke 3 Herget, Tyler 4 Stanley, Jon 9 Moser, Trent 10 Julien, Gavin 13 Browne, Kupono 14 Little, Ian 15 Adam, Bernardo 21 Taylor, Teon 23 Ramanis, Miks TEAM Attack By Set Set K E TA Pct Sideout	0 0 0 0 0 0 0 0 0 0 0 0 0 0 0 0 0 0 0	5 5 4 5 5 5 5 5	10 1 1 4 10	E 5 1	30 5 6 11 28 14 37	.167 .000 .000 167 .273 .250 .000 .000 .357 .270 .000	1 34	SA 2	SE 2 5 1	2	1 12 1 1 1 5 1 6 2 5	1	BA 1 4	BE		12.5 3.0 0.0 2.0 5.5 11.0 0.0 0.0 8.5 16.0 0.0
1 Benson, Luke 3 Herget, Tyler 4 Stanley, Jon 9 Moser, Trent 10 Julien, Gavin 13 Browne, Kupono 14 Little, Ian 15 Adam, Bernardo 21 Taylor, Teon 23 Ramanis, Miks TEAM Attack By Set Set K E TA Pct Sideout 1 14 3 30 367 14-24		5 5 4 5 5 5 5 5	10 1 1 4 10 8 14	5 1 2 1 3 3 4	30 5 6 11 28 14 37 131	.167 .000 .000 167 .273 .250 .000 .357 .270 .000 .221	1 34	SA 2	SE 2 5 1	2	1 12 1 1 1 5 1 6 2 5	1	BA 1 4	BE		12.5 3.0 0.0 2.0 5.5 11.0 0.0 0.0 8.5 16.0 0.0
1 Benson, Luke 3 Herget, Tyler 4 Stanley, Jon 9 Moser, Trent 10 Julien, Gavin 13 Browne, Kupono 14 Little, Ian 15 Adam, Bernardo 21 Taylor, Teon 22 Ramanis, Miks TEAM Attack By Set Set K E TA Pct Sideout 1 114 3 3 0 367 14-24 2 7 6 33 030 12-22 3 11 2 2 4 375 18-19	Pct 55% 54% 54%	5 5 4 5 5 5 5 5	10 1 1 4 10 8 14	5 1 2 1 3 3 4	TA 30 5 . 6 11 28 14 37 131	.167 .000 .000 167 .273 .250 .000 .357 .270 .000 .221	1 34	SA 2	SE 2 5 1	2	1 12 1 1 1 5 1 6 2 5	1	BA 1 4	BE		12.5 3.0 0.0 2.0 5.5 11.0 0.0 0.0 8.5 16.0 0.0
1 Benson, Luke 3 Herget, Tyler 4 Stanley, Jon 9 Moser, Trent 10 Julien, Gavin 13 Browne, Kupono 14 Little, Ian 15 Adam, Bernardo 21 Taylor, Teon 23 Ramanis, Miks TEAM Attack By Set Set K E TA Pct Sideout 1 14 3 30 387 14-24 2 7 6 33 300 12-22 3 11 2 24 375 18-19 4 12 4 2 276 18-25	Pct Pct	5 5 4 5 5 5 5 5	10 1 1 4 10 8 14	5 1 2 1 3 3 4	TA 30 5 . 6 11 28 14 37 131	.167 .000 .000 167 .273 .250 .000 .357 .270 .000 .221	1 34	SA 2	SE 2 5 1	2	1 12 1 1 1 5 1 6 2 5	1	BA 1 4	BE		12.5 3.0 0.0 2.0 5.5 11.0 0.0 0.0 8.5 16.0 0.0
1 Benson, Luke 3 Herget, Tyler 4 Stanley, Jon 9 Moser, Trent 10 Julien, Gavin 13 Browne, Kupono 14 Little, Ian 15 Adam, Bernardo 21 Taylor, Teon 23 Ramanis, Miks TEAM Attack By Set Set K E TA Pct Sideout 1 14 3 30 367 14-24 2 7 6 33 303 12-22 3 11 2 24 375 18-19 4 12 4 2 27 8 19-25	Pct 55% 54% 54%	5 5 4 5 5 5 5 5	10 1 1 4 10 8 14	5 1 2 1 3 3 4	TA 30 5 . 6 11 28 14 37 131	.167 .000 .000 167 .273 .250 .000 .357 .270 .000 .221	1 34	SA 2	SE 2 5 1	2	1 12 1 1 1 5 1 6 2 5	1	BA 1 4	BE		12.5 3.0 0.0 2.0 5.5 11.0 0.0 0.0 8.5 16.0 0.0
1 Benson, Luke 3 Herget, Tyler 4 Stanley, Jon 9 Moser, Trent 10 Julien, Gavin 13 Browne, Kupono 14 Little, Ian 15 Adam, Bernardo 21 Taylor, Teon 23 Ramanis, Miks TEAM Attack By Set Set K E TA Pct Sideout 1 14 3 30 387 14-24 2 7 6 33 300 12-22 3 11 2 24 375 18-19 4 12 4 2 276 18-25	Pct Pct	5 5 4 5 5 5 5 5	10 1 	5 1 2 1 3 3 4	TA 30 5	.167 .000 .000 -167 .273 .250 .000 .000 .357 .270 .000 .221	1 34	\$A 2	SE 2 5 1	2 	1 12 1 1 1 5 1 6 2 5	1 1 1 BLOO	BA 1 4	BE		12.5 3.0 0.0 2.0 5.5 11.0 0.0 0.0 8.5 16.0 0.0

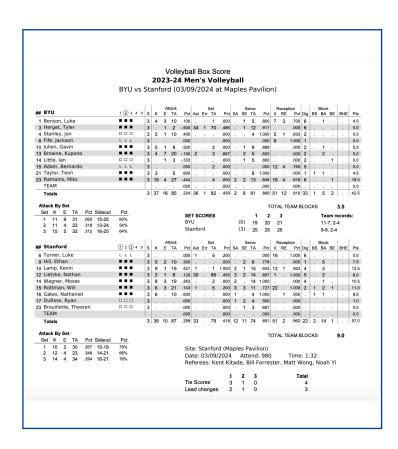
GAME 16 VS UCLA (2/23): 3-2 LOSS

	Vo	leyball Box Sco	re		
	2023-2	24 Men's Volle	vball		
	BYU vs Stanford			nn)	
	DTO VS Stamora	05/00/2024 00	mapies i avine	,	
## BYU	1 ② 3 ④ 5 S K E T		Serve Pct SA SE TA Pct		Block BA BE BHE Pts
1 Benson, Luke	- 4 13 3 3				
3 Herget, Tyler	4 13 3 3		46 1 3 20 .850		1 15.5
4 Stanley, Jon	□□□□■ 5 3 2 6		67 . 1 11 .909		3.0
6 Fife, Jackson	L L L L L 5			2	
7 Haine, Noa	□ 1	.000 2 . 5 .4	00000	000	0.0
10 Julien, Gavin	■■■■ 5 5 . 1	2 .417 1 . 1 1.0	00 9 1.000		1 5.5
13 Browne, Kupono	■■■■ 5 26 7 4	388 1 . 3 .3	33 2 4 15 .733	000 5 .	28.0
14 Little, lan	000005		00 1 2 9 .778		1.0
15 Adam, Bernardo					0.0
21 Taylor, Teon	■■■■ 5 5 3 1		00 . 1 19 .947		4 8.0
23 Ramanis, Miks	12 3 2		67 . 3 12 .750		2 13.0
TEAM					0.0
Totals	5 64 18 14	3 .322 60 . 138 .4	35 6 17 106 .840	76 9 .894 46 1	11 76.5
Attack By Set					
Set K E TA Pct Sideout	Pct			TOTAL TEAM BLOCKS	6.5
1 16 2 28 .500 9-14	64%	SET SCORES	1 2		Team records:
2 11 3 31 .258 11-24	45%	BYU	(3) 25 16		11-6, 2-3
3 14 4 30 .333 15-25	60%	Stanford	(2) 13 25	5 25 23 16	8-9, 1-4
4 15 7 40 .200 15-23	65%				
5 8 2 14 .429 13-17	76%				
## Stanford	Attac		Serve	Reception	Block
	1 2 3 4 6 S K E T		Pot SA SE TA Po		BA BE BHE Pts
6 Turner, Luke			43000		0.0
7 Snoey, Theo 9 Hill, Ethan	1 1 2 5		00 1 1.000		1 55
10 Lamp, Kevin	5 5 . S				
11 Kelly, Chris	00004		00 1 5 15 .807		15.0
12 Lietzke, Nathan	■■■■ 5 5 1 8		46 4 2 22 .909		9.0
14 Wagner, Moses	■■■■ 5 7 4 2		00 3 2 17 .882		4 12.0
15 Rottman, Will	1 1 1 1 1 1 1 1 1 1 1 1 1 1 1 1 1 1 1 			24 2 .923 6 .	1 18.5
16 Gates, Nathaniel	5 9 1 1		00 . 2 12 .833		4 13.0
17 DuRoss, Ryan	000 04		00 . 2 7 .714		0.0
TEAM		.0000	00000	000	0.0
Totals	5 58 19 13	7 .285 55 . 133 .4	14 9 18 103 .825	83 6 .933 47 2	10 74.0
Attack By Set Set K E TA Pct Sideout	Pct			TOTAL TEAM BLOCKS	7.0
1 8 4 27 .148 8-24	33%	City Charles 11	Maratan Barrier 1		
2 18 3 28 .536 12-17	70%		Maples Pavilion)	T	
	65%	Date: 03/08/20			Second Tests
3 15 4 27 .407 15-23	60%	Kererees: Bill F	orrester, Brian B	rink, Rod Frazier, D	onald Tarin
4 9 4 34 .147 15-25	70%		1 2 3 4	5 Total	
			1 2 3 4	. D Lotai	
4 9 4 34 .147 15-25		Tio Scores	0 1 0 0		
4 9 4 34 .147 15-25		Tie Scores Lead changes	0 1 8 6		

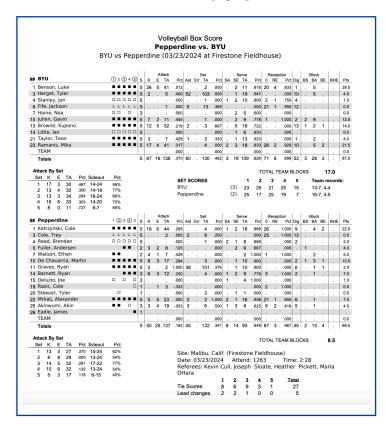
GAME 17 AT STANFORD (3/8): 3-2 WIN

	Volle	yball Box So	ore
	Pepp	erdine vs.	BYU
BY	U vs Pepperdine (03	/22/2024 at	Firestone Fieldhouse)
	Attack	Set	Serve Reception Block
## BYU	1 2 3 4 5 S K E TA	Pct Ast Err TA	Pct SA SE TA Pct 0 RE Pct Dig BS BA BE BHE Pts
1 Benson, Luke	■■■■ 5 21 7 44	.318 1 1 4	.250 1 3 14 .786 30 . 1.000 2
3 Herget, Tyler 4 Stanley, Jon	5 1 1 2 0 0 0 4 3 4 9	.000 45 . 104	.433 18 1.000000 10 . 4 3.0
6 Fife, Jackson	D L L 3	.000 1 . 2	.500000 13 1 .929 3
7 Haine, Noa	000 3	.000	.000 5 1.000000 3 0.0
10 Julien, Gavin	■■■■ 5 3 1 7	.286 2	.000 1 1 11 .909000 3 1 3 6.5
13 Browne, Kupono	5 11 6 26	.192 1 . 6	.167 3 5 21 .762 . 1 .000 8 . 5 16.5
14 Little, Ian 15 Adam, Bernardo	L L L 3	.000	.000 4 2 11 .818000 1 4.0
21 Taylor, Teon	■■■■ 5 5 3 9	.000 2 . 4	.000 6 1.000000 2 . 6 8.0
23 Ramanis, Miks	■■■□■ 5 9 6 24	.125	.000 12 1.000 24 . 1.000 7 . 3 10.5
TEAM		.000	.000000000
Totals	5 53 28 121	207 51 2 124	.411 9 12 108 .889 78 4 .951 45 1 22 74.0
Attack By Set			TOTAL TEAM BLOCKS 12.0
Set K E TA Pct Sideout	Pct		
1 14 2 27 .444 17-26	65%	SET SCORES BYU	1 2 3 4 5 Team records: (3) 24 25 25 20 15 12-7.3-4
2 10 9 24 .042 12-19	63%	Pepperdine	(2) 26 19 22 25 12 16-6, 4-4
3 12 6 28 -214 13-23 4 9 9 25 .000 14-24	56% 58%	repperame	(27 20 19 22 25 12 10-0, 4-4
5 8 2 17 .353 9-13	69%		
	Attack	Set	Serve Reception Block
## Pepperdine	1 2 3 4 5 S K E TA	Pct Ast Err TA	Pct SA SE TA Pct 0 RE Pct Dig BS BA BE BHE Pts
1 Ketrzynski, Cole 3 Cole, Trev	■■■■ 5 9 7 37 LLLLL 5	.054 3 . 5	.600 1 4 19 .789 23 . 1.000 5 . 8 14.0 .444000 33 5 .868 11 0.0
4 Read, Brendan	0000 5	.000 4 . 9	.000 . 2 6 .667 3 . 1.000 1 0.0
5 Fuller, Andersen	□ ■□3 2	.000 1	.000 . 2 4 .500000 6 3.0
10 De Chavarria, Martin	■■■■ 5 3 1 12	.167 1 . 3	.333 . 1 12 .917000 1 1 4 6.0
11 Graves, Ryan	■■■■ 5 2 . 4	.500 47 2 112	.420 1 1 18 .944000 3 . 2 4.0
14 Barnett, Ryan	■■■ □ 4 9 4 22 □ □ □ 3	.227 . 1 2	.000 . 3 7 .571 4 1 .800 1 . 2 10.0
15 Deluzio, Joe 22 Mrkalj, Alexander	□ □ □ 3	.500	.000 . 1 3 .867000 0.0 .000 1 2 13 .846 10 1 .909 2 . 1 7.5
25 Akinwumi, Akin	■■■■ 5 24 7 41	.415	.000 1 2 13 .646 10 1 .909 2 . 1 7.9
26 Eadie, James	■■■ 3 5 1 8	.500	.000 . 2 9 .778 1 . 1.000 3 6.5
TEAM		.000	.000
Totals	5 58 21 136	272 55 3 134	.410 4 23 105 .781 87 9 .906 34 1 27 2 . 76.5
Attack By Set			TOTAL TEAM BLOCKS 14.5
Set K E TA Pct Sideout	Pct		TOTAL TEAM BLOCKS 14.5
1 21 2 33 .576 17-24	70%	Site: Malibu.	Calif. (Firestone Fieldhouse)
2 7 7 27 .000 12-25 3 12 7 34 .147 12-24	48% 50%	Date: 03/22/3	
3 12 / 34 .14/ 12-24 4 13 2 26 .423 15-21	71%		tthew Levoe, Heather Pickett, Adam Drewry, Tom
5 5 3 16 .125 8-14	57%	Ulibarri	
		Tie Scores	1 2 3 4 5 Total 18 8 10 5 4 45
		Lead changes	18 8 10 5 4 45 6 5 6 2 2 21
		Lead Changes	

GAME 19 @ PEPP. (3/22): 3-2 WIN



GAME 18 AT STANFORD (3/9): 3-0 LOSS



GAME 20 @ PEPP. (3/23): 3-2 WIN

		Vo	lleyb	all B	Sox S	core										
	202	23-2	24 N	1en'	s V	llev	ball									
NC44	UI vs BYU (use)						
		,								,						
		1		A++	ack			٠,	rve		1		Block		1	
## CUI	1 ② 3 4 5	s	ĸ	E	TA	Pct	Ast	SA	SE	RE	Dig	BS	BA	BE	BHE	Pt
1 McCullough, Max		3	4		9	.444			1		1		6	1		7.
2 Herold, Gil		1														
3 Anselmo, Johnny	LLL	3				.000					6					0.
4 Briger, Yotam		3		1	2	500	27	1	1		8		1	1		1.
6 Reilly, Jacob	LDL	3				.000	1				1					0.
8 Cornelissen, Ties		3	12	4	26	.308			3	2	4	1	2			14.
9 Galoppo, Christian	••	2	2	3	8	125					2		2	1		3.
18 Doble, Gage	□■	2	4	4	12	.000		2	2	1	4		2			7.
21 Marumoto, Makua	000	3	2		5	.400		1	3			1				4.
23 Biteau, Nathan	000	3				.000										0.
26 Morikawa, Chris		3	1	4	15	200			3	1	2		3			2.
30 Osahon Jr., Clement		3	4		7	.571			1			1	3			6.
TEAM			29			.000	. 28		14	4	28	. 3	19	3		0.
Set K E TA Pct Sideout Pct 1 10 4 26 .231 16-25 64%					ORES		(0		1 2				т		recore	ds:
			C	UI YU			(0 (3) 2	1 27 5 29	2 3			T 6	eam (-13, 0 4-7, 5	-7	ds:
1 10 4 26 .231 16-25 64% 2 8 6 25 .080 19-28 67% 3 11 6 33 .152 15-25 60%	1) 2 (3) 4 5	s	В	UI YU Att	ack		(3) 2) 2 Se	1 2 1 27 5 29	2 3 2 21 2 25			T 6 1 Block	-13, 0 4-7, 5	-7 -4	
1 10 4 26 .231 16-25 64% 2 8 6 25 .080 19-28 67% 3 11 6 33 .152 15-25 60%	1) 2 (3) 4 5	s	В	UI YU		Pct) 2	1 27 5 29	21 25 RE	Dig 4	BS	T 6	-13, 0 4-7, 5	-7	Pt
1 10 4 26 .231 16-25 64% 2 8 6 25 .080 19-28 67% 3 11 6 33 .152 15-25 60%			В	YU Att	ack TA		(3) 2) 2 Se	1 2 1 27 5 29 rve SE	2 3 2 21 2 25	Dig		T 6 1 Block BA	-13, 0 4-7, 5	-7 -4	Pt 21.
1 10 4 26 .231 16-25 64% 2 8 6 25 .080 19-28 67% 3 11 6 33 .152 15-25 60% ## BYU 1 Benson, Luke		3	к 20	YU Att E	ack TA 37	Pct .378	Ast) 2) 2 Se SA	1 27 5 29 rve SE 3	21 25 RE 2	Dig 4		Block BA	-13, 0 4-7, 5	-7 -4 BHE	Pt 21.
1 10 4 26 .231 16-25 64% 2 8 6 25 .080 19-28 67% 3 11 6 33 .152 15-25 60% ## BYU 1 Benson, Luke 3 Herget, Tyler	***	3	K 20	Att E 6	ack TA 37 3	Pct .378 333	Ast . 36) 2) 2 Se SA	1 27 5 29 rve SE 3	2 3 21 25 RE 2	Dig 4 10	BS	Block BA 3	-13, 0 4-7, 5	-7 -4 BHE	Pt 21. 2.0
1 10 4 26 231 16.25 64% 2 8 6 25 080 19.28 67% 3 11 6 33 .152 15-25 80% ## BYU 1 Benson, Luke 3 Herget, Tyler 4 Stanley, Jon		3 3 3	20	Att E 6 1	ack TA 37 3	.378 333 .429	Ast . 36 1) 2) 2 Se SA	1 27 5 29 rve SE 3 3	2 3 21 25 RE 2	Dig 4 10 2	BS	Block BA 3	-13, 0 4-7, 5 BE	-7 -4 BHE 1	Pt 21. 2.0 10. 0.0
1 10 4 28 231 16-25 64% 2 8 6 25 000 19-28 67% 3 11 6 33 152 15-25 60% ### BYU 1 Benson, Luke 3 Herget, Tyler 4 Stanley, Jon 6 Fife, Jackson 7 Haine, Noa 10 Julien, Gavin	LLL	3 3 3	8 20	Att E 6 1	37 3 14	Pct .378 333 .429	. 36 1) 2) 2 Se SA	1 27 5 29 rve SE 3 3	2 3 21 25 RE 2	Dig 4 10 2 5	BS	Block BA 3 2 2	-13, 0 4-7, 5 BE	-7 -4 BHE	Pt 21. 2.0 10.0 0.0 0.0
1 10 4 26 231 16-25 64% 2 8 6 25 000 19-28 000 3 11 6 33 152 15-25 60% ## BYU 1 Benson, Luke 4 Stanley, Jon 6 Fife, Jackson 7 Haine, Noa 10 Julien, Gavin 13 Browne, Kupono	LLL	3 3 3 3 3 3 3	20 . 7 . 4 9	Att E 6 1 1	37 3 14 1 8	Pet .378 333 .429 .000 .000 .375 .083	. 36 1 3 3) 2) 2 Se SA 1 1	1 2 1 27 5 29 rve SE 3 3 1	21 25 RE 2	Dig 4 10 2 5	BS	Block BA 3 2 2	-13, 0 4-7, 5 BE	-7 -4 BHE	Pt 21. 2.0 10. 0.0 5.0 12.
1 10 4 28 231 16-25 64% 2 8 6 25 000 19-28 67% 3 11 6 33 .152 15-25 60% ## BYU 1 Benson, Luke 3 Herget, Tyler 4 Stanley, Jon 6 Fife, Jackson 7 Haine, Noa 10 Julien, Gavin 13 Browne, Kupon 14 Little, Ian		3 3 3 3 3 3 3 3	20 . 7 . 4	Att E 6 1 1	37 3 14 1 8 24 2	Pct .378 333 .429 .000 .000 .375 .083	. 36 1 3 3) 2) 2 Se SA	1 2 1 27 5 29 rve SE 3 3 1 .	21 25 RE 2	Dig 4 10 2 5 2 7	BS	Block BA 3 2 2	-13, 0 4-7, 5 BE	-7 -4 BHE	Pt 21. 2.1 10. 0.1 0.1 12. 1.1
1 10 4 26 231 16-25 64% 2 8 6 25 000 19-28 000 3 11 6 33 152 15-25 60% ## BYU 1 Benson, Luke 3 Herget, Tyler 4 Stanley, Jon 6 Fife, Jackson 7 Haine, Noa 10 Julien, Gavin 13 Browne, Kuppno 14 Little, Jan 19 Gant, Ethan		3 3 3 3 3 3 3 1	7	Att E 6 1 1	ack TA 37 3 14 1 8 24 2 2	Pct .378 333 .429 .000 .375 .083 .000	. 36 1 3 3) 2) 2 Se SA	1 27 5 29 rrve SE 3 3 1	21 25 RE 2	Dig 4 10 2 5 2 7	BS	Block BA 3 2 2	-13, 0 4-7, 5 BE	-7 -4 BHE . 1	Pt 21. 2.0 0.0 0.0 5.0 12. 1.0 0.0 0.0 0.0 12. 1.0 0.0 0.0 0.0 12. 1.0 0.0 0.0 0.0 12. 1.0 0.0 0.0 0.0 12. 1.0 0.0 0.0 0.0 0.0 0.0 0.0 0.0 0.0 0.
1 10 4 28 231 16-25 64% 2 8 6 25 000 19-28 67% 3 11 6 33 .152 15-25 60% ## BYU 1 Benson, Luke 3 Herget, Tyler 4 Stanley, Jon 6 Fife, Jackson 7 Haine, Noa 10 Julien, Gavin 13 Browne, Kupon 14 Little, Ian 19 Gant, Ethan 19 Taylor, Teon		3 3 3 3 3 3 3 3	7	Att E 6 1 1	37 3 14 1 8 24 2	Pct .378 333 .429 .000 .000 .375 .083 .000 .000	. 36 1 3 3) 2) 2 Se SA	1 2 1 27 5 29 rve SE 3 3 1	21 25 RE 2	Dig 4 10 2 5 2 7	BS	Block BA 3 2 2	-13, 0 4-7, 5 BE	-7 -4 BHE	Ptc 21. 2.1. 10. 0.1 5.1 12. 1.1 0.1 6.5
1 10 4 26 231 16-25 64% 2 8 6 25 000 19-28 000 3 11 6 33 152 15-25 60% ## BYU 1 Benson, Luke 3 Herget, Tyler 4 Stanley, Jon 6 Fife, Jackson 7 Haine, Noa 10 Julien, Gavin 13 Browne, Kuppno 14 Little, Jan 19 Gant, Ethan		3 3 3 3 3 3 3 1 3	20 . 7 4 . 9 . 1 4	Att E 6 1 1	37 3 14 1 8 24 2 2 7	Pct .378 333 .429 .000 .000 .375 .083 .000 .000	. 36 1 3 3) 2) 2 Se SA . 1 1	1 27 5 29 rve SE 3 3 1	RE 2	Dig 4 10 2 5 2 7 1	BS	3 2 2 	-13, 0 4-7, 5 BE	BHE	Ptt 21. 2.1 10. 0.1 5.1 12. 1.1 0.1 6.5 0.1 0.1 0.1 0.1 0.1 0.1 0.1 0.1 0.1 0.1
1 10 4 26 231 16-25 64% 2 8 6 25 000 19-28 60% 3 11 6 33 152 15-25 60% ## BYU 1 Benson, Luke 3 Herget, Tyler 4 Stanley, Jon 6 Fife, Jackson 7 Haine, Noa 10 Julien, Gavin 13 Browne, Kupono 14 Little, Jan 19 Gant, Ethan 21 Taylor, Teon TEAM		3 3 3 3 3 3 3 1	7	Att E 6 1 1	ack TA 37 3 14 1 8 24 2 2	Pct .378 333 .429 .000 .000 .375 .083 .000 .000	. 36 1 3 3) 2) 2 Se SA	1 27 5 29 rrve SE 3 3 1	21 25 RE 2	Dig 4 10 2 5 2 7	BS	Block BA 3 2 2	-13, 0 4-7, 5 BE	-7 -4 BHE . 1 	Ptt 21. 2.1 10. 0.1 5.1 12. 1.1 0.1 6.5 0.1 0.1 0.1 0.1 0.1 0.1 0.1 0.1 0.1 0.1
1 10 4 26 231 16-25 64% 2 8 6 25 009 19-28 67% 3 11 6 33 152 15-25 60% ## BYU 1 Benson, Luke 3 Herget, Tyler 4 Stanley, Jon 6 Fife, Jackson 7 Haine, Noa 10 Julien, Gavin 13 Browne, Kupon 14 Little, Jan 19 Gant, Ethan 21 Taylor, Teon TEAM Attack By Set		3 3 3 3 3 3 3 1 3	20 . 7 4 . 9 . 1 4	Att E 6 1 1	37 3 14 1 8 24 2 2 7	Pct .378 333 .429 .000 .000 .375 .083 .000 .000	. 36 1 3 3) 2) 2 Se SA . 1 1	1 27 55 29 10 27 3 3 1	2 3 21 25 RE 2	Dig 4 10 2 5 2 7 1	BS	T 6 6 1 1 Block BA 3 2 2 2 2 2 5 5 16	-13, 0 4-7, 5 BE	BHE	Ptt 21. 2.1 10. 0.1 5.1 12. 1.1 0.1 6.5 0.1 0.1 0.1 0.1 0.1 0.1 0.1 0.1 0.1 0.1
1 10 4 26 231 16-25 64% 2 8 6 25 000 19-28 60% 3 11 6 33 152 15-25 60% ## BYU 1 Benson, Luke 3 Herget, Tyler 4 Stanley, Jon 6 Fife, Jackson 7 Haine, Noa 10 Julien, Gavin 13 Browne, Kupono 14 Little, Ian 19 Gant, Ethan 21 Taylor, Teon TEAM Attack By Set Set K E TA Pct Sideout Pct		3 3 3 3 3 3 3 1 3	K 20	Att E 6 1 1	37 37 3 14 . 1 8 24 2 2 7 . 98	Pct .378 -333 .429 .000 .000 .375 .083 .000 .000 .571 .000	(3 Ast . 36 1 3 3) 2 Se SA	1 27 5 28 7 29 8 29 1	2 3 21 25 RE 2	Dig 4 10 2 5 2 7 1 1	BS	T 6 6 1 1 Block BA 3 2 2 2 2 2 5 5 16	-13, 0 4-7, 5 BE	BHE . 1	
1 10 4 26 231 16-25 64% 2 8 6 25 009 19-28 67% 3 11 6 33 152 15-25 60% ### BYU 1 Benson, Luke 3 Herget, Tyler 4 Stanley, Jon 6 Fife, Jackson 7 Haine, Noa 10 Julien, Gavin 13 Browne, Kupon 14 Little, lan 19 Gant, Ethan 21 Taylor, Teon TEAM Attack By Set Set K E TA Pct Sideout Pct 11 14 3 24 489 16-21 76%		3 3 3 3 3 3 3 1 3	K 20	Att E 6 1 1	37 3 14 . 1 8 24 2 2 7 . 98	Pct .378 333 .429 .000 .075 .083 .000 .000 .571 .000 .286	. 36 1 3 3) 2 Se SA	1 27 5 28 1 27 3 3 1	2 3 25 RE 2	Dig 4 10 2 5 2 7 1 1 32	BS	T 6 6 1 1 Block BA 3 2 2	-13, 0 4-7, 5 BE	BHE . 1	Ptt 21. 2.1 10. 0.1 5.1 12. 1.1 0.1 6.5 0.1 0.1 0.1 0.1 0.1 0.1 0.1 0.1 0.1 0.1
1 10 4 26 231 16-25 64% 2 8 6 25 000 19-28 60% 3 11 6 33 152 15-25 60% ## BYU 1 Benson, Luke 3 Herget, Tyler 4 Stanley, Jon 6 Fife, Jackson 7 Haine, Noa 10 Julien, Gavin 13 Browne, Kupono 14 Little, Ian 19 Gant, Ethan 21 Taylor, Teon TEAM Attack By Set Set K E TA Pct Sideout Pct		3 3 3 3 3 3 3 1 3	K 20	Att E 6 1 1	37 3 14 . 1 8 24 2 2 7 . 98	Pct .378 -333 .429 .000 .000 .375 .083 .000 .000 .571 .000	. 36 1 3 3) 2 Se SA	1 27 5 28 7 29 8 29 1	2 3 25 RE 2	Dig 4 10 2 5 2 7 1 1 32	BS	T 6 6 1 1 Block BA 3 2 2	-13, 0 4-7, 5 BE	BHE . 1	Ptt 21. 2.1 10. 0.1 5.1 12. 1.1 0.1 6.5 0.1 0.1 0.1 0.1 0.1 0.1 0.1 0.1 0.1 0.1
1 10 4 26 231 16-25 64% 2 8 6 25 000 19-28 60% 3 11 6 33 152 15-25 60% ## BYU 1 Benson, Luke 4 Stanley, Jon 6 Fife, Jackson 7 Haine, Noa 10 Julien, Gavin 13 Browne, Kupono 14 Little, Ian 19 Gant, Ethan 21 Taylor, Teon TEAM Attack By Set Set K E TA Pct Sideout 1 14 3 24 458 16-21 79% 2 14 10 38 105 20-28 79%		3 3 3 3 3 3 3 1 3	K 20	Att E 6 1 1	37 3 14 . 1 8 24 2 2 7 . 98	Pct .378 333 .429 .000 .075 .083 .000 .000 .571 .000 .286	(3 Ast . 36 1 3 3) 2 See SA	1 27 5 28 SE 3 3 1	2 3 25 RE 2	Dig 4 10 2 5	BS	T 6 6 1 1 Block BA 3 2 2	-13, 0 4-7, 5 BE	BHE . 1	Ptt 21. 2.1 10. 0.1 5.1 12. 1.1 0.1 6.5 0.1 0.1 0.1 0.1 0.1 0.1 0.1 0.1 0.1 0.1
1 10 4 26 231 16-25 64% 2 8 6 25 000 19-28 60% 3 11 6 33 152 15-25 60% ## BYU 1 Benson, Luke 4 Stanley, Jon 6 Fife, Jackson 7 Haine, Noa 10 Julien, Gavin 13 Browne, Kupono 14 Little, Ian 19 Gant, Ethan 21 Taylor, Teon TEAM Attack By Set Set K E TA Pct Sideout 1 14 3 24 458 16-21 79% 2 14 10 38 105 20-28 79%		3 3 3 3 3 3 3 1 3	20	Att E 6 1 1	37 37 31 4	Pct .378333 .429 .000 .000 .375 .083 .000 .571 .000 .286 (Smittl	(3 Ast . 36 1 3 3) 2 See SA	1 27 5 29 8 29 8 3 3 1	2 3 25 RE 2	Dig 4 10 2 5	BS	T 6 6 1 1 Block BA 3 2 2	-13, 0 4-7, 5 BE	BHE . 1	Ptt 21. 2.1 10. 0.1 5.1 12. 1.1 0.1 6.5 0.1 0.1 0.1 0.1 0.1 0.1 0.1 0.1 0.1 0.1

GAME 21 VS CUI (3/29): 3-0 WIN

GAME 16 VS UCLA (2/23): 3-2 WIN

		Vo	lleyb	all B	ox :	Score										
	202	23-	24 N	1en'	s V	olley	ball									
NC44	CUI vs BYU	(03	/30/2	2024	at	Smith	i Fie	ldho	use)						
## CUI	0.0		l	Att				Se		l	l		Block		L	<u>_</u> .
1 McCullough, Max	① 2 ③ 4 5	1	K	E	TA 5	.000	Ast	SA	SE 1	RE	Dig	BS	BA	BE	BHE	Pts 0.0
2 Herold, Gil	-	1	2		5	.400			1						i	2.0
3 Anselmo, Johnny		3			5	.000			- 1		3				_	0.0
4 Briger, Yotam		2		1	2	500	10		1	i	2				i	0.0
6 Reilly, Jacob		3				.000	1		- 1	1	3					0.0
8 Cornelissen, Ties		1	1	3	5	400	1		1		1				i.	1.0
9 Galoppo, Christian	- 5	2	2	3	7	143			1		2					2.0
14 Beeuwsaert, Wolf		1	1		3	.333			1		-			1	i.	1.0
18 Doble, Gage		3	9	2	26	.269			4		7			2		9.0
21 Marumoto, Makua	Π.	2	5	3	13	.154	i.		2	1	2	i i		-	i.	5.0
23 Biteau, Nathan	00	3			2	.000	13		1		2					0.0
26 Morikawa, Chris		2		1	9	111			1	2	5	i.			i.	0.0
30 Osahon Jr., Clement		3	8	2	12	.500			1						Ι.	8.0
TEAM		Ť	i i	-		.000					i i	i i			i i	0.0
		3	28	15	89	.146	25		15	4	27			3		28.0
1 9 8 29 .034 10-24 4 2 7 4 26 .115 11-25 4	Pct 1% 4%		C	ET SC	ORE	S	(0		1 2	19	TEAM	BLO	T 6	-14, 0		ds:
1 9 8 29 .034 10-24 4 2 7 4 26 .115 11-25 4	1%		Č	UI YU		s	(0) 16	1 2 3 12 5 25	3	TEAM		T 6	-14, 0 5-7, 6	recon	ds:
1 9 8 29 .034 10-24 4 2 7 4 26 .115 11-25 4 3 12 3 34 .265 15-24 6	1% 4%	s	Č	UI) 16	1 2 3 12 5 25	3	Dig		T 6	-14, 0 5-7, 6	recon	
1 9 8 29 .034 10-24 4 2 7 4 26 .115 11-25 4 3 12 3 34 .265 15-24 6	1% 4% 2%	s	E	UI YU Att	ack		(3) 16) 25 Se	l 2 3 12 5 25	3 19 25		l	T 6 1 Block	-14, 0 5-7, 6	recon 0-8 3-4	
1 9 8 29 .034 10-24 4 2 7 4 26 .115 11-25 4 3 12 3 34 .265 15-24 6	1% 1% 1% 2% 1 ② 3 4 5		E	CUI IYU Att	ack	Pct	Ast) 16) 25 Se	1 2 3 12 5 25 rve SE	3 19 25		l	T 6 1 Block	-14, 0 5-7, 6	recon 0-8 3-4	Pts
1 9 8 29 034 10-24 4 2 7 4 28 .115 11-25 4 3 12 3 34 285 15-24 6 ## BYU 1 Benson, Luke 3 Herget, Tyler 4 Stanley, Jon	1 2 3 4 5	1 3 3	K	CUI IYU Att	ack TA	.000 1.000 .316	Ast) 16) 25 Se	1 2 3 12 5 25 rve SE 1	3 19 25	Dig	l	Block BA	-14, 0 5-7, 6	recon 0-8 3-4	Pts 0.0 3.0 7.0
1 9 8 29 .034 10.24 4 2 7 7 4 26 .115 11.25 4 3 12 3 34 .265 15.24 6 ## BYU 1 Benson, Luke 3 Herget, Tyler 4 Stanley, Jon 6 Fife, Jackson	1 (2) 3 4 5	1 3 3 3	K	CUI IYU Att	ack TA	.000 1.000 .316 .000	Ast . 32) 16) 25 Se SA	1 2 3 12 5 25 rve SE 1	3 19 25 RE	Dig 4 6 3	l	Block BA	-14, 0 5-7, 6	PHE	Pts 0.0 3.0
1 9 8 29 034 10.24 2 7 4 2 116 11.25 4 3 12 3 34 .265 15.24 6 8 8 YU 1 Benson, Luke 3 Herget, Tyler 4 Stanley, Jon 6 Fife, Jackson 7 Haine, Noa	1 ② 3 4 5	1 3 3 3 3	K	CUI IYU Att	ack TA	Pct .000 1.000 .316 .000	Ast) 16) 25 Se SA	1 2 3 12 5 25 rve SE 1	3 19 25 RE	Dig 4 6 3	l	Block BA	-14, 0 5-7, 6	BHE	Pts 0.0 3.0 7.0 0.0 1.0
1 9 8 29 004 10.24 4 2 7 4 2 6 115 11.25 4 3 12 3 34 .265 15-24 6 8# BYU 1 Benson, Luke 3 Herget, Tyler 4 Stanley, Jon 6 Fife, Jackson 7 Haine, Noa 8 Sorenson, Caleb	1 2 3 4 6	1 3 3 3 3 2	K 2 6	CUI IYU Att	19 . 1	Pet .000 1.000 .316 .000 .000	Ast) 16) 25 Se SA	1 2 3 12 5 25 rve SE 1 1	3 19 25 RE	Dig 4 6 3 1	l	Block BA	-14, 0 5-7, 6	BHE	Pts 0.0 3.0 7.0 0.0 1.0 0.0
1 9 8 29 004 10.24 4 27 4 28 115 11.25 4 3 12 3 34 .265 15.24 6 8 8 BYU 1 Benson, Luke 4 Stepte, Tyler 4 Stanley, Jon 6 Fife, Jackson 7 Haine, Noa 8 Sorenson, Caleb 10 Julien, Gavin	1 2 3 4 5	1 3 3 3 3 2 3	K	Att.	ack TA 2 19 1	Pct .000 1.000 .316 .000 .000	Ast	Se SA 1 1	1 2 5 12 5 25 rve SE 1 1 	3 19 25 RE	Dig 4 6 3	l	Block BA	-14, 0 5-7, 6	BHE	Pts 0.0 3.0 7.0 0.0 1.0 0.0 5.5
1 9 8 29 004 10.24 4 2 7 4 26 .115 11.25 4 3 12 3 34 .265 15-24 6 ## BYU 1 Benson, Luke 3 Herget, Tyler 4 Stanley, Jon 6 Fife, Jackson 7 Haine, Noa 8 Sorenson, Caleb 10 Julien, Gavin 11 Brady, Jared	1 ② 3 4 5	1 3 3 3 3 2 3 1	2 6	Att.	19 . 1 . 6	Pct .000 1.000 .316 .000 .000 .000	Ast) 16) 25 Se SA 1	1 2 5 12 5 25 rve SE 1 1	3 19 25 RE	Dig 4 6 3 1 1	l	Block BA	-14, 0 5-7, 6	BHE	Pts 0.0 3.0 7.0 0.0 1.0 0.0 5.5 2.0
1 9 8 29 004 10.24 4 2 7 4 26 115 11.25 4 3 12 3 34 265 15-24 6 ## BYU 1 Benson, Luke 3 Herget, Tyler 4 Stanley, Jon 6 Fife, Jackson 7 Haine, Noa 8 Sorenson, Caleb 10 Julien, Gavin 11 Brady, Jared 13 Browne, Kupono	1 2 3 4 5	1 3 3 3 3 2 3 1 3	K 2 6	Att. E	1	Pet .000 1.000 .316 .000 .000 .500 1.000 .409	Ast	Se SA 1 1	1 2 5 12 5 25 rve SE 1 1 	3 19 25 RE	Dig . 4 6 3 1 1 1 9	l	Block BA	-14, 0 5-7, 6 BE	BHE	Pts 0.0 3.0 7.0 0.0 1.0 0.0 5.5 2.0 15.0
1 9 8 29 004 10.24 4 2 7 4 26 115 11.25 4 3 12 3 34 .265 15-24 6 ## BYU 1 Benson, Luke 3 Herget, Tyler 4 Stanley, Jon 6 Fife, Jackson 7 Haine, Noa 8 Sorenson, Caleb 10 Julien, Gavin 11 Brady, Jared 13 Browne, Kupono 19 Gant, Ethan	1 (2) 3 4 5	1 3 3 3 3 2 3 1 3 2	к 2 6 	Att. E	. 2 19 . 1 . 6 1 22 2	Pct .000 1.000 .316 .000 .000 .500 1.000 .409	Ast) 16) 25 Se SA 1	1 2 5 12 5 25 rve SE 1 1	3 19 25 RE	Dig . 4 6 3 1 1 1 . 9	l	T 6 1 1 Block BA	-14, 0 5-7, 6	BHE	Pts 0.0 3.0 7.0 0.0 1.0 0.0 5.5 2.0 15.0 1.0
1 9 8 29 004 10.24 4 2 7 4 26 115 11.25 4 3 12 3 34 265 15-24 6 ## BYU 1 Benson, Luke 3 Herget, Tyler 4 Stanley, Jon 6 Fife, Jackson 7 Haine, Noa 8 Sorenson, Caleb 10 Julien, Gavin 11 Brady, Jared 13 Browne, Kupono 19 Gant, Ethan 2 Taylor, Teon	1 ② 3 4 6	1 3 3 3 2 3 1 3 2 2	2 6	Att. E	19	Pct .000 1.000 .316 .000 .000 .500 1.000 .409	Ast) 16) 25 Se SA 1	1 2 5 12 5 25 1 1 1	3 19 25 RE	Dig 4 6 3 1 1 1	l	T 6 1 1 Block BA	-14, 0 5-7, 6	BHE	Pts 0.0 3.0 7.0 0.0 1.0 0.0 5.5 2.0 15.0 1.0 6.5
1 9 8 29 004 10.24 4 2 7 4 26 .115 11.25 4 3 12 3 34 .265 15-24 6 ## BYU 1 Benson, Luke 3 Herget, Tyler 4 Stanley, Jon 6 Fife, Jackson 7 Haine, Noa 8 Sorenson, Caleb 10 Julien, Gavin 11 Brady, Jared 13 Browne, Kupono 19 Gant, Ethan 21 Taylor, Teon 22 Ramanis, Miks	1 (2) 3 4 5	1 3 3 3 3 2 3 1 3 2	к 2 6 	Att. E	. 2 19 . 1 . 6 1 22 2	Pet .000 1.000 .316 .000 .000 .500 1.000 .409 .000 1.000	Ast) 16) 25 Se SA 1	1 2 5 12 5 25 rve SE 1 1	3 19 25 RE	Dig . 4 6 3 1 1 1 . 9	l	T 6 1 1 Block BA	-14, 0 5-7, 6	BHE	Pts 0.0 3.0 7.0 0.0 1.0 0.0 5.5 2.0 15.0 1.0 6.5 10.0
1 9 8 29 004 10.24 4 2 7 4 26 115 11.25 4 3 12 3 34 265 15-24 6 ## BYU 1 Benson, Luke 3 Herget, Tyler 4 Stanley, Jon 6 Fife, Jackson 7 Haine, Noa 8 Sorenson, Caleb 10 Julien, Gavin 11 Brady, Jared 13 Browne, Kupono 19 Gant, Ethan 2 Taylor, Teon	1 ② 3 4 6	1 3 3 3 3 2 3 1 3 2 2 3 1 3 2 2 3	K	Att. E	19	Pet .000 1.000 .316 .000 .000 .500 1.000 .409 .000 1.000	. 32) 16 Se SA 1 1 1	2 25 25 25 25 25 25 25	3 19 25 RE	Dig	l	T 6 1 1 Block BA	-14, 0 5-7, 6	BHE	Pts 0.0 3.0 7.0 0.0 1.0 0.0 5.5 2.0 15.0 1.0 6.5 10.0 0.0
1 9 8 29 004 10.24 4 2 7 4 26 .115 11.25 4 3 12 3 34 .265 15-24 6 ## BYU 1 Benson, Luke 3 Herget, Tyler 4 Stanley, Jon 6 Fife, Jackson 7 Haine, Noa 8 Sorenson, Caleb 10 Julien, Gavin 11 Brady, Jared 13 Browne, Kupono 19 Gant, Ethan 21 Taylor, Teon 22 Ramanis, Miks	1 ② 3 4 6	1 3 3 3 2 3 1 3 2 2	2 6	Att. E	19	Pet .000 1.000 .316 .000 .000 .500 1.000 .409 .000 1.000	. 32) 16) 25 Se SA 1	2 25 25 25 25 25 25 25	3 19 25 RE	Dig . 4 6 3 1 1 1 9 1 1 3 30	BS	T 6 6 1 1 Block BA	-14, 0 5-7, 6	BHE	Pts 0.0 3.0 7.0 0.0 1.0 0.0 5.5 2.0 15.0 1.0 6.5 10.0
1 9 8 29 004 10.24 4 2 7 4 28 .115 11.25 4 3 12 3 34 .265 15-24 6 ## BYU ## BYU Benson, Luke 3 Herget, Tyler 4 Stanley, Jon 6 Fife, Jackson 7 Haine, Noa 8 Sorenson, Caleb 10 Julen, Gavin 11 Brady, Jared 13 Browne, Kupono 19 Gant, Ethan 21 Taylor, Teon 22 Ramanis, Miks TEAM Attack By Set 8 K E TA Pct Sideout I	1 ② 3 4 6	1 3 3 3 3 2 3 1 3 2 2 3 1 3 2 2 3	K	Att. E	19	Pet .000 1.000 .316 .000 .000 .500 1.000 .409 .000 1.000	. 32) 16 Se SA 1 1 1	2 25 25 25 25 25 25 25	3 19 25 RE	Dig . 4 6 3 1 1 1 9 1 1 3 30	BS	T 6 6 1 1 Block BA	-14, 0 5-7, 6	BHE	Pts 0.0 3.0 7.0 0.0 1.0 0.0 5.5 2.0 15.0 1.0 6.5 10.0 0.0
1 9 8 29 004 10.24 4 2 7 4 26 115 11.25 4 3 12 3 34 265 15.24 6 ## BYU 1 Benson, Luke 3 Herget, Tyler 4 Stanley, Jon 6 Fiffe, Jackson 7 Haine, Noa 8 Sorenson, Caleb 10 Julien, Gavin 11 Brady, Jared 13 Browne, Kupono 19 Gant, Ethan 21 Taylor, Teon 23 Ramanis, Miks TEAM Attack By Set Set K E TA Set K E TA Attack 447 11.17 6	1% 1% 1% 1% 1% 1% 1% 1% 1% 1% 1% 1% 1% 1	1 3 3 3 3 2 3 1 3 2 2 3 1 3 2 2 3	K	Att. E	19	Pet .000 1.000 .316 .000 .000 .500 1.000 .409 .000 1.000	. 32 . 2) 16 Se SA	I 2 3 12 5 25 25 25 SE 1 1	3 19 25 RE	Dig . 4 6 3 1 1 1 9 1 1 3 30	BS	T 6 6 1 1 Block BA	-14, 0 5-7, 6	BHE	Pts 0.0 3.0 7.0 0.0 1.0 0.0 5.5 2.0 15.0 1.0 6.5 10.0 0.0
1 9 8 29 004 10.24 4 2 7 4 26 115 11.25 4 3 12 3 34 265 15-24 6 ## BYU ## B	1 ② 3 4 6	1 3 3 3 3 2 3 1 3 2 2 3 1 3 2 2 3	K	Att. E	19	Pet .000 1.000 .316 .000 .000 .500 1.000 .409 .000 .333 .000 .425	. 32) 16 Se SA	1 2 25 25 25 25 25 1 1	3 19 25 RE	Dig . 4 6 3 1 1 1 . 9 1 1 3 30	BS	T 6 6 1 1	-14, 0 5-7, 6	BHE	Pts 0.0 3.0 7.0 0.0 1.0 0.0 5.5 2.0 15.0 1.0 6.5 10.0 0.0
1 9 8 29 004 10.24 4 2 7 4 26 115 11.25 4 3 12 3 34 265 15-24 6 ## BYU ## BYU Benson, Luke 3 Herget, Tyler 4 Stanley, Jon 6 Fife, Jackson 7 Haine, Noa 8 Sorenson, Caleb 10 Julien, Gavin 11 Brady, Jared 13 Browne, Kupono 19 Gant, Ethan 21 Taylor, Teon 22 Ramanis, Miks TEAM Attack By Set 5 TA Pet Sideout 1 1 2 2 24 417 11.17 6 2 16 2 2 4 583 11.12 9	1% (1% (1% (1% (1% (1% (1% (1% (1% (1% (1 3 3 3 3 2 3 1 3 2 2 3 1 3 2 2 3	K	Att. E	19	Pet .000 1.000 .316 .000 .000 .500 1.000 .409 .000 .425	. 32) 16 Se SA	1 2 25 25 25 25 25 1 1	3 19 25 RE	Dig . 4 6 3 1 1 1 . 9 1 1 3 30	BS	T 6 6 1 1	-14, 0 5-7, 6	BHE	Pts 0.0 3.0 7.0 0.0 1.0 0.0 5.5 2.0 15.0 1.0 6.5 10.0 0.0
1 9 8 29 034 10.24 4 2 7 4 26 115 11.25 4 3 12 3 34 285 15-24 6 ## BYU ## BYU ## Benson, Luke 3 Herget, Tyler 4 Stanley, Jon 6 Fife, Jackson 7 Haine, Noa 6 Sorenson, Caleb 10 Julien, Gavin 11 Brady, Jared 13 Browne, Kupon 19 Gant, Ethan 21 Taylor, Teon 22 Ramanis, Miks TEAM Attack By Set 8 t K E TA Pet Sideout 1 1 2 2 24 417 11.17 6 2 16 2 2 4 48 881 11.12 9	1% (1% (1% (1% (1% (1% (1% (1% (1% (1% (1 3 3 3 3 2 3 1 3 2 2 3 1 3 2 2 3	K	Att. E	19	Pet .000 1.000 .316 .000 .000 .500 1.000 .409 .000 .425	Ast) 16 Se SA SA	1 2 3 12 5 25 SE 1 1 1	3 19 25 RE	Dig	BS	T 6 6 1 1	-14, 0 5-7, 6	BHE	Pts 0.0 3.0 7.0 0.0 1.0 0.0 5.5 2.0 15.0 1.0 6.5 10.0 0.0
1 9 8 29 034 10.24 4 2 7 4 26 115 11.25 4 3 12 3 34 285 15-24 6 ## BYU ## BYU ## Benson, Luke 3 Herget, Tyler 4 Stanley, Jon 6 Fife, Jackson 7 Haine, Noa 6 Sorenson, Caleb 10 Julien, Gavin 11 Brady, Jared 13 Browne, Kupon 19 Gant, Ethan 21 Taylor, Teon 22 Ramanis, Miks TEAM Attack By Set 8 t K E TA Pet Sideout 1 1 2 2 24 417 11.17 6 2 16 2 2 4 48 881 11.12 9	1% (1% (1% (1% (1% (1% (1% (1% (1% (1% (1 3 3 3 3 2 3 1 3 2 2 3 1 3 2 2 3	K	Att. E	19	Pet .000 1.000 .000 .000 .000 .000 .000 .0	(3 Ast 32 1 35) 16 Se Se SA	1 2 25 25 25 25 25 1 1	3 19 25 RE	Dig	BS	T 6 6 1 1	-14, 0 5-7, 6	BHE	Pts 0.0 3.0 7.0 0.0 1.0 0.0 5.5 2.0 15.0 1.0 6.5 10.0 0.0

GAME 22 VS CUI (3/30): 3-0 WIN

GAME 16 VS UCLA (2/23): 3-2 LOSS



2023-24 Southern California Men's Volleyball **Overall Individual Statistics** All games

Page 1/1 as of Apr 01, 2024

Game Records


Overall	Conference	Home	Away	Neutral
11 - 11	2 - 6	9 - 4	1 - 6	1-1

Team Box Score

				Attack						S	Serve						
##	Player	SP	MP-MS	K	K/S	E	TA	PCT	Α	A/S	TA	PCT	SA	SA/S	SE	TA	PCT
1	Klein, Dillon	82	22-22	288	3.51	97	613	.312	10	0.12	51	.196	9	0.11	51	301	.831
2	Roberts, Noah	24	11-0	27	1.13	12	68	.221	1	0.04	4	.250	2	0.08	4	39	.897
3	Stuard, Austin	79	22-0	1	0.01	1	2	.000	51	0.65	157	.325	1	0.01	0	2	1.000
4	Reed, Jackson	50	18-5	29	0.58	11	80	.225	8	0.16	18	.444	6	0.12	18	119	.849
5	Pan, Brad	16	7-0	0	0.00	0	0	.000	1	0.06	1	1.000	0	0.00	0	0	.000
7	Sprague, Ryan	23	15-0	1	0.04	0	1	1.000	18	0.78	47	.383	0	0.00	0	24	1.000
8	Paulson, Kyle	82	22-22	100	1.22	20	176	.455	15	0.18	46	.326	28	0.34	69	321	.785
9	Blanchette, Caleb	83	22-21	10	0.12	8	46	.043	752	9.06	1544	.487	15	0.18	50	316	.842
11	Haine, Riley	67	19-17	140	2.09	59	305	.266	23	0.34	64	.359	10	0.15	48	202	.762
14	Hobus, Luke	22	11-0	7	0.32	7	17	.000	0	0.00	0	.000	1	0.05	3	7	.571
15	Deuchar, Jack	81	22-22	235	2.90	101	536	.250	7	0.09	37	.189	19	0.23	57	234	.756
16	Smith, Wesley	77	20-20	136	1.77	24	220	.509	2	0.03	14	.143	7	0.09	12	242	.950
17	Terrill, Teddy	11	5-2	14	1.27	3	19	.579	1	0.09	7	.143	1	0.09	4	27	.852
20	Olsson, Markus	6	3-0	6	1.00	2	13	.308	0	0.00	0	.000	1	0.17	3	9	.667
24	Ebertin, Jack	13	4-0	14	1.08	6	33	.242	1	0.08	1	1.000	0	0.00	4	27	.852
25	Friedman, Josh	20	9-1	1	0.05	0	1	1.000	42	2.10	84	.500	0	0.00	2	33	.939
SOU	SOUTHERN CALIFORNIA		22-22	1009	11.87	351	2130	.309	932	10.96	2075	.449	100	1.18	325	1903	.829
Opp	onents	85	22-22	1008	11.86	394	2230	.275	945	11.12	2185	.432	121	1.42	376	1823	.794

			R	Receptions Dig						Blocking			Poin	ts	
##	Player	SP	RE	TA	PCT	DIG	DIG/S	BS	BA	TOTAL	BLK/S	BE	BHE	PTS	PTS/S
1	Klein, Dillon	82	33	497	.934	103	1.26	6	49	55	0.67	4	0	327.5	3.99
2	Roberts, Noah	24	0	3	1.000	11	0.46	3	9	12	0.50	0	0	36.5	1.52
3	Stuard, Austin	79	40	427	.906	145	1.84	0	0	0	0.00	0	0	2.0	0.03
4	Reed, Jackson	50	9	112	.920	31	0.62	3	7	10	0.20	1	0	41.5	0.83
5	Pan, Brad	16	0	3	1.000	2	0.13	0	0	0	0.00	0	0	0.0	0.00
7	Sprague, Ryan	23	0	0	.000	7	0.30	0	1	1	0.04	0	0	1.5	0.07
8	Paulson, Kyle	82	0	19	1.000	40	0.49	13	79	92	1.12	6	0	180.5	2.20
9	Blanchette, Caleb	83	2	8	.750	111	1.34	2	28	30	0.36	7	2	41.0	0.49
11	Haine, Riley	67	11	295	.963	76	1.13	7	34	41	0.61	8	0	174.0	2.60
14	Hobus, Luke	22	0	0	.000	1	0.05	0	3	3	0.14	0	0	9.5	0.43
15	Deuchar, Jack	81	2	28	.929	80	0.99	2	35	37	0.46	8	0	273.5	3.38
16	Smith, Wesley	77	2	12	.833	37	0.48	13	60	73	0.95	6	1	186.0	2.42
17	Terrill, Teddy	11	1	2	.500	2	0.18	0	5	5	0.45	5	0	17.5	1.59
20	Olsson, Markus	6	0	0	.000	1	0.17	1	4	5	0.83	0	0	10.0	1.67
24	Ebertin, Jack	13	4	24	.833	3	0.23	0	4	4	0.31	1	0	16.0	1.23
25	Friedman, Josh	20	1	1	.000	5	0.25	0	2	2	0.10	0	0	2.0	0.10
-	TEAM	-	16	-	-	-	-	-	-	-	-	-	-	-	-
SOU	THERN CALIFORNIA	85	121	1447	.916	655	7.71	50	320	210.0	2.47	46	3	1319.0	15.52
Opp	Opponents		100	1578	.937	617	7.26	29	261	159.5	1.88	27	7	1288.5	15.16

BYU MEN'S VOLLEYBALL 2024 HEADSHOTS 11 34



#1 • Luke Benson Jr. • Outside Hitter



#2 • Kyle Saurer Fr. • Setter







#5 • Tyler Watts So. • Middle Blocker



So. • Libero



#7 • Noa Haine Jr. • Setter



#8 • Caleb Sorenson Fr. • Middle Blocker



#10 • Gavin Julien Sr. • Middle Blocker



#11 • Jared Brady Fr. • Outside Hitter



#13 • Kupono Browne Sr. • Opposite Hitter



#14 • Ian Little So. • Opposite Hitter



#15 • Bernardo Adam So. • Outside Hitter



#19 • Ethan Gant So. • Middle Blocker



#20• Cooper Jarman So. • Setter





#22 • Jack Sutton So. • Outside Hitter



#23 • Miks Ramanis Jr. • Outside Hitter



#24 • Brigham Spilsbury So. • Outside Hitter

