2024 BYU MEN'S VOLLEYBALL MEDIA GUIDE







29 5C	HEDULE
JAN 5-6	BALL STATE
JAN 11	@ LOYOLA-CHICAGO
JAN 13	@ LEWIS
JAN 19-20	@ SANTA BARBARA
JAN 22-23	PRINCETON
JAN 26-27	UC IRVINE
FEB 8, 10	LONG ISLAND
FEB 16-17	GRAND CANYON
FEB 23-24	UCLA
MAR 8-9	@ STANFORD
MAR 22-23	@ PEPPERDINE
MAR 29-30	CONCORDIA-IRVINE
APR 5-6	@USC



TABLE OF CONTENTS

4. Quick Facts 7. Lineups and Stat Leaders 8. Individual Season Highs 10-13. Staff Profiles 19-23 Plaver Bios 24. Newcomers 27-32 2024 Game-by-Game Stats 33..... Opponent Season Stats

HEAD COACH SHAWN OLMSTEAD

IS A TWO-TIME NATIONAL CHAMPION AND AS THE HEAD COACH HAS ADVANCED BYU TO THE NATIONAL CHAMPIONSHIP MATCH IN 2016, 2017 AND 2021. HE ALSO HAS THE 2ND HIGH-EST WINNING PERCENTAGE OUT OF ALL ACTIVE NCAA DI MEN'S VOLLEYBALL HEAD COACHES.

FIRST TEAM

ALL-AMERICANS



AVCA PLAYERS OF THE YEAR



MPSF PLAYERS OF THE YEAR

MPSF CHAMPIONSHIPS

1991, 2001, 2004, 2013, 2014, 2016, 2018, 2021

BYU ATHLETICS HALL OF FAME

The three National Championship teams from BYU men's volleyball (1999, 2001 and 2004) were inducted into the BYU Athletics Hall of Fame in September 2023 at BYU's 46th Annual Induction Banquet. The teams were then honored at halftime during the BYU vs Sam Houston football game in LaVell Edwards Stadium on September 2, 2023.

BYU has won a total of 12 national championships in NCAA competition history, with men's volleyball earning 25% of those titles. Current BYU men's volleyball head coach Shawn Olmstead helped the Cougars to National Championships in 2001 and 2004 as a libero.



1999

The National Championship was the perfect ending to a 1999 season, marked by unprecedented success. It took Carl McGown just 10 years to assemble one of the greatest collegiate volleyball teams ever, posting a record of 30-1 in 1999. The Cougars were able to avenge their only loss of the season by defeating Long Beach State to capture the university's first-ever volleyball national championship. For his efforts, McGown was named the 1999 AVCA National Coach of the Year.

After compiling a 25-1 regular-season mark, BYU defeated Pacific, Hawaii and USC to win its first MPSF title and advance to the NCAA Final Four for the first time in history.



2001

Led by seniors Mac Wilson and Scott Bunker, the BYU Men's Volleyball team knocked off 18-time National Champs UCLA in 2001.

After defeating Penn State 3-1 in the semi finals, BYU swept the Bruins 3–0, marking the 15th three-game sweep for the Cougars during the 2001 season. The 2001 team was the most decorated in BYU history.

The team finished with a record of 23–4, the second-highest winning total in school history. Coach Carl McGown was honored a second time as the AVA National Coach of the year, while Hector Lebron was named Volleyball Magazine National Player of the Year.

2004

The Cougars set a new school record of 21-straight victories and spent 10-straight weeks ranked No.1 in the nation. BYU head coach Tom Peterson also made NCAA history by becoming the first men's volleyball coach to win a National Championship with two different schools. Peterson led Penn State to a national title in 1994.

With the 15-30, 30-18, 20-30, 32-30, 19-17 win over Long Beach in the finals, the Cougars finished the year with a 29-4 record — the second highest single-season win total in BYU history.



HALL OF FAME

GAME NOTES

BYU at USC

No. 3 BYU at No. 6 USC. Los Angeles, California. Galen Center. April 17 at 5:30 p.m. PDT. Live on FloVolleyball.





16-8	2024 Record	12-14
6th	AVCA Poll	13th
19-7	2023 Record	10-16
Shawn Olmstead	Head Coach	Jeff Nygaard
168-65 (.721)	Coach's Record	100-125 (.444)
Luke Benson (272)	Top Kills	Dillon Klein (333)
Gavin Julien (72.0)	Top Blocks	Kyle Paulson (108.0)
Tyler Herget (834)	Top Assists	Caleb Blanchette (874)
Tyler Herget (141)	Top Digs	Autin Stuard (172)
Kupono Browne (38)	Top Aces	Kyle Paulson (30)
Luke Benson (308.0)	Top Points	Dillon Klien (381.0)
Teon Taylor (.481)	Top Attack %	Wesley Smith (.509)

Series History

Overall
Olmstead vs. USC 14-4
Last Meeting USC won 3-2 in Los Angeles
Last BYU Win 3-1 win in LA on 4/5/24 Last USC Win 3-2 win in LA on 4/6/24

2024 Team Stats

	Category		USC
0	Kills	0	1,197
•	Kills per Set	0	11.90
•	Hitting Percentage	0	.292
0	Blocks	0	245.5
0	Blocks per Set	0	2.40
0	Assists	0	1,111
•	Service Aces	0	114
0	Digs	0	795
	• • • •	 Kills Kills per Set Hitting Percentage Blocks Blocks per Set Assists Service Aces 	 Kills Kills per Set Hitting Percentage Blocks Blocks per Set Assists Service Aces



BYU Game Notes

MPSF Tournament

After a bye week, the Cougars travel to USC to compete in the 2024 MPSF Tournament. BYU will face USC in the Quarterfinals on Wednesday at 5:30 p.m. PDT.

In the Rankings

The Cougars remained at No. 6 in Week 15 of the AVCA Coaches Poll. Overall, BYU has been ranked in the top-10 since February 6, 2023 for a total of 28 consecutive weeks in a row. BYU's highest rank this year has been six, with four previous rankings at number six.

Cougars vs. Trojans

BYU split games against USC in its final two matches of the regular season, winning 3-1 on Apr. 5 and falling 3-2 on Apr. 6. BYU head coach Shawn Olmstead has never lost to USC in Provo as his overall record against USC is 14-4, with all four losses occurring on the road.

2024 All-MPSF Recognitions

Luke Benson was named to the All-MPSF First Team, Miks Ramanis to the All-MPSF Second Team, Kupono Browne to the All-MPSF Second Team and Teon Taylor received an Honorable Mention.

AVCA National Player of the Week

Luke Benson was named AVCA National Collegiate Men's Volleyball Player of the Week on March 26. Benson led the Cougars with 47 kills on a .412 hitting percentage through two five-set victories over No. 8 Pepperdine on the road, averaging 4.70 kills per set. It was the first time a Cougar was named NPOW in over three years, with the last title given to four-time All-American Gabi G. Fernandez on Feb. 9, 2021 when BYU was ranked No. 1 in the country. Benson also leads the team with 272 kills, a new career-high for the junior in a single season. His average of 3.36 kills/set is the fourth-highest in the MPSF.

Teon Taylor in the Record Books

Junior Teon Taylor currently has 26 solo blocks throughout his career, putting himself at No. 9 all-time in the BYU MVB rally scoring era for career solo blocks. The eighth most is Rob Nielson (2003-2006) with 28.

Ace King Kupono Browne

Senior opposite Kupono Browne leads the Cougars with 38 aces on the season. Browne also has 79 career aces in three seasons with BYU, recently surpassing Carlos Moreno (2002-04) to hold the record for 9th most in BYU MVB history (rally scoring era). Browne would need two more to secure eighth place.

BYU Game Notes continued

Jon Stanley Sets Played

Senior Jon Stanley has currently played in 384 sets during his collegiate career, recently surpassing former teammate Mitchel Worthington (2017, 2020-23) as the 8th most all-time in BYU men's volleyball history (rally scoring era). Stanley would need to play in eight more sets to secure 7th place as Ivan Perez (2005-08) finished with playing in 391 sets.

Stanley is also the only player to have played in all of BYU's 24 matches this season, appearing in 91 sets and starting in three matches.

Gavin Julien in the Record Books

Senior middle blocker Gavin Julien is now tied for 11th all-time in BYU men's volleyball history for career solo blocks, with 23 total. The next closest is Carlos Moreno (2002-2004) who finished with 25 solo blocks and sits in 10th place all-time. His career hitting percentage is also currently at .408 which would put him in fifth place all-time in BYU men's volleyball history.

BYU under Head Coach Shawn Olmstead

Since becoming the BYU men's volleyball head coach in 2016, Shawn Olmstead has coached the Cougars to four 20-win seasons and three MPSF Tournament Championships, with the most recent title occurring in 2021 where the Cougars reached the NCAA National Championship match.

New Man on Campus Tyler Herget

Sophomore transfer from Penn State, setter Tyler Herget led the MPSF in total assists during conference play, with 505 assists through 12 conference games.

USC Highlight

The Trojans' 2.43 blocks per set ranks second in the MPSF and is seventh in the nation. USC has produced 12 matches in double-digit blocks and set a season-high mark with 15.5 blocks against No. 4 Ohio State on Jan. 20. In all, USC has out-blocked its opponent 15 times this season.

MPSF Season

BYU is 7-5 in MPSF Play in 2024. BYU has been a member of the MPSF since 1993 and are eight-time conference champions and 10-time regular season champions. Last year, the Cougars were 8-4 in conference play during the regular season, ending their season after a five-set loss to Stanford in the MPSF Semifinal match.

4 QUICK FACTS

2024 Schedule

Overall 16-8 | Home 9-5 | Away 7-3 | MPSF 7-5

January

 5.....vs. No. 11 Ball State | 7 PM | BYUtv | Provo, UT

 6.....vs. No. 11 Ball State | 7 PM | BYUtv | Provo, UT

 11....at No. 10 Loyola Chicago | 7 PM | Chicago, IL

 13....at No. 15 Lewis | 7 PM | Romeoville, IL

 19....at No. 15 UCSB | 6 PM | Santa Barbara, CA

 20....at No. 15 UCSB | 6 PM | Santa Barbara, CA

 22....vs. No. 14 Princeton | 7 PM | BYUtv | Provo, UT

 23....vs. No. 14 Princeton | 7 PM | BYUtv | Provo, UT

 26....vs. No. 7 UC Irvine | 7 PM | BYUtv | Provo, UT

 27....vs. No. 7 UC Irvine | 7 PM | BYUtv | Provo, UT

February

 8......vs. Long Island | 7 PM | BYUtv | Provo, UT

 10.....vs. Long Island | 7 PM | BYUtv | Provo, UT

 16....vs. No. 2 GCU | 7 PM | BYUtv | Provo, UT

 17....vs. No. 2 GCU | 7 PM | BYUtv | Provo, UT

 23...vs. No. 4 UCLA | 7 PM | BYUtv | Provo, UT

 24...vs. No. 4 UCLA | 7 PM | BYUtv | Provo, UT

March

8	. at Stanford 7 PM Stanford, CA
9	. at Stanford 6 PM Stanford, CA
22	at Pepperdine 6 PM Malibu, CA
23	at Pepperdine 5 PM Malibu, CA
<u>29</u>	vs. CUI 7 PM BYUtv Provo, UT
<u>30</u>	vs. CUI 7 PM BYUtv Provo, UT

April

5	at USC 6 PM Los Angeles
6	at USC 6 PM Los Angeles
17 MPSF	Quarterfinals Los Angeles
18 MI	PSF Semifinals Los Angeles
20 MPSF	Championship Los Angeles

Wins are in bold

All times listed are local to site

MPSF and NCAA Tournament games are underlined

Home games	14
Neutral games	0
Away games.	10
Total regular season games	24

All-time home record (through March 2024) . . . 403-97 All-time away record (through March 2024) . . . 237-171 All-time neutral record (through March 2024) . . . 35-24

2024 Season Preview

BYU men's volleyball achieved a perfect 14-0 home record in the Smith Fieldhouse for the first time since 2014.

Head coach Shawn Olmstead accomplished 150 career wins as the BYU men's volleyball head coach when the Cougars defeated Stanford in four sets on April 14, 2023.

The Cougars bring back outside hitter Miks Ramanis who was an All-American honorable mention by the American Volleyball Coaches Association as part of its 2023 awards. It was the sophomore's first honor from the AVCA. Ramanis was also named to the 2023 All-MPSF First Team.

Middle blocker Gavin Julien was named 2023 All-MPSF Honorable Mention and Trent Moser was named to the 2023 MPSF All-Freshman Team.

On the defensive side, junior middle blocker Teon Taylor returns as a 2023 finalist for Off the Block's Blocker of the Year, finishing the 2023 season with a career-high of 14 solo blocks and 135 total blocks.

Taylor was also named to the Preseason Second-Team All-American by Off the Block.

BYU finished in fifth for most blocks per set with an average of 2.39 blocks per set, totaling 102 blocks as a team in the 2023 season.

Overall, the Cougars were ranked for 12 consecutive weeks in the 2023 campaign. BYU held a top-10 ranking in the AVCA Coaches Poll for all but four weeks during the regular season. The Cougars entered the 2023 season unranked.

BYU led the MPSF in attendance, with an average of 3,890 fans per home game.

BYU led the nation in percentage capacity, with home games averaging 77.79% full attendance in 2023.

BYU drew 5,071 fans at its home game against Ohio State in the Smith Fieldhouse, for a top-two attendance record in the last five years.

The team finished with 1,220 kills, 1,157 assists, 117 aces, 786 digs and 259 blocks in 2023.

The Cougars finished with a final ranking of No. 8 in the AVCA Coaches Poll.



Quick Facts

Location Provo, Utah Founded
Enrollment
Nickname Cougars
Colors White, navy and royal blue
University President C. Shane Reese
Athletics Director Tom Holmoe
Head Coach Shawn Olmstead
Conference Mountain Pacific Sports Federation
Home Court Smith Fieldhouse
Capacity
First Year of Men's Volleyball
Overall Record
Last Five Years Record (2019-2023)
National Championships 3
1999, 2001, 2004
National Championship Appearances 8
1999, 2001, 2003, 2004, 2013, 2016, 2017, 2021
MPSF Tournament Champions
1991, 2001, 2004, 2013, 2014, 2016, 2018, 2021
First Team All-Americans
23 players, 34 times
First Team All-Conference
NCAA Tournament Apperances

Athletic Communications

Sports Information Director	Lauren Thomas Bosco
Email	mvolleyball_sid@byu.edu
Phone	
Social Media	@byumvolleyball

Associate Athletic Director of

a Strategy Jon McBride
jonathanmcbride@byu.edu
801-422-8942

ROSTER INFO 5

Alphabetical Roster

# LAST, First	#
15 ADAM, Bernardo	1
1 BENSON, Luke	2
11 BRADY, Jared	3
13 BROWNE, Kupono	4
6 FIFE, Jackson	5
19	6
7 HAINE, Noa	7
3 HERGET, Tyler	8
20 JARMAN, Cooper	10
10 JULIEN, Gavin	11
14 LITTLE, Ian	13
23 RAMANIS, Miks	14
2 SAURER, Kyle	15
8SORENSON, Caleb	19
24 SPLISBURY, Brigham	20
4 STANLEY, Jon	21
22 SUTTON, Jack	22
21 TAYLOR, Teon	23
5 WATTS, Tyler	24

Numerical Roster

Name	Pos.	Class	Home
Luke Benson	OH	Jr.	Newb
Kyle Saurer	S	Fr.	Elgin,
Tyler Herget	S	So.	Darier
Jon Stanley	L/OH	Sr.	Honol
Tyler Watts	MB	So.	Gilber
Jackson Fife	L	So.	Los Ar
Noa Haine	S	Jr.	Honol
Caleb Sorenson	MB	Fr.	Whea
Gavin Julien	MB	Sr.	White
Jared Brady	OH	So.	Las Ve
Kupono Browne	OPP	Sr.	Honol
lan Little	OH	So.	Temeo
Bernardo Adam	L	So.	Santa
Ethan Gant	MB	So.	Lagun
Cooper Jarman	S	So.	Las Ve
Teon Taylor	MB	Jr.	Las Ve
Jack Sutton	OH	So.	San Di
Miks Ramanis	OH	Jr.	Walnu
Brigham Spilsbury	OH	So.	Mesa,

etown oury Park, Calif. Illinois en, Connecticut lulu, Hawaii rt, Arizona ngeles, Calif. lulu, Hawaii aton, Illinois efish Bay, Wis. egas, Nevada lulu, Hawaii ecula, Calif. Catarina, Brazil na Hills, Calif egas, Nevada egas, Nevada Diego, Calif. ut Creek, Calif. Arizona

Previous School

Newbury Park High School Elgin Academy Penn State University Kaiser High School Benedictine University Mesa Palo Verde High School Punahou School Wheaton North High School Whitefish Bay High School Palo Verde High Schooll Stanford University Temecula Valley High School Colégio de Aplicação Univali Laguna Hills High School Palo Verde High School Centennial High School Rancho Bernardo High School Northgate High School Mesa High School

Coaching Staff

Head Coach	Shawn Olmstead
Assistant Coach	Devin Young
Assistant Coach	Otavio Souza
Director of Operations	. Aubrey Rushing

Support Staff

Deputy Athletic Director	-
Strength & Conditioning	
Equipment	
Communications Laure	en Thomas Bosco
Marketing	Katelyn Williams
Social Media	Sophie Candland
Creative Content	Ben Thornock
Director of Events	R.J. Mattei
Academics	Bryan Walker

Pronunciations

KUPONO BROWNE	Koo-poe-no Brown
(Jackson) FIFE	Rhymes with "life"
NOA HAINE	No-uh Hane
(Tyler) HERGET	HER-get
MIKS RAMANIS	Mix raw-men-iss
(Kyle) SAURER	. Sounds like "sour"
OTAVIO SOUZAOh	i-tah-vee-o Soh-zah
TEON (Taylor)	Tee-on
Find audio clips on byucougars.com/sports	s/mens-volleyball/roster

By Position	By
<u>Libero (2)</u> Jackson Fife Fr. Bernardo Adam So.	<u>Se</u> Ku Joi Ga
Middle Blocker (5)Caleb Sorenson.Fr.Ethan Gant.Fr.Tyler Watts.So.Teon TaylorJrGavin Julien.Sr.	<u>Ju</u> Te Lu Mi No
Opposite Hitter (2) Ian Little So. Kupono Browne	<u>So</u> Eth Tyl Be
Outside Hitter (6) Jared Brady So. Brigham Spilsbury So Luke Benson Jr.	Jai Bri Jao Jao

Blighain Sphspury	Jac
Luke Benson Jr.	lac
Miks Ramanis Jr.	(0
Jack Sutton So.	Tvl
Jon Stanley Sr.	.,.
C II. (I)	Fre
Setter (4)	17.

<u>Setter (4)</u>	
Kyle Saurer Fr	
Tyler Herget So).
Cooper Jarman So).
Noa Haine Ji	

By Class
<u>Senior (3)</u> Kupono Browne OPP Jon Stanley L/DS Gavin Julien MB
Junior (4)

Teon Taylor	MB
Luke Benson	OH
Miks Ramanis	OH
Noa Haine	S

ophomore (9)

3
3
ł
ł
ł
ł
L
S
S

eshman (3)

Kyle Saurer	S
Caleb Sorenson	MB
Ian Little 0	PP

By Hometown

<u>Arizona (2)</u> Tyler Watts Gilbert Brigham Spilsbury Mesa
California (5) Jack Sutton. San Diego Luke Benson. Newbury Park Ethan Gant Laguna Hills Miks Ramanis Walnut Creek Ian Little Temecula
<u>Connecticut (1)</u> Tyler Herget Darien
Hawaii (3) Noa Haine Honolulu Jon Stanley Honolulu Kupono Browne Honolulu
<u>Illinois (2)</u> Kyle SaurerElgin Caleb SorensonWheaton
<u>Nevada (4)</u> Teon Taylor Las Vegas Jared Brady Las Vegas Cooper Jarman Las Vegas Jackson Fife Las Vegas
<u>Wisconsin (1)</u> Gavin Julien Whitefish Bay
<u>International (1)</u> Bernardo Adam Brazil

2024 MPSF Preseason Poll

Team (Place)	2023 Record (Overall, MPSF)
.,	
Ctanford (2)	15 17 6 6

2024 MPSF Standings – April 15

1. UCLA	(11-1, 22-4)
2. Grand Canyon	(10-2, 22-4)
3. BYU	(7-5, 16-8)
4. Stanford	(6-6, 13-11)
5. Pepperdine	(5-7, 17-10)
6. USC	(3-9, 12-14)
7. Condordia	(0-12, 6-18)

2024 AVCA Coaches Poll - April 15

For the full top-20 rankings this week, go to avca. org/polls.

2023 vs 2024 Team Information

2023 Record 19-7 (.731)
2023 Final AVCA Ranking 8th
2023 Postseason Finish 1-1, MPSF Semifinals
2023 MPSF Record
All-Americans Returning/Lost1/0
Starters Returning/Lost 6/2
Newcomers/True Freshmen 5/1

BYU's Record in 2024 When...

Overall 16-8 Conference 7-5 Nonconference 9-3 Home 9-5 Away 7-3 Neutral 0-0
Largest margin won 25-11 (at Lewis 1/13) Largest by an opponent 16-25 (at Lewis 1/13) Most points won in a set 31-29 (vs UCLA 2/23) Longest set 32-34 (vs GCU 2/16)
Playing top-10 ranked opponents
In three sets 7-3 In four sets 2-1 In five sets 5-4
Winning the first set.10-3Winning the second set11-1Winning the third set10-3Winning the fourth set6-2
Losing the first set4-5Losing the second set3-7Losing the third set4-5Losing the fourth set1-3
Hitting .250 or better 13-4 Hitting .249 or worse 4-4 Opponent hitting .250 or better 7-6 Opponent hitting .249 or worse 6-2
Outblocking opponent9-2Getting outblocked6-6
Monday 1-0 Tuesday 1-0 Wednesday 0-0 Thursday 2-0 Friday 7-2 Saturday 5-6
2024 Team Statistics W-L percentage W-L percentage

W-L percentage 16-8 (14th in NCAA) Blocks per set 2.04 (24th in NCAA) Aces per set 1.41 (24th in NCAA) Assists per set 11.40 (14th in NCAA) Hitting percentage .297 (17th in NCAA) Kills per set 12.12 (17th in NCAA) Highest attendance 5,024 vs UCLA (2/24)

Division 1 Winningest Teams

The Cougars historically rank among the best in the NCAA. Since BYU's men's volleyball program debut in 1990, the Cougars are one of the most winningest teams of all-time.

All-time by Percentage*

7	BYU	88
6	Lewis	96
5	Loyola Chicago	01
4	Ball State	01
3	Ohio State	03
2	Penn State	52
1	UCLA	89

Last Five Years by Wins**

1	Hawaii	106
2	Lewis	97
3	Long Beach State	94
4	UCLA	92
5	Penn State	86
6	Loyola Chicago	84
7	King (TN)	. 81
8	BYU	80

Last Five Years by Percentage**

1 La	ong Beach State
2 Ha	awaii
3 Le	wis
4 U(CLA
5 Pe	epperdine
6 La	yola Chicaho
7 Pe	enn State
1 Li	ncoln Memorial
2 U(Santa Barbara
10 BY	/U

All-time by Victories*

*minimum of 10 years as a National College institution **minimum of 5 years as a National College institution

LINEUPS & STAT LEADERS

2	024 Starting	Lineups by Po	sition

Data	Onnonant	Californ	Lihava	011	000	011	MD	MD
Date 1.5	Opponent Ball State	Setter Noa Haine	Libero Bernardo Adam	OH M. Ramanis	OPP T. Moser	OH L. Benson	MB G. Julien	MB T. Taylor
1.5 1.6	Ball State	Noa Haine	Bernardo Adam	M. Ramanis	K. Browne	L. Benson	G. Julien	
1.0		Noa Haine	Bernardo Adam	M. Ramanis	K. Browne	L. Benson	G. Julien	T. Taylor
1.13	@ Loyola Chicago @ Lowis	Noa Haine	Bernardo Adam	M. Ramanis		L. Benson		T. Taylor
	@ Lewis @ LK Santa Darbara				K. Browne		G. Julien	T. Taylor
1.19	@ UC Santa Barbara	T. Herget	Bernardo Adam	M. Ramanis	K. Browne	T. Moser	G. Julien	T. Taylor
1.20	@ UC Santa Barbara	T. Herget	Bernardo Adam	M. Ramanis	K. Browne	T. Moser	G. Julien	T. Taylor
1.22	Princeton	T. Herget	Bernardo Adam	M. Ramanis	T. Moser	L. Benson	G. Julien	T. Taylor
1.23	Princeton	T. Herget	Jackson Fife	Jon Stanley	T. Moser	L. Benson	G. Julien	T. Taylor
1.26	UC Irvine	T. Herget	Jackson Fife	M. Ramanis	T. Moser	L. Benson	G. Julien	T. Taylor
1.27	UC Irvine	T. Herget	Jackson Fife	M. Ramanis	T. Moser	L. Benson	G. Julien	T. Taylor
2.8	LIU	T. Herget	Jackson Fife	M. Ramanis	T. Moser	L. Benson	G. Julien	T. Taylor
2.10	LIU	T. Herget	Jackson Fife	M. Ramanis	K. Browne	T. Moser	Ethan Gant	T. Taylor
2.16	GCU	T. Herget	Jackson Fife	M. Ramanis	K. Browne	L. Benson	G. Julien	T. Taylor
2.17	GCU	T. Herget	Jackson Fife	M. Ramanis	K. Browne	L. Benson	G. Julien	T. Taylor
2.23	UCLA	T. Herget	Bernardo Adam	M. Ramanis	K. Browne	L. Benson	G. Julien	T. Taylor
2.24	UCLA	T. Herget	Bernardo Adam	M. Ramanis	K. Browne	L. Benson	G. Julien	T. Taylor
3.8	@ Stanford	T. Herget	Bernardo Adam	M. Ramanis	K. Browne	L. Benson	G. Julien	T. Taylor
3.9	@ Stanford	T. Herget	Bernardo Adam	M. Ramanis	K. Browne	L. Benson	G. Julien	T. Taylor
3.22	@ Pepperdine	T. Herget	Bernardo Adam	M. Ramanis	K. Browne	L. Benson	G. Julien	T. Taylor
3.23	@ Pepperdine	T. Herget	Jackson Fife	M. Ramanis	K. Browne	L. Benson	G. Julien	T. Taylor
3.29	CUI	T. Herget	Jackson Fife	Jon Stanley	K. Browne	L. Benson	G. Julien	T. Taylor
3.30	CUI	T. Herget	Jackson Fife	Jon Stanley	K. Browne	M. Ramanis	G. Julien	T. Taylor
4.5	@USC	T. Herget	Jackson Fife	M. Ramanis	K. Browne	L. Benson	G. Julien	T. Taylor
4.6	@USC	T. Herget	Jackson Fife	M. Ramanis	K. Browne	L. Benson	G. Julien	Ethan Gant
4.17	MPSF Quarterfinals							

2024 Match-by-Match Statistical Leaders

Date	Opponent	Assists	Digs	Hitting % (Min. 10 Att.)	Kills	Aces	Attacks	Blocks
1.5	Ball State	Haine (30)	Luke Benson (7)	Luke Benson (.762)	Luke Benson (17)	Kupono Browne (2)	Luke Benson (21)	T. Taylor (3)
1.6	Ball State	Haine (23)	Luke Benson (7)	Miks Ramanis (.727)	Kupono Browne (9)	Luke Benson (4)	K. Browne (18)	G. Julien (4)
1.11	@ Loyola Chicago	Haine (50)	Bernardo Adam (15)	Teon Taylor (.800)	Luke Benson (21)	Luke Benson (4)	Luke Benson (39)	G. Julien (6)
1.13	@ Lewis	Herget (32)	Miks Ramanis (11)	Gavin Julien (.467)	Trent Moser (14)	Tyler Herget (4)	Trent Moser (24)	G. Julien (5)
1.19	@ UC Santa Barbara	Herget (45)	Tyler Herget (9)	Luke Benson (.727)	Trent Moser (22)	Kupono Browne (4)	Trent Moser (41)	G. Julien (3)
1.20	@ UC Santa Barbara	Herget (40)	Tyler Herget (5)	Trent Moser (.522)	Trent Moser (14)	Tyler Herget (2)	Ramanis/Moser (23)	Julien/Browne (5)
1.22	Princeton	Herget (27)	Tyler Herget (8)	Luke Benson (.467)	Trent Moser (12)	Luke Benosn (2)	Trent Moser (21)	G. Julien (5)
1.23	Princeton	Herget (33)	Jackson Fife (7)	Luke Benson (.650)	Luke Benson (13)	Four players (1)	Trent Moser (26)	Four players (1)
1.26	UC Irvine	Herget (37)	Trent Moser (8)	Gavin Julien (.364)	Trent Moser (15)	Stanley/Moser (1)	Trent Moser (40)	T. Taylor (8)
1.27	UC Irvine	Herget (51)	Jackson Fife (11)	Gavin Julien (.357)	Luke Benson (21)	Miks Ramanis (5)	Luke Benson (48)	T. Taylor (5)
2.8	LIU	Herget (32)	Jackson Fife (8)	K. Browne (.462)	Trent Moser (10)	Kupono Browne (4)	Trent Moser (21)	T. Taylor (5)
2.10	LIU	Herget (31)	Tyler Herget (8)	K. Browne (.480)	Kupono Browne (14)	Kupono Browne (3)	Kupono Browne (25)	Gant/Taylor (4)
2.16	GCU	Herget (41)	Luke Benson (8)	Teon Taylor (.643)	Luke Benson (13)	Kupono Browne (2)	Luke Benson (36)	G. Julien (4)
2.17	GCU	Herget (30)	Tyler Herget (6)	Miks Ramanis (.313)	Kupono Browne (11)	Jon Stanley (2)	Kupono Browne (21)	T. Taylor (4)
2.23	UCLA	Herget (52)	Adam/Browne (6)	Gavin Julien (.500)	Luke Benson (16)	Kupono Browne (4)	Kupono Browne (33)	L. Benson (1)
2.24	UCLA	Herget (34)	Tyler Herget (12)	Teon Taylor (.429)	Miks Ramanis (12)	Luke Benson (2)	Miks Ramanis (37)	T. Herget (4)
3.8	@ Stanford	Herget (50)	Miks Ramanis (13)	Gavin Julien (.417)	Kupono Browne (26)	Benson/Browne (2)	Browne (46)	T. Taylor (5)
3.9	@ Stanford	Herget (34)	#1, #3 and #23 (6)	Miks Ramanis (.444)	Miks Ramanis (16)	Miks Ramanis (2)	Miks Ramanis (27)	Browne/Taylor (2)
3.22	@ Pepperdine	Herget (45)	Tyler Herget (10)	Luke Benson (.318)	Luke Benson (21)	lan Little (4)	Luke Benson (44)	T. Taylor (6)
3.23	@ Pepperdine	Herget (52)	Kupono Browne (13)	Luke Benson (.512)	Luke Benson (26)	Miks Ramanis (2)	Benson/Ramanis (41)	G. Julien (11)
3.29	CUI	Herget (36)	Tyler Herget (10)	Jon Stanley (.429)	Luke Benson (20)	K. Browne (2)	Luke Benson (37)	T. Taylor (5)
3.30	CUI	Herget (32)	Kupono Browne (9)	K. Browne (.409)	Kupono Browne (13)	#4, #7, #11 and #13 (1)	Kupono Browne (22)	G. Julien (5)
4.5	@ USC	Herget (40)	Jackson Fife (11)	K. Browne (.500)	Kupono Browne (17)	#3, #13 and #23 (1)	Ramanis/Browne (26)) Browne (6)
4.6	@ USC	Herget (59)	Jackson Fife (10)	G. Julien (.667)	Kupono Browne (20)	Ramanis/Browne (5)	Kupono Browne (50)	E. Gant (9)
4.17	MPSF Quarterfinals							

7 @BYUMVOLLEYBALL

2024 Individual Season Highs - Impact Players

#1 Luke Benson

Kills	
Hitting % (min. 10 kills)	0.762 (vs Ball State 1/5)
Aces	
Digs	
Total Blocks	

#3 Tyler Herget

Assists	59 (at USC 4/6)
Aces	
Digs	
Total Blocks	

#4 Jon Stanley

Aces	2 (vs GCU 2/17)
Kills	
Total Blocks	

#7 Noa Haine

Assists	
Aces	1 (twice)
Digs	
Total Blocks	

#10 Gavin Julien

Total Blocks	11 (at Pepperdine 3/23)
Solo Blocks	
Block Assists	
Kills	
Digs	

#13 Kupono Browne

Kills	
Hitting % (min. 10 kills)	0.500 (at USC 4/5)
Aces	5 (at USC 4/6)
Digs	
Total Blocks	

#14 Ian Little Ace

 4	(a	t F	Pepperdine 3/22)	1

#15 Bernardo Adam	
Digs	
Assists	

#19 Ethan Gant

Kills	
Total Blocks	
Block Assists	

#21 Teon Taylor

Total Blocks	
Solo Blocks	
Block Assists	
Kills	
Digs	
Aces	1 (vs UCLA 2/23)

#23 Miks Ramanis

Kills	17 (at Pepperdine 3/23)
Hitting % (min. 10 kills)	522 (vs UCLA 2/23)
Aces	5 (twice)
Digs	13 (at Stanford 3/8)
Total Blocks	5 (twice)

#6 Jackson Fife

Digs	12 (at Pepperdine 3/23)
Assists	6 (at USC 4/6)



2024 Team Game Highs

Attack Percentage

.455	at UCSB (1/20)
.425	vs CUI (3/30)
.390	vs UCLA (2/23)
.379	vs. Ball State (1/6)
.370	vs. Princeton (1/23)

Kills	
70	at USC (4/6)
67	at Pepperdine (3/23)
64	at Stanford (3/8)
61	at Loyola Chicago (1/11)
61	vs UCLA (2/23)

Kills 3–Sets	
46	at UCSB (1/20)
45	
45	vs GCU (2/16)
41	vs. CUI (3/30)
39	vs. Ball State (1/5)

Kills 4-Sets

52	at USC (4/5)
49	at UCSB (1/19)

Kills 5-Sets

70	at USC (4/6)
67	at Pepperdine (3/23)
64	

Total Attempts

160	at USC (4/6)
143	at Stanford (3/8)
138	
137	
131	vs UCLA (2/24)

Assists at USC (4/6) at Loyola Chicago (1/11) at Loyola Chicago (1/11) at Stanford (3/8) at Stanford (3/8) at Pepperdine (3/23) stanford (2/23) stanford (2/23)

Digs 53....

53	at Pepperdine (3/23)
47	at Loyola Chicago (1/11)

Aces

12	at USC (4/6)
	vs UCLA (2/23)
	at Lewis (1/13)

Blocks

17.0	at Pepperdine (3/23)
13.0	
12.5	
12.0	. at Pepperdine (3/22)





STAFF PROFILES



Coaching History

2016-present	Head Coach, BYU
2011-14	Head Coach (WVB), BYU
2008-10	ssistant Coach (WVB), BYU
2006-07 A	ssistant Coach, Utah State
2005	Assistant Coach, Cal Poly
2004 Vol	unteer Coach, Utah Valley

College

2000-04..... Brigham Young University

Collegiate Career Highlights

Helped BYU win National Championships in 2001 and 2004, along with a national runner-up finish in 2003. During his senior season in 2004, Olmstead recorded the third-most digs in a single season in school history with 230. Overall, he recorded 320 digs in his career.

High School Highlights

Played volleyball at Carpinteria High School. He was named the high school league's MVP during his senior season. Set a school record with 47 kills in a match.

Year-by-Year

Year	Record	Pct.	MPSF	Pct.
2016	27-4	.871	19-3	.864
2017	26-5	.839	18-2	.889
2018	22-7	.759	10-2	.833
2019	13-12	.520	6-6	.500
2020	17-1	.944	6-0	1.00
2021	20-4	.833	19-3	.864
2022	8-17	.320	3-9	.250
2023	19-7	.731	8-4	.667
TOTALS	152-57	.727	89-29	.754

Conference Championships


MPSF Tournament Champs	Three (2016, 2018, 2021)
------------------------	--------------------------

SHAWN OLMSTEAD

Shawn Olmstead has been the head coach of the BYU Men's Vollevball program since 2015, with the 2016 season being his first. Olmstead has advanced BYU to the national championship match of the NCAA Tournament three times so far in his coaching career: 2016, 2017 and 2021. He also helped BYU to three-straight NCAA Final Four appearances for the first time in program history from 2016-2018. Olmstead led BYU to three MPSF regular-season titles in his first three season as head coach from 2016-2018 as well. Along with this, he guided BYU to three MPSF Tournament championships in 2016, 2018 and 2021. He is a four-time MPSF Coach of the Year (2016, 2018, 2020, 2021). Nine athletes that he has coached are All-Americans, with a total of 19 AVCA All-America honors. At the end of the 2020 season, his winning percentage of .784 (105-29) is the highest of any active men's volleyball coach in the NCAA Division I-II. Olmstead coached BYU to a winning record for six years in-a-row (2016-2021) at the helm of the program. For the first time since 1996 in BYU Men's Volleyball history, the Cougars finished with a losing record last season in 2022. When asked about the 2022 season, Olmstead said, "I was proud of our team and the way they stayed the course throughout the entire season. It was a difficult season no doubt as it relates to overall wins and losses. Despite this, the team never hung their heads and never shied away from the task at hand. I'm proud of them for that. The amount of gratitude we have as a coaching staff for them and their heart, can't be put into words." Two seasons prior, Olmstead and the Cougars got their magical 2020 season devistatingly cut short due to the COVID-19 pandemic. During that time, Olmstead guided BYU to a 17-1 (6-0 MPSF) record and No. 1 national ranking. He also coached the AVCA National Player in 2020 as well, Gabi Garcia Fernandez. Throughout Olmstead's career, he's coached six AVCA First Team All-Americans, namely Gabi Garcia Fernandez (2021, 20), Davide Gardini (2020, 21, 22), Wil Stanley (2020), Brenden Sander (2018, 16), Ben Patch (2016) and Jake Langlois (2017). In his first year with the men's volleyball team, Olmstead coached the squad to the national championship match of the 2016 NCAA Tournament. He led his team to an outright MPSF regular-season and tournament title while being named the 2016 MPSF Coach of the Year. The Cougars finished with a 27-4 (19-3) record in 2016.

BYU Women's Volleyball Era


Olmstead saw his most successful season as head coach of the BYU women's volleyball team in 2014. He coached BYU to the national championship match of the NCAA tournament for its first time in program history. The Cougars became the first unseeded team in tournament history to make it to the final match. To get there, BYU upset No. 11 Arizona, No. 6 Florida State, No. 14 Nebraska and No. 2 Texas. The Cougars also won an outright West Coast Conference title after Olmstead led his squad to a 16-2 league record. Olmstead coached three All-Americans in 2014, including Jennifer Hamson, Alexa Gray and Amy Boswell. In 2012, Olmstead led the Cougars to their first conference title since 2005 and best season record (28-4) since 1998. Olmstead and the Cougars hosted the first two rounds of the 2012 NCAA tournament before losing in the round of 16 to No. 5 seeded Oregon, who went on to play in the natty against Texas. In 2011, Olmstead's first year as head coach and BYU's first year in the WCC, he led the team to a 21-9 record, its first season with 20 or more wins since 2007.



12 STAFF PROFILES







Director of Operations Aubrey Rushing

Oversees daily operations and administration for the BYU Men's Volleyball Program including:

- Event management liaison
- Apparel and equipment liaison
- Travel
- Statistician
- Video and compliance coordination
- Alumni relations
- Community support
- Incoming Freshmen matriculation
- Social media and academic liaison

Education: Bachelor of Science (Southern Utah University)

Hometown: Greenville, North Carolina Personal: Daughter of BYU Men's Volleyball Alumnus, Chris Rushing and BYU Swim Alumnus, Jeannine Rushing

Assistant Coach Devin Young

Former Cougar Devin Young joined the BYU men's volleyball team as an assistant coach ahead of the 2019 season. Young played middle blocker for the Cougars from 2008, 2011-14.

As a player, Young helped the Cougars win the 2013 and 2014 Mountain Pacific Sports Federation regular-season and tournament titles. BYU played in the NCAA tournament both years and advanced to the national champion-ship match in 2013.

Young was named to the AII-MPSF Second Team as a senior and made the MPSF AII-Tournament Team in both 2013 and 2014. During his career, he averaged 1.38 kills per set as well as 1.09 blocks per set.

After graduating from BYU with a degree in business management, Young moved to Wisconsin where he stayed close to volleyball by coaching high school and club teams. In 2017, he returned to Utah to work for VolleyMetrics, a volleyball analytics company, where he worked with Division I volleyball coaches from across the country.

Young served a mission in Long Beach, California, after redshirting during the 2008 season. He hails from McMurray, Pennsylvania, and is married to Marie. The couple have three children.

Assistant Coach Otavio Souza

Souza came to BYU with three years of experience as the assistant coach for Cal's women's volleyball team, as well as two-year stints at both Saint Mary's College and Missouri Western State. Before that, he also coached at Georgetown. In Souza's first year at SMC in 2018, the Gaels finished the regular season 19-9, their best winning percentage since going 20-8 in 2010. The Gaels also went 2-0 against Pac-12 programs that season and punched their first ticket to the NCAA Tournament since 2012.

Souza wore a BYU jersey from 2009-2011, starting in 22 matches during his senior year, while collecting 119 kills, 94 blocks, 35 digs, 16 assists and seven service aces, with a .431 hitting percentage.

"Playing volleyball in the Smith Fieldhouse in front of thousands of fans at BYU is where I created great memories as a student-athlete," Souza said. "Our program has been competitive for many years. Coming back now as a coach is something really special for me to be a part of."

A Florianópolis, Brazil native, Souza went on to play professionally for Itajai Pro-Volei and Florianopolis Voleibol in Brazil, along with the Florida Wave.

Souza debuted as an assitant coach on January 6th, 2023 for Brigham Young University.

BYU MEN'S VOLLEYBALL RECORD BOOK Updated as of April 15, 2024

EORI HATTOMAL RUNNER-UP

2017 NATIONAL RUNNER-UP

ROIS NATIONAL RUNNER-U

Y

2014 NATIONA

Ŷ

2003 NATIONA

216

ONLIS.

NATIONAL CHAMPION © 2001

NATIONA CHAMPIO



Individual Single Match Records - RSE*

KILLS		(most to	10th most)
No.	Name	Opponent	Date
35	Ben Patch	at UC Irvine	3/1/13
33	Mike Wall	vs. Stanford	4/20/02
32	Ben Patch	vs. UCSB	4/21/16
32	Yosleyder	Cala at UC Irvine	3/10/06
31	Gabi G. Fer	nandez at Concordia	3/28/19
31	Mike Wall	at UCLA	2/23/02
30	Jonathan A	Alleman at Stanford	1/17/03
30	Mike Wall	vs. Pacific	1/19/02
30	Mike Wall	vs. Lewis	1/27/01
30	Davide Gar	rdini vs. UCLA	4/16/22
29	Taylor San	der at USC	3/4/11
29	Mike Wall a	at Pepperdine	3/3/01
<u>29</u>	Davide Gar	rdini vs GCU	2/26/22

		•	
No.	Name C)pponent	Date
24	Ivan Perez v	vs. Stanford	2/23/08
23	Victor Batista	a at UC Santa Barbara	1/21/05
22	Ben Patch a	at Hawaii	3/2/16
22	Ivan Perez v	vs. Long Beach State	3/10/06
21	Joe Hillman	at CSUN	1/16/04
20	Taylor Sande	er (twice)	
20	Yosleyder Ca	la vs. Pepperdine	2/4/06
20		essoa vs. Stanford	2/21/04
20	Mike Wall (tv	wice)	
20	Joaquin Aco	sta vs. UCSB	3/29/02

KILLS IN I	OUR SETS (most to a	8th most)
No.	Name Opponent	Date
30	Mike Wall vs. Pacific	1/19/02
27	Taylor Sander vs. Stanford (N)	4/26/12
27	Andrew Stewart vs. USC	3/19/10
26	Robb Stowell	
26	Ivan Perez at Long Beach State	3/21/08
26	Yosleyder Cala vs. Hawaii	2/21/08
26	Joe Hillman vs. Pepperdine	3/13/04
25	Gabi Garcia Fernandez vs. USC	2/16/19
25	Davide Gardini at UCSB	2/19/22
25	Ben Patch at Loyola Chicago	1/7/17

TOTAL ATTEMPTS (most to 6th most)			
No.	Name Opponent	Date	
72	Gabi G. Fernandez at Concordia	3/28/19	
64	Ben Patch at UC Irvine	3/1/13	
58	Taylor Sander (two times)		
58	Ivan Perez at UC Irvine	2/15/08	
57	Mike Wall at UCLA	2/23/02	
56	Taylor Sander vs. Stanford (N)	5/1/14	
56	Davide Gardini at Stanford	4/9/22	
55	Taylor Sander (two times)		
54	Taylor Sander vs. Stanford	2/23/13	

54	Yosleyder Cala at UC Irvine	3/10/06
54	Mike Wall (two times)	

TOTAL ATTEMPTS IN THREE SETS (most to 6th most)			
No.	Name Opponent	Date	
42	Victor Batista vs. Lewis (N)	1/5/05	
41	Ivan Perez vs. Long Beach State	3/25/05	
40	Yosleyder Cala vs. Pepperdine	2/4/06	
<u>39</u>	Taylor Sander vs. UC Irvine (N)	5/4/13	
<u>38</u>	Ivan Perez vs. Stanford	2/23/08	
37	Jake Langlois at Pepperdine	3/11/17	
37	Matt Underwood vs. Long Beach	2/20/15	
37	Taylor Sander vs. Stanford	4/26/14	
37	Robb Stowell at Pepperdine	4/9/11	
37	Mike Wall (two times)		

KILLS IN THREE SETS (most to 6th most) TOTAL ATTEMPTS IN FOUR SETS (most to 9th most)

No.	Name	Opponent	Date
55	Taylor Sand	der (two times)	
54	Mike Wall	vs. Pacific	1/19/02
51	Ben Patch	at Loyola Chicago	1/7/17
49	Gabi Garcia	a Fernandez vs. USC	2/16/19
48	Ivan Perez	at Long Beach State	1/11/14
48	Andrew Stu	uart vs. USC	3/19/10
47	Gabi G. Fer	nandez vs. UC Irvine	3/19/19
47	Taylor Sand	der vs. Long Beach	1/11/14
46	Gabi Garcia	a Fernandez (twice)	
46	Robb Stow	ell vs. Penn State (N)	3/12/10
46	Joe Hillmai	n vs. Pepperdine	3/13/04

HITTING PERCENTAGE: MINIMUM OF 10 KILLS (1st-10th)

Percentage	Name	Date
.923 (12-0-13)	Michael Burke	4/15/04
.909 (10-0-11)	Aaron Ferre	2/26/04
.905 (19-0-21)	Yosleyder Cala	3/3/07
.857 (12-0-14)	Felipe de Brito Ferreira	3/9/19
.857 (12-0-14)	Yosleyder Cala	3/3/06
.857 (12-0-14)	Jonathan Alleman	3/27/04
.846 (11-0-13)	Russell Holmes	3/13/08
.846 (11-0-13)	Chris Gorny	3/24/07
.846 (11-0-13)	Russ Lavaja	1/12/03
.842 (16-0-19)	Trent Sorensen	3/24/07

HITTING PERCENTAGE: MINIMUM OF 13 KILLS (1st-10th)

	•	
Percentage	Name	Date
.905 (19-0-21)	Yosleyder Cala	3/3/07
.857 (18-0-21)	Jonathan Alleman	3/27/04
.842 (16-0-19)	Trent Sorensen	3/24/07
.833 (15-0-18	Gabi Garcia Fernandez	3/12/21
.800 (13-1-15)	Russell Holmes	3/4/06
.789 (15-0-19)	Yosleyder Cala	1/12/07
.783 (18-0-23)	Victor Batista	3/12/04.
765 (13-0-17)	Taylor Evans	2/16/06

765 (14-1-18)	Joaquin Acosta	3/8/02
.765 (17-1-21)	Taylor Sander	3/30/13
<u>.750 (13-1-16)</u>	Davide Gardini	1/10/20

HITTING PERCENTAGE: MINIMUM OF 15 KILLS (1st-10th)

	•	
Percentage	Name	Date
.905 (19-0-21)	Yosleyder Cala	3/3/07
.857 (18-0-21)	Jonathan Alleman	3/27/04
.842 (16-0-19)	Trent Sorensen	3/24/07
.833 (15-0-18)	Gabi Garcia Fernandez	2/12/21
.789 (15-0-19)	Yosleyder Cala	1/12/07
.783 (18-0-23)	Victor Batista	3/12/04
.765 (17-1-21)	Taylor Sander	3/30/13
.750 (16-1-20)	Taylor Sander (two time	es)
.750 (18-0-24)	Luka Slabe	3/9/02
.737 (15-1-19)	Futi Tavana	3/31/11

SERVICE ACES

Rk.	No.	Name	Date
1.	9	Taylor Sander	1/18/14
2.	8	Gabi Garcia Fernandez	1/17/20
	8	Kevin Sagers	2/11/11
4.	7	Gabi Garcia Fernandez	1/4/20
	7	Taylor Evans	3/4/05
6.	6	Taylor Sander	4/6/12
	6	Yosleyder Cala	4/15/06
8.	5	Gabi G. Fernandez (3x)	
	5	Davide Gardini (2x)	
	5	Storm Fa'agata-Tufuga	2/21/18
	5	Kupono Browne	3/25/22

ASSISTS

Rk.	No.	Name	Date
1.	84	Carlos Moreno	4/20/02
2.	79	Carlos Moreno	4/26/03
3.	78	Jeremiah Larsen	1/12/02
4.	77	Carlos Moreno	3/13/04
5.	76	Carlos Moreno	4/19/03
6.	75	Hector Lebron	4/14/01
7.	74	Carlos Moreno	2/23/02
8.	73	Yamil Perez	3/21/09
	73	Carlos Moreno	1/30/04
10.	72	Reed Chilton	2/19/10
	72	Yamil Perez	2/3/07

TOTAL BLOCKS

Rk.	No.	Name	Date
1.	15	Futi Tavana	4/21/12
	15	Futi Tavana	3/27/10
3.	14	Futi Tavana	3/16/12
4.	13	Felipe de Brito Ferreira	3/16/19
	13	Michael Hatch	4/24/14
	13	Otavio Souza	1/7/11

14 RECORD BOOK

BLOCK SOLOS

Rk.	No.	Name	Date
1.	4	Jeff Robinson	4/20/02
	4	Russ Lavaja	4/26/03
	4	Russell Holmes	1/12/02
	4	Russell Holmes	3/13/04
5.	3	Miki Jauhiainen	2/27/21
	3	Felipe de Brito Ferreira	4/19/03
	3	Joseph Grosh	4/14/01
	3	Robb Stowell	2/23/02
	3	Futi Tavana	3/21/09
	3	Russ Lavaja	1/30/04
	3	Teon Taylor	3/4/23

BLOCK ASSISTS

Rk.	No.	Name	Date
1.	14	Futi Tavana	3/27/10
2.	13	Michael Hatch	4/24/14
	13	Futi Tavana (3x)	
	13	Otavio Souza	1/7/11
	13	Andrew Stewart	4/16/10
	13	Scott Bunker	4/14/01
	13	Teon Taylor	1/27/23
7.	12	Felipe de Brito Ferreira	3/16/19
8.	11	Michael Hatch	4/1/16
	11	Russ Lavaj	2/24/12

DIGS

2.00			
Rk.	No.	Name	Date
1.	21	Joel Silva	4/3/08
2.	20	Robb Stowell	2/19/10
3.	19	Joel Silva	3/19/10
4.	18	Jaylen Reyes	3/7/15
5.	17	Jaylen Reyes	4/25/15
	17	Andrew Stewart	2/4/10
	17	Joel Silva	1/23/10
8.	16	Tim Dobbert	3/24/17
	16	Javlen Reves (2x)	

Individual Single Season Records – RSE*

SETS PLAYED

Rank	No.	Name	Year
1.	125	Shawn Olmstead	2004
	125	Jonathan Alleman	2004
3.	122	Fernando Pessoa	2004
4.	121	Carlos Moreno	2004
5.	118	Andrew Stewart	2010
	118	Joe Hillman	2004
	118	Josue Rivera	2012
	118	Russ Lavaja	2012
KILLS			
Rank	No.	Name	Year
1.	534	Mike Wall	2002

2.	506	Taylor Sander	2014
3.	492	Fernando Pessoa	2004
4.	463	Andrew Stewart	2010
5.	461	Taylor Sander	2013

KILLS PER SET

No.	Name	Year
4.90	Mike Wall	2002
4.89	Taylor Sander	2012
4.60	Taylor Sander	2014
4.41	Mike Wall	2001
4.32	Ben Patch	2016
	4.90 4.89 4.60 4.41	4.90Mike Wall4.89Taylor Sander4.60Taylor Sander4.41Mike Wall

TOTAL ATTEMPTS

Rank	No.	Name	Year
1.	1,021	Taylor Sander	2014
2.	1,020	Mike Wall	2002
3.	976	Andrew Stewart	2010
4.	947	Taylor Sander	2013
5.	901	Ivan Perez	2008

HITTING PERCENTAGE (MIN. 250 ATTEMPTS)

Rank	Name	Percentage	Year
1.	Matt Olsen	.524 (163-22-269)	2001
2.	Price Jarman	.508 (153-25-252)	2016
3.	Michael Burke	.506 (196-32-324)	2004
4.	Price Jarman	.464 (138-21-252)	2017
5.	Michael Burke	.460 (270-52-474)	2005

HITTING PERCENTAGE (MIN. 500 ATTEMPTS)

<u>Rk. Name</u>	Percentage	Year
1. Michael Burke	.458 (302-57-535)	2003
2. Russell Holmes	.450 (301-65-520)	2008
3. Brenden Sander	.395 (335-82-641)	2016
3. Taylor Sander	.395 (435-114-812)	2012
5. Futi Tavana	.386 (255-60-505)	2009

HITTING PERCENTAGE (MIN. 750 ATTEMPTS)

Rk.Name	Percentage	Year
<u>1. Taylor Sander</u>	.395 (435-114-812)	2012
2. Ben Patch	.379 (402-113-763)	2016
3. Joaquin Acosta	.370 (427-128-808)	2002
4. Jonathan Alleman	.365 (440-145-808)	2003
<u>5. Fernando Pessoa</u>	.360 (492-176-878)	2004

SERVICE ACES

Rank	No.	Name	Year
1.	56	Gabi Garcia Fernandez	2020
<u>2.</u>	55	Taylor Sander	2014
3.	52	Jake Langlois	2017
4.	51	Gabi Garcia Fernandez	2018
	51	Rafael Paal	2003
6.	44	Taylor Sander	2012
7.	42	Taylor Sander	2013

TOTAL BLOCKS

Rank	No.	Name	Year
1.	172	Russell Holmes	2008
2.	169	Futi Tavana	2009
3.	168	Russ Lavaja	2012
4.	165	Russ Lavaja	2010
5.	162	Scott Bunker	2001

SOLO BLOCKS

Rank	No.	Name	Year
1.	28	Russell Holmes	2007
2.	20	Michael Burke	2005
	20	Scott Bunker	2001
4.	19	Rob Neilson	2005
5.	17	Russ Lavaja	2010

BLOCK ASSISTS

Rank	No.	Name	Year
1.	157	Russ Lavaja	2012
	157	Russell Holmes	2008
3.	153	Futi Tavana	2009
4.	148	Russ Lavaja	2010
5.	144	Michael Hatch	2016
	144	Futi Tavana	2011

ASSISTS

No.	Name	Year
1,689	Carlos Moreno	2004
1,567	Carlos Moreno	2002
1,467	Rob Neilson	2005
1,372	Carlos Moreno	2002
1,252	Yamil Perez	2007
	1,689 1,567 1,467 1,372	1,689 Carlos Moreno 1,567 Carlos Moreno 1,467 Rob Neilson 1,372 Carlos Moreno

DIGS

Rank	No.	Name	Year
1.	249	Joel Silva	2009
	249	Joel Silva	2008
<u>3.</u>	236	Ivan Perez	2008
4.	230	Shawn Olmstead	2004
5.	224	Jaylen Reyes	2015
6.	223	Joel Silva	2010
7.	223	Andrew Stewart	2010
8.	208	Joel Silva	2007
9.	206	Brian Rowley	2005
10.	199	Jaylen Reyes	2014

*Beginning in 2001, the NCAA men's volleyball rules committee adopted the international scoring method for all men's volleyball matches. Using the rally-scoring method, the first team to 25 points is considered the winner of a set. The first team to win three sets is considered the match winner. (RSE= rally scoring era)

RECORD BOOK

Team Single Match Records - RSE*

KILLS		
Rank. #	Name	Year
<u>1. 91</u>	vs. Stanford	4/20/02
<u>2. 89</u>	at UCLA	2/23/02
3.87	vs. Stanford	1/12/02
4.87	at Pepperdine	4/26/03
5.84	vs. UCSB	3/28/08
84	vs. Hawai'i	2/23/07
84	vs. Pepperdine	2004
84	at Pacific	2001

TOTAL ATTEMPTS

Rank	No.	Name	Year
1.	191	at Pepperdine	4/26/08
2.	186	at UC Irvine	2/15/08
3.	185	at Long Beach State	1/30/04
4.	179	vs. UCSB	3/28/08
	179	at UCLA	2/23/02

HITTING PERCENTAGE

Rank	Pct.	Name	Year
1.	.655	at USC	1/31/01
2.	.603	at Hawai'i	3/5/20
3.	.573	at UCSD	2/16/06
4.	.571	at USC	3/3/07
	.556	vs. USC	4/8/16

SERVICE ACES

Rank	No.	Name	Year
1.	16	vs. Penn State	5/1/03
2.	15	at UCSD	1/18/14
2.	15	at Pepperdine	3/25/22
4.	13	at CSUN	4/1/05
	13	at UCSB	4/6/17

TEAM BLOCKS

Rank	No.	Name	Year
1.	24.5	vs. UCSB	3/27/10
2.	24	vs. CSUN	1/13/06
3.	23.5	at Long Beach State	4/1/10
4.	22.5	vs. UCLA	4/25/13
	22.5	at UCSD	2/11/12

ASSISTS

Rank	No.	Name	Year
1.	91	vs. Stanford	4/20/02
2.	85	at UCLA	2/23/02
3.	83	at Pepperdine	4/26/03
4.	82	vs. Hawai'i	2/23/07
	82	vs. Pepperdine	3/13/04
	82	vs. Stanford	1/12/02

DIGS

Rank	No.	Name	Year
1.	69	at Hawai'i	3/16/12
<u>2.</u>	68	at Hawai'i	4/3/08
3.	66	at UC Irvine	2/15/08
4.	65	at USC	4/25/15
<u>5.</u>	64	at UC Irvine	1/7/10

Team Single Season Records - RSE*

KILLS

Rank Amount (Year)
1
2 1,880 (2010)
3
4 1,807 (2002)
5

TOTAL ATTEMPTS

Rank	Amount (Year)
1	3,894 (2010)
2	. 3,859 (2004)
3	. 3,749 (2009)
4	. 3,650 (2008)
5	. 3,613 (2003)

HITTING PERCENTAGE

Rank Percentage (Year)
1 0.370 (2001)
2 0.361 (2004)
3 0.360(2016)
4 *0.358 (2020)
5 0.345 (2021)
6 0.343 (2007)
7 0.340 (2003)
0.340 (2002)

*2020 Season canceled due to the COVID-19 Pandemic (only 18 matches played)

SOLO BLOCKS

Rank Ai	mount (Year)
1	78 (2004)
2	70 (2000)
3	66 (2009)
4	63 (2010)
5	58 (2003)

BLOCK ASSISTS

Rank An	nount (Year)
1	. 720 (2010)
2	699 (2012)
3	. 675 (2009)
4	. 665 (2013)
5	. 648 (2013)

TOTAL BLOCKS

Rank A	mount (Year)
1	423 (2010)
2	403.5 (2009)
3	. 398.5 (2012)
4	. 381.5 (2001)
5	371 (2004)

ACES

Rank Amount (Year)
1 179 (2017)
2
3
4 152 (2013)
5149 (2014)

ASSISTS

Rank Amount (Year)
1
2 1,782 (2010)
3 1,765 (2003)
4 1,702 (2002)
51,646 (2005)

DIGS

Rank	. Amount (Year)
1	1,239 (2010)
2	1,178 (2008)
3	1,085 (2009)
4	1,084 (2012)
5	1,055 (2004)

WINS

Rank Amount (Year)
1
2
3
4
5

CONSECUTIVE WINS

Rank Amount (Year)
1
2 17 (2020)
3 15 (2017)
4 13 (2018)
Most 3-0 Wins 19 (2017)
Most 3-1 Wins 12 (2010)
Most 3-2 Wins

*Since 2001, the NCAA men's volleyball committee adopted the international scoring method for all men's volleyball matches using the rally scoring method.

BYU Career Records - Rally Scoring Era*

KILLS		(most to 9th most)
No.	Name	Years Played
1,743	Taylor Sander	2011-14
1,557	Robb Stowell	2007-12
1,494	Ivan Perez	2005-08
1,433	Mike Wall	1999-02
1,326	Gabi Garcia Fernandez	2018-2021
1,185	Davide Gardini	2019-2022
1,119	Brenden Sander	2015-18
1,088	Joaguin Acosta	2000-02
1,042	Ben Patch	2013, 16-17

KILLS PE	R GAME	(most to 7th most)
No.	Name	Years Played
4.86	Mike Wall	1999-02
4.26	Taylor Sander	2011-14
<u>3.99</u>	Ben Patch	2013, 16-17
<u>3.89</u>	Joaquin Acosta	2000-01
<u>3.82</u>	Ivan Perez	2005-08
<u>3.70</u>	Robb Stowell	2007-12
3.35	Russell Holmes	2005-08

TOTAL ATT	EMPTS	(most to 9th most)
No.	Name	Years Played
3,464	Taylor Sander	2011-14
<u>3,409</u>	Robb Stowell	2007-12
<u>2,888</u>	Ivan Perez	2005-08
<u>2,802</u>	Mike Wall	1999-02
<u>2,795</u>	Gabi Garcia Fernandez	2018-2021
<u>2,396</u>	Davide Gardini	2019-2022
<u>2,374</u>	Brenden Sander	2015-18
<u>2,162</u>	Joaquin Acosta	2000-02
<u>2,052</u>	Ben Patch	2013, 16-17

HITTING P	ERCENTAGE	(most to 11th most)
%	Name	Years Played
.494	Russell Holmes	2005-08
.470	Mike Burke	2003-05
.463	Price Jarman	2014-18
.409	Michael Hatch	2013-16
.401	Futi Tavana	2006, 09-12
.378	Victor Batista	2004-06
.350	Taylor Sander	2011-14
.348	Jonathan Alleman	2001-04
.345	Ben Patch	2013, 16-17
.340	Davide Gardini	2019-2022
.339	Mike Wall	<u> 1999-02</u>

SERVICE	ACES	(most to 10th most)
No.	Name	Years Played
182	Taylor Sander	2011-14
181	Gabi Garcia Fernandez	2018-2021
161	Brenden Sander	2015-18

110	Davide Gardini	2019-2022
<u>95</u>	Jake Langlois	2014-17
91	Ivan Perez	2005-08
90	Rafael Paal	2002-08
80	Victor Batista	2004-06
<u>79</u>	Kupono Browne	2021-present

BLOCK ASS	SISTS	(most to 10th most)
No.	Name	Years Played
565	Futi Tavana	2006, 09-12
538	Russ Lavaja	2009-13
482	Michael Hatch	2013-16
477	Russell Holmes	2005-08
357	Scott Bunker	1998-01
<u>349</u>	Price Jarman	2014-18
<u>346</u>	Michael Burke	2003-05
339	Miki Jauhiainen	2017-2021
<u>317</u>	Hector Lebron	1997-01
309	Taylor Sander	2011-14

BLOCK SO	.05	(most to 10th most)
No.	Name	Years Played
61	Russell Holmes	2005-08
60	Futi Tavana	2006-12
46	Russ Lavaja	2009-13
42	Michael Burke	2003-05
31	Scott Bunker	<u> 1998-01</u>
	Victor Batista	2004-06
	Mac Wilson	<u> 1998-01</u>
<u>28</u>	Rob Neilson	2003-06
26	Teon Taylor	2021-present
25	Carlos Moreno	2002-04
23	Gavin Julien	2020-present

TOTAL B	LOCKS	. (most to 10th most)
No.	Name	Years Played
625	Futi Tavana	2006-12
584	Russ Lavaja	2009-13
538	Russell Holmes	2005-08
500	Michael Hatch	2013-16
388	Michael Burke	2003-05
	Scott Bunker	1998-01
369	Price Jarman	2014-18
339	Victor Batista	2004-06
338	Hector Lebron	1997-01
316	Taylor Sander	2011-14
<u>312</u>	Matt Olsen	<u> 1995, 00-01</u>

BLOCKS P	ER GAME	(most to 8th most)
No.	Name	Years Played
1.76	Scott Bunker	1998-01
1.75	Mac Wilson	1998-01

Hector Lebron	1997-01
Futi Tavana	2006-12
Matt Olsen	<u>1995, 00-01</u>
Michael Hatch	2013-16
Russ Lavaja	2009-13
Michael Burke	2003-05
	Futi Tavana Matt Olsen Michael Hatch Russ Lavaja

ASSISTS .		. (most to 10th most)
No.	Name	Years Played
4,628	Carlos Moreno	2002-04
4,284	Hector Lebron	1997-01
3,282	Leo Durkin	2014-18
3,161	Yamil Perez	2006-10
3,061	Carlos Moreno	2002-04
<u>2,790</u>	Rob Neilson	2003-06
<u>2,198</u>	Joe Kauliakamoa	2008-12
<u>2,060</u>	Wil Stanley	2017-2021
<u>2,031</u>	Reed Chilton	2007-2010
1,921	Brian Congelliere	2005-08

DIGS		(most to 10th most)
No.	Name	Years Played
<u>925</u>	Joel Silva	2007-10
762	Jaylen Reyes	2012-15
672	Ivan Perez	2005-08
629	Fernando Pessoa	2001-04
616	Robb Stowell	2007-12
590	Mitchel Worthington	2017, 2020-2023
586	Taylor Sander	2011-14
498	Davide Gardini	2019-2022
490	Gabi Garcia Fernandez	2018-2021
466	Erik Sikes	2015-18
<u>449</u>	Jonathan Alleman	2001-04

SETS PLAY	/ED	(most to 11th most)
No.	Name	Years Played
431	Jaylen Reyes	2012-15
426	Russ Lavaja	2009-13
414	Russell Holmes	2005-08
412	Robb Stowell	2007-12
409	Taylor Sander	2011-14
404	Futi Tavana	2006-12
391	Ivan Perez	2005-08
384	Jon Stanley	2020-present
379	Mitchel Worthington	2017, 2020-2023
376	Fernando Pessoa	2001-04
362	Michael Hatch	2013-16

*Beginning in 2001, the NCAA men's volleyball rules committee adopted the international scoring method. Using the rally-scoring method, the first team to 25 points is considered the winner of a set. The first team to win 3 sets is considered the match winner.

RECORD BOOK

18 RECORD BOOK

BYU Program Records

Most Consecutive Winning Seasons	25
	1997-2021
Most Consecutive 20-Win Seasons	5
	2001-2005, 2010-2014
SEASON RECORDS	
Most Wins.	30 (1999: 30-1)
Fewest Losses	1 (1999: 30-1)


Best Win-Loss Percentage	0.968 (1999: 30-1)
Best Start to a Season.	
Most Overall Sweeps	
Most Consecutive 3-0 Sweeps.	
Most Losses	
Most Consecutive Losses to Start a Season	
Worst Start to Season	
Largest Margin in a Game Won	
	Jan. 26, 2006 at UCLA
	Mar. 13, 2010 at St. Francis
Largest Margin in a Game Lost	
	Feb. 12, 2005 at Pepperdine
	Apr. 14, 2006 at Hawai'i
Most Points in a Game Won	
	May. 3, 2003 vs. Lewis
Most Points in a Game Lost.	
	Feb. 11, 2012 at UC San Diego
ALL-TIME RECORDS	
Home Record (through 2023 season)	

Road Record (through 2023 season)	237-176
MPSF Record (1993-2023)	138-160
NCAA Tournament Record.	11-7
Neutral Record (through 2023 season)	. 28-23
Monday Record (though 2023 season)	8-6
Tuesday Record (though 2023 season)	14-7
Wednesday Record (though 2023 season)	. 19-17
Thursday Record (though 2023 season)	. 83-39
Friday Record (though 2023 season) 2	245-109
Saturday Record (though 2023 season)	280-112

ALL-TIME ATTENDANCE RECORDS

14,156 (Marriott Center).	Hawaii (Feb. 19. 1999)
11,513 (Marriott Center)	,
7,046 (Marriott Center)	
6,119	UCLA (Feb. 3, 2001)
6,072	UCLA (Jan. 29, 2005)
5,864	UCLA (Mar. 28, 1997)
5,834	UCLA (Feb. 26, 1999)
5,817	Stanford (Feb. 29, 2020)
5,789	
HOME ATTENDANCE RECORDS IN LAST FIVE YEA	ARS (2019-2023)
5,817	vs Stanford on February 29, 2020
5,071	vs. Ohio State on March 11, 2023
5,024	
4,692 vs	
4,572	vs. Hawaii on March 23, 2019





Newbury Park, Calif. OH | Junior | 6-7 LUKE BENSON

FRESHMAN (2022): Played in all but nine games in his true freshman season. Ended w/ 43 kills on a 0.348 clip.

SOPHOMORE (2023): 212 kills, .267 clip, 77 digs, 16 MS

HIGH SCHOOL AND PERSONAL DATA: Parents are Jennifer and Steven. He is majoring in Molecular Biology High School: Marmonte League Champions (2018, 2019) Los Angeles Daily News All-Area Player of the Year (2019) Marmonte League MVP (2019) All-County Team (2018, 2019) USA 17 Open All-Tournament Team (2019) NPHS MVP (2019) First-Team All-League (2018)

BENSON'S CAREER STATS

K	PCT.	ACES	DIGS	TB
527	0.307	44	179	82

BENSON'S INDIVIDUAL CAREER BESTS

Kills	. 26 (at Pepperdine 3/23/24)
Digs	15 vs. Stanford (4/20/23)
Service Aces	4 (twice)
Total Attempts	48 (vs UC Irvine 1/27/24)



Elgin, Illinois S | Freshman | 6-9 KYLE SAURER

TB


HIGH SCHOOL AND PERSONAL DATA: Kyle Saurer is the only true freshman on the team this season, coming from his hometown of Elgin, Illinois. Saurer was also recruited by Harvard, USC, Ball State, Pepperdine, GCU, UCSD, UC Irvine and Loyola-Chicago. His mother Kelly played volleyball at University of Wisconsin-Madison. He has three siblings: Kadeen, Kolby and Kellen.

SAURER'S CAREER STATS				
K	AST	ACES	DIGS	
_	_	_	_	



HIGH SCHOOL AND PERSONAL DATA: Tyler Herget is a sophomore transfer coming from Penn State University. In 2023, he played in eight sets for Penn State, including one ace. Before college, Tyler was a a four-year letterwinner as a setter and outside hitter at Darien High School from 2016-2019. He is one of six siblings, including Todd, Tim, Rachel, Trevor and Thomas. At Penn State, Herget used to play alongside his brother Tim.

HERGET'S CAREER STATS



MEDICAL REDSHIRT YEAR: 2019

FRESHMAN (2020): The 2020 season was canceled early due to COVID-19. But, Stanley played in 16 of the 18 mathces, 53 sets, primarily as the team's service specialist. Stanley recorded six aces on the season and only had seven service errors. He served in his first career match against No. 15 Penn State (1/10). Recorded a career-high two aces against No. 3 UCSB (1/31).

SOPHOMORE (2021): Played in 49 sets across 23 matches, with three service aces. Went on a service run to help BYU win the NCAA Semifinal match against Lewis.

JUNIOR (2022): Played in 95 sets, tallying 25 digs, 10 aces and 20.5 points. Achieved a career-high of six kills against Mount Olive (1/29). At the 2022 Y Awards, Stanley received the Dale R. McCann Spirit of Sport Award.

This award is given to a male athlete whose participation best exemplifies the true spirit of sport in athletics and life.

SENIOR (2023): Played in a career-high of 96 in 2023. Recorded five service aces, five assists and 10 digs. With an extra year of eligibility due to the COVID-19 pandemic, Stanley will play for the Cougars in his fifth and final season during 2024.

HIGH SCHOOL AND PERSONAL DATA: Brother Wil played on the BYU men's volleyball team (they played together from 2019-2021). Brother Clay played in the Olympics for Team USA. Father, Jon, played basketball and volleyball at BYU. Mom is Tamie. Has six brothers and four sisters. In high school, Stanley was named Player of the Year as a senior. Picked up six UC16 awards. Named a captain all four years. Named Fab15 as a junior (13th) and senior (4th). Played for the Outrigger Canoe Club in high school as well. Named to the Aloha Region Team. Helped his team finish second in U21.

STANLEY'S CAREER STATS

SETS	AST.	ACES	DIGS	KILLS
384	20	33	81	54

STANLEY'S INDIVIDUAL MATCH CAREER BESTS

Service Aces	2 (four times)
Kills	6 vs. Mount Olive (1/29/22)
Digs	8 vs. Pepperdine (4/20/22)
Assists	2 (twice)
Blocks	4 at Lewis (1/13/24)



HIGH SCHOOL AND PERSONAL DATA: Tyler Watts is a sophomore transfer from Benedictine University Mesa. He has four siblings: Jessica, Ashley, Kyle and Kelsey. His parents are David and Lori. His father David played football at BYU. Before BYU, Watts was named AVCA NAIA First Team All-American in 2023 at Benedictine University Mesa as a freshman.

WATTS	' CAREER ST	ATS		
К	AST	ACES	DIGS	TB
-	-	-	-	-



REDSHIRT YEAR: 2022

FRESHMAN YEAR (2023): Recorded four digs and appeared in 28 sets.

HIGH SCHOOL AND PERSONAL DATA: Parents are David and Becky Fife. He is the second oldest of seven children. His father played for BYU baseball and his mother was a BYU cheerleader. Majoring in Biology (Pre-Med) In high school, Fife was First Team All-Region in Nevada (2019). High School State champions (2019). All-State Academic (2018, 2019). Played for Vegas United Volleyball Club. Fife served a mission for The Church of Jesus Christ of Latter-day Saints in Brazil and California.

FIFE'S CAREER STATS

DIGS	AST.	SETS	
103	27	97	



FRESHMAN YEAR (2022): Haine started in a total of four matches and played in 19 sets. He had a career-high of 58 assists against Stanford on April 9th. Haine's 58 assists are tied with Sławiński for the most from the 2022 season.

SOPHOMORE YEAR (2023): Started in eight games, playing in 31 total sets. 2023 individual team-high of 53 assists against Concordia on 2/25. Recorded 295 sets and 51 digs.

HIGH SCHOOL AND PERSONAL DATA: Parents are Marc and Kim. Haine comes from long line of collegiate volleyball players. His grandfather, Thomas Haine, played volleyball at San Jose State. His father, Marc, played volleyball at SDSU and his mother, Kim, played at UCI. His uncle, Thomas Haine, played for BYU. Currently, his sister, Aria McComber, plays on the BYU women's volleyball. McComber was a starter for the BYU women's volleyball team in 2022. In high school, Haine was named the Most Inspirational Player on Varsity in 2021. He was a State Varsity Champion in both 2019 and 2021. Hawaii State High School Beach Champions in 2019. Aloha Region Junior Beach Champions in 2019. Dukes OceanFest Junior Beach Doubles Champions in 2019. No. 1 in the USA division for BJNC (2018). AVP AVP First National Champions (2017, beach volleyball).

HAINE'S CAREER STATS

К	AST.	ACES	DIGS	TB
16	603	4	100	31

HAINE'S INDIVIDUAL MATCH CAREER BESTS

Kills	2 vs. Pepperdine (4/20/22)
Assists	58 vs. Stanford (4/9/22)
Digs	14 vs CUI (2/25/23)
Blocks	. 5 vs Pepperdine (4/20/22)



REDSHIRT YEAR: 2023

HIGH SCHOOL AND PERSONAL DATA: Caleb Sorenson is a middle blocker from Illinois. He was also recruited by Loyola Chicago, Ball State and Lewis. In high school, Sorenson was DuKane All-Conference in 2019, DuKane Conference Champions in 2019 and Academic All-Conference in 2019. After high school, he chose to serve a mission for The Church of Jesus Christ of Latter-day Saints. He served in three different places throughout his entire service: Pennsylvania (2020-2021), Ukraine (2021-2022) and Germany (2022). In school, he is studying chemical engineering, and finished 2023 with a perfect 4.0 GPA. Parents are Ann and Ken. His father Ken played basketball at Jacksonville State University.

SORENSON'S CAREER STATS

К	AST	ACES	DIGS	TB
1	-	1	-	-



REDSHIRT/COVID YEAR: 2020

FRESHMAN YEAR (2021): Played in 11 sets across eight matches. Had his first career start, seven total blocks.

SOPHOMORE (2022): Played in 24 matches and 95 sets. Had 106 kills, 78 blocks, 18 digs and five aces. Boasted a career-high of 12 kills against the University of Mount Olive (1/29).

JUNIOR (2023): 2023 All-MPSF Honorable Mention. Led all middle blockers in kills for BYU with 114 on a .433 hitting percentage. Totaled 11 solo blocks and 67 blocks assists for a total of 78 blocks. Played in all 47 sets through 12 conference matches for the Cougars.

HIGH SCHOOL AND PERSONAL DATA: Parents are Ula and Reggie Julien. Has one younger sibling. Majoring in Public Health - Health Science. Julien can speak Polish. In high school, he was named to the 2018 USA Volleyball Youth National Training Team and 2019 USA Volleyball Youth National Training Team. Competed at the 2019 World Championships with the USA Volleyball Youth National Training Team. On his club team in high school, Julien was a two-time member of the Junior Olympics All-Tournament Team (2017, 2019). Finished third place at the Junior Olympics in 2016 and 2017. Took fifth at the Junior Olympics in 2019.

JULIEN'S CAREER STATS

K	BS	BA	PCT.	TB	
339	23	214	0.408	237	

JULIEN'S INDIVIDUAL MATCH CAREER BESTS

Kills 12 vs. University of Mount Olive (1/29/22)
Block Assists 9 (twice: 4/20/22 and 3/23/24)
Solo blocks 2 (four times)
Total Blocks 11 at Pepperdine (3/23/24)
Service Aces 3 vs. Ball State (3/2/23)
Hitting Percentage (min. 10 kills) 0.69 (2/12/22)
Digs 4 vs. Fairleigh Dickinson (1/21/23)
Points 16.5 vs. Mount Olive (1/29/22)



Las Vegas, Nevada OH | Sophomore | 6-4 ARFD BRADY

REDSHIRT YEAR: 2022

FRESHMAN (2023): Recorded three kills while appearing in one set.

HIGH SCHOOL AND PERSONAL DATA: Parents are Travis and Laura Brady. Majoring in Finance. Plays the guitar and cello. In high school, brady was a Nevada State champion in 2017 and 2019. He was named First Team All-State in 2019, First Team All-Region in 2019, First Team All-Region in 2018, Second Team All-State in 2018.

MISSION FOR THE CHURCH OF JESUS CHRIST OF LAT-TER-DAY SAINTS (2019-2021): México, Tuxtla Gutiérrez

BRADY'S CAREER STATS





JUNIOR (2023): Started in 17 games and played in 93 total sets. Led the team in aces with 30. Finished with 204 kills, 66 digs and 45 digs. 2023 MPSF All-Academic team. Named Off the Block's National Opposite of the Week (April 3, 2023).

HIGH SCHOOL AND PERSONAL DATA: Parents are Dave and Vanessa. Browne is a transfer from Stanford University and has been active on the roster since the 2022 season. During his freshman year at Stanford, he was recognized as a member of the Off the Block Freshmen All-American Team. In high school, he finished No. 1 in the Interscholastic League of Honolulu (2019). He was also ranked second in the Hawaii High School Athletic Association State Tournament in 2019. Browne was No. 3 in the Hawaii All-State Fab 15 (2019). He received the OC16 Spectrum Impact Player award on two occasions (2019). And he was a runner-up in the Interscholastic League of Honolulu (2018).

BROWNF'S CARFFR STATS

	DROWNE D CAREER DIAID					
Κ	PCT.	ACES	DIGS	TB		
606	0.249	79	253	124		

BROWNE'S INDIVIDUAL MATCH CAREER BESTS

Kills	26 at Stanford (3/8/24)
Service aces	5 (twice: 3/25/22 and 4/6/24)
Total Attempts	50 at USC (4/6/24)
Digs	13 at Pepperdine (3/23/24)
Total Blocks	7 vs FDU (1/20/23)
Assists	2 (four times)
Points	28 at Stanford (3/8/24)
Hitting % (min. 10 kills).	0.522 vs Lewis (1/7/23)



FRESHMAN YEAR (2021): Did not see action.

HIGH SCHOOL AND PERSONAL DATA: Little is back on the BYU men's volleyball team after serving a two-year mission for The Church of Jesus Christ of Latter-day Saints in the Arkansas Bentonville Mission from 2021-2023. Little is one of three siblings, including sister Claire and brother Scott. His sister, Claire Little, is currently a freshman on the BYU women's volleyball roster listed as an outside hitter. Before BYU, Little was an All-League First Team for three years in a row. He was also named to the 2018 All-CIF Team Division 5 in high school.

LITTLE'S CAREE

	J CAREER JI	AI J		
Κ	AST	ACES	DIGS	TB
8	0	11	5	0



FRESHMAN YEAR (2023): Recorded three kills, four digs and one assist.

HIGH SCHOOL AND PERSONAL DATA: Adam joined the BYU men's volleyball roster in December 2022, as he had just graduated from high school in Brazil a couple days prior. Before BYU, Alfredo was named a State Champion in 2017 and 2019. He was his team's MVP in 2021. He also earned 7th place at the World Championship U19.

ADAM'S CADEED STATS

AVALI	J CAREER JI	AI J	
Κ	AST.	DIGS	TA
4	20	60	11

ADAM'S INDIVIDUAL MAT	CH CAREER BESTS
Kills	2 vs. FDU (1/21/23)
Digs	. 15 at Loyola Chicago (1/11/24)



REDSHIRT YEAR: 2022

FRESHMAN (2023): Recorded one kill and one assist while appearing in two sets.

HIGH SCHOOL AND PERSONAL DATA: Parents are Jesse and Amy Gant. Both of his parents played for BYU Volleyball. Oldest of five children. Enjoys art and writing novels in his free time. In high school, he earned BJNC Third Place in 2019. Was the MVP of Laguna Hills High School volleyball team in 2018 and 2019. Scholar Athlete of the year (2019).

MISSION FOR THE CHURCH OF JESUS CHRIST OF LATTER-

DAY SAINTS (2019-2021): China Hong Kong Mission, Hawaii Honolulu Mission and Four Corners Mission.

GANT'S	CAREER ST/	ATS .		
DIGS	SETS	TB	ACES	K
2	18	18	1	17
GANT'S	INDIVIDUA	L MATCH C	AREER BESTS	
Kills			7 at US	C (4/6/24)
Total Blo	ocks		9 at US	C (4/6/24)



Las Vegas, Nevada S | Sophomore | 6-4 COOPER JARMAN

FRESHMAN YEAR (2023): Did not see action.

HIGH SCHOOL AND PERSONAL DATA: Cooper Jarman is a setter from Las Vegas, Nevada. In high school, Jarman made it to the State Championship and was named First Team All-Region and First Team All-State in 2019. His parents are Kaleen and Dix Jarman. His older brother, Price, played volleyball for Brigham Young University from 2014-2018 who was a two-time All-American. His father Dix also played golf at BYU.

MISSION FOR THE CHURCH OF JESUS CHRIST OF LAT-TER-DAY SAINTS (2020-2022): Anaheim California and Johannesburg, South Africa

JARM	AN'S CAREER	STATS	
К	AST	DIGS	SETS PLAYED
-	-	-	-
			21
(P		Encinitas, California OH Sophomore 6-8
			TEON TAYLOR

REDSHIRT YEAR: 2021

FRESHMAN YEAR (2022): Started in 14 matches and

played in 63 sets. Tallied 59 blocks, 34 kills and 16 digs. Taylor was added to the MPSF All-Freshman Team. He was also named to the 2022 MPSF men's volleyball all-academic scholar athletes team, finishing the school year with a 3.71 GPA in biology. His 10 blocks against UCLA was a team-high for the season. Taylor was named to the 2022 MPSF All-Freshman Team.

SOPHOMORE YEAR (2023): Finalist for Off the Block's 2023 Blocker of the Year. MPSF Defensive Player of the Week (three times). In the 2023 regular season, Taylor led the nation in blocks, with 135 total blocks.Career-high of 14 solo blocks as well as 121 block assists in 2023. Held the 2023 NCAA season single-match high for most block assists in a match with 13 against UC Irvine in January.


HIGH SCHOOL AND PERSONAL DATA: Parents are Jamel and Wendy. Taylor has four sisters. He is currently majoring in Biologly. In high school, Taylor was named the Nevada Volleyball Player of the Year in 2018. He was All-Tournament at the La Jolla Beach Cities Invitational in 2018. He was also All-Tournament at the Las Vegas Invitational in 2018. Taylor is married to Abby Taylor who played for the BYU women's volleyball team as a setter in 2022.

MISSION FOR THE CHURCH OF JESUS CHRIST OF LAT-TER-DAY SAINTS (2018-2020): California Santa Rosa Mission

TAYLO	R'S CAREER	STATS		
К	BS	BA	TOTAL BLOCKS	PCT.
233	26	239	265	0.428

TAYLOR'S INDIVIDUAL MATCH CAREER BESTS

Kills	9 (three times)
Total Blocks	13 vs UC Irvine (1/27/23)
Solo blocks	3 vs GCU (3/4/23)







San Diego, California OH | Sophomore | 6-3 JACK SUTTON

HIGH SCHOOL AND PERSONAL DATA: Sutton has three siblings: Robbie, Randy and Michael. His brother Robert, used to play for the BYU men's volleyball team from 2013-2016 as a setter. Before BYU, he was a three-year men's volleyball varsity player in high school at Rancho Bernardo High School. Some of his other high school accolades include: San Diego High School Beach Volleyball Champions (2019), Seaside Volleyball Club (2016-2018), achieved a 4.0 in High School (Scholar-Athlete), high school varsity basketball and All-League Honorable Mention in Avocado League (2019).

SUTTON'S CAREER STATS



REDSHIRT YEAR: 2021

FRESHMAN YEAR (2022): Ramanis started in 23 matches and played in 89 sets. Tallied 308 points, 255 kills, 101 digs and 49 blocks. He was named to the MPSF All-Freshman Team.

SOPHOMORE YEAR (2023): Led the team in kills with 313. Started in 24 games, playing in 96 total sets. Tallied 135 digs, 51 blocks and 24 assists. 2023 All-MPSF First Team. 2023 AVCA Honorable Mention All-American.

HIGH SCHOOL AND PERSONAL DATA: His parents are Laura and Ervin. Has one sister named Marlena who played volleyball for University of Redlands. At his high school, Northgate High School, Ramanis was a twotime league MVP. Ramanis is also fluent in Latvian.

RAMAN	IS' CAREER	STATS		
K	AST.	ACES	DIGS	PCT.
792	52	70	341	0.279

RAMANIS' INDIVIDUAL MATCH CAREER BESTS

Kills	23 vs. Mount Olive (1/27/22)
Assists	3 (two times)
Digs	13 at Stanford (3/8/24)
Total Blocks	5 (four times)
Service Aces 5	(twice: 1/27/24 and 4/6/24)




FRESHMAN YEAR (2023): Did not see action.

HIGH SCHOOL AND PERSONAL DATA: Brigham Spilsbury is an outside hitter from Arizona. In high school, he won a championship title with his Arizona club team in 2019. He was also named to the 2019 All-State First Team. Spilsbury led the state in kills in 2018-2019. He is a two-time All-Region First Team member and was named to the 2020 AVCA All-America Watch List. He has six sisters. Parents are Julie and Jeremy.

MISSION FOR THE CHURCH OF JESUS CHRIST OF LAT-TER-DAY SAINTS (2020-2022): Denver Colorado North Mission, Spanish speaking

SPILSBURY'S CAREER STATS



24 NEWCOMERS

Name	Position	Class	Height	Hometown	Previous School
Tyler Herget	S	So.	6-2	Darien, CT	Penn State University
lan Little	OPP	So.	6-5	Temecula, CA	Temecula Valley High School
Kyle Saurer	S	Fr.	6-9	Elgin, IL	Elgin Academy
Jack Sutton	OH	So.	6-3	San Diego, CA	Rancho Bernardo HS
Tyler Watts	MB	So.	6-7	Gilbert, AZ	Benedictine University Mesa

TYLER HERGET

Tyler Herget is a sophomore transfer coming from Penn State University. Before college, Tyler was a a four-year letterwinner as a setter and outside hitter at Darien High School from 2016-2019. He also won the 2019 FCIAC title with his club team Blue Wave. In the FCIAC tournament, he was named finals MVP after a 22-kill, 10-ace performance in the championship match. Herget also finished as a runner-up in the 2019 Connecticut state tournament with a 24-2 overall record on the season. Besides volleyball, Herget played four years of football at Darien as a wide receiver and defensive back. After high school. Herget served a two-year mission in Argentina for the Church of Jesus Christ of Latter-day Saints from 2019-2021. He is one of six siblings, including Todd, Tim, Rachel, Trevor and Thomas. At Penn State, Herget used to play alongside his brother Tim. One fun fact about Herget is that he can speak Spanish. Herget is one of four setters on the team this season, including Noa Haine, Kyle Sauer and Cooper Jarman.

IAN LITTLE

Ian Little is a sophomore out of Temecula, California. Little was previously on the BYU men's volleyball roster in 2021 as a freshman. After his first year on the team, Little decided to serve a mission for The Church of Jesus Christ of Latter-day Saints. He got called to serve in the Arkansas Bentonville Mission and served from 2021-2023. Little is one of three siblings, including sister Claire and brother Scott. His sister, Claire Little, is currently a freshman on the BYU women's volleyball roster listed as an outside hitter. Before BYU, Little was an All-League First Team for three years in a row. He was also named to the 2018 All-CIF Team Division 5 in high school. Little is listed as one of the two opposite hitters on this year's roster, including Kupono Browne. Little is majoring in mechanical engineering at BYU. In his free time, he loves to play Spike Ball. This season, the BYU men's volleyball roster has 13 underclassmen listed on it, and Little is one of them as a sophomore on the team.

KYLE SAURER

Kyle Saurer is the only true freshman on the team this season, coming from his hometown of Elgin, Illinois. Saurer was also recruited by Harvard, USC, Ball State, Pepperdine, GCU, UCSD, UC Irvine and Loyola-Chicago. His mother Kelly played volleyball at University of Wisconsin-Madison. He has three siblings: Kadeen, Kolby and Kelle. Before BYU, Saurer received many accolades in high school. He was a Silver Medalist in the 2022 AAU National Championships and a Bronze Medalist in the 2019 AAU Nationals. In 2023, Saurer was the AAU Boys Open National Championships and was named All-American that same year. Some of his other accolades from high school include: 2022 AAU Boys Club Nationals Championships All-Star, 2022 and 2023 JVA Boys All-National Team Honoree, Volleyball Mag "Fab 50" member, 2023 SoCal Cup: Open Championships All-Tournament, 2020 Palos Point Series "MVP", 2019 Palos Point Series "Best Setter". Besides volleyball, he was 2019 ISL All-Conference in basketball as well.

JACK SUTTON

Jack Sutton is a sophomore out of San Diego, California. He has three siblings: Robbie, Randy and Michael. His brother Robert, used to play for the BYU men's volleyball team from 2013-2016 as a setter. When he's not playing volleyball, Sutton enjoys rock climbing, surfing and traveling. Before BYU, he was a three-year men's volleyball varsity player in high school at Rancho Bernardo High School. Some of his other high school accolades include: San Diego High School Beach Volleyball Champions (2019), Seaside Volleyball Club (2016-2018), achieved a 4.0 in High School (Scholar-Athlete), high school varsity basketball and All-League Honorable Mention in Avocado League (2019). After high school, he chose to serve a mission for The Church of Jesus Christ of Latter-day Saints. He was called to serve in the Kentucky Louisville Mission, and served for two years from 2020-2022. Sutton is one of five players from California on the roster this year.

TYLER WATTS

Tyler Watts is a sophomore transfer from Benedictine University Mesa. He has four siblings: Jessica, Ashley, Kyle and Kelsey. His parents are David and Lori. His father David played football at BYU. Before BYU, Watts was named AVCA NAIA First Team All-American in 2023 at Benedictine University Mesa as a freshman. That season, he finished with 92 total blocks, a .504 clip and averaged 1.16 blocks per set. As one of the country's top blockers in the NAIA, Watts' defense helped the team earn the No. 1 seed in the NAIA Championship. In 2023, he ranked inside the top 10 in three major blocking categories. At Benedictine University Mesa, he was also named the Cal Pac Defender of the Year 2023 and was added to the Cal Pac First Team All Conference. In high school, Watts was named 2019 First Team All State, 2019 First Team All Region and a 2019 5A State Champion. He was a four-year varsity letterman in high school as well. Besides volleyball, he was All-State in basketball.



2023-24 BYU Men's Volleyball Overall Individual Statistics All games

Page 1/1 as of Apr 07, 2024

Game Records

Overall	Conference	Home	Away	Neutral
16 - 8	7 - 5	9 - 5	7 - 3	0 - 0

Team Box Score

				Attack					Set				Serve				
##	Player	SP	MP-MS	K	K/S	E	TA	PCT	Α	A/S	TA	РСТ	SA	SA/S	SE	TA	РСТ
1	Benson, Luke	81	23-20	272	3.36	84	562	.335	8	0.10	48	.167	18	0.22	71	257	.724
3	Herget, Tyler	87	23-20	16	0.18	13	60	.050	834	9.59	1737	.480	19	0.22	47	329	.857
4	Stanley, Jon	91	24-3	45	0.49	13	121	.264	7	0.08	28	.250	9	0.10	14	186	.925
6	Fife, Jackson	69	19-0	0	0.00	0	3	.000	26	0.38	94	.277	0	0.00	0	0	.000
7	Haine, Noa	33	11-4	6	0.18	2	17	.235	123	3.73	262	.469	3	0.09	10	66	.848
8	Sorenson, Caleb	3	2-0	1	0.33	0	2	.500	0	0.00	0	.000	1	0.33	0	1	1.000
9	Moser, Trent	43	13-9	115	2.67	50	252	.258	9	0.21	18	.500	5	0.12	32	116	.724
10	Julien, Gavin	89	23-23	105	1.18	20	196	.434	3	0.03	24	.125	3	0.03	11	226	.951
11	Brady, Jared	2	2-0	3	1.50	3	6	.000	0	0.00	0	.000	1	0.50	2	3	.333
13	Browne, Kupono	85	22-18	215	2.53	104	498	.223	12	0.14	47	.255	38	0.45	83	319	.740
14	Little, lan	66	20-0	8	0.12	7	19	.053	0	0.00	2	.000	11	0.17	26	105	.752
15	Adam, Bernardo	46	13-0	1	0.02	0	1	1.000	19	0.41	66	.288	0	0.00	0	0	.000
19	Gant, Ethan	16	8-2	16	1.00	3	32	.406	0	0.00	2	.000	1	0.06	3	31	.903
21	Taylor, Teon	86	23-23	104	1.21	17	181	.481	5	0.06	22	.227	1	0.01	14	211	.934
22	Sutton, Jack	2	2-0	0	0.00	0	4	.000	0	0.00	1	.000	0	0.00	1	2	.500
23	Ramanis, Miks	78	22-22	220	2.82	83	500	.274	14	0.18	73	.192	21	0.27	68	281	.758
24	Spilsbury, Brigham	1	1-0	0	0.00	0	0	.000	0	0.00	0	.000	0	0.00	0	1	1.000
BYU	•	93	24-24	1127	12.12	399	2454	.297	1060	11.40	2424	.437	131	1.41	382	2134	.821
Opp	onents	93	24-24	1070	11.51	430	2456	.261	1015	10.91	2496	.407	120	1.29	428	2005	.787

			R	eception	ns	Di	ig		Blocking				Poin	ts	
##	Player	SP	RE	TA	РСТ	DIG	DIG/S	BS	BA	TOTAL	BLK/S	BE	BHE	PTS	PTS/S
1	Benson, Luke	81	27	392	.931	84	1.04	1	34	35	0.43	3	0	308.0	3.80
3	Herget, Tyler	87	0	3	1.000	141	1.62	1	39	40	0.46	0	5	55.5	0.64
4	Stanley, Jon	91	11	109	.899	36	0.40	2	13	15	0.16	1	0	62.5	0.69
6	Fife, Jackson	69	15	287	.948	99	1.43	0	0	0	0.00	0	1	0.0	0.00
7	Haine, Noa	33	0	1	1.000	24	0.73	1	3	4	0.12	0	0	11.5	0.35
8	Sorenson, Caleb	3	0	0	.000	1	0.33	0	0	0	0.00	0	0	2.0	0.67
9	Moser, Trent	43	12	87	.862	38	0.88	1	20	21	0.49	0	0	131.0	3.05
10	Julien, Gavin	89	0	3	1.000	28	0.31	8	64	72	0.81	5	0	148.0	1.66
11	Brady, Jared	2	0	0	.000	0	0.00	0	0	0	0.00	0	0	4.0	2.00
13	Browne, Kupono	85	2	2	.000	109	1.28	1	45	46	0.54	6	1	276.5	3.25
14	Little, lan	66	0	0	.000	5	0.08	0	0	0	0.00	1	0	19.0	0.29
15	Adam, Bernardo	46	21	220	.905	56	1.22	0	0	0	0.00	0	0	1.0	0.02
19	Gant, Ethan	16	0	3	1.000	2	0.13	0	17	17	1.06	1	0	25.5	1.59
21	Taylor, Teon	86	1	5	.800	27	0.31	8	63	71	0.83	1	0	144.5	1.68
22	Sutton, Jack	2	0	0	.000	0	0.00	0	0	0	0.00	0	0	0.0	0.00
23	Ramanis, Miks	78	24	458	.948	103	1.32	3	30	33	0.42	6	1	259.0	3.32
24	Spilsbury, Brigham	1	0	0	.000	0	0.00	0	0	0	0.00	0	0	0.0	0.00
-	TEAM	-	7	-	-	-	-	-	-	-	-	-	-	-	-
BYU		93	120	1577	.924	753	8.10	26	328	190.0	2.04	24	8	1448.0	15.57
Орр	Opponents		132	1752	.925	719	7.73	29	391	224.5	2.41	60	6	1414.5	15.21



2023-24 BYU Men's Volleyball Overall Team Results All games

Page 1/1 as of Apr 07, 2024

Те	am Results	0	1	C	Carrie has ant	0	C(-	
	Date	Opponent		Score	Score-by-set				
	01/05/2024	Ball St.	W	3-0	25-19,25-21,25-20	1-0	0-0	00:02	3242
	01/06/2024	Ball St.	W	3-0	25-19,25-17,25-16	2-0	0-0	01:22	1800
	01/11/2024	at Loyola Chicago	W	3-2	19-25,26-24,25-27,25-22,15-13	3-0	0-0	02:30	489
	01/13/2024	at Lewis	L	2-3	16-25,23-25,25-16,25-11,13-15	3-1	0-0	00:00	900
	01/19/2024	at UC Santa Barbara	W	3-1	28-26,19-25,25-22,25-20	4-1	0-0	02:21	642
	01/20/2024	at UC Santa Barbara	W	3-0	25-23,25-20,27-25	5-1	0-0	01:41	502
	01/22/2024	Princeton	W	3-0	25-23,25-19,25-21	6-1	0-0	01:38	2735
	01/23/2024	Princeton	W	3-0	25-22,25-18,25-23	7-1	0-0	01:36	2473
	01/26/2024	UC Irvine	L	1-3	25-22,25-27,18-25,20-25	7-2	0-0	02:08	3662
	01/27/2024	UC Irvine	L	2-3	25-23,24-26,18-25,25-23,13-15	7-3	0-0	02:35	3880
	02/08/2024	LIU	W	3-0	25-23,25-22,25-16	8-3	0-0	01:32	2911
	02/10/2024	LIU	W	3-0	25-18,25-18,25-21	9-3	0-0	00:01	3184
*	02/16/2024	Grand Canyon	L	0-3	32-34,23-25,23-25	9-4	0-1	00:02	3944
*	02/17/2024	Grand Canyon	L	0-3	21-25,20-25,23-25	9-5	0-2	01:40	4149
*	02/23/2024	UCLA	W	3-2	31-29,23-25,18-25,25-21,15-12	10-5	1-2	02:35	4514
*	02/24/2024	UCLA	L	2-3	21-25,25-21,25-19,23-25,10-15	10-6	1-3	00:03	5024
*	03/08/2024	at Stanford	W	3-2	25-13,16-25,23-25,25-23,18-16	11-6	2-3	02:39	745
*	03/09/2024	at Stanford	L	0-3	19-25,20-25,21-25	11-7	2-4	01:32	980
*	03/22/2024	at Pepperdine	w	3-2	24-26,25-19,25-22,20-25,15-12	12-7	3-4	02:38	1273
*	03/23/2024	at Pepperdine	W	3-2	23-25,25-17,21-25,25-19,15-7	13-7	4-4	02:28	1263
*	03/29/2024	CUI	w	3-0	25-21,29-27,25-21	14-7	5-4	01:44	4450
*	03/30/2024	CUI	w	3-0	25-16,25-12,25-19	15-7	6-4	01:20	4518
*	04/05/2024	at Southern California	w	3-1	22-25,25-21,25-19,25-13	16-7	7-4	02:10	583
*	04/06/2024	at Southern California	L	2-3	25-20,25-27,28-26,27-29,16-18	16-8	7-5	03:01	1007

Team Record	W-L-T	Attendance
Overall:	16-8	Total:
Conference:	7-5	Home:
Home:	9-5	Away:
Away:	7-3	Neutral:
Neutral:	0-0	
3 sets:	9-3	
4 sets:	2-1	
5 sets:	5-4	

Attendance	Dates	Total	Avg.
Total:	24	58870	2453
Home:	14	50486	3606
Away:	10	8384	838
Neutral:	0	0	0

NCAA	Ball St.									lley			Jak		~								
	Ddli SL.	vs	ы	0	(01	./05/	20	24	aı	200	un	rie	au	ious	e)								
# Ball St.	12345	s	к		ttack TA	Det	Ast		Set	Deed		Se SE	erve	Pct	F	RE	tion Pct	Dia		Block BA		вне	Pts
1 Grav, Cameron	LDL	3			10	.000		-	10	.000	Un	06	14	.000	5	116	1.000		00	Un	UL.	Unit.	0.0
2 Goh. Nathan		1	2	1	5	.200				.000		1	4	.750	4		1.000						2.0
5 Zurawski, Peter	-	11	6		1	.000			16	.562			2	1.000	4		.000						0.0
6 Satterfield, Griffin		3		2	3	667		1	48	.396		3	8	.625			.000			1	1		0.5
7 Phillips, Trevor		2	4	4	11	.000			40	.000		2	6	.667	.7	2	.778						4.0
8 Buckholz, Vanis		3	4		7	.571			1	.000		1	14	.929		-	.000	-		2	2	÷	5.0
10 Wallace, Rodney		2			2	.000			2	.500		1	5	1.000			.000	2	1	1	4		1.5
11 Pytlak, Lukas	DLD	3				.000		1	1	.000				.000	15	1	.938					i.	0.0
14 Ball, Dver		2	1	2	8	125			1	.000		3	5	.400			.000		11			÷.	1.0
16 McPhillips, Wil		1	2			1.000		÷.		.000			3	1.000	÷.	÷.	.000		i.	÷.	1		2.0
17 Hernandez, Aaron	-	1				.000			1	.000				.000			.000		1				0.0
19 Savitski-Lynde, Braydon		2	3	3	13	.000			÷.	.000		2	5	.600	÷.		.000	3	L.	÷.	÷.		3.0
20 Rogers, Patrick		3	16	1	21	.714			6	.167		3	9	.667	25		.962		1	2			18.0
22 Karpow, Mateusz		1				.000		÷.		.000		1	1	.000			.000		i.				0.0
TEAM		T	1.			.000				.000				.000			.000		1.				0.0
Totals		3	32	13	73	.260	30	2	76	.395		16	62	.742	56	4	.933	18	2	6	4		37.0
Attack By Set														т	от	AL T	EAM B	BLO	CKS			5.0	
Set K E TA Pct Sideout	Pct					SE	TS	COR	RES				1	2		3				Теа	ım re	ecord	s:
1 8 7 25 .040 14-24	58%						T SC		RES		,	(0)	1 19		2	3 20					m r		s:
1 8 7 25 .040 14-24 2 13 2 25 .440 17-25	58% 68%						ll St		RES			(0) (3)		21		-				3-1,	, 0-0		s:
1 8 7 25 .040 14-24	58%					Ba	ll St		RES				19	21		20				3-1,			s:
1 8 7 25 .040 14-24 2 13 2 25 .440 17-25 3 11 4 23 .304 14-24	58% 68% 58%				ttack	Ba BY	II St U		Set	Det		(3) Si	19 25 erve	21 25	F	20 25 Recep		Dia		3-1, 1-0, Block	, 0-0 , 0-0		
1 8 7 25 .040 14-24 2 13 2 25 .440 17-25 3 11 4 23 .304 14-24 ## BYU	58% 68% 58% 1 ② 3 4 5		к	Е	TA	Ba BY Pct	II St U Ast		Set TA		SA	(3) SE	19 25 erve TA	21 25 Pct	2 F 0	20 25	Pct	Dig		3-1, 1-0, Block BA	, 0-0 , 0-0	BHE	Pts
1 8 7 25 .040 14-24 2 13 2 25 .440 17-25 3 11 4 23 .304 14-24 ## BYU 1 Benson, Luke	58% 68% 58% 1 ② 3 4 5	3	к 17			Ba BY Pct	U Ast		Set	.000		(3) SE SE 3	19 25 Brve TA 12	21 25 Pct .750	2 F 0	20 25 Recep	Pct 1.000	7		3-1, 1-0, Block	, 0-0 , 0-0	BHE	Pts
1 8 7 25 .040 14-24 2 13 2 25 .440 17-25 3 11 4 23 .304 14-24 # BYU 1 Benson, Luke 4 Stanley, Jon	58% 68% 58% 1 ② 3 4 5	3	17	E 1	TA 21	Ba BY Pct .762 .000	Ast		Set TA 3	.000. .000	SA	(3) SE 3 1	19 25 8rve TA 12 6	21 25 Pct .750 .833	2 F 0	20 25 Recep	Pct 1.000 .000	7		3-1, 1-0, Block BA	, 0-0 , 0-0	BHE	Pts 17.5
1 8 7 25 .040 14-24 2 13 2 25 .440 17-25 3 11 4 23 .304 14-24 # BYU 1 1 8 14 23 .304 14-24 4 Stanley, Jon 7 Haine, Noa 14 14 14	58% 68% 58% 1 ② 3 4 5	333	17 3	E 1 2	TA 21 7	Ba BY Pct .762 .000 .143	Ast 30		Set TA 3 62	.000 .000 .484	SA	(3) SE 3 1 1	19 25 TA 12 6 9	21 25 Pct .750 .833 .889	F 0 15	20 25 Recep	Pct 1.000 .000 .000	7 3		3-1, 1-0, Block BA 1	, 0-0 , 0-0	BHE	Pts 17.5 0.0 4.0
1 8 7 25 .040 14-24 2 13 2 25 .440 17-25 3 11 4 23 .304 14-24 ## BYU 1 Benson, Luke 4 Stanley, Jon 7 Haine, Noa 9 Moser, Trent	58% 68% 58% 1 ② 3 4 5	3 3 3 3	17 3 3	E 1 2 1	TA 21 7 12	Ba BY Pct .762 .000 .143 .167	Ast 30 2		Set TA 3 62 2	.000 .000 .484 1.000	SA	(3) SE 3 1	19 25 TA 12 6 9 10	21 25 Pct .750 .833 .889 .700	2 F 0	20 25 Recep	Pct 1.000 .000 .000 1.000	7 3 2	BS	3-1, 1-0, Block BA	, 0-0 , 0-0	BHE	Pts 17.5 0.0 4.0 3.5
1 8 7 25 040 14-24 2 13 2 25 440 17-25 3 11 4 23 304 14-24 # BYU 1 2 304 14-24 # Benson, Luke 4 Stanley, Jon 7 7 Haine, Noa 9 Moser, Trent 10 10 Julien, Gavin Avin 14	58% 68% 58%	3 3 3 3 2	17 3 3 1	E 1 2 1 3	TA 21 7 12 6	Ba BY Pct .762 .000 .143 .167 333	Ast 30 2		Set TA 3 62 2 1	.000 .000 .484 1.000 .000	SA 1	(3) SE 3 1 1 3	19 25 TA 12 6 9 10 3	21 25 .750 .833 .889 .700 1.000	F 0 15	20 25 Recep	Pct 1.000 .000 1.000 .000	7 3 2 1		3-1, 1-0, Block BA 1	, 0-0 , 0-0	BHE	Pts 17.5 0.0 4.0 3.5 2.0
1 8 7 25 .040 14-24 2 13 2 25 .440 17-25 3 11 4 23 .304 14-24 ## BYU 1 Benson, Luke 4 Stanley, Jon - 7 Haine, Noa 9 Moser, Trent 10 Julien, Gawin 3 10 Jarome, Kupono - - - - -	58% 68% 58% 1 ② 3 4 5	3 3 3 3 2 3	17 3 3	E 1 2 1	TA 21 7 12	Ba BY Pct .762 .000 .143 .167 333 .143	Ast 30 2		Set TA 3 62 2 1	.000 .000 .484 1.000 .000 1.000	SA	(3) SE 3 1 1	19 25 TA 12 6 9 10	21 25 .750 .833 .889 .700 1.000 .800	F 0 15	20 25 Recep	Pct 1.000 .000 1.000 .000 .000	7 3 2 1 2	BS	3-1, 1-0, Block BA 1	, 0-0 , 0-0	BHE	Pts 17.5 0.0 4.0 3.5 2.0 5.0
1 8 7 25 040 14-24 2 13 2 25 440 17-25 3 11 4 23 304 14-24 # BYU 1 8enson, Luke 4 Stanley, Jon 7 7 Haine, Noa 9 Moser, Trent 0 Juler, Gavin 13 Browne, Kupono Is Jadam, Bernardo Is Jadam, Bernardo Is Jadam, Bernardo	58% 68% 58%	3 3 3 2 3 3 3 3	17 3 3 1 3	E 1 2 1 3	TA 21 7 12 6 7	Ba BY Pct .762 .000 .143 .167 333 .143 .000	Ast 30 2 1		Set TA 3 62 2 1	.000 .000 .484 1.000 .000 1.000 .333	SA 1	(3) SE 3 1 1 3	19 25 TA 12 6 9 10 3 10	21 25 Pct .750 .833 .889 .700 1.000 .800 .000	F 0 15 1 1	20 25 Recep	Pct 1.000 .000 1.000 .000 .000 1.000	7 3 2 1 2 4	BS	3-1, 1-0, Block BA 1	, 0-0 , 0-0	BHE	Pts 17.5 0.0 4.0 3.5 2.0 5.0 0.0
1 8 7 25 040 14-24 2 13 2 54 01 72-53 3 11 4 23 304 14-24 W BYU 1 8enson, Luke 4 4 45anley, Jon 7 Haine, Noa 9 9 Moser, Trent 10 Julien, Gavin 13 38 rowne, Kupono 15 Adam, Bernardo 19 Gant, Ethan 14 16 1	58% 68% 58% 1 (2) 3 4 5 	3 3 3 2 3 3 3 1	17 3 3 1 3 2	E 1 2 1 3 2	TA 21 7 12 6 7 2	Ba BY Pct .762 .000 .143 .167 333 .143 .000 1.000	II St U Ast		Set TA 3 62 2 1 1 3	.000 .000 .484 1.000 .000 1.000 .333 .000	SA 1	(3) SE 3 1 1 3 2	19 25 TA 12 6 9 10 3 10 1	21 25 Pct .750 .833 .889 .700 1.000 .800 .000 1.000	F 0 15	20 25 Recep	Pct 1.000 .000 1.000 .000 1.000 1.000	7 .3 2 1 2 4	BS	3-1, 1-0, Block BA 1	, 0-0 , 0-0	BHE	Pts 17.5 0.0 4.0 3.5 2.0 5.0 0.0 2.0
1 8 7 25 040 14-24 2 13 2 25 440 72-24 3 11 4 23 304 14-24 # BYU 1 8 enson, Luke 4 24 # Stanley, Jon 7 Haine, Noa 9 Moser, Trent 10 Julen, Gavin 13 Browne, Kuppno 15 Adam, Bernardo 19 Gant, Ethan 21 Taylor, Teon	58% 68% 58% 1 ② 3 4 5	3 3 3 2 3 3 3 1 3	17 3 3 1 3 2 3	E 1 2 1 3 2 2	TA 21 7 12 6 7 2 9	Ba BY Pct .762 .000 .143 .167 .333 .143 .000 1.000 .111	II St U Ast		Set TA 3 62 2 1 1 3 2	.000 .000 .484 1.000 .000 1.000 .333 .000 .500	SA	(3) SE 3 1 1 3 2 1	19 25 TA 12 6 9 10 3 10 1 10	21 25 Pct .750 .833 .889 .700 1.000 .800 .000 1.000 .900	F 0 15	20 25 Recep	Pct 1.000 .000 1.000 .000 1.000 1.000 1.000	7 .3 2 1 2 4 1	BS	3-1, 1-0, Block BA 1	, 0-0 , 0-0	BHE	Pts 17.5 0.0 4.0 3.5 2.0 5.0 0.0 2.0 5.0
1 8 7 25 040 1+24 2 13 2 540 17-25 3 11 4 23 304 14-24 W BYU 1 8-nson, Luke 4 4-24 W BYU 1 8-nson, Luke 4 4-24 W BYU 3 9 14-24 14-24 J Browne, Kupono 15 4 13 14-24 J Browne, Supon 14 3 14 14 14 J Browne, Supon 14 14	58% 68% 58% 1 2 3 4 5 0 0 0 0 0 0 0 0 0 0 0 0 0 0 0 0 0 0 0	3 3 3 2 3 3 3 1	17 3 3 1 3 2	E 1 2 1 3 2	TA 21 7 12 6 7 2	Ba BY .762 .000 .143 .167 333 .143 .000 1.000 .111 .286	Ast 		Set TA 3 62 2 1 1 3	.000 .000 .484 1.000 .000 1.000 .333 .000 .500 1.000	SA 1	(3) SE 3 1 1 3 2	19 25 TA 12 6 9 10 3 10 1	21 25 Pct .750 .833 .889 .700 1.000 .800 .000 1.000 .900 .833	F 0 15	20 25 Recep	Pct 1.000 .000 1.000 .000 1.000 1.000 1.000 1.000	7 .3 2 1 2 4 1	BS	3-1, 1-0, Block BA 1	, 0-0 , 0-0	BHE	Pts 17.5 0.0 4.0 3.5 2.0 5.0 0.0 2.0 5.0 10.5
1 8 7 25 040 1+24 2 13 2 35 25 40 7+25 3 11 4 23 304 14-24 # BYU 1 1 9 14-24 # BYU 9 14-24 # BYU 10 13 17 10 Julien, Gavin 13 17 14 14 12 Jayon, Expono 15 Adam, Ethan 1 14 14 12 Jaylor, Teon 23 Ramanis, Miks TEAM 14 14	58% 68% 58% 1 2 3 4 5 0 0 0 0 0 0 0 0 0 0 0 0 0 0 0 0 0 0 0	3 3 3 2 3 3 1 3 3 3 3 3	17 .3 3 1 3 2 3 8	E 1 2 1 3 2 2 4	TA 21 7 12 6 7 2 9 14	Ba BY .762 .000 .143 .167 333 .143 .000 1.000 .111 .286 .000	Ast 	Err	Set TA 3 62 2 1 1 3 2 2	.000 .000 .484 1.000 .000 1.000 .333 .000 .500 1.000 .000	SA	(3) SE 3 1 1 3 2 1 2 1 2	19 25 TA 12 6 9 10 3 10 1 10 1 10 12	21 25 Pct .750 .833 .889 .700 1.000 .800 .000 1.000 .900 .833 .000	F 0 15	20 25 Recep	Pct 1.000 .000 1.000 .000 1.000 1.000 1.000 1.000 .000	7 3 2 1 2 4 1 4	BS	3-1, 1-0, Block BA 1	, 0-0 , 0-0	BHE	Pts 17.5 0.0 4.0 3.5 2.0 5.0 0.0 2.0 5.0 0.0 0.0 0.0
1 8 7 25 040 1+24 2 13 2 540 17-25 3 11 4 23 304 14-24 W BYU 1 8-nson, Luke 4 4-24 W BYU 1 8-nson, Luke 4 4-24 W BYU 3 9 14-24 14-24 J Browne, Kupono 15 4 13 14-24 J Browne, Supon 14 3 14 14 14 J Browne, Supon 14 14	58% 68% 58% 1 2 3 4 5 0 0 0 0 0 0 0 0 0 0 0 0 0 0 0 0 0 0 0	3 3 3 2 3 3 1 3 3 3 3 3	17 3 3 1 3 2 3	E 1 2 1 3 2 2 4	TA 21 7 12 6 7 2 9 14	Ba BY .762 .000 .143 .167 333 .143 .000 1.000 .111 .286	Ast 		Set TA 3 62 2 1 1 3 2	.000 .000 .484 1.000 .000 1.000 .333 .000 .500 1.000	SA	(3) SE 3 1 1 3 2 1	19 25 TA 12 6 9 10 3 10 1 10 1 10 12	21 25 Pct .750 .833 .889 .700 1.000 .800 .000 1.000 .900 .833	F 0 15	20 25 Recep	Pct 1.000 .000 1.000 .000 1.000 1.000 1.000 1.000	7 3 2 1 2 4 1 4	BS	3-1, 1-0, Block BA 1	, 0-0 , 0-0	BHE	Pts 17.5 0.0 4.0 3.5 2.0 5.0 0.0 2.0 5.0 0.0 0.0 0.0
1 8 7 25 040 1+24 2 13 2 540 17-24 2 13 2 30 1+24 W BYU 1 8-nson, Luke 4 4 4 Stanley, Jon 7 Haine, Noa 9 9 9 Moser, Trent 10 Jillen, Gavin 13 38rowne, Kupono 15 Adam, Bernardo 19 Gant, Ethan 21 Taylor, Teon 23 21 Taylor, Teon 38rowne, Kupono 15 Adam, Bernardo 19 12 Taylor, Teon 23 74 14-24 14 13 Browne, Kupono 15 74 16 14 12 Taylor, Teon 23 74 16 16 12 Taylor, Teon 23 76 16 17 12 Matom, Mils Tetals 74 16 16	58% 68% 58% 1 2 3 4 5 0 0 0 0 0 0 0 0 0 0 0 0 0 0 0 0 0 0 0	3 3 3 2 3 3 1 3 3 3 3 3	17 .3 3 1 3 2 3 8	E 1 2 1 3 2 2 4	TA 21 7 12 6 7 2 9 14	Ba BY .762 .000 .143 .167 333 .143 .000 1.000 .111 .286 .000	Ast 	Err	Set TA 3 62 2 1 1 3 2 2	.000 .000 .484 1.000 .000 1.000 .333 .000 .500 1.000 .000	SA	(3) SE 3 1 1 3 2 1 2 1 2	19 25 TA 12 6 9 10 3 10 1 10 1 10 12	21 25 Pct .750 .833 .889 .700 1.000 .800 .000 1.000 .900 .833 .000 .822	F 0 15 1 11 11 1 1 17 46	20 25 RE	Pct 1.000 .000 1.000 .000 1.000 1.000 1.000 1.000 .000	7 3 2 1 2 4 1 4 2 4 2 4 24	BS	3-1, 1-0, Block BA 1	, 0-0 , 0-0 BE	BHE	Pts 17.5 0.0 4.0 3.5 2.0 5.0 0.0 2.0 5.0 0.0 0.0 0.0
1 8 7 25 040 1+24 2 13 2 34 1+24 # BYU 1 4 23 304 14-24 # BYU 1 8 erson, Luke 4 24 # BYU 1 8 erson, Luke 4 25 3 11 4 23 304 14-24 # BYU 1 8 erson, Luke 4 25 36 14-24 # BYU 1 8 erson, Luke 4 25 36 14-24 # BYU 1 8 erson, Luke 4 36 36 14-24 # BYU 1 8 erson, Luke 4 36 16 14-24 # Barbane, Gavin 1 38 8 16 16 16 3 Bernands, Miks TEAM Tetals 16 16 16 16 16 16 16 17 16 16 16 16 16	58% 68% 1 ② 3 4 5 0 0 0 0 0 0 0 0 0 0 0 0 0 0 0 0 0 0 0	3 3 3 2 3 3 1 3 3 3 3 3	17 .3 3 1 3 2 3 8	E 1 2 1 3 2 2 4	TA 21 7 12 6 7 2 9 14	Ba BY .762 .000 .143 .167 333 .143 .000 1.000 .111 .286 .000	Ast 	Err	Set TA 3 62 2 1 1 3 2 2	.000 .000 .484 1.000 .000 1.000 .333 .000 .500 1.000 .000	SA	(3) SE 3 1 1 3 2 1 2 1 2	19 25 TA 12 6 9 10 3 10 1 10 1 10 12	21 25 Pct .750 .833 .889 .700 1.000 .800 .000 1.000 .900 .833 .000 .822	F 0 15 1 11 11 1 1 17 46	20 25 RE	Pct 1.000 .000 1.000 1.000 1.000 1.000 1.000 1.000 1.000 1.000	7 3 2 1 2 4 1 4 2 4 2 4 24	BS	3-1, 1-0, Block BA 1	, 0-0 , 0-0 BE	BHE	Pts 17.5 0.0 4.0 3.5 2.0 5.0 0.0 2.0 5.0 10.5
1 8 7 25 040 1+24 2 13 2 540 17-25 3 11 4 23 304 14-24 W BYU 1 8enson, Luke 4 4 45anley, Jon 1 1 8enson, Luke 4 4 45anley, Jon 7 Haine, Noa 9 Moser, Trent 10 Jillen, Gavin 18 Browne, Kupono 15 Adam, Bernardo 19 Gant, Ethan 21 Taylor, Teon 23 Romanis, Miks TEAM Totals Totals 45 14 14 26 115 15 11 1	58% 68% 58% 1 (2) 3 4 5 0 0 0 0 0 0 0 0 0 0 0 0 0 0 0 0 0 0 0	3 3 3 2 3 3 1 3 3 3 3 3	17 .3 3 1 3 2 3 8	E 1 2 1 3 2 2 4	TA 21 7 12 6 7 2 9 14	Ba BY Pct .762 .000 .143 .167 .333 .143 .000 .111 .286 .000 .321	Ast 70 30 2 1 1 1 2 37	Err	Set TA 3 62 2 1 1 3 2 2 76	.000 .000 .484 1.000 .000 1.000 .333 .000 .500 1.000 .000	SA	(3) SE 3 1 1 3 2 1 2 1 3	19 25 TA 12 6 9 10 3 10 1 10 12 73	21 Pet 750 833 .889 .700 1.000 .800 0.000 1.000 .800 1.000 .800 .800 .800 .800 .800 .800 .800 .800 .800 .833 .000 .833 .000 .833 .839 .849 .700 .839 .800	F 0 15 1 11 11 1 1 17 46	20 25 RE	Pct 1.000 .000 1.000 1.000 1.000 1.000 1.000 1.000 1.000 1.000	7 3 2 1 2 4 1 4 2 4 2 4 24	BS	3-1, 1-0, Block BA 1	, 0-0 , 0-0 BE	BHE	Pts 17.5 0.0 4.0 3.5 2.0 5.0 0.0 2.0 5.0 0.0 0.0 0.0
1 8 7 25 040 1+24 2 13 25 400 7+25 3 11 4 23 304 14-24 # BYU 1 9 304 14-24 # BYU 1 9 304 14-24 # BYU 1 9 504 7 1 4 23 304 14-24 # BYU 1 9 504 7 9 506, Like 4 54, Singley, Jon 1 9 506, Tereit 1 9 56, Singley, Jon 19 506, Tereit 13 57, Adm, Bernardo 19 19 506, Tereit 14 14 15, Adm, Bernardo 19 504, Tereit 15, Adm, Bernardo 15, Adm, Bernardo 10 10, Tereit 15, Adm, Bernardo 15, Adm, Bernardo 10 9 50, Tereit 15, 20 1, 14 1 9 5, 20	58% 68% 1 ② 3 4 5 0 0 0 0 0 0 0 0 0 0 0 0 0 0 0	3 3 3 2 3 3 1 3 3 3 3 3	17 .3 3 1 3 2 3 8	E 1 2 1 3 2 2 4	TA 21 7 12 6 7 2 9 14	Ba By Pett .762 .000 .143 .167 .333 .143 .167 .333 .143 .000 1.000 .111 .286 .000 .321 Sit	Ast 	Err	Set TA 3 62 2 1 1 3 2 2 76	.000 .000 .484 1.000 .333 .000 .500 1.000 .000 .487	SA	(3) SE 3 1 1 3 2 1 2 1 3 2 1 2 1 3 2 1 2 1 3 2	19 25 7A 12 6 9 10 3 10 1 10 10 73	21 25 750 833 .889 .700 1.000 .800 0.000 1.000 .800 1.000 .800 1.000 .833 .000 .822 T Se)	F 0 15 1 11 1 1 46 OT/	20 25 RE	Pet 1.000 .000 1.000 1.000 1.000 1.000 1.000 1.000 EAM E	7 3 2 1 2 4 1 4 24 24 8LO	BS	3-1, 1-0, Block BA 1	, 0-0 , 0-0 BE	BHE	Pts 17.3 0.0 4.0 3.5 2.0 5.0 0.0 2.0 5.0 10.3 0.0
1 8 7 25 040 1+24 2 13 2 540 17-25 3 11 4 23 304 14-24 W BYU 1 8enson, Luke 4 4 45anley, Jon 1 1 8enson, Luke 4 4 45anley, Jon 7 Haine, Noa 9 Moser, Trent 10 Jillen, Gavin 18 Browne, Kupono 15 Adam, Bernardo 19 Gant, Ethan 21 Taylor, Teon 23 Romanis, Miks TEAM Totals Totals 45 14 14 26 115 15 11 1	58% 68% 58% 1 (2) 3 4 5 0 0 0 0 0 0 0 0 0 0 0 0 0 0 0 0 0 0 0	3 3 3 2 3 3 1 3 3 3 3 3	17 .3 3 1 3 2 3 8	E 1 2 1 3 2 2 4	TA 21 7 12 6 7 2 9 14	Ba By Pet .762 .000 .143 .167 .333 .143 .000 1.000 .111 .286 .000 .321 Sit Da	Ast 	Err	Set TA 3 62 2 1 1 3 2 2 76 76	.000 .000 .484 1.000 .333 .000 .500 1.000 .000 .487	SA	(3) SE 3 1 1 3 2 1 2 1 3 2 1 2 1 3 2 1 2 1 3 2	19 25 7A 12 6 9 10 3 10 1 10 10 73	21 Pet 750 833 .889 .700 1.000 .800 0.000 1.000 .800 1.000 .800 .800 .800 .800 .800 .800 .800 .800 .800 .833 .000 .833 .000 .833 .839 .849 .700 .839 .800	F 0 15 1 11 1 1 46 OT/	20 25 RE	Pct 1.000 .000 1.000 1.000 1.000 1.000 1.000 1.000 1.000 1.000	7 3 2 1 2 4 1 4 24 24 8LO	BS	3-1, 1-0, Block BA 1	, 0-0 , 0-0 BE	BHE	Pts 17.3 0.0 4.0 3.5 2.0 5.0 0.0 2.0 5.0 10.3 0.0
1 8 7 25 040 1+24 2 13 25 400 7+25 3 11 4 23 304 14-24 # BYU 1 9 304 14-24 # BYU 1 9 304 14-24 # BYU 1 9 504 7 1 4 23 304 14-24 # BYU 1 9 504 7 9 506, Like 4 54, Singley, Jon 1 9 506, Tereit 1 9 56, Singley, Jon 19 506, Tereit 13 57, Adm, Bernardo 19 19 506, Tereit 14 14 15, Adm, Bernardo 19 504, Tereit 15, Adm, Bernardo 15, Adm, Bernardo 10 10, Tereit 15, Adm, Bernardo 15, Adm, Bernardo 10 9 50, Tereit 15, 20 1, 14 1 9 5, 20	58% 68% 1 ② 3 4 5 0 0 0 0 0 0 0 0 0 0 0 0 0 0 0	3 3 3 2 3 3 1 3 3 3 3 3	17 .3 3 1 3 2 3 8	E 1 2 1 3 2 2 4	TA 21 7 12 6 7 2 9 14	Ba By Pet .762 .000 .143 .167 .333 .143 .000 1.000 .111 .286 .000 .321 Sit Da	Ast 	Err	Set TA 3 62 2 1 1 3 2 2 76 76	.000 .000 .484 1.000 .000 1.000 .500 1.000 .000 .487 Smitl 2024	SA	(3) SE 3 1 1 3 1 2 13 eldl Att	19 25 TA 12 6 9 10 3 10 1 10 10 12 73	21 25 25 25 25 833 .889 700 1.000 .800 .000 .000 .000 .833 .000 .833 .000 .822 T se) : 324	F 0 15 1 11 1 1 46 OT/	20 25 RE	Pet 1.000 .000 1.000 1.000 1.000 1.000 1.000 1.000 1.000 EAM E	7 3 2 1 2 4 1 4 24 8LO	BS	3-1, 1-0, Block BA 1	, 0-0 , 0-0 BE	BHE	Pts 17.5 0.0 4.0 3.5 2.0 5.0 0.0 2.0 5.0 0.0 0.0 0.0
1 8 7 25 040 14-24 2 13 25 400 72-25 3 11 4 23 304 14-24 # BYU 1 Benson, Luke 4 24 4 Stanley, Jon 7 Haine, Noa 9 Moser, Trenth 10 10 Brown, Luke 1 15 8 16 16 10 Brown, Luke 15 20 17 16 16 11 15 Adam, Ernando 19 Sante, Ethan 22 174/42 21 Taylor, Teon 28 Ramais, Miks TEAM Totals Attack By Set Set K T 7 40 500 174 1 9 6 500 174 1 9 6 500 17 1 9 6 500 174 1 9 5 500 174 1 9 5 1	58% 68% 1 ② 3 4 5 0 0 0 0 0 0 0 0 0 0 0 0 0 0 0	3 3 3 2 3 3 1 3 3 3 3 3	17 .3 3 1 3 2 3 8	E 1 2 1 3 2 2 4	TA 21 7 12 6 7 2 9 14	Ba BY Pett .762 .000 .143 .167 333 .143 .000 1.000 .111 .286 .000 .321 Sift Da Re	Ast - - - - - - - - - - - - -	Prov	Set TA 3 62 2 1 1 3 2 2 76 vvo (/05/.	.000 .000 .484 1.000 .000 1.000 .500 1.000 .000 .487 Smitl 2024	SA	(3) SE 3 1 1 3 1 2 13 eldl Att	19 25 TA 12 6 9 10 3 10 1 10 12 73 73	21 25 25 25 25 25 25 25 25 25 25 25 25 25	F 0 15 1 11 1 1 46 OT/	20 25 RE	Pet 1.000 .000 1.000 1.000 1.000 1.000 1.000 1.000 1.000 EAM E	7 3 2 1 2 4 1 4 2 4 2 4 2 4 2 4 2 4 2 4 2 4 2	BS	3-1, 1-0, Block BA 1	, 0-0 , 0-0 BE	BHE	Pts 17.5 0.0 4.0 3.5 2.0 5.0 0.0 2.0 5.0 0.0 0.0 0.0
1 8 7 25 040 14-24 2 13 2 55 440 72-55 3 11 4 23 304 14-24 # BYU 1 1 8eson, Luke 4 4 Stanley, Jon 7 Haine, Noa 9 9 9 Moser, Trenth 10 8 9 10 10 10 Browne, Kupono 15 Sanley, Jon 14 23 21 74 22 21 74 22 21 74 20 21 74 25 74 14 23 304 14-24 45 44 44 44 44 44 44	58% 68% 1 ② 3 4 5 0 0 0 0 0 0 0 0 0 0 0 0 0 0 0	3 3 3 2 3 3 1 3 3 3 3 3	17 .3 3 1 3 2 3 8	E 1 2 1 3 2 2 4	TA 21 7 12 6 7 2 9 14	Ba BY 762 .000 .143 .167 .333 .143 .000 1.000 .111 .286 .000 .321 Sift Da Re	Ast - - - - - - - - - - - - -	Prov	Set TA 3 62 2 1 1 3 2 2 76 vvo (/05/.	.000 .000 .484 1.000 .000 1.000 .500 1.000 .000 .487 Smitl 2024	SA	(3) SE 3 1 1 3 1 2 13 eldl Att	19 25 TA 12 6 9 10 3 10 1 10 10 12 73	21 25 25 750 833 889 700 1.000 900 .833 .000 1.000 .833 .000 822 T T se) : 324	F 0 15 1 11 1 1 46 OT/	20 25 RE	Pet 1.000 .000 1.000 1.000 1.000 1.000 1.000 1.000 1.000 EAM E	7 3 2 1 2 4 1 4 24 8LO	BS	3-1, 1-0, Block BA 1	, 0-0 , 0-0 BE	BHE	Pts 17.5 0.0 4.0 3.5 2.0 5.0 0.0 2.0 5.0 0.0 0.0 0.0

GAME ONE VS BALL STATE (1/5): 3-0 WIN

			١	/olle	eyba	all B	lo>	< Sc	ore													
		20	02	3-24	íм	en'	s	Vol	levi	ba												
NCAA	BYU vs Lov											ntile	e are	en	a)							
	510 15 20)	0.0	-	, cui	90 (120							α,							
				ttack				Set											Block			
## BYU	1 2 3 4 6 5	sκ	Ē	TA	Pct	Ast			Pct	SA	SE	TA	Pct		RE	Pct	Dig				BHE	Pts
1 Benson, Luke			8	39	.333			6	.167	4	2	24	.917	23		1.000	6		4			27.0
3 Herget, Tyler	000				.000				.000		1	4	.750			.000						0.0
4 Stanley, Jon	00000			3	.667			2	.000		2	7	.714	3		1.000						2.0
7 Haine, Noa 9 Moser, Trent				4	.500			103	.485	÷	1	18	.944			.000	14		2			3.0
10 Julien, Gavin			6	21 6	.095			2	.000.	1	5	13 11	.615	17	D	.739	3		3	1		5.5
13 Browne, Kupono			8	33	.152			2	.000		4	21	.810	1		.000	6		3	1		14.5
15 Adam, Bernardo	LLLL				.000		÷	11	.727					31	3	.912						0.0
21 Taylor, Teon				10	.800		1	2	.500			10	1.000	1		1.000	2	1.	2			9.0
23 Ramanis, Miks			2	10	.200				.000				1.000	5		1.000						4.0
TEAM					.000				.000				.000			.000						0.0
Totals		5 61	24	126	.294	60	÷	130	.462	5	16	110	.855	80	9	.899	47	·	19	1	·	75.5
Attack By Set													т	оти	м т	EAM E		CK6			9.5	
Set K E TA Pct Sideout	Pct					TSC	0.0					1	2		3	4	5	GRB			9.5 ecord	
1 12 6 24 .250 14-24	58%				BY		UR	ES			3)	19	26		3 25	25	5 15			. 0-0		15:
2 9 6 30 .100 18-25	72%					-	Ch	icago			2)	25	20		25	25	13			. 0-0		
3 12 5 23 .304 16-26 4 20 4 32 .500 16-23	61% 69%				20	yola	Cii	icage			21	25	24	-	.,	22	13		1-4	, 0-0		
4 20 4 32 .500 16-23 5 8 3 17 .294 9-13	69%																					
5 6 5 17 104 8-15	0376			ttack				Set				erve		_	teceo				Block			
## Loyola Chicago	1 2 3 4 5 5	sк	É	TA	Pct	Ast			Pct	SA			Pct		RE		Dig				BHE	Pts
5 Trubey, Miller	00004	1 3	2	9	.111				.000	2		6	1.000			.000			3	1		6.5
7 Read, Jake		5 9	5	25	.160	2		3	.667	2	3	24	.875	28	1	.966	9		2			12.0
9 McElligott, Ryan					.000	7		18	.389		1	2	.500			.000			1			0.5
10 Evans, Cooper					.000				.000		1	2	.500			.000						0.0
12 Oakley, Matt	LLLL				.000	1		4	.250					26	1	.963	6					0.0
14 Van Buren, Parker 16 Schobel, Cole				49	.327		÷	1	.000	1	6	14	.571	4		1.000	5		4	2		26.0
16 Schobel, Cole 17 Meyer, Nicodemus			1	3	333		1	96	.469	2	4	14	.714	1		1.000	5			2		2.0
18 Meinhart, Jimmy			1	3	.364			2	.000	1	2	16 14	.875 .857			.000	1		6 3			8.0
22 Anderson, Lukas	000 04			3	.000			4	.000		3	5	.400			.000	1	1	3			0.0
27 Klein, Aidan				2	.500				.000		3	9	.000			.000			1			1.5
28 Fabikovic, Daniel			3	37	.432		÷	7	.000	2	÷	14		30	3	.909			3	÷		22.5
TEAM		Π.			.000	1.			.000				.000			.000						0.0
Totals	:	5 62	21	139	.295	56	1	131	.427	9	22	111	.802	89	5	.947	34		23	5		82.5
Attack By Set																EAM E		0.40			1.5	
Set K E TA Pct Sideout	Pct													014	∿⊂ I	EAM B	LO	uns		1	1.5	
1 14 2 21 .571 15-20	75%				Sit	te: C	hio	rago		(Ge	ntil	e ai	rena)									
2 14 7 35 .200 17-25	68%							/11/2					: 489			Time	. 2	20				
3 14 6 29 .276 17-26	65%															Ervk			k S	icot	t Pro	X
4 11 3 32 .250 15-24 5 9 3 22 .273 9-15	62% 60%					incre	.03	. jun	1031	102	iciu	,	uncio		, iii, i	LIYK	NI Z	.y20	K , 5			~
0 0 0 22 .2/3 9-15	0078								1		2	3	4		5	ы	otal					
						e Sco			2		14	6	7		9		38					
								nges	1		6	3	2		5		17					

GAME THREE @ LOYOLA (1/11): 3-2 WIN

11/788						4 M																
WCAA	Ball St.	vs	BY	U	(01	/06/	20	24	at	Smi	th	Fie	ldł	nous	e)							
## Ball St.	1 ② 3 4 5	s	к		tack TA	Pct	Ast		Set TA	Pct	SA	Se SE	TA	Pct		ecep RE		Dia		Block BA E	ы	н
1 Gray, Cameron	00	2													-			0				
2 Goh, Nathan		3	4	3	10	.100	1		3	.333	i.	6	11	.455	17	1	.944	2		1		
3 Thompson, Keau		1	1	2	3	333	1		1	1.000				.000			.000					ï
8 Buckholz, Vanis		3	4	6	11	182				.000		1	8	.875			.000	3		2	1 .	
9 Machado, Lucas		3	2	1	3	.333	26	1	61	.426		1	10	.900			.000	2		2		í
10 Wallace, Rodney		2	2	2	8	.000				.000			4	1.000			.000			1		
11 Pytlak, Lukas	LLL	3				.000	1		1	1.000				.000	20	2	.909					
17 Hernandez, Aaron		3	8	4	18	.222			2	.000		3	6	.500			.000					1
20 Rogers, Patrick		3		7		.111	1		7	.143		2	9	.778		1	.944			-	1.	
21 Patterson, Will		2			4	.000				.000			4	1.000			.000		1.	1	1 .	
22 Karpow, Mateusz TEAM	0	1				.000				.000		1	1	.000			.000					
						.000		•		.000				.000		2	.000		•			
Totals		3	30	25	/5	.067	30	1	75	.400	1	14	53	.736	54	6	.900	21		10	3 .	
Attack By Set														т	οт	L TI	EAM E	LO	скз		5.0)
Set K E TA Pct Sideout	Pct					SE	T SO	COF	ES				1	2		3				Tean	n reco	3
1 12 7 27 .185 16-25	64%					Bal	II St					(0)	19	17	1	6				3-2.1	0-0	
2 10 10 29 .000 14-24 3 8 8 19 .000 10-25	58% 40%					BY	u È					(3)	25			25				2-0.1		
## BYU	(1 2 (3 4 5	s	к	At E	tack TA	Pct	Ast		Set TA	Pct	SA	Se SE	TA	Pct		ecep RE		Dig		Block BA E	BE BH	HE
1 Benson, Luke		3	6	2	16	.250				.000	4	3	17	.824	15		1.000	7		3	1 .	
3 Herget, Tyler		3				.000	1		5	.200		1	4	.750			.000					
4 Stanley, Jon	000	3				.000				.000		1	8	.875			.000					
		3	1			.500	23		46	.500		1	5	.800			.000		1	1		
7 Haine, Noa														1.000			.000	2	1	3		
10 Julien, Gavin		3	4		6	.667					0						000					
10 Julien, Gavin 13 Browne, Kupono		3	9	5	6 18	.222		÷		.000	2	5	12	.583			.000		•	1		
10 Julien, Gavin 13 Browne, Kupono 15 Adam, Bernardo		3		5	18	.222 .000	1	-	2	.000		5	12	.583 .000			.923			÷		
10 Julien, Gavin 13 Browne, Kupono 15 Adam, Bernardo 19 Gant, Ethan	L L L	3 3 1	9	5	18 1	.222 .000 .000	1	-		.000 .500 .000		5	12 1	.583 .000 1.000			.923 .000	1	-	1		
10 Julien, Gavin 13 Browne, Kupono 15 Adam, Bernardo 19 Gant, Ethan 21 Taylor, Teon		3 3 1 3	9 1	5	18	.222 .000 .000 .250	÷			.000 .500 .000		5	12 1	.583 .000 1.000 1.000	12	1	.923 .000 .000	1 1	•	1 1	 	
10 Julien, Gavin 13 Browne, Kupono 15 Adam, Bernardo 19 Gant, Ethan		3 3 1	9	5	18 1 4	.222 .000 .000	1 1		2	.000 .500 .000		-	12 1 10	.583 .000 1.000		1	.923 .000	1 1	· · ·	1 1		
10 Julien, Gavin 13 Browne, Kupono 15 Adam, Bernardo 19 Gant, Ethan 21 Taylor, Teon 23 Ramanis, Miks		3 3 1 3 3	9 1	5 7	18 1 4	.222 .000 .000 .250 .727	1		2	.000 .500 .000 .000 .250		-	12 1 10 7	.583 .000 1.000 1.000 .571	12 11	1	.923 .000 .000 1.000	1 1 3	2	1 1 1		
10 Julien, Gavin 13 Browne, Kupono 15 Adam, Bernardo 19 Gant, Ethan 21 Taylor, Teon 23 Ramanis, Miks TEAM Totals Attack By Set		3 3 1 3 3	9 1 8	-	18 1 4 11	.222 .000 .000 .250 .727 .000	1		2	.000 .500 .000 .000 .250 .000			12 1 10 7	.583 .000 1.000 1.000 .571 .000 .811	12 11 38	1 1	.923 .000 .000 1.000 .000	1 3 18		1 1 1	 1 .	
10 Julien, Gavin 13 Browne, Kupono 15 Adam, Bernardo 19 Gant, Ethan 21 Taylor, Teon 23 Ramanis, Miks TEAM Totais Attack By Set Set K E TA Pct Sideout	Pct	3 3 1 3 3	9 1 8	-	18 1 4 11	.222 .000 .000 .250 .727 .000	1		2	.000 .500 .000 .000 .250 .000			12 1 10 7	.583 .000 1.000 1.000 .571 .000 .811	12 11 38	1 1	.923 .000 .000 1.000 .000 .974	1 3 18		1 1 1	 1 . 2 .	
10 Julien, Gavin 13 Browne, Kupono 15 Adam, Bernardo 19 Gant, Ethan 21 Taylor, Teon 22 Ramanis, Miks TEAM Totals Attack By Set Set K E TA Pct Sideout 1 11 2 22 409 1619	Pct 84%	3 3 1 3 3	9 1 8	-	18 1 4 11	.222 .000 .000 .250 .727 .000 .379	1		2 4 58	.000 .500 .000 .000 .250 .000	6		12 10 7 74	.583 .000 1.000 1.000 .571 .000 .811	12 11 38	1 1	.923 .000 .000 1.000 .000 .974	1 3 18		1 1 1	 1 . 2 .	
10 julien, Gavin 13 Browne, Kupono 15 Adam, Bernardo 19 Gant, Ethan 21 Taylor, Teon 22 Ramanis, Miks TEAM Totals Attack By Set 581 K E TA Pct Sideout 1 11 2 22 469 15-19 2 11 1 2 24 65 15-19	Pct 84% 83%	3 3 1 3 3	9 1 8	-	18 1 4 11	.222 .000 .250 .727 .000 .379	1 26	Pro	2 4 .58	.000 .500 .000 .250 .000 .448	6	3 14 eldł	12 10 7 74	.583 .000 1.000 1.000 .571 .000 .811	12	1 1	.923 .000 .000 1.000 .000 .974	1	скз	1 1 1	 1 . 2 .	
10 Julien, Gavin 13 Browne, Kupono 15 Adam, Bernardo 19 Gant, Ethan 21 Taylor, Teon 22 Ramanis, Miks TEAM Totals Attack By Set Set K E TA Pct Sideout 1 11 2 22 409 1619	Pct 84%	3 3 1 3 3	9 1 8	-	18 1 4 11	.222 .000 .250 .727 .000 .379 Sit	1 26	Pro 01	2 4 58 VO (.000 .500 .000 .250 .000 .448 Smitl	6	3 14 eldł	12 1 10 7 74	.583 .000 1.000 1.000 .571 .000 .811 T se)	12	1	.923 .000 .000 1.000 .000 .974 EAM E	1	скs 1:22	1 1 1	 1 . 2 . 7.5	
10 julien, Gavin 13 Browne, Kupono 15 Adam, Bernardo 19 Gant, Ethan 21 Taylor, Teon 22 Ramanis, Miks TEAM Totals Attack By Set 581 K E TA Pct Sideout 1 11 2 22 469 15-19 2 11 1 2 24 65 15-19	Pct 84% 83%	3 3 1 3 3	9 1 8	-	18 1 4 11	.222 .000 .250 .727 .000 .379 Sitt Da Re	1 26 te: I	Pro 01 ees	2 4 58 vo (/06/ : Mi	.000 .500 .000 .250 .000 .448 Smith 2024 ke Fa	6	3 14 eldł	12 1 10 7 74	.583 .000 1.000 .571 .000 .811 T se) : 180 Cost	12	1	.923 .000 1.000 .000 .974 EAM E Tim es Re	1	скs 1:22	1 1 1	 1 . 2 . 7.5	
10 julien, Gavin 13 Browne, Kupono 15 Adam, Bernardo 19 Gant, Ethan 21 Taylor, Teon 22 Ramanis, Miks TEAM Totals Attack By Set 581 K E TA Pct Sideout 1 11 2 22 469 15-19 2 11 1 2 24 65 15-19	Pct 84% 83%	3 3 1 3 3	9 1 8	-	18 1 4 11	.222 .000 .250 .727 .000 .379 Sitt Da Re	1 26	Pro 01 ees	2 4 58 vo (/06/	.000 .500 .000 .250 .000 .448 Smith 2024 ke Fa	, , , , , , , , , , , , , , , , , , ,	3	12 1 10 7 74	.583 .000 1.000 .571 .000 .811 T se) : 180 Cost	12	1	.923 .000 .000 1.000 .974 EAM E Tim es Re	1 1 3 18 LOO	скs 1:22	1 1 1	 1 . 2 . 7.5	

GAME TWO VS BALL STATE (1/6): 3-0 WIN

NCAA									olley												
NCAA)	BYU v	s L	ew	is (01/	12/2	202	4 at	Neil	Ca	are	y Aı	rena	a)							
## BYU	 2 3 4 	. .	I		ttack			Set				ierve			Recep				Block		
1 Benson, Luke			к 7	E	TA	.091	Ast	Err T.			SE		Pct	<u> </u>	RE			BS	BA E	SE B	
3 Herget, Tyler		4	1	5	22	1.000	32	. 2			4	14 14	.714		2	.818			1	•	. 6
4 Stanley, Jon		0 5	2		11	.182	1	. 1			J		1.000		1	.667	5		4	-	
6 Fife, Jackson	LLLL		Ĩ.			.000		. 3					.000			1.000		i.			
7 Haine, Noa		2			2	.000	9	. 2	7 .333		1	5	.800	1		1.000	2				. (
9 Moser, Trent		4	14	4	24	.417		. 1	.000	1	3	20	.850			.000	1		1		. 1
10 Julien, Gavin			8	1	15	.467			.000			11	1.000	1		1.000			5		. 1
13 Browne, Kupono		5	2	4	9	222		. 2		1	3	11	.727			.000	2		2		
14 Little, Ian		1				.000			.000			1	1.000			.000		1.			. 0
15 Adam, Bernardo	LLLL		1			.000		. 4					.000		1	.857	1				. (
21 Taylor, Teon 23 Ramanis, Miks			3		7 22	.429		. 2			4		1.000		1	.000		1.	3	•	. 4
Z3 Ramanis, Miks TEAM		- 5	10	2	22	.364		. :	.000		4	12	.667		4	.972					
Totals		5	47	16	113		42	1 11			18	102				.873		1	16		1 6
Attack By Set													_								
Set K E TA Pct Sideout	Pct						T 80	ORES				1	2		AL 11	EAM E 4	5LO	CKS	Tean	8.	
1 6 6 20 .000 12-24	50%					BY		ORES			(2)	16	23		25	25	13		3-1.0		Jius.
2 11 6 25 .200 13-25	52%						wis				(3)	25	25		25 16	25	15		2-2,0		
3 10 2 28 286 13-16 4 11 1 22 455 10-12	81% 83%										(3)	20	20		10		10		2-2,1	0-0	
4 11 1 22 .455 10-12 5 9 1 18 .444 11-15	83% 73%																				
	10%	1			ttack			Set				lenve			Recep				Block		
## Lewis	1 @ 3 @(E	TA	Pct	Ast	Err T.			SE	TA	Pct	0	RE	Pct			BA E	_	HE F
A MARINE AND A DOMESTIC											3	13	.769			.000	2				. 4
1 Wymoczyl, Piotr			1		4	.250		. 4											2		
2 Simpson, Tyler		2	1	÷	2	.500		. 1	.000		1	2	.500			.000					
2 Simpson, Tyler 3 Morgan, Tyler		2 5		-	2	.500 .667	37	. 1	.000 4 .440		1		.947			.000 .000	. 4				. 4
2 Simpson, Tyler 3 Morgan, Tyler 4 Paula, Nico		2 5 5	1		2 3	.500 .667 .000	37	. 1 . 8 . 6	.000 4 .440 5 .000		1	2 19	.947	. 25		.000 .000 .926	4 13				. 4
2 Simpson, Tyler 3 Morgan, Tyler		2 5 5 3	1		2 3	.500 .667		. 1	.000 4 .440 .000 .500	2		2	.947	25 1	2	.000 .000	4 13 1	- - - -			. 4 . (
2 Simpson, Tyler 3 Morgan, Tyler 4 Paula, Nico 7 Drolsum, Syver		2 5 5	1 2 .		2 3	.500 .667 .000	37	. 1 . 8 . 6	.000 4 .440 .000 .500	2	1	2 19	.947 .000 .000	25 1	2	.000 .000 .926 .333	4 13 1	· · · ·	- 1 -		. 4 . 0
2 Simpson, Tyler 3 Morgan, Tyler 4 Paula, Nico 7 Drolsum, Syver 9 Roquet, Max 11 Collins, Ryan 12 Estrada, Diego		2 5 5 3 5 1 5	1 2 .		2 3	.500 .667 .000	37	. 1 . 8 . 6	.000 4 .440 6 .000 500 6 .000	2	1	2 19	.947 .000 .000	25 1 27	2	.000 .000 .926 .333	4 13 1	- - - - - -	- 1 -		. 4 . (. (
2 Simpson, Tyler 3 Morgan, Tyler 4 Paula, Nico 7 Drolsum, Syver 9 Roquet, Max 11 Collins, Ryan 12 Estrada, Diego 14 Haber, Daniel		2 5 5 3 5 5 5 1 5	1 2 10 15	6 4	2 3 2 37 23	.500 .667 .000 .1.000 .108 .000 .478	37 1	. 1 . 8 . 6 . 2 . 3 . 3 . 1 . 1	.000 4 .440 500 .500 .000 2 .417 .143	2	1	2 19 1 13 2 11	.947 .000 .000 .615 .500 .818	25 1 27	2	.000 .000 .926 .333 .964 .000 .857	4 13 1 9 4	· · · · ·	1		. 4 . () . 1 . () . 1
2 Simpson, Tyler 3 Morgan, Tyler 4 Paula, Nico 7 Drolsum, Syver 9 Roquet, Max 11 Collins, Ryan 12 Estrada, Diego 14 Haber, Daniel 17 Sack, Michael		2 5 5 3 5 5 1 5 5 5	1 2 10	6 4 2	2 3 2 37	.500 .667 .000 .1.000 .108 .000 .478 .222	37 1 5	. 1 . 8 . 6 . 2 . 3 . 1 	.000 4 .440 5 .500 5 .500 .000 2 .417 .143 : .000	2 3 1	1 1 5 1	2 19 1 13 2	.947 .000 .000 .615 .500 .818 .800	25 1 27	2	.000 .000 .926 .333 .964 .000 .857 .000	4 13 1 9 4	· · · ·	1	· · · ·	. (. (. 1 . (. 1
2 Simpson, Tyler 3 Morgan, Tyler 4 Paula, Nicor 7 Drolsum, Syver 9 Roquet, Max 11 Collins, Ryan 12 Estrada, Diego 14 Haber, Daniel 17 Sack, Michael 20 DeGraaf, Nathan		2 5 3 5 5 5 5 5 5 1	1 2 10 15	6 4	2 3 2 37 23	.500 .667 .000 .1000 .108 .000 .478 .222 .667	37 1 5	. 1 . 8 . 6 . 2 . 3 . 1 . 1 . 7 1 2 . 1	.000 4 .440 5 .000 5 .500 6 .000 .000 .000 .000 .000	2 3 1	1	2 19 1 13 2 11	.947 .000 .000 .615 .500 .818 .800 .000	25 1 27	2	.000 .000 .926 .333 .964 .000 .857 .000 .000	4 13 1 9 4	· · · ·	1	· · · · ·	. 4 . 0 . 1 . 1 . 1 . 1
2 Simpson, Tyler 3 Morgan, Tyler 4 Paula, Nico 7 Drolsum, Syver 8 Roquet, Max 11 Collins, Ryan 12 Estrada, Diego 14 Haber, Daniel 17 Sack, Michael 20 DeGraaf, Nathan 22 Davis, John		2 5 3 5 1 5 1 5 1 1	1 2 10 15 4	6 4 2 2	2 3 37 23 9 3	.500 .667 .000 .108 .000 .478 .222 .667 .000	37 1 5 1	. 1 . 8 . 6 . 2 . 3 . 1 . 1 . 7 1 2 . 1 . 1	.000 4 .440 5 .000 5 .500 6 .000 2 .417 7 .143 5 .000 .000 .000	2 3 1	1 1 5 1 2 2	2 19 1 13 2 11 10	.947 .000 .615 .500 .818 .800 .000	25 1 27	2	.000 .000 .926 .333 .964 .000 .857 .000 .000 1.000	4 13 1 9 4	· · · ·	1 3 1 3	· · · · · ·	. 4 . () . 1 . 1 . 1 . 1 . 1 . 1
2 Simpson, Tyler 3 Morgan, Tyler 4 Paula, Nico 7 Drolsum, Syver 9 Roquet, Max 11 Collins, Ryan 12 Estrada, Diego 14 Haber, Daniel 17 Sack, Michael 20 DeGraaf, Nathan 22 Devis, John 23 Prayer, Christian		2 5 5 3 5 1 5 5 1 5 1 1	1 2 10 10 15 4	6 4 2	2 3 2 37	.500 .667 .000 .1000 .108 .000 .478 .222 .667 .000 .214	37 1 5	. 1 . 8 . 6 . 2 . 3 . 1 . 1 . 7 1 2 . 1	.000 4 .440 i .000 : .500 i .000 2 .417 .143 : .000 .000 .000 : .500	2	1	2 19 1 13 2 11	.947 .000 .615 .500 .818 .800 .000 .000 .762	25 1 27	2 1	.000 .000 .926 .333 .964 .000 .857 .000 .000 1.000 1.000	4 13 1 9 4 4 4	· · · ·	1	· · · · · · ·	. 4 . () . 1 . 1 . 1 . 1 . 1 . 1 . 1 . 1 . 1
2 Simpson, Tyler 3 Morgan, Tyler 4 Paula, Nico 7 Drolsum, Syver 9 Roquet, Max 11 Collins, Ryan 11 Collins, Ryan 12 Estrada, Diego 14 Haber, Daniel 17 Sack, Michael 20 DeGraaf, Nathan 22 Davis, John 22 Davis, John 22 Davis, John		2 5 5 5 5 1 5 1 5 1 5 1 5 5 1 5	1 2 10 15 4 14	6 4 2 2 8	2 3 37 23 9 3 28	.500 .667 .000 .100 .108 .000 .478 .222 .667 .000 .214 .000	37 1 5 1 1	. 1 . 8 . 6 . 2 . 3 . 1 . 1 . 1 . 1 . 1 . 1	.000 4 .440 i .000 : .500 i .000 i .000 .000 .000 i .500 .000	2 3 1	1	2 19 1 13 2 11 10 21	.947 .000 .615 .500 .818 .800 .000 .000 .762 .000	25 1 27	2 1	.000 .000 .926 .333 .964 .000 .857 .000 .000 1.000 1.000 .000	4 13 1 9 4 4 4	· · · ·	1 3 1 3 2		. 4 . 0 . 1 . 1 . 1 . 1 . 1 . 0 . 1 . 0
2 Simpson, Tyler 3 Morgan, Tyler 4 Paula, Nico 7 Drolsum, Syver 9 Roquet, Max 11 Collins, Ryan 11 Collins, Ryan 12 Estrada, Diego 14 Haber, Daniel 17 Sack, Michael 20 DeGraaf, Nathan 22 Davis, John 22 Davis, John 22 Davis, John TEAM Totals		2 5 5 5 5 1 5 1 5 1 5 1 5 5 1 5	1 2 10 15 4 14	6 4 2 2 8	2 3 37 23 9 3	.500 .667 .000 .1000 .108 .000 .478 .222 .667 .000 .214	37 1 5 1 1	. 1 . 8 . 6 . 2 . 3 . 1 . 1 . 7 1 2 . 1 . 1	.000 4 .440 i .000 : .500 i .000 i .000 .000 .000 i .500 .000	2 3 1	1	2 19 1 13 2 11 10	.947 .000 .615 .500 .818 .800 .000 .000 .762	25 1 27	2 1	.000 .000 .926 .333 .964 .000 .857 .000 .000 1.000 1.000	4 13 1 9 4 4 4	· · · ·	1 3 1 3		. 4 . () . 1 . 1 . 1 . 1 . 1 . 1 . 1 . 1 . 1
2 Simpson, Tyler 3 Morgan, Tyler 4 Paula, Nico 7 Drolsum, Syver 9 Roquet, Max 11 Collins, Ryan 12 Estrada, Diego 14 Haber, Daniel 17 Sack, Michael 20 DeGraaf, Nathan 22 DeGraaf, Nathan 23 Prayer, Christian TEAM Totals Attack By Set		2 5 5 5 5 1 5 1 5 1 5 1 5 5 1 5	1 2 10 15 4 14	6 4 2 2 8	2 3 37 23 9 3 28	.500 .667 .000 .100 .108 .000 .478 .222 .667 .000 .214 .000	37 1 5 1 1	. 1 . 8 . 6 . 2 . 3 . 1 . 1 . 1 . 1 . 1 . 1	.000 4 .440 i .000 : .500 i .000 i .000 .000 .000 i .500 .000	2 3 1	1	2 19 1 13 2 11 10 21	.947 .000 .615 .500 .818 .800 .000 .762 .000 .772	25 1 27	2 1	.000 .000 .926 .333 .964 .000 .857 .000 .000 1.000 1.000 .000	4 13 1 9 4 4 4 37		1 3 1 3 2		. 4 . () . 1 . () . 1 . () . () . () . () . () . () . () . ()
2 Simpson, Tyler 3 Morgan, Tyler 4 Paula, Nico 7 Drolsum, Syver 9 Roquet, Max 11 Collins, Ryan 11 Collins, Ryan 12 Estrada, Diego 14 Haber, Daniel 17 Sack, Michael 20 DeGraaf, Nathan 22 Davis, John 22 Davis, John 22 Davis, John TEAM Totals		2 5 5 5 5 1 5 1 5 1 5 1 5 5 1 5	1 2 10 15 4 14	6 4 2 2 8	2 3 37 23 9 3 28	.500 .667 .000 .1000 .108 .000 .478 .222 667 .000 .214 .000 .214	37 1 5 1	. 1 . 8 . 6 . 2 . 3 . 1 . 7 . 1 . 7 . 1 . 7 . 1 . 1 . 1 . 1 . 1 . 1 . 1 . 1 . 1 . 1	.000 4 .440 5 .000 5 .500 6 .000 .000 .000 .000 .000 .000 .000	2	1 1 5 1 2 2 5 21	2 19 1 13 2 11 10 21 92	.947 .000 .615 .500 .818 .800 .000 .762 .000 .772	25 1 27 18 1 3 75	2 1	.000 .926 .333 .964 .000 .857 .000 .000 1.000 1.000 .893	4 13 1 9 4 4 4 37		1 3 1 3 2		. 4 . () . 1 . () . 1 . () . () . () . () . () . () . () . ()
2 Simpson, Tyler 3 Morgan, Tyler 4 Paula, Nico 7 Drolsum, Syver 9 Roquet, Max 11 Collins, Ryan 12 Estrada, Diego 14 Haber, Daniel 17 Sack, Michaelan 20 Davis, John 20 Davis, John 20 Davis, John 20 Davis, John TEAM Tetals Attack By Set Set K E TA Pet Sideout		2 5 5 5 5 1 5 1 5 1 5 1 5 5 1 5	1 2 10 15 4 14	6 4 2 2 8	2 3 37 23 9 3 28 28	.500 .667 .000 .1000 .108 .000 .478 .222 667 .000 .214 .000 .207	37 1 5 1	. 1 . 8 . 6 . 2 . 3 . 1 . 1 . 1 . 1 . 2 1 . 1 . 2 1 1 1 1 1 1 	.000 4 .440 5 .000 5 .500 6 .000 .000 .000 .000 3 .366 oville	2 3	1 1 5 2 2 2 21	2 19 1 13 2 11 10 21 92	.947 .000 .000 .615 .500 .818 .800 .000 .762 .000 .772 T T	25 1 27	2 1	.000 .926 .333 .964 .000 .857 .000 .000 1.000 1.000 .893 EAM E	4 13 1 9 4 4 4 37 3LO		1 3 1 3 2		. 4 . () . 1 . () . 1 . () . () . () . () . () . () . () . ()
2 Simpson, Tyler 3 Morgan, Tyler 4 Paula, Nico 7 Drolsum, Syver 9 Roquet, Max 11 Collins, Ryan 12 Estrada, Diego 14 Haber, Daniel 17 Sack, Michael 20 DeGraaf, Nathan 22 Davis, John 22 Paryer, Christian Tetals Attack By Set Set K E TA. Pet Sideout 1 12 2 19 A381 13-12 1 2 5 24 422 13-23 3 8 9 28 -036 13-25	Pct 76% 52%	2 5 5 5 5 1 5 1 5 1 5 1 5 5 1 5	1 2 10 15 4 14	6 4 2 2 8	2 3 37 23 9 3 28 28	.500 .667 .000 .1080 .000 .478 .222 667 .000 .214 .000 .214 .000 .207	37	. 1 . 8 . 6 . 2 . 3 . 1 . 1 . 1 . 1 . 1 . 2 . 1 . 1 . 2 	.000 4 .440 5 .000 5 .500 6 .000 2 .417 7 .143 5 .000 .000 .000 3 .366 0 .000 3 .366	2 3 1	1 1 5 1 2 2 5 1 2 2	2 19 1 13 2 11 10 21 92	.947 .000 .000 .615 .500 .818 .800 .000 .762 .000 .772 T Y Are : 900	25 1 27 18 18 1 3 75 TOTA	2 1	.000 .000 .926 .333 .964 .000 .857 .000 .000 1.000 .000 .893 EAM E	4 13 1 9 4 4 37 8LO		1 3	· · · · · · · · · ·	. 4 . () . () . 1 . () . () . () . () . () . () . () . ()
2 Simpson, Tyler 3 Morgan, Tyler 4 Paula, Nico 7 Drolsum, Syver 9 Roquet, Max 11 Collins, Ryan 12 Estrada, Diego 14 Haber, Daniel 17 Sack, Michael 20 DeGraaf, Nathan 22 Davis, John 22 Davis, John 22 Davis, John 22 Davis, John TEAM Tetals Set K E TA Pet Sideout 12 6 20 - 009 52 5 - 000 9-24 3 8 9 28 - 009 13-25 4 6 6 25 000 9-24 5 000 9-24	Pct 77% 56% 52%	2 5 5 5 5 1 5 1 5 1 5 1 5 5 1 5	1 2 10 15 4 14	6 4 2 2 8	2 3 37 23 9 3 28 28	.500 .667 .000 .1080 .000 .478 .222 .667 .000 .214 .000 .207 Sit Da Re	37 1 5 1	. 1 . 8 . 6 . 2 . 3 . 1 . 1 . 1 . 1 . 1 . 1 . 1 . 1 . 1 . 1	.000 4 .440 5 .000 5 .500 6 .000 .000 .000 .000 .000 .000 .000	2 3 1	1 1 5 1 2 2 5 1 2 2	2 19 1 13 2 11 10 21 92	.947 .000 .000 .615 .500 .818 .800 .000 .762 .000 .772 T Y Are : 900	25 1 27 18 18 1 3 75 TOTA	2 1	.000 .000 .926 .333 .964 .000 .857 .000 .000 1.000 .000 .893 EAM E	4 13 1 9 4 4 37 8LO		1 3	· · · · · · · · · ·	. 4 . () . () . 1 . () . () . () . () . () . () . () . ()
2 Simpson, Tyler 3 Morgan, Tyler 4 Paula, Nico 7 Drolsum, Syver 9 Roquet, Max 11 Collins, Ryan 12 Estrada, Diego 14 Haber, Daniel 17 Sack, Michael 20 DeGraaf, Nathan 22 Davis, John 22 Paryer, Christian Tetals Attack By Set Set K E TA. Pet Sideout 1 12 2 19 A381 13-12 1 2 5 24 422 13-23 3 8 9 28 -036 13-25	Pct 76% 52%	2 5 5 5 5 1 5 1 5 1 5 1 5 5 1 5	1 2 10 15 4 14	6 4 2 2 8	2 3 37 23 9 3 28 28	.500 .667 .000 .1080 .000 .478 .222 .667 .000 .214 .000 .207 Sit Da Re	37 1 5 1	. 1 . 8 . 6 . 2 . 3 . 1 . 1 . 1 . 1 . 1 . 2 . 1 . 1 . 2 	.000 4 .440 i .000 : .500 .000 .000 .000 .000 .000 .000 .000	2 3 1	1 1 5 1 2 2 5 1 2 2	2 19 1 13 2 11 10 21 92	.947 .000 .000 .615 .500 .818 .800 .000 .762 .000 .772 T Y Are : 900	25 1 27 18 1 3 75 TOT, 75 TOT, 75	2 1	.000 .926 .333 .964 .000 .857 .000 .000 1.000 .000 .000 .000 .000 .0	4 13 1 9 4 4 37 8LO		1 3	· · · · · · · · · ·	. 4 . () . () . 1 . () . () . () . () . () . () . () . ()

GAME FOUR @ LEWIS (1/13): 3-2 LOSS

BYU MEN'S VOLEYBALL 2024

		1			ttack				Set			e .	arve			ecep				Block	. 1		
# BYU	1 (2) 3 (4) 5	s	к	Ē	TA	Pct	Ast			Pct	SA		TA	Pct	0	RE		Dig		BA		BHE	Pts
1 Benson, Luke		2	8		11	.727	1		1	1.000		2	8	.750	12	2	.857	4		1	1		8.5
3 Herget, Tyler		4		1	3	333	45	1	83	.542	1	1	16	.938			.000	9		1		1	1.5
4 Stanley, Jon		4				.000				.000			4	1.000			.000						0.0
6 Fife, Jackson	LLLL	4																					
9 Moser, Trent		4	22	4	41	.439				.000	1	4	15	.733	15	5	.750	6		2			24.0
10 Julien, Gavin		4	5	1	9	.444		1	2	.000	1		12	1.000			.000	1		3	1		7.5
13 Browne, Kupono		4	8	5	20	.150	1		3	.333	4	4	22	.818		1	.000	6					12.0
4 Little, Ian		3				.000				.000		2	5	.600			.000						0.0
15 Adam, Bernardo	ιιιι	4				.000	1		7	.143					23		1.000	4					0.0
1 Taylor, Teon		4	4	1	7	.429			1	.000		2	6	.667		1	.000		2				6.0
23 Ramanis, Miks TEAM		2	2	4	10	200	1		3	.333		1	8		14	1	.933	4					2.0
						.000				.000				.000			.000						0.0
Totals		4	49	16	101	.327	49	2	99	.495	7	16	96	.833	64	10	.865	34	2	7	2	1	61.5
Attack By Set														T	оти	U. TE	EAM E	3LO	ска		1	5.5	
Set K E TA Pct Sideout	Pct						т sc						1	2		3	4			.		cord	
1 13 7 28 .214 19-27	70%					BY		, UK	ES			(3)	28	∠ 19			4 25				. 0-0	cora	s:
2 9 6 26 .115 15-24	62%								Barb			(1)	∠8 26	25			25 20				0-0		
3 12 1 24 .458 14-23	60%					00	541	ita	Dail	ara		(1)	20	25	-	2	20			2-4,	, 0-0		
4 15 2 23 .565 16-20	80%																						
# UC Santa Barbara	12345	s	к	A E	ttack TA		Ast		Set		~ •	Se SE	erve	Pct		ecep RE		Dig		Block BA		BHE	Pts
1 Glenn, laden	1111	4	ĸ	-	10	Pu	Asi	EII	1/	Fu	34	3E	I/A	Fu	0	RE	Fu	Dig	00	DA	DE	DHE	FIS
2 Bianchi, Geste		4	24	5	48	.396				.000	3	6	17	.647			.000			3	1		28.5
5 Bruening, George		4	8	4	14	.286				.000		2	12		27	5	.844	6		8			12.0
6 Walmer, Jack		4	1	1	3	.000	45	1	98	.459	1	5	16	.688		ŭ	.000	5	÷	2	1	1	3.0
7 Coordt, Ben		1	1		2	.500				.000	2			1.000	5		1.000						3.0
8 Collins, Sam		3				.000				.000	1	1	4	.750			.000					i.	1.0
1 Lang, Dominic		1				.000				.000		1	1	.000			.000						0.0
2 Kane, Patrick		4	8	5	23	.130			1	.000	1	3	20	.850	16	2	.889	6		2		1	10.0
15 Johnson, Dain		4	2		3	.667			1	.000		2	8	.750			.000			8			6.0
		4	4	3	11	.091				.000	2		11	1.000			.000		1	5	2		9.5
l6 Aruya, Josh	LLLL	4				.000	3		6	.500					25		1.000	8					0.0
7 Wallace, Joe		1				.000				.000			1	1.000			.000						0.0
7 Wallace, Joe 4 Loncar, Owen						.000				.000				.000			.000						0.0
7 Wallace, Joe					104	.288	48	1	106	.453	10	20	94	.787	73	7	.912	28	1	28	4	2	73.0
7 Wallace, Joe 4 Loncar, Owen		4	48	18	10.4																		
7 Wallace, Joe 24 Loncar, Owen TEAM Totals		4	48	18	104									- T)	OTA	VL TE	EAM E	3LO	CKS		1	5.0	
7 Wallace, Joe 24 Loncar, Owen TEAM	Pct	4	48	18	104																		
17 Wallace, Joe 24 Loncar, Owen TEAM Totals Attack By Set		4	48	18	104	C 10			+- P	arba		Cal	if (1	Dob (cium						
7 Wallace, joe 24 Loncar, Owen TEAM Tetals Attack By Set Set K E TA Pct Sideout 1 13 5 29 .276 18-27 2 11 2 0. 450 16-20	Pct 66% 80%	4	48	18	104									Rob (20				
17 Walfacé, joe 24 Loncar, Owen TEAM TEAM Attack By Set Set K E TA Pct Sideout 1 13 5 29 .276 18-27 2 11 2 20 .450 16-20 3 13 8 30 .167 13-24	Pct 66% 80% 54%	4	48	18	104	Da	te:	01	19/	2024		Atte	end	642	1		Time	2		orri	1.1	adco	.,
Totals Attack By Set Set K E TA Pct Sideout 1 13 5 29 .276 18-27 2 11 2 20 .450 16-20	Pct 66% 80%	4	48	18	104	Da Re	te: fere	01	19/	2024		Atte	end		1		Time	2		arri	i, Lir	ndse	у
17 Walfacé, joe 24 Loncar, Owen TEAM TEAM Attack By Set Set K E TA Pct Sideout 1 13 5 29 .276 18-27 2 11 2 20 .450 16-20 3 13 8 30 .167 13-24	Pct 66% 80% 54%	4	48	18		Da Re	te:	01	19/	2024 rton	Ful	Atte	end Ser	642 gio C	1		Time z, To	: 2: om		arri	i, Lir	ndse	у
17 Walfacé, joe 24 Loncar, Owen TEAM TEAM Attack By Set Set K E TA Pct Sideout 1 13 5 29 .276 18-27 2 11 2 20 .450 16-20 3 13 8 30 .167 13-24	Pct 66% 80% 54%	4	48	18		Da Re Ca	te: fere	01, ees	19/ : Bu	2024	Ful	Atte	end	642	1		Time z, To	2		arri	i, Lir	ndse	у

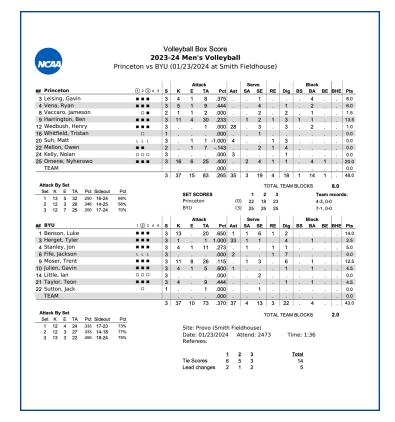
GAME FIVE AT UCSB (1/19): 3-1 WIN

~	C 4														ore													
~~~~~~~~~~~~~~~~~~~~~~~~~~~~~~~~~~~~~~	C44							20	)23	3-2	4 M	en'	S	Vol	leyl	ba	11											
## F						Princeto	n י	vs I	ΒYι	) (O	1/2	2/2	02	4 a	t Sm	hith	n Fi	eld	lhou	se)	)							
	Princ	etor	,			1 2 3 4 5	5 8	ĸ	A E	ttack TA	Pct	Ast		Set TA	Pct	SA	Se SE	erve TA	Pct		ecep RE		Dig		Block BA		BHE	Pts
3 L	Leisin	g, Gi	avin				12	2 1	1	3	.000		1	1	.000		1	5	.800			.000						1.0
4 \	Vena,	Rya	n				3	3 3		6	.500			1	.000		3	10	.700			.000	1		7	1		6.5
	Vacca						12																					
9 H	Harrin	gtor	n, Ben				3	8 9	10	25	040			2	.000	3	6	14	.571	12	2	.857		1	4	1		15.0
16 \	Whitfi	eld,	Trista	n			11	2		4	.500	L .		1	.000		2	3	.333			.000	1	I .				2.0
	Suh, N					LLL	3				.000			6	.167					22	1	.957						0.0
	Mellor						3		5	20	.100			3	.333		3	7	.571	1		1.000			2			8.0
	Kelly,						3					27		65	.415				1.000			.000			1			0.5
	Omen	e, N	yhero	wo			3	8 10	4	19	.316				.000	2	4	10	.600	19	1	.950	3		1			12.5
1	TEAM										.000				.000				.000			.000						0.0
1	Totals						3	32	20	79	.152	29	1	79	.367	5	19	65	.708	54	4	.931	14	1	15	2	•	45.5
Att	tack B	y Se	t																т	ота	L TI	EAM B	BLOO	скз			8.5	
Se	et K	E	TA	Pct	Sideout	Pct					er	TSC	00	Ee				1	2		3				Ter		ecord	
1		9	27	.074		58%						incet		сə			(0)	23	19	2						. 0-0		5:
2		3	19	.368		64%					BY		.011															
3	3 11	8	33	.091	15-24	62%					вт	U					(3)	25	25	2	5				6-1	, 0-0		
## E	BYU					1 ② 3 4 5	5 8	ĸ	E	ttack TA	Pct	Ast		Set TA	Pct	SA	Se SE	erve TA	Pct		ecep RE	tion Pct	Dig		Block BA		BHE	Pts
1 E	Benso	n, Li	Jke				3	8 8	1	15	.467			2	.000	2	3	13	.769	13	1	.929	3			1		10.0
3 1	Herge	t, Ty	ler				3		1	3		27		51	.529	1	3	13	.769			.000			3			3.5
4 5	Stanle	y, Jo	n				13			6	.500			1	.000		2	10	.800	5	1	.833	1		2			4.0
6 F	Fife, la	acks	on			DLL	3	8 .			.000	2		8	.250				.000	13	2	.867	4					0.0
9 1	Moser	, Tre	nt				3	3 12	5	21	.333	1		1	1.000		4	9	.556			.000	2		3			13.5
10 ]	ulien,	Gav	/in				3	3 3		4	.750				.000	1	2	12	.833			.000	1	1	4			7.0
14 L	Little,	lan					3	8.			.000				.000		1	3	.667			.000						0.0
15 /	Adam	, Ber	mardo	)		L	1				.000			1	.000				.000	7		1.000						0.0
21 7	Taylor	, Te	on				3	8 4	1	8	.375			1	.000			12	1.000			.000	1		4			6.0
23 F	Rama	nis, I	Miks				1		3	4	750				.000			1	1.000	3		1.000						0.0
1	ТЕАМ										.000				.000				.000		1	.000						0.0
٦	Totals						3	31	11	61	.328	30		65	.462	4	15	73	.795	41	5	.891	20	1	16	1		44.0
	tack B			_	_														т	ота	L TI	EAM B	BLOO	скѕ			9.0	
Se		E	TA		Sideout	Pct																						
1		8	21	.048		62%					Si	te: F	ro	/0 (!	Smith	n Fi	eldł	nous	se)									
2		2	21 19	.571 .368		84% 72%					Da	ate:	01	22/	2024		Atte	end	: 273	5		Tim	ie: 1	1:38	8			
3	5 8	1	19	.308	16-22	1270					Re	efere	ees	:														
															1		2	<u>3</u>					otal					
												e Sc			7		7	4					18					
											Le	ad c	har	nges	4		3	1					8					

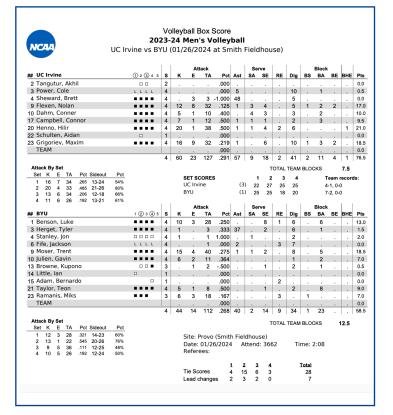
# GAME 7 VS PRINCETON (1/22): 3-0 WIN

	′U vs UC S	an	ta	Bai	rba	ra (C	)1/	20	/20	24 a	at F	Rob	G	ymn	asi	um	ר)						
## BYU	1 2 3 4	s s	ĸ		ttack TA	Pct	Ast		Set TA	Pct	SA	Se SE	erve TA	Pct	В 0	ecept RE		Dia		Block BA		BHE	Ľ
1 Benson, Luke		1				.000				.000		1	2	.500			.000						t
3 Herget, Tyler		3	1	2	3	333	40		62	.645	2		14	1.000			.000	5	i.	1			i.
4 Stanley, Jon		3				.000				.000			3	1.000	3		1.000						Г
6 Fife, Jackson	LLL	3																					
9 Moser, Trent		3	14	2	23	.522	2		2	1.000		5	9	.444	14	1	.933	3		2			1
10 Julien, Gavin		3	2		3	.667			1	.000		3	9	.667			.000			5			
13 Browne, Kupono		3	10	3	17	.412	1	1	4	.250	1	6	14	.571			.000	3		5	1		1
14 Little, Ian		3				.000				.000	1	1	6	.833			.000		1.1				
15 Adam, Bernardo	LLL	3				.000			5	.000						1	.955	3					1
21 Taylor, Teon		3	6		8	.750				.000		2	8	.750			.000			2			
23 Ramanis, Miks		3	13	4	23	.391	1		4	.250		3	11	.727	16	1	.941	4					1
TEAM						.000				.000			1	.000			.000						1
Totals		3	46	11	77	.455	44	1	78	.564	4	21	76	.724	54	3	.947	18	۱÷	15	1	·	5
Attack By Set														т	ΟΤΑ	L TE	EAM E	LO	CKS			7.5	
Set K E TA Pct Sideou 1 13 3 22 455 17-23	t Pct 73%					SE	rso	COF	IES				1	2		3				Теа	am r	ecord	is:
2 18 5 30 .433 19-21	73% 90%					BY	J				1	(3)	25	25	2	7				5-1	, 0-0		
## UC Santa Barbara	1 2 3 4	5 5	к	A' E	ttack TA	Pct	Ast		Set TA	Pct	SA	Se SE	erve TA	Pct		ecept RE		Dig		Block BA		BHE	
1 Glenn, Jaden	LLL	3				.000			1	.000				.000	6		1.000	1					
2 Bianchi, Geste		2	7	2	15	.333			1	.000	1	2	12	.833			.000	1		2			
3 Birg, Owen		2	6	1	12	.417			4	.000		1	8	.875	17	1	.944	2			1		
5 Bruening, George		3	5	4	13	.077				.000		2	5	.600	9	1	.900	1		1			
6 Walmer, Jack		3			1		29	1	62	.468		2	12	.833			.000	2		2	1		Ľ
7 Coordt, Ben		1	2	1	5	.200				.000	2	1	5	.800	7	1	.875	1	1				1
8 Collins, Sam 11 Lang, Dominic		1				.000				.000			1	1.000			.000						1
11 Lang, Dominic 12 Kane, Patrick		2		i	9	.000				.000			4	1.000	-	÷	.000	1	1				
		3	3	1		.000				.000		3	3 8	1.000	5	1	.833	1					0
15 Johnson Dain		3	.5		6	.833				.000		1	6	.833			.000		1		1		8
15 Johnson, Dain		3	5		0	.000			4	.000			0	.000	7		1.000	4	1				0
16 Aruya, Josh		1	4	5	10	100			1	.000			5	1.000	,		.000	1	1				
16 Aruya, Josh 17 Wallace, Joe						.000	÷.	÷.		.000		÷.		.000	÷	÷.	.000		i i			L.	0
16 Aruya, Josh	•						29	1	73	.397	3	12	69	.826	51	4	.927	15	2	9	3		4
16 Aruya, Josh 17 Wallace, Joe 24 Loncar, Owen	•	3	32	14	72	.250									от <b>л</b>								
16 Aruya, Josh 17 Wallace, Joe 24 Loncar, Owen TEAM	•	3	32	14	72	.250																6 6	
16 Aruya, Josh 17 Wallace, Joe 24 Loncar, Owen TEAM Totals Attack By Set Set K E TA Pct Sideou	t Pct	3	32	14	72	.250								т			EAM E	LO	CKS			6.5	
16 Aruya, josh 17 Wallace, joe 24 Loncar, Owen TEAM Totals Attack By Set Set K E TA Pct Sideou 1 14 5 26 346 17-25	t Pct 68%	3	32	14	72			San	ta B	arba	ıra.	Cal	if. (						CKS			6.5	
16 Aruya, josh 17 Wallace, joe 24 Loncar, Owen TEAM Totals Attack By Set Set K E TA Pct Sideou 1 14 5 26 346 17-25 2 6 2 19 211 18-24	t Pct 68% 75%	3	32	14	72	Sit	e: 5			arba				T Rob ( : 502	Gym	nna		)				6.5	
16 Aruya, josh 17 Wallace, joe 24 Loncar, Owen TEAM Totals Attack By Set Set K E TA Pct Sideou 1 14 5 26 346 17-25	t Pct 68%	3	32	14	72	Sit	e: S	01	/20/	2024	۲Ľ.	Att	end	Rob (	Gyn	na	sium Time	)	:41			6.5	
16 Aruya, josh 17 Wallace, joe 24 Loncar, Owen TEAM Totals Attack By Set Set K E TA Pct Sideou 1 14 5 26 346 17-25 2 6 2 19 211 18-24	t Pct 68% 75%	3	. 32	14	72	Sit	e: S	01	/20/	2024 ny C	han	Att , Pł	end nil M	Rob ( : 502	Gyn	na	sium Time urst,	) : 1 To	:41 m L			6.5	
16 Aruya, josh 17 Wallace, joe 24 Loncar, Owen TEAM Totals Attack By Set Set K E TA Pct Sideou 1 14 5 26 346 17-25 2 6 2 19 211 18-24	t Pct 68% 75%	3	. 32	14	72	Sit Da Re	e: S	01 ees	/20/ :: To	2024	han L	Att	end	Rob ( : 502 leyer	Gyn	na	sium Time urst, <b>T</b> c	)	:41 m L			6.5	

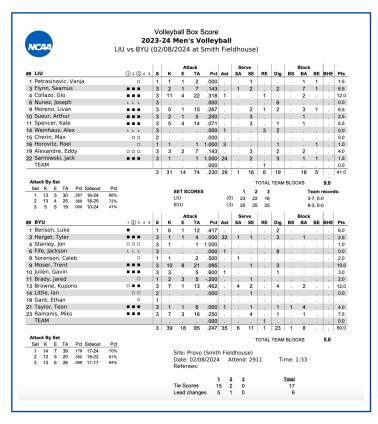
# GAME SIX AT UCSB (1/20): 3-0 WIN



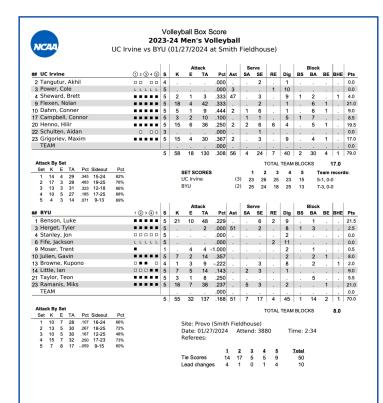
# GAME 8 VS PRINCETON (1/23): 3-0 WIN



# GAME 9 VS UC IRVINE (1/26): 3-1 LOSS



# GAME 11 VS LONG ISLAND (2/8): 3-0 WIN

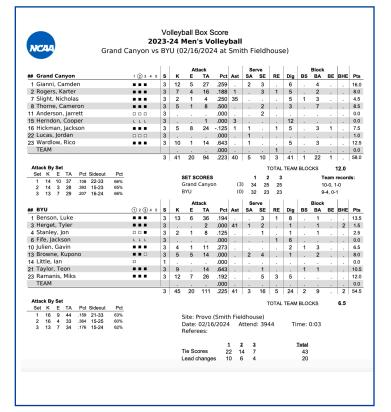


# GAME 10 VS UC IRVINE (1/27): 3-2 LOSS

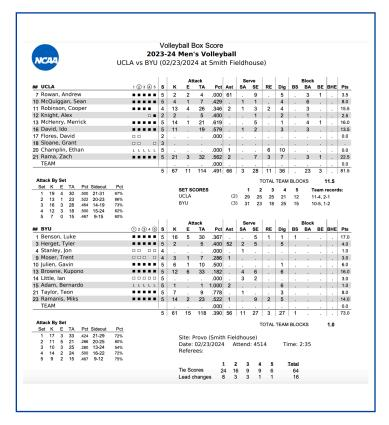
					ox S											
	202	23-	24 N	1en'	s Vo	lley	ball									
NC44	LIU vs BYU (	02	/10/2	2024	at S	mith	Fie	ldho	use)							
## LIU	1 ② 3 4 5	s	к	Att	ack TA	Bet	Ast	Se SA	rve SE	RE	Dig	BS	Block BA		BHE	Pts
1 Petrasinovic, Vanja	12345	2	3	1	8	.250	1	37	1	1	1	65	DA		DIIL	3.0
3 Flynn, Seamus		3	4	1	10	.250			1	1	1	1	1			5.5
4 Collazo, Gio		3	4	5	17	.059	2		1	2	8		1			6.5
6 Nunez, Joseph		3	0	Ŭ		.000	2			1	4					0.0
9 Moreno, Livan		3	4	1	8	.375	1		1	2				÷	1	4.0
10 Sueur, Arthur		3	3		6	.500			5	~	1		2			4.0
11 Spencer, Kale		1	2	1	4	.250			1							2.0
14 Weinhaus, Alex		3				.000				2	2					0.0
15 Cherin, Max		1				.000										0.0
16 Horovitz, Roei		3	3	2	5	.200	11				3	1	1			4.5
19 Alexandre, Eddy		3	6	3	11	.273			1		4				1.	6.0
22 Sarnowski, Jack		2				.000	14		2		÷	1	1		1	1.5
TEAM						.000				1						0.0
		3	31	14	69	.246	29		13	9	24	3	6		1	37.0
Attack By Set			-		-		-									
Set K E TA Pct Sideout Pc	+									OTAL	TEAM	BLOG			6.0	
1 7 3 16 250 14-25 565	<u>.</u>				ORES			1						eam		is:
1 7 3 16 .250 14-25 569 2 11 4 25 .280 17-24 709			L.	U	ORES		(0	) 18	18	21			3	-8, 0-	0	is:
	6		L.		ORES		(0 (3	) 18	18	21			3		0	is:
2 11 4 25 280 17-24 709	6		L.	U				) 18	18 25	21		I	3	-8, 0- -3, 0-	0	is:
2 11 4 25 .280 17-24 709	6	s	L.	IU IYU		Pct		) 18 ) 25	18 25	21	Dig	BS	3 9	⊦8, 0- ⊦3, 0-	0	ls: Pts
2 11 4 25 .280 17-24 709 3 13 7 28 .214 16-25 649	6	<b>s</b> 3	E	IU IYU Att	ack	Pct	(3	) 18 ) 25   <b>Se</b>	18 25	21 25	Dig 8	BS	3 9 Block	⊦8, 0- ⊦3, 0-	) ) 	
2 11 4 25 .280 17-24 703 3 13 7 28 .214 16-25 643 ## BYU 3 Herget, Tyler 4 Stanley, Jon	() 2 (3) 4 5	3 3	E K	IU IYU Atta	ack TA	.000 .077	(3 Ast	) 18 ) 25 Se SA	18 25 7Ve SE	21 25		BS 1	3 9 Block BA	⊦8, 0- ⊦3, 0-	) ) 	Pts
2 11 4 25 280 17.24 70 3 13 7 28 214 16-25 649 ## BYU 3 Herget, Tyler 4 Stanley, Jon 6 Fife, Jackson	() 2 (3) 4 5 ■ ■ ■	3 3 3	к 1 3	IU IYU Atta E 1	ack TA 2	.000	(3 Ast 31 1	) 18 ) 25 Se SA	18 25 7Ve SE 4	21 25 RE	8 1		3 9 Block BA 3	-8, 0- -3, 0- BE	BHE	Pts 5.5
2 11 4 25 20 17.24 70 3 13 7 28 214 16-25 643 <b>## BYU</b> 3 Herget, Tyler 4 Stanley, Jon 6 Fife, Jackson 9 Moser, Trent	() 2 (3) 4 5 	3 3	к 1 3	Atta E 1 2	ack TA 2 13	.000 .077	(3 Ast 31	) 18 ) 25 Se SA	18 25 7Ve SE 4	21 25 RE	8	1	3 9 Block BA 3 2	-8, 0- -3, 0- BE	BHE	Pts 5.5 5.0
2 11 4 25 280 17.24 70 3 13 7 28 214 16-25 649 ## BYU 3 Herget, Tyler 4 Stanley, Jon 6 Fife, Jackson 9 Moser, Trent 13 Browne, Kupono	() 2 (3) 4 5 	3 3 3 2 3	к 1 3	IU Atta E 1 2	ack TA 2 13	.000 .077 .000 .333 .480	(3 Ast 31 1	) 18 ) 25 Se SA	18 25 7ve SE 4 2 6	21 25 RE	8 1	1	3 9 Block BA 3 2	-8, 0- -3, 0- BE	BHE	Pts 5.5 5.0 0.0
2 11 4 25 280 17.24 707 3 13 7 28 214 16-25 441 ## BYU 3 Herget, Tyler 4 Stanley, Jon 6 Fife, Jackson 9 Moser, Trent 13 Browne, Kupono 14 Little, Ian	() 2 (3) 4 5 	3 3 3 2 3 2 2	к 1 3 3 14	IU IYU <b>Att</b> 1 2 1	ack TA 2 13 6	.000 .077 .000 .333	(3 Ast 31 1	) 18 ) 25 Se SA 3	18 25 7ve SE 4	21 25 RE	8 1 1	1	3 9 Block BA 3 2 1	+8, 0- +3, 0- BE	BHE	Pts 5.5 5.0 0.0 3.5
2 11 4 25 280 17.24 70 3 13 7 28 214 16-25 641 # BYU 3 Herget, Tyler 4 Stanley, Jon 6 Fife, Jackson 9 Moser, Trent 13 Browne, Kupono 14 Little, Jan 19 Gant, Ethan	() 2 () 4 5 	3 3 2 3 2 3 2 3	к 1 3 3 14 3	IU IYU <b>Att</b> 1 2 1	ack TA 2 13 6 25 7	.000 .077 .000 .333 .480 .000 .286	(3 Ast 31 1	) 18 ) 25 Se SA 3	18 25 7ve SE 4 2 6	21 25 RE	8 1 1	1	3 9 Block BA 3 2 1 1 4	H8, 0- H3, 0- BE	BHE	Pts 5.5 5.0 0.0 3.5 17.5 0.0 5.0
2 11 4 25 280 17.24 70 3 13 7 28 214 16-25 41 ## BYU 3 Herget, Tyler 4 Stanley, Jon 6 Fife, Jackson 9 Moser, Trent 13 Browne, Kupono 14 Little, Ian 19 Gant, Ethan 21 Taylor, Teon	() 2 () 4 5 	3 3 2 3 2 3 3 3 3	к 1 3 3 14	IU Atta E 1 2 1 2	ack TA 2 13 6 25	.000 .077 .000 .333 .480 .000 .286 .333	(3 Ast 31 1	) 18 ) 25 Se SA 3	18 25 7ve SE 4 2 6	21 25 RE	8 1 1	1	3 9 Block BA 3 2 1 1	H8, 0- H3, 0- BE	BHE	Pts 5.5 5.0 0.0 3.5 17.5 0.0 5.0 4.5
2 11 4 25 280 17.24 70 3 13 7 28 21 16.25 641 ## BYU 3 Herget, Tyler 4 Stanley, Jon 6 Fife, Jackson 9 Moser, Trent 18 Browne, Kupono 14 Little, Jan 19 Gant, Ethan 21 Gant, Ethan 21 Suttor, Jack	() 2 (3) 4 5 	3 3 2 3 2 3 3 3 3 1	к 1 3 3 14 3	IU IYU Atta 1 2 1 2 1 2 1	ack TA 2 13 6 25 7	.000 .077 .000 .333 .480 .000 .286	(3 Ast 31 1 2	) 18 ) 25 Se SA 3	18 25 7ve SE 4 2 6	21 25 RE	8 1 1 4	1	3 9 Block BA 3 2 1 1 4 3	H8, 0- H3, 0- BE	BHE	Pts 5.5 5.0 0.0 3.5 17.5 0.0 5.0
2 11 4 25 280 17.24 70 3 13 7 28 214 16-25 41 ## BYU 4 Stanley, Jon 6 Fife, Jackson 9 Moser, Trent 19 Gant, Ethan 19 Gant, Ethan 21 Taylor, Teon 22 Sutton, Jack 23 Ramanis, Miks	() 2 (3) 4 5 	3 3 2 3 2 3 3 3 3	к 1 3 3 14 3	IU IYU Atta 1 2 1 2 1 2 1	ack TA 2 13 6 25 7 3	.000 .077 .000 .333 .480 .000 .286 .333 .000 .429	(3 Ast 31 1 2	) 18 ) 25 Se SA 3	18 25 7ve SE 4 2 6	21 25 RE	8 1 1	1	3 9 Block BA 3 2 1 1 4	8, 0 -3, 0 - - - - - - - - - - - -	BHE	Pts 5.5 5.0 0.0 3.5 17.5 0.0 5.0 4.5 0.0 14.5
2 11 4 25 280 17.24 70 3 13 7 28 21 16.25 641 ## BYU 3 Herget, Tyler 4 Stanley, Jon 6 Fife, Jackson 9 Moser, Trent 18 Browne, Kupono 14 Little, Jan 19 Gant, Ethan 21 Gant, Ethan 21 Suttor, Jack	() 2 (3) 4 5 	3 3 2 3 2 3 3 3 3 1	к 1 3 14 3 14 3 2	IU PYU Att. E 1 2 1 2 1 1 2 1	ack TA 2 13 6 25 7 3 3 3	.000 .077 .000 .333 .480 .000 .286 .333 .000 .429 .000	(3 Ast 31 1 2	) 18 ) 25 Se SA 3	18 25 7ve 8E 4	21 25 RE	8 1 1 4	1	3 9 Block BA 3 2 1 1 4 3	8, 0 -3, 0 - - - - - - - - - - - -	BHE	Pts 5.5 5.0 0.0 3.5 17.5 0.0 5.0 4.5 0.0 14.5 0.0
2 11 4 25 28 17.24 70 3 13 7 28 21 16.25 641 ## BYU 3 Harget, Tyler 4 Stanley, Jon 6 Fife, Jackson 9 Moser, Trent 18 Browne, Kupono 14 Little, Jan 19 Gant, Ethan 21 Gant, Ethan 21 Suttor, Jack 23 Suttor, Jack 23 Suttor, Jack	() 2 (3) 4 5 	3 3 2 3 2 3 3 3 1 3	к 1 3 14 3 14 3 2	IU PYU Att. E 1 2 1 2 1 1 2 1	ack TA 2 13 6 25 7 3 3 3	.000 .077 .000 .333 .480 .000 .286 .333 .000 .429	(3 Ast 31	) 18 ) 25 Se SA 3	18 25 7ve 8E 4	21 25 RE	8 1 1 4	1	3 9 Block BA 3 2 1 1 4 3	8, 0 -3, 0 - - - - - - - - - - - -	BHE	Pts 5.5 5.0 0.0 3.5 17.5 0.0 5.0 4.5 0.0 14.5
2 11 4 25 28 17.24 70 3 13 7 28 21 16.25 641 ## BYU 3 Harget, Tyler 4 Stanley, Jon 6 Fife, Jackson 9 Moser, Trent 18 Browne, Kupono 14 Little, Jan 19 Gant, Ethan 21 Gant, Ethan 21 Suttor, Jack 23 Suttor, Jack 23 Suttor, Jack	() 2 (3) 4 5 	3 3 2 3 2 3 3 1 3 1 3 1	к 1 3 14 3 2 10	IU PYU 1 2 1 2 1 1 1 1	ack TA 2 13 6 25 7 3 3 21	.000 .077 .000 .333 .480 .000 .286 .333 .000 .429 .000 .000	(3 Ast 31	) 18 ) 25 Se SA 3	18 18 25 10 10 10 10 10 10 10 10 10 10	21 25 RE	8 1 4	1	399 Block BA 32 11 4 33 33 17	+8, 0- +3, 0- - - - - - - - - - - - - - - - - - -	BHE	Pts 5.5 5.0 0.0 3.5 17.5 0.0 5.0 4.5 0.0 14.5 0.0 14.5 0.0 0.0
2 11 4 25 28 17.24 70 3 13 7 28 214 16.25 617 # BYU 3 Harget, Tyler 4 Stanley, Jon 6 Fife, Jackson 9 Browne, Kupono 14 Little, Jan 16 Gant, Ethan 21 Taylor, Teon 22 Sutton, Jack 23 Agamanis, Miks 24 Spilsbury, Brigham TEAM Attack By Set Set K E TA Pet Sideout Peterson		3 3 2 3 2 3 3 1 3 1 3 1	к 1 3 14 3 2 10	IU PYU 1 2 1 2 1 1 1 1	ack TA 2 13 6 25 7 3 3 21	.000 .077 .000 .333 .480 .000 .286 .333 .000 .429 .000 .000	(3 Ast 31	) 18 ) 25 Se SA 3	18 18 25 10 10 10 10 10 10 10 10 10 10	21 25 RE	8 1 4	1	399 Block BA 32 11 4 33 33 17	+8, 0- +3, 0- - - - - - - - - - - - - - - - - - -	BHE	Pts 5.5 5.0 0.0 3.5 17.5 0.0 5.0 4.5 0.0 14.5 0.0 14.5 0.0 0.0
2 11 4 25 28 17.24 70 3 13 7 28 214 16-25 647 # BYU 3 Herget, Tyler 4 Stanley, Jon 6 Fife, Jackson 9 Moser, Trent 13 Browne, Kupono 14 Little, Jan 19 Gant, Ethan 21 Taylor, Teon 22 Sutton, Jack 23 Spilsbury, Brigham TEAM Attack By Set Set K E TA Pct Sideout P Roter 1 10 5 17 284 14-18 77		3 3 2 3 2 3 3 1 3 1 3 1	к 1 3 14 3 2 10 36	Att. PYU Att. 1 2 1 2 1	ack TA 2 13 6 25 7 3 3 21	.000 .077 .000 .333 .480 .000 .286 .333 .000 .429 .000 .000 .338	(3 Ast 31 1 2 1	) 18 ) 25 Se SA 3	18 18 25 7 7 7 7 7 7 7 7 7 7 7 7 7	21 25 RE	8 1 4	1	399 Block BA 32 11 4 33 33 17	+8, 0- +3, 0- - - - - - - - - - - - - - - - - - -	BHE	Pts 5.5 5.0 0.0 3.5 17.5 0.0 5.0 4.5 0.0 14.5 0.0 14.5 0.0 0.0
2 11 4 25 28 17.24 70 3 13 7 28 214 16.25 617 # BYU 3 Herget, Tyler 4 Stanley, Jon 6 Fife, Jackson 9 Moser, Trent 13 Browne, Kupono 14 Litte, Jan 10 Gart, Ethan 21 Taylor, Teon 22 Sutton, Jack 23 Spilsbury, Miks 23 Spilsbury, Miks 24 Spilsbury, Miks 24 Spilsbury, Miks 24 Spilsbury, Miks 24 Spilsbury, Miks 25 Sutton, Jack 50 June 10 5 17 294 14-18 77 1 10 5 17 294 14-18 77 2 12 2 30 333 18-19 941		3 3 2 3 2 3 3 1 3 1 3 1	к 1 3 3 14 3 2 10 36	Att. PYU Att. E 1 2 1 2 1	ack TA 2 13 6 25 7 3 3 21 80	.000 .077 .000 .333 .480 .000 .286 .333 .000 .429 .000 .000 .338 Smith	(3 Ast 31 1 2 1	) 18 ) 25 Se SA 3	18 18 25 10 10 10 10 10 10 10 10 10 10	21 25 RE	8 1 4	1	3 9 Block BA 3 2 1 1 4 3 3 1 1 1 1	+8, 0- +3, 0- - - - - - - - - - - - - - - - - - -	BHE	Pts 5.5 5.0 0.0 3.5 17.5 0.0 5.0 4.5 0.0 14.5 0.0 14.5 0.0 0.0
2 11 4 25 28 17.24 70 3 13 7 28 214 16-25 647 # BYU 3 Herget, Tyler 4 Stanley, Jon 6 Fife, Jackson 9 Moser, Trent 13 Browne, Kupono 14 Little, Jan 19 Gant, Ethan 21 Taylor, Teon 22 Sutton, Jack 23 Spilsbury, Brigham TEAM Attack By Set Set K E TA Pct Sideout P Roter 1 10 5 17 284 14-18 77		3 3 2 3 2 3 3 1 3 1 3 1	к 1 3 3 14 3 2 10 36	Att. PYU Att. E 1 2 1 2 1	ack TA 2 13 6 25 7 3 3 21 80 rrovo ( 02/10)	.000 .077 .000 .333 .480 .000 .286 .333 .000 .429 .000 .000 .338 Smith	(3 Ast 31 1 2 1	) 18 ) 25 Se SA 3	18 18 25 10 10 10 10 10 10 10 10 10 10	21 25 RE	8 1 4	1	3 9 Block BA 3 2 1 1 4 3 3 1 1 1 1	+8, 0- +3, 0- - - - - - - - - - - - - - - - - - -	BHE	Pts 5.5 5.0 0.0 3.5 17.5 0.0 5.0 4.5 0.0 14.5 0.0 14.5 0.0 0.0
2 11 4 25 28 17.24 70 3 13 7 28 214 16.25 617 # BYU 3 Herget, Tyler 4 Stanley, Jon 6 Fife, Jackson 9 Moser, Trent 13 Browne, Kupono 14 Litte, Jan 10 Gart, Ethan 21 Taylor, Teon 22 Sutton, Jack 23 Spilsbury, Miks 23 Spilsbury, Miks 24 Spilsbury, Miks 24 Spilsbury, Miks 24 Spilsbury, Miks 24 Spilsbury, Miks 25 Sutton, Jack 50 June 10 5 17 294 14-18 77 1 10 5 17 294 14-18 77 2 12 2 30 333 18-19 941		3 3 2 3 2 3 3 1 3 1 3 1	к 1 3 3 14 3 2 10 36	IU IYU Attt: E 1 2 1 2 1 1 9 9	ack TA 2 13 6 25 7 3 3 21 80	.000 .077 .000 .333 .480 .000 .286 .333 .000 .429 .000 .000 .338 Smith	(3 Ast 31 1	) 18 ) 25 See SA 3	18 18 25 7 2 4 2 6 2 16 T se) 1: 318	21 25 RE	8 1 1 4	1	3 9 Block BA 3 2 1 1 4 3 3 1 1 1 1	+8, 0- +3, 0- - - - - - - - - - - - - - - - - - -	BHE	Pts 5.5 5.0 0.0 3.5 17.5 0.0 5.0 4.5 0.0 14.5 0.0 14.5 0.0 0.0
2 11 4 25 28 17.24 70 3 13 7 28 214 16.25 617 # BYU 3 Herget, Tyler 4 Stanley, Jon 6 Fife, Jackson 9 Moser, Trent 13 Browne, Kupono 14 Litte, Jan 10 Gart, Ethan 21 Taylor, Teon 22 Sutton, Jack 23 Spilsbury, Miks 23 Spilsbury, Miks 24 Spilsbury, Miks 24 Spilsbury, Miks 24 Spilsbury, Miks 24 Spilsbury, Miks 25 Sutton, Jack 50 June 10 5 17 294 14-18 77 1 10 5 17 294 14-18 77 2 12 2 30 333 18-19 941		3 3 2 3 2 3 3 1 3 1 3 1	к 1 3 14 3 2 10 36	Attu E 1 2 1 2	ack TA 2 13 6 25 7 3 21 80 rovo ( 02/10, res:	.000 .077 .000 .333 .480 .000 .286 .333 .000 .429 .000 .000 .338 Smith	(3 Ast 31 1 2	) 18 ) 25 Sec SA 3	18 18 25 7 2 4 2 6 2 2	21 25 RE	8 1 1 4	1	3 9 Block BA 3 2 1 1 4 3 3 1 1 1 1	+8, 0- +3, 0- - - - - - - - - - - - - - - - - - -	BHE	Pts 5.5 5.0 0.0 3.5 17.5 0.0 5.0 4.5 0.0 14.5 0.0 14.5 0.0 0.0
2 11 4 25 28 17.24 70 3 13 7 28 214 16.25 617 # BYU 3 Herget, Tyler 4 Stanley, Jon 6 Fife, Jackson 9 Moser, Trent 13 Browne, Kupono 14 Litte, Jan 10 Gart, Ethan 21 Taylor, Teon 22 Sutton, Jack 23 Spilsbury, Miks 23 Spilsbury, Miks 24 Spilsbury, Miks 24 Spilsbury, Miks 24 Spilsbury, Miks 24 Spilsbury, Miks 25 Sutton, Jack 50 June 10 5 17 294 14-18 77 1 10 5 17 294 14-18 77 2 12 2 30 333 18-19 941		3 3 2 3 2 3 3 1 3 1 3 1	к 1 3 3 14 3 3 6 5 5 5 5 5 5 5 5 5 5 5 5 5 5 5 5 5	JUU         Attr.           E         1           1         2           .         1           2         .           1         1           .         1           .         .           .         .           .         .           .         .           .         .           .         .           .         .           .         .           .         .           .         .           .         .           .         .           .         .           .         .           .         .           .         .           .         .           .         .           .         .           .         .           .         .           .         .           .         .           .         .           .         .           .         .           .         .           .         .           .         . </td <td>ack TA 2 13 6 25 7 3 21 80 rovo ( 02/10, res:</td> <td>.000 .077 .000 .333 .480 .000 .286 .333 .000 .429 .000 .338 Smittl /2024</td> <td>(3 Ast 31 1 2 1</td> <td>) 18 ) 25 Se SA 3</td> <td>188 188 25 7 7 8 4 2 6 2 2 2 16 T 5 8 18 18 18 18 18 18 18 18 18</td> <td>21 25 RE</td> <td>8 1 1 4</td> <td>1</td> <td>3 9 Block BA 3 2 1 1 4 3 3 1 1 1 1</td> <td>+8, 0- +3, 0- - - - - - - - - - - - - - - - - - -</td> <td>BHE</td> <td>Pts 5.5 5.0 0.0 3.5 17.5 0.0 5.0 4.5 0.0 14.5 0.0 14.5 0.0 0.0</td>	ack TA 2 13 6 25 7 3 21 80 rovo ( 02/10, res:	.000 .077 .000 .333 .480 .000 .286 .333 .000 .429 .000 .338 Smittl /2024	(3 Ast 31 1 2 1	) 18 ) 25 Se SA 3	188 188 25 7 7 8 4 2 6 2 2 2 16 T 5 8 18 18 18 18 18 18 18 18 18	21 25 RE	8 1 1 4	1	3 9 Block BA 3 2 1 1 4 3 3 1 1 1 1	+8, 0- +3, 0- - - - - - - - - - - - - - - - - - -	BHE	Pts 5.5 5.0 0.0 3.5 17.5 0.0 5.0 4.5 0.0 14.5 0.0 14.5 0.0 0.0

# GAME 12 VS LIU (2/10): 3-0 WIN

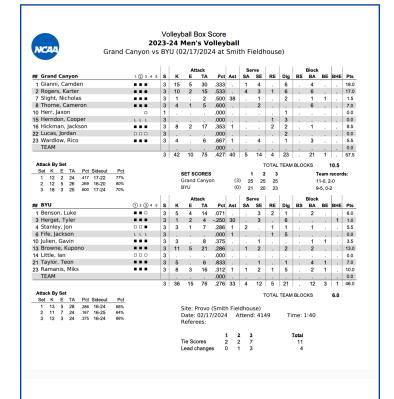
30



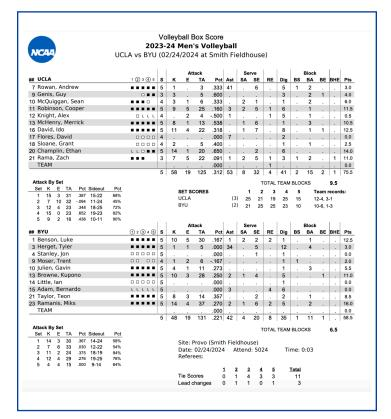
# GAME 13 VS GCU (2/16): 3-0 LOSS



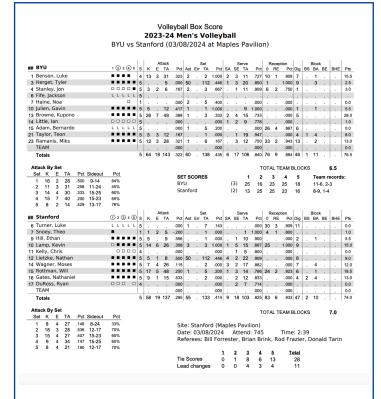
# GAME 16 VS UCLA (2/23): 3-2 WIN



# GAME 14 VS GCU (2/17): 3-0 LOSS



# GAME 16 VS UCLA (2/23): 3-2 LOSS



# GAME 17 AT STANFORD (3/8): 3-2 WIN

			V	/olle	ybal	II Be	ox S	core													
			Pe	epp	erdi	ine	vs.	BY	J												
BY	U vs Peppe	rdi								one	Fi	eldh	ou	se)							
					,,									,							
				ttack														Block			
## BYU	1 2 3 4 5 5	к	E	TA	Pct	Ast E	Set Err TA	Pct	SA	Se SE	TA	Pct		ceptia RE	Pct	Dig				BHE	Pts
1 Benson, Luke		21	7	44	.318	1	1 4	.250	1	3	14	.786	30	. 1	.000						22.0
3 Herget, Tyler			1	2	.000		. 104					1.000			.000			4			3.0
4 Stanley, Jon			4	9		1	. 1			1	10	.900	1	1	.500			1			3.5
6 Fife, Jackson 7 Haine, Noa	D L L 3					1	. 2	.500				.000	13	1	.929						0.0
10 Julien, Gavin	3			7	.000		. 2	.000	1		5 11	1.000			.000		1	3			0.0
13 Browne, Kupono			6	26		1	. 2	.000	3		21	.909		1	.000			5			6.5 16.5
14 Little, Ian	000005			20	.000			.000	4	2		.818			.000						4.0
15 Adam, Bernardo	LLL 3					2	. 4	.500	Ľ.			.000	10	1	.909						0.0
21 Taylor, Teon			3	9	.222		1 1	.000			6	1.000			.000			6			8.0
23 Ramanis, Miks		9	6	24	.125			.000			12	1.000	24	. 1	.000	7		3			10.5
TEAM					.000			.000				.000			.000						0.0
Totals	5	53	28	121	.207	51	2 124	4.411	9	12	108	.889	78	4	.951	45	1	22		·	74.0
Attack By Set												-									
Set K E TA Pct Sideout	Pct													LTE			JKS			2.0	
1 14 2 27 444 17-26	65%				SET BYU		ORES			(2)	1	2	-		4	5				ecord	s:
2 10 9 24 .042 12-19	63%					perc				(3) (2)	24 26	25 19	25			15			7, 3-		
3 12 6 28 214 13-23	56%				Рер	perc	ine			(2)	26	19	Z	2 2	5	12		16-	6, 4-	4	
4 9 9 25 .000 14-24 5 8 2 17 .353 9-13	58% 69%																				
5 6 2 17 .353 8-13	05%	i .		ttack			Set				rve			cepti				Block			
## Pepperdine	12345 s	к		TA	Pct	Ast E	Set Err TA	Pct	SA	SE		Pct		RE	Pct	Dig	BS	BA	BE	BHE	Pts
1 Ketrzynski, Cole		9	7	37	.054	3	. 5	.600	1	4	19	.789	23	. 1	.000	5		8			14.0
3 Cole, Trey	LLLL 5					4	. 9	.444					33		.868						0.0
4 Read, Brendan	0000 5				.000		. 2	.000		2	6	.667	3	. 1	.000						0.0
5 Fuller, Andersen 10 De Chavarria, Martin	0 0 3			2	.000		. 1	.000		2	4	.500			.000			6			3.0
10 De Chavarria, Martin 11 Graves, Ryan			1	12		1	. 3 2 112	.333 2 .420	1		12 18	.917			.000		1	4			6.0 4.0
14 Barnett, Ryan			4	-4	.300 .		1 2	.000		3	7	.571	4	1	.800			2			10.0
15 Deluzio, Joe	0 00 3				.000			.000		1	3	.667			.000			Ĩ.			0.0
22 Mrkali, Alexander			1	10	.500			.000	1		13	.846	10	1	.909			1			7.5
25 Akinwumi, Akin			7	41	.415			.000	1	5			13		.867	10		1	2		25.5
26 Eadie, James		5	1	8	.500			.000		2	9	.778	1	. 1	.000			3			6.5
TEAM					.000			.000				.000			.000						0.0
Totals	5	58	21	136	.272	55	3 134	4.410	4	23	105	.781	87	9	.906	34	1	27	2	·	76.5
Attack By Set												-									
Set K E TA Pct Sideout	Pct											T	UIA	LTE	AM B	LU	JKS		1	4.5	
1 21 2 33 .576 17-24	70%				Site	⊳ M	alihu	. Calit		Fires	ton	e Fie	Idha	nise	<u>۱</u>						
2 7 7 27 .000 12-25	48%							/2024				: 127			, Tim	e:	2:30	9			
3 12 7 34 .147 12-24 4 13 2 26 .423 15-21	50% 71%							atthe											ewr	у, To	m
4 13 2 26 423 15-21 5 5 3 16 125 8-14	71% 57%					barri															
									L	2	<u>3</u>	4	5			otal					
						Sco			8	8	10		4			45					
					Lea	d ch	ange	s 6	3	5	6	2	2	2		21					

# GAME 19 @ PEPP. (3/22): 3-2 WIN

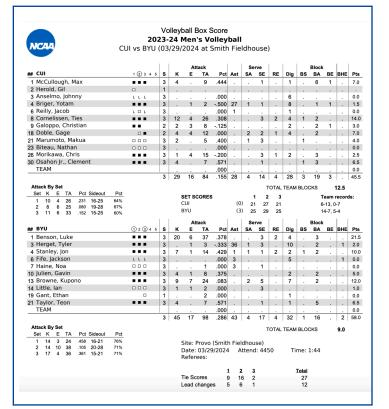
				١	/ollf	edve	II P	lox S	core													
			20					s Vo		ha												
	DV/LL	~																				
	BYU vs	St	an	TOP	a (u	3/0	9/2	024	at M	арі	es	Pa	VIIIO	n)								
## BYU	1 (2) 3 4	5 s	ĸ	A E	ttack TA	P.et	Act	Set Err TA	Ret	54	Se SE	erve	Pct		RE	tion Pct	Dia	BS	Block		BHE	Pts
1 Benson, Luke		3	4	3	10	.100	7 101	. 1	.000		1	5	.800	7	3	.700			1		0.10	4.5
3 Herget, Tyler		3		1	2	500	34	1 70	.486		1	12	.917		5	.000						0.0
4 Stanley, Jon	000	3	5		10	.400	94	1 /	.000		1		1.000	5	1	.833	2			1		5.0
6 Fife, Jackson	LLL	3				.000			.000				.000	9		1.000						0.0
10 Julien, Gavin		3	5	1	8	.500		. 2	.000		1	9	.889			.000	2		1			5.5
13 Browne, Kupono		3	4	7	20	150	2	. 3	.667		2	5	.600			.000			2			5.0
14 Little, Ian		3		1	3	333			.000		1	5	.800			.000	2			1		0.0
15 Adam, Bernardo	LLL	3				.000		. 2	.000				.000	12	4	.750	5					0.0
21 Taylor, Teon		3	3		5	.600			.000			8	1.000			.000	1	1	1			4.5
23 Ramanis, Miks		3	16	4	27	.444		. 4	.000	2	2	13	.846	18	4	.818	6			1		18.
TEAM						.000			.000				.000			.000						0.0
Totals		3	37	18	85	.224	36	1 82	.439	2	8	61	.869	51	12	.810	33	1	5	2		42.
Attack By Set														OT	1 10	EAM B	100	240			3.5	
														0.0	~ I I	-Am D	200	243				
Set K E TA Pct Sideout	Pct					SE	T SC	ORES				1			3	LAW D	200	283	Tea			s:
1 11 9 31 .065 15-25	60%					SE BY		ORES			(0)	1 19	2 20		3	LAUN D	200	583		ım n	ecord	s:
1 11 9 31 .065 15-25 2 11 4 22 .318 13-24	60% 54%					BY						19	<b>2</b> 20	2	3 21	LAW D	200	540	11-	im n 7, 2-	ecord 4	s:
1 11 9 31 .065 15-25	60%					BY	U				(0) (3)		2	2	3	DAM D	200	543	11-	ım n	ecord 4	s:
1 11 9 31 .065 15-25 2 11 4 22 .318 13-24 3 15 5 32 .312 16-25	60% 54% 64%	I			ttack	BY Sta	U Infoi	rd Set			(3) Se	19 25 erve	2 20 25	2 2 R	3 21 25 tecep	tion		1	11- 9-9 Block	im n 7, 2- , 2-4	ecord 4	
1         11         9         31         .065         15-25           2         11         4         22         .318         13-24           3         15         5         32         .312         16-25           ## Stanford	60% 54% 64%		к		ttack TA	BY Sta Pet	U Infoi	rd Set Err TA			(3)	19 25 erve	2 20 25 Pct	2 2 R 0	3 21 25	tion Pct	Dig	1	11- 9-9 Block	im n 7, 2- , 2-4	ecord 4	Pts
1         11         9         31         .065         15-25           2         11         4         22         .318         13-24           3         15         5         32         .312         16-25           ## Stanford         6         Turner, Luke         6         10         10	60% 54% 64%	3		E		BY Sta	U Infoi	rd Set	.200		(3) Se	19 25 erve TA	2 20 25	2 2 R	3 21 25 tecep	tion	Dig	1	11- 9-9 Block	im n 7, 2- , 2-4	ecord 4	
1         11         9         31         .005         15-25           2         11         4         22         .318         13-24           3         15         5         32         .312         16-25           ## Stanford         6         Turner, Luke         9         Hill, Ethan	60% 54% 64%	3	. 5			BY Sta Pet .000 .300	U anfoi Ast	rd Set Err TA	.200	SA	(3) SE 2	19 25 erve	2 20 25 Pct .000 .778	2 2 R 0 16	3 21 25 RE	tion Pct 1.000 .000	Dig 6 1	1	11- 9-9 Block	im n 7, 2- , 2-4	ecord 4	Pts
1 11 9 31 .065 15-25 2 11 4 22 .318 13-24 3 15 5 32 .312 16-25 ## Stanford 6 Turner, Luke 9 Hill, Ethan 10 Lamp, Kevin	60% 54% 64%	333	5 9	E 2 1	TA 10 19	BY Sta Pct .000 .300 .421	U anfor Ast 1	rd <u>Set</u> <u>Err T/</u> . 5 	.200 .000 1.000	SA 2	(3) SE 2 1	19 25 erve TA 9 15	2 20 25 Pct .000 .778 .933	2 2 8 0 16 12	3 21 25 RE	tion Pct 1.000 .000 .923	Dig 6 1 4	1	11- 9-9 Block BA 5 3	im n 7, 2- , 2-4	BHE	Pts 0.0 7.5 12.5
1         11         9         31         065         15-25           2         11         4         22         318         13-24           3         15         5         32         312         16-25           ##         Stanford         6         Turner, Luke         9         Hill, Ethan           10         Lamp, Kevin         12         Lietzke, Nathan	60% 54% 64%	3 3 3 3	5 9 2	E 2 1	TA 10 19 8	BY Sta Pct .000 .300 .421 .125	U anfor Ast 1 1	rd Err T/ . 5  . 1 . 66	.200 .000 1.000 .455	SA 2 3	(3) SE 2 1	19 25 TA 9 15 14	2 20 25 Pct .000 .778 .933 .857	2 2 R 0 16	3 21 25 RE	tion Pct 1.000 .000 .923 1.000	Dig 6 1 4 5	1	11- 9-9 Block BA 5 3 2	im n 7, 2- , 2-4	BHE	Pts 0.0 7.5 12.3 6.0
1         1         9         31         085         15-25           2         11         4         22         316         15-24           3         15         5         32         312         16-25           ##         Stanford         6         Turner, Luke         9         Hill, Ethan         10         Lamp, Kevin           10         Lamp, Kevin         12         Litzke, Nathan         14         Wagner, Moses	60% 54% 64%	3 3 3 3 3	9 2 8	E 2 1 1 3	TA 10 19 8 19	BY Sta Pct .000 .300 .421 .125 .263	U anfor Ast 1 1 30	rd Err TA . 5  . 1 . 66 . 2	.200 .000 1.000 .455 .000	SA 2 3 2	(3) SE 2 1 2	19 25 TA 9 15 14 14	20 25 Pct .000 .778 .933 .857 1.000	2 2 8 0 16 12 1	3 21 25 RE	tion Pct 1.000 .000 .923 1.000 .000	Dig 6 1 4 5 4	BS	11- 9-9 Block BA 5 3 2 1	BE	BHE	Pts 0.0 7.5 12.5 6.0 10.5
1         1         9         31         .065         15-25           2         11         4         22         .318         13-24           3         15         5         32         .312         16-25           ##         Stanford         6         Turner, Luke         9         Hill, Ethan         10         Lamp, Kevin         12         Lietzke, Nathan           12         Lietzke, Nathan         14         Wagner, Moses         15         Rottman, Will	60% 54% 64%	3 3 3 3 3 3	9 2 8 6	E 2 1 1 3 3	TA 10 19 8 19 21	BY Sta Pet .000 .300 .421 .125 .263 .143	Ast 1 30	rd Err T/ . 5  . 1 . 66	.200 .000 1.000 .455 .000 .200	SA 2 3 2 3	(3) SE 2 1 2	19 25 TA 9 15 14 14 11	2 20 25 Pct .000 .778 .933 .857 1.000 .727	2 2 8 0 16 12 1	3 21 25 RE	tion Pct 1.000 .923 1.000 .000 1.000	Dig 6 1 4 5 4	BS	11- 9-9 Block BA 5 3 2 1 2	im n 7, 2- , 2-4	BHE	Pts 0.0 7.5 12.3 6.0 10.3 11.0
1         1         9         31         065         15-25           2         11         4         22         316         324           3         15         5         32         312         16-25           ##         Stanford         6         Turner, Luke         9         Hill, Ethan         10         10, Largh, Revin         12         14246, Nathan         14         Wagner, Noses         15         Rottman, Will         16         Gates, Nathaniel         14         Wagner, Nathaniel         16         Gates, Nathaniel         14         10         10         10         10         10         10         10         10         10         10         10         10         10         10         10         10         10         10         10         10         10         10         10         10         10         10         10         10         10         10         10         10         10         10         10         10         10         10         10         10         10         10         10         10         10         10         10         10         10         10         10         10         10         10	60% 54% 64%	3 3 3 3 3 3 3 3	9 2 8	E 2 1 3 3	TA 10 19 8 19 21 10	BY Sta Pct .000 .300 .421 .125 .263 .143 .600	U anfor Ast 1 1 30	rd Err TA . 5  . 1 . 66 . 2	.200 .000 1.000 .455 .000 .200 .000	SA 2 3 2 3 1	(3) SE 2 1 2 3	19 25 TA 9 15 14 14 11 4	20 25 Pct .000 .778 .933 .857 1.000 .727 1.000	2 2 8 0 16 12 1	3 21 25 RE	tion Pct 1.000 .000 .923 1.000 .000 1.000 .000	Dig 6 1 4 5 4	BS	11- 9-9 Block BA 5 3 2 1	BE	BHE	Pts 0.0 7.5 12.3 6.0 10.3 11.0 8.5
1         1         9         1         68         15-25           2         11         4         2         316         324           3         15         5         32         312         16-25           ##         Stanford         6         Turner, Luke         9         Hill, Ethan           10         Lamp, Kevin         12         Lietzke, Nathan         14         Wagner, Moses         15           15         Rottman, Will         16         Gates, Nathaniel         17         Duñoss, Ryan	60% 54% 64%	3 3 3 3 3 3 3 3 3 3	9 2 8 6	E 2 1 3 3	TA 10 19 8 19 21	BY Sta Pct .000 .300 .421 .125 .263 .143 .600 .000	U anfor Ast 1 1 30	rd Err TA . 5  . 1 . 66 . 2	.200 .000 1.000 .455 .000 .200 .000	SA 2 3 2 3	(3) SE 2 1 2 3 2	19 25 TA 9 15 14 14 14 11 4 4	20 25 Pct .000 .778 .933 .857 1.000 .727 1.000 .500	2 2 8 0 16 12 1	3 21 25 RE	tion Pct 1.000 .923 1.000 .000 1.000 .000 .000	Dig 6 1 4 5 4	BS	11- 9-9 Block BA 5 3 2 1 2	BE	BHE	Pts 0.0 7.5 12.3 6.0 10.3 11.0 8.5 1.0
1         1         9         1         68         15-25           2         11         4         2         316         15-24           3         15         5         32         312         16-25           ##         Stanford         6         Fumer, Luke         9         HIL         Ethan         10         10-25           10         Lamp, Kevin         12         Letzke, Nathan         14         Wagner, Moses         15         Rottman, Will         16         Gates, Nathaniel         17         Dufoss, Ryan         23         Brouilletter, Habrenle         17         Dufoss, Ryan         23         Brouilletter, Habrenle         17         Dufoss, Ryan         23         Brouilletter, Habrenle         16         17         Dufoss, Ryan         23         Brouilletter, Habrenle         17         Dufoss, Ryan         23         Brouilletter, Babrenle         17         Dufoss, Ryan         23         16         16         16         16         16         16         16         16         16         16         16         16         16         16         16         16         16         16         16         16         16         16         16         16         16	60% 54% 64%	3 3 3 3 3 3 3 3	9 2 8 6	E 2 1 3 3	TA 10 19 8 19 21 10	BY Sta Pct .000 .421 .125 .263 .143 .600 .000 .000	U anfor Ast 1 1 30	rd Err TA . 5  . 1 . 66 . 2	.200 .000 1.000 .455 .000 .200 .000 .000	SA 2 3 2 3 1	(3) SE 2 1 2 3	19 25 TA 9 15 14 14 11 4	20 25 Pct .000 .778 .933 .857 1.000 .727 1.000 .500 .667	2 2 8 0 16 12 1	3 21 25 RE	tion Pct 1.000 .923 1.000 .000 1.000 .000 .000 .000	Dig 6 1 4 5 4	BS	11- 9-9 Block BA 5 3 2 1 2	BE	BHE	Pts 0.0 7.5 12.3 6.0 10.3 11.0 8.5 1.0 0.0
1         1         9         1         68         15-25           2         11         4         2         316         324           3         15         5         32         312         16-25           ##         Stanford         6         Turner, Luke         9         Hill, Ethan         10         Lanp, Kevin         12         12         124.52         Nathan         14         Wagner, Moses         15         Rottman, Will         16         Gates, Nathaniel         17         DuRoss, Ryan         23         Broullette, Theoren         TEAM         TEAM         16         16         16         16         16         16         16         16         16         16         16         16         16         17         16         16         16         11         16         16         16         16         16         16         16         16         17         17         16         16         16         16         17         17         17         18         16         16         16         16         16         16         16         17         18         16         16         17         17         16         16 <td< td=""><td>60% 54% 64%</td><td>3 3 3 3 3 3 3 3 3 3</td><td>9 2 8 6 6</td><td>E 2 1 3 3</td><td>TA 10 19 8 19 21 10</td><td>BY Sta Pet .000 .300 .421 .125 .263 .143 .600 .000 .000 .000</td><td>U anfor Ast 1</td><td>rd Err T/ 5 . 5 . 1 . 66 . 2 . 5  </td><td>.200 .000 1.000 .455 .000 .200 .000 .000 .000</td><td>SA 2 3 2 3 1 1</td><td>(3) Se 2 1 2 3 2 1 2 1 2 1 2</td><td>19 25 erve TA 9 15 14 14 14 14 4 3</td><td>2 20 25 Pct .000 .778 .933 .857 1.000 .727 1.000 .500 .667 .000</td><td>2 2 8 0 16 12 1 222</td><td>3 21 25 RE</td><td>tion Pct 1.000 .923 1.000 .000 1.000 .000 .000 .000 .000</td><td>Dig 6 1 4 5 4 2</td><td>BS</td><td>11- 9-9 Block BA 5 3 2 1 2 1 2 1</td><td>Im n 7, 2- , 2-4</td><td>BHE</td><td>Pts 0.0 7.5 12.3 6.0 10.3 11.0 8.5 1.0 0.0 0.0</td></td<>	60% 54% 64%	3 3 3 3 3 3 3 3 3 3	9 2 8 6 6	E 2 1 3 3	TA 10 19 8 19 21 10	BY Sta Pet .000 .300 .421 .125 .263 .143 .600 .000 .000 .000	U anfor Ast 1	rd Err T/ 5 . 5 . 1 . 66 . 2 . 5  	.200 .000 1.000 .455 .000 .200 .000 .000 .000	SA 2 3 2 3 1 1	(3) Se 2 1 2 3 2 1 2 1 2 1 2	19 25 erve TA 9 15 14 14 14 14 4 3	2 20 25 Pct .000 .778 .933 .857 1.000 .727 1.000 .500 .667 .000	2 2 8 0 16 12 1 222	3 21 25 RE	tion Pct 1.000 .923 1.000 .000 1.000 .000 .000 .000 .000	Dig 6 1 4 5 4 2	BS	11- 9-9 Block BA 5 3 2 1 2 1 2 1	Im n 7, 2- , 2-4	BHE	Pts 0.0 7.5 12.3 6.0 10.3 11.0 8.5 1.0 0.0 0.0
1         1         9         1         68         15-25           2         11         4         2         316         15-24           3         15         5         32         312         16-25           ##         Stanford         6         Fumer, Luke         9         HIL         Ethan         10         10-25           10         Lamp, Kevin         12         Letzke, Nathan         14         Wagner, Moses         15         Rottman, Will         16         Gates, Nathaniel         17         Dufoss, Ryan         23         Brouilletter, Habrenle         17         Dufoss, Ryan         23         Brouilletter, Habrenle         17         Dufoss, Ryan         23         Brouilletter, Habrenle         16         17         Dufoss, Ryan         23         Brouilletter, Habrenle         17         Dufoss, Ryan         23         Brouilletter, Babrenle         17         Dufoss, Ryan         23         16         16         16         16         16         16         16         16         16         16         16         16         16         16         16         16         16         16         16         16         16         16         16         16         16	60% 54% 64%	3 3 3 3 3 3 3 3 3 3	9 2 8 6 6	E 2 1 3 3	TA 10 19 8 19 21 10	BY Sta Pct .000 .421 .125 .263 .143 .600 .000 .000	U anfor Ast 1	rd Err TA . 5  . 1 . 66 . 2	.200 .000 1.000 .455 .000 .200 .000 .000 .000	SA 2 3 2 3 1 1	(3) SE 2 1 2 3 2	19 25 erve TA 9 15 14 14 14 14 4 3	20 25 Pct .000 .778 .933 .857 1.000 .727 1.000 .500 .667	2 2 8 0 16 12 1 222	3 21 25 RE	tion Pct 1.000 .923 1.000 .000 1.000 .000 .000 .000	Dig 6 1 4 5 4 2	BS	11- 9-9 Block BA 5 3 2 1 2	BE	BHE	Pts 0.0 7.5 12.3 6.0 10.3 11.0 8.5 1.0 0.0
1         1         9         1         68         15-25           2         11         4         2         316         324           3         15         5         32         312         16-25           ##         Stanford         6         Turner, Luke         9         Hill, Ethan         10         Lanp, Kevin         12         12         124.52         Nathan         14         Wagner, Moses         15         Rottman, Will         16         Gates, Nathaniel         17         DuRoss, Ryan         23         Broullette, Theoren         TEAM         TEAM         16         16         16         16         16         16         16         16         16         16         16         16         16         17         16         16         16         11         16         16         16         16         16         16         16         16         17         17         16         16         16         16         17         17         17         18         16         16         16         16         16         16         16         17         18         16         16         17         17         16         16 <td< td=""><td>60% 54% 64%</td><td>3 3 3 3 3 3 3 3 3 3</td><td>9 2 8 6 6</td><td>E 2 1 3 3</td><td>TA 10 19 8 19 21 10</td><td>BY Sta Pet .000 .300 .421 .125 .263 .143 .600 .000 .000 .000</td><td>U anfor Ast 1</td><td>rd Err T/ 5 . 5 . 1 . 66 . 2 . 5  </td><td>.200 .000 1.000 .455 .000 .200 .000 .000 .000</td><td>SA 2 3 2 3 1 1</td><td>(3) Se 2 1 2 3 2 1 2 1 2 1 2</td><td>19 25 erve TA 9 15 14 14 14 14 4 3</td><td>2 20 25 Pct .000 .778 .933 .857 1.000 .727 1.000 .667 .000 .851</td><td>2 2 16 12 1 22</td><td>3 21 25 RE</td><td>tion Pct 1.000 .923 1.000 .000 1.000 .000 .000 .000 .962</td><td>Dig 6 1 4 5 4 2 22</td><td>BS</td><td>11- 9-9 Block BA 5 3 2 1 2 1 2 1</td><td>Im n 7, 2- , 2-4</td><td>BHE</td><td>Pts 0.0 7.5 12.3 6.0 10.3 11.0 8.5 1.0 0.0 0.0</td></td<>	60% 54% 64%	3 3 3 3 3 3 3 3 3 3	9 2 8 6 6	E 2 1 3 3	TA 10 19 8 19 21 10	BY Sta Pet .000 .300 .421 .125 .263 .143 .600 .000 .000 .000	U anfor Ast 1	rd Err T/ 5 . 5 . 1 . 66 . 2 . 5  	.200 .000 1.000 .455 .000 .200 .000 .000 .000	SA 2 3 2 3 1 1	(3) Se 2 1 2 3 2 1 2 1 2 1 2	19 25 erve TA 9 15 14 14 14 14 4 3	2 20 25 Pct .000 .778 .933 .857 1.000 .727 1.000 .667 .000 .851	2 2 16 12 1 22	3 21 25 RE	tion Pct 1.000 .923 1.000 .000 1.000 .000 .000 .000 .962	Dig 6 1 4 5 4 2 22	BS	11- 9-9 Block BA 5 3 2 1 2 1 2 1	Im n 7, 2- , 2-4	BHE	Pts 0.0 7.5 12.3 6.0 10.3 11.0 8.5 1.0 0.0 0.0
1         1         9         1         64         15-25           2         11         4         2         316         324           3         15         5         32         312         16-25           ##         Stanford         6         Turner, Luke         9         Hill, Ethan           10         Lamp, Kevin         12         Lietzke, Nathan         14         Wagner, Moses         15         Rottman, Will         16         Gates, Nathaniel         17         DuRoss, Ryan         23         Broullette, Theoren         TEAM         Totals         T	60% 54% 64%	3 3 3 3 3 3 3 3 3 3	9 2 8 6 6	E 2 1 3 3	TA 10 19 8 19 21 10	BY Sta Pet .000 .300 .421 .125 .263 .143 .600 .000 .000 .000	U anfor Ast 1	rd Err T/ 5 . 5 . 1 . 66 . 2 . 5 	.200 .000 1.000 .455 .000 .200 .000 .000 .000	SA 2 3 2 3 1 1	(3) Se 2 1 2 3 2 1 2 1 2 1 2	19 25 erve TA 9 15 14 14 14 14 4 3	2 20 25 Pct .000 .778 .933 .857 1.000 .727 1.000 .667 .000 .851	2 2 16 12 1 22	3 21 25 RE	tion Pct 1.000 .923 1.000 .000 1.000 .000 .000 .000 .000	Dig 6 1 4 5 4 2 22	BS	11- 9-9 Block BA 5 3 2 1 2 1 2 1	Im n 7, 2- , 2-4	BHE	Pts 0.0 7.5 12.3 6.0 10.3 11.0 8.5 1.0 0.0 0.0
1         1         9         1         065         15.25           2         11         4         2         316         32.44           3         15         5         32         316         32.44           3         15         5         32         312         16.25           ##         Stanford         6         Grumer, Luke         9         Hill, Ethan         10         10         16         16         17         Dufoss, Ryan         15         Fottman, Will         16         Gates, Nathaniel         17         Dufoss, Ryan         23         Brouilletter, Horeen         Tetals           Totals           Attack By Set         Set K         E         Ta         Pct Sideout           1         10         2         30         30         30         30         37         15.19	60% 54% 64% () 2 () 4 L L L 	3 3 3 3 3 3 3 3 3 3	9 2 8 6 6	E 2 1 3 3	TA 10 19 8 19 21 10	BY Sta Pct .000 .300 .421 .125 .263 .143 .600 .000 .000 .000 .299	U anfor Ast 1 1 30	rd Err T/ . 5  . 1 . 66 . 2 . 5       	.200 .000 1.000 .455 .000 .200 .000 .000 .000 .000 .000 .418	SA 2 3 2 3 1 1 12	(3) Se 2 1 2 3 2 1 2 1 1 1 1	19 25 TA 9 15 14 14 11 4 3 74	2 20 25 Pct .000 .778 .933 .857 1.000 .500 .667 .000 .851	2 2 16 12 1 22	3 21 25 RE	tion Pct 1.000 .923 1.000 .000 1.000 .000 .000 .000 .962	Dig 6 1 4 5 4 2 22	BS	11- 9-9 Block BA 5 3 2 1 2 1 2 1	Im n 7, 2- , 2-4	BHE	Pts 0.0 7.5 12.3 6.0 10.3 11.0 8.5 1.0 0.0 0.0
1         1         9         1         64         15-25           2         11         4         2         316         32.44           3         15         5         32         312         16-25           ##         Stanford         6         Turner, Luke         9         Hill, Ethan         10         Lamp, Kevin         12         12         12.45         Nathan           14         Wagner, Moses         15         Rottman, Will         16         Gates, Nathaniel         17         DuRoss, Ryan         23         Broullette, Theoren         TEAM           Totals         Attack By Set         Set         K         Totals         3         36         14:21         21         24         23         36         14:21           1         10         20         20         15:49         21         24         3         346         14:21	60% 54% 64% () 2 () 4 L L L Pct 78% 66%	3 3 3 3 3 3 3 3 3 3	9 2 8 6 6	E 2 1 3 3	TA 10 19 8 19 21 10	BY/ Sta .000 .300 .421 .125 .263 .143 .600 .000 .000 .000 .299 Sit	U anfor Ast 1 1	rd Set Err 17 5 1 66	.200 .000 1.000 .455 .000 .200 .000 .000 .000 .000 .418	SA 2 3 2 3 1 1 12	(3) Se 2 1 2 1 2 3 2 1 1	19 25 TA 9 15 14 14 14 4 3 74	2 20 25 Pct .000 .778 .933 .857 1.000 .500 .667 .000 .851 T T	2 2 16 12 1 22 51	3 21 25 RE	tion Pct 1.000 .000 .923 1.000 .000 .000 .000 .000 .000 .962 EAM B	Dig 6 1 4 5 4 2 22	BS	11- 9-9 Block BA 5 3 2 1 2 1 2 1	Im n 7, 2- , 2-4	BHE	Pts 0.0 7.5 12.3 6.0 10.3 11.0 8.5 1.0 0.0 0.0
1         1         9         1         065         15.25           2         11         4         2         316         32.44           3         15         5         32         316         32.44           3         15         5         32         312         16.25           ##         Stanford         6         Grumer, Luke         9         Hill, Ethan         10         10         16         16         17         Dufoss, Ryan         15         Fottman, Will         16         Gates, Nathaniel         17         Dufoss, Ryan         23         Brouilletter, Horeen         Tetals           Totals           Attack By Set         Set K         E         Ta         Pct Sideout           1         10         2         30         30         30         30         37         15.19	60% 54% 64% () 2 () 4 L L L 	3 3 3 3 3 3 3 3 3 3	9 2 8 6 6	E 2 1 3 3	TA 10 19 8 19 21 10	BY/ Sta .000 .300 .421 .125 .263 .143 .600 .000 .000 .000 .299 Sit Da	U anfor Ast 1 1	rd Set Err 17 5 1 66 2 5	.200 .000 1.000 .455 .000 .200 .000 .000 .000 .000 .000 .418	SA 2 3 2 3 1 1 12	(3) Se 2 1 2 3 2 1 1 11	19 25 TA 9 15 14 14 14 14 4 3 74 2avil end	2 20 25 9 000 .778 9 33 .857 1.000 .500 .667 .000 .851 T T 	2 2 16 12 1 22	3 21 25 RE	tion Pct 1.000 .000 .923 1.000 .000 .000 .000 .000 .000 .000 .0	Dig 6 1 4 5 4 2 22 LOC	BS	11- 9-9 Block BA 5 3 2 1 2 1 1 2 1 1 4	Im n 7, 2-4	BHE	Pts 0.0 7.5 12.3 6.0 10.3 11.0 8.5 1.0 0.0 0.0
1         1         9         1         64         15-25           2         11         4         2         316         32.44           3         15         5         32         312         16-25           ##         Stanford         6         Turner, Luke         9         Hill, Ethan         10         Lamp, Kevin         12         12         12.45         Nathan           14         Wagner, Moses         15         Rottman, Will         16         Gates, Nathaniel         17         DuRoss, Ryan         23         Broullette, Theoren         TEAM           Totals         Attack By Set         Set         K         Totals         3         36         14:21         21         24         23         36         14:21           1         10         20         20         15:49         21         24         3         346         14:21	60% 54% 64% () 2 () 4 L L L Pct 78% 66%	3 3 3 3 3 3 3 3 3 3	9 2 8 6 6	E 2 1 3 3	TA 10 19 8 19 21 10	BY/ Sta .000 .300 .421 .125 .263 .143 .600 .000 .000 .000 .299 Sit Da	U anfor Ast 1 1	rd Set Err 17 5 1 66	.200 .000 1.000 .455 .000 .200 .000 .000 .000 .000 .000 .418	SA 2 3 2 3 1 1 12	(3) Se 2 1 2 3 2 1 1 11	19 25 TA 9 15 14 14 14 14 4 3 74 2avil end	2 20 25 9 000 .778 9 33 .857 1.000 .500 .667 .000 .851 T T 	2 2 16 12 1 22	3 21 25 RE	tion Pct 1.000 .000 .923 1.000 .000 .000 .000 .000 .000 .000 .0	Dig 6 1 4 5 4 2 22 LOC	BS	11- 9-9 Block BA 5 3 2 1 2 1 1 2 1 1 4	Im n 7, 2-4	BHE	Pts 0.0 7.5 12.3 6.0 10.3 11.0 8.5 1.0 0.0 0.0
1         1         9         1         64         15-25           2         11         4         2         316         32.44           3         15         5         32         312         16-25           ##         Stanford         6         Turner, Luke         9         Hill, Ethan         10         Lamp, Kevin         12         12         12.45         Nathan           14         Wagner, Moses         15         Rottman, Will         16         Gates, Nathaniel         17         DuRoss, Ryan         23         Broullette, Theoren         TEAM           Totals         Attack By Set         Set         K         Totals         3         36         14:21         21         24         23         36         14:21           1         10         20         20         15:49         21         24         3         346         14:21	60% 54% 64% () 2 () 4 L L L Pct 78% 66%	3 3 3 3 3 3 3 3 3 3	9 2 8 6 6	E 2 1 3 3	TA 10 19 8 19 21 10	BY/ Sta .000 .300 .421 .125 .263 .143 .600 .000 .000 .000 .299 Sit Da	U anfor Ast 1 1	rd Set Err 17 5 1 66 2 5	.200 .000 1.000 .455 .000 .000 .000 .000 .000 .000	SA 2 3 2 3 1 1 12	(3) Se 2 1 2 3 2 1 1 11	19 25 TA 9 15 14 14 14 14 4 3 74 2avil end	2 20 25 9 000 .778 9 33 .857 1.000 .500 .667 .000 .851 T T 	2 2 16 12 1 22	3 21 25 RE	tion Pct 1.000 .923 1.000 .000 .000 .000 .000 .962 EAM B Time att W	Dig 6 1 4 5 4 2 22 LOC	BS	11- 9-9 Block BA 5 3 2 1 2 1 1 2 1 1 4	Im n 7, 2-4	BHE	Pts 0.0 7.5 12.3 6.0 10.3 11.0 8.5 1.0 0.0 0.0

# GAME 18 AT STANFORD (3/9): 3-0 LOSS

						eyba																	
						erc																	
BI	'U vs Pep	pe	raii	ne	(03	\$/23	/20	24	at	Fire	est	one	e Fi	elar	iou	se	)						
## BYU	12345		L		tack				Set				erve			ecep				Bloc			
	02046		к	Е	TA		Ast	Err		Pct	SA	SE		Pct		RE		Dig	BS		BE	BHE	Pts
1 Benson, Luke		5	26	5	41	.512			2	.000		2	11	.818	20	4	.833			5			28.5
3 Herget, Tyler		5	2		5	.400	52		103	.505		1	19	.947		÷	.000	10		5			4.5
4 Stanley, Jon 6 Fife, Jackson						.000	. 5		1	.000	1	2	10	.800	•		.750						1.0
7 Haine, Noa	00 0	3			1	.000	5		13	.385	÷	2	5	.000	21	1	.955	12					0.0
10 Julien, Gavin		5	7	2	11	.455			1	.000		2	9	.778	1		1.000	2	2	9			13.5
13 Browne, Kupono		5	12	5	32	.219	2		3	.667	1	5	18	.722			.000		1	2	i.		14.0
14 Little, Ian	00000		12	5	52	.000	2		5	.007		1	6	.833	÷		.000	13		2	-		0.0
21 Taylor, Teon		5	3		7	.429	1		3	.333		1		.923			.000	1		2			4.0
23 Ramanis, Miks		5	17	4	41	.317	i.	÷	4	.000	2	3	18	.833	26	2	.929		L.	5	2	L î	21.5
TEAM						.000				.000		č		.000			.000		1.				0.0
Totals		5	67	16	138	.370	60	•	130	.462	3	19	109	.826	71	8	.899	53	3	28	3	1.	87.0
Attack By Set														т	ота	L TI	EAM E	LO	скз		1	7.0	
Set K E TA Pct Sideout	Pct					SE	T SC	OR	ES				1	2		3	4	5		Те	am n	ecore	is:
1 17 3 30 .467 14-24 2 13 4 30 .300 14-18	58% 77%					BY	υ					(3)	23	25	2	1	25	15		13	-7, 4-	4	
3 13 3 34 .294 16-24	66%					Pe	pper	din	e			(2)	25	17	2	5	19	7		16	-7, 4-	-5	
4 16 6 33 .303 14-20	70%																						
5 8 0 11 .727 6-7	85%																						
## Pepperdine	1 (2) 3 (4) 5	s	ĸ	A1 E	tack TA	Prt	Ast		Set TA	Pct	SA	Se SE	erve TA	Pct		ecep RE	tion Pct	Die		Bloc	k BE	вне	Pts
1 Ketrzynski, Cole		5	19	6	44	.295			4	.000	1	2	18	.889	26		1.000		1	4	2		22.0
3 Cole. Trey				Ŭ	2	.000		÷	8	.250	i.			.000		÷.	1.000		L.		Ĩ.		0.0
4 Read, Brendan	00000					.000			1	.000	2	1	9	.889			.000	2	Γ.				2.0
5 Fuller, Andersen		2	3	2	8	.125		÷.		.000		2	6	.667			.000		1		i.		4.0
7 Watson, Ethan		2	4	1	7	.429				.000			2	1.000	1		1.000			2			5.0
10 De Chavarria, Martin		5	8	3	17	.294			3	.000		1	10	.900			.000	2	1	3	1		10.5
11 Graves, Ryan		5	2		2	1.000	38		101	.376		1	10	.900			.000	6		1	1		2.5
14 Barnett, Ryan		3	6	3	12	.250			4	.000	1	2	9	.778	3		1.000	2		1			7.5
15 Deluzio, Joe						.000				.000	1		4	1.000			.000						1.0
19 Rasic, Cole	0	100		1	3	333				.000				.000	2		1.000						0.0
20 Stewart, Tyler		1				.000			3	.000		1	1	.000			.000						0.0
22 Mrkalj, Alexander		- 0	5	5	23	.000				1.000	2	1	16	.938	21		.955			1			7.5
25 Akinwumi, Akin		3	3	4	19	053	3		6	.500	1	3	8	.625	9	2	.818	5		1			4.5
26 Eadie, James		1																					
TEAM		1				.000				.000				.000			.000		:				0.0
Totals		5	50	25	137	.182	45	·	132	.341	8	14	93	.849	87	3	.967	45	2	13	4	·	66.5
Attack By Set														т	οτα	LТ	EAM E	LO	скя			8.5	
Set K E TA Pct Sideout	Pct																						
	62%					Sit	te: N	lal	ibu,	Calif	. (F	ires	ton	e Fie	ldh	ous	e)						
1 13 3 27 .370 15-24										2024				: 126			Tim	e:	2:2	8			
1 13 3 27 .370 15-24 2 8 8 29 .000 13-24	54%															. н	eathe				. Ma	rla	
1 13 3 27 .370 15-24 2 8 8 29 .000 13-24 3 14 5 32 .281 17-22	77%																						
1         13         3         27         .370         15-24           2         8         8         29         .000         13-24           3         14         5         32         .281         17-22           4         10         6         32         .125         13-24	77% 54%						lara																
1 13 3 27 .370 15-24 2 8 8 29 .000 13-24 3 14 5 32 .281 17-22	77%									1	ι	2	3	4		5	Jo	otal					
1         13         3         27         .370         15-24           2         8         8         29         .000         13-24           3         14         5         32         .281         17-22           4         10         6         32         .125         13-24	77% 54%					Oł				1		2	3 9	<u>4</u> 3		5 1		otal 27					

# GAME 20 @ PEPP. (3/23): 3-2 WIN

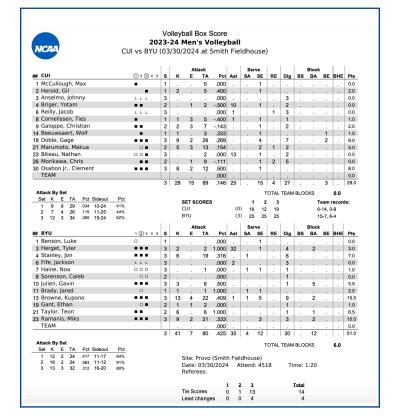
32



# GAME 21 VS CUI (3/29): 3-0 WIN

					eyba																	
		20	24	US	ic M	len	's	Vo	lley	ba	all											
	#6 BYU vs	#1	13	US	C (0	4/0	5/2	02	4 at	G	ale	n C	ent	er)								
	1	i.		Itack				iet				rve			eceptic				Block			
## #6 BYU	123455	к	E	TA	Pct	Ast			Pct	SA	SE		Pct		RE		Dig		BIOCK		BHE	Pts
1 Benson, Luke	4	12	4	25	.320	1		1	1.000		2	10	.800	16	1	941	3		3			13.5
3 Herget, Tyler			1	1	-1.000	40		70	.571	1	2	18	.889			000	3		2			2.0
4 Stanley, Jon	0000 4				.000	1			1.000		1	10	.900	4		000						0.0
6 Fife, Jackson				1	.000			2	.000			1	.000	17		000	11					0.0
7 Haine, Noa 10 Julien, Gavin	· · 2		1	5	.000	6		10 1	.600		1	1 13	.000			000	. 1		4			0.0
13 Browne, Kupono	4		4	26	.500			1	.000	1		13	.769			000			6	1		21.0
14 Little, Ian	0000 4				.000				.000		1	5	.800			000						0.0
19 Gant, Ethan	□■ 2			3	1.000				.000		1	5	.800			000			3			4.5
21 Taylor, Teon				5	.800				.000				1.000			000			3			5.5
23 Ramanis, Miks TEAM	• • • • 4		8	26	.154	2	1	3	.667	1	6	17	.647	20		952		1	3			15.5
Totals		. 52	10		.000	50	1	89	.000	3	. 17	96	.000			000 950		1	. 24	2		0.0
lotais	4	52	10	92	.370	50	Ľ.,	09	.502	3	17	90	.023	5/	3	950	30		24	2	· · ·	00.0
Attack By Set													т	ΟΤΑ	L TEA	ME	BLO	скѕ		1	3.0	
Set K E TA Pct Sideout	Pct					тsc		ce.				1	2			1			Тол		ecord	
1 12 7 24 .208 16-25	64%					BYL				(	3)	22	25	2						7, 7-		•.
2 14 5 27 .333 17-21 3 12 3 17 .529 16-20	80% 80%					3 US					1)	25	21	1						12.2		
4 14 3 24 .458 11-13	84%																					
	1		At	ttack			s	et	1		Se	rve		B	eceptic	n		1	Block		1 1	
## #13 USC	1 2 3 4 5 S	к		TA	Pct	Ast	Err	TA	Pct	SA	SE	TA	Pct				Dig				BHE	Pts
1 Klein, Dillon	4		5	35	.286			4	.000	2		14		24		960			1			17.5
2 Roberts, Noah	00004		3	12	.167	1		2	.500		1	6	.833			000			2			6.0
3 Stuard, Austin 4 Reed, Jackson	LLLL 4				.000			1	.000			7	1.000	5 24		000 960						0.0
7 Sprague, Ryan	- 1				.000	1		3	.000		1	1	1.000	24		000						0.0
8 Paulson, Kyle		5	1	11	.364	÷.	÷.	1	.000	÷.	3	9	.667	÷.		000		i.	6	÷.		8.0
9 Blanchette, Caleb					.000	25	1	56	.446	1	3	11	.727			000	4		2	1		2.0
11 Haine, Riley			7	18	.000	2		5	.400			10		23		958		1	3	1		9.5
15 Deuchar, Jack	3		5	18	056			3	.000		1	11	.909			000			2			5.0
17 Terrill, Teddy 20 Olsson, Markus	• • • 3		÷.		.500	1		1	1.000	÷	÷		1.000			000			2			3.0
25 Friedman, Josh	□ ■ 2			3	.333	7		23	.304				1.000			000						1.0
TEAM		1.	÷		.000				.000		÷		.000			000		i.	÷			0.0
Totals	4	39	22	102	.167	37	1	99	.374	3	19	79	.759	76	3	962	16	1	18	2		52.0
Attack By Set													т	ΟΤΑ	L TEA	ME	BLO	CKS		1	0.0	
Set K E TA Pct Sideout 1 11 2 24 .375 16-22	Pct 72%																					
2 13 6 30 .233 17-25	68%								eles,													
3 9 7 25 .080 15-24	62%								2024				583 Brod				: 2		1.0	dfo		0.0
4 6 7 23043 11-25	44%					ping		cn	ris Ha	ant	i, Br	ıdfi	0101	ceni	ooug	9,1	AICI	ide	Lee	u:01	u, U	iya
					Lo	pine	~_u		1		2	3	4			Т	otal					
					Tie	Sco	ores		4		11	2	0				17					
					1.0	od c	han	nes	1		3	2	ō				6					

# GAME 23 @ USC (4/5): 3-1 WIN



# GAME 22 VS CUI (3/30): 3-0 WIN

		Volle	eyball Box So	ore						
	20	24 US	C Men's Vo	llevball						
	#6 BYU vs #1				n Cent	er)				
			. (0 1/00/202	i at oaie		,				
						-				
## #6 BYU	1 2 3 4 5 S K	Attack E TA	Set Pct Ast Err TA	Pct SA SE	TA Pct	Recepti 0 RE	Pct Dia	Block BS BA	BE BHE	
1 Benson, Luke		5 32	.312	.000 . 5	7 .286		.958 3	. 1		1
3 Herget, Tyler		. 2	.000 59 1 136	.434 . 2	26 .923	1 .	1.000 9	. 1		İ.
4 Stanley, Jon	0000051	. 2	.500 1	.000	6 1.000		1.000 3		1 .	
6 Fife, Jackson	LLLL 5 .		.000 6 . 8	.750		22 3	.880 10			1
7 Haine, Noa 10 Julien, Gavin	••••5 .	1 15	.000	.000 1 1	9 .889 6 1.000	1 .	.000 . 1.000 1	1 2		1
13 Browne, Kupono	5 20	11 50	.180		18 .889		.000 7	. 5	1	2
14 Little, Ian	0000 4 .		.000	.000 . 2	5 .600		.000 ,			i
19 Gant, Ethan		1 15	.400		15 .867	1 . 1	1.000 .	. 9	1 .	1
23 Ramanis, Miks		7 44	.205 1 . 2		30 .767	40 1	.976 9	. 5		2
TEAM			.000	.000	000		.000 .			
Totals	5 70	25 160	.281 66 1 151	.437 12 21	122 .828	98 5	.951 42	1 23	3 .	\$
Attack By Set					-					
Set K E TA Pct Sideout	Pct					OTAL TE			12.5	
1 10 3 18 .389 16-21	76%		SET SCORES #6 BYU	(2)	12	3	4 5		m record	is:
2 17 3 32 .438 14-26	53%		#6 BYU #13 USC	(2) (3)	25 25		27 16		8, 7-5	
3 15 8 36 .194 16-27	59%		#13 USC	(3)	20 27	26 2	29 18	12-1	12, 3-7	
4 17 7 47 .213 17-28 5 11 4 27 .259 12-17	60% 70%									
5 11 4 27 .259 12-17	70%	Attack	Set		erve	Recepti		Block		
## #13 USC	12345 S K	E TA	Pct Ast Err TA	Pct SA SE				BS BA		
1 Klein, Dillon		7 47	.191 1	.000 3 5	22 .773		.944 6	. 5		2
2 Roberts, Noah	□■■■ 4 19	3 27	.593 2	.000 . 1	12 .917	3 1	.750 9	1 3	1 .	2
3 Stuard, Austin	0 L L L L 5 .		.000 3 . 5	.600	, .000	8 1	.889 11			
4 Reed, Jackson	LLLL 4 .		.000 1 . 2	.500	000		.862 3			1
7 Sprague, Ryan 8 Paulson, Kyle	■ ■ ■ ■ 5 10	3 19	.000	.000 . 1	4 .750 20 .900		.000 .			
9 Blanchette, Caleb	5 10	3 19	.368		20 .900	. 1	.000 7	. 6	1	Ľ
11 Haine, Riley		4 18	.278 1 . 6			34 3	.919 7	. 4	1 .	h
14 Hobus, Luke	□ 1 .									Г
15 Deuchar, Jack	2 3	3 10	.000	.000	3 1.000	1.	1.000 1	. 1		
20 Olsson, Markus		3 15	.400 2		10 .900		.000 3	. 6		1
25 Friedman, Josh	000005.		.000	.000	7 1.000		.000 ,			
TEAM		23 140	.000	.000	000	 89 12	.000 . .881 50	1 28	3.	8
Totals	5   68	23 140	.321 65 . 132	.492 5 16	119 .866	89 12	.881 50	1 28	3   .	1 5
Attack By Set						OTAL TE			15.0	
Set K E TA Pct Sideout	Pct					UTALIL	AW BLOC	583	15.0	
1 13 8 26 .192 15-24	62%		Site: Los And	eles. Calif	(Galen C	Center)				
2 17 4 28 .464 15-26	57%		Date: 04/06/		end: 100		Time: 3	3:01		
3 13 4 31 .290 15-27 4 14 4 33 .303 18-28	55% 64%		Referees: Ph				irst, Arr	mando	Gonzale	ez
	76%									
5 11 3 22 .364 13-17				1 2	3 4	5	Total			
5 11 3 22 .364 13-17										
5 11 3 22 .364 13-17			Tie Scores Lead changes	2 4	11 19	8	44 16			

# GAME 24 @ USC (4/6): 3-2 LOSS

#### 2024 University of Southern California Men's Volleyball Overall Statistics (as of Apr 13, 2024)

Overall Record: 12-14 Conf: 3-9 Home: 10-5 Away: 1-8 Neutral: 1-1

			Attack					Set		Serve				Dig		Block						
#	Player	SP	к	K/S	Е	TA	Pct	A	A/S	SA	SE	SA/S	RE	DIG	DIG/S	BS	BA	BLK	BLK/S	BE	BHE	PTS
1	Klein, Dillon	94	333	3.54	111	718	.309	11	0.12	14	65	0.15	38	117	1.24	6	56	62.0	0.66	4	0	381.0
2	Roberts, Noah	36	66	1.83	29	156	.237	4	0.11	3	7	0.08	1	25	0.69	4	15	19.0	0.53	1	0	80.5
3	Stuard, Austin	95	1	0.01	1	2	.000	58	0.61	1	0	0.01	44	172	1.81	0	0	0	0.00	0	0	2.0
4	Reed, Jackson	65	30	0.46	14	94	.170	11	0.17	6	18	0.09	16	42	0.65	3	8	11.0	0.17	1	0	43.0
5	Pan, Brad	18	0	0.00	0	0	0	1	0.06	0	1	0.00	0	2	0.11	0	0	0	0.00	0	0	0
7	Sprague, Ryan	30	1	0.03	0	1	1.000	18	0.60	0	1	0.00	0	8	0.27	0	1	1.0	0.03	0	0	1.5
8	Paulson, Kyle	98	129	1.32	25	234	.444	15	0.15	30	78	0.31	2	48	0.49	13	95	108. 0	1.10	6	0	219.5
9	Blanchette, Caleb	96	14	0.15	9	54	.093	874	9.10	16	56	0.17	3	124	1.29	2	34	36.0	0.38	11	2	49.0
12	Haine, Riley	83	168	2.02	79	378	.235	29	0.35	11	60	0.13	16	102	1.23	8	44	52.0	0.63	11	1	209.0
14	Hobus, Luke	25	8	0.32	9	21	048	0	0.00	2	3	0.08	0	1	0.04	0	3	3.0	0.12	0	0	11.5
15	Deuchar, Jack	92	257	2.79	119	613	.225	8	0.09	21	59	0.23	2	88	0.96	2	40	42.0	0.46	8	0	300.0
16	Smith, Wesley	77	136	1.77	24	220	.509	2	0.03	7	12	0.09	2	37	0.48	13	60	73.0	0.95	6	1	186.0
17	Terrill, Teddy	14	16	1.14	3	23	.565	2	0.14	1	4	0.07	1	2	0.14	0	7	7.0	0.50	5	0	20.5
20	Olsson, Markus	19	21	1.11	8	41	.317	1	0.05	2	8	0.11	0	5	0.26	1	15	16.0	0.84	1	0	31.5
24	Ebertin, Jack	13	14	1.08	6	33	.242	1	0.08	0	4	0.00	4	3	0.23	0	4	4.0	0.31	1	0	16.0
25	Friedman, Josh	32	3	0.09	2	7	.143	76	2.38	0	2	0.00	2	19	0.59	0	5	5.0	0.16	0	0	5.5
TΜ	Team	101	0	0.00	0	0	0	0	0.00	0	0	0.00	16	0	0.00	0	0	0	0.00	0	0	0
	Total	101	1197	11.85	439	2595	.292	1111	11.00	114	378	1.13	147	795	7.87	52	387	245.5	2.43	55	4	1,556.5
	Opponents	101	1230	12.18	460	2690	.286	1156	11.45	147	452	1.46	113	768	7.60	37	342	208.0	2.06	33	8	1,585.0

Team Statistics	USC	OPP		-	w	-		
ATTACK			C Date	Opponent	<u>L</u>	Score	Score by Set	Att.
Kills	1197	1230	1/05/2024	FORT VALLEY ST.	W	3-0	25-12, 25-17, 25-12	169
Errors	439	460	1/06/2024	MOREHOUSE	W	3-0	25-9, 25-14, 25-12	269
Total Attacks	2595	2690	1/11/2024	HARVARD	W	3-1	22-25, 25-18, 25-20, 25-22	1,934
Attacks Pct	.292	.286	1/13/2024	LINCOLN MEMORIAL	W	3-1	25-21, 20-25, 25-23, 25-18	1,599
Kills/Set	11.9	12.2	1/19/2024	vs Ball St.	W	3-1	21-25, 25-23, 25-19, 25-21	512
SET	11.5	12.2	1/20/2024	vs Ohio St.	L	2-3	20-25, 21-25, 25-20, 25-18, 12-15	487
Assists	1111	1156	1/24/2024	CSUN	L	2-3	25-21, 25-27, 20-25, 25-17, 10-15	605
Assists Per Set	11.0	11.4	1/25/2024	CENTRAL ST. (OH)	W	3-0	25-13, 25-12, 25-16	320
SERVE	11.0	11.4	1/31/2024	at UC San Diego	L	2-3	25-18, 21-25, 25-23, 23-25, 13-15	802
		147	2/02/2024	UC SAN DIEGO	W	3-0	25-21, 25-13, 25-21	675
Aces	114		2/07/2024	at UC Irvine	L	1-3	25-19, 22-25, 28-30, 25-27	1,419
Errors	378	452	2/10/2024	UC IRVINE	w	3-1	12-25, 25-22, 25-23, 25-14	580
Aces Per Set	1.1	1.5	* 2/14/2024	at CUI	w	3-0	25-21, 25-21, 25-23	122
SERVE/RECEPTIONS			* 2/16/2024	CUI	w	3-2	25-21, 25-12, 22-25, 23-25, 15-10	832
Errors	147	114	* 2/23/2024	at Grand Canyon	L	1-3	25-21, 21-25, 23-25, 15-25	2,067
Errors Per Set	1.5	1.1	* 2/24/2024	at Grand Canyon	L	0-3	18-25, 21-25, 28-30	1,021
DEFENSE			* 2/29/2024	UCLA	1	0-3	20-25, 10-25, 14-25	2,102
Digs	795	768	* 3/02/2024	at UCLA	i.	1-3	24-26, 25-23, 17-25, 21-25	4,727
Digs Per Set	7.9	7.6	3/06/2024	PENN ST.	Ŵ	3-1	25-22, 25-19, 15-25, 25-23	4,727
BLOCKING								
Solo	52	37	3/08/2024	OHIO ST.	L	1-3	25-22, 11-25, 23-25, 20-25	530
Assists	387	342	* 3/14/2024	at Pepperdine	L	1-3	25-22, 26-28, 23-25, 20-25	789
Blocks	245.5	208.0	* 3/30/2024	PEPPERDINE	L	1-3	15-25, 25-20, 25-27, 19-25	1,022
Blocks Per Set	2.4	2.1	* 4/05/2024	BYU	L	1-3	25-22, 21-25, 19-25, 13-25	583
Errors	55	33	* 4/06/2024	BYU	W	3-2	20-25, 27-25, 26-28, 29-27, 18-16	1,007
Ball Handling Errors	4	8	* 4/12/2024	at Stanford	L	0-3	19-25, 19-25, 23-25	889
ATTENDANCE			* 4/13/2024	at Stanford	L	1-3	22-25, 16-25, 25-21, 26-28	1,485
Total	12,647	13,321						
i otai	12,047	10,021	* - Conforance					

* = Conference game

15/843

2/500

9/1480

_

Dates-Avg Per Date

Neutral Site #-Avg

# BYU MEN'S VOLLEYBALL 2024 HEADSHOTS





3 #3 • Tyler Herget So. • Setter





#5 • Tyler Watts So. • Middle Blocker



#6 • Jackson Fife So. • Libero



#7 • Noa Haine Jr. • Setter



3





#13 • Kupono Browne Sr. • Opposite Hitter



#14 • Ian Little So. • Opposite Hitter



So. • Outside Hitter





#20• Cooper Jarman So. • Setter



















#10 • Gavin Julien Sr. • Middle Blocker

#11 • Jared Brady Fr. • Outside Hitter

