

VER. 2303.28 ENGLISH

USER MANUAL SUPRA 1100/1600/2100

INTERACTIVE UPS 230V SCHUKO 230V IEC+SCHUKO 220V NEMA 120V NEMA



- Technical information on this manual is property of XMART by INTEGRA [®]. This manual Information
 cannot be copied or distributed totally or partially without written approval of XMART.
- XMART can introduce modifications in their products or manuals without further notice.
- XMART is not responsible of mistakes or missing information in this manual.
- XMART is not responsible for wrong use a third part can do of this information.
- Trademarks and logos in this manual are property of their owners.



1. SAFETY INSTRUCTIONS

SYMBOLS

\triangle	WARNING
A	ELECTRICAL SHOCK RISK



WARNING: It is required to read and understand this manual. Follow all instructions given in this manual for starting up and operating this product. Only qualified technician must start-up, operate and maintain this product. Keep manuals as a guide for future consults.

WARNING: This product operates with dangerous voltages. It must be installed, operated, and maintained ONLY by qualified technicians trained for this kind of products. Service personnel MUST know and understand very well all electric risks related to this product. UPS manufacturer or distributor will never be responsible for any accident produced by lack of knowledge or negligent practices when installing, starting up, or maintain this product. UPS manufacturer or distributor is not liable for any damage that might rise from misusing this unit or defective installation.

WARNING: If you are not qualified technician do not try to install, operate, or repair this product.

WARNING: Internal area of this product is locked by screws. Do not try to access inside the UPS unless you are a qualified technician. UPS must be checked, repaired, and maintained by qualified personnel only.

ELECTRICAL SHOCK RISK



CAUTION: There are dangerous voltages in the UPS power outlets although the equipment is not plugged to power line.

CAUTION: Inside this equipment, due to internal batteries, there are ALWAYS dangerous voltages, thought the UPS is OFF and unplugged of power line.

WARNING: EQUIPMENT DISPOSAL



OUT OF SERVICE UNITS: It is strongly recommended to dispose this piece of equipment according to valid directives in your country. When disposing, all pieces need to be managed appropriately to avoid possible environmental damage or for some materials to be recycled.

BATTERIES: Do not throw it to fire (risk of explosion). Do not open the batteries, there are dangerous liquids inside



2. SAFETY & QUALITY STANDARDS

	1
SAFETY - LOW VOLTAGE DIRECTIVE (2014/35/EU)	
UPS Part 1-1: General & Safety UPS in accessible areas	IEC/EN 62040-1
ELECTROMAGNETIC COMPATIBILITY - EMC DIRECTIVE (2014/30/EU)	
UPS, Part 2, Electromagnetic Compatibility:	IEC/EN 62040-2
Low Freq. Conducted Disturbances & Signals:	IEC/EN 61000-2-2
Electrostatic discharge immunity Test:	IEC/EN 61000-4-2 (Air: Level 3, Contact: Level 2)
Radiated radio Frequency immunity:	IEC/EN 61000-4-3 (Level 3)
Electrical Fast Transient / burst immunity:	IEC/EN 61000-4-4 (Level 3)
Surge Immunity:	IEC/EN 61000-4-5 (L-L: Level 2, L-G: Level 3)
UPS Part 3: Methods of operation, specifications, and test requirement	IEC/EN 62040-3
IT Equipment. SAFETY. Part 1: General Requirements	IEC/EN 60950-1
IP PROTECTION	IP20 (static)
QUALITY MANAGEMENT:	Manufactured under: ISO 9001 : 2000
ENVIRONMENTAL MANAGEMENT:	Manufactured under: ISO 14001 : 2004
Any modification made by user or operator may affect compliance of the safety and	performance certifications listed above

Any modification made by user or operator may affect compliance of the safety and performance certifications listed above. UPS manufacturer is not responsible of any modification made on the product or its accessories after it is manufactured. This product is designed to operate in domestic and commercial environment. CE standards apply for 230Vac models.

3. BATTERY MAINTENANCE

- Batteries capacity, in general (of all kinds), decreases with time and use.
- Our products contain high quality batteries only.
- Batteries useful life in our UPS is between 3 and 5 years, considering environment temperature under 25°C and optimal operational conditions. This time can be dramatically reduced by high temperature and other adverse operation condition.
- Batteries life expectancy may be also affected by other operation conditions such as electrical service quality as well as number and kind of equipment connected to UPS.
- Batteries should be periodically tested to check capacity and assure and appropriate back up.

* To enlarge batteries life expectancy it is recommendable to fully discharge UPS once every 3 months * During long UPS storage recharge batteries according to following table:

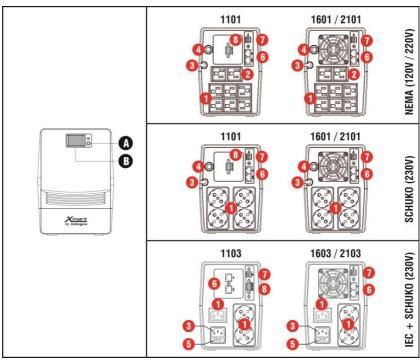
STORAGE TEMPERATURE	FREQUENCY	RECHARGING TIME
-25°C a +30°C	Every 4 months	4 h
+30°C a +45°C	Every 2 months	4 h

www.xmart-ups.com VER. 2303.28-AP-ENG 3



4. UPS DESCRIPTION

Known as UPS (Uninterruptible Power Supply), this unit has 2 main functions: Give electrical protection against most dangerous failures of main AC Line and Providing electrical backup based on internal batteries. Products connected to your UPS will be protected and will receive electrical energy even during failures of main AC Line. This UPS is designed to satisfy requirements of Personal Computers (PCs). It includes internal voltage regulator to stabilize input AC variations without using batteries. Only during important power failures UPS will use batteries to provide energy to outlet sockets. Thus, batteries life expectancy is longer.



Parts Identification

- A.- ON/OFF
- **B.- LCD Touch-Screen**
- 1.- Outputs (battery backup)
- 2.- Outputs (Surge protected)
- 3.- AC Input

- 4.- Input Breaker
- 5.- Input Fuse
- 6.- RJ-45 protected sockets
- 7.- USB port
- 8.- RS-232 port (only for 1101 & 1103 models)

UPS provides backup energy in its outlets when main AC input fails. Runtime will depend on different factors:

- Battery charging level.
- Battery capacity according to the use given and lifetime.
- Load consumption connected to UPS outlets. Higher the output load shorter the runtime.

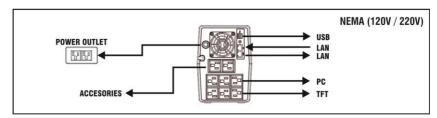
Under normal condition, when UPS is ON and connected to AC source, UPS will keep batteries fully charged. **NOTE:** For Self-protection, all models of this family have a Max. backup time of 240 Minutes, limited by UPS electronic.

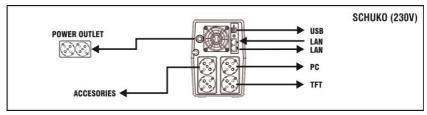
www.xmart-ups.com VER. 2303.28-AP-ENG 4

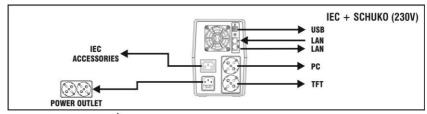


5. UPS INSTALLATION

- This UPS must be installed indoor with controlled environment free of excessive dust and, corrosive air.
- Do not install in outdoor. Keep UPS working under operational conditions listed in specifications table of this manual. Keep out of direct sun light, water, and heat sources.
- Do not install UPS close to PC screen to avoid interference. UPS must be at least at 20cm from screen.
- Connect LAN cable to RJ45 port identified as IN. Connect RJ-45 out to your PC LAN socket.
- Plug power cord of this UPS to AC source socket.
- Plug your products to UPS AC outlets.
- This unit MUST NOT be installed into closed boxes/cabinets that avoid fresh air access. During normal operation, this unit needs fresh air to flow through ventilation system (Vents) to cool power circuits. Installing this unit in a closed box/cabinet makes inner air to be recycled without refreshing, increasing inside temperature, exceeding operation max. temperature, and causing permanent damage to the UPS.







IMPORTANT WARNINGS:



- Make sure UPS is plugged to AC source compatible with UPS electrical specs. Check UPS specs label.
- Make sure your products input voltage is compatible with UPS voltage output.
- Check total load in Watts to be connected to UPS is not higher to maximum UPS capacity.
- Laser printers and copiers are high load devices that require high peak power consumption. If laser
 printers or copiers will be connected to this UPS, make maximum peak power requirement is below UPS
 maximum capacity in watts.

www.xmart-ups.com VER. 2303.28-AP-ENG 5



6. OPERATION

- Once UPS is installed and connected according to section 4 of this manual, turn UPS on by ON/OFF button in front panel. Front panel green LED must turn ON.
- Turn your products ON one by one.
- After finishing your products will be fully protected by the UPS.

This UPS has COLD-START function that allows to turn UPS on even during a failure in the main AC source.

7. LCD

LCD shows valuable information about Utility and UPS data but also provides alarm codes for easy troubleshooting. User can skip from screen by simple touching LCD.

Note: Below table shows screens for 220V model. In 120V models, input & output values will be close to 120V.

UTILITY & UPS INFORMATION		ALARM & ERROR CODES			
	NORMAL MODE	BATTERY MODE	ALARM BEEP	CODE	TROUBLESHOOTING
OUTPUT Salida			Continuous Beep continuo	F01	Output Shorcircuit: Remove faulty equipment from UPS output
INPUT Entrada		• • • • • • • • • • • • • • • • • • •	Continuous Beep continuo	F02	Overload: Remove non critical equipments from UPS output
LOAD	LOAD %	LOAD %	Continuous Beep continuo	F03	Overcharge: Call technical service
BATTERY BATERIA	BATTERY %	BATTERY %	Continuous Beep continuo	FOY	Battery Low: Recharge during 6 hours. If not solved call tech. service
OVERLOAD SOBRECARGA	LOAD %	LOAD %	Continuous Beep continuo	F05	Output Hight under battery mode: Call Tech. Service
Mode Symbol Símbolo de Modo		- -	Continuous Beep continuo	F05	High Temperature: Call Tech. Service

8. CONTROL SOFTWARE

Most models of this UPS family include USB port to communicate with PC. Thus, UPS can be monitored and configured. Your PC can be shutdown automatically when input AC failure is detected, saving your information, and providing a controlled shutdown. Event log and alarms can also be monitored from your PC. Control



software and it's manual can be downloaded from our website: www.xmart-ups.com for different operating systems (Windows, Mac OSX, Linux, and Unix).

9. AFTER SALES SUPPORT & WARRANTY

Support: If a failure or problem is detected please check troubleshooting section in user manual. If problem cannot be solved, please contact authorized service center or authorized dealer.

Batteries: Rechargeable batteries can be charged and discharged hundreds of times. However, they will eventually wear out. This is not a defect or failure so that batteries wear out is not covered by this warranty.

Battery lifetime will depend of operative conditions like working temperature, type and frequency of discharging cycles. Higher the temperature shorter will be the lifetime. Frequent and deep discharging cycles also will short lifetime. For critical applications batteries should be revised and replaced periodically. Long storage (longer than 6 months) without required recharging will wear out batteries. This situation is not covered by this limited warranty since this is not considered as a defect. Check recharging instructions on user manual.

Conditions Limited Warranty "PLUS"

- 1.- Subject to the conditions of this limited warranty, this product is warranted to be free from defects in materials and workmanship at the time of XMART supplies the product.
 - In Europe, warranty time is 2 years on electronic parts and 2 years on internal batteries from XMART invoice date.
 - In America, standard warranty times could vary depending on country/region or can be extended by purchasing warranty options. Please check warranty plans and extensions with your local distributor.
- 2.- If during the warranty period, this product fails to operate under normal use and service, due to defects in materials or workmanship, authorized distributor or service center will, at their option, either repair or replace the product in accordance with terms and conditions stipulated herein. Transportation expenses are not covered by this limited warranty.
- 3.- Warranty is valid only if the original invoice issued by XMART, specifying date of purchase, serial number and name of the dealer, is presented with the product to be revised. XMART and authorized partners reserve the right to refuse warranty service if any of this information has been removed, changed, or missing in original invoice document.
- 4.- If product is repaired or replaced, repaired, or replaced product will be warranted for the remaining time of the original warranty or for 90 days on repaired part from date of repair, whichever is longer.
- 5.- XMART or their distribution/service partners reserve the right to charge handling fee if returned product is free of failure or it is out of warranty because any of the reasons described in this warranty.
- 6.- If product is out of warranty a reparation proposal will be sent to the user for his approval. If proposal is not accepted, service center will keep product available for the user during 60 continuous days. After this period product would be disposed and user will not be able to rise any claim.
- 7.- Rechargeable batteries, like included in this product, will definitively wear out even under normal operation. This is not a defect or failure, so it is not covered by this warranty.
- 8.- This warranty does not cover batteries wear out caused by improper or long storage (over 6 months without required recharging indicated in product manual). Even performing recharging procedure this product cannot be storage longer than 18 months. Problems on batteries caused by this kind of long storage are not covered by this warranty.
- 9.- This warranty does not cover product failures caused by installations, modifications or repair performed by non-authorized person. If product is open by not authorized technician warranty will be considered void. This warranty does not cover failure caused by inadequate installation or maintenance, misuse, accidents, fire, or floods.
- 10.- This product can include protection devices like input fuse or input breaker. Activation of this kind of devices is not a failure it is caused by an improper product installation. Input fuse or breaker reset, or replacement is not covered by this warranty.
- 11.- This warranty does not cover damages produced during transportation from user to technical service caused by improper packing of the product by user.
- 12.- Warranty terms and conditions cannot be modified or extended by third parties without written approval of XMART.

Limited Warranty "PLUS"

- XMART does not warrant that the operation of this product will be uninterrupted or error-free during its lifetime. If product fails to work, the maximum liability of XMART under this limited warranty is expressly limited to the lesser of the price you have paid for the product or the cost of repairing or replacement of any hardware components that malfunction in conditions of normal use.
- In no event will XMART be liable for any damages caused by the product or the failure of the product to perform, including any lost profits or savings or special, incidental, or consequential damages. XMART is not liable for any claim made by a third party to XMART or to final user.
- XMART is not responsible for damage that occurs because of your failure to follow the instructions intended for this hardware product.



NTERACTIVE UPS	1100	1600	2100	
Capacity / Capacidad	1.100VA / 600W	1.600VA / 900W	2.100VA / 1200W	
nput / Entrada				
oltage / Voltaje	Model 120V: (89-145 Vac) - Model 220V/230V: (162-268Vac)			
requency / Frecuencia	60 Hz	/ 50 Hz: Auto Sensing / Autodet	ección	
enerator Compatible / Compatible con motogeneradores		Yes / Sí		
utput / Salida				
oltage / Voltaje	Model 120V: +/- 10% - Model 220V/230V: +/- 10%			
requency / Frecuencia	60Hz (+/- 1Hz) - 50Hz (+/- 1Hz)			
ransfer Time / Tiempo Transferencia:	2 - 6 ms typical / típico			
/aveform / Forma de Onda (Normal Mode)	Sinewave / Sinusoidal			
/aveform / Forma de Onda (Battery Mode)	Simulated Sinewave / Sinusoidal Sintetizada			
atteries / Baterías				
		Free (VRLA AGM) / Acido Plomo		
apacity x Quantity / Capacidad x Cantidad	7AH x 2 pcs/pzs	9AH x 2 pcs/pzs	9AH x 2 pcs/pzs	
ypical Back-up Time / Autonomía Típica (N1*)	40 min. max.	48 min. max.	55 min. max.	
echarge Time / Tiempo de Recarga		0% capacity / 4-6 Horas hasta 90%		
rotections / Protecciones	Deep discharge ar	nd overcharge / Descarga Profunda	s y Sobre-Cargas	
larms-Indications / Alarmas-Indicaciones		Tarrel I OD / Dantalla I OD #fatil		
terface / Interfaz coustic Alarm / Alarma Sonora	Potton/Mode / Lou	Touch LCD / Pantalla LCD táctil	noment / LIDC Foult	
peration Mode / Modo de Operación	Battery Mode / Low Battery / Overload / Battery Replacement / UPS Fault Dedicated symbols for each operation mode on LCD / Modo de operación en LCD			
larms / Alarmas	Alarm & fault codes are presented on LCD / Alarmas y códigos de falla en LCD			
·	Input/Output Voltage, UPS mode, Battery level (%), load (%), Alarm codes //			
CD Information / Información en Pantalla		a y salida, Nivel de baterías (%), C		
rotections / Protecciones		. ,		
put Circuit Breaker / "Breaker" de Entrada		With Reset / Rearmable		
urge/Spikes Protection (Line H-N)	Power	Outlet with surge & spikes protection	on: L-N	
rotección contra Picos / Rayos (Línea L-N)	Tomas de Salida Protegidas contra Picos/Rayos: L-N			
urge & Spikes Prot. / Prot. Picos & Rayos (RJ11/RJ45)		Tel/Internet/Ethernet RJ45/RJ11		
otal Suge Suppression / Supresión Total	120V Mode	el: (> 758J) - 220V & 230V Model	:(>175J)	
eatures / Funcionalidades				
ower Outlets per model / Tomas por modelo				
Models: 1101 / 1601 / 2101 - NEMA 120V & 220V		5-15R (6 with Backup + 2 Surge F		
Models: 1101 / 1601 / 2101 - SCHUKO 230V		iko x 4 (all battery backup & protec		
Models: 1103 / 1603 / 2103 - IEC + SCHUKO 230V CD Touch Secreen / LCD Táctil		Schuko x 2 (all battery backup & p		
ommunication / Comunicación	Touch LCD to go to next value on screen / Tocar el LCD para ir al siguiente valor en pantal USB+RS232 USB USB			
ommunication / Comunicación oftware / Software		ble: Windows family; Mac OS; Lin		
roduct Size & Net Weight (DxWxH)	325 x 135 x 185 mm	325 x 135 x 185 mm	325 x 135 x 185 mm	
imensiones & Peso Neto del Producto	8.5 Kg	10.5 Kg	11.2 Kg	
perating / Condiciones de Operación:	0.0 Kg	< 95% RH / 0-40°C	11.2 Ng	
coustic Noise / Ruido Acustico	≤ 40 dB @ 1 m	≤ 45 dB @ 1 m	≤ 45 dB @ 1 m	
perating Altitude / Altura Operativa		m (Over sea level / Sobre el nivel d		
acking / Empaque: 1 unit per carton / Cartón individual	0 2000	(Crai con iorai) Cobic arimore	io mai	
nit Size & Gross Weight (DxWxH)	399 x 198 x 280 mm	399 x 198 x 280 mm	399 x 198 x 280 mm	
nit Size & Gross Weight (DXWXH) imension & Peso Bruto Unitario	399 X 198 X 280 mm 9 Kg	399 X 198 X 280 mm 10.8 Kg	399 X 198 X 280 mm 11.8 Kg	
		•		
alf Pallet Information / Información Medio Pallet	60pcs / 555Kg	60pcs / 663Kg	60pcs / 723Kg	
XWXH	120 x 100 x 127cm	120 x 100 x 127cm	120 x 100 x 127cm	
ull Pallet Information / Información Full Pallet	105pcs / 960Kg	105pcs / 1149Kg	105pcs / 1254Kg	
xWxH	120 x 100 x 225cm	120 x 100 x 225cm	120 x 100 x 225cm	
ofaty 9 Standardo				
	CE (Low Voltage F	Directive 2006/05/EC & EMC Direct	ivo 2004/108/EC\	
afety & Standards or 220V & 230V onduction & Radiation (Models 220V/230V)	CE (Low Voltage I	Directive 2006/95/EC & EMC Directive 2006/95/EC & EMC Directive 20040-2 (Class 2 EMC)	ive 2004/108/EC)	

Tech. Specs. may change without further notice or to comply with special project requirements. Las especif. pueden cambiar sin aviso previo o para cumplir con proyectos. N1*: Times for 1PC + TFT load / Tiempos para 1PC + Pantalla TFT

USA Headquarters: EUROPE Headquarters:
Miami, FL33196 Sabadell, 08202
Florida, USA Barcelona, SPAIN
xmartmiami@xmart-ups.com sales@xmart-ups.com

Latin America Headquarters: Santiago de Chile, 8330669 Chile, CHILE sales@xmart-ups.com