





TOWING

ACCESSORIES

Tested. Proven. Safe.

CURT products are thoroughly tested and proven safe to give you confidence for the road ahead.

Our goal isn't just to offer a stronger hitch or a more dependable wiring harness. We want to give you the means to enjoy your lifestyle. That is why we continue to pursue excellence and innovation in our products, maintaining dedicated engineering teams and testing facilities.

Whether you're towing 30,000 pounds or packing up for a weekend getaway, CURT offers you the freedom to pursue your passion and the peace of mind to enjoy every mile of it.

Sold / Installed By

TOWING SECURITY

- Hitch locks and pins available to fit 1-1/4", 2", 2-1/2" and 3" receivers
- Coupler locks for virtually any 1/4" latch hole
- Convenient 1/4-turn activation on most locks

Hitch pins & locks



5th wheel locks





TRAILER BALLS

- GTW capacities ranging
- Available in chrome-plated steel, stainless steel and raw steel options
- Also available for ATVs, UTVs and lawn tractors

CLEVIS PINS

- Heavy-duty hitch pin for hitch accessories or towing with a UTV or lawn tractor
- Extra-wide, rubber-coated handle for better grip
- Welded steel construction with black powder-coated pin





- from 2,000 up to 30,000 lbs.
- Diameters of 1-7/8", 2", 2-5/16" and 3"

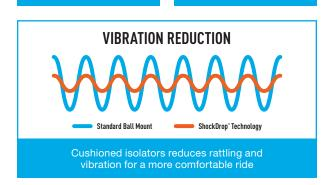
ROCKERBALL™ TRAILER BALLS

- Reduces shock loads to the vehicle during sudden braking or acceleration
- Minimizes stress on tow vehicle's suspension and brakes for extended longevity
- 2-1/2" anti-swivel base with 1" diameter shank (not compatible with Rebellion™ XD)





Retrofits most existing bal mounts to improve current towing experience



HITCH TUBE COVERS

- Protects 1-1/4", 2" or 2-1/2" receiver when not in use and adds a clean, finished look
- Available in friction-fit rubber, high-strength steel or rust-free plastic







HITCH **ACCESSORIES**

 Compatible with virtually any 2" front or rear receiver













BALL MOUNTS & STARTER KITS

- 1-1/4", 2", 2-1/2" and 3" shank options
- GTW capacities ranging from 2,000 up to 21,000 lbs.
- Available with RockerBall[™] trailer ball

Class 1 & 2



Class 3

Forged





MULTI-BALL

 Allows for quick switching between trailer ball sizes

 Permanently attached trailer balls cannot be loosened or stolen

• GTW capacities up to 10,000 lbs.

MOUNTS



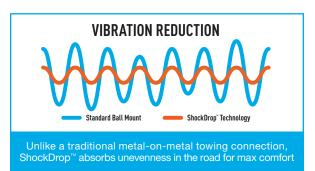






REBELLION™ XD CUSHION HITCH BALL MOUNT

- ShockDrop[™] dynamically reacts to jarring, limiting its effects and giving the driver increased control on the road
- Unlike a cushion hitch with an airbag or bearings, ShockDrop™ is virtually maintenance free and is tested for thousands of cycles
- Lighter-weight design for less stress on the trailer hitch receiver



ADJUSTABLE

- Slim channel weighs only 15 lbs.
- Deep drop options available
- Channel mount step accessory sold separately





CHANNEL MOUNTS



- Shank can be flipped to maximize rise or drop
- Built-in anti-rattle for quiet towing (anti-rattle type varies by model)



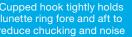
SECURELATCH™ PINTLE HOOKS & COMBINATIONS





- Integrated, intermediate safety chain hangers keep chains off the ground
- Textured, dark grey teridium finish







degrees while coupled)

Pintle mounts





Pintle hooks and combos







Slotted bolt plate for quick, easy,

one-tool height

no disassembly

adjustments -

required

Lunette rings





