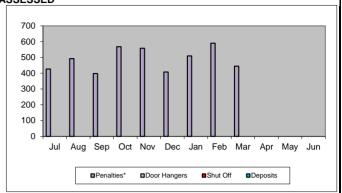
## TRIUNFO WATER & SANITATION DISTRICT STATISTICS FY 20-21

PENALTIES AND FEES ASSESSED

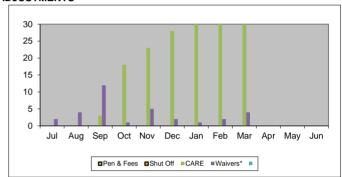
PENALTIES AF					ALIIES AND FE
		Door			
Month	Penalties*	Hangers	Shut Off	Deposits	
Jul	427	0	0	0	
Aug	492	0	0	0	
Sep	398	0	0	0	
Oct	568	0	0	0	
Nov	558	0	0	0	
Dec	408	0	0	0	
Jan	510	0	0	0	
Feb	590	0	0	0	
Mar	445	0	0	0	
Apr					
May					
Jun					



<sup>\*</sup>Penalties were calculated for reporting but not charged to customer accounts.

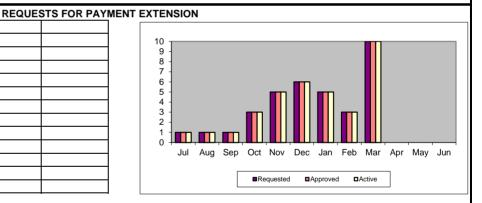
REQUESTS FOR BILLING ADJUSTMENTS

			MEGGEOTO TOM BILLET		
Month	Pen & Fees	Shut Off	CARE	Waivers*	
Jul	0	0	0	2	
Aug	0	0	0	4	
Sep	0	0	3	12	
Oct	0	0	18	1	
Nov	0	0	23	5	
Dec	0	0	28	2	
Jan	0	0	31	1	
Feb	0	0	34	2	
Mar	0	0	38	4	
Apr					
May					
Jun					

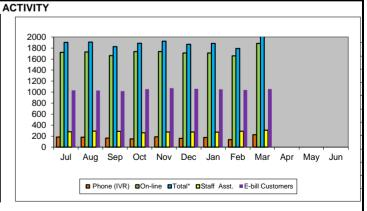


\*Waivers relate to water leaks.

				REQUESTS FOR PAY
Month	Requested	Approved	Active	
Jul	1	1	1	
Aug	1	1	1	
Sep	1	1	1	
Oct	3	3	3	
Nov	5	5	5	
Dec	6	6	6	
Jan	5	5	5	
Feb	3	3	3	
Mar	10	10	10	
Apr				
May				
Jun				



	•	•			<b>PAYMENTUS</b>
					E-bill
Month	Phone (IVR)	On-line	Total*	Staff Asst.	Customers
Jul	182	1722	1,904	280	1031
Aug	180	1728	1,908	290	1029
Sep	163	1663	1,826	286	1017
Oct	150	1736	1,886	260	1053
Nov	187	1736	1,923	274	1071
Dec	158	1710	1,868	275	1059
Jan	176	1709	1,885	273	1049
Feb	135	1658	1,793	288	1039
Mar	224	1884	2,108	308	1055
Apr					
May					
Jun					
*Staff Assist and some E-bill Customers are included in this total.					



This page is intentionally blank