

AGENDA OF A REGULAR MEETING - NATIONAL CITY CITY COUNCIL/ COMMUNITY DEVELOPMENT COMMISSION - HOUSING AUTHORITY OF THE CITY OF NATIONAL CITY ONLINE ONLY MEETING

https://www.nationalcityca.gov/webcast

LIVE WEBCAST
COUNCIL CHAMBERS
CIVIC CENTER
1243 NATIONAL CITY BOULEVARD
NATIONAL CITY, CALIFORNIA
TUESDAY, DECEMBER 15, 2020 – 6:00 PM

ALEJANDRA SOTELO-SOLIS Mayor

MONA RIOS Vice Mayor

JERRY CANO
Councilmember

RON MORRISON Councilmember

GONZALO QUINTERO Councilmember

1243 National City Blvd. National City, CA 91950 619-336-4240

Meeting agendas and minutes available on the City's website at WWW.NATIONALCITYCA.GOV **NOTICE:** The health and well-being of National City residents, visitors, and employees during the COVID-19 outbreak remains our top priority. The City of National City is coordinating with the County of San Diego Health Human Services Agency, and other agencies to take measures to monitor and reduce the spread of the novel coronavirus (COVID-19). The World Health Organization has declared the outbreak a global pandemic and local and state emergencies have been declared providing reprieve from certain public meeting laws such as the Brown Act.

As a result, the City Council Meeting will occur only online to ensure the safety of City residents, employees and the communities we serve. A live webcast of the meeting may be viewed on the city's website at www.nationalcityca.gov. For Public Comments see "PUBLIC COMMENTS" section below

ORDER OF BUSINESS: Public sessions of all Regular Meetings of the City Council / Community Development Commission - Housing Authority (hereafter referred to as Elected Body) begin at 6:00 p.m. on the first and third Tuesday of each month. Public Hearings begin at 6:00 p.m. unless otherwise noted. Closed Meetings begin in Open Session at 5:00 p.m. or such other time as noted, and after announcing closed session items, convenes into a Closed Meeting. If a workshop is scheduled, the subject and time of the workshop will appear on the agenda. The Mayor and Council members also sit as the Chairperson and Members of the Board of the Community Development Commission (CDC).

REPORTS: All open session agenda items and reports as well as all documents and writings distributed to the Elected Body less than 72 hours prior to the meeting, are available for review on the City's website at www.nationalcityca.gov. Regular Meetings of the Elected Body are webcast and archived on the City's website at www.nationalcityca.gov.

PUBLIC COMMENTS: The City Council will receive public comments via e-mail at clerk@nationalcityca.gov regarding any matters within the jurisdiction of the City Council. Written comments or testimony from the public (limited to three minutes) must be submitted via e-mail by 4:00 p.m. on the day of the City Council Meeting. All comments received from the public will be made a part of the record of the meeting.

The time limit established for public testimony is three minutes per speaker. The Mayor or Chairperson may limit the length of comments due to the number of persons wishing to speak or if comments become repetitious or unrelated.

WRITTEN AGENDA: With limited exceptions, the Elected Body may take action only upon items appearing on the written agenda. Items not appearing on the agenda must be brought back on a subsequent agenda unless they are of a demonstrated emergency or urgent nature, and the need to take action on such items arose after the agenda was posted.

CONSENT CALENDAR: Consent calendar items involve matters which are of a routine or noncontroversial nature. All consent items are adopted by approval of a single motion by the City Council. Prior to such approval, any item may be removed from the consent portion of the agenda and separately considered, upon request of a Councilmember, a staff member, or a member of the public.

Upon request, this agenda can be made available in appropriate alternative formats to persons with a disability in compliance with the Americans with Disabilities Act. <u>Please contact the City Clerk's Office at (619) 336-4228 to request a disability-related modification or accommodation.</u> Notification 24-hours prior to the meeting will enable the City to make reasonable arrangements to ensure accessibility to this meeting.

AVISO: La salud y el bienestar de los residentes, visitantes y empleados de National City durante el brote de COVID-19 sigue siendo nuestra máxima prioridad. El Ayuntamiento de la Ciudad de National City se está coordinando con la Agencia de Salud y Servicios Humanos del Condado de San Diego y otras agencias para tomar medidas con el fin de monitorear y reducir la propagación del nuevo coronavirus (COVID-19). La Organización Mundial de la Salud declaró el brote como una pandemia global y se han manifestado emergencias locales y estatales que resultan en la suspensión de ciertas leyes de reuniones públicas, tal como la Ley Brown.

Como resultado de ello, la junta del Concejo Municipal del Ayuntamiento se llevará a cabo solamente en línea para garantizar la seguridad de los residentes, empleados y comunidades locales que atendemos. Se podrá ver una transmisión en vivo de la junta en el sitio web del Ayuntamiento en www.nationalcityca.gov. Para comentarios públicos, vea la sección "COMENTARIOS PÚBLICOS" más adelante.

ORDEN DEL DÍA: Las sesiones públicas de todas las juntas ordinarias del Concejo Municipal/Comisión de Desarrollo Comunitario - Autoridad de Vivienda (en lo sucesivo denominado Órgano Electo) inician a las 6:00 p.m. el primer y tercer martes de cada mes. Las audiencias públicas inician a las 6:00 p.m., a menos que se indique lo contrario. Las juntas cerradas inician en sesión abierta a las 5:00 p.m. o en cualquier otro momento que se indique, y tras anunciar los temas de la sesión cerrada, la junta se realiza como sesión cerrada. Si se programa una reunión de discusión y análisis, el tema y la hora de la misma aparecerán en la agenda. La Alcaldesa y los Concejales se reúnen por igual que el Presidente y los integrantes del Consejo de la Comisión de Desarrollo Comunitario.

INFORMES: Todos los temas e informes de la agenda de la sesión abierta, así como todos los documentos y escritos entregados al Órgano Electo menos de 72 horas antes de la sesión, aparecerán en el sitio web del Ayuntamiento. Las juntas ordinarias del Órgano Electo se transmiten por Internet y se archivan en el sitio web del Ayuntamiento en www.nationalcityca.gov.

COMENTARIOS PÚBLICOS: El Concejo Municipal recibirá comentarios públicos por correo electrónico en clerk@nationalcityca.gov sobre cualquier asunto dentro de la jurisdicción del Concejo

Municipal. Los comentarios escritos o el testimonio del público (limitado a tres minutos) deben enviarse por correo electrónico antes de las 4:00 p.m. en el día de la sesión del Concejo Municipal. Todos los comentarios recibidos del público formarán parte del acta de la sesión.

AGENDA ESCRITA: Con contadas excepciones, el Órgano Electo puede tomar medidas únicamente sobre los temas que aparecen en la agenda escrita. Los temas que no aparezcan en la agenda deben aparecer en una agenda subsecuente, a menos que sean de emergencia o urgencia demostrada, y la necesidad de tomar medidas sobre esos temas haya surgido después de haber sido publicada la agenda.

CALENDARIO DE CONSENTIMIENTO: Los temas del calendario de consentimiento implican cuestiones de naturaleza rutinaria o no controvertida. Todos los temas de consentimiento se adoptan mediante la aprobación de una sola moción del Concejo Municipal. Antes de la aprobación, cualquier tema puede eliminarse de la parte de consentimiento de la agenda y considerarse aparte, a petición de un concejal, individuo del personal del Ayuntamiento o persona del público.

Previa solicitud, esta agenda puede estar disponible en formatos alternativos apropiados para personas con discapacidades, en observancia de la Ley de Estadounidenses con Discapacidades. Llame al teléfono (619) 336-4228 de la Oficina del Secretario del Ayuntamiento para solicitar una modificación o adaptación de acceso relativa a la discapacidad. Notificar 24 horas antes de la sesión permitirá al Ayuntamiento hacer arreglos razonables para garantizar la accesibilidad a esta junta.

OPEN TO THE PUBLIC

A. CITY COUNCIL

CALL TO ORDER

ROLL CALL

PLEDGE OF ALLEGIANCE TO THE FLAG

PUBLIC COMMENTS (THREE-MINUTE TIME LIMIT)

CONSENT CALENDAR

- 1. <u>Acceptance of Angil P. Morris-Jones, City Attorney Retirement Letter. (City Attorney)</u>
- 2. Warrant Register #16 for the period of 10/14/20 through 10/20/20 in the amount of \$2,209,316.63. (Finance)
- 3. Warrant Register #17 for the period of 10/21/20 through 10/27/20 in the amount of \$1,242,089.80. (Finance)

BUSINESS RELATING TO GENERAL MUNICIPAL ELECTION NOVEMBER 3, 2020

4. Resolution of the City Council of the City of National City reciting the fact of the Presidential General Election held on November 3, 2020, declaring the results and such other matters as provided by law. (City Clerk and City Attorney)

RECOGNITION OF OUTGOING ELECTED OFFICIALS

OATH OF OFFICE

RECESS

CALL TO ORDER

ROLL CALL

PLEDGE OF ALLEGIANCE TO THE FLAG

PUBLIC COMMENTS (THREE-MINUTE TIME LIMIT)

INTERVIEWS / APPOINTMENTS

5. <u>Interviews and Appointments: Committee on Housing and Community Development. (City Clerk)</u>

6. <u>Interviews and Appointments: City and Regional Boards and Committees - Current Status, Vacancies and Expiring Terms. (City Clerk)</u>

REGIONAL BOARDS AND COMMITTEE REPORTS (FIVE-MINUTE TIME LIMIT)

CONSENT CALENDAR

- 7. Motion of the City Council of the City of National City approving the waiving of the reading of the text of the Ordinances or Resolutions that are having a Public Hearing considered at this meeting and providing that such Ordinances or Resolutions shall be introduced and/or adopted after a reading of the title only. (City Clerk)
- 8. Resolution of the City Council of the City of National City: 1) ratifying the acceptance of the California Library Literacy Services (CLLS) Grant in the amount of \$37,973 to fund the National City Public Library's Literacy Services Program for FY2021; and 2) authorizing the establishment of a Library Grant Fund appropriation in the amount of \$37,973 and corresponding revenue budget. (Library)
- 9. Resolution of the City Council of the City of National City authorizing the installation of red curb "No Parking" to enhance visibility at the intersections of "F" Avenue between E. 18th Street and E. 22nd Street and to install Stop Control signs for these T-intersections (TSC No. 2020-19). (Engineering/Public Works).
- 10. Resolution of the City Council of the City of National City authorizing the installation of red curb "No Parking" at the intersection of Division Street and Dahlia Drive to enhance visibility at the intersection (TSC No. 2020-20). (Engineering/Public Works).
- 11. Approve the Local Appointments List Maddy Act Requirement. (City Clerk)

PUBLIC HEARINGS: ORDINANCES AND RESOLUTIONS

12. <u>Discussion, Public Hearing, and Introduction of an Ordinance of the City Council of the City of National City Establishing the compensation of the Mayor and City Council. (City Attorney)</u>

NON CONSENT RESOLUTIONS

- 13. Resolution of the City Council of the City of National City approving the salary schedule for the Part-Time and Seasonal employee classifications effective January 1, 2021. (Human Resources)
- 14. Resolution of the City Council of the City of National City: 1) awarding a contract to Tri Group Construction and Development, Inc. in the amount of \$2,049,491 for the Roosevelt Smart Growth Corridor Project, CIP No. 19-19;

2) authorizing a 25% contingency in the amount of \$512,485 for any unforeseen changes; and 3) authorizing the Mayor to execute the contract. (Engineering/Public Works)

NEW BUSINESS

15. <u>Selection of Vice Mayor. (City Attorney)</u>

B. COMMUNITY DEVELOPMENT COMMISSION - HOUSING AUTHORITY

CONSENT RESOLUTIONS - HOUSING AUTHORITY

PUBLIC HEARINGS: RESOLUTIONS - HOUSING AUTHORITY

NON CONSENT RESOLUTIONS - HOUSING AUTHORITY

NEW BUSINESS - HOUSING AUTHORITY

C. REPORTS

STAFF REPORTS

16. <u>City Manager Report.</u> (City Manager)

MAYOR AND CITY COUNCIL

CLOSED SESSION

CLOSED SESSION REPORT

ADJOURNMENT

Regular Meeting of the City Council and Community Development Commission - Housing Authority of the City of National City - Tuesday - January 19, 2021 - 6:00 p.m. - Council Chambers - National City, California.

City Council and Community Development Commission - Housing Authority of the City of National City Meeting Schedule for the Period January 1, 2021 through January 19, 2021:

January 05 - Dispense with Meeting - 6:00 p.m. January 19 - Regular Meeting - 6:00 p.m.

The following page(s) contain the backup material for Agenda Item: <u>Acceptance of Angil P. Morris-Jones, City Attorney Retirement Letter. (City Attorney)</u>
Please scroll down to view the backup material.

CITY OF NATIONAL CITY, CALIFORNIA COUNCIL AGENDA STATEMENT

MEETING DATE: December 15, 2020 AGENDA ITEM NO.

ITEM TITLE: Acceptance of Angil P. Morris-Jones, City Attorney Retiremen	t Letter.	
PREPARED BY: Charles E. Bell Jr. PHONE: Ex. 4222 EXPLANATION: City Attorney Mrs. Angil Morris-Jones will be retiring from the 2020.	DEPARTMENT: City Attorney's Office APPROVED BY: City of National City on December	
FINANCIAL STATEMENT:	APPROVED:	Finance
ACCOUNT NO.	APPROVED:	MIS
N/A		
ENVIRONMENTAL REVIEW:		
N/A		
ORDINANCE: INTRODUCTION: FINAL ADOPTION:		
STAFF RECOMMENDATION:		
BOARD / COMMISSION RECOMMENDATION:		
ATTACHMENTS:		
 Retirement Letter from Mrs. Angil Morris-Jones, City A 	tornev	

ANGIL P. MORRIS-JONES

801 National City Boulevard NATIONAL CITY, CALIFORNIA 91950

December 1, 2020

Mayor Sotelo-Solis & City Councilmembers 1243 National City Blvd National City, California 91950

Re: Retirement Resignation Letter

Dear Mayor Sotelo-Solis and Councilmembers:

This letter serves as my formal letter of resignation as the City Attorney of National City effective December 30, 2020. Consequently, my first day of retirement from employment with the City of National City shall be December 31, 2020.

Please know that I appreciate you and every member of the City Council for providing me the opportunity to serve as your City Attorney. Serving in this positon has been more than the final chapter of my long career, it has been an amazing honor and privilege to serve a wonderful city. Specifically, it has allowed me to work for a terrific Mayor and Council as well as the opportunity to work alongside employees who take pride in providing great service to the public.

I have enjoyed my three and a half years with you as your City Attorney, however I am pleased with the knowledge that I'm leaving you in the good hands of Charles Bell and Nicole Pedone. I know that they will do an excellent job for you and the City of National City.

I wish the entire City Council, the residents of the City of National City and the employees of this great city nothing but continued success going forward and will miss working for you and living in National City. My employment with the City of National City has been an opportunity to serve, learn and grow. I will take so many positive memories with me as I enter my retirement. Thank you for allowing me to be a part of this amazing city as your City Attorney and resident which has resulted in me experiencing a fantastic journey of working for you and with some extraordinary people.

Sincerely yours,

Angil P. Morris-Jones, Esq.

cc: Dr. Robert Meteau, Human Resources Director

The following page(s) contain the backup material for Agenda Item: Warrant Register #16 for the period of 10/14/20 through 10/20/20 in the amount of \$2,209,316.63. (Finance) Please scroll down to view the backup material.

CITY OF NATIONAL CITY, CALIFORNIA COUNCIL AGENDA STATEMENT

MEETING DATE: December 15, 2020 **AGENDA ITEM NO.:** ITEM TITLE: Warrant Register #16 for the period of 10/14/20 through 10/20/20 in the amount of \$2,209,316.63. (Finance) PREPARED BY: Karla Apalategui, Senior Accounting Assistant DEPARTMENT: Finance PHONE: 619-336-4572 APPROVED BY: **EXPLANATION:** Per Government Section Code 37208, attached are the warrants issued for the period 10/14/20 -10/20/20. Consistent with Department of Finance's practice, listed below are all payments above \$50,000. Vendor Check/Wire Amount Explanation County of San Diego 349762 59,125.31 Maint, Sewerwater Channel Innovative Construction 349780 51,765.50 CIP19-17 Division-Euclid Harbison Kimley Horn 349784 76,656.27 Roosevelt PSE Smart Growth /ENG Public Ret Ret System 101620 216,419.36 Service Period 9/22/20 - 10/05/20 Public Ret Emp System Service Period 9/8/20 - 9/21/20 101620 191,327.41 Adminesure Inc. 680604 171,737,70 Workers Comp Sept 1-30, 2020 **FINANCIAL STATEMENT:** APPROVED: FINANCE ACCOUNT NO. APPROVED: MIS Warrant total \$2,209,316.63. **ENVIRONMENTAL REVIEW:** This is not a project and, therefore, not subject to environmental review. ORDINANCE: INTRODUCTION **FINAL ADOPTION** STAFF RECOMMENDATION: Ratify warrants totaling \$2,209,316.63. **BOARD / COMMISSION RECOMMENDATION:** ATTACHMENTS: Warrant Register # 16



WARRANT REGISTER # 16 10/20/2020

PAYEE	DESCRIPTION	CHK NO	DATE	AMOUNT
ACE UNIFORMS & ACCESSORIES INC	UNIFORMS ACCESSORIES	349752	10/20/20	1,474.40
AETNA BEHAVIORAL HEALTH	EMPLOYEE ASSISTANCE PROGRAM - AUGUST	349753	10/20/20	2,004.80
AMAZON	B08GLRZZ9W, THREE DRAWER FILING CABINET	349754	10/20/20	342.54
BMW MOTORCYCLES OF ESCONDIDO	PARTS – MOTOR OIL, OIL FILTER, ORING,	349755	10/20/20	960.26
BRODART CO	BOOKS FOR FY21	349756	10/20/20	751.49
CHEN RYAN ASSOCIATES INC	SSARP	349757	10/20/20	7,757.36
CLEAR WATER TECHNOLOGIES LLC	CITY WIDE ON-SITE ENERGY EFFICIENT PROJECT	349758	10/20/20	475.00
COAST INDUSTRIAL SYSTEMS INC	205265, FILTERS 60M	349759	10/20/20	290.17
CODDINGTON LOCK AND SECURITY	CITYWIDE ON-SITE ELECTRONIC DOOR, LOCK	349760	10/20/20	2.059.78
CONCENTRA MEDICAL CENTERS	PRE-EMPLOYMENT PHYSICALS	349761	10/20/20	2,039.78
COUNTY OF SAN DIEGO	MAINT. SWEETWATER CHANNEL	349762	10/20/20	59,125.31
COUNTY OF SAN DIEGO	MAIL PROCESSING SERVICES / AUG 2020	349763	10/20/20	3,454.04
DANIELS TIRE SERVICE	TIRES FOR CITY FLEET FOR FY 2021	349764	10/20/20	9,259.36
DAY WIRELESS SYSTEMS	QUARTERLY BILLING	349765	10/20/20	4,596.00
DAY WIRELESS SYSTEMS	FIRE RADIO MAINTENANCE CONTRACT	349766	10/20/20	1,647.00
DELGADO, E	CSD - DISNEY PLUS SUBSCRIPTION	349767	10/20/20	69.99
DEPARTMENT OF JUSTICE	NEW EMPLOYEE FINGERPRINT TEST RESULTS	349768	10/20/20	113.00
DEPARTMENT OF TOXIC SUBSTANCES	PUBLIC WORKS YARD	349769	10/20/20	489.42
DEPT OF JUSTICE	FINGERPRINT - PD	349770	10/20/20	51.00
DIAMOND ENVIRONMENTAL SVCS	COMM SERVICES DRIVE-IN RESTROOMS	349771	10/20/20	851.05
D-MAX ENGINEERING INC	STORMWATER SERVICES	349772	10/20/20	27,746.65
EDD	EMPLOYMENT VERIFICATION	349773	10/20/20	181.00
ENSAFE INC	NATLCT-REMEDIATION-PARADISEPH3-CA	349774	10/20/20	5,550.00
ENTERPRISE FLEET MANAGEMENT	ENTERPRISE FLEET LEASE - ENG/PW	349775	10/20/20	16,678.55
FORTEL TRAFFIC INC	FORTEL TRAFFIC INC FOR SERVICE EVALUATIO	349776	10/20/20	38,616.50
GOVERNMENT TRAINING AGENCY	SD EMPLOYMENT RELATIONS CONSORTIUM FEES	349777	10/20/20	2,465.00
GRAINGER	BUILDING SUPPLIES AND EQUIPMENT FY 21	349778	10/20/20	4,497.10
HANSON AGGREGATES PACIFIC SW	SCREENED TOPSOIL FOR PARK SUPPLIES	349779	10/20/20	173.48
INNOVATIVE CONSTRUCTION	CIP 19-17 DIVISION - EUCLID TO HARBISON	349780	10/20/20	51,765.50
IRON MOUNTAIN	RECORD MANAGEMENT AND STORAGE / CCO	349781	10/20/20	255.85
JANI-KING OF CALIFORNIA INC	COVID-19 JANITORIAL CLEANING SERIVCES	349782	10/20/20	11,216.80
KAISER FOUNDATION HEALTH PLANS	GROUP NO.104220-05-AUG 2020	349783	10/20/20	5,830.46
KIMLEY HORN	ROOSEVELT PSE SMART GROWTH - ENG/PW	349784	10/20/20	76,656.27
LASER SAVER INC	INK CARTRIDGES - LASER SAVER - MOP 45725	349785	10/20/20	645.65
LEFORT'S SMALL ENGINE REPAIR	MOP 80702 AUTO SUPPLIES - PW	349786	10/20/20	407.81
LIEBERT CASSIDY WHITMORE	WEBINAR - NEW CHANGES TO THE CA FAMILY	349787	10/20/20	200.00
MEGA OUTDOOR ENTERTAINMENT	COMMUNITY SERVICES DRIVE IN TRANSMITTER	349788	10/20/20	2,600.00
MEGLA MANUFACTURING INC	BOBCAT TRAILERS STAKE BRACKETS	349789	10/20/20	857.50
MTS	MTS FLAGGIN SVC / NSD	349790	10/20/20	366.60
MUNICIPAL MAINTENANCE EQUIP	BRAKE PAD SET	349791	10/20/20	259.21
MV CHENG & ASSOCIATES INC.	CONSULTING SVCS/SEPT-20/FINANCE	349792	10/20/20	10,300.00
NATIONAL CITY ELECTRIC	CITYWIDE ON-SITE ELECTRICAL	349793	10/20/20	8,460.00
NV5 INC	GIS WEBSERVER	349794	10/20/20	1,916.00
OFFICE SOLUTIONS BUSINESS	OFFICE SUPPLIES - OFFICE SOLUTIONS	349795	10/20/20	127.99
O'REILLY AUTO PARTS	MOP 75877 AUTO SUPPLIES - PW	349796	10/20/20	291.18
PACIFIC PRODUCTS & SERVICES	3/8 ALUMINUM JUMBO HEAD DRIVER RIVET	349797	10/20/20	497.19
PACIFIC REFRIGERATION INC	EQUIPMENT REPAIRS / NUTRITION	349798	10/20/20	792.64



WARRANT REGISTER # 16 10/20/2020

<u>PAYEE</u>	DESCRIPTION	CHK NO	DATE	<u>AMOUNT</u>
PALOMAR HEALTH	SART TESTS	349799	10/20/20	4,600.00
PARTS AUTHORITY METRO LLC	MOP 75943 AUTO SUPPLIES - PW	349800	10/20/20	44.58
PENSKE FORD	R&M CITY VEHICLES FY 2021	349801	10/20/20	355.07
PFM SALES LLC	CUTTING TIPS PERFORMANCE PLUS SCREWS	349802	10/20/20	642.84
PRO BUILD COMPANY	MOP 45707 GENERAL SUPPLIES - PW	349803	10/20/20	1,017.70
PROFESSIONAL SEARCH GROUP LLC	TEMP SERVICES	349804	10/20/20	3,482.00
PRUDENTIAL OVERALL SUPPLY	MOP 45742 LAUNDRY SERVICES -PW	349805	10/20/20	486.29
RADY CHILDREN'S HOSPITAL SAN D	CHILD SEXUAL ABUSE EXAM / PD	349806	10/20/20	461.00
S D COUNTY SHERIFF'S DEPT	RANGE USE	349807	10/20/20	400.00
S D COUNTY VECTOR CNTRL PROGRM	MOSQUITO CONTROL	349808	10/20/20	66.96
SAN DIEGO HYDRAULICS	MOP 85005 EQUIPMENT SUPPLIES – PW	349809	10/20/20	22.19
SCST INC	P1 SEWER UPSIZE PROJECT CMT	349810	10/20/20	24,162.00
SERRA COOPERATIVE LIBRARY	SERRA FY21 ANNUAL MEMBERSHIP	349811	10/20/20	3,368.00
SHER EDLING LLP	PROFESSIONAL SERVICES / CAO	349812	10/20/20	17,350.70
SITEONE LANDSCAPE SUPPLY LLC	MOP 69277 LANDSCAPE SUPPLIES -PW	349813	10/20/20	4.12
SOUTH BAY COMMUNITY SERVICES	CARES ACT CDBG-CV AGREEMENT WITH SOUTH	349814	10/20/20	271.00
SOUTHWEST SIGNAL SERVICE	REPLACEMENT OF TRAFFIC SIGNAL LIGHT	349815	10/20/20	15,784.92
STAPLES BUSINESS ADVANTAGE	OFFICE SUPPLIES	349817	10/20/20	704.63
STC TRAFFIC	CIP 19-22 HSIP CITY PROTECT LEFT-TURN	349818	10/20/20	203.56
SWEETWATER AUTHORITY	WATER BILL – WASTEWATER FY 2021	349819	10/20/20	137.19
T MAN TRAFFIC SUPPLY	MOP 76666 TRAFFIC SUPPLIES -PW	349820	10/20/20	469.62
THE EPOCH TIMES	ADVERTISING / CITY CLERK'S OFFICE	349821	10/20/20	120.00
THE STAR NEWS	ADVERTISING NOTICES FOR FY21	349822	10/20/20	128.12
U S BANK	US BANK / AUGUST 2020 / CAO	349823	10/20/20	1,117.12
UNDERGROUND SERVICE ALERT	UNDERGROUND SERVICE ALERT FY 2021	349824	10/20/20	424.09
UNITED RENTALS	SKID STEER LOADER BOBCAT	349825	10/20/20	925.26
VISTA PAINT	MOP 68834 GENERAL SUPPLIES - PW	349826	10/20/20	484.84
VULCAN MATERIALS COMPANY	ASPHALT, TACK, 3/8 SHEET FY 21	349827	10/20/20	1,216.17
WAXIE SANITARY SUPPLY	MISCELLANEOUS JANITORIAL SUPPLIES	349828	10/20/20	673.93
WESTFLEX INDUSTRIAL	MOP 63850 GENERAL SUPPLIES - PW	349829	10/20/20	10.88
WSP USA INC	WSP USA NTP FOR THE NATIONAL CITY	349830	10/20/20	4,745.67
			A/P Total	449,217.35
WIRED PAYMENTS				
PUBLIC EMP RETIREMENT SYSTEM	SVC PERIOD 9/22/20 - 10/05/20	101620	10/16/20	216,419.36
PUBLIC EMP RETIREMENT SYSTEM	SVC PERIOD 9/8/20 - 9/21/20	101620	10/16/20	191,327.41
PAYCHEX BENEFIT TECH INC	BENETRAC ESR SVCS BASE-OCTOBER	401099	10/16/20	542.80
ADMINSURE INC	WORKERS COMP SEPT 1-30, 2020	680604	10/16/20	171,737.70
CITY NATIONAL BANK	ENERGY RETROFIT LEASE PMNT #42 (INT)	680637	10/16/20	43,101.10
PAYROLL				

2/2

Check Date

10/28/2020

GRAND TOTAL

End Date

10/19/2020

Pay period

22

Start Date

10/6/2020

2,209,316.63

1,136,970.91

Certification

IN ACCORDANCE WITH SECTION 37202, 37208, 37 HEREBY CERTIFY TO THE ACCURACY OF THE I AVAILABILITY OF FUNDS FOR THE PAYMENT THI CLAIMS AND DEMANDS HAVE BEEN AUDITED AS	DEMANDS LISTED ABOVE AND TO THE EREOF AND FURTHER THAT THE ABOVE
PHILLIP DAVIS FINANCE	BRAD RAULSTON, CITY MANAGER
THEEH DAVIS, THVANCE	BRAD RAULSTON, CITY MANAGER
* *	
FINANCE COMM	HTTEE
ALEJANDRA SOTELO-SOLIS, M.	AYOR-CHAIRWOMAN
MONA RIOS, VICE-MAYOR RO	ONALD J. MORRISON, COUNCIL MEMBER
MARCUS BUSH, COUNCIL MEMBER	JOSE RODRIGUEZ, COUNCIL MEMBER
I HEREBY CERTIFY THAT THE FOREGOING CLAIM THE CITY TREASURER IS AUTHORIZED TO ISSUE BY THE CITY COUNCIL ON THE 15 th OF DECEMBER	SAID WARRANTS IN PAYMENT THEREOF
AYES	
NAYS	
ABSENT	

The following page(s) contain the backup material for Agenda Item: Warrant Register #17 for the period of 10/21/20 through 10/27/20 in the amount of \$1,242,089.80. (Finance) Please scroll down to view the backup material.

CITY OF NATIONAL CITY, CALIFORNIA COUNCIL AGENDA STATEMENT

MEETING DATE: December 15, 2020 AGENDA ITEM NO.: ITEM TITLE: Warrant Register #17 for the period of 10/21/20 through 10/27/20 in the amount of \$1,242,089.80. (Finance) PREPARED BY: Karla Apalategui, Senior Accounting Assistant DEPARTMENT: Finance PHONE: 619-336-4572 APPROVED BY: **EXPLANATION:** Per Government Section Code 37208, attached are the warrants issued for the period 10/21/20 -10/27/20. Consistent with Department of Finance's practice, listed below are all payments above \$50,000. Vendor Check/Wire Amount Explanation SDG&E 349841 66,016.83 Gas & Electric Utilities for Streets Basile Construction Inc 349860 367,693.67 CIP 19-43 Sewer Upsize Blue Pacific Engineering 349862 56.743.50 CIP 18-14 Sweetwater Bikeway Con Portillo Concrete Inc. 349899 202,718.84 CIP 19-17 Division-Euclid Harbison Project Professional Corp 349901 113.937.34 P-1 Sewer Upsizing 19-43 SDG&E 349909 66,444.32 Gas & Electric Utilities for Facilities **FINANCIAL STATEMENT:** APPROVED: **FINANCE** ACCOUNT NO. APPROVED: Warrant total \$1,242,089.80. **ENVIRONMENTAL REVIEW:** This is not a project and, therefore, not subject to environmental review. INTRODUCTION ORDINANCE: FINAL ADOPTION STAFF RECOMMENDATION: Ratify warrants totaling \$1,242,089.80. **BOARD / COMMISSION RECOMMENDATION:** ATTACHMENTS: Warrant Register # 17



WARRANT REGISTER # 17 10/27/2020

	10/27/2020			
<u>PAYEE</u>	DESCRIPTION	CHK NO	<u>DATE</u>	<u>AMOUNT</u>
ALDEMCO	FOOD / NUTRITION	349831	10/26/20	10,408.01
ALL FRESH PRODUCTS	FOOD / NUTRITION	349832	10/26/20	4,921.24
CEB	LEGAL PUBLICATION / CAO	349833	10/26/20	1,159.09
EXIT CERTIFIED CORP	VMWARE ONLINE EXAM VOUCHERS	349834	10/26/20	250.00
KRONOS INC	WORKFORCE TELESTAFF IVR SERVICE	349835	10/26/20	33.98
LASER SAVER INC	HPCE272A YELLOW TONER OEM	349836	10/26/20	1,094.27
MAN K9 INC	K9 SUPPLIES AND E COLLAR	349837	10/26/20	296.31
MAN K9 INC	K9 MONTHLY MAINTENANCE	349838	10/26/20	1,120.00
PRO BUILD COMPANY	PROBUILD MOP FY21	349839	10/26/20	232.37
PRUDENTIAL OVERALL SUPPLY	UNIFORM CLEANING SERVICE	349840	10/26/20	278.28
SDG&E	GAS AND ELECTRIC UTILITIES FOR STREETS	349841	10/26/20	66,016.83
SEGAL, M	REIMB: SEGAL CONFIDENTIAL INF 0210645	349842	10/26/20	108.95
STAPLES BUSINESS ADVANTAGE	STAPLES MOP FY21	349843	10/26/20	82.06
SWAGIT PRODUCTION LLC	SWAGIT WEBCASTING FOR FY21	349844	10/26/20	1,920.83
SYSCO SAN DIEGO INC	FOOD / NUTRITION	349845	10/26/20	9,994.61
THE COUNSELING TEAM	EMPLOYEE SUPPORT SVC	349846	10/26/20	1,675.00
THOMSON REUTERS WEST	LEGAL PUBLICATION / CAO	349847	10/26/20	2,138.14
U S BANK	US BANK / CAO	349848	10/26/20	19.96
WILLY'S ELECTRONIC SUPPLY	WILLY'S ELECTRONICS MOP FY21	349849	10/26/20	311.48
WSP USA INC	FOCUSED GENERAL PLAN UPDATE	349850	10/26/20	26,822.83
WSP USA INC	WSP USA NTP FOR THE NATIONAL CITY	349851	10/26/20	864.67
ACCI ROOFING SERVICES	CIP19-51 CAMACHO GYM ROOF	349852	10/27/20	2,737.46
ACE UNIFORMS & ACCESSORIES INC	ACE UNIFORMS STAFF / NSD	349853	10/27/20	284.42
ADMINSURE INC	AGREEMENT TO PROVIDE MONTHLY SERVICES	349854	10/27/20	7,872.50
AIRGAS USA LLC	MOP 45714 GENERAL SUPPLIES/ PW	349855	10/27/20	426.83
AT&T	AT&T SBC ANNUAL PHONE SERVICE FOR FY21	349856	10/27/20	9,509.42
AT&T	AT&T SBC ANNUAL PHONE SERVICE FOR FY21	349857	10/27/20	90.43
AZTECA SYSTEMS LLC	WEB BASED PROGRAM / PW	349858	10/27/20	6,000.00
BAKER & TAYLOR	BOOKS FOR FY21	349859	10/27/20	492.34
BASILE CONSTRUCTION INC	CIP19-43 SEWER UPSIZE	349860	10/27/20	367,693.67
BENTLEY SYSTEMS, INCORPORATED	BENTLEY OPENROAD SIGNCAD	349861	10/27/20	906.30
BLUE PACIFIC ENGINEERING	CIP18-14 SWEETWATER BIKEWAY CONN.	349862	10/27/20	56,743.50
BOOT WORLD	MOP 64096 SAFETY APPAREL - PW	349863	10/27/20	259.79
CALIFA GROUP	CALIFA FY21 MEMBERSHIP RENEWAL	349864	10/27/20	400.00
CHARLES PALUMBO	TRAINING REIM PRINCPL PLCNG PALUMBO	349865	10/27/20	127.97
	24TH ST. TODO			34,589.09
CHEN RYAN ASSOCIATES INC CLAIMS MANAGEMENT ASSOCIATES		349866	10/27/20 10/27/20	,
	PROFESSIONAL SERVICES	349867		7,200.00
CLF WAREHOUSE INC	MOP 80331 AUTO SUPPLIES - PW	349868	10/27/20	420.34
COX COMMUNICATIONS	COX DATA VIDEO SERVICES FOR FY21	349869	10/27/20	2,160.47
CSA SAN DIEGO COUNTY	CARES ACT CDBG-CV AGREEMENT WITH CSA	349870	10/27/20	2,093.87
DATEL SYSTEMS INCORPORATED	ADV EMAIL SECURITY & COMPLIANCE	349871	10/27/20	19,732.50
DAY WIRELESS SYSTEMS	FIRE DEPARTMENT RADIO MAINTENANCE CONTRACT	349872	10/27/20	549.00
DE LAGE LANDEN	LEASE 20 SHARP COPIERS FOR FY21.	349873	10/27/20	2,939.63
DELGADO, E	COMMUNITY SERVICES DRIVE INN CANDY LANE	349874	10/27/20	391.74
D-MAX ENGINEERING INC	T&A90222 2238 E. 6TH ST.	349875	10/27/20	163.98
ENSAFE INC	PARADISE CREEK REMEDIATION	349876	10/27/20	10,250.35
FERGUSON ENTERPRISES 1350	MOP 45723 GENERAL SUPPLIES - PW	349877	10/27/20	168.54
GRAINGER	MOP 65179 GENERAL SUPPLIES/ PW	349878	10/27/20	448.01



WARRANT REGISTER # 17 10/27/2020

PAYEE	10/27/2020 DESCRIPTION	CHK NO	DATE	AMOUNT
HDR ENGINEERING, INC.	SEWER UPSIZING	349879	10/27/20	9,907.25
ICMA MEMBERSHIP RENEWALS	MEMBERSHIP DUES CMO	349880	10/27/20	1,400.00
IDEMIA IDENTITY & SECURITY USA	NEW EMPLOYEE FINGERPRINT TEST SUBMISSION	349881	10/27/20	2.00
KIMLEY HORN	CIP18-05 TRAFFIC COUNTS & ANALYSIS	349882	10/27/20	1,335.75
KRONOS INC	KRONOS ANNUAL MAINTENANCE AND LICENSING	349883	10/27/20	90.47
KTUA	ROOSEVELT AVE. SMART GROWTH	349884	10/27/20	2,846.50
L N CURTIS & SONS	AZTEK PROSERIES RESCUE SYSTEM	349885	10/27/20	1,773.89
LASER SAVER INC	LASER SAVER MOP FY21	349886	10/27/20	512.16
LIEBERT CASSIDY WHITMORE	WEBINAR - PUBLIC SAFETY PERSONNEL RECORD	349887	10/27/20	100.00
LOPEZ, J	APWA FEB. MEETING	349888	10/27/20	20.00
MAAC PROJECT	CARES ACT CDBG-CV AGREEMENT WITH MAAC	349889	10/27/20	13,646.02
MATRIX DEVELOPMENT LLC	DATABASE MAINTENANCE			995.00
		349890	10/27/20	
NERI LANDSCAPE ARCHITECTURE	PARADISE CREEK ED. PARK	349891	10/27/20	2,203.50
NV5 INC	LIBRARY CHILLER REPLACEMENT	349892	10/27/20	12,013.92
NV5 INC	SEWER USER SURVEY & TAX ROLL	349893	10/27/20	21,798.63
OFFICE SOLUTIONS BUSINESS	MOP 83778 OFFICE SUPPLIES/ PW	349894	10/27/20	179.87
O'REILLY AUTO PARTS	MOP 75877 AUTO SUPPLIES - PW	349895	10/27/20	49.13
PAL GENERAL ENGINEERING INC	CIP19-38 E. 16TH STREET RD. REH.	349896	10/27/20	34,435.78
PARADISE VALLEY HOSPITAL	COVID19 EMPLOYEE TESTING	349897	10/27/20	208.50
PARTS AUTHORITY METRO LLC	MOP 75943 AUTO SUPPLIES - PW	349898	10/27/20	78.91
PORTILLO CONCRETE INC	CIP19-17 DIVISION-EUCLID TO HARBISON	349899	10/27/20	202,718.84
PRO BUILD COMPANY	MOP 45707 GENERAL SUPPLIES - PW	349900	10/27/20	1,853.28
PROJECT PROFESSIONALS CORP	P-1 SEWER UPSIZING 19-43	349901	10/27/20	113,937.34
PRUDENTIAL OVERALL SUPPLY	MOP 45742 LAUNDRY SERVICES - PW	349902	10/27/20	220.35
RANDALL LAMB ASSOCIATES INC	POLICE DEPT. STANBY POWER C.	349903	10/27/20	3,850.00
RIO HONDO COLLEGE	TUITION / PD STAFF	349904	10/27/20	228.00
SAN DIEGO COUNTY ASSESSOR	COUNTY RECORDS / NSD	349905	10/27/20	8.00
SAN DIEGO UNION TRIBUNE	ADVERTISING CIP PROJECTS	349906	10/27/20	2,849.76
SAN YSIDRO HEALTH	CARES ACT CDBG-CV AGREEMENT	349907	10/27/20	15,100.47
SCHOLASTIC LIBRARY PUBLISHING	GROLIER ONLINE DATABASE SUBSCRIPTION	349908	10/27/20	3,414.00
SDG&E	GAS AND ELECTRIC UTILITIES FOR FACILITIES	349909	10/27/20	66,444.32
SELECT ELECTRIC INC	CIP19-08 FIBER OPTIC T.S. INTERC.	349910	10/27/20	14,069.88
SOUTH BAY COMMUNITY SERVICES	HOME AGREEMENT: SOUTH BAY COMMUNITY	349911	10/27/20	33,968.00
STAPLES BUSINESS ADVANTAGE	MOP 45704 OFFICE SUPPLIES - PW	349912	10/27/20	590.38
TAPIA, N	TRAINING REIM TC INV TAPIA	349913	10/27/20	145.80
TAYLOR, J	TRAINING POST ADV SUB SUPERVY J TAYLOR	349914	10/27/20	1,280.00
THE COUNSELING TEAM INTERNATIO	EMPLOYEE SUPPORT COUNSELING SERVICES	349915	10/27/20	450.00
THE HAWKINS COMPANY	PROFESSIONAL SERVICES/ CAO	349916	10/27/20	10,475.00
THE NELROD COMPANY	SECTION 8 TRAINING	349917	10/27/20	149.00
TINOSA INC	QUARTERLY AIR SAMPLE TESTING BY TINOSA	349918	10/27/20	250.00
TUMBLEWEED PRESS INC	TUMBLEBOOK SUBSCRIPTION FY21	349919	10/27/20	599.00
VERIZON WIRELESS	VERIZON CELLULAR SERVICES FOR FY21	349920	10/27/20	123.33
VISTA PAINT	MOP 68834 GENERAL SUPPLIES - PW	349921	10/27/20	960.03
WAXIE SANITARY SUPPLY	WAXIE LIQUID GOLD HAND SOAP 1 CASE	349922	10/27/20	53.24
WETMORES	MOP 80333 AUTO SUPPLIES - PW	349923	10/27/20	353.44

A/P Total 1,242,089.80



WARRANT REGISTER # 17 10/27/2020

PAYEE DESCRIPTION CHK NO DATE AMOUNT

GRAND TOTAL \$ 1,242,089.80

Certification

IN ACCORDANCE WITH SECTION 37202, 37208, 372	EMANDS LISTED ABOVE AND TO THE REOF AND FURTHER THAT THE ABOVE
PHILLIP DAVIS FINANCE	BRAD RAULSTON, CITY MANAGER
TIMEBII BITVIO, TITAITEE	BRAD RAGESTON, CITT MANAGER
* .	
FINANCE COMM	ITTEE
ALEJANDRA SOTELO-SOLIS, MA	YOR-CHAIRWOMAN
MONA RIOS, VICE-MAYOR RO	NALD J. MORRISON, COUNCIL MEMBER
MARCUS BUSH, COUNCIL MEMBER	JOSE RODRIGUEZ, COUNCIL MEMBER
I HEREBY CERTIFY THAT THE FOREGOING CLAIMS THE CITY TREASURER IS AUTHORIZED TO ISSUE S BY THE CITY COUNCIL ON THE 15 th OF DECEMBER,	AID WARRANTS IN PAYMENT THEREOF
AYES	
NAYS	
ABSENT_	

The following page(s) contain the backup material for Agenda Item: Resolution of the City Council of the City of National City reciting the fact of the Presidential General Election held on November 3, 2020, declaring the results and such other matters as provided by law. (City Clerk and City Attorney)

Please scroll down to view the backup material.

CITY OF NATIONAL CITY, CALIFORNIA COUNCIL AGENDA STATEMENT

MEETING DATE: December 15, 2020 **AGENDA ITEM NO.** ITEM TITLE: Resolution of the City Council of the City of National City reciting the fact of the Presidential General Election held on November 3, 2020, declaring the result and such other matters as provided by law. (City Clerk and City Attorney) **DEPARTMENT:** City Clerk / City Attorney PREPARED BY: Michael R. Dalla APPROVED BY: **PHONE**: (619) 336-4226 **EXPLANATION:** Once the Registrar of Voters has canvassed the election and provided an "Official Canvass" of the returns of the City Clerk, the Council must meet and adopt a Resolution to "Declare Results" pursuant to California Elections Code 15400, incorporating the "Official Canvass" into the Resolution as "Exhibit A." **FINANCIAL STATEMENT:** The total costs for this election are not yet available, the **APPROVED:** Finance final billing has not been received from the San Diego County Registrar of Voters. APPROVED: _____ MIS ACCOUNT NO. **ENVIRONMENTAL REVIEW:** This item is not subject to review. FINAL ADOPTION: ORDINANCE: INTRODUCTION: **STAFF RECOMMENDATION:** Adopt a Resolution entitled, "Resolution of the City Council of the City of National City, California, Reciting the Fact of the Presidential General Election held on November 3, 2020, Declaring the Result and Such Other Matters as Provided by Law," and Authorize the City Clerk to Induct the Elected City Councilmembers, City Treasurer and City Clerk into Office by Reciting the Oath of Office.

ATTACHMENTS:

Resolution including Exhibit A Official Canvass

Explanation

22 of 182



MICHAEL VU Registrar of Voters

REGISTRAR OF VOTERS

CYNTHIA L. PAES

Assistant Registrar of Voters

County Operations Center Campus 5600 Overland Avenue. Suite 100, San Diego, California 92123-1266

Telephone: (858) 565-5800 Toil-free: 1 (800) 696-0136 TDD: (858) 694-3441 Facsimile: (858) 694-2955 Web Address. <u>www.sdvote.com</u>

December 3, 2020

TO:

Andrew Potter

Clerk of the Board of Supervisors

FROM:

Michael Vu

Registrar of Voters

PRESIDENTIAL GENERAL ELECTION NOVEMBER 3, 2020 ELECTION CERTIFICATION

Enclosed are the certification documents for the following election:

Jurisdiction:

Presidential General Election

Election Date: November 3, 2020

Please contact my staff at (858) 505-7210 if you have any questions regarding this matter.

Enclosures (2)

Supervisor Greg Cox, Chair

Supervisor Jim Desmond, Vice Chair

Supervisor Dianne Jacob

Supervisor Kristin Gaspar

Supervisor Nathan Fletcher

Helen N. Robbins-Meyer, Chief Administrative Officer

Ebony Shelton, General Manager, Finance & General Government Group

County Office of Education

c: Continued

Incorporated Cities:

Carlsbad

Chula Vista

Coronado

Del Mar

El Cajon

Encinitas

Escondido

Imperial Beach

La Mesa

Lemon Grove

National City

Oceanside

Poway

San Diego

San Marcos

Santee

Solana Beach

Vista

School Districts:

Cajon Valley Union

Dehesa

La Mesa-Spring Valley

Oceanside Unified

South Bay Union

Special Districts:

Lakeside Fire Protection

Rincon Ranch Community Services

Valley Center Fire Protection

CERTIFICATION OF COUNTY CLERK/REGISTRAR OF VOTERS OF THE RESULTS OF THE CANVASS OF THE NOVEMBER 3, 2020, GENERAL ELECTION

STATE OF CALIFORNIA ss.
COUNTY OF SAN DIEGO
I, L. MICHAEL VU , County Clerk/Registrar of Voters of County of SAN DIEGO , do hereby certify that, in pursuance of the provisions of Elections Code section 15300, et seq., I did canvass the results of the votes cast in the General Election held in said County on November 3, 2020, for measures and contests that were submitted to the vote of the voters, and that the Statement of Votes Cast, to which this certificate is attached is full, true, and correct.
I hereby set my hand and official seal this 3 day of DECEMBER, 2020, at the County of SAN DIEGO
Pounty Clerk/Registrar of Voters County of SAN DIEGO State of California

Canvass Certification of Elections Official (11/2020)

County of San Diego County of San Diego Presidential General Election

November 3, 2020

	Registered	Turnout	UNITED STATES REPRESENTATIVE 53	RD DISTRICT	
Total Registration and Turnout	Voters 1,949,073	1 607 750	DEM - SARA JACOBS	199,244	59.50%
Mail	1,545,073	1,627,753	DEM - GEORGETTE GÓMEZ	135,614	40.50%
Polls		1,438,160 189,593	Total	334,858	
1 5110		100,000	STATE SENATOR 39TH DISTRICT		
PRESIDENT AND VICE PRESIDENT			DEM - TONI ATKINS	336,467	66.18%
DEM - JOSEPH R. BIDEN / KAMALA D.	964,650	60.21%	REP - LINDA BLANKENSHIP	171,952	33.82%
HARRIS			Total	508,419	33.02 /0
REP - DONALD J. TRUMP / MICHAEL R. PENCE	600,094	37.46%		100 T 1 T 100 M	
LIB - JO JORGENSEN / JEREMY "SPIKE" COHEN	21,386	1.33%	MEMBER OF THE STATE ASSEMBLY 71 (SAN DIEGO PORTION ONLY)	ST DISTRICT	en annuez gowein.
GRN - HOWIE HAWKINS / ANGELA	7,421	0.46%	REP - RANDY VOEPEL	124,111	59.23%
NICOLE WALKER			DEM - LIZ "ELIZABETH" LAVERTU	85,435	40.77%
AI - ROQUE "ROCKY" DE LA FUENTE GUERRA / KANYE OMARI WEST	5,302	0.33%	Total	209,546	
PF - GLORIA LA RIVA / SUNIL FREEMAN	2,869	0.18%	MEMBER OF THE STATE ASSEMBLY 75 (SAN DIEGO PORTION ONLY)	TH DISTRICT	
Brian Carroll / Amar Patel	275	0.02%	REP - MARIE WALDRON	91,181	52.89%
Mark Charles / Adrian Wallace	51	0.00%	DEM - KAREN "KATE" SCHWARTZ	81,210	47.11%
Jesse Ventura / Cynthia McKinney	49	0.00%	Total	172,391	to the late
Joseph Kishore / Norissa Santa Cruz	30	0.00%			
Brock Pierce / Karla Ballard	16	0.00%	MEMBER OF THE STATE ASSEMBLY 76	TH DISTRICT	
Total	1,602,143		DEM - TASHA BOERNER HORVATH 132.688		55.62%
UNITED STATES REPRESENTATIVE 49T	H DISTRICT		REP - MELANIE BURKHOLDER 105,855		44.38%
(SAN DIEGO PORTION ONLY) DEM - MIKE LEVIN	100 100	FO 470/	Total	238,543	1 110070
	160,496	56.47%	1.51	200,010	
REP - BRIAN MARYOTT Total	123,734	43.53%	MEMBER OF THE STATE ASSEMBLY 77	TH DISTRICT	
Iotal	284,230		DEM - BRIAN MAIENSCHEIN	149,367	55.78%
LIMITED STATES DEDDESENTATIVE FOR	U DISTRICT		REP - JUNE YANG CUTTER	118,396	44.22%
UNITED STATES REPRESENTATIVE 50T (SAN DIEGO PORTION ONLY)	n DISTRICT		Total	267,763	77.22 /0
REP - DARRELL ISSA	171,636	53.70%	10001	207,100	
DEM - AMMAR CAMPA-NAJJAR	147,966	46.30%	MEMBER OF THE STATE ASSEMBLY 78	TH DISTRICT	
Total	319,602		DEM - CHRIS WARD	123,755	56.19%
			DEM - SARAH DAVIS	96,486	43.81%
UNITED STATES REPRESENTATIVE 51S (SAN DIEGO PORTION ONLY)	T DISTRICT		Total	220,241	43.0176
DEM - JUAN C. VARGAS	130,728	69.73%			
REP - JUAN M HIDALGO, JR	56,754	30.27%	MEMBER OF THE STATE ASSEMBLY 79	TH DISTRICT	
Total	187,482		DEM - SHIRLEY N. WEBER	147,994	65.38%
	1978		REP - JOHN MOORE	78,367	34.62%
UNITED STATES REPRESENTATIVE 52N	D DISTRICT		Total	226,361	
DEM - SCOTT PETERS	244,145	61.58%			
REP - JIM DEBELLO	152,350	38.42%	MEMBER OF THE STATE ASSEMBLY 80	TH DISTRICT	V-10-0-10-10-10-10-10-10-10-10-10-10-10-1
Total	396,495		DEM - LORENA GONZALEZ	121,661	71.54%
(c) (c) (d)	1		REP - JOHN J. VOGEL	48,390	28.46%
			Total	170,051	

County of San Diego Presidential General Election

November 3, 2020

	R COURT OFF			PALOMAR COMMUNITY O BOARD MEMBER TRUSTE	E ADEA NO 9		
TIM NADER		717,788	53.06%	CHRISTIAN GARCIA	L AREA NO. 2	24,514	53.26%
PAUL STARITA		635,097	46.94%	NINA DEERFIELD		21,511	46.74%
	Total	1,352,885		MINN DECIN ILLD	Total	46,025	40.7470
COUNTY BOARD OF EDU	CATION 1ST D	ISTRICT					
GREGG ROBINSON		166,670	59.54%	PALOMAR COMMUNITY C			
MARK POWELL		113,239	40.46%	BOARD MEMBER TRUSTE ROBERTO RODRIGUEZ	E AREA NO. 3		70.000
	Total	279,909		DAVID W. VINCENT		37,071 35,866	50.83% 49.17%
				DAVID W. VIIVOLIVI	Total	72,937	49.1770
COUNTY BOARD OF EDU	CATION 2ND	DISTRICT					
GUADALUPE GONZÁLEZ		160,426	68.15%	PALOMAR COMMUNITY C	OLLEGE GOV	ERNING	
TAMARA S. RODRIGUEZ		74,984	31.85%	BOARD MEMBER TRUSTE	E AREA NO. 4		
	Total	235,410		BRIAN E. OLSON		26,015	37.72%
				JOHN SANTHOFF		22,753	32.99%
COUNTY BOARD OF EDU	CATION 4TH D	ISTRICT		LEE DULGEROFF		16,946	24.57%
PAULETTE DONNELLON		215,583	100.00%	EVAN KRAUSZ		3,253	4.72%
	Total	215,583			Total	68,967	
				SAN DIEGO COMMUNITY	COLLEGE DIS	TRICT	
GROSSMONT-CUYAMACA DISTRICT GOVERNING BO				MEMBER, BOARD OF TRU	JSTEES DISTR	RICT B	
AREA 3	27 11 12 1V/E1010E1	THOUTE		BERNIE RHINERSON		264,400	65.29%
JULIE SCHORR		22,866	74.49%	DANIEL PIEDRA		140,593	34.71%
BARTOSZ "BARTEK" MUR	AWSKI	7,831	25.51%		Total	404,993	
	Total	30,697					
				SAN DIEGO COMMUNITY MEMBER, BOARD OF TRU			
GROSSMONT-CUYAMACA DISTRICT GOVERNING BO				MARY GRAHAM	0.1220 0.011	289,503	71.07%
AREA 4	JAKU MEMBER	RIKUSIEE		MIKE PALOMBA		117,824	28.93%
ELENA ADAMS		25,925	55.92%		Total	407,327	
JORDAN GASCON		20,433	44.08%			A. A	
	Total	46,358		SOUTHWESTERN COMMU GOVERNING BOARD MEN			
MIRACOSTA COMMUNITY	COLLEGE DIS	STRICT		ROBERTO C. ALCANTAR		119,278	61.12%
				WILLIAM "BUD" MCLEROY	•	75,867	38.88%
	BER TRUSTE	E AREA NO.		THEED WE BOD WOLLING		10,001	
3	BER TRUSTE			WILLIAM DOD MOLLING	Total	195,145	
3 JACQUELINE SIMON	HER TRUSTE	E AREA NO. 20,082	71.36%	WILLIAM BOS MOLEKOT		2000	
3 JACQUELINE SIMON		20,082 8,058	71.36% 28.64%	CARLSBAD UNIFIED SCHO	Total	195,145	
3 JACQUELINE SIMON	Total	20,082		CARLSBAD UNIFIED SCHO GOVERNING BOARD MEN	Total	195,145	
3 JACQUELINE SIMON CHRIS CHEN	Total	20,082 8,058 28,140		CARLSBAD UNIFIED SCHO GOVERNING BOARD MEM 2	Total	195,145 E AREA NO.	59 95%
3 JACQUELINE SIMON CHRIS CHEN MIRACOSTA COMMUNITY	Total	20,082 8,058 28,140 STRICT		CARLSBAD UNIFIED SCHO GOVERNING BOARD MEN 2 ELISA WILLIAMSON	Total	195,145 E AREA NO. 5,725	59.95% 40.05%
3 JACQUELINE SIMON CHRIS CHEN MIRACOSTA COMMUNITY GOVERNING BOARD MEN	Total	20,082 8,058 28,140 STRICT		CARLSBAD UNIFIED SCHO GOVERNING BOARD MEM 2	Total OOL DISTRICT IBER TRUSTE	195,145 E AREA NO. 5,725 3,825	
3 JACQUELINE SIMON CHRIS CHEN MIRACOSTA COMMUNITY GOVERNING BOARD MEM 5	Total	20,082 8,058 28,140 STRICT		CARLSBAD UNIFIED SCHO GOVERNING BOARD MEN 2 ELISA WILLIAMSON	Total	195,145 E AREA NO. 5,725	
GOVERNING BOARD MEN 3 JACQUELINE SIMON CHRIS CHEN MIRACOSTA COMMUNITY GOVERNING BOARD MEN 5 GEORGE H. MCNEIL ANDREW JAMES REINICK	Total COLLEGE DIS	20,082 8,058 28,140 STRICT E AREA NO.	28.64%	CARLSBAD UNIFIED SCHO GOVERNING BOARD MEM 2 ELISA WILLIAMSON FRANK W. DEMING	Total DOL DISTRICT IBER TRUSTE	195,145 E AREA NO. 5,725 3,825 9,550	59.95% 40.05%
3 JACQUELINE SIMON CHRIS CHEN MIRACOSTA COMMUNITY GOVERNING BOARD MEN 5 GEORGE H. MCNEIL	Total COLLEGE DIS	20,082 8,058 28,140 STRICT E AREA NO.	61.36%	CARLSBAD UNIFIED SCHO GOVERNING BOARD MEN 2 ELISA WILLIAMSON	Total DOL DISTRICT IBER TRUSTEI Total DOL DISTRICT	195,145 E AREA NO. 5,725 3,825 9,550	
3 JACQUELINE SIMON CHRIS CHEN MIRACOSTA COMMUNITY GOVERNING BOARD MEN 5 GEORGE H. MCNEIL	Total COLLEGE DISTRIBER TRUSTER	20,082 8,058 28,140 STRICT E AREA NO. 16,236 10,223	61.36%	CARLSBAD UNIFIED SCHO GOVERNING BOARD MEM 2 ELISA WILLIAMSON FRANK W. DEMING CARLSBAD UNIFIED SCHO GOVERNING BOARD MEM	Total DOL DISTRICT IBER TRUSTEI Total DOL DISTRICT	195,145 E AREA NO. 5,725 3,825 9,550	
3 JACQUELINE SIMON CHRIS CHEN MIRACOSTA COMMUNITY GOVERNING BOARD MEN 5 GEORGE H. MCNEIL	Total COLLEGE DISTRIBER TRUSTER	20,082 8,058 28,140 STRICT E AREA NO. 16,236 10,223	61.36%	CARLSBAD UNIFIED SCHOOL CONTROL OF CARLSBAD UNIFIED SCHOOL CARLSBAD UNIFIED SCHOOL COVERNING BOARD MEM 3	Total DOL DISTRICT IBER TRUSTEI Total DOL DISTRICT	195,145 E AREA NO. 5,725 3,825 9,550 E AREA NO.	40.05%

County of San Diego Presidential General Election

November 3, 2020

CORONADO UNIFIED SC GOVERNING BOARD ME		Т		SAN DIEGO UNIFIED SCH BOARD OF EDUCATION I		MEMBER,	
Vote For 2				RICHARD BARRERA		252,241	61.08%
STACY KESZEI		3,463	22.31%	CAMILLE HARRIS		160,708	38.92%
WHITNEY NASTASIA ANT	TRIM	3,401	21.91%		Total	412,949	
KENNETH MICHAEL CAN	IADA	3,105	20.00%			,	
ALEXIA PALACIOS-PETE	RS	3,041	19.59%	SAN DIEGO UNIFIED SCH	OOL DISTRICT	MEMBER	
NICK KATO		2,515	16.20%	BOARD OF EDUCATION D		MEMOLIN,	
	Total	15,525	10.2070	SHARON D. WHITEHURS	T-PAYNE	220,480	55.73%
MOUNTAIN EMPIRE UNIF				LAWANA RICHMOND		175,176	44.27%
GOVERNING BOARD MEI					Total	395,656	
TINA HEIMERDINGER	Management	2,946	53.38%	BAN MADOOD UNUELED O	OLIOOL DIOTO	.	
STORY R. VOGEL		2,573	46.62%	SAN MARCOS UNIFIED S GOVERNING BOARD MEN			
	Total	5,519		CARLOS ULLOA		4,205	34.50%
		-1		JOSEPH LAI		3,455	28.35%
OCEANSIDE UNIFIED SC	HOOL DISTRIC	т		JAY ROSS		3,168	
GOVERNING BOARD MEI				LEEANNE M LEON 1,361		10 kg 2 cm (10 kg 20 kg	25.99% 11.17%
5	THE YOUR DESIGNATION OF THE PERSON OF THE PE		-		Total	12,189	
MIKE BLESSING		7,450	54.36%		rotai	12,103	
TODD MADDISON		4,114	30.02%	SAN MARCOS UNIFIED S	CHOOL DISTRI	СТ	
SUSANA ARVIZU		2,141	15.62%	GOVERNING BOARD MEN	MBER TRUSTE	E AREA B	
	Total	13,705		SARAH AHMAD		6,025	42.40%
				BRIAN EPPERSON		5,709	40.179
POWAY UNIFIED SCHOO		VERNING		PAMELA JEAN LINDAMOO	OD	2,477	17.439
BOARD MEMBER TRUST	EE AREA A				Total	14,211	
DARSHANA PATEL		13,972	61.17%				
TIM DOUGHERTY	Total	8,870 22,842	38.83%	SAN MARCOS UNIFIED SO GOVERNING BOARD MEN			
				JAIME KATHLEEN CHAME	BERLIN	5,469	51.90%
POWAY UNIFIED SCHOO BOARD MEMBER TRUST		VERNING		VICTOR GRAHAM		5,068	48.10%
CINDY E. SYTSMA	EE AREA E	10.202	ED 450/		Total	10,537	
		10,303	58.15%				
JIMMY KARAM	Total	7,414 17,717	41.85%	VALLEY CENTER-PAUMA DISTRICT GOVERNING BO AREA NO. 5			
RAMONA UNIFIED SCHO	OL DISTRICT G	OVERNING		MARY POLITO		1,602	57.88%
BOARD MEMBER	OLDIGIRIOI G	CYLINING		BART SCHWARZ		1,166	42.12%
Vote For 2	***************************************			volument resource to and 5 of 1. The first	Total	2,768	
DAWN PERFECT		11,528	39.83%			-,	
DARYN DRUM		7,276	25.14%	VISTA UNIFIED SCHOOL I	DISTRICT GOV	FRNING	
JOHN RAJCIC		7,245	25.03%	BOARD MEMBER TRUSTE	교내가 그러워 하시다 그리는 (프라지스라이		
JOE ALLAN STUPAR		2,893	10.00%	ROSEMARY SMITHFIELD		8,250	62.46%
OETIED III OTOL AIC	Total	28,942	10.0070	MATTHEW G. SIMPSON		4,958	37.54%
SAN DIEGO UNIFIED SCH BOARD OF EDUCATION (HOOL DISTRICT			6	Total	13,208	-,,
SABRINA BAZZO		253,894	61.66%	VISTA UNIFIED SCHOOL I	DISTRICT GOV	FRNING	
CRYSTAL TRULL		157,880	38.34%	BOARD MEMBER TRUSTE			
	Total	411,774	00.0.70	CIPRIANO VARGAS		6,197	69.55%
	, otal	4.19114		WILLIAM HAROLD FAUST		2,713	30.45%

County of San Diego Presidential General Election

November 3, 2020

VISTA UNIFIED SCHOOL DISTRICT GOV BOARD MEMBER TRUSTEE AREA NO. 5	ERNING		SAN DIEGUITO UNION HIGH SCHO GOVERNING BOARD MEMBER TRU	OL DISTRICT	
JULIE KELLY	6,778	44.80%	4		
JOHN MURPHY	5,072	33.52%	MICHAEL ALLMAN	7,507	42.31%
MADS NOESGAARD	3,281	21.68%	JANE LEA SMITH	7,181	40.47%
Total	15,131		AMY CATERINA	3,056	17.22%
			Total	17,744	
WARNER UNIFIED SCHOOL DISTRICT G BOARD MEMBER	OVERNING		SWEETWATER UNION HIGH SCHOOL	OL DISTRICT	
Vote For 3			GOVERNING BOARD MEMBER TRU	STEE AREA NO.	
MELISSA KROGH	616	27.07%	2		
MELODY SEES	471	20.69%	ADRIAN ARANCIBIA	19,312	46.76%
GENE DOXEY	352	15.47%	CINDY LOPEZ	14,971	36.25%
TERRY L. COX	352	15.47%	SANDRA "SANDI" L. SMITH	7,016	16.99%
CAROLYN ALTO-AUDIBERT	247	10.85%	Total	41,299	
BYRON ANTHONY KLEMASKE II	238	10.46%			
Total	2,276		ALPINE UNION SCHOOL DISTRICT	GOVERNING	
ESCONDIDO UNION HIGH SCHOOL DIST			Vote For 2		
GOVERNING BOARD MEMBER TRUSTER 3	E AREA NO.		TRAVIS LYON	6,530	45.11%
CHRISTI KNIGHT	8,218	63.56%	JOSEPH PAUL PERRICONE	4,435	30.64%
MICHELLE GOLDING	4,712	36.44%	JOHN PAUL SULLIVAN	3,511	24.25%
Total	12,930	30.44%	Total	14,476	24,2070
ESCONDIDO UNION HIGH SCHOOL DIST GOVERNING BOARD MEMBER TRUSTEE 4			GOVERNING BOARD MEMBER TRU 4 KAREN CLARK-MEJIA		EA BOW
DANE M. WHITE	9,487	70.41%	MONICA D. HINTON	5,609	50.89%
ERIC RODARTE	2,702	20.05%		5,413	49.11%
OGECHI S. OKEREKE	1,285	9.54%	Total	11,022	
Total	13,474		CA ION VALLEY UNION SCHOOL DIE	TDIOT	
GROSSMONT UNION HIGH SCHOOL DIS	TRICT		CAJON VALLEY UNION SCHOOL DIS GOVERNING BOARD MEMBER TRU 5	STEE AREA NO.	
GOVERNING BOARD MEMBER TRUSTEE 2	AREA NO.		JAMES P. MILLER JR	10,043	66.03%
ELVA SALINAS	23,482	53.43%	STACIE HOOVER	5,167	33.97%
JUSTIN SLAGLE	14,114	32.11%	Total	15,210	
JIM STIERINGER	6,356	14.46%			
Total	43,952	14.4076	CARDIFF SCHOOL DISTRICT GOVE	RNING BOARD	
rotal	40,002		MEMBER	- The Control of the	
SAN DIEGUITO UNION HIGH SCHOOL DI	STRICT		Vote For 2		12042443330900
GOVERNING BOARD MEMBER TRUSTEE	AREA NO.		NANCY ORR	3,346	36.71%
2			RHEA STEWART	3,341	36.66%
KATRINA YOUNG	11,154	54.73%	STEVEN G. GRIMALDI	2,115	23.21%
LESLIE SCHNEIDER	9,226	45.27%	BILLY MITCHELL SWINNEA	312	3.42%
Total	20,380		Total	9,114	

County of San Diego Presidential General Election

November 3, 2020

CHULA VISTA ELEMENTARY SCHOOL DISTRICT GOVERNING BOARD MEMBER SEAT NO. 2			LA MESA-SPRING VALLEY SCHOOL DISTRICT GOVERNING BOARD MEMBER TRUSTEE AREA NO.			
LUCY UGARTE	50,498	38.65%	4	LETTINE (NO.		
ARMANDO FARIAS	36,155	27.67%	SARAH RHILEY	4,193	38.94%	
FAMELA RAMOS	33,634	25.74%	EMMA TURNER	3,167	29.41%	
RICHARD "RICK" VALDEZ	10,363	7.93%	ABU-BAKR AL-JAFRI	1,606	14.91%	
Total	130,650		SUZANNE R FAIRMAN	966	8.97%	
	,		LYDIA MILICAN	837	7.77%	
CHULA VISTA ELEMENTARY SCHOOL DI GOVERNING BOARD MEMBER SEAT NO.			Total LA MESA-SPRING VALLEY SCHOOL D	10,769		
KATE BISHOP	66,229	51.01%	GOVERNING BOARD MEMBER TRUST	EE AREA NO.		
DOUG WOLF	37,618	28.98%	5			
LAURIE HUMPHREY	25,977	20.01%	MINERVA MARTINEZ SCOTT	4,513	47.32%	
Total	129,824		COLDON LEON OWENS SR	2,447	25.66%	
			LORENA A SMITH	1,944	20.38%	
DEHESA SCHOOL DISTRICT GOVERNING	BOARD		TYRA FLEMING	633	6.64%	
MEMBER			Total	9,537		
Vote For 2			LAKESIDE UNION SCHOOL DISTRICT	GOVERNING		
RICHARD A WHITE	409	27.05%	BOARD MEMBER			
KAREN KIRKPATRICK	376	24.87%	Vote For 2			
MARIA M SANCHEZ	372	24.60%	RHONDA L. TAYLOR	10,178	33.63%	
DORIS RIVAS-BREKKE	355	23.48%	LARA HOEFER MOIR	7,577	25.03%	
Total	1,512		GINNY WHITT BELL	4,446	14.69%	
	DEL MAR UNION SCHOOL DISTRICT GOVERNING		CHARLES "CHUCK" PLANTE	4,352	14.38%	
BOARD MEMBER			STACY K. COBLE	3,713	12.27%	
Vote For 2			Total	30,266		
ERICA HALPERN	14,139	36.86%	LEMON GROVE SCHOOL DISTRICT GO	OVERNING		
GEE WAH MOK	12,730	33.19%	BOARD MEMBER			
MARIANNE GROSNER	5,963	15.55%	Vote For 2	0		
KYMBERLY VAN DER LINDEN	5,525	14.40%	CHERYL ROBERTSON	8,324	40.99%	
Total	38,357		YAJAIRA PRECIADO	6,714	33.06%	
ENCINITAS UNION SCHOOL DISTRICT GO	OVERNING		BLANCA BROWN	5,268	25.94%	
BOARD MEMBER			Total	20,306		
Vote For 2	2000 0 000 0000000000000000000000000000		LEMON COOVE COULOU DISTRICT OF			
MARLON A. TAYLOR	17,850	27.94%	LEMON GROVE SCHOOL DISTRICT GO BOARD MEMBER - SHORT TERM	DVERNING		
JODIE MICHELE WILLIAMS	14,580	22.82%	GREG SHIBLEY	6,938	50.03%	
MATTHEW EDWARD WHEELER	12,974	20.31%	APRIL A. LEON	6,931	49.97%	
CHRISTIAN SEAN ADAMS	9,810	15.35%	Total	13,869	40.0770	
ADINA SMARANDACHE	5,711	8.94%	Total	10,000		
LEONARD DIMEDIO	2,963	4.64%	NATIONAL SCHOOL DISTRICT GOVER	NING BOARD		
Total	63,888		MEMBER	MING BOARD		
ESCONDIDO UNION SCHOOL DISTRICT O BOARD MEMBER TRUSTEE AREA NO. 3	SOVERNING		Vote For 2			
MARK D. OLSON	7,172	54.63%	MICHELLE GATES	8,617	31.85%	
JOE MUGA	5,956	45.37%	ROCINA LIZARRAGA	5,602	20.70%	
Total	13,128		BARBARA ANN AVALOS	5,384	19.90%	
	, 120		ZACHARY FRANCISCO GOMEZ	4,116	15.21%	
					40 0 40/	
			BRIAN CLAPPER	3,338	12.34%	

County of San Diego Presidential General Election

November 3, 2020

BOARD MEMBER				MEMBER, BOARD OF SUI		100 AND 100 EXTENS	
Vote For 3		-	s vondere bare in PCS - VISA	TERRA LAWSON-REMER		176,594	58.12
ROSEMARIE ROHATGI		2,139	25.78%	KRISTIN DIANE GASPAR		127,259	41.88
JOHN TREE		1,449	17.46%		Total	303,853	
ANNETTE T ROSS		1,329	16.02%				
ELLEN WILLIAMS		1,129	13.61%	CITY OF CARLSBAD MEN	MBER, CITY CO	UNCIL	
PAUL K. SEITZ		929	11.20%	DISTRICT NO. 2			
JASON KARCHES		863	10.40%	KEITH BLACKBURN		9,034	54.14
CHRISTOPHER SCOTT B	LATT	459	5.53%	LELA PANAGIDES		6,886	41.27
	Total	8,297		BRIAN HIGGINS		766	4.59
SANTEE SCHOOL DISTR MEMBER SEAT NO. 2	ICT GOVERNIN	IG BOARD			Total	16,686	
DIANNE EL-HAJJ	College Money	13,670	48.40%	CITY OF CARLSBAD MEM	IRED CITY COI	INCII	
SARAH J. KIRK		8,944	31.66%	DISTRICT NO. 4	IBEN, CITT CO	DINGIL	
JEREMY WILEY THOMAS	.	5,632	19.94%	TERESA ACOSTA		9,989	56.749
	Total	28,246	10.0-770	PHIL URBINA		7,617	43.26
		,•			Total	17,606	
SANTEE SCHOOL DISTRI	ICT GOVERNIN	G BOARD				11.7 (1.5.5)	
MEMBER SEAT NO. 4				CITY OF CHULA VISTA ME	EMBER, CITY C	OUNCIL	
ELANA LEVENS-CRAIG		20,300	73.94%	DISTRICT NO. 3			
JACOB P. TERENZINI		7,153	26.06%	STEVE PADILLA		19,359	56.329
-2.5	Total	27,453		HENRY A. MARTINEZ II		15,016	43.689
					Total	34,375	
	L DISTRICT GO	VERNING		CITY OF CHILL A MOTA MET		***	
BOARD MEMBER	L DISTRICT GO	VERNING		CITY OF CHULA VISTA ME DISTRICT NO. 4		***	
Vote For 2	L DISTRICT GO		33 850/			OUNCIL	52 009
DANA KING	L DISTRICT GO	10,859	33.85%	DISTRICT NO. 4		OUNCIL 12,179	
Vote For 2 DANA KING JULIE UNION	L DISTRICT GO	10,859 9,756	30.42%	DISTRICT NO. 4 ANDREA CARDENAS	EMBER, CITY C	OUNCIL 12,179 11,241	
Vote For 2 DANA KING JULIE UNION LARRY D. ROSEN	L DISTRICT GO	10,859 9,756 8,924	30.42% 27.82%	DISTRICT NO. 4 ANDREA CARDENAS		OUNCIL 12,179	
BOARD MEMBER Vote For 2 DANA KING JULIE UNION LARRY D. ROSEN		10,859 9,756 8,924 2,537	30.42%	DISTRICT NO. 4 ANDREA CARDENAS MIKE DIAZ	EMBER, CITY C	OUNCIL 12,179 11,241	
BOARD MEMBER Vote For 2 DANA KING JULIE UNION LARRY D. ROSEN HAIDEE THESING	Total	10,859 9,756 8,924 2,537 32,076	30.42% 27.82%	DISTRICT NO. 4 ANDREA CARDENAS MIKE DIAZ CITY OF CORONADO MAY	EMBER, CITY C	OUNCIL 12,179 11,241 23,420	48.00%
Vote For 2 DANA KING JULIE UNION	Total	10,859 9,756 8,924 2,537 32,076 GOVERNING	30.42% 27.82%	DISTRICT NO. 4 ANDREA CARDENAS MIKE DIAZ CITY OF CORONADO MAY RICHARD BAILEY	EMBER, CITY C	12,179 11,241 23,420 7,239	48.00% 99.16%
BOARD MEMBER Vote For 2 DANA KING JULIE UNION LARRY D. ROSEN HAIDEE THESING SOUTH BAY UNION SCHO	Total	10,859 9,756 8,924 2,537 32,076 GOVERNING	30.42% 27.82%	DISTRICT NO. 4 ANDREA CARDENAS MIKE DIAZ CITY OF CORONADO MAY	EMBER, CITY C Total	12,179 11,241 23,420 7,239 61	48.00% 99.16%
BOARD MEMBER Vote For 2 DANA KING JULIE UNION LARRY D. ROSEN HAIDEE THESING SOUTH BAY UNION SCHOBOARD MEMBER TRUSTI	Total	10,859 9,756 8,924 2,537 32,076 GOVERNING	30.42% 27.82% 7.91%	DISTRICT NO. 4 ANDREA CARDENAS MIKE DIAZ CITY OF CORONADO MAY RICHARD BAILEY	EMBER, CITY C	12,179 11,241 23,420 7,239	48.00% 99.16%
BOARD MEMBER Vote For 2 DANA KING JULIE UNION LARRY D. ROSEN HAIDEE THESING SOUTH BAY UNION SCHO BOARD MEMBER TRUSTI CHERYL QUINONES	Total	10,859 9,756 8,924 2,537 32,076 GOVERNING	30.42% 27.82% 7.91%	DISTRICT NO. 4 ANDREA CARDENAS MIKE DIAZ CITY OF CORONADO MAY RICHARD BAILEY Kirk Horvath	EMBER, CITY C Total YOR Total	7,239 61 7,300	52.00% 48.00% 99.16% 0.84%
BOARD MEMBER Vote For 2 DANA KING JULIE UNION LARRY D. ROSEN HAIDEE THESING SOUTH BAY UNION SCHO BOARD MEMBER TRUSTI CHERYL QUINONES	Total DOL DISTRICT (EE AREA NO. 3	10,859 9,756 8,924 2,537 32,076 GOVERNING 2,793 1,858	30.42% 27.82% 7.91%	DISTRICT NO. 4 ANDREA CARDENAS MIKE DIAZ CITY OF CORONADO MAY RICHARD BAILEY	EMBER, CITY C Total YOR Total	7,239 61 7,300	48.00% 99.16%
BOARD MEMBER Vote For 2 DANA KING JULIE UNION LARRY D. ROSEN HAIDEE THESING SOUTH BAY UNION SCHOBOARD MEMBER TRUSTIC CHERYL QUINONES ALLAN BALUYOT	Total DOL DISTRICT (EE AREA NO. 3 Total	10,859 9,756 8,924 2,537 32,076 GOVERNING 2,793 1,858 4,651	30.42% 27.82% 7.91%	DISTRICT NO. 4 ANDREA CARDENAS MIKE DIAZ CITY OF CORONADO MAY RICHARD BAILEY Kirk Horvath	EMBER, CITY C Total YOR Total	7,239 61 7,300	48.00% 99.16% 0.84%
BOARD MEMBER Vote For 2 DANA KING JULIE UNION LARRY D. ROSEN HAIDEE THESING SOUTH BAY UNION SCHOBOARD MEMBER TRUSTI CHERYL QUINONES ALLAN BALUYOT MEMBER, BOARD OF SUR	Total DOL DISTRICT (EE AREA NO. 3 Total	10,859 9,756 8,924 2,537 32,076 GOVERNING 2,793 1,858 4,651	30.42% 27.82% 7.91% 60.05% 39.95%	DISTRICT NO. 4 ANDREA CARDENAS MIKE DIAZ CITY OF CORONADO MAY RICHARD BAILEY Kirk Horvath CITY OF CORONADO MEN Vote For 2	EMBER, CITY C Total YOR Total	7,239 61 7,300 UNCIL	99.16% 0.84% 41.25%
BOARD MEMBER Vote For 2 DANA KING JULIE UNION LARRY D. ROSEN HAIDEE THESING SOUTH BAY UNION SCHOBOARD MEMBER TRUSTIC CHERYL QUINONES ALLAN BALUYOT MEMBER, BOARD OF SUR 1 NORA VARGAS	Total DOL DISTRICT (EE AREA NO. 3 Total	10,859 9,756 8,924 2,537 32,076 GOVERNING 2,793 1,858 4,651 STRICT NO.	30.42% 27.82% 7.91% 60.05% 39.95%	DISTRICT NO. 4 ANDREA CARDENAS MIKE DIAZ CITY OF CORONADO MAY RICHARD BAILEY Kirk Horvath CITY OF CORONADO MEN Vote For 2 CASEY TANAKA MIKE DONOVAN	EMBER, CITY C Total YOR Total	7,239 61 7,300 UNCIL	99.16% 0.84% 41.25% 25.53%
BOARD MEMBER Vote For 2 DANA KING JULIE UNION LARRY D. ROSEN HAIDEE THESING SOUTH BAY UNION SCHOBOARD MEMBER TRUSTIC CHERYL QUINONES ALLAN BALUYOT MEMBER, BOARD OF SUR 1 NORA VARGAS	Total DOL DISTRICT (EE AREA NO. 3 Total PERVISORS DIS	10,859 9,756 8,924 2,537 32,076 GOVERNING 2,793 1,858 4,651 STRICT NO.	30.42% 27.82% 7.91% 60.05% 39.95%	DISTRICT NO. 4 ANDREA CARDENAS MIKE DIAZ CITY OF CORONADO MAY RICHARD BAILEY Kirk Horvath CITY OF CORONADO MEN Vote For 2 CASEY TANAKA MIKE DONOVAN JOHN DUNCAN	EMBER, CITY C Total YOR Total	7,239 61 7,300 UNCIL	99.16% 0.84% 41.25% 25.53% 22.58%
BOARD MEMBER Vote For 2 DANA KING JULIE UNION LARRY D. ROSEN HAIDEE THESING SOUTH BAY UNION SCHOBOARD MEMBER TRUSTI CHERYL QUINONES ALLAN BALUYOT	Total DOL DISTRICT (EE AREA NO. 3 Total	10,859 9,756 8,924 2,537 32,076 GOVERNING 2,793 1,858 4,651 STRICT NO.	30.42% 27.82% 7.91% 60.05% 39.95%	DISTRICT NO. 4 ANDREA CARDENAS MIKE DIAZ CITY OF CORONADO MAY RICHARD BAILEY Kirk Horvath CITY OF CORONADO MEN Vote For 2 CASEY TANAKA MIKE DONOVAN	EMBER, CITY C Total YOR Total	7,239 61 7,300 UNCIL	99.169 0.849 41.259 25.539 22.589
BOARD MEMBER Vote For 2 DANA KING JULIE UNION LARRY D. ROSEN HAIDEE THESING SOUTH BAY UNION SCHOBOARD MEMBER TRUSTI CHERYL QUINONES ALLAN BALUYOT MEMBER, BOARD OF SUR 1 NORA VARGAS BEN HUESO MEMBER, BOARD OF SUR	Total DOL DISTRICT (EE AREA NO. 3 Total PERVISORS DIS	10,859 9,756 8,924 2,537 32,076 GOVERNING 2,793 1,858 4,651 STRICT NO. 131,783 101,133 232,916	30.42% 27.82% 7.91% 60.05% 39.95%	DISTRICT NO. 4 ANDREA CARDENAS MIKE DIAZ CITY OF CORONADO MAY RICHARD BAILEY Kirk Horvath CITY OF CORONADO MEN Vote For 2 CASEY TANAKA MIKE DONOVAN JOHN DUNCAN	Total Total MBER, CITY CO	7,239 61 7,300 UNCIL 6,577 4,070 3,600 1,698	99.169 0.849 41.259 25.539 22.589
BOARD MEMBER Vote For 2 DANA KING JULIE UNION LARRY D. ROSEN HAIDEE THESING SOUTH BAY UNION SCHOBOARD MEMBER TRUSTI CHERYL QUINONES ALLAN BALUYOT MEMBER, BOARD OF SUR 1 NORA VARGAS BEN HUESO MEMBER, BOARD OF SUR 2	Total DOL DISTRICT (EE AREA NO. 3 Total PERVISORS DIS	10,859 9,756 8,924 2,537 32,076 GOVERNING 2,793 1,858 4,651 STRICT NO. 131,783 101,133 232,916	30.42% 27.82% 7.91% 60.05% 39.95%	DISTRICT NO. 4 ANDREA CARDENAS MIKE DIAZ CITY OF CORONADO MAY RICHARD BAILEY Kirk Horvath CITY OF CORONADO MEN Vote For 2 CASEY TANAKA MIKE DONOVAN JOHN DUNCAN	Total Total MBER, CITY CO	7,239 61 7,300 UNCIL 6,577 4,070 3,600 1,698	99.16% 0.84% 41.25% 25.53%
BOARD MEMBER Vote For 2 DANA KING JULIE UNION LARRY D. ROSEN HAIDEE THESING SOUTH BAY UNION SCHOBOARD MEMBER TRUSTI CHERYL QUINONES ALLAN BALUYOT MEMBER, BOARD OF SUR 1 NORA VARGAS BEN HUESO MEMBER, BOARD OF SUR	Total DOL DISTRICT (EE AREA NO. 3 Total PERVISORS DIS	10,859 9,756 8,924 2,537 32,076 GOVERNING 2,793 1,858 4,651 STRICT NO. 131,783 101,133 232,916	30.42% 27.82% 7.91% 60.05% 39.95%	DISTRICT NO. 4 ANDREA CARDENAS MIKE DIAZ CITY OF CORONADO MAY RICHARD BAILEY Kirk Horvath CITY OF CORONADO MEN Vote For 2 CASEY TANAKA MIKE DONOVAN JOHN DUNCAN	Total Total MBER, CITY CO	7,239 61 7,300 UNCIL 6,577 4,070 3,600 1,698	99.16% 0.84% 41.25% 25.53% 22.58%

County of San Diego Presidential General Election

November 3, 2020

CITY OF DEL MAR MEMBE	ER, CITY COUN	CIL		CITY OF ESCONDIDO MEM	BER, CITY C	OUNCIL	40
Vote For 3			River to the Control of the Control	DISTRICT NO. 2 - SHORT TE	ERM	7	
TRACY MARTINEZ		1,498	20.63%	TINA INSCOE		6,638	37.83%
DANIEL J. QUIRK		1,429	19.68%	VANESSA VALENZUELA		6,033	34.38%
DAVE DRUKER		1,370	18.87%	RICK PAUL		4,875	27.78%
BOB GANS		1,070	14.74%		Total	17,546	
PHIL BLAIR		1,018	14.02%				
GLENN WARREN		875	12.05%	CITY OF ESCONDIDO MEMI DISTRICT NO. 3	BER, CITY CO	DUNCIL	
	Total	7,260		JOE GARCIA	***************************************	4,995	39.09%
CITY OF EL CAJON MEMB DISTRICT NO. 2	ER, CITY COUN	ICIL		DONALD "DON" GREENE		3,373	26.39%
MICHELLE METSCHEL		1,441	20.79%	DARA CZERWONKA		3,260	25.51%
LETITIA D. DICKERSON		1,380	19.91%	SUSAN REVELES		1,151	9.01%
STEPHANIE HARPER		1,367	19.72%		Total	12,779	
JUAN CARLOS MERCADO	í	1,224	17.66%				
HUMBERT CABRERA		976	14.08%	CITY OF ESCONDIDO MEME	BER, CITY CO	DUNCIL	
MARTIN VAN DINTEREN		544	7.85%	DISTRICT NO. 4		7.550	/E +===
WARTER VAN BIRTEREN	Total	6,932	7.0576	MIKE MORASCO		7,553	47.47%
CITY OF EL CAJON MEMB		53		ANDRES YAÑEZ		4,646	29.20%
DISTRICT NO. 3	ER, CITT COOP	NOIL		APRIL AUSTIN PUGH		3,711	23.32%
STEVE GOBLE	Site of the site o	8,832	100.00%		Total	15,910	
	Total	8,832		CITY OF IMPERIAL BEACH	MEMBER, CIT	TY COUNCIL	
	ED 0177/00/11			DISTRICT NO. 2			
CITY OF EL CAJON MEMB DISTRICT NO. 4	ER, CHY COUN	ICIL		JOHN "JACK" FISHER		1,510	51.93%
PHIL ORTIZ		3,081	45.57%	MARK B. WEST		1,398	48.07%
ESTELA DE LOS RIOS		1,611	23.83%		Total	2,908	
DUNIA SHABA		1,341	19.83%				
BILLY THIGPEN		728	10.77%	CITY OF IMPERIAL BEACH N DISTRICT NO. 4	MEMBER, CIT	Y COUNCIL	
	Total	6,761		MATTHEW LEYBA-GONZALE	=7	1,229	65.23%
		•		WILL NIMMO		655	34.77%
CITY OF ENCINITAS MAYO	OR .			VILL MINIO	Total	1,884	34.7770
CATHERINE BLAKESPEAR	₹	20,973	55.02%		Total	1,004	
JULIE THUNDER		17,144	44.98%	CITY OF LA MESA MEMBER	CITY COLIN	CII	
	Total	38,117		Vote For 2	, CITT COOK	CIL	
				COLIN PARENT		44.004	01.400
CITY OF ENCINITAS MEM	BER, CITY COU	NCIL				11,884	24.19%
DISTRICT NO. 1				JACK SHU		11,580	23.58%
TONY KRANZ		5,115	55.86%	KRISTINE C. ALESSIO		11,163	22.73%
ALEX RILEY		4,042	44.14%	LAURA LOTHIAN		9,191	18.71%
	Total	9,157		ALLAN DURDEN		3,478	7.08%
				MARK PAPENFUSS		1,822	3.71%
CITY OF ENCINITAS MEME	BER, CITY COU	NCIL		0177 07 17 17 17 17 17 17 17 17 17 17 17 17 17	Total	49,118	
DISTRICT NO. 2				CITY OF LEMON GROVE MA	YOR		
KELLIE HINZE		4,876	61.67%	RACQUEL VASQUEZ		4,371	38.05%
		3,030	38.33%	JERRY JONES		3,734	32.50%
SUSAN K. TURNEY		(F E					
SUSAN K. TURNEY	Total	7,906		KAMAAL MARTIN		2,325	20.24%
SUSAN K. TURNEY	Total	25445-5405-550		KAMAAL MARTIN CHRISTOPHER WILLIAMS		2,325 1,059	20.24% 9.22%

County of San Diego Presidential General Election

November 3, 2020

CITY OF LEMON GROVE MEMBER, CIT	Y COUNCIL		CITY OF OCEANSIDE M	MEMBER, CITY C	OUNCIL	97 2
Vote For 2		Marian Statement Language	DISTRICT NO. 4			
LIANA LEBARON	4,528	26.92%	PETER WEISS		9,837	45.15%
GEORGE GASTIL	4,507	26.79%	JANE MARSHALL		5,888	27.02%
TERESA ROSIAK	3,921	23.31%	MICHELLE GOMEZ		5,276	24.22%
DAVID ARAMBULA	3,867	22.99%	MORGAN MCCRAY		787	3.61%
Total	16,823			Total	21,788	,
CITY OF NATIONAL CITY MEMBER, CIT	Y COUNCIL		CITY OF OCEANSIDE C	ITY CLERK		
Vote For 2			ZEB NAVARRO		48,690	64.20%
JOSE RODRIGUEZ	7,708	26.80%	LAURA RICHARDSON B	ASSETT	27,153	35.80%
MARCUS BUSH	6,578	22.87%		Total	75,843	
LORNA DELOS SANTOS	4,319	15.02%				
DITAS DELOSSANTOS YAMANE	3,647	12.68%	CITY OF OCEANSIDE TO	REASURER		
JERRY CANO	2,631	9.15%	VICTOR ROY		67,520	100.00%
GONZALO JESUS QUINTERO	2,279	7.92%	11010111101	Total	67,520	100.00%
DANIEL PEREZ	1,598	5.56%		iotai	07,520	
Total	28,760		CITY OF POWAY MEMB	ED CITY COLIN	CII DISTRICT	
CITY OF NATIONAL CITY CITY CLERK			NO. 2	211, 0111 00011	OIL DIGTRIOT	
LUZ MOLINA	9,591	55.08%	BARRY LEONARD		4,247	57.12%
JAVIER ALVARADO	7,821	44.92%	PHIL FACTOR		3,188	42.88%
Total	17,412			Total	7,435	
CITY OF NATIONAL CITY TREASURER			CITY OF POWAY MEMB NO. 4	ER, CITY COUN	CIL DISTRICT	
R. MITCHEL BEAUCHAMP	15,917	100.00%	CAYLIN FRANK		2,696	50.27%
Total	15,917		CHRIS OLPS		2,066	38.52%
OFT / OF OST 100			FRANK FOURNIER		601	11.21%
CITY OF OCEANSIDE MAYOR				Total	5,363	
ESTHER C. SANCHEZ	24,423	29.38%				
CHRISTOPHER RODRIGUEZ	15,345	18.46%	CITY OF SAN DIEGO MA	YOR		
JACK FELLER	11,953	14.38%	TODD GLORIA		346,662	55.95%
ROB HOWARD	9,222	11.10%	BARBARA BRY		272,887	44.05%
ROCKY JOHN CHAVEZ	7,869	9.47%		Total	619,549	
RUBEN MAJOR	6,496	7.82%				
FERNANDO GARCIA	3,327	4.00%	CITY OF SAN DIEGO CIT	TY ATTORNEY		
LOUIS URIDEL	1,696	2.04%	MARA W. ELLIOTT	CC. PC. COMMISSION	380,291	66.58%
FABIO MARCHI	1,056	1.27%	CORY BRIGGS		190,893	33.42%
PERRY ALVAREZ	651	0.78%		Total	571,184	55.42 /6
DAVID JOSEPH TURGEON	636	0.77%		rotar	0/1,104	
ALVIN L MCGEE	442	0.53%	CITY OF SAN DIEGO ME	MRED CITY CO	LINCII	
Total	83,116		DISTRICT NO. 1	MBLN, OTT CO	ONOIL	
CITY OF OCEANSIDE MEMBER, CITY CO	DUNCIL		JOE LACAVA	14	42,613	61,00%
DISTRICT NO. 3	0.770	00.000	WILL MOORE		27,250	39.00%
RYAN KEIM	8,759	38.22%		Total	69,863	
SHARI MACKIN	8,042	35.09%				
AMBER NEWMAN	2,243	9.79%			980	
KELLIE DAVIS	1,489	6.50%				
BILL BATCHELOR	1,314	5.73%				
DAVID IAN ZERNIK	1,068	4.66%				
Total	22,915					

County of San Diego Presidential General Election

November 3, 2020

CITY OF SAN DIEGO MEN DISTRICT NO. 3	MBER, CITY CO	UNCIL		CITY OF SOLANA BEAC	CH MAYOR		
STEPHEN WHITBURN		49,119	63.03%	LESA HEEBNER		6,382	100.00%
TONI DURAN		28,813	36.97%		Total	6,382	
10111 5011111	Total	77,932	30.97 70				
	Total	11,552		CITY OF SOLANA BEAC DISTRICT NO. 1	CH MEMBER, CIT	COUNCIL	
CITY OF SAN DIEGO MEN DISTRICT NO. 5	MBER, CITY CO	UNCIL		DAVID A. ZITO		1,775	100.00%
MARNI VON WILPERT	Commence of the state of the st	42.620	E0.050/		Total	1,775	
JOE LEVENTHAL		43,630	53.25%		2		
JOE LEVENTIAL	Total	38,308	46.75%	CITY OF SOLANA BEAC	H MEMBER, CITY	COUNCIL	
	Total	81,938		DISTRICT NO. 3			
CITY OF SAN DIECO MEN	ARER CITY COL	LINCII		JEWEL EDSON		1,511	100.00%
CITY OF SAN DIEGO MEN DISTRICT NO. 7	IBER, CITT CO	ONCIL			Total	1,511	
RAUL CAMPILLO		40,310	55.01%				
NOLI ZOSA		32,963	44.99%	CITY OF VISTA MEMBE NO. 2	R, CITY COUNCIL	. DISTRICT	
	Total	73,273		JOE GREEN		E 700	EE 000/
				LIZ PEREZ		5,796	55.38%
CITY OF SAN DIEGO MEN	MBER, CITY CO	UNCIL		LIZ FENEZ	Total	4,669	44.62%
DISTRICT NO. 9					Total	10,465	
SEAN ELO-RIVERA		26,835	62.66%	CITY OF MEADE	B CITY COUNCIL	DISTRICT	
KELVIN BARRIOS		15,990	37.34%	CITY OF VISTA MEMBE NO. 3	R, CITY COUNCIL	DISTRICT	
	Total	42,825		KATIE MELENDEZ		5,313	56.38%
				AMANDA RIGBY		4,111	43.62%
CITY OF SAN MARCOS M DISTRICT NO. 3	EMBER, CITY C	COUNCIL			Total	9,424	10.027
SHARON JENKINS		5,872	63.39%	AL DAVIS SIZE TO COLOR			
ALAN GERACI		3,391	36.61%	ALPINE FIRE PROTECT BOARD OF DIRECTORS	ION DISTRICT ME	EMBER,	
	Total	9,263		Vote For 2	- NO.		
19				TIM MEHRER		6,085	45.42%
CITY OF SAN MARCOS M	EMBER, CITY C	COUNCIL		STEVE TAYLOR		3,534	26.38%
DISTRICT NO. 4				DAMIAN GUILLIANI		3,330	24.86%
ED MUSGROVE		5,984	57.12%	MARY K. HARRIS		448	3.34%
NEIL KRAMER		4,493	42.88%	MAKT K. HAKKIO	Total		3.3470
	Total	10,477		POPPEGO WATER DIS	8.050.000.000	13,397	
CITY OF SANTEE MAYOR				BORREGO WATER DIST DIRECTORS	RICI MEMBER, I	SUARD OF	
		10.000		Vote For 2			
JOHN W. MINTO		16,020	53.17%	DIANE ELIZABETH JOHI	NSON	740	37.99%
STEPHEN HOULAHAN		14,110	46.83%	TAMMY BAKER		679	34.86%
	Total	30,130		BRUCE BURGENER		529	27.16%
					Total	1,948	
CITY OF SANTEE MEMBE DISTRICT NO. 3	R, CITY COUNC	CIL					
DISTRICT NO. 3	R, CITY COUNC		100 00%				
DISTRICT NO. 3	R, CITY COUNC	5,842 5,842	100.00%				
CITY OF SANTEE MEMBE DISTRICT NO. 3 LAURA KOVAL CITY OF SANTEE MEMBE DISTRICT NO. 4	Total	5,842 5,842	100.00%				
DISTRICT NO. 3 LAURA KOVAL CITY OF SANTEE MEMBE DISTRICT NO. 4	Total	5,842 5,842	100.00%			e.	
DISTRICT NO. 3 LAURA KOVAL CITY OF SANTEE MEMBE	Total	5,842 5,842 CIL			*	·	

County of San Diego Presidential General Election

November 3, 2020

Vote For 8			MEMBER, BOARD OF D	INCOTORS DIVIS	THE RESERVE OF THE PERSON NAMED IN COLUMN TWO IS NOT THE PERSON NAMED IN COLUMN TWO IS NAME	
		10.010/	EDMUND K SPRAGUE		4,920	67.069
ROY MOOSA	11,591	12.81%	VOLKER M. HOEHNE		2,417	32.949
STEPHANI BAXTER	11,293	12.48%		Total	7,337	
ANNA E. STRAHAN	10,131	11.20%				
JACK F. WOOD	9,584	10.59%	OTAY WATER DISTRIC	T MEMBER, BOA	RD OF	
LEE J. DE MEO	8,926	9.86%	RYAN KEYES	10. 2	5,797	37.429
ROSS L. PIKE	8,038	8.88%	MITCHELL ESPINOZA T	HOMBSON	120.5.00	
JACQUELINE KAISER	7,488	8.28%	JERRY MUÑOZ	HOMESON	5,450	35.189
	6,928	7.66%	DEINIT WONGE	Total	4,244	27.409
JAMES "JIM" LOGE	5,623	6.21%		iotai	15,491	
JERRY L. KALMAN	5,576	6.16%	OTAY WATER DISTRIC	TMEMBER ROA	DD 05	
COLLIN STEPHENS	5,310	5.87%	OTAY WATER DISTRIC DIRECTORS DIVISION N	I MEMBER, BOA NO. 4	RD OF	
Total 90,488			JOSE A. LOPEZ		8,393	44.239
HELIX WATER DISTRICT MEMBER, BOARD OF DIRECTORS DIVISION NO. 1			HECTOR RAUL GASTEL	.UM	5,773	30.429
DAN MCMILLAN	16,282	74.81%	MICHAEL MONACO		2,484	13.099
DOUGLAS STERLING	5,482	25.19%	PATRICIA MALLEN		2,325	12.259
Total	21,764	20.1070		Total	18,975	
HELIX WATER DISTRICT MEMBER, BOA DIRECTORS DIVISION NO. 5	ARD OF	is	OTAY WATER DISTRIC			
JOEL A. SCALZITTI	11,909	56.82%	MARK ROBAK		13,763	64.48%
/ICKIE KNIGHT BUTCHER	5,597	26.70%	NADIA KEAN-AYUB		7,580	35.52%
UIS "LU" P. TEJEDA	2,652	12.65%		Total	21,343	
TYLER LOGAN MARTIN	801	3.82%	DADDE DAMANINIONA			
Total	20,959		PADRE DAM MUNICIPAL MEMBER, BOARD OF D	RECTORS DIVIS	ION NO. 2	
EUCADIA WASTEWATER DISTRICT ME	-MBER		SUZANNE TILL		5,072	47.05%
BOARD OF DIRECTORS DIVISION NO. 5	5		AUGIE SCALZITTI		3,325	30.84%
UDY HANSON	4,088	63.75%	JAMES SLY		2,383	22.11%
DEREK WIBACK	2,325	36.25%		Total	10,780	
Total	6,413					
ORTH COUNTY FIRE PROTECTION DI	CTDICT		PALOMAR HEALTH SYSTEM MEMBER, BOARD OF DIRECTORS DIVISION NO. 2			
MEMBER, BOARD OF DIRECTORS DIVIS	SION NO. 1		THERESA "TERRY" COR	RALES	10,585	38.39%
OAVID M. KENNEDY	2.326	90.26%	VICKI F. GROVE		9,665	35.05%
EE J DE MEO	251	9.74%	TOM KUMURA		7,323	26.56%
Total	2,577	0.1770		Total	27,573	
NINENHAINI MIINICIDAL MATED DIOTE			PALOMAR HEALTH SYS DIRECTORS DIVISION N		OARD OF	
	SION NO. 4					
MEMBER, BOARD OF DIRECTORS DIVIS		59.00%	JEFF GRIFFITH	Marin Indiana de la Companya de la C	27,651	82.13%
DLIVENHAIN MUNICIPAL WATER DISTR MEMBER, BOARD OF DIRECTORS DIVIS KRISTIE BRUCE-LANE ROBERT MAX KEPHART II	4,171 2,899	59.00% 41.00%	JEFF GRIFFITH DUNCAN FANE		27,651 6,015	82.13% 17.87%

County of San Diego County of San Diego Presidential General Election

November 3, 2020 Official Results (San Diogo Portion

Official Results	(San Diego Portion Only	/)

RAINBOW MUNICIPAL WATER DISTRICT BOARD OF DIRECTORS DIVISION NO. 1	MEMBER,	.*	RINCON DEL DIABLO MUNICIPAL WA' MEMBER, BOARD OF DIRECTORS DIV	TER DISTRICT	
PAM MOSS	1,204	52.30%	INKI KIM WELCH	4,680	54.20%
JULIE JOHNSON	1,098	47.70%	DIANA TOWNE	3,954	45.80%
Total	2,302		Total	8,634	45.60%
RAINBOW MUNICIPAL WATER DISTRICT I BOARD OF DIRECTORS DIVISION NO. 5	MEMBER,	¥	SANTA FE IRRIGATION DISTRICT MEN OF DIRECTORS DIVISION NO. 2	MBER, BOARD	
MICHAEL P. MACK	1,123	56.43%	DANA FRIEHAUF	4.250	25.050
KATHLEEN MCSORLEY	867	43.57%	DAVID G. PETREE	1,352	65.95%
Total	1,990	15151.45	Total	698 2,050	34.05%
RAMONA COMMUNITY PLANNING AREA M PLANNING GROUP	MEMBER,		SOUTH BAY IRRIGATION DISTRICT MI BOARD OF DIRECTORS DIVISION NO.	EMBER,	
Vote For 8			PAULINA MARTINEZ-PEREZ		70.000/
DAN SUMMERS	11,310	13.92%	JOSÉ F. CERDA	6,120	70.90%
DEBRA FOSTER	9,693	11.93%	Total	2,512	29.10%
MICHELLE M. RAINS	8,477	10.43%	Total	8,632	
TORRY BREAN	8,310	10.23%	SOUTH BAY IRRIGATION DISTRICT ME	MDED	
ANDREW CHARLES SIMMONS	8,014	9.86%	BOARD OF DIRECTORS DIVISION NO.	5	
CASEY LYNCH	7,421	9.13%	JOSIE L. CALDERON SCOTT	6,487	59.25%
MATT RAINS	6,649	8.18%	ERNESTO LEYVAS ZAMUDIO	4,462	40.75%
PAUL ALDRIK STYKEL	6,056	7.45%	Total	10,949	10.1070
MAYA PHILLIPS	5,937	7.31%		10,010	
JAMES M. COOPER	4,975	6.12%	TRI-CITY HEALTHCARE MEMBER, BOA	RD OF	
DWIGHT WEBSTER	4,408	5.43%	DIRECTORS DIVISION NO. 1		
Total	81,250	0.4070	ADELA IRMA SANCHEZ	13,056	50.06%
RAMONA MUNICIPAL WATER DISTRICT M	733-03-750 - 00059-00075-53		JIMMY "JIM" BURLEW	8,644	33.15%
BOARD OF DIRECTORS DIVISION NO. 3	EMOEIT,		COLLEEN C O'HARRA	4,379	16.79%
THOMAS ACE	1,766	51.64%	Total	26,079	
REX ALLEN SCHILDHOUSE	1,654	48.36%			
Total	3,420		TRI-CITY HEALTHCARE MEMBER, BOA DIRECTORS DIVISION NO. 3	RD OF	
RANCHO SANTA FE COMMUNITY SERVICE	-s		GIGI GLEASON	18,017	74.63%
DISTRICT MEMBER, BOARD OF DIRECTOR	RS		ROBERT LEE MOTSINGER	6,126	25.37%
Vote For 2			Total	24,143	
DEBORAH A. PLUMMER	2,812	43.75%			
JOHN SALAZAR	1,834	28.53%	TRI-CITY HEALTHCARE MEMBER, BOA	RD OF	
DOUGLAS WILLIAM MOUL	1,782	27.72%	DIRECTORS DIVISION NO. 5		
Total	6,428		LEIGH ANNE M. GRASS	17,659	73.70%
			SAVANNAH ROSE STRUNK	6,301	26.30%
RANCHO SANTA FE FIRE PROTECTION DI MEMBER, BOARD OF DIRECTORS	STRICT		Total	23,960	
Vote For 3			TRI-CITY HEALTHCARE MEMBER, BOA	RD OF	
NANCY HILLGREN	10,099	28.27%	DIRECTORS DIVISION NO. 7		
JIM ASHCRAFT	9,952	27.86%	NINA CHAYA	18,976	67.30%
RANDALL MALIN	7,943	22.23%	DEBORAH SHERI VIETOR	6,611	23.45%
EILEEN T. ROBARGE	7,729	21.64%	ALLEN J MANZANO	2,609	9.25%

November 3, 2020

VALLECITOS WATER DISTRICT MEN OF DIRECTORS DIVISION NO. 5	MBER, BOARD		PROP 17 Restore	es Right to Vote After C	ompletion of	
TIFFANY BOYD-HODGSON	6,336	59.15%	YES		005.100	
HAL MARTIN	3,946	36.84%	NO		895,460	57.19
MATTHEW "MATT" CORRALES	429	4.01%	1,0	T-4-1	670,208	42.819
Total	10,711	1310TL/SOT(27)		Total	1,565,668	
VALLEY CENTER PARKS AND RECRE	EATION		PROP 18 Amends	CA Constitution Votin	g Age.	
MEMBER, BOARD OF DIRECTORS	EATION		NO		918,822	58.439
Vote For 2			YES		653,748	41.579
GINA ROBERTS	5,073	37.35%		Total	1,572,570	
CAROL DALE JOHNSON	4,122	30.35%				
ERIC M JOCKINSEN	2,674	19.69%	PROP 19 Change	s Certain Property Tax	Rules.	
RACHEL P DOVE	1,713	12.61%	YES		812,945	53.13%
Total	13,582	12.0170	NO		717,227	46.87%
VALLEY CENTER FIRE PROTECTION MEMBER, BOARD OF DIRECTORS				Total	1,530,172	10.07 %
Vote For 2			PROP 20 Restricts	s Parole for Non-Violen	Offenders	
MICHAEL W. O'CONNOR	5,521	39.39%	NO	T BIOLE TO TAUTI-VIOLETT		
GINA ROBERTS	3,534	25.21%	YES		943,854	62.06%
JIM WOLD	3,346	23.87%	123		576,929	37.94%
CAROL DALE JOHNSON	1,617	11.54%		Total	1,520,783	
Total	14,018	11.54%	DDOD 64 F			
VISTA FIRE PROTECTION DISTRICT N BOARD OF DIRECTORS			Enact Rent Control	Local Governments' A l on Residential Proper	uthority to ly.	
Vote For 3		- Comment	NO		957,116	62.14%
DANIEL TREVINO GOMEZ	T 0 / 0		YES		583,099	37.86%
ROBERT FOUGNER	5,349	33.64%		Total	1,540,215	
JOHN PLOETZ	4,424	27.83%				
ELAINE A. PRICE	3,020	18.99%	PROP 22 Exempts	App-Based Transporta	tion and	
JEROME M. HILL	1,765	11.10%	to Certain Drivers.	s From Providing Empl	oyee Benefits	
	1,341	8.43%	YES		999,263	64.19%
Total	15,899		NO		557,394	5555 575 57
PROP 14 Authorizes Bonds Continuing S Research.	item Cell			Total	19 10000000	35.81%
YES	814,240	50 500/		Total	1,556,657	
NO	18 61	52.59%	PROP 23 Establish	es State Requirements	for Kidney	
Total	734,020	47.41%	Dialysis Clinics.	es otate requirements	ior Klaney	
Total	1,548,260		NO		980,341	63.76%
PROP 15 Funding Public Schla, Comm. C	N=11		YES		557.301	36.24%
PROP 15 Funding Public Schls, Comm. C Local Gov't Svcs. by Changing Tax Assmi and Ind. Property.	nt. of Comml.			Total	1,537,642	30.24 /6
NO	879,610	55.94%	DDODOLA			
YES	692,690		CHARLES AND ADDRESS OF THE PARTY OF THE PART	Consumer Privacy Laws	5.	
Total		44.06%	YES		871,707	57.28%
Total	1,572,300		NO		650,103	42.72%
PROP 16 Allows Diversity as a Factor in F	Public			Total	1,521,810	
Employment, Education and Contracting D	Decisions 930,157	60.0004	PROP 25 Referendu	um on Law That Replac	ed Money	
YES		60.06%	Ball With System Ba	sed on Public Safety a	nd Flight Risk.	
	618,452	39.94%	NO	anamous a	869,768	57.40%
Total	1,548,609		YES		645,574	42.60%
				Total	1,515,342	

November 3, 2020

YES	for Affordable Housing.	060 ==:		Cannabis Tax.			
NO		366,723	57.55%	YES		8,439	71.89
140	~	270,554	42.45%	NO		3,299	28.11
	Total	637,277			Total	11,738	
MEASURE B-CITY Amendments Estat Practices.	OF SAN DIEGO Charte blishing Commission on	er Police		MEASURE K-CIT	OF OCEANSIDE Estat	olishing Term	
YES		468,051	74.60%	YES		67,203	82.139
NO		159,365	25.40%	NO		14,626	17.879
	Total	627,416	20.4070		Total	81,829	
MEASURE E-CITY Height Limit In Midv	OF SAN DIEGO Remoway-Pacific Hwy. Comm	ving 30-Foot unity Plan		Referendum.	OF OCEANSIDE North	River Farms	
Area.				NO		56,782	67.22%
YES		350,855	56.56%	YES		27,687	32.78%
NO		269,435	43.44%		Total	84,469	
	Total	620,290					
0				MEASURE M-CITY Tax.	OF OCEANSIDE Cann	abis Business	
MEASURE C-SAN Amendment: Distric	DIEGO UN SCLH Chart ct-Only Elections for Sch	er eal Deced		YES		54.540	01.700
Members.	a-Only Elections for Sch	ooi Board		NO		51,548	61.78%
YES	*	308,270	69.39%	110	Total	31,887	38.22%
NO	*	135,965	30.61%		Total	83,435	
	Total	444,235	00.0170	MEASURE DOING	05.5014/41/51 =		
	7000	444,255		Specific Plan.	OF POWAY The Farm	n Poway	
MEASURE D-SAN	DIEGO UN SCLH Chart	er		YES		17,483	62.11%
Amendment: Proce	dures to Remove Schoo	l Board		NO		10,664	37.89%
Members.					Total	28,147	37.09%
YES		384,536	85.65%		10141	20,147	82
NO		64,416	14.35%	MEASURE N-CITY	OF SANTEE General P	lan	
	Total	448,952		Protection Initiative.	OF OARTEL General P	idii	
				YES		15,720	51.49%
MEASURE G-CITY Compensation.	OF CARLSBAD City Co	uncil		NO		14,812	48.51%
/ES					Total	30,532	
		51,176	77.61%			,	
10	20 % %	14,761	22.39%	MEASURE Q-CITY	OF SANTEE Term Limit	s - Three-	
	Total	65,937		Term Lifetime Limit.		1111.00	
THE PARTY SERVICES	12.42.4.100.11.100.11			YES		19,269	64.01%
MEASURE H-CITY	OF ENCINITAS Adopt A Dis Activities Involving Re	uthorizing		NO		10,832	35.99%
ES	ois Activities involving Re				Total	30,101	
10		19,962	51.13%				
10		19,077	48.87%	MEASURE R-CITY	OF SANTEE Term Limit	s - Three-	
	Total	39,039		Term Council Memb	er Limit / Two-Term May	oral Limit.	
				YES		20,235	67.45%
Beach Emergency	OF IMPERIAL BEACH Im Response/Vital Services i	perial		NO		9,765	32.55%
ES Energency R	capunacivital aervices i				Total	30,000	
10		7,273	70.22%			•	
J		3,084	29.78%				
	Total	10,357					

November 3, 2020

Official Results (San Diego Portion Only)

MEASURE S-CITY OF Amend Municipal Cod Businesses.	F SOLANA BEACH F e Regarding Cannab	Proposed Ord. ois	
NO		5,276	61.77%
YES		3,265	38.23%
	Total	8,541	
MEASURE T-CAJON Bond Measure.	VALLEY UN SCHL	55 Percent	
BONDS - YES		36,822	53.27%
BONDS - NO		32,295	46.73%
	Total	69,117	
MEASURE U-DEHES/ Measure.	A ELEM SCHL 55 Pe	ercent Bond	
BONDS - NO		814	62.33%
BONDS - YES		492	37.67%
	Total	1,306	
MEASURE V-LA MESA Percent Bond Measure	A SPG VLY ELEM S	CHL 55	
BONDS - YES		42,311	63.33%
BONDS - NO		24,497	36.67%
	Total	66,808	
MEASURE W-OCEAN Percent Bond Measure	SIDE UNIFIED SCHI	_ 55	
BONDS - YES		34,514	61.18%
BONDS - NO		21,898	38.82%
	Total	56,412	
MEASURE X-SOUTH E Board Member Term Li	BAY UN ELEM SCHL	School	
YES		25,779	86.79%
NO -		3,925	13.21%
	Total	29,704	
MEASURE Y-LAKESID	E FIRE PROT 2/3 S	pecial Tax.	
NO		19,933	60.32%
YES		13,111	39.68%
	Total	33,044	
MEASURE Z-RINCON I	RANCH COMM SRV	'2/3 Special	
/ES		66	60.55%
10		43	39.45%

MEASURE AA-VALLEY CENTER FIRE PROT 2/3 Fire Protection District Emergency Response Protection Measure.

YES	The state of the s	5.986	56.56%
NO		4,598	43.44%
	Total	10.584	

Total

109

RESOLUTION NO. 2020

RESOLUTION OF THE CITY COUNCIL OF THE CITY OF NATIONAL CITY RECITING THE FACT OF THE PRESIDENTIAL GENERAL ELECTION HELD ON NOVEMBER 3, 2020, DECLARING THE RESULT AND SUCH OTHER MATTERS AS PROVIDED BY LAW

WHEREAS, a General Municipal Election was held and conducted in the City of National City, California, on Tuesday, November 3, 2020, as required by law; and

WHEREAS, notice of the election was given in time, form, and manner as provided by law; voting precincts were properly established, election officers were appointed, and in all respects the election was held and conducted and the votes were cast, received, and canvassed, and the returns made and declared in time, form, and manner as required by the provisions of the Elections Code of the State of California for the holding of elections in general law cities; and

WHEREAS, once the Registrar of Voters has canvassed the election and provided an "Official Canvass" of the returns of the City Clerk, the Council must meet and adopt a Resolution to "Declare Results" pursuant to California Elections Code 15400, incorporating the "Official Canvass" into the Resolution as "Exhibit A."

NOW, THEREFORE, THE CITY COUNCIL OF THE CITY OF NATIONAL CITY, CALIFORNIA, DOES RESOLVE, DECLARE, DETERMINE, AND ORDER AS FOLLOWS:

SECTION 1.

That the names of persons voted for at the election for City Council are as follows:

JOSE RODRIGUEZ
MARCUS BUSH
LORANA DELOS SANTOS
DITAS DELOSSANTOS YAMANE
JERRY CANO
GONZALO JESUS QUINTERO
DANIEL PEREZ

That the names of persons voted for at the election for City Clerk are as follows

LUZ MOLINA JAVIER ALVARADO

That the names of persons voted for at the election for City Treasurer are as follows:

R. MITCHEL BEAUCHAMP

CITY OF	NATIONAL	CITY MEMBER	CITY COLINCII

Vote For 2			
JOSE RODRIGUEZ		7,708	26.80%
MARCUS BUSH		6,578	22.87%
LORNA DELOS SANTOS		4,319	15.02%
DITAS DELOSSANTOS Y	AMANE	3,647	12.68%
JERRY CANO		2,631	9.15%
GONZALO JESUS QUINT	ERO	2,279	7.92%
DANIEL PEREZ		1,598	5.56%
	Total	28,760	
CITY OF NATIONAL CITY	CITY CLERK		
LUZ MOLINA		9,591	55.08%
JAVIER ALVARADO		7,821	44.92%
	Total	17,412	
CITY OF NATIONAL CITY	TREASURER		
R. MITCHEL BEAUCHAM	P	15,917	100.00%
	Total	15,917	

SECTION 2. That the number of votes given at each precinct and the number of votes given in the City to each of the persons above named for the respective offices for which the persons were candidates will be listed in Exhibit "A".

SECTION 3. The City Council does declare and determine that:

JOSE RODRIGUEZ was elected as a Member of the City Council for the full term of four years; and

MARCUS BUSH was elected as a Member of the City Council for the full term of four years; and

LUZ MOLINA was elected as City Clerk for the full term of four years; and

R. MITCHEL BEAUCHAMP was elected as City Treasurer for the full term of four years; and

SECTION 4. That the City Clerk shall enter on the records of the City Council of the City, a statement of result of the election showing:

- (a) The whole number of votes cast in the City;
- (b) The names of the persons voted for;
- (c) For what office each person was voted for;
- (d) The number of votes given at each precinct to each person; and
- (e) The total number of votes given in the city to each person.

Resolution No. 2020 – Page Three

SECTION 5. That the City Clerk shall immediately make and deliver to each of the persons so elected a Certificate of Election signed by the City Clerk and authenticated; that the City Clerk shall also administer to each person elected the Oath of Office prescribed in the Constitution of the State of California, and shall have them subscribe to it and file it in the Office of the City Clerk.

Each and all of the persons so elected shall then be inducted into the respective office to which they have been elected.

SECTION 6. That the City Clerk shall certify to the passage and adoption of this Resolution and enter it into the book of original Resolutions.

PASSED and ADOPTED this 15th day of December, 2020

ATTEST:	Alejandra Sotelo-Solis, Mayor
Michael R. Dalla, City Clerk	
APPROVED AS TO FORM:	
Charles E. Bell Jr., City Attorney	



MICHAEL VU Registrar of Voters

REGISTRAR OF VOTERS

CYNTHIA L. PAES

Assistant Registrar of Voters

County Operations Center Campus 5600 Overland Avenue. Suite 100, San Diego, California 92123-1266

Telephone: (858) 565-5800 Toil-free: 1 (800) 696-0136 TDD: (858) 694-3441 Facsimile: (858) 694-2955 Web Address. <u>www.sdvote.com</u>

December 3, 2020

TO:

Andrew Potter

Clerk of the Board of Supervisors

FROM:

Michael Vu

Registrar of Voters

PRESIDENTIAL GENERAL ELECTION NOVEMBER 3, 2020 ELECTION CERTIFICATION

Enclosed are the certification documents for the following election:

Jurisdiction:

Presidential General Election

Election Date: November 3, 2020

Please contact my staff at (858) 505-7210 if you have any questions regarding this matter.

Enclosures (2)

Supervisor Greg Cox, Chair

Supervisor Jim Desmond, Vice Chair

Supervisor Dianne Jacob

Supervisor Kristin Gaspar

Supervisor Nathan Fletcher

Helen N. Robbins-Meyer, Chief Administrative Officer

Ebony Shelton, General Manager, Finance & General Government Group

County Office of Education

c: Continued

Incorporated Cities:

Carlsbad

Chula Vista

Coronado

Del Mar

El Cajon

Encinitas

Elicilitas

Escondido

Imperial Beach

La Mesa

Lemon Grove

National City

Oceanside

Poway

San Diego

San Marcos

Santee

Solana Beach

Vista

School Districts:

Cajon Valley Union

Dehesa

La Mesa-Spring Valley

Oceanside Unified

South Bay Union

Special Districts:

Lakeside Fire Protection

Rincon Ranch Community Services

Valley Center Fire Protection

CERTIFICATION OF COUNTY CLERK/REGISTRAR OF VOTERS OF THE RESULTS OF THE CANVASS OF THE NOVEMBER 3, 2020, GENERAL ELECTION

STATE OF CALIFORNIA ss.
COUNTY OF SAN DIEGO
I, L. MICHAEL VU , County Clerk/Registrar of Voters of County of SAN DIEGO , do hereby certify that, in pursuance of the provisions of Elections Code section 15300, et seq., I did canvass the results of the votes cast in the General Election held in said County on November 3, 2020, for measures and contests that were submitted to the vote of the voters, and that the Statement of Votes Cast, to which this certificate is attached is full, true, and correct.
I hereby set my hand and official seal this 3 day of DECEMBER, 2020, at the County of SAN DIEGO
Pounty Clerk/Registrar of Voters County of SAN DIEGO State of California

Canvass Certification of Elections Official (11/2020)

November 3, 2020

DEM - SARA JACOBS 199,244 55,50%		Registered Turnout UNITED STATES REPRESENTATIVE 53RD DISTRICT				
Mail	Total Pagistration and Turnout	Voters	1 607 750	DEM - SARA JACOBS	199,244	59.50%
Polis	2000 2000	1,949,073	As 18.4393 0.03705	DEM - GEORGETTE GÓMEZ	135,614	40.50%
PRESIDENT AND VICE PRESIDENT			and the second	Total	334,858	
PRESIDENT AND VICE PRESIDENT DEM - JOSEPH R. BIDEN / KAMALA D. 964,950 60.21% REP - LINDA BLANKENSHIP 171,962 33.8.2% ARRP - LINDA BLANKENSHIP TOTAL 508,419 TOTAL 508,419 REP - DONALD J. TRUMP / MICHAEL R. 600.094 37.46% REP - DONALD J. TRUMP / MICHAEL R. 600.094 37.46% REP - DONALD J. TRUMP / MICHAEL R. 600.094 37.46% REP - BRANDY VOEPEL 124,111 59.23% AURIL COLOR 20.000	Foils		189,593	STATE SENATOR SSTUDIOTOIST		
DEM - JOSEPH R. BIDEN / KAMALA D. 964,650 60.21% REP - LINDA BLANKENSHIP 171,952 33,82% HARRIS REP - DONALD J. TRUMP / MICHAEL R. 600,094 37,46% PENCE Total 508,419 PENCE SEP - DONALD J. TRUMP / MICHAEL R. 600,094 37,46% PENCE SEP - DONALD J. TRUMP / MICHAEL R. 600,094 37,46% PENCE Total 508,419 PENCE SEP - REP - RANDY VOEPEL 124,111 59,23% REP - RANDY VOEPEL 124,111 59,23% REP - RANDY VOEPEL 124,111 59,23% NICOLE WALKER DEM - LIZ "ELIZABETH" LAVERTU 85,435 40,77% DEM - KAREN "KATE" SCHWARTZ 81,210 47,11% DEM - TASHA BOLERNER HORVATH 132,686 55,62% REP - DEM - MIKE LEVIN 160,496 56,47% DEM - TASHA BOLERNER HORVATH 132,686 55,62% REP - BRIAN MARYOTT 123,734 43,53% DEM - SARAH BOLERNER HORVATH 132,686 55,62% REP - BRIAN MARYOTT 132,734 43,53% DEM - SARAH DAVIS 81,635 16,636 MEMBER OF THE STATE ASSEMBLY 76TH DISTRICT DEM - SARAH DAVIS 81,636 55,76% DEM - SARAH DAVIS 81,636 56,19% DEM - SARAH DAVI	PRESIDENT AND VICE PRESIDENT					
HARRIS REP - DONALD J. TRUMP / MICHAEL R. 600,094 PENCE LIB - JO JORGENSEN I / JEREMY 21,386 1.33% MEMBER OF THE STATE ASSEMBLY 71ST DISTRICT SPIKE** COMEN GRN - HOWE HAWKINS / ANGELA 7.421 0.46% PENCE LIB - JO JORGENSEN I / JEREMY 21,386 1.33% MEMBER OF THE STATE ASSEMBLY 71ST DISTRICT GRN - HOWE HAWKINS / ANGELA 7.421 0.46% PEN - REP - RANDY VOEPEL 124,111 59,23% 10,77% AI - ROQUE *ROCK** DE LA FUENTE 5,302 0.33% DEM - LIZ *ELIZABETH* LAVERTU 85,435 40,77% AI - ROQUE *ROCK** DE LA FUENTE 5,302 0.33% DEM - LIZ *ELIZABETH* LAVERTU 85,435 40,77% AI - ROQUE *ROCK** DE LA FUENTE 5,302 0.33% DEM - LIZ *ELIZABETH* LAVERTU 85,435 40,77% AI - ROQUE *ROCK** DE LA FUENTE 5,302 0.33% DEM - LIZ *ELIZABETH* LAVERTU 85,435 40,77% AI - ROQUE *ROCK** DE LA FUENTE 5,302 0.33% DEM - LIZ *ELIZABETH* LAVERTU 85,435 40,77% AI - ROQUE *ROCK** DE LA FUENTE 5,302 0.33% DEM - LIZ *ELIZABETH* LAVERTU 85,435 40,77% AI - RODUE *ROCK** DE LA FUENTE 5,302 0.33% DEM - LIZ *ELIZABETH* LAVERTU 85,435 40,77% AI - RODUE *ROCK** DE LA FUENTE 5,302 0.33% DEM - REP - MARIN AND ROKE 5,302 0.33% DEM - REP - MARIN AND ROKE 5,303 0.00% DEM - RAREN *KATE** SCHWARTZ 81,210 47,11% DEM - REP - MARIN AND ROKE 5,436 0.00% DEM - RAREN *KATE** SCHWARTZ 81,210 47,11% DEM - TASHA BOCEN RER HORWATH 132,688 55,62% REP - BRIAN MARYOTT 123,734 43,53% DEM - REP - MELANIE BURKHOLDER 105,655 44,38% DEM - REP - BRIAN MARYOTT 123,734 43,53% DEM - AMMAR CAMPA-NAJJAR 147,996 45,35% REP - JUNE YANG CUTTER 118,396 44,22% REP - DARRELL ISSA 171,636 53,70% DEM - AMMAR CAMPA-NAJJAR 147,996 45,30% DEM - SARAH DAVIS 96,496 43,91% DEM - SA	Market and the second s	064.650	60.210/			
REP - DONALD J. TRUMP / MICHAEL R. 600,094 37.46% PENNEC LIB - JO JORGENSEN / JEREMY 21,386 1.33% MEMBER OF THE STATE ASSEMBLY 71ST DISTRICT RGN - HOWRE HAWKINS / ANGELA 7,421 0.46% REP - RANDY VOEPEL 124,111 59,23% AL - ROQUE "ROCKY" DE LA FUENTE 5,302 0.33% Total 209,546 REP - RANDY VOEREL 124,111 59,23% 40,77% AL - ROQUE "ROCKY" DE LA FUENTE 5,302 0.33% Total 209,546 REP - GLORIA LA RIVA / SUNIL 2,869 0.18% MEMBER OF THE STATE ASSEMBLY 75TH DISTRICT REP - GLORIA LA RIVA / SUNIL 2,869 0.18% MEMBER OF THE STATE ASSEMBLY 75TH DISTRICT REP - GLORIA LA RIVA / SUNIL 2,869 0.18% MEMBER OF THE STATE ASSEMBLY 75TH DISTRICT REP - GLORIA LA RIVA / SUNIL 2,869 0.18% MEMBER OF THE STATE ASSEMBLY 75TH DISTRICT REP - GLORIA LA RIVA / SUNIL 2,869 0.18% MEMBER OF THE STATE ASSEMBLY 75TH DISTRICT REP - GLORIA LA RIVA / SUNIL 2,869 0.18% MEMBER OF THE STATE ASSEMBLY 75TH DISTRICT REP - MARIE WALDRON 91,181 52,89% MARK Charles / Adrian Wallace 51 0.00% MEMBER OF THE STATE ASSEMBLY 75TH DISTRICT REP - MELANIB BURKHOLDER 105,655 44,38% DEM - TASHA BOERNER HORVATH 122,898 55,62% REP - MELANIB BURKHOLDER 105,855 44,38% REP - BRIAN MARYOTT 123,734 43,53% REP - BRIAN MARYOTT 123,734 43,53% REP - BRIAN MARYOTT 123,734 43,53% REP - DARRELL ISSA 171,636 53,70% REP - DARRELL ISSA 171,636 53,70% REP - DARRELL ISSA 171,636 46,30% REP - JUNE YANG CUTTER 118,396 44,22% REP - JUNE YANG CUTTER 118,396 44,22% REP - JUNE YANG CUTTER 118,396 44,22% REP - JUNE YANG CUTTER 118,396 43,81% REP - JUNE YANG CUTTER 114,994 65,38% REP - JUNE WARD 123,755 56,19% REP - JUNE WARD 123,755 56,19% REP - JUNE WARD 124,591 124,691 124,691 REP - JUNE WARD 124,591 124,691 124,691 REP - JU		904,050	00.21%			33.82%
SPIKE* COHEN CANDIEGO PORTION ONLY)		600,094	37.46%		L.5*- * * * 2542	
NOICLE WALKERN NAME 7.42		21,386	1.33%	(SAN DIEGO PORTION ONLY)	ST DISTRICT	en-constygg/wg/damen-amenia
Al - ROQUE "ROCKY" DE LA FUENTE GUERRA KANYE OMARI WEST PF - GLORIA LA RIVA SUNIL FREEMAN REP - MARIE WALDRON 91,811 52,89% REP - MARIE WALDRON 91,811 172,391 70 70 70 70 70 70 70 7	GRN - HOWIE HAWKINS / ANGELA	7,421	0.46%	REP - RANDY VOEPEL	124,111	59.23%
SUBRA KANYE OMARI WEST PF - GLORIA LA RIVA / SUNIL 2,869 0.18% MEMBER OF THE STATE ASSEMBLY 75TH DISTRICT (SAN DIEGO PORTION ONLY) FREEMAN PS - MARIE WALDRON 91,181 52,89% DEM - KAREN "KATE" SCHWARTZ 81,210 47,11% DEM - KAREN "KATE" SCHWARTZ 81,210 A7,11% A7,81% DEM - MEMBER OF THE STATE ASSEMBLY 77TH DISTRICT DEM - SARAH DAVIS DEM - SHIRLEY N. WEBER 17,994 65,38% REP - JOHN MOORE 78,367				DEM - LIZ "ELIZABETH" LAVERTU	85,435	40.77%
Price Pric		5,302	0.33%	Total	209,546	
Brian Carroll / Amar Patel 275 0.02% REP - MARIE WALDRON 91,181 52.89% Mark Charles / Adrian Wallace 51 0.00% DEM - KAREN "KATE" SCHWARTZ 81,210 47.11% Jesse Ventura / Cynthia McKinney 49 0.00% MEMBER OF THE STATE ASSEMBLY 76TH DISTRICT 70tal 172,391 Joseph Kishore / Norissa Santa Cruz 30 0.00% MEMBER OF THE STATE ASSEMBLY 76TH DISTRICT 70tal 182,698 55,62% UNITED STATES REPRESENTATIVE 49TH DISTRICT (SAN DIEGO PORTION ONLY) 160,496 56,47% MEMBER OF THE STATE ASSEMBLY 76TH DISTRICT 283,653 44,38% LUNITED STATES REPRESENTATIVE 50TH DISTRICT (SAN DIEGO PORTION ONLY) 160,496 56,47% MEMBER OF THE STATE ASSEMBLY 77TH DISTRICT 183,966 44,22% LUNITED STATES REPRESENTATIVE 50TH DISTRICT (SAN DIEGO PORTION ONLY) 70tal 319,602 MEMBER OF THE STATE ASSEMBLY 78TH DISTRICT 183,960 44,22% LUNITED STATES REPRESENTATIVE 51ST DISTRICT (SAN DIEGO PORTION ONLY) MEMBER OF THE STATE ASSEMBLY 78TH DISTRICT DEM - SARAH DAVIS 96,486 43,81% UNITED STATES REPRESENTATIVE 51ST DISTRICT (SAN DIEGO PORTION ONLY) 56,754 30,27%		2,869	0.18%		TH DISTRICT	
DEM - KAREN "KAREN "KAREN "SCHWARTZ \$1,210 47.11% Jesse Ventura / Cynthia McKinney 49 0.00% 0.00% Joseph Kishore / Norissa Santa Cruz 30 0.00% Brock Pierce / Karla Ballard 16 0.00% 16 0.00% Total 1,602,143 0.00% 0.00% DEM - KAREN "KAREN "KAREN "SCHWARTZ 81,210 47.11% Joseph Kishore / Norissa Santa Cruz 30 0.00% Brock Pierce / Karla Ballard 16 0.00% 0.00% Total 1,602,143 0.00% DEM - TASHA BOERNER HORVATH 132,688 55,62% REP - MELANIE BURKHOLDER 105,855 44.38% REP - BRIAN MARYOTT 123,734 43,53% REP - BRIAN MARYOTT 123,734 43,53% UNITED STATES REPRESENTATIVE 50TH DISTRICT 0.00% 0.00% Sem - SUNTE STATES REPRESENTATIVE 50TH DISTRICT 0.00% 0.00% Sem - June Yang Cutter 118,396 44.22% CSAN DIEGO PORTION ONLY) 0.00% 0.00% Total 319,602 0.00% DEM - AMMAR CAMPA-NAJJAR 147,966 46.30% 0.00% Sem - JUAN C. VARGAS 130,728 69,73% REP - JUAN M HIDALGO, JR 56,754 30.27% Total 187,482 0.00% Total 187,482 0.00% DEM - SCOTT PETERS 244,145 61,58% REP - JUM DEBELLO 152,350 38,42% Total 396,495 0.00% Total 396,495 0.00% Total 396,495 0.00% Total 396,495 0.00% DEM - LORENA GONZALEZ 121,661 71.54% REP - JOHN J. VOGEL 48,390 28,46% DEM - LORENA GONZALEZ 121,661 71.54% REP - JOHN J. VOGEL 48,390 28,46% DEM - LORENA GONZALEZ 121,661 71.54% REP - JOHN J. VOGEL 48,390 28,46% DEM - LORENA GONZALEZ 121,661 71.54% REP - JOHN J. VOGEL 48,390 28,46% DEM - LORENA GONZALEZ 121,661 71.54% REP - JOHN J. VOGEL 48,390 28,46%	Brian Carroll / Amar Patel	275	0.02%	REP - MARIE WALDRON	91,181	52.89%
	Mark Charles / Adrian Wallace	51	0.00%	DEM - KAREN "KATE" SCHWARTZ		47.11%
Sepan Kishare / Norissa Santa Cruz 30 0.00% 16 0.00% 0.00% 16 0.00%	Jesse Ventura / Cynthia McKinney	49	0.00%	Total		
Total 1,602,143 DEM - TASHA BOERNER HORVATH 132,688 55,62% CSAN DIEGO PORTION ONLY) DEM - MIKE LEVIN 160,496 56,47% Total 238,543 DEM - MIKE LEVIN Total 238,543 DEM - MIKE LEVIN Total 284,230 DEM - BRIAN MARYOTT 123,734 43,53% Total 284,230 DEM - BRIAN MAIRNSCHEIN 149,367 55,78% DEM - BRIAN MAIRNSCHEIN 149,367 55,78% DEM - BRIAN MAIRNSCHEIN 149,367 55,78% DEM - AMMAR CAMPA-NAJJAR 147,966 46,30% DEM - CHRIS WARD 123,755 56,19% DEM - CHRIS WARD 123,755 56,19% DEM - SARAH DAVIS 96,486 43,81% DEM - SARAH DAVIS 96,486 43,81% DEM - SARAH DAVIS 96,486 43,81% DEM - SHIRLEY N. WEBER 147,994 55,38% REP - JUAN M HIDALGO, JR 56,754 30,27% DEM - SHIRLEY N. WEBER 147,994 55,38% REP - JUAN M HIDALGO, JR 56,754 30,27% DEM - SHIRLEY N. WEBER 147,994 55,38% REP - JUAN M HIDALGO 152,350 38,42% DEM - LORENA GONZALEZ 121,661 71,54% REP - JUHN J. VOGEL 48,390 28,46% R	Joseph Kishore / Norlssa Santa Cruz	30	0.00%			
DEM - TASHA BOERNER HORVATH 132,688 55.62% REP - MELANIE BURKHOLDER 105,855 44.38% DEM - MIKE LEVIN 160,496 238,543 Total 234,230 MEMBER OF THE STATE ASSEMBLY 77TH DISTRICT (SAN DIEGO PORTION ONLY) Total 267,763 DEM - BRIAN MARRYOTT 123,734 43.53% UNITED STATES REPRESENTATIVE 50TH DISTRICT (SAN DIEGO PORTION ONLY) Total 267,763 DEM - AMMAR CAMPA-NAJJAR 147,966 46.30% MEMBER OF THE STATE ASSEMBLY 78TH DISTRICT (SAN DIEGO PORTION ONLY) DEM - CHRIS WARD 123,755 56.19% DEM - JUAN C. VARGAS 130,728 69,73% REP - JUAN M HIDALGO, JR 56,754 30.27% DEM - JUAN C. VARGAS 130,728 69,73% REP - JUAN M HIDALGO, JR 56,754 30.27% Total 187,482 Total 187,482 Total 226,361 UNITED STATES REPRESENTATIVE 52ND DISTRICT DEM - SCOTT PETERS 244,145 61.58% REP - JUN M OBBELLO 152,350 38.42% Total 396,495 Total 396,495 REP - JOHN J. VOGEL 48,390 28.46% DEM - LORENA GONZALEZ 121,661 71.54% REP - JOHN J. VOGEL 48,390 28.46% DEM - LORENA GONZALEZ 121,661 71.54% REP - JOHN J. VOGEL 48,390 28.46% DEM - LORENA GONZALEZ 121,661 71.54% REP - JOHN J. VOGEL 48,390 28.46% DEM - LORENA GONZALEZ 121,661 71.54% REP - JOHN J. VOGEL 48,390 28.46% DEM - LORENA GONZALEZ 121,661 71.54% REP - JOHN J. VOGEL 48,390 28.46% DEM - LORENA GONZALEZ 121,661 71.54% REP - JOHN J. VOGEL 48,390 28.46% DEM - LORENA GONZALEZ 121,661 71.54% REP - JOHN J. VOGEL 48,390 28.46% DEM - LORENA GONZALEZ 121,661 71.54% REP - JOHN J. VOGEL 48,390 28.46% DEM - LORENA GONZALEZ 121,661 71.54% REP - JOHN J. VOGEL 48,390 28.46% DEM - LORENA GONZALEZ 121,661 71.54% REP - JOHN J. VOGEL 48,390 28.46% DEM - LORENA GONZALEZ 121,661 71.54% REP - JOHN J. VOGEL 48,390 28.46% DEM - LORENA GONZALEZ 121,661 71.54% REP - JOHN J. VOGEL 48,390 28.46% DEM - LORENA GONZALEZ 121,661 71.5	Brock Pierce / Karla Ballard	16	0.00%	MEMBER OF THE STATE ASSEMBLY 76	TH DISTRICT	
Name	Total	1,602,143		DEM - TASHA BOERNER HORVATH	132 688	55 62%
Total 238,543					AND COLUMN TO THE PARTY OF THE	
NUMBER OF THE STATE ASSEMBLY 77TH DISTRICT		100 100	50 4704		\$100.000 E PENNESS	44.0070
MEMBER OF THE STATE ASSEMBLY 77TH DISTRICT		20		10.01	200,040	
DEM - BRIAN MAIENSCHEIN 149,367 55.78%		53	43.53%	MEMBER OF THE STATE ASSEMBLY 77	TH DISTRICT	
NUMBER OF THE STATE ASSEMBLY 78TH DISTRICT (SAN DIEGO PORTION ONLY) Total 267,763 267,763 Total 267,763	iotai	284,230				55 799/
Total 267,763	LINUTED OTATEO DEDDEOCNITATIVE CO.	LIDIOTRICT			600000000000	
REP - DARRELL ISSA		HDISTRICT			5	44.2270
DEM - AMMAR CAMPA-NAJJAR 147,966 46.30% MEMBER OF THE STATE ASSEMBLY 78TH DISTRICT DEM - CHRIS WARD 123,755 56.19% DEM - SARAH DAVIS 96,486 43.81% UNITED STATES REPRESENTATIVE 51ST DISTRICT Total 220,241 220,241	Language Company of the Company of t	171.636	53.70%	Total	201,103	
Total 319,602 DEM - CHRIS WARD 123,755 56.19%		400000-000 0 00 1 PM		MEMBER OF THE STATE ASSEMBLY 78	TH DISTRICT	
UNITED STATES REPRESENTATIVE 51ST DISTRICT (SAN DIEGO PORTION ONLY) DEM - JUAN C. VARGAS REP - JUAN M HIDALGO, JR Total 187,482 UNITED STATES REPRESENTATIVE 52ND DISTRICT DEM - SCOTT PETERS REP - JIM DEBELLO 152,350 244,145 Total 396,495 DEM - SARAH DAVIS DEM - SARAH DAVIS MEMBER OF THE STATE ASSEMBLY 79TH DISTRICT DEM - SHIRLEY N. WEBER 147,994 65.38% REP - JOHN MOORE 78,367 74.62% MEMBER OF THE STATE ASSEMBLY 80TH DISTRICT DEM - LORENA GONZALEZ REP - JOHN J. VOGEL 48,390 28.46%		ESTAVA BOS	2,412010			FC 400/
UNITED STATES REPRESENTATIVE 51ST DISTRICT (SAN DIEGO PORTION ONLY) DEM - JUAN C. VARGAS REP - JUAN M HIDALGO, JR Total 187,482 UNITED STATES REPRESENTATIVE 52ND DISTRICT DEM - SCOTT PETERS REP - JIM DEBELLO 152,350 Total 396,495 Total 220,241 MEMBER OF THE STATE ASSEMBLY 79TH DISTRICT DEM - SHIRLEY N. WEBER 147,994 65.38% REP - JOHN MOORE 78,367 34.62% MEMBER OF THE STATE ASSEMBLY 80TH DISTRICT DEM - LORENA GONZALEZ 121,661 71.54% REP - JOHN J. VOGEL 48,390 28.46%	2	0.0,002			B 5150	
CAN DIEGO PORTION ONLY DEM - JUAN C. VARGAS 130,728 69.73% REP - JUAN M HIDALGO, JR 56,754 30.27% Total 187,482 Total 187,482 Total 187,482 Total 226,361 Total 226,361 Total 226,361 Total 296,361 Total	UNITED STATES REPRESENTATIVE 515	ST DISTRICT			Additional Control of the Control of	43.81%
MEMBER OF THE STATE ASSEMBLY 79TH DISTRICT DEM - SHIRLEY N. WEBER 147,994 65.38% REP - JOHN MOORE 78,367 34.62%		or blemaer		Iotal	220,241	
Total 187,482 DEM - SHIRLEY N. WEBER 147,994 65.38% REP - JOHN MOORE 78,367 34.62%	DEM - JUAN C. VARGAS	130,728	69.73%	MEMBER OF THE STATE ASSESSMENT	TI I DIOTEIOT	
Note 187,482 REP - JOHN MOORE 78,367 34.62%	REP - JUAN M HIDALGO, JR	56,754	30.27%			
UNITED STATES REPRESENTATIVE 52ND DISTRICT Total 226,361 DEM - SCOTT PETERS 244,145 61.58% MEMBER OF THE STATE ASSEMBLY 80TH DISTRICT REP - JIM DEBELLO 152,350 38.42% DEM - LORENA GONZALEZ 121,661 71.54% REP - JOHN J. VOGEL 48,390 28.46%	Total	187,482			Andrew strong a design	
DEM - SCOTT PETERS 244,145 61.58% REP - JIM DEBELLO 152,350 38.42% Total 396,495 MEMBER OF THE STATE ASSEMBLY 80TH DISTRICT DEM - LORENA GONZALEZ 121,661 71.54% REP - JOHN J. VOGEL 48,390 28.46%				REP - JOHN MOORE	78,367	34.62%
REP - JIM DEBELLO 152,350 38.42% MEMBER OF THE STATE ASSEMBLY 80TH DISTRICT DEM - LORENA GONZALEZ 121,661 71.54% REP - JOHN J. VOGEL 48,390 28.46%	UNITED STATES REPRESENTATIVE 52N	ID DISTRICT		Total	226,361	
REP - JIM DEBELLO 152,350 38.42% MEMBER OF THE STATE ASSEMBLY 80TH DISTRICT DEM - LORENA GONZALEZ 121,661 71.54% REP - JOHN J. VOGEL 48,390 28.46%	DEM - SCOTT PETERS	244,145	61.58%			
Total 396,495 DEM - LORENA GONZALEZ 121,661 71.54% REP - JOHN J. VOGEL 48,390 28.46%	REP - JIM DEBELLO	10		MEMBER OF THE STATE ASSEMBLY 80	TH DISTRICT	·
REP - JOHN J. VOGEL 48,390 28.46%			asonusentwikideze	DEM - LORENA GONZALEZ	121,661	71.54%
Total 170,051	(L) (80 (2007) E3			REP - JOHN J. VOGEL	48,390	28.46%
				Total	170,051	

County of San Diego Presidential General Election

November 3, 2020

JUDGE OF THE SUPERIOR	COURT OFF	FICE NO. 30		PALOMAR COMMUNITY			
TIM NADER		717,788	53.06%	BOARD MEMBER TRUST	EE AREA NO. 2		
PAUL STARITA		635,097	46.94%	CHRISTIAN GARCIA		24,514	53.26%
	Total	1,352,885		NINA DEERFIELD		21,511	46.74%
					Total	46,025	
COUNTY BOARD OF EDUC	CATION 1ST	DISTRICT		B41 644 B 664 H H H H H			
GREGG ROBINSON		166,670	59.54%	PALOMAR COMMUNITY BOARD MEMBER TRUST			
MARK POWELL		113,239	40.46%	ROBERTO RODRIGUEZ		37,071	50.83%
	Total	279,909		DAVID W. VINCENT		35,866	49.17%
					Total	72,937	
COUNTY BOARD OF EDUC	CATION 2ND I	DISTRICT					
GUADALUPE GONZÁLEZ		160,426	68.15%	PALOMAR COMMUNITY			
TAMARA S. RODRIGUEZ		74,984	31.85%	BOARD MEMBER TRUST	EE AREA NO. 4		
	Total	235,410		BRIAN E. OLSON		26,015	37.72%
				JOHN SANTHOFF		22,753	32.99%
COUNTY BOARD OF EDUCATION 4TH DISTRICT			LEE DULGEROFF		16,946	24.57%	
PAULETTE DONNELLON		215,583	100.00%	EVAN KRAUSZ	60	3,253	4.72%
	Total	215,583			Total	68,967	
GROSSMONT-CUYAMACA				SAN DIEGO COMMUNITY MEMBER, BOARD OF TR			
DISTRICT GOVERNING BO AREA 3	ARD MEMBE	R TRUSTEE		BERNIE RHINERSON		264,400	65.29%
JULIE SCHORR		22,866	74.49%	DANIEL PIEDRA		140,593	34.71%
BARTOSZ "BARTEK" MURA	7/V/GKI	7,831	25.51%		Total	404,993	
BARTOOL BARTER WORK	Total	30,697	25.5170				
ODOGOMONIT OUVAMAGA		. E. S. E.		SAN DIEGO COMMUNITY MEMBER, BOARD OF TR			
GROSSMONT-CUYAMACA DISTRICT GOVERNING BO				MARY GRAHAM		289,503	71.07%
AREA 4				MIKE PALOMBA		117,824	28.93%
ELENA ADAMS		25,925	55.92%		Total	407,327	
JORDAN GASCON		20,433	44.08%				
	Total	46,358		SOUTHWESTERN COMM GOVERNING BOARD ME			
MIRACOSTA COMMUNITY	COLLEGE DI	STRICT		ROBERTO C. ALCANTAR		119,278	61.12%
GOVERNING BOARD MEM	BER TRUSTE	E AREA NO.		WILLIAM "BUD" MCLERO	Υ	75,867	38.88%
3		22.222	74.000/		Total	195,145	
JACQUELINE SIMON		20,082	71.36%				
CHRIS CHEN		8,058	28.64%	CARLSBAD UNIFIED SCH			
	Total	28,140		GOVERNING BOARD MEI 2	MBER TRUSTE	E AREA NO.	
MIDACOSTA COMMUNITY	COLLECE DI	CTDICT		ELISA WILLIAMSON		5,725	59.95%
MIRACOSTA COMMUNITY GOVERNING BOARD MEM				FRANK W. DEMING		3,825	40.05%
5				TIVE TO THE DESIGNATION	Total	9,550	40.0070
GEORGE H. MCNEIL	30//	16,236	61.36%		Total	3,000	
ANDREW JAMES REINICK	≣	10,223	38.64%	CARLSBAD UNIFIED SCH	IOOL DISTRICT		
	Total	26,459		GOVERNING BOARD MEI		E AREA NO.	
				RAY PEARSON	5	4,672	55.15%
				RHONDA GUADERRAMA		3,800	44.85%

County of San Diego Presidential General Election

November 3, 2020

HOOL DISTRIC	Т				MEMBER,	
			RICHARD BARRERA		252,241	61.08%
	3,463	22.31%	CAMILLE HARRIS		11 120000000000000000000000000000000000	38.92%
RIM	3,401	21.91%		Total	J. 700 (1986) L. 1986	
ADA	3,105	20.00%				
RS	3,041	19.59%	SAN DIEGO UNIFIED SCHOOL	DISTRICT	MEMBER.	
	2,515	16.20%				
Total	15,525		SHARON D. WHITEHURST-PA	YNE	220,480	55.73%
TED SCHOOL D			LAWANA RICHMOND		175,176	44.27%
				Total	395,656	
	2,946	53.38%	SAN MARCOS LINIFIED SCHO	OL DISTRI	СТ	
	2,573	46.62%				
Total	5,519		CARLOS ULLOA		4,205	34.50%
			JOSEPH LAI		3,455	28.35%
HOOL DISTRIC	Т		JAY ROSS		-	25.99%
OVERNING BOARD MEMBER TRUSTEE AREA NO.			LEEANNE M LEON		10.10 Turk 150 - 150 A	11.17%
P-2740			8	Total	Charles Control of Charles	
	25 200200			· otal	12,100	
	8		SAN MARCOS UNIFIED SCHO	OL DISTRI	СТ	
	2,141	15.62%	GOVERNING BOARD MEMBE	R TRUSTEE	E AREA B	
Total	13,705		SARAH AHMAD		6,025	42.40%
			BRIAN EPPERSON		5,709	40.17%
POWAY UNIFIED SCHOOL DISTRICT GOVERNING		PAMELA JEAN LINDAMOOD		2,477	17.43%	
EE AREA A				Total	14,211	
	PA 15 CLERY (1985)					
Total	8,870 22,842	38.83%				
			JAIME KATHLEEN CHAMBERI	IN	5,469	51.90%
L DISTRICT GO EE AREA E	VERNING		VICTOR GRAHAM	Takal	5,068	48.10%
	10,303	58.15%		i otai	10,537	
	7,414	41.85%				
Total	17,717					
OL DISTRICT C	OVEDNING		MARY POLITO	-	1.602	57.88%
JE DIGITAGI G	CYLIMING				700 - CODE COLORES	42.12%
				Total	5575775745458	T&. 1 & /
	11.528	39.83%			=1100	
			VISTA LINIFIED SCHOOL DIST	DICT COV	EDNING	
					-ININING	
	34	10.00%	ROSEMARY SMITHFIELD		8,250	62.46%
	2 202	10.0070				
Total	2,893	25.75.75.75.575	MATTHEW G. SIMPSON		4.958	37.54%
Total HOOL DISTRICT	28,942		MATTHEW G. SIMPSON	Total	4,958 13,208	37.54%
	28,942 MEMBER,	90-310-0000-00-00-00-00-00-00-00-00-00-00-00			13,208	37.54%
OOL DISTRICT	28,942 MEMBER, 253,894	61.66%		RICT GOVE	13,208	37.54%
HOOL DISTRICT DISTRICT A	28,942 MEMBER, 253,894 157,880	90-310-0000-00-00-00-00-00-00-00-00-00-00-00	VISTA UNIFIED SCHOOL DIST BOARD MEMBER TRUSTEE A	RICT GOVE	13,208 ERNING	37.54%
OOL DISTRICT	28,942 MEMBER, 253,894	61.66%	VISTA UNIFIED SCHOOL DIST	RICT GOVE	13,208	69.55% 30.45%
N LE LE	Total Total HOOL DISTRIC MBER TRUSTE Total L DISTRICT GO EE AREA A Total L DISTRICT GO EE AREA E	3,463 RIM 3,401 ADA 3,105 RS 3,041 2,515 Total 15,525 IED SCHOOL DISTRICT MBER TRUSTEE AREA NO. 2,946 2,573 Total 5,519 HOOL DISTRICT MBER TRUSTEE AREA NO. 7,450 4,114 2,141 Total 13,705 L DISTRICT GOVERNING EE AREA A 13,972 8,870 Total 22,842 L DISTRICT GOVERNING EE AREA E 10,303 7,414	3,463 22.31% RIM 3,401 21.91% ADA 3,105 20.00% RS 3,041 19.59% 2,515 16.20% Total 15,525 IED SCHOOL DISTRICT MBER TRUSTEE AREA NO. 2,946 53.38% 2,573 46.62% Total 5,519 HOOL DISTRICT MBER TRUSTEE AREA NO. 7,450 54.36% 4,114 30.02% 2,141 15.62% Total 13,705 L DISTRICT GOVERNING EE AREA A 13,972 61.17% 8,870 38.83% Total 22,842 L DISTRICT GOVERNING EE AREA E 10,303 58.15% 7,414 41.85% Total 17,717 DL DISTRICT GOVERNING DL DISTRICT GOVERNING EE AREA E 10,303 58.15% 7,414 41.85% Total 17,717 DL DISTRICT GOVERNING DL DISTRICT GOVERNING EE AREA E 10,303 58.15% 7,414 41.85% Total 17,717	### BOARD OF EDUCATION DIST RICHARD BARRERA 3,463 22.31% CAMILLE HARRIS RIM 3,401 21.91% ADA 3,105 20.00% RS 3,041 19.59% SAN DIEGO UNIFIED SCHOOL BOARD OF EDUCATION DIST Total 15,525 HARON D. WHITEHURST-PA LAWANA RICHMOND 2,946 53.38% SAN MARCOS UNIFIED SCHOOL BOARD OF EDUCATION DIST ###################################	### BOARD OF EDUCATION DISTRICT D RICHARD BARRERA CAMILLE HARRIS	BOARD OF EDUCATION DISTRICT D RICHARD BARRERA 252,241 RICHARD BARRERA 160,708 RIM 3,401 21,91% Total 412,949 ADA 3,105 20,00% RIM 3,401 19,59% SAN DIEGO UNIFIED SCHOOL DISTRICT MEMBER, BOARD OF EDUCATION DISTRICT E SHARON D. WHITEHURST-PAYNE 220,480 LED SCHOOL DISTRICT WIBER TRUSTEE AREA NO.

County of San Diego Presidential General Election

November 3, 2020

VISTA UNIFIED SCHOOL DISTRICT GOV BOARD MEMBER TRUSTEE AREA NO. 5	ERNING		SAN DIEGUITO UNION HIGH SCHOO GOVERNING BOARD MEMBER TRU	DL DISTRICT	
JULIE KELLY	6,778	44.80%	4	SIEE AREA NO.	
JOHN MURPHY	5,072	33.52%	MICHAEL ALLMAN	7,507	42.319
MADS NOESGAARD	3,281	21.68%	JANE LEA SMITH	7,181	40.479
Total	15,131	21.0076	AMY CATERINA	3,056	17.229
1014	10,101		Total	17,744	17.22
WARNER UNIFIED SCHOOL DISTRICT G BOARD MEMBER	OVERNING		SWEETWATER UNION HIGH SCHOO	(*)	
Vote For 3			GOVERNING BOARD MEMBER TRUS	STEE AREA NO.	
MELISSA KROGH	616	27.07%	2		
MELODY SEES	471	20.69%	ADRIAN ARANCIBIA	19,312	46.76%
GENE DOXEY	352	15.47%	CINDY LOPEZ	14,971	36.25%
TERRY L. COX	352	15.47%	SANDRA "SANDI" L. SMITH	7,016	16.99%
CAROLYN ALTO-AUDIBERT	247	10.85%	Total	41,299	
BYRON ANTHONY KLEMASKE II	238	10.46%			
Total	2,276	10.40%	ALPINE UNION SCHOOL DISTRICT OF BOARD MEMBER	OVERNING	
ESCONDIDO UNION HIGH SCHOOL DIST			Vote For 2		
GOVERNING BOARD MEMBER TRUSTER 3	E AREA NO.		TRAVIS LYON	6,530	45.119
CHRISTI KNIGHT	8,218	63.56%	JOSEPH PAUL PERRICONE	4,435	30.649
MICHELLE GOLDING	4,712	36.44%	JOHN PAUL SULLIVAN	3,511	24.25%
Total	12,930	30.4478	Total	14,476	211207
ESCONDIDO UNION HIGH SCHOOL DIST GOVERNING BOARD MEMBER TRUSTEE 4	RICT E AREA NO.		CAJON VALLEY UNION SCHOOL DIS GOVERNING BOARD MEMBER TRUS 4	TRICT STEE AREA NO.	
DANE M. WHITE	9,487	70.41%	KAREN CLARK-MEJIA	5,609	50.89%
ERIC RODARTE	2,702	20.05%	MONICA D. HINTON	5,413	49.11%
OGECHI S. OKEREKE	1,285	9.54%	Total	11,022	
Total	13,474				
GROSSMONT UNION HIGH SCHOOL DIS	•		CAJON VALLEY UNION SCHOOL DIS GOVERNING BOARD MEMBER TRUS 5	TRICT STEE AREA NO.	
GOVERNING BOARD MEMBER TRUSTEE	AREA NO.		JAMES P. MILLER JR	10,043	66.03%
2 ELVA SALINAS	05		STACIE HOOVER	5,167	33.97%
ELVA SALINAS	23,482	53.43%	Total	15,210	33.37 70
JUSTIN SLAGLE	14,114	32.11%	Iotai	10,210	
JIM STIERINGER	6,356	14.46%	CARDIFF SCHOOL DISTRICT GOVER	NING BOARD	
Total	43,952		MEMBER	NING BOARD	
SAN DIEGUITO UNION HIGH SCHOOL DIS	PTDICT		Vote For 2		
GOVERNING BOARD MEMBER TRUSTEE	AREA NO.		NANCY ORR	3,346	36.71%
			RHEA STEWART	3,341	36.66%
KATRINA YOUNG	11,154	54.73%	STEVEN G. GRIMALDI	2,115	23.21%
ESLIE SCHNEIDER	9,226	45.27%	BILLY MITCHELL SWINNEA	312	3.42%
Total	20,380		Total	9,114	

County of San Diego Presidential General Election

November 3, 2020

CHULA VISTA ELEMENTARY SCHOOL I			LA MESA-SPRING VALLEY SCHOOL D	DISTRICT	
GOVERNING BOARD MEMBER SEAT N			GOVERNING BOARD MEMBER TRUS	TEE AREA NO.	
LUCY UGARTE	50,498	38.65%	SADALI DUII EV	1.100	00.0404
ARMANDO FARIAS	36,155	27.67%	SARAH RHILEY	4,193	38.94%
FAMELA RAMOS	33,634	25.74%	EMMA TURNER	3,167	29.41%
RICHARD "RICK" VALDEZ	10,363	7.93%	ABU-BAKR AL-JAFRI	1,606	14.91%
Total	130,650		SUZANNE R FAIRMAN	966	8.97%
CHULA VISTA ELEMENTARY SCHOOL (DISTRICT		LYDIA MILICAN	837	7.77%
GOVERNING BOARD MEMBER SEAT NO			Total	10,769	
KATE BISHOP	66,229	51.01%	LA MESA-SPRING VALLEY SCHOOL D GOVERNING BOARD MEMBER TRUS	TEE AREA NO.	
DOUG WOLF	37,618	28.98%	5		
LAURIE HUMPHREY	25,977	20.01%	MINERVA MARTINEZ SCOTT	4,513	47.32%
Total	129,824		COLDON LEON OWENS SR	2,447	25.66%
			LORENA A SMITH	1,944	20.38%
DEHESA SCHOOL DISTRICT GOVERNIN	NG BOARD		TYRA FLEMING	633	6.64%
MEMBER			Total	9,537	
Vote For 2			LAKESIDE UNION SCHOOL DISTRICT	GOVERNING	
RICHARD A WHITE	409	27.05%	BOARD MEMBER		
KAREN KIRKPATRICK	376	24.87%	Vote For 2		
MARIA M SANCHEZ	372	24.60%	RHONDA L. TAYLOR	10,178	33.63%
DORIS RIVAS-BREKKE	355	23.48%	LARA HOEFER MOIR	7,577	25.03%
Total	1,512		GINNY WHITT BELL	4,446	14.69%
DEL MAR UNION SCHOOL DISTRICT GO	OVERNING		CHARLES "CHUCK" PLANTE	4,352	14.38%
BOARD MEMBER			STACY K. COBLE	3,713	12.27%
Vote For 2			Total	30,266	
ERICA HALPERN	14,139	36.86%	LEMON GROVE SCHOOL DISTRICT G	OVERNING	
GEE WAH MOK	12,730	33.19%	BOARD MEMBER		
MARIANNE GROSNER	5,963	15.55%	Vote For 2		
KYMBERLY VAN DER LINDEN	5,525	14.40%	CHERYL ROBERTSON	8,324	40.99%
Total	38,357		YAJAIRA PRECIADO	6,714	33.06%
ENCINITAS UNION SCHOOL DISTRICT (GOVERNING		BLANCA BROWN	5,268	25.94%
BOARD MEMBER			Total	20,306	
Vote For 2			1511011 0D 01 17 00 11 0 1 1 1 1 1 1 1 1 1 1 1 1 1		
MARLON A. TAYLOR	17,850	27.94%	LEMON GROVE SCHOOL DISTRICT GO BOARD MEMBER - SHORT TERM	OVERNING	
JODIE MICHELE WILLIAMS	14,580	22.82%	GREG SHIBLEY	6,938	50.03%
MATTHEW EDWARD WHEELER	12,974	20.31%	APRIL A. LEON	C 2000 (1990 1999)	
CHRISTIAN SEAN ADAMS	9,810	15.35%	Total	6,931	49.97%
ADINA SMARANDACHE	5,711	8.94%	Total	13,869	
LEONARD DIMEDIO	2,963	4.64%	NATIONAL SCHOOL DISTRICT COVER	NUNO DO ADD	
Total	63,888		NATIONAL SCHOOL DISTRICT GOVER MEMBER	INING BOARD	
ESCONDIDO UNION SCHOOL DISTRICT			Vote For 2		-
BOARD MEMBER TRUSTEE AREA NO. 3		E4.000'	MICHELLE GATES	8,617	31.85%
MARK D. OLSON	7,172	54.63%	ROCINA LIZARRAGA	5,602	20.70%
JOE MUGA	5,956	45.37%	BARBARA ANN AVALOS	5,384	19.90%
Total	13,128		ZACHARY FRANCISCO GOMEZ	4,116	15.21%
			BRIAN CLAPPER	3,338	12.34%
			Total	27,057	0 . 70
			iotai	21,001	

County of San Diego Presidential General Election

November 3, 2020

Official Results (San Diego Portion Only)

Vote For 3				3			
		0.400		TERRA LAWSON-REMER		176,594	58.12
ROSEMARIE ROHATGI JOHN TREE		2,139	25.78%	KRISTIN DIANE GASPAR		127,259	41.889
ANNETTE T ROSS		1,449	17.46%		Total	303,853	
		1,329	16.02%				
PAUL K. SEITZ		1,129	13.61%	CITY OF CARLSBAD MEN DISTRICT NO. 2	IBER, CITY CO	UNCIL	
JASON KARCHES		929 863	11.20%	KEITH BLACKBURN		9,034	54.149
CHRISTOPHER SCOTT E	OLATT	459	10.40%	LELA PANAGIDES		6,886	41.279
OTHER GOOTT E	Total	8,297	5.53%	BRIAN HIGGINS		766	4.599
SANTEE SCHOOL DISTR MEMBER SEAT NO. 2		11000			Total	16,686	4.55
DIANNE EL-HAJJ	TOTAL	13,670	48.40%	CITY OF CARLSBAD MEM	IBER CITY COI	INCII	
SARAH J. KIRK		8,944	31.66%	DISTRICT NO. 4	DEN, OH FOOI	BITOIL	
JEREMY WILEY THOMAS	S	5,632	19.94%	TERESA ACOSTA		9,989	56.749
	Total	28,246		PHIL URBINA		7,617	43.26%
					Total	17,606	
SANTEE SCHOOL DISTR	RICT GOVERNIN	G BOARD					
MEMBER SEAT NO. 4				CITY OF CHULA VISTA ME	EMBER, CITY C	OUNCIL	
ELANA LEVENS-CRAIG		20,300	73.94%	DISTRICT NO. 3 STEVE PADILLA		40.050	
JACOB P. TERENZINI	1000 1000	7,153	26.06%	HENRY A. MARTINEZ II		19,359	56.32%
	Total	27,453		TIENT A. MARTINEZ II	Total	15,016	43.68%
SOLANA BEACH SCHOO	I DISTRICT CO	VEDNINO			IUlai	34,375	
BOARD MEMBER	L DISTRICT GO	VERNING		CITY OF CHULA VISTA ME	MRER CITY C	OLINCII	
Vote For 2		PUL-0-17-2	-	DISTRICT NO. 4	IMBER, OTT O	CONOIL	
DANA KING		10,859	33.85%	ANDREA CARDENAS		12,179	52.00%
JULIE UNION		9,756	30.42%	MIKE DIAZ		11,241	48.00%
LARRY D. ROSEN		8,924	27.82%		Total	23,420	
HAIDEE THESING		2,537	7.91%				
	Total	32,076		CITY OF CORONADO MAY	OR		
SOUTH BAY UNION SCH	OOL DISTRICT	GOVERNING		RICHARD BAILEY		7,239	99.16%
BOARD MEMBER TRUST	EE AREA NO. 3			Kirk Horvath		61	0.84%
CHERYL QUINONES		2,793	60.05%		Total	7,300	
ALLAN BALUYOT		1,858	39.95%				
	Total	4,651		CITY OF CORONADO MEN	MBER, CITY CO	UNCIL	
MEMBER, BOARD OF SU	PERVISORS DIS	STRICT NO.		Vote For 2			
1				CASEY TANAKA MIKE DONOVAN		6,577	41.25%
NORA VARGAS		131,783	56.58%			4,070	25.53%
0011111100		101,133	43.42%	JOHN DUNCAN		3,600	22.58%
BEN HUESO		222 046		TIM ROHAN		1,698	10.65%
BEN HUESO	Total	232,916					
		75			Total	15,945	
MEMBER, BOARD OF SU		75			Total	15,945	
MEMBER, BOARD OF SU		75	50.05%		Total	15,945	

Total

289,924

County of San Diego Presidential General Election

November 3, 2020

CITY OF DEL MAR MEMBE	R, CITY COUN	NCIL		CITY OF ESCONDIDO MEMBER, CIT	Y COUNCIL	40
Vote For 3			Control of the Contro	DISTRICT NO. 2 - SHORT TERM	7	
TRACY MARTINEZ		1,498	20.63%	TINA INSCOE	6,638	37.83%
DANIEL J. QUIRK		1,429	19.68%	VANESSA VALENZUELA	6,033	34.38%
DAVE DRUKER		1,370	18.87%	RICK PAUL	4,875	27.78%
BOB GANS		1,070	14.74%	Total	17,546	
PHIL BLAIR		1,018	14.02%			
GLENN WARREN		875	12.05%	CITY OF ESCONDIDO MEMBER, CIT DISTRICT NO. 3	Y COUNCIL	
	Total	7,260		JOE GARCIA	4,995	39.09%
CITY OF EL CAJON MEMBE DISTRICT NO. 2	ER, CITY COU	NCIL		DONALD "DON" GREENE	3,373	26.39%
MICHELLE METSCHEL		1,441	20.79%	DARA CZERWONKA	3,260	25.51%
LETITIA D. DICKERSON		1,380	19.91%	SUSAN REVELES	1,151	9.01%
STEPHANIE HARPER		1,367	19.72%	Total	12,779	
JUAN CARLOS MERCADO		1,224	17.66%			
HUMBERT CABRERA		976	14.08%	CITY OF ESCONDIDO MEMBER, CIT	Y COUNCIL	
MARTIN VAN DINTEREN		544	7.85%	DISTRICT NO. 4	7.550	
WARTHY VAN BILLIER	Total	6,932	7.8376	MIKE MORASCO	7,553	47.47%
CITY OF EL CAJON MEMBE		53		ANDRES YAÑEZ	4,646	29.20%
DISTRICT NO. 3	-R, CITT COU	INCIL		APRIL AUSTIN PUGH	3,711	23.32%
STEVE GOBLE		8,832	100.00%	Total	15,910	
	Total	8,832	33,33,23,23,2	CITY OF IMPERIAL BEACH MEMBER	, CITY COUNCIL	
	D 0171/0011	NO.		DISTRICT NO. 2		
CITY OF EL CAJON MEMBE DISTRICT NO. 4	R, CHY COU	NCIL		JOHN "JACK" FISHER	1,510	51.93%
PHIL ORTIZ		3,081	45.57%	MARK B. WEST	1,398	48.07%
ESTELA DE LOS RIOS		1,611	23.83%	Total	2,908	
DUNIA SHABA		1,341	19.83%			
BILLY THIGPEN		728	10.77%	CITY OF IMPERIAL BEACH MEMBER DISTRICT NO. 4	, CITY COUNCIL	
	Total	6,761		MATTHEW LEYBA-GONZALEZ	1,229	65.23%
		(54m≠ €,3 (5)4.0%)		WILL NIMMO	655	34.77%
CITY OF ENCINITAS MAYO	R			Total	1,884	54.7776
CATHERINE BLAKESPEAR		20,973	55.02%	7014	1,004	
JULIE THUNDER		17,144	44.98%	CITY OF LA MESA MEMBER, CITY CO	OUNCII	
	Total	38,117		Vote For 2	JOHOIL	
				COLIN PARENT	11 004	24 400/
CITY OF ENCINITAS MEMB	ER, CITY COL	JNCIL		JACK SHU	11,884	24.19%
DISTRICT NO. 1					11,580	23.58%
TONY KRANZ		5,115	55.86%	KRISTINE C. ALESSIO	11,163	22.73%
ALEX RILEY		4,042	44.14%	LAURA LOTHIAN	9,191	18.71%
	Total	9,157		ALLAN DURDEN	3,478	7.08%
				MARK PAPENFUSS	1,822	3.71%
CITY OF ENCINITAS MEMB DISTRICT NO. 2	ER, CITY COL	JNCIL		Total CITY OF LEMON GROVE MAYOR	49,118	
KELLIE HINZE	The state of the s	4,876	61.67%	RACQUEL VASQUEZ	4,371	38.05%
SUSAN K. TURNEY		3,030	38.33%	JERRY JONES	3,734	32.50%
	Total	7,906	00.0070	KAMAAL MARTIN		
	10101	7,000		CHRISTOPHER WILLIAMS	2,325	20.24%
					1,059	9.22%
				Total	11,489	

County of San Diego Presidential General Election

November 3, 2020

CITY OF LEMON GROVE MEMBER, CITY COUNCIL			CITY OF OCEANSIDE MEMBER, CITY COUNCIL			97 2
Vote For 2		Marian Statement Language	DISTRICT NO. 4			
LIANA LEBARON	4,528	26.92%	PETER WEISS		9,837	45.15%
GEORGE GASTIL	4,507	26.79%	JANE MARSHALL		5,888	27.02%
TERESA ROSIAK	3,921	23.31%	MICHELLE GOMEZ		5,276	24.22%
DAVID ARAMBULA	3,867	22.99%	MORGAN MCCRAY		787	3.61%
Total	16,823			Total	21,788	,
CITY OF NATIONAL CITY MEMBER, CIT	Y COUNCIL		CITY OF OCEANSIDE C	ITY CLERK		
Vote For 2			ZEB NAVARRO		48,690	64.20%
JOSE RODRIGUEZ	7,708	26.80%	LAURA RICHARDSON B	ASSETT	27,153	35.80%
MARCUS BUSH	6,578	22.87%		Total	75,843	
LORNA DELOS SANTOS	4,319	15.02%				
DITAS DELOSSANTOS YAMANE	3,647	12.68%	CITY OF OCEANSIDE TO	REASURER		
JERRY CANO	2,631	9.15%	VICTOR ROY		67,520	100.00%
GONZALO JESUS QUINTERO	2,279	7.92%	TIOTOT (TOTO)	Total	67,520	100.00%
DANIEL PEREZ	1,598	5.56%		iotai	07,520	
Total	28,760		CITY OF POWAY MEMB	ED CITY COLIN	CII DISTRICT	
CITY OF NATIONAL CITY CITY CLERK			NO. 2	211, 0111 00011	OIL DIGTRIOT	
LUZ MOLINA	9,591	55.08%	BARRY LEONARD		4,247	57.12%
JAVIER ALVARADO	7,821	44.92%	PHIL FACTOR		3,188	42.88%
Total	17,412			Total	7,435	
CITY OF NATIONAL CITY TREASURER			CITY OF POWAY MEMB NO. 4	ER, CITY COUN	CIL DISTRICT	
R. MITCHEL BEAUCHAMP	15,917	100.00%	CAYLIN FRANK		2,696	50.27%
Total	15,917		CHRIS OLPS		2,066	38.52%
OFT / OF OST 100			FRANK FOURNIER		601	11.21%
CITY OF OCEANSIDE MAYOR				Total	5,363	
ESTHER C. SANCHEZ	24,423	29.38%				
CHRISTOPHER RODRIGUEZ	15,345	18.46%	CITY OF SAN DIEGO MA	YOR		
JACK FELLER	11,953	14.38%	TODD GLORIA		346,662	55.95%
ROB HOWARD	9,222	11.10%	BARBARA BRY		272,887	44.05%
ROCKY JOHN CHAVEZ	7,869	9.47%		Total	619,549	
RUBEN MAJOR	6,496	7.82%				
FERNANDO GARCIA	3,327	4.00%	CITY OF SAN DIEGO CIT	TY ATTORNEY		
LOUIS URIDEL	1,696	2.04%	MARA W. ELLIOTT	CC. PC. COMMISSION	380,291	66.58%
FABIO MARCHI	1,056	1.27%	CORY BRIGGS		190,893	33.42%
PERRY ALVAREZ	651	0.78%		Total	571,184	55.42 /6
DAVID JOSEPH TURGEON	636	0.77%		rotar	0/1,104	
ALVIN L MCGEE	442	0.53%	CITY OF SAN DIEGO ME	MRED CITY CO	LINCII	
Total	83,116		DISTRICT NO. 1	MBLN, OTT CO	ONOIL	51
CITY OF OCEANSIDE MEMBER, CITY CO	DUNCIL		JOE LACAVA	13.	42,613	61,00%
DISTRICT NO. 3	0.770	00.000	WILL MOORE		27,250	39.00%
RYAN KEIM	8,759	38.22%		Total	69,863	
SHARI MACKIN	8,042	35.09%				
AMBER NEWMAN	2,243	9.79%			980	
KELLIE DAVIS	1,489	6.50%				
BILL BATCHELOR	1,314	5.73%				
DAVID IAN ZERNIK	1,068	4.66%				
Total	22,915					

County of San Diego Presidential General Election

November 3, 2020

DISTRICT NO. 3	MBER, CITY COL	UNCIL		CITY OF SOLANA BEAC	H MAYOR		
STEPHEN WHITBURN		49,119	63.03%	LESA HEEBNER		6,382	100.009
TONI DURAN		28,813	36.97%		Total	6,382	
	Total	77,932	00.07 /0				
				CITY OF SOLANA BEAC DISTRICT NO. 1	H MEMBER, CITY	COUNCIL	e
CITY OF SAN DIEGO MEN DISTRICT NO. 5	MBER, CITY COL	UNCIL		DAVID A. ZITO		1,775	100.009
MARNI VON WILPERT	White the second	43,630	53.25%		Total	1,775	
JOE LEVENTHAL		38,308	46.75%		-		
	Total	81,938	40.7070	CITY OF SOLANA BEAC DISTRICT NO. 3	H MEMBER, CITY	COUNCIL	
CITY OF CAN DIFCO MEN	ADED CITY COL	INIOII		JEWEL EDSON		1,511	100.009
CITY OF SAN DIEGO MEN DISTRICT NO. 7	VIBER, CITY CO	JINGIL			Total	1,511	
RAUL CAMPILLO	VIII.	40,310	55.01%				
NOLI ZOSA		32,963	44.99%	CITY OF VISTA MEMBER	R, CITY COUNCIL	. DISTRICT	
	Total	73,273		JOE GREEN		E 700	55,000
		. 0,2.0				5,796	55.389
CITY OF SAN DIEGO MEN	MBER CITY COL	INCII		LIZ PEREZ		4,669	44.62%
DISTRICT NO. 9					Total	10,465	
SEAN ELO-RIVERA		26,835	62.66%	CITY OF MOTA MEMBER	OLTY COUNCIL	DISTRICT	
KELVIN BARRIOS		15,990	37.34%	CITY OF VISTA MEMBER NO. 3	R, CITY COUNCIL	DISTRICT	
	Total	42,825		KATIE MELENDEZ		5,313	56.389
				AMANDA RIGBY		4,111	43.629
CITY OF SAN MARCOS M	EMBER, CITY C	OUNCIL			Total	9,424	70.011
SHARON JENKINS		5,872	63.39%	ALDINE FIRE DROTECTI	ON DIOTRIOT ME	MOED	
		5,872 3,391	63.39% 36.61%	ALPINE FIRE PROTECTI BOARD OF DIRECTORS		EMBER,	
	Total	022500.00000		ALPINE FIRE PROTECTI BOARD OF DIRECTORS Vote For 2		EMBER,	7
SHARON JENKINS ALAN GERACI	Total	3,391		BOARD OF DIRECTORS			45.42%
ALAN GERACI CITY OF SAN MARCOS M		3,391 9,263		BOARD OF DIRECTORS Vote For 2		6,085	
ALAN GERACI CITY OF SAN MARCOS M DISTRICT NO. 4		3,391 9,263	36.61%	BOARD OF DIRECTORS Vote For 2 TIM MEHRER STEVE TAYLOR		6,085 3,534	26.38%
ALAN GERACI CITY OF SAN MARCOS M DISTRICT NO. 4 ED MUSGROVE		3,391 9,263		Vote For 2 TIM MEHRER STEVE TAYLOR DAMIAN GUILLIANI		6,085 3,534 3,330	26.38% 24.86%
CITY OF SAN MARCOS M DISTRICT NO. 4 ED MUSGROVE		3,391 9,263 OUNCIL	36.61%	BOARD OF DIRECTORS Vote For 2 TIM MEHRER STEVE TAYLOR		6,085 3,534 3,330 448	26.38% 24.86%
CITY OF SAN MARCOS M DISTRICT NO. 4 ED MUSGROVE		3,391 9,263 OUNCIL 5,984	36.61% 57.12%	Vote For 2 TIM MEHRER STEVE TAYLOR DAMIAN GUILLIANI	Total	6,085 3,534 3,330 448 13,397	26.38% 24.86%
CITY OF SAN MARCOS M DISTRICT NO. 4 ED MUSGROVE NEIL KRAMER	Total	3,391 9,263 OUNCIL 5,984 4,493	36.61% 57.12%	Vote For 2 TIM MEHRER STEVE TAYLOR DAMIAN GUILLIANI MARY K. HARRIS BORREGO WATER DIST	Total	6,085 3,534 3,330 448 13,397	26.38% 24.86%
ALAN GERACI CITY OF SAN MARCOS M DISTRICT NO. 4 ED MUSGROVE NEIL KRAMER CITY OF SANTEE MAYOR	Total	3,391 9,263 OUNCIL 5,984 4,493	36.61% 57.12%	BOARD OF DIRECTORS Vote For 2 TIM MEHRER STEVE TAYLOR DAMIAN GUILLIANI MARY K. HARRIS BORREGO WATER DIST DIRECTORS Vote For 2	Total RICT MEMBER, I	6,085 3,534 3,330 448 13,397 BOARD OF	26.38% 24.86% 3.34%
ALAN GERACI CITY OF SAN MARCOS M DISTRICT NO. 4 ED MUSGROVE NEIL KRAMER CITY OF SANTEE MAYOR JOHN W. MINTO	Total	3,391 9,263 COUNCIL 5,984 4,493 10,477	57.12% 42.88% 53.17%	BOARD OF DIRECTORS Vote For 2 TIM MEHRER STEVE TAYLOR DAMIAN GUILLIANI MARY K. HARRIS BORREGO WATER DIST DIRECTORS Vote For 2 DIANE ELIZABETH JOHN	Total RICT MEMBER, I	6,085 3,534 3,330 448 13,397 BOARD OF	26.38% 24.86% 3.34% 37.99%
ALAN GERACI CITY OF SAN MARCOS M DISTRICT NO. 4 ED MUSGROVE NEIL KRAMER CITY OF SANTEE MAYOR JOHN W. MINTO	Total	3,391 9,263 FOUNCIL 5,984 4,493 10,477	36.61% 57.12% 42.88%	BOARD OF DIRECTORS Vote For 2 TIM MEHRER STEVE TAYLOR DAMIAN GUILLIANI MARY K. HARRIS BORREGO WATER DIST DIRECTORS Vote For 2 DIANE ELIZABETH JOHN TAMMY BAKER	Total RICT MEMBER, I	6,085 3,534 3,330 448 13,397 BOARD OF	26.38% 24.86% 3.34% 37.99% 34.86%
ALAN GERACI CITY OF SAN MARCOS M DISTRICT NO. 4 ED MUSGROVE NEIL KRAMER CITY OF SANTEE MAYOR JOHN W. MINTO	Total	3,391 9,263 COUNCIL 5,984 4,493 10,477	57.12% 42.88% 53.17%	BOARD OF DIRECTORS Vote For 2 TIM MEHRER STEVE TAYLOR DAMIAN GUILLIANI MARY K. HARRIS BORREGO WATER DIST DIRECTORS Vote For 2 DIANE ELIZABETH JOHN	Total RICT MEMBER, E	6,085 3,534 3,330 448 13,397 BOARD OF 740 679 529	26.38% 24.86% 3.34% 37.99% 34.86%
ALAN GERACI CITY OF SAN MARCOS M DISTRICT NO. 4 ED MUSGROVE NEIL KRAMER CITY OF SANTEE MAYOR JOHN W. MINTO STEPHEN HOULAHAN CITY OF SANTEE MEMBE	Total Total	3,391 9,263 FOUNCIL 5,984 4,493 10,477 16,020 14,110 30,130	57.12% 42.88% 53.17%	BOARD OF DIRECTORS Vote For 2 TIM MEHRER STEVE TAYLOR DAMIAN GUILLIANI MARY K. HARRIS BORREGO WATER DIST DIRECTORS Vote For 2 DIANE ELIZABETH JOHN TAMMY BAKER	Total RICT MEMBER, I	6,085 3,534 3,330 448 13,397 BOARD OF	45.42% 26.38% 24.86% 3.34% 37.99% 34.86% 27.16%
ALAN GERACI CITY OF SAN MARCOS M DISTRICT NO. 4 ED MUSGROVE NEIL KRAMER CITY OF SANTEE MAYOR JOHN W. MINTO STEPHEN HOULAHAN CITY OF SANTEE MEMBE DISTRICT NO. 3	Total Total	3,391 9,263 FOUNCIL 5,984 4,493 10,477 16,020 14,110 30,130	36.61% 57.12% 42.88% 53.17% 46.83%	BOARD OF DIRECTORS Vote For 2 TIM MEHRER STEVE TAYLOR DAMIAN GUILLIANI MARY K. HARRIS BORREGO WATER DIST DIRECTORS Vote For 2 DIANE ELIZABETH JOHN TAMMY BAKER	Total RICT MEMBER, E	6,085 3,534 3,330 448 13,397 BOARD OF 740 679 529	26.38% 24.86% 3.34% 37.99% 34.86%
ALAN GERACI CITY OF SAN MARCOS M DISTRICT NO. 4 ED MUSGROVE NEIL KRAMER CITY OF SANTEE MAYOR JOHN W. MINTO STEPHEN HOULAHAN CITY OF SANTEE MEMBE DISTRICT NO. 3	Total Total	3,391 9,263 FOUNCIL 5,984 4,493 10,477 16,020 14,110 30,130	57.12% 42.88% 53.17%	BOARD OF DIRECTORS Vote For 2 TIM MEHRER STEVE TAYLOR DAMIAN GUILLIANI MARY K. HARRIS BORREGO WATER DIST DIRECTORS Vote For 2 DIANE ELIZABETH JOHN TAMMY BAKER	Total RICT MEMBER, E	6,085 3,534 3,330 448 13,397 BOARD OF 740 679 529	26.389 24.869 3.349 37.999 34.869
CITY OF SAN MARCOS MODISTRICT NO. 4 ED MUSGROVE NEIL KRAMER CITY OF SANTEE MAYOR JOHN W. MINTO STEPHEN HOULAHAN CITY OF SANTEE MEMBE DISTRICT NO. 3 LAURA KOVAL	Total Total Total Total Total	3,391 9,263 FOUNCIL 5,984 4,493 10,477 16,020 14,110 30,130 CIL 5,842 5,842	36.61% 57.12% 42.88% 53.17% 46.83%	BOARD OF DIRECTORS Vote For 2 TIM MEHRER STEVE TAYLOR DAMIAN GUILLIANI MARY K. HARRIS BORREGO WATER DIST DIRECTORS Vote For 2 DIANE ELIZABETH JOHN TAMMY BAKER	Total RICT MEMBER, E	6,085 3,534 3,330 448 13,397 BOARD OF 740 679 529	26.38% 24.86% 3.34% 37.99% 34.86%
CITY OF SAN MARCOS MODISTRICT NO. 4 ED MUSGROVE NEIL KRAMER CITY OF SANTEE MAYOR JOHN W. MINTO STEPHEN HOULAHAN CITY OF SANTEE MEMBE DISTRICT NO. 3 LAURA KOVAL CITY OF SANTEE MEMBE DISTRICT NO. 4	Total Total Total Total Total	3,391 9,263 FOUNCIL 5,984 4,493 10,477 16,020 14,110 30,130 CIL 5,842 5,842	36.61% 57.12% 42.88% 53.17% 46.83%	BOARD OF DIRECTORS Vote For 2 TIM MEHRER STEVE TAYLOR DAMIAN GUILLIANI MARY K. HARRIS BORREGO WATER DIST DIRECTORS Vote For 2 DIANE ELIZABETH JOHN TAMMY BAKER	Total RICT MEMBER, E	6,085 3,534 3,330 448 13,397 BOARD OF 740 679 529	26.38% 24.86% 3.34% 37.99% 34.86%
	Total Total Total Total Total	3,391 9,263 FOUNCIL 5,984 4,493 10,477 16,020 14,110 30,130 CIL 5,842 5,842	57.12% 42.88% 53.17% 46.83%	BOARD OF DIRECTORS Vote For 2 TIM MEHRER STEVE TAYLOR DAMIAN GUILLIANI MARY K. HARRIS BORREGO WATER DIST DIRECTORS Vote For 2 DIANE ELIZABETH JOHN TAMMY BAKER	Total RICT MEMBER, E	6,085 3,534 3,330 448 13,397 BOARD OF 740 679 529	26.38% 24.86% 3.34% 37.99% 34.86%

County of San Diego Presidential General Election

November 3, 2020

Vote For 8			MEMBER, BOARD OF D	INCOTORS DIVIS	THE RESERVE OF THE PERSON NAMED IN COLUMN TWO IS NOT THE PERSON NAMED IN COLUMN TWO IS NAME	
THOMAS GERALD HARRINGTON	44 504	10.010/	EDMUND K SPRAGUE		4,920	67.069
ROY MOOSA	11,591	12.81%	VOLKER M. HOEHNE		2,417	32.949
STEPHANI BAXTER	11,293	12.48%		Total	7,337	
ANNA E. STRAHAN	10,131	11.20%				
JACK F. WOOD	9,584	10.59%	OTAY WATER DISTRIC	T MEMBER, BOA	RD OF	
LEE J. DE MEO	8,926	9.86%	RYAN KEYES	10. 2	5,797	37.429
ROSS L. PIKE	8,038	8.88%	MITCHELL ESPINOZA T	HOMBSON	120.5.00	
JACQUELINE KAISER	7,488	8.28%	JERRY MUÑOZ	HOWESON	5,450	35.189
	6,928	7.66%	DEINIT WONGE	Total	4,244	27.409
JAMES "JIM" LOGE	5,623	6.21%		iotai	15,491	
JERRY L. KALMAN	5,576	6.16%	OTAY WATER DISTRIC	TMEMBER ROA	DD 05	
COLLIN STEPHENS	5,310	5.87%	OTAY WATER DISTRIC DIRECTORS DIVISION N	I MEMBER, BOA NO. 4	RD OF	
Total	90,488		JOSE A. LOPEZ		8,393	44.239
HELIX WATER DISTRICT MEMBER, BOARD OF DIRECTORS DIVISION NO. 1			HECTOR RAUL GASTEL	.UM	5,773	30.429
DAN MCMILLAN	16,282	74.81%	MICHAEL MONACO		2,484	13.099
DOUGLAS STERLING	5,482	25.19%	PATRICIA MALLEN		2,325	12.259
Total	21,764	20.1070		Total	18,975	
HELIX WATER DISTRICT MEMBER, BOA DIRECTORS DIVISION NO. 5	ARD OF	is	OTAY WATER DISTRIC			
JOEL A. SCALZITTI	11,909	56.82%	MARK ROBAK		13,763	64.48%
/ICKIE KNIGHT BUTCHER	5,597	26.70%	NADIA KEAN-AYUB	-	7,580	35.52%
UIS "LU" P. TEJEDA	2,652	12.65%		Total	21,343	
TYLER LOGAN MARTIN	801	3.82%	DADDE DAMANUNUGUEA			
Total	20,959		PADRE DAM MUNICIPAL MEMBER, BOARD OF D	L WATER DISTRIC	OT ION NO. 2	
EUCADIA WASTEWATER DISTRICT ME	EMBER		SUZANNE TILL		5,072	47.05%
BOARD OF DIRECTORS DIVISION NO. 5	5		AUGIE SCALZITTI		3,325	30.84%
UDY HANSON	4,088	63.75%	JAMES SLY		2,383	22.11%
DEREK WIBACK	2,325	36.25%		Total	10,780	
Total	6,413					
JORTH COUNTY FIRE PROTECTION DI	CTDICT		PALOMAR HEALTH SYS DIRECTORS DIVISION N	TEM MEMBER, B IO. 2	OARD OF	
MEMBER, BOARD OF DIRECTORS DIVIS	SION NO. 1		THERESA "TERRY" COR	RALES	10,585	38.39%
OAVID M. KENNEDY	2.326	90.26%	VICKI F. GROVE		9,665	35.05%
EE J DE MEO	251	9.74%	TOM KUMURA		7,323	26.56%
Total	2,577	0.1770		Total	27,573	
NIVENHAIN MUNICIPAL WATER DISTR			PALOMAR HEALTH SYS DIRECTORS DIVISION N		OARD OF	
	SION NO. 4					
MEMBER, BOARD OF DIRECTORS DIVIS		59.00%	JEFF GRIFFITH		27,651	82.13%
DLIVENHAIN MUNICIPAL WATER DISTR MEMBER, BOARD OF DIRECTORS DIVIS KRISTIE BRUCE-LANE ROBERT MAX KEPHART II	4,171 2,899	59.00% 41.00%	JEFF GRIFFITH DUNCAN FANE		27,651 6,015	82.13% 17.87%

November 3, 2020

Official Results	(San	Diego	Portion	Only)
------------------	------	-------	---------	-------

PAM MOSS				MEMBER, BOARD OF DIRE	יטופועום פאטרט	N NO. 5	
JULIE JOHNSON		1,204	52.30%	INKI KIM WELCH		4,680	54.20
JULIE JUHNSUN	T-4-1	1,098	47.70%	DIANA TOWNE		3,954	45.809
	Total	2,302			Total	8,634	
RAINBOW MUNICIPAL WATE BOARD OF DIRECTORS DIV	ER DISTRICT /ISION NO. 5	MEMBER,	¥	SANTA FE IRRIGATION DIS OF DIRECTORS DIVISION N	TRICT MEMBER,	BOARD	
MICHAEL P. MACK		1,123	56,43%	DANA FRIEHAUF		1,352	65.95%
KATHLEEN MCSORLEY		867	43.57%	DAVID G. PETREE		698	34.05%
	Total	1,990			Total	2,050	54.007
RAMONA COMMUNITY PLAI PLANNING GROUP	NNING AREA	MEMBER,		SOUTH BAY IRRIGATION D BOARD OF DIRECTORS DIV	ISTRICT MEMBE	R,	
Vote For 8				PAULINA MARTINEZ-PEREZ		6,120	70.90%
DAN SUMMERS		11,310	13.92%	JOSÉ F. CERDA		2,512	29.10%
DEBRA FOSTER		9,693	11.93%		Total	8,632	29.10%
MICHELLE M. RAINS		8,477	10.43%			0,032	
TORRY BREAN		8,310	10.23%	SOUTH BAY IRRIGATION D	STRICT MEMBER	2	
ANDREW CHARLES SIMMOR	NS	8,014	9.86%	BOARD OF DIRECTORS DIV	ISION NO. 5	٠,	
CASEY LYNCH		7,421	9.13%	JOSIE L. CALDERON SCOT	Т	6,487	59.25%
MATT RAINS		6,649	8.18%	ERNESTO LEYVAS ZAMUDI	0	4,462	40.75%
PAUL ALDRIK STYKEL		6,056	7.45%		Total	10,949	
MAYA PHILLIPS		5,937	7.31%				
JAMES M. COOPER		4,975	6.12%	TRI-CITY HEALTHCARE ME	MBER, BOARD O	F	
DWIGHT WEBSTER		4,408	5.43%	DIRECTORS DIVISION NO.			
	Total	81,250		ADELA IRMA SANCHEZ		13,056	50.06%
RAMONA MUNICIPAL WATER	R DISTRICT I	73.00.750 * 00000000000		JIMMY "JIM" BURLEW		8,644	33.15%
BOARD OF DIRECTORS DIVI				COLLEEN C O'HARRA		4,379	16.79%
THOMAS ACE		1,766	51.64%		Total	26,079	
REX ALLEN SCHILDHOUSE		1,654	48.36%				
	Total	3,420		TRI-CITY HEALTHCARE MEN DIRECTORS DIVISION NO. 3	MBER, BOARD O	F	
RANCHO SANTA FE COMMU	NITY SERVIO	CES		GIGI GLEASON		18,017	74.63%
DISTRICT MEMBER, BOARD	OF DIRECTO	RS		ROBERT LEE MOTSINGER		6,126	25.37%
Vote For 2					Total	24,143	
DEBORAH A. PLUMMER	•	2,812	43.75%				
JOHN SALAZAR		1,834	28.53%	TRI-CITY HEALTHCARE MEN	MBER, BOARD OF	=	
DOUGLAS WILLIAM MOUL		1,782	27.72%	DIRECTORS DIVISION NO. 5			
	Total	6,428		LEIGH ANNE M. GRASS		17,659	73.70%
				SAVANNAH ROSE STRUNK		6,301	26.30%
RANCHO SANTA FE FIRE PR MEMBER, BOARD OF DIREC		DISTRICT			Total	23,960	
Vote For 3		-		TRI-CITY HEALTHCARE MEN	MBER, BOARD OF	3	
NANCY HILLGREN		10,099	28.27%	DIRECTORS DIVISION NO. 7			
IIM ASHCRAFT		9,952	27.86%	NINA CHAYA		18,976	67.30%
RANDALL MALIN		7,943	22.23%	DEBORAH SHERI VIETOR		6,611	23.45%
EILEEN T. ROBARGE		7,729	21.64%	ALLEN J MANZANO		2,609	9.25%
	Total	35,723			Total	28,196	

November 3, 2020

VALLECITOS WATER DISTRICT MEN OF DIRECTORS DIVISION NO. 5	MBER, BOARD		PROP 17 Restore	es Right to Vote After C	ompletion of	
TIFFANY BOYD-HODGSON	6,336	59.15%	YES		005.100	
HAL MARTIN	3,946	36.84%	NO		895,460	57.19
MATTHEW "MATT" CORRALES	429	4.01%	1,0	T-4-1	670,208	42.819
Total	10,711	1310TL/SOT(27)		Total	1,565,668	
VALLEY CENTER PARKS AND RECRE	EATION		PROP 18 Amends	CA Constitution Votin	g Age.	
MEMBER, BOARD OF DIRECTORS	EATION		NO		918,822	58.439
Vote For 2			YES		653,748	41.579
GINA ROBERTS	5,073	37.35%		Total	1,572,570	
CAROL DALE JOHNSON	4,122	30.35%				
ERIC M JOCKINSEN	2,674	19.69%	PROP 19 Change	s Certain Property Tax	Rules.	
RACHEL P DOVE	1,713	12.61%	YES		812,945	53.13%
Total	13,582	12.0170	NO		717,227	46.87%
VALLEY CENTER FIRE PROTECTION MEMBER, BOARD OF DIRECTORS				Total	1,530,172	10.07 %
Vote For 2			PROP 20 Restricts	s Parole for Non-Violen	Offenders	
MICHAEL W. O'CONNOR	5,521	39.39%	NO	T BIOLE TO TAUTI-VIOLETT		
GINA ROBERTS	3,534	25.21%	YES		943,854	62.06%
JIM WOLD	3,346	23.87%	123		576,929	37.94%
CAROL DALE JOHNSON	1,617	11.54%		Total	1,520,783	
Total	14,018	11.54%	DDOD 64 F			
VISTA FIRE PROTECTION DISTRICT N BOARD OF DIRECTORS			Enact Rent Control	Local Governments' A l on Residential Proper	uthority to ly.	
Vote For 3		- Comment	NO		957,116	62.14%
DANIEL TREVINO GOMEZ	T 0 / 0		YES		583,099	37.86%
ROBERT FOUGNER	5,349	33.64%		Total	1,540,215	
JOHN PLOETZ	4,424	27.83%				
ELAINE A. PRICE	3,020	18.99%	PROP 22 Exempts	App-Based Transporta	tion and	
JEROME M. HILL	1,765	11.10%	to Certain Drivers.	s From Providing Empl	oyee Benefits	
	1,341	8.43%	YES		999,263	64.19%
Total	15,899		NO		557,394	5555 575 57
PROP 14 Authorizes Bonds Continuing S Research.	item Cell			Total	19 10000000	35.81%
YES	814,240	50 500/		Total	1,556,657	
NO	18 61	52.59%	PROP 23 Establish	es State Requirements	for Kidney	
Total	734,020	47.41%	Dialysis Clinics.	es otate requirements	ior Klaney	
Total	1,548,260		NO		980,341	63.76%
PROP 15 Funding Public Schla, Comm. C	N=11		YES		557.301	36.24%
PROP 15 Funding Public Schls, Comm. C Local Gov't Svcs. by Changing Tax Assmi and Ind. Property.	nt. of Comml.			Total	1,537,642	30.24 /6
NO	879,610	55.94%	DDODOLA			
YES	692,690		CHARLES AND ADDRESS OF THE PARTY OF THE PART	Consumer Privacy Laws	5.	
Total		44.06%	YES		871,707	57.28%
Total	1,572,300		NO		650,103	42.72%
PROP 16 Allows Diversity as a Factor in F	Public			Total	1,521,810	
Employment, Education and Contracting D	Decisions 930,157	60.0004	PROP 25 Referendu	um on Law That Replac	ed Money	
YES		60.06%	Ball With System Ba	sed on Public Safety a	nd Flight Risk.	
	618,452	39.94%	NO	anamous a	869,768	57.40%
Total	1,548,609		YES		645,574	42.60%
				Total	1,515,342	

November 3, 2020

Obligation Bonds f	Y OF SAN DIEGO 2/3 G for Affordable Housing.	eneral		MEASURE J-CITY Cannabis Tax.	OF LEMON GROVE T	ax Ordinance -	
YES		366,723	57.55%	YES		8,439	71.899
NO		270,554	42.45%	NO		3,299	
	Total	637,277			Total	11,738	28.119
MEASURE B-CITY Amendments Estat Practices.	Y OF SAN DIEGO Charte blishing Commission on	er Police		Limits.	OF OCEANSIDE Estat	olishing Term	
YES		468,051	74.60%	YES		67,203	82.13%
NO		159,365	25.40%	NO		14,626	17.87%
	Total	627,416	2011070		Total	81,829	
Height Limit in Mid	OF SAN DIEGO Remoway-Pacific Hwy. Comm	ving 30-Foot unity Plan		Referendum.	OF OCEANSIDE North	River Farms	
Area.				NO		56,782	67.22%
YES		350,855	56.56%	YES		27,687	32.78%
NO		269,435	43.44%		Total	84,469	
	Total	620,290					
MEASURE C-SAN	DIEGO UN SCLH Chart	er		Tax.	OF OCEANSIDE Cann	abis Business	
Amendment: District Members.	ct-Only Elections for Sch	ool Board		YES		51,548	61.78%
YES				NO		31,887	38.22%
NO	*	308,270	69.39%		Total	83,435	
NO		135,965	30.61%				
	Total	444,235		MEASURE P-CITY Specific Plan,	OF POWAY The Farm I	n Poway	
MEASURE D-SAN	DIEGO UN SCLH Chart	er		YES		17,483	62.11%
Amendment: Proce	dures to Remove Schoo	Board		NO		10,664	37.89%
Members. YES					Total	28,147	07.0070
		384,536	85.65%			20,147	82
NO		64,416	14.35%	MEASURE N-CITY	OF SANTEE General Pi	an	
	Total	448,952		Protection Initiative.	- CHAPTEL OCHERATT	an	
				YES		15,720	51.49%
MEASURE G-CITY Compensation.	OF CARLSBAD City Co	uncil		NO		14,812	48.51%
YES					Total	30,532	
		51,176	77.61%			,	
10	350 ≅ ≅	14,761	22.39%	MEASURE Q-CITY	OF SANTEE Term Limit	s - Three-	
	Total	65,937		Term Lifetime Limit.		0 111100-	
Taranga imina	12.42.43.60			YES		19,269	64.01%
MEASURE H-CITY	OF ENCINITAS Adopt A	uthorizing		NO		10,832	35.99%
/ES	ois Activities Involving Re				Total	30,101	
		19,962	51.13%				
10	punction as	19,077	48.87%	MEASURE R-CITY	OF SANTEE Term Limits	s - Three-	
	Total	39,039		Term Council Memb	er Limit / Two-Term May	oral Limit.	
				YES		20,235	67.45%
MEASURE I-CITY O	OF IMPERIAL BEACH Im	perial		NO		9,765	32.55%
The second name of the second na	Response/Vital Services		-		Total	30,000	02.0070
ES		7,273	70.22%			25,000	
IO		3,084	29.78%				
	Total						

November 3, 2020

Official Results (San Diego Portion Only)

MEASURE S-CITY O Amend Municipal Cod Businesses.	F SOLANA BEACH F le Regarding Cannab	Proposed Ord. pis	
NO		5,276	61.77%
YES		3,265	38.23%
	Total	8,541	
MEASURE T-CAJON Bond Measure.	VALLEY UN SCHL 5	55 Percent	
BONDS - YES		36,822	53.27%
BONDS - NO		32,295	46.73%
	Total	69,117	
MEASURE U-DEHES/ Measure.	A ELEM SCHL 55 Pe	ercent Bond	
BONDS - NO		814	62.33%
BONDS - YES		492	37.67%
	Total	1,306	
MEASURE V-LA MES	A SPG VLY ELEM S	CHL 55	
BONDS - YES		42,311	63.33%
BONDS - NO		24,497	36.67%
	Total	66,808	
MEASURE W-OCEAN Percent Bond Measure	SIDE UNIFIED SCHL	_ 55	
BONDS - YES		34,514	61.18%
BONDS - NO		21,898	38.82%
	Total	56,412	
MEASURE X-SOUTH E Board Member Term Li	BAY UN ELEM SCHL	. School	
YES		25,779	86.79%
NO		3,925	13.21%
	Total	29,704	
MEASURE Y-LAKESID	E FIRE PROT 2/3 S	pecial Tax.	
NO		19,933	60.32%
YES		13,111	39.68%
	Total	33,044	
MEASURE Z-RINCON Tax.	RANCH COMM SRV	2/3 Special	
YES	-	66	60.55%
NO -		43	39.45%

MEASURE AA-VALLEY CENTER FIRE PROT 2/3 Fire Protection District Emergency Response Protection Measure.

YES		5,986	56.56%
NO		4,598	43.44%
	Total	10,584	

Total

The following page(s) contain the backup material for Agenda Item: <u>Interviews and Appointments: Committee on Housing and Community Development. (City Clerk)</u> Please scroll down to view the backup material.

CITY OF NATIONAL CITY, CALIFORNIA COUNCIL AGENDA STATEMENT

MEETING DATE: December 15, 2020 AGENDA ITEM NO.

	·	
ITEM TITLE: Interviews and Appointmen	ts: Committee on Housing and Communit	y Development (City Clerk)
PREPARED BY: Michael R. Da	la DEPARTMENT : C	ity Clerk
PHONE: 619-336-4226	APPROVED BY:	
EXPLANATION: See attached		
FINANCIAL STATEMENT:	APPROVED	Finance
ACCOUNT NO.	APPROVED	MIS
ENVIRONMENTAL REVIEW:		
ORDINANCE: INTRODUCTION	: FINAL ADOPTION:	
STAFF RECOMMENDATION:		
No applications have been received	ed.	
BOARD / COMMISSION RECOMMENDATION:	IMENDATION:	
ATTACHMENTS: Explanation		

BOARDS & COMMISSIONS COMMITTEE ON HOUSING AND COMMUNITY DEVELOPMENT December 15, 2020

COMMITTEE ON HOUSING AND COMMUNITY DEVELOPMENT

(Appointing Authority: City Council / Staff Liaison: Carlos Aguirre)

There is one (1) unexpired term (**Bush**) on the Committee on Housing. At the time of agenda preparation there were no applicants

Name Interviewed First Appointed

VACANCY (Unexpired term)

The following page(s) contain the backup material for Agenda Item: <u>Interviews and Appointments: City and Regional Boards and Committees - Current Status, Vacancies and Expiring Terms. (City Clerk)</u>

Please scroll down to view the backup material.

CITY OF NATIONAL CITY, CALIFORNIA COUNCIL AGENDA STATEMENT

MEETING DATE: December 15, 2020 AGENDA ITEM NO.

ITEM TITLE:		
Interviews and Appointments: City and Regional Board Expiring Terms. (City Clerk)	ls and Committees – Current Status, Vacand	cies and
PREPARED BY: Shelley Chapel	DEPARTMENT: Deputy City Clerk	
PHONE : (619) 336-4225	APPROVED BY:	
EXPLANATION:		
See attached.		
FINANCIAL STATEMENT:	APPROVED:	Finance
ACCOUNT NO.	APPROVED:	_ MIS
ENVIRONMENTAL REVIEW:		
ORDINANCE: INTRODUCTION: FINAL ADOP	FION:	
STAFF RECOMMENDATION:		
Interview and appoint as desired.		
BOARD / COMMISSION RECOMMENDATION: RECOMMENDATION:		
ATTACHMENTS:		
Explanation Applications (City Boards & Commissions)		
Applications (City Boards & Commissions)		

REGIONAL BOARDS AND COMMITTEES - December 15, 2020

BAY SHORE BIKEWAY WORKING GROUP

Appointing Authority: Governing Body of member agency

Current RepresentativeAppointedTerm ExpiresPrimary - Mona Rios12-18-2018* see note #3 below

Alternate – **Vacant** 12-18-2018

METRO WASTEWATER JPA

Appointing Authority: Mayor with approval of City Council

Current Representative Appointed Term Expires

Primary - Ron Morrison 01-21-2020 * see note #3 below

Alternate – **Vacant** 01-21-2020

METROPOLITAN TRANSIT SYSTEM BOARD (MTS)

Appointing Authority: Mayor with approval of City Council

Current Representative Appointed Term Expires

Primary - Alejandra Sotelo-Solis 11-05-2019 * see note #1 below

Alternate – **Vacant** 11-05-2019

REGIONAL SOLID WASTE AUTHORITY

Appointing Authority: Mayor with approval of City Council

Current Representative Appointed Term Expires

Primary – Ron Morrison 06-07-1994 * see note #3 below

Alternate – **Vacant** 01-21-2020

SAN DIEGO ASSOCIATION OF GOVERNMENTS (SANDAG)

Appointing Authority: City Council

Current Representative Appointed Term Expires

Primary – Alejandra Sotelo-Solis 12-18-2018 * see note #2 below

1st Alternate – Mona Rios 12-18-2018

SAN DIEGO COUNTY WATER AUTHORITY

Appointing Authority: Mayor with approval of City Council **Current Representative**Mona Rios

Appointed Term Expires

01-21-2020 03-08-2026

SHORELINE PRESERVATION WORKING GROUP

Appointing Authority: Governing Body of member agency

Current Representative Appointed Term Expires

Primary - Ron Morrison 01-21-2020 * see note #2 below

Alternate – **Vacant** 01-21-2020

SWEETWATER AUTHORITY

Appointing Authority: Mayor with approval of City Council **Current Representatives**Alejandra Sotelo-Solis

Vacant

Appointed
12-18-2018
12-31-2021
12-31-2021

OTAY AND SWEETWATER RIVER WATERSHED PANEL

Appointing Authority: City Council

Current RepresentativesAppointedTerm ExpiresPrimary – Vacant06-04-201906-04-2021Alternate - Alejandra Sotelo-Solis 06-04-201906-04-2021

NOTES

- * Note #1: There is no established term. Serves at the pleasure of the appointing authority. National City's MTS representative must be a current or former elected National City official.
- * Note #2: There is no established term. SANDAG requests annual action or notification confirming the City's representatives by January 10th of each year.
- * Note #3: There is no established term. Serves at the pleasure of the appointing authority or until no longer an elected official.

The following page(s) contain the backup material for Agenda Item: Motion of the City Council of the City of National City approving the waiving of the reading of the text of the Ordinances or Resolutions that are having a Public Hearing considered at this meeting and providing that such Ordinances or Resolutions shall be introduced and/or adopted after a reading of the title only. (City Clerk)

Please scroll down to view the backup material.

Item # ____ 12/15/20

MOTION OF THE CITY COUNCIL OF THE CITY OF NATIONAL CITY APPROVING THE WAIVING OF THE READING OF THE TEXT OF THE ORDINANCES OR RESOLUTIONS THAT ARE HAVING A PUBLIC HEARING CONSIDERED AT THIS MEETING AND PROVIDING THAT SUCH ORDINANCES OR RESOLUTIONS SHALL BE INTRODUCED AND/OR ADOPTED AFTER A READING OF THE TITLE ONLY.

(City Clerk)

The following page(s) contain the backup material for Agenda Item: Resolution of the City Council of the City of National City: 1) ratifying the acceptance of the California Library Literacy Services (CLLS) Grant in the amount of \$37,973 to fund the National City Public Library's Literacy Services Program for FY2021; and 2) authorizing the establishment of a Library Grant Fund appropriation in the amount of \$37,973 and corresponding revenue budget. (Library)

Please scroll down to view the backup material.

CITY OF NATIONAL CITY, CALIFORNIA **COUNCIL AGENDA STATEMENT**

MEETING DATE:

December 15, 2020

AGENDA ITEM NO.

ITEM TITLE:

Resolution of the City Council of the City of National City: 1) ratifying the acceptance of the California Library Literacy Services (CLLS) Grant in the amount of \$37,973 to fund the National City Public Library's Literacy Services Program for FY2021; and 2) authorizing the establishment of a Library Grant Fund appropriation in the amount of \$37,973 and corresponding revenue budget. (Library)

PREPARED BY: Minh Duong

PHONE: X 5882

DEPARTMENT: Library

APPROVED BY:

EXPLANATION:

The CLLS grant is designed to support the Library's literacy services program to adults who seek to improve their reading, writing, math, and computer skills. The award amount the State Library provides to libraries that offer literacy services to their communities is based on a funding formula consisting of three parts:

- 1. A baseline amount (\$20,000) for each approved library literacy program;
- 2. A per capita amount per adult learner served in the previous year's program; and
- 3. Additional funding raised by local funds earmarked for adult literacy services. This local funding is fulfilled by a CDBG grant the City Council awarded to the Library on May 5, 2020 in the amount of \$52,000 to defray the personnel costs of the Literacy Coordinator who oversees the operation of the literacy program.

The CLLS grant is awarded in two installment payments: First payment of \$37,973 (90% of the Adult Literacy Award) is being awarded at this time; Second payment of \$4,219, representing the remaining 10% of the total award for FY2021, can be claimed at a later date upon submission of the mid-year narrative and financial report that demonstrates project activity and confirmation that 75% of the award has been expended. Total award amount for FY2021 will be \$42 192

FINANCIAL STATEMENT:	APPROVED:	- Parathe Gas Banners	Finance
ACCOUNT NO.	APPROVED:		MIS
320-31337-3463 (Literacy Services Grant) - \$37,973 320-431-337* (Literacy Services Grant) - \$37,973 Local funds of \$52,000 from CDBG authorized by City Councappropriated and available.	il by Resolution No. 20	020-84 on May 5,	2020 are
ENVIRONMENTAL REVIEW:			
Not subject to environmental review. ORDINANCE: INTRODUCTION: FINAL ADOPTIO	N:		
STAFF RECOMMENDATION:	N		
Adopt the resolution.			

BOARD / COMMISSION RECOMMENDATION:

Approved by the Library Board of Trustees on December 2, 2020.

ATTACHMENTS:

- Award Letter
- 2. Resolution



August 26, 2020

Minh Duong, City Librarian National City Public Library 1401 National City Boulevard National City, CA 91950 minh.duong@nationalcitylibrary.org

Dear Ms. Duong:

We're pleased to provide funds to support your California Library Literacy Services program and the important work that you and your staff and volunteers do in your community.

The state budget continues California Library Literacy Services funding at \$4.82 million for adult literacy services and \$2.5 million for family literacy services.

Your total award for the fiscal year that began July 1, 2020, is:

• Adult Literacy Services: \$42,192

Your award will be claimed in two stages. The attached claim form will allow you to request the first 90% of your Adult Literacy and Family Literacy Award:

• 90% of the Adult Literacy Award - \$37,973

Note: Information about claiming the remainder of you award is included in the payment schedule at the back of your award packet.

There are three parts to the funding formula for California Library Literacy Services' adult literacy services program:

- A baseline amount (\$20,000) for each approved library literacy program;
- A per capita amount per adult learner served in your program as reported in the most recent Final Report on file from your library; and
- Additional funding based on local funds raised and expended for adult literacy services—reflecting a commitment to state/local partnerships in support of literacy services.

Your funds must be encumbered by June 30, 2021, and fully expended, in accordance with your approved budget on file with the State Library, by December 31, 2021. Encumbered funds are those that have been deposited in the awardee's accounting system and for which a budget has been provided to and approved by the State Library.

Please be sure your program expenditures are consistent with the California Library Literacy Services allowable and unallowable costs guide. If you have any questions about expending your funds please reach out to the library.

We strongly encourage your program staff to develop and maintain community partners to strengthen your program as well as attend regular regional library literacy network meetings and participate in library literacy training opportunities offered by the State Library and the regional networks.

The payment process begins when we receive your signed claim and certification forms (attached). Both forms must be completed, signed with original signatures, and mailed to the State Library's Fiscal Office in order to be processed for payment.

Best wishes for a successful year. Our library literacy staff is available to assist you throughout the year.

Your grant monitor is Natalie Cole: natalie.cole@library.ca.gov and your literacy grant coordinator is Annly Roman: annly.roman@library.ca.gov. For application and reporting questions please contact Annly and for programmatic questions please contact Natalie.

Thank you for your willingness to do so much for so many people in need.

Respectfully yours,

Greg Lucas

California State Librarian

Greg Lucas

Cc: Natalie Cole, natalie.cole@library.ca.gov

Annly Roman, <u>annly.roman@library.ca.gov</u> Nicole Bravin, <u>nicole.bravin@library.ca.gov</u>

Mikki Vidamo, mikki.vidamo@nationalcitylibrary.org

Enc: Claim form, certification form, and payment scheduled/reporting information

PLEASE COMPLETE AND RETURN THIS PAGE

Claim Form

State of California California Library Literacy and English Acquisition Services (CLLS)

California Education Budget Citation Chapter 2			L
Fiscal Year: 2020-2021			
Reporting Structure: 61202000		COA: 5432000;	Approp. Ref: 213
Purchasing Authority Number: CSL-6120		Category: 84121600	Program #: 5312
FOR PAYMENT OF CALIFORNIA LIBRARY	LITERAC	Y SERVICES GR	<u>ANT</u>
Amount Claimed – <u>\$37,973</u>			
National City Public Library			
claims the indicated allowance for the purposes application and in Sections 18880-18883 of the 0			tated in its CLLS
Narrant to be issued for payment to the library to be address	ed to:		
National City Public Library, 1401 National	al City Blvo	l, National City, CA	91950-4401
(Authorized agency to receive	e, disburse and	account for CLLS funds)	
hereby certify under penalty of perjury: that the he purposes indicated in their CLLS application a Code.			
Official Representative or Fiscal Agent (Signature Required)		Title	
EMAIL A COPY OF YOUR EXECUTED CLAIM AND CERTIFICATION TO: Nicole.Bravin@library.ca.gov Email Subject: Claim and Certification – CLLS Grant - Library invoice number	AND	Califori Fiscal P. O	IGINAL SIGNATURE TO: nia State Library Office – CLLS D. Box 942837 nto, CA 94237-0001
State Library Local Assistance Office Use Only		Approv	val by State:

STATE OF CALIFORNIA, State Library Fiscal Office CLLS \$ _____ Ву _ Date:

^{*}The warrant address must match that on file in Fi\$Cal. If you need to change the authorized library name and/or address, please contact Nicole Bravin, CSL Fiscal Office. (nicole.bravin@library.ca.gov)

PLEASE COMPLETE AND RETURN THIS PAGE

CERTIFICATION

I hereby certify under penalty of perjury: that I am the duly authorized representative of the claimant herein; that the claim is in all respects true, correct and in accordance with law and the terms of the agreement; and that payment has not previously been received for the amount claimed herein.

The claims the indicated allowance for the purposes of carrying out the functions stated in its CLLS application and in Sections 18880-18883 of the California Education Code.

National City Public Library, 1401 National City Blvd, National City, CA 91950-4401

SIGNED	DATE
Signature - Authorized representative	
Typed/Printed Name and Title of Authorized Representative	
Email address of authorized representative	

MAIL ONE <u>ORIGINAL</u> SIGNATURE TO:
California State Library
Fiscal Office – CLLS
P. O. Box 942837
Sacramento, CA 94237-0001

CALIFORNIA LIBRARY LITERACY SERVICES DOCUMENTATION Budget Item 6120-213-0001

Project Information:

Invoice #: 20-6742-1

Project Title: California Library Literacy Services

Grantee: National City Public Library

Funding Start Date: upon execution Term completion: December 31, 2021

Total Adult Literacy Services Funded Amount: \$42,192

Payment schedule:

Libraries may request 90% of their total CLLS award upon receipt of the award letter.

Libraries may request the final 10% of their award upon the completion of the following items:

- 1. submission of the mid-year financial report
- 2. submission of a mid-year narrative report that demonstrates project activity
- 3. confirmation that 75% of the award has been expended

Libraries that have not expended 75% of the total CLLS award (ALS and FLS funds) by the end of the fiscal year may request the final 10% of their award upon completion of the Final Report and an approved expenditure plan through December 31.

Libraries that expend the first 90% of their total project CLLS funds (ALS and FLS funds), can demonstrate project activity, and need the final 10% of their award before the mid-year reports are due may apply to CLLS staff to receive those funds.

Note:

Libraries have 18 months to spend their CLLS funds, from the start of the fiscal year in which the funds are awarded until December 31 of the following fiscal year.

	Adult Literacy Services
Initial Payment	\$37,973
Final Payment	\$4,219
	,
Total:	\$42,192

Reporting

Libraries will be required to submit mid-year financial and program narrative reports as well as a final report. Reminder emails will be sent out beginning six weeks before each required report.

All required reporting materials will be located on the California State Library's website. The reporting schedule is detailed below.

Note:

A budget modification form will be required for <u>all</u> budget changes regardless of amount. Modification form may be submitted throughout the year but no later than May 31st.

Mid-year financial and Narrative report	Due January 29, 2021
Final Report	Due August 31, 2021

Approved Budget:

Below is the state fund award budget the California State Library has on file for the 2020-2021 fiscal year based on your approved application.

Note:

Your actual award for Adult Literacy Services may be slightly adjusted from the original proposed award amount due to a small re-calculation right before funds were awarded. If this is the case, the State Library will contact you later in the fiscal year to complete a Budget Modification form.

Category	Adult Literacy Services
Salaries and Benefits	\$8,500
Contract Staff	\$0
Operations	\$29,692
Literacy Materials	\$2,000
Small Equipment	\$2,000
Equipment	\$0
Indirect Costs	\$0

RESOLUTION NO. 2020 -

RESOLUTION OF THE CITY COUNCIL OF NATIONAL CITY 1.) RATIFYING THE ACCEPTANCE OF THE CALIFORNIA LIBRARY LITERACY SERVICES (CLLS) GRANT IN THE AMOUNT OF \$37,973 TO FUND THE NATIONAL CITY PUBLIC LIBRARY'S LITERACY SERVICES PROGRAMS FOR FISCAL YEAR 2021; AND 2.) AUTHORIZING THE ESTABLISHMENT OF A LIBRARY GRANTS FUND APPROPRIATIONS IN THE AMOUNT OF \$37,973 AND CORRESPONDING REVENUE BUDGET

WHEREAS, since 1980, the California Library Literacy Services ("CLLS") Grant is designed to support the Library's Literacy Services Program to English-speaking adults who seek to improve their reading, writing, and math skills; and

WHEREAS, to determine the amount of funding for libraries that provide literacy services to their communities, the California State Library uses a funding formula consisting of the following three parts:

- 1. A baseline amount of \$20,000 to provide a minimum level of local literacy staffing and services; and
- 2. A per capita amount per adult learner served in the previous year's program; and
- 3. A match of local funds earmarked for adult literacy services that is provided by a Community Development Block Grant awarded to the Library by the City Council on May 5, 2020 in the amount of \$52,000 to defray the personnel costs of the Literacy Coordinator who oversees the operation of the literacy program.

WHEREAS, the CLLS Grant is provided to the Library in two payments each year; the first payment of \$37,973 (90% of the Adult Literacy Award) is the baseline amount, and the second payment of \$4,219, representing the remaining 10% of the total Award for Fiscal Year 2021, can be claimed at a later date upon submission of the mid-year narrative and financial report that demonstrates project activity and confirmation that 75% of the Award has been expended for a total Award amount of \$42,192 for Fiscal Year 2021.

NOW, THEREFORE, BE IT RESOLVED that the City Council of the City of National City hereby ratifies the acceptance of grants funds in the amount of \$37,973 from the California Library Literacy Services to fund the National City Public Library's Literacy Services Program for Fiscal Year 2021 and authorizes the establishment of Library Grants Fund appropriations in the amount of \$37,973 and a corresponding revenue budget.

PASSED and ADOPTED this 15th day of December, 2020

ATTEST:	Alejandra Sotelo-Solis, Mayor
Michael R. Dalla, City Clerk	
APPROVED AS TO FORM:	
Charles E. Bell Jr., City Attorney	

The following page(s) contain the backup material for Agenda Item: Resolution of the City Council of the City of National City authorizing the installation of red curb "No Parking" to enhance visibility at the intersections of "F" Avenue between E. 18th Street and E. 22nd Street and to install Stop Control signs for these T-intersections (TSC No. 2020-19). (Engineering/Public Works).

Please scroll down to view the backup material.

CITY OF NATIONAL CITY, CALIFORNIA **COUNCIL AGENDA STATEMENT**

MEETING DATE:	December 15, 2020	AGENDA ITEM	NO.
Parking" to enha	e City Council of the City of National City ance visibility at the intersections of "F" Avenup Control signs for these T-intersections (TS	e between E. 18 th Street and E. 22 ^r	urb "No ^d Street
PREPARED BY: PHONE: 619-336- EXPLANATION: See attached.	Carla Hutchinson, Assistant Engineer - Civil 4388	APPROVED BY:	Works
FINANCIAL STATE	EMENT:	APPROVED:	Finance
ACCOUNT NO.		APPROVED:	MIS
ENVIRONMENTAL	_ REVIEW:		
N/A			
ORDINANCE: IN	TRODUCTION: FINAL ADOPTION:		
STAFF RECOMME			
Adopt Resolution a 18 th Street & E. 22 th	authorizing installation of red curb "No Parking" ^{ad} Street, and to install Stop Control signs at the	at the intersections of "F" Avenue, be se T-intersections.	etween E.
	SION RECOMMENDATION:	a de la companya de	21 · 22 (2011
red curb "No Parking	November 11, 2020, the Traffic Safety Commitg" at the intersections of "F" Avenue, between E	ttee approved statt's recommendatior . 18 th Street & E. 22 nd Street, and to in	to install stall

ATTACHMENTS:

1. Explanation w/ Exhibit

Control signs at these T-intersections.

- 2. Staff Report to the Traffic Safety Committee on November 11, 2020 (TSC No. 2020-19)
- 3. Resolution

EXPLANATION

Mr. Lincoln Henderson, an area resident, has requested the installation of red curb "No Parking" and a Stop control sign at the "T" intersections of "F" Avenue, between E. 18th Street and E. 22nd Street, in order to improve visibility and enhance safety at the intersections.

Staff visited the site and confirmed the "T" intersections are located on "F" Avenue between E. 18th Street and E. 22nd Street. "F" Avenue is currently a 2-lane wide street with parking available on both sides of the street. Staff confirmed that the "T" intersection between E. 18th Street and "F" Avenue is currently stop controlled for northbound traffic on "F" Avenue. There is 30 feet of existing red curb on the northeast corner of "F" Avenue and E. 22nd Street due to an existing fire hydrant. Staff confirmed that when vehicles park too close to the corners on "F" Avenue at these intersections, the visibility for the vehicles that are exiting onto "F" Avenue is obstructed.

Based on the guidelines outlined in the State of California Manual on Uniform Traffic Control Devices (MUTCD) Section 2B.04, staff recommends the installation of Stop Control signs at these "T" intersections, delimitated by the area described above. In addition, a Stop Control sign is required for vehicles on a street entering a designated through street.

Staff also reviewed the traffic collision history for these intersections which confirmed there were three (3) "reported" traffic collisions within the past four years. The NCPD report shows that one of the crashes at the intersection was due to a violation of right-of-way in the intersection (CVC 21802A). See attachment "Traffic Collision History."

This item was presented to the Traffic Safety Committee via Zoom platform on November 11, 2020. Staff sent notices to area residents inviting them Zoom-in to call-in to the Traffic Safety Committee Meeting and/or contact staff with any questions. Mr. Henderson calledin to the meeting to speak in support of the item.

After the discussion, the Traffic Safety Committee approved staff's recommendation for the following traffic safety enhancements for the intersections of "F" Avenue between E. 18th Street and E. 22nd Street:

- 1. Install one Stop control sign on E. 19th Street on the east side of "F" Avenue;
- 2. Install 25 feet of red curb "No Parking" on E. 19th Street on the east side of "F" Avenue. This will result in the loss of one (1) on-street parallel parking space;
- 3. Install one Stop control sign on E. 20th Street on the west side of "F" Avenue;
- 4. Install 25 feet of red curb "No Parking" on E. 20th Street on the west side of "F" Avenue. This will result in the loss of one (1) on-street parallel parking space;
- 5. Install one Stop control sign on E. 21st Street on the east side of "F" Avenue;
- 6. Install 25 feet of red curb "No Parking" on E. 21st Street on the east side of "F" Avenue. This will result in the loss of one (1) on-street parallel parking space;
- 7. Install one Stop control sign on E. 22nd Street on the east side of "F" Avenue;

- 8. Install 25 feet of red curb "No Parking" on E. 22nd Street on the east side of "F" Avenue. This will result in the loss of one (1) on-street parallel parking space;
- 9. Install 20 feet of red curb "No Parking" on E. 18th Street, on the west side of "F" Avenue. This will result in the loss of one (1) on-street parallel parking space;
- 10. Install 20 feet of red curb "No Parking" on the east side of "F" Avenue, on the south side of E. 19th Street. This will result in the loss of one (1) on-street parallel parking space;
- 11.Install 10 feet of red curb "No Parking" on the east side of "F" Avenue, on the north side of E. 19th Street. This will not result in the loss of on-street parallel parking space;
- 12. Install 20 feet of red curb "No Parking" on the west side of "F" Avenue, on the north side of E. 20th Street. This will result in the loss of one (1) on-street parallel parking space;
- 13. Install 10 feet of red curb "No Parking" on the west side of "F" Avenue, on the south side of E. 20th Street. This will not result in the loss of on-street parallel parking space;
- 14. Install 20 feet of red curb "No Parking" on the east side of "F" Avenue, on the south side of E. 21st Street. This will result in the loss of one (1) on-street parallel parking space;
- 15. Install 10 feet of red curb "No Parking" on the east side of "F" Avenue, on the north side of E. 21st Street. This will not result in the loss of on-street parallel parking space;
- 16. Install 20 feet of red curb "No Parking" on the east side of "F" Avenue, on the south side of E. 22nd Street. This will result in the loss of one (1) on-street parallel parking space.

Installation of red curb "No Parking" striping is used to prevent vehicles from obstructing visibility of the Stop signs and centerline striping for alignment and are typical traffic engineering safety measures for implementation of Stop sign control.

If approved by City Council, all work will be performed by City Public Works.

Traffic Collision History (NCPD Records Division)

From September 1, 2016 – September 1, 2020, there were three (3) traffic collision on the intersections of F Avenue, between E. 18th Street & E. 22nd Street.

<u>AGENCY</u>	ACTIVITY NUMBER	DATE & TIME	VIOLATION CODE	VIOLATION DESCRIPTION	ADDRESS	INJURY FLAG	NUMBER INJURED	NUMBER KILLED	HIT & RUN FLAG	HIT & RUN LEVEL	PEDESTRIAN RELATED	CHARGELEVEL
NATIONAL CITY	2001802	4/2/2020 8:04	VC 21802A	RIGHT-OF-WAY:FROM STOP INTERSECTION (I)	E19TH STREET & F AVENUE, NC, 91950	Υ	2	0	N		N	INFRACTION
NATIONAL CITY	2001702	3/26/2020 17:38	VC 22350	UNSAFE SPEED (BASIC SPEED LAW) (I)	E22ND STREET & F AVENUE, NC, 91950	N	0	0	Y	MISDEMEANOR	N	INFRACTION
NATIONAL CITY	2004455	8/14/2020 16:22	VC 21658A	LANE USAGE:UNSAFE LANE CHANGE (I)	600 E 21ST STREET, NC, 91950	Υ	1	0	N		N	INFRACTION



Location Map with Recommended Enhancements (TSC Item: 2020-19)



NATIONAL CITY TRAFFIC SAFETY COMMITTEE AGENDA REPORT FOR NOVEMBER 11, 2020

TTEM NO. 2020-19

ITEM TITLE:

REQUEST TO INSTALL RED CURB "NO PARKING" TO ENHANCE VISIBILITY AT THE INTERSECTIONS OF "F" AVENUE BETWEEN E. 18TH STREET & E. 22ND STREET AND TO INSTALL STOP CONTROL SIGN FOR THESE T-INTERSECTIONS.

PREPARED BY:

Carla Hutchinson, Assistant Engineer - Civil Engineering & Public Works Department

DISCUSSION:

Mr. Lincoln Henderson, an area resident has requested the installation of red curb "No Parking" and a Stop control sign at the "T" intersections of "F" Avenue between E. 18th Street and E. 22nd Street, in order to improve visibility and enhance safety at the intersections.

Staff visited the site and confirmed the "T" intersections on "F" Avenue between E. 18th Street and E. 22nd Street. "F" Avenue is currently 2-lane wide with parking available on both sides of the street. Staff confirmed that the "T" intersection between E. 18th Street and "F" Avenue is currently stop controlled for northbound traffic on "F" Avenue. There is 30 feet of existing red curb on the northeast corner of "F" Avenue and E. 22nd Street due to an existing fire hydrant. Staff confirmed that when vehicles park too close to the corners on "F" Avenue at these intersections, the visibility for the vehicles that are exiting onto "F" Avenue is obstructed.

Staff recommends the installation of a Stop Control sign at the "T" intersection delimitated by the area described above since vehicles travelling on the minor streets must make a complete stop before attempting to enter onto the major streets that have the right of way.

Staff also reviewed the traffic collision history for these intersections, which confirmed there were three (3) "reported" traffic collisions within the past four years. The NCPD report shows that one of the crashes at the intersection was due to a violation of right-of-way in the intersection (CVC 21802A). See attachment traffic collision summary table.

STAFF RECOMMENDATION:

Staff recommends the following traffic safety enhancements for the intersections of "F" Avenue between E. 18th Street and E. 22nd Street:

- 1. Install one Stop control sign on E. 19th Street on the east side of "F" Avenue;
- 2. Install 25 feet of red curb "No Parking" on E. 19th Street on the east side of "F" Avenue. This will result in the loss of one (1) on-street parallel parking space;
- 3. Install one Stop control sign on E. 20th Street on the west side of "F" Avenue;
- 4. Install 25 feet of red curb "No Parking" on E. 20th Street on the west side of "F" Avenue. This will result in the loss of one (1) on-street parallel parking space;

- 5. Install one Stop control sign on E. 21st Street on the east side of "F" Avenue:
- 6. Install 25 feet of red curb "No Parking" on E. 21st Street on the east side of "F" Avenue. This will result in the loss of one (1) on-street parallel parking space'
- 7. Install one Stop control sign on E. 22nd Street on the east side of "F" Avenue;
- 8. Install 25 feet of red curb "No Parking" on E. 22nd Street on the east side of "F" Avenue. This will result in the loss of one (1) on-street parallel parking space;
- 9. Install 20 feet of red curb "No Parking" on E. 18th Street, on the west side of "F" Avenue. This will result in the loss of one (1) on-street parallel parking space;
- 10. Install 20 feet of red curb "No Parking" on the east side of "F" Avenue, on the south side of E. 19th Street. This will result in the loss of one (1) on-street parallel parking space;
- Install 10 feet of red curb "No Parking" on the east side of "F" Avenue, on the north side of E. 19th Street. This will not result in the loss of on-street parallel parking space;
- Install 20 feet of red curb "No Parking" on the west side of "F" Avenue, on the north side of E. 20th Street. This will result in the loss of one (1) on-street parallel parking space;
- 13. Install 10 feet of red curb "No Parking" on the west side of "F" Avenue, on the south side of E. 20th Street. This will not result in the loss of on-street parallel parking space;
- 14. Install 20 feet of red curb "No Parking" on the east side of "F" Avenue, on the south side of E. 21st Street. This will result in the loss of one (1) on-street parallel parking space;
- 15. Install 10 feet of red curb "No Parking" on the east side of "F" Avenue, on the north side of E. 21st Street. This will not result in the loss of on-street parallel parking space;
- 16. Install 20 feet of red curb "No Parking" on the east side of "F" Avenue, on the south side of E. 22nd Street. This will result in the loss of one (1) on-street parallel parking space.

EXHIBITS:

- 1. Public Request
- 2. Public Notice
- 3. Location Map
- 4. Photos
- Traffic Collision History

2020-19



PUBLIC REQUEST FORM

Contact Information

Name: Lincoln Henderson
Address: 704 E. 22nd Street
Phone: Email:
Request Information
Location: F Avenue between 18th Street & 24th Street
Request: Visibility is very limited with the cars parked on the street
due to all the apartments in the area with limited property
parking/ They need stop signs at all intersections on F Avenue.
I have been involved with numerous close calls when speeding
vehicles try to turn onto F Avenue.
Attachments: Yes No Description:
Internal Use Only:
Request Received By: Date:
Received via: Counter/In-Person Telephone Email Fax Referral:
Assigned To:
Notes:



November 4, 2020

Resident/Property Owner

Subject: TRAFFIC SAFETY COMMITTEE (TSC) ITEM NO. 2020-19

REQUEST TO INSTALL RED CURB "NO PARKING" TO ENHANCE VISIBILITY AT THE INTERSECTIONS OF "F" AVENUE BETWEEN E. 18TH STREET & E. 22ND STREET AND TO INSTALL STOP CONTROL SIGNS FOR THESE T-INTERSECTIONS.

Dear Sir/Madame:

The City of National City would like to invite you to our next public Traffic Safety Committee Conference Call scheduled for **Wednesday**, **November 11**, **2020**, **at 1:00 P.M.** via Zoom. Please use the following information to call-in to the meeting during the scheduled time:

<u>Join Zoom Meeting from computer</u> https://zoom.us/j/93763672890?pwd=NjJOcTVqaCtsQ3l2VXcwOGZtajhKUT09</u>

Join Zoom Meeting by phone

+1 669-900-9128

Meeting ID: 937 6367 2890

Password: 421665

If you have any questions, comments, and/or concerns, please contact the Engineering Department at 619-336-4380 and reference Traffic Safety Committee Item Number 2020-19.

Sincerely,

Roberto Yano, P.E.

City Engineer/Director of Public Works

RY:ch

Enclosure: Location Map

2020-19

Location Map with Recommended Enhancements (TSC Item: 2020-19)





Request to install red curb "No Parking" on the southwest corner of E. 18th Street & F Avenue (looking west)




Request to install Stop Control sign and red curb "No Parking" on the northeast corner of E. 19th Street & F Avenue (looking east)


89 of 182




Request to install red curb "No Parking" on the southeast corner of E. 19th Street & F Avenue (looking east)




Request to install red curb "No Parking" on the northwest corner of E. 20th Street & F Avenue (looking north)



Request to install Stop Control sign and red curb "No Parking" on the southwest corner of E. 20th Street & F Avenue (looking west)




Request to install Stop Control sign and red curb "No Parking" on the northeast corner of E. 21st Street & F Avenue (looking east)



Request to install red curb "No Parking" on the southeast corner of E. 21st Street & F Avenue (looking east)



Request to install Stop Control sign on the northeast corner of E. 22nd Street & F Avenue (looking east)



Request to install red curb "No Parking" on the southeast corner of E. 22nd Street & F Avenue (looking east)

RESOLUTION NO. 2020 -

RESOLUTION OF THE CITY COUNCIL OF THE CITY OF NATIONAL CITY AUTHORIZING THE INSTALLATION OF RED CURB "NO PARKING" AND STOP CONTROL SIGNS AT THE "T" INTERSECTIONS OF "F" AVENUE BETWEEN EAST 18TH STREET AND EAST 22ND STREET TO IMPROVE VISIBILITY AND ENHANCE SAFETY AT THE INTERSECTIONS (TSC NO. 2020-19)

WHEREAS, a City of National City ("City") area resident, has requested the installation of red curb "No Parking" and a stop control sign at the "T" intersections of "F" Avenue, between East 18th Street and East 22nd Street, in order to improve visibility and enhance safety at the intersections; and

WHEREAS, City staff visited the sites and confirmed the "T" intersections are located on "F" Avenue between East 18th Street and East 22nd Street; and

WHEREAS, City staff confirmed that the "T" intersections between East 18th Street and East 22nd Street are currently stop controlled for northbound traffic on "F" Avenue; and

WHEREAS, City staff confirmed there is 30 feet of existing red curb on the northeast corner of "F" Avenue and East 22nd Street due to an existing fire hydrant; and

WHEREAS, City staff confirmed that when vehicles park too close to the corners on "F" Avenue at these intersections, the visibility for the vehicles that are exiting onto "F" Avenue is obstructed; and

WHEREAS, based on the guidelines outlined in the State of California Manual on Uniform Traffic Control Devices (MUTCD) Section 2B.04, City staff recommends the installation of Stop Control signs at these "T" intersections, delimitated by the area described above and in addition, a Stop Control sign is required for vehicles on a street entering a designated through street; and

WHEREAS, City staff reviewed the traffic collision history for these intersections which confirmed there were three (3) "reported" traffic collisions within the past four (4) years; and

WHEREAS, on November 11, 2020, the City's Traffic Safety Committee voted unanimously to approve City staff's recommendation for the following traffic safety enhancements for the "T" intersections of "F" Avenue between East 18th Street and East 22nd Street:

- 1. Install one Stop control sign on East 19th Street on the east side of "F" Avenue;
- 2. Install 25 feet of red curb "No Parking" on East 19th Street on the east side of "F" Avenue. This will result in the loss of one (1) on-street parallel parking space;
- 3. Install one Stop control sign on East 20th Street on the west side of "F" Avenue;

- 4. Install 25 feet of red curb "No Parking" on East 20th Street on the west side of "F" Avenue. This will result in the loss of one (1) on-street parallel parking space;
- 5. Install one Stop control sign on East 21st Street on the east side of "F" Avenue;
- 6. Install 25 feet of red curb "No Parking" on East 21st Street on the east side of "F" Avenue. This will result in the loss of one (1) on-street parallel parking space;
- 7. Install one Stop control sign on East 22nd Street on the east side of "F" Avenue;
- 8. Install 25 feet of red curb "No Parking" on East 22nd Street on the east side of "F" Avenue. This will result in the loss of one (1) on-street parallel parking space;
- 9. Install 20 feet of red curb "No Parking" on East 18th Street, on the west side of "F" Avenue. This will result in the loss of one (1) on-street parallel parking space;
- 10. Install 20 feet of red curb "No Parking" on the east side of "F" Avenue, on the south side of East 19th Street. This will result in the loss of one (1) on-street parallel parking space;
- 11. Install 10 feet of red curb "No Parking" on the east side of "F" Avenue, on the north side of East 19th Street. This will not result in the loss of on-street parallel parking space;
- 12. Install 20 feet of red curb "No Parking" on the west side of "F" Avenue, on the north side of East 20th Street. This will result in the loss of one (1) on-street parallel parking space;
- 13. Install 10 feet of red curb "No Parking" on the west side of "F" Avenue, on the south side of East 20th Street. This will not result in the loss of on-street parallel parking space;
- 14. Install 20 feet of red curb "No Parking" on the east side of "F" Avenue, on the south side of East 21st Street. This will result in the loss of one (1) on-street parallel parking space;
- 15. Install 10 feet of red curb "No Parking" on the east side of "F" Avenue, on the north side of East 21st Street. This will not result in the loss of on-street parallel parking space;
- 16. Install 20 feet of red curb "No Parking" on the east side of "F" Avenue, on the south side of East 22nd Street. This will result in the loss of one (1) on-street parallel parking space.

///

///

///

///

Resolution No. 2020 – Page Three

NOW, THEREFORE, BE IT RESOLVED that the City Council of the City of National City hereby authorizes the installation of red curb "no parking" and stop control signs at the "T" intersections of "F" Avenue between East 18th Street and East 22nd Street.s (TSC No. 2020-19).

PASSED and ADOPTED this 15th day of December, 2020.

ATTEST:	Alejandra Sotelo-Solis, Mayor
Michael R. Dalla, City Clerk	
APPROVED AS TO FORM:	
Charles E. Bell Jr., City Attorney	

The following page(s) contain the backup material for Agenda Item: Resolution of the City Council of the City of National City authorizing the installation of red curb "No Parking" at the intersection of Division Street and Dahlia Drive to enhance visibility at the intersection (TSC No. 2020-20). (Engineering/Public Works).

Please scroll down to view the backup material.

CITY OF NATIONAL CITY, CALIFORNIA COUNCIL AGENDA STATEMENT

MEETING DATE:	December 15, 2020		AGENDA ITEM NO.
	City Council of the City of Nationa tersection of Division Street and Da 0).		
PREPARED BY: 0 PHONE: 619-336-4 EXPLANATION: See attached.	Carla Hutchinson, Assistant Engineer - 9388	Civil DEPARTMENT: APPROVED BY:	Engineering/Public Works
FINANCIAL STATE	MENT:	APPROVED:	Finance
ACCOUNT NO.		APPROVED:	MIS
ENVIRONMENTAL	REVIEW:		
N/A			
ORDINANCE: INT	RODUCTION: FINAL ADOPT	TON:	
	NDATION: uthorizing installation of red curb "No F sibility at the intersection.	Parking" at the intersection	of Division Street and Dahlia
At their meeting on	SION RECOMMENDATION: November 11, 2020, the Traffic Safety g" at the intersection of Division Street		's recommendation to install
ATTACHMENTS:			
 Explanation 	n w/ Exhibit		

2. Staff Report to the Traffic Safety Committee on November 11, 2020 (TSC No. 2020-20)

3. Resolution

EXPLANATION

An area resident has requested red curb "No Parking" at the intersection between Division Street and Dahlia Drive to improve visibility and enhance safety for the vehicles exiting from Dahlia Drive onto Division Street.

Staff performed a site evaluation. Division Street is currently 2-lanes wide and has available parking on both sides of the street. Dahlia Drive is an alley with no parking allowed on both sides of the street. The posted speed limit on Division Street is 30 mph. Staff confirmed that there is no existing red curb on the south side of Division Street, east and west sides of Dahlia Drive.

Staff confirmed that when vehicles park too close to the corner on Division Street and Dahlia Drive at the intersection, the visibility for the vehicles that are exiting Dahlia Drive onto Division Street is obstructed.

Furthermore, staff also reviewed the traffic collision history for this location, which confirmed there was two (2) "reported" traffic collision within the past four years. The NCPD report shows that crash at the intersection was due to a violation of left turn yield until safe in the intersection (CVC 21801A). See attachment "Traffic Collision History."

This item was presented to the Traffic Safety Committee on November 11, 2020. Staff presented the results of the site evaluation and after discussion, the Traffic Safety Committee voted to approve staff's recommendation to install red curb "No Parking" on the intersection of Division Street and Dahlia Drive to improve visibility for vehicles exiting from Dahlia Drive onto Division Street. This will result in the loss of one (1) on-street parking space.

If approved by City Council, all work will be performed by City Public Works.

Traffic Collision History (NCPD Records Division)

From October 27, 2016 – October 27, 2020, there were two (2) traffic collision on the intersection of Division Street & Dahlia Drive.

DATE & TIME	VIOLATION CODE	VIOLATION DESCRIPTION	ADDRESS		NUMBER INJURED		HIT & RUN FLAG	SHARREST CONTRACT	PEDESTRIAN RELATED	CHARGE LEVEL
11/15/2016 2:03	VC 23152B	DUI ALCOHOL 0.08 PERCENT	248 DIVISION STREET, NC, 91950	N	0	0	N		N	MISDEMEANOR
3/27/2017 18:30	VC 21801A	LEFT TURN YIELD UNTIL SAFE OR U-TURN	DAHLIA DRIVE & DIVISION STREET, NC,	Y	1	0	N		N	INFRACTION



Location Map with Recommended Enhancements (TSC Item: 2020-20)



NATIONAL CITY TRAFFIC SAFETY COMMITTEE AGENDA REPORT FOR NOVEMBER 11, 2020

ITEM NO. 2020-20

ITEM TITLE:

REQUEST TO INSTALL RED CURB "NO PARKING" AT THE INTERSECTION OF DIVISION STREET & DAHLIA DRIVE TO

ENHANCE VISIBILITY AT THE INTERSECTION

PREPARED BY:

Carla Hutchinson, Assistant Engineer - Civil

Engineering & Public Works Department

DISCUSSION:

An area resident, has requested red curb "No Parking" at the intersection between Division Street and Dahlia Drive to improve visibility and enhance safety for the vehicles exiting from Dahlia Drive onto Division Street.

Staff performed a site evaluation. Division Street is currently 2-lanes wide and has available parking on both sides of the street. Dahlia Drive is an alley with no parking allowed on both sides of the street. The posted speed limit on Division Street is 30 mph. Staff confirmed that there is no existing red curb on the south side of Division Street, east and west sides of Dahlia Drive.

Staff confirmed that when vehicles park too close to the corner on Division Street and Dahlia Drive at the intersection, the visibility for the vehicles that are exiting Dahlia Drive onto Division Street is obstructed.

Staff also reviewed the traffic collision history for this location, which confirmed there was two (2) "reported" traffic collision within the past four years. The NCPD report shows that crash at the intersection was due to a violation of left turn yield until safe in the intersection (CVC 21801A). See attachment traffic collision summary table.

STAFF RECOMMENDATION:

Based on evaluation of existing conditions, staff recommends the installation of 20 feet of red curb "No Parking" on the south side of Division Street, west of Dahlia Drive, and 10 feet of red curb "No Parking" on the south side of Division Street, east of Dahlia Drive, to improve visibility for vehicles exiting Dahlia Drive onto Division Street. This will result in the loss of one (1) on-street parking space.

EXHIBITS:

- 1. Public Request
- 2. Public Notice
- Location Map
- 4. Photos
- 5. Traffic Collision History

2020-20



PUBLIC REQUEST FORM

Contact Information

Name: Kelly (Area resident)
Address: 240 Division Street
Phone: Email:
Request Information
Location: Intersection of Division Street & Dahlia Drive
Red curb on intersection to improve visibility
Attachments: Yes No Description:
Internal Use Only:
Request Received By: Carla Hutchinson Date: 8/11/20
Received via: Counter/In-Person Telephone Email Fax Referral:
Assigned To:
Notes:



November 4, 2020

Resident/Property Owner

Subject: TRAFFIC SAFETY COMMITTEE (TSC) ITEM NO. 2020-20

REQUEST TO INSTALL RED CURB "NO PARKING" AT THE INTERSECTION OF DIVISION STREET AND DAHLIA DRIVE TO ENHANCE VISIBILITY AND ACCESS FROM DAHLIA DRIVE ONTO DIVISION STREET.

Dear Sir/Madame:

The City of National City would like to invite you to our next public Traffic Safety Committee Conference Call scheduled for **Wednesday**, **November 11**, **2020**, **at 1:00 P.M.** via Zoom. Please use the following information to call-in to the meeting during the scheduled time:

<u>Join Zoom Meeting from computer</u> https://zoom.us/j/93763672890?pwd=NjJOcTVqaCtsQ3l2VXcwOGZtajhKUT09</u>

Join Zoom Meeting by phone

+1 669-900-9128

Meeting ID: 937 6367 2890

Password: 421665

If you have any questions, comments, and/or concerns, please contact the Engineering Department at 619-336-4380 and reference Traffic Safety Committee Item Number 2020-20.

Sincerely,

Roberto Yano, P.E.

City Engineer/Director of Public Works

RY:ch

Enclosure: Location Map

2020-20

Location Map with Recommended Enhancements (TSC Item: 2020-20)





Location of proposed red curb "No Parking" on the intersection of Division St & Dahlia Dr (looking south)



Location of proposed red curb "No Parking" on the intersection of Division St & Dahlia Dr (looking east)



Location of proposed red curb "No Parking" on the intersection of Division St & Dahlia Dr (looking south)



Location of proposed red curb "No Parking" on the intersection of Division St & Dahlia Dr (looking west)

RESOLUTION NO. 2020 -

RESOLUTION OF THE CITY COUNCIL OF THE CITY OF NATIONAL CITY AUTHORIZING THE INSTALLATION OF RED CURB "NO PARKING" AT THE INTERSECTION OF DIVISION STREET AND DAHLIA DRIVE TO ENHANCE VISIBILITY AT THE INTERSECTION (TSC NO. 2020-20)

WHEREAS, a City of National City ("City") area resident has requested red curb "No Parking" at the intersection between Division Street and Dahlia Drive to improve visibility and enhance safety for the vehicles exiting from Dahlia Drive onto Division Street; and

WHEREAS, City staff visited the site and confirmed that Division Street is currently 2-lanes wide, with available parking on both sides of the street with a speed limit of thirty (30) mph and Dahlia Drive is an alley with no parking allowed on both sides of the street; and

WHEREAS, City staff confirmed that there is no existing red curb on the south side of Division Street, and no existing red curb on the east and west sides of Dahlia Drive; and

WHEREAS, City staff confirmed that when vehicles park too close to the corner of the intersection located at Division Street and Dahlia Drive, the visibility for the vehicles that are exiting Dahlia Drive onto Division Street is obstructed; and

WHEREAS, based on the guidelines outlined in the State of California Manual on Uniform Traffic Control Devices (MUTCD) Section 2B.04, City staff recommend the installation of Stop Control signs at these "T" intersections, delimitated by the area described above; and

WHEREAS, City staff reviewed the traffic collision history for this location, which confirmed there was two (2) "reported" traffic collision within the past four years; and

WHEREAS, on November 11, 2020, the City's Traffic Safety Committee voted unanimously to approve City staff's recommendation to install red curb "No Parking" at the intersection of Division Street and Dahlia Drive to improve visibility for vehicles exiting from Dahlia Drive onto Division Street.

///	
///	
///	
///	
///	
///	

111

Resolution No. 2020 – Page Two

NOW, THEREFORE, BE IT RESOLVED that the City Council of the City of National City hereby authorizes the installation of red curb "No Parking" at the intersection of Division Street and Dahlia Drive to enhance visibility at the intersection (TSC No. 2020-20)

PASSED and ADOPTED this 15th day of December, 2020.

ATTEST:	Alejandra Sotelo-Solis, Mayor
Michael R. Dalla, City Clerk	
APPROVED AS TO FORM:	
Charles E. Bell Jr., City Attorney	

The following page(s) contain the backup material for Agenda Item: Approve the Local Appointments List - Maddy Act Requirement. (City Clerk)
Please scroll down to view the backup material.

CITY OF NATIONAL CITY, CALIFORNIA COUNCIL AGENDA STATEMENT

MEETING DATE: December 15, 2020 AGENDA ITEM NO.

December 10, 2020		
ITEM TITLE: Approve the Local Appointments List – Maddy Act	Requirement	
PREPARED BY: Shelley Chapel	DEPARTMENT: Deputy City Clerk	
PHONE : 619-336-4225	APPROVED BY:	
EXPLANATION:		
See attached memo.		
FINANCIAL STATEMENT:	APPROVED:	Finance
ACCOUNT NO.	APPROVED:	MIS
ENVIRONMENTAL REVIEW:	:- F	
This action is not subject to review under the Californ ORDINANCE: INTRODUCTION: FINAL ADOPT		
STAFF RECOMMENDATION:		
Approve the Local Appointments List for 2021 and Authori City website, in compliance with Government Code 54972		nd on the
BOARD / COMMISSION RECOMMENDATION: RECOMMENDATION:		
ATTACHMENT:		
Local Appointments List 2021		

LOCAL APPOINTMENTS LIST FOR 2021 - MADDY ACT

Staff Report

California Government Code 54970-54974 requires on or before December 31 of each year, each legislative body shall prepare an appointments list of all regular and ongoing boards, commissions, and committees which are appointed by the legislative body of the local agency. This list shall be known as the Local Appointments List.

The Appointments List serves to provide awareness of the opportunities to serve on local regulatory and advisory boards, commissions and committees.

Any unscheduled vacancy that may occur during 2021 will be determined a special vacancy and notice shall be posted at City Hall and the City Website pursuant to Section 54973-54974 of the Government Code not earlier than twenty (20) days before and not later than twenty (20) days after the vacancy occurs. Final appointment to the Board/Commission/Committee shall not be made by the legislative body for at least ten (10) working days after the posting of the notice in the Clerk's Office.

Discussion:

In compliance with the requirements of Government Code Section 54970, the following Local Appointments List is posted on an annual basis. The List presents all current members of the City Boards/Commissions/Committees and the dates of the terms.

<u>Civil Service Commission</u> consists of up to five (5) members who are appointed by the City Council and are required to be a resident of National City and a registered voter. The City Council appoints the members for a term of five (5) years. The Civil Service Commission recommends to the City Council, after a public hearing, the adoption, amendment or repeal of Civil Service Rules and Regulations not in conflict with the Government Code; hears appeals of any person in the classified service relative to any suspension, demotion or dismissal; and makes any investigation concerning the administration of personnel in the municipal service and reports its findings to the City Council and the City Manager.

Community and Police Relations Commission consists of eight (8) individuals appointed by the Mayor with the approval of the City Council. Of the eight (8) members, seven (7) shall be voting members, and one (1) shall be non-voting members. Of the seven (7) voting members, five (5) shall be residents of the City of National City. The non-voting members shall be a member of the National City Police Officers' Association. The terms of the members shall be for three (3) years.

<u>Library Board of Trustees</u> consists of five (5) member appointed by the Mayor, with the consent of the City Council for a three (3) year term. The Library Board of Trustees coordinates the activities of the City Library; advises the City Librarian on operational policies; approves warrants; and recommends to the City Council the adoption of rules and regulations, as it may deem necessary for the administration and protection of the City Library. The Library Board of Trustees is regulated by <u>Education Code Section 18910</u> et seq., Ordinance 1062 and Resolution 8210.

Parks, Recreation and Senior Citizens Advisory Board consists of seven (7) members to be appointed by the Mayor subject to confirmation by the City Council, each for a term of three (3) years. The Parks, Recreation and Senior Citizen Advisory Board acts in an advisory capacity to the City Council in matters of policy and administration of city owned parks and the recreation programs operated within the parks and recreation centers; investigates and reports on related matters as referred by the Council; and submits recommendations to Council on relative subjects which the Board deems important.

<u>Planning Commission</u> consists of seven (7) members appointed by the City Council for a term of four (4) years. The Planning Commission is appointed to consider land use planning matters. The Commission renders determinations and makes recommendations to the City Council on a variety of land use matters, including changes to the City's General Plan, Specific Plans and Land Use Code. They also provide discretionary review for land use matters such as Conditional Use Permits, Variances, and Subdivisions.

The Planning Commission also serves on the Housing Advisory Committee, which provides input on housing related matters such as the Housing Element and the Focus General Plan Update and plays a role in moving forward housing programs and projects.

<u>Public Art Committee</u> consists of five (5) members of the Public Art Committee are appointed by the Mayor, with the consent of the City Council, to serve three (3) year terms. The Public Art Committee acts in an advisory capacity to the City Council in matters of policy and selection of public art installed anywhere in the City.

<u>Traffic Safety Committee</u> consists five (5) members of the Traffic Safety Committee are appointed by the Mayor, with the consent of the City Council, for three (3) year terms. The Traffic Safety Committee reviews and makes recommendations on matters related to vehicular and pedestrian safety within the City of National City. As directed by the City Council, the Traffic Safety Committee conducts investigations and reports on safety issues requested by appropriate public agencies and responsible private citizens / private organizations.

Veterans and Military Families Advisory Committee consists seven (7) members of the Veterans and Military Families Advisory Committee are appointed by the Mayor, with the consent of the City Council, to serve four (4) year terms. Of the seven (7) members, five (5) shall be residents and up to two (2) may be non-residents. The National City Veterans and Military Families Advisory Committee serves in an advisory capacity to the City Council of the City of National City on matters related to the support of our veterans and military community. The committee makes recommendations to the City Council with respect to veterans and military service member-related issues, ceremonies, and other activities that occur within National City. Committee meetings provide a forum for discussion of issues relating to veterans and military families. The committee provides advice and assistance to National City residents regarding resources available for veterans, military personnel, and their families. The committee acts as a conduit of communication and coordination between the local veteran and military community, and the City of National City.

The committee's responsibilities may include providing recommendations to the City Council on issues of interest to veterans, military personnel, and their families; providing a forum to discuss and help resolve issues, encouraging and promoting awareness, planning and assisting the City with planning of events honoring the heritage of our veterans and military community to establish and promote positive relations within the city; and serving as a liaison between the city of National City and community partners.

Public Notification:

Approve the Local Appointments List for 2021 and authorize the City Clerk to post the list at City Hall and on the City website, in compliance with Government Code 54972.

Recommended Action: Approve the Local Appointments List for 2021 and authorize the City Clerk to post the list at City Hall and on the City website, in compliance with Government Code 54972.

CITY OF NATIONAL CITY LOCAL APPOINTMENTS LIST AS OF DECEMBER 15, 2020

Board/Commission/Committee	First Name	Last Name	Appointed	Term Expires
Civil Service Commission	VACANCY			09-30-2024
Civil Service Commission	Rafael	Courtney	01-19-2010	09-30-2025
Civil Service Commission	Leslie	Coyote	10-18-2011	09-30-2024
Civil Service Commission	Fred	Puhn	09-10-2012	09-30-2022
Civil Service Commission	Paul	Wapnowski	11-20-2018	09-30-2023
CPRC	Marianne	Delatorre	05-21-2019	03-31-2021
CPRC	Zachary	Francisco-Gomez	07-03-2018	03-31-2022
CPRC	Michael	Lesley	10-30-2018	03-31-2023
CPRC	Candy	Morales	11-20-2018	03-31-2021
CPRC	Daniel	Orth	05-07-2019	03-31-2022
CPRC	Diana	Plazola	02-17-2015	03-31-2021
CPRC	Christine	Stein	01-21-2020	03-31-2023
CPRC	Daniel	Long		
Library Board of Trustees	H. Bradley	Bang	05-07-2019	09-30-2021
Library Board of Trustees	Margaret	Godshalk	06-19-2018	09-30-2023
Library Board of Trustees	Sherry	Gogue	12-04-2018	09-30-2022
Library Board of Trustees	Cheryl	Howrey-Colmenero	05-07-2019	09-30-2021
Library Board of Trustees	Raymond	Juarez	04-05-2016	09-30-2023
Library Board of Trustees (Alternate)	Coyote	Moon	12-17-2019	09-30-2021

Qualifications: Members must be residents of the City of National City, with the exception of the Public Art Committee, Veterans & Military Families Committee, and two positions on the Community and Police Relations Commission.

Board/Commission/Committee	First Name	Last Name	Appointed	Term Expires
Park, Recreation & Senior Citizens Advisory Committee	VACANCY			09-30-2020
Park, Recreation & Senior Citizens Advisory Committee	VACANCY			09-30-2020
Park, Recreation & Senior Citizens Advisory Committee	VACANCY			09-30-2021
Park, Recreation & Senior Citizens Advisory Committee	Florfina	Arce	09-20-2016	09-30-2021
Park, Recreation & Senior Citizens Advisory Committee	Yvonne	Cordoba	09-21-2004	09-30-2023
Park, Recreation & Senior Citizens Advisory Committee	Joseph	Crawford	12-17-2019	09-30-2022
Park, Recreation & Senior Citizens Advisory Committee	Nora	McMains	09-05-2006	09-30-2022
Planning Commission	Maria	DeLa Paz	04-02-2002	03-31-2022
Planning Commission	Dolores	Flores	06-05-2001	03-31-2021
Planning Commission	Roberto	Garcia	03-19-2013	03-31-2021
Planning Commission	Luis	Natividad	05-07-2019	03-31-2023
Planning Commission	Ricardo	Sanchez	07-05-2020	09-30-2024
Planning Commission	William J.	Sendt	04-05-2016	03-31-2024
Planning Commission	Ditas	Yamane	03-03-2015	03-31-2023
Planning Commission (ex officio-housing)	VACANCY			03-31-2023
Planning Commission (ex officio-housing)	Denisse	Newell	12-17-2019	03-31-2023
Port Commission	Robert	Valderrama	12/21/2004	01-02-2021
Public Art Committee	Nadia	Nunez	02-20-2018	09-30-2023
Public Art Committee	Jacqueline	Schliapnik	10-20-2020	09-30-2022
Public Art Committee	William A.	Virchis	07-20-2004	09-30-2022
Public Art Committee	Charles	Reilly	05-02-2020	09-30-2021
Public Art Committee (Alternate)	VACANCY			09-30-2022
Traffic Safety Committee	Javier	Alvarado	12-04-2018	09-30-2021

Qualifications: Members must be residents of the City of National City, with the exception of the Public Art Committee, Veterans & Military Families Committee, and two positions on the Community and Police Relations Commission.

Board/Commission/Committee	First Name	Last Name	Appointed	Term Expires
Traffic Safety Committee	Christopher	Coyote	03-01-2011	09-30-2022
Traffic Safety Committee	Coyote	Moon	03-21-2017	09-30-2021
Traffic Safety Committee	Zachariah	Trujillo	09-01-2020	09-30-2022
Traffic Safety Committee	Ryan	Whipple	05-06-2014	09-30-2023
Veterans & Military Families	VACANCY			09-30-2022
Veterans & Military Families	Maria Elena	Hernandez	10-20-2020	09-30-2024
Veterans & Military Families (n)	Jesse	Aguilar-Perez	10-06-2020	09-30-2024
Veterans & Military Families (n)	Jhoana	Alvarado	10-06-2020	09-30-2021
Veterans & Military Families (n)	Lakeef	Compton	10-06-2020	09-30-2022
Veterans & Military Families (n)	Shirley	Ferrill	10-06-2020	09-30-2023
Veterans & Military Families (n)	Armando	Telles	10-06-2020	09-30-2023

Qualifications: Members must be residents of the City of National City, with the exception of the Public Art Committee, Veterans & Military Families Committee, and two positions on the Community and Police Relations Commission.

The following page(s) contain the backup material for Agenda Item: <u>Discussion, Public</u>
Hearing, and Introduction of an Ordinance of the City Council of the City of National City
Establishing the compensation of the Mayor and City Council. (City Attorney)
Please scroll down to view the backup material.

CITY OF NATIONAL CITY, CALIFORNIA COUNCIL AGENDA STATEMENT

MEETING DATE: December 15, 2020 AGENDA ITEM NO.

ITEM TITLE: Discussion, Public Hearing, and Introduction of an Ordinance City Establishing the compensation of the Mayor and City Co	
PREPARED BY: Charles E. Bell Jr. PHONE: Ex. 4222	DEPARTMENT: City Attorney's Office APPROVED BY:
EXPLANATION:	
Please see attached Memorandum.	\mathcal{O}
FINANCIAL STATEMENT:	APPROVED: Finance
ACCOUNT NO.	APPROVED: MIS
N/A	The state of the s
ENVIRONMENTAL REVIEW:	
N/A	
	_
ORDINANCE: INTRODUCTION: X FINAL ADOPTION:	
STAFF RECOMMENDATION: Introduce the ordinance.	
BOARD / COMMISSION RECOMMENDATION:	
ATTACHMENTS:	
 Memorandum from the City Attorney. 	

Proposed ordinance



CITY ATTORNEY OF NATIONAL CITY MEMORANDUM

DATE: December 15, 2020

TO: Mayor and City Council

FROM: Charles E. Bell Jr., City Attorney

SUBJECT: Adjustments in Compensation for the Mayor and City Council

City Council Salary

The last salary adjustment for the Mayor and City Council occurred on February 21, 2017, with the enactment of Ordinance No. 2017-2431, a copy of which is attached. That Ordinance set the base salary of the City Council at \$1,189.78 per month.

Government Code Section 36516.5 provides that a change in compensation does not apply to a councilmember during his or her term in office. However, compensation for all members of the City Council may be adjusted whenever one or more members become eligible for an increase by virtue of beginning a new term of office. As a result, adjustments to compensation of councilmembers have been geared to elections at which members begin a new term in office.

Pursuant to Government Code Section 36516(a)(4), the Council may, by ordinance, increase its compensation by 5% each calendar year from the date of the last increase in compensation. A 20% increase in the salary of the City Council would amount to \$237.96, for a total of \$1,427.74 per month.

Mayor's Salary

Pursuant to Government Code Section 36516.1, an elected mayor may be provided with compensation in addition to that which he or she receives as a councilmember, pursuant to an ordinance or by a vote of the electors at a municipal election. There are no statutory limitations imposed on the amount of the mayor's compensation. The last salary adjustment for the Mayor occurred on February 21, 2017, pursuant to Ordinance No. 2017-2431, which set the base salary of the Mayor at \$4,532.13. Historically, the Mayor's salary has been increased by the same percentage as the salary of the City Council. If the Mayor's compensation were increased by 20%, the Mayor's monthly salary would be increased by \$906.43, for a total monthly amount of \$5,438.56.

Compensation Adjustments December 15, 2020 Page Two

Proposed Ordinance

A proposed ordinance is attached increasing the salaries of the Mayor and City Council by 20% and is being submitted for introduction at the December 15, 2020, City Council meeting. If the City Council wishes to modify the provisions of the ordinance, it is recommended that such modifications should be acted upon at the time that ordinance is introduced. If modifications are made at the meeting at which the ordinance is considered for final adoption, it will be necessary for that ordinance to be re-introduced, with final adoption to occur at a later meeting. Delaying final adoption of either ordinance in this manner would raise issues regarding the timeliness of the action under applicable state law.

ORDINANCE NO. 2021 -

AN ORDINANCE OF THE CITY COUNCIL OF THE CITY OF NATIONAL CITY ESTABLISHING THE COMPENSATION OF THE MAYOR AND CITY COUNCIL

BE IT ORDAINED by the City Council of the City of National City as follows:

Section 1. That the base monthly compensation for the City Council is established at \$1,427.74 per month, pursuant to the provisions of Sections 36516 and 36516.5 of the California Government Code.

Section 2. That the base monthly compensation for the Mayor is established at \$5,438.56 per month, pursuant to the provisions of Sections 36516.1 of the California Government Code.

	PASSED and ADOPTED this	day of	, 2021.
		 Alejandra :	Sotelo-Solis, Mayor
ATTEST:			
Luz Molina, (City Clerk		
APPROVED	AS TO FORM:		
Charles E. B	Bell, Jr., City Attorney		

The following page(s) contain the backup material for Agenda Item: Resolution of the City Council of the City of National City approving the salary schedule for the Part-Time and Seasonal employee classifications effective January 1, 2021. (Human Resources) Please scroll down to view the backup material.

CITY OF NATIONAL CITY, CALIFORNIA **COUNCIL AGENDA STATEMENT**

MEETING DATE:

December 15, 2020

AGENDA ITEM NO.

ITEM TITLE:

Resolution of the City Council of the City of National City approving the salary schedule for the Part-Time and Seasonal employee classifications effective January 1, 2021.

PREPARED BY: Robert Meteau

APPROVED BY Kolut Muto

DEPARTMENT: Human Resources

APPROVED: Wark Roberts

PHONE: 336-4308

EXPLANATION:

On April 4, 2016, California Governor Jerry Brown signed Senate Bill 3 increasing California's minimum wage each year until it reaches \$15.00 per hour on January 1, 2022. Under the current City of National City Part-time and Seasonal compensation plan there are twenty-seven classifications to be amended. Staff hereby requests authorization to adjust salaries upwards for Part-Time and Seasonal employee classifications starting at \$15.00 per hour effective January 1, 2021, in order to address compaction issues between classifications, align salaries to classifications that are also full-time classifications, and use the revised salary schedule as a recruitment tool to attract and retain talent. The changes to the position ranges are noted on the attachment "Exhibit A".

In addition, staff request to move the Home Delivered Meals Driver classification salary range in the NCMEA Salary Schedule from 047 to 058 to accommodate the minimum wage adjustment to \$15.00 per hour.

FINANCIAL STATEMENT:

ACCOUNT NO.

The estimated fiscal impact for Fiscal Year 2021 is \$26,123. Impacted departments may be able to absorb a portion of the estimated increase through salary savings. Any required adjustments to appropriations will be requested prior to the close of the fiscal year.

ENVIRONMENTAL REVIEW:

This is not a project and is therefore not subject to environmental review.

ORDINANCE: INTRODUCTION:

FINAL ADOPTION:

STAFF RECOMMENDATION:

Adopt the resolution approving the amendment to the salary schedule for the Part-Time and Seasonal employee classifications.

BOARD / COMMISSION RECOMMENDATION:

N/A

ATTACHMENTS:

Resolution

Part-Time and Seasonal Salary Schedule - Exhibit A

Part-Time and Seasonal Positions - Exhibit B

Finance

City of National City Human Resources Department

PART-TIME and SEASONAL SALARY POSITIONS January 1, 2021

POSITION TITLE	CURRENT SALARY RANGE	CURRENT HOURLY SALARY	NEW SALARY RANGE	NEW HOURLY SALARY
Aquatics Manager	pt100	\$14.66 – \$17.81	pt090	\$16.87 - \$20.53
Cashier	pt090	\$13.02 - \$15.83	pt077	\$15.11 – \$18.39
Dishwasher	pt090	\$13.02 - \$15.83	pt077	\$15.11 - \$18.39
Equipment Service Trainee	pt090	\$13.02 - \$15.83	pt077	\$15.11 - \$18.39
Food Services Worker	pt068	\$10.74 - \$13.06	pt077	\$15.11 - \$18.39
Kitchen Aide	pt090	\$13.02 - \$15.83	pt077	\$15.11 - \$18.39
Librarian	pt160	\$24.94 - \$30.31	pt146	\$27.09 - \$32.95
Library Assistant	pt099	\$14.54 - \$17.68	pt082	\$15.76 - \$19.17
Library Clerk (Grant Funded)	pt090	\$13.02 - \$15.83	pt077	\$15.11 - \$18.39
Library Technician	pt124	\$18.04 - \$21.93	pt113	\$20.49 - \$24.92
Lifeguard/Swim Instructor	pt079	\$11.83 - \$14.38	pt077	\$15.11 - \$18.39
Management Intern (Graduate)	N/A	\$20.00	N/A	\$20.00
Management Intern (Undergraduate)	N/A	\$15.00	N/A	\$15.00
Office Aide	pt080	\$11.93 - \$14.50	pt077	\$15.11 - \$18.39
Part-Time Call Taker	pt135	\$19.88 - \$24.17	pt110	\$19.98 - \$24.30
Police Cadet	pt090	\$13.02 - \$15.83	pt077	\$15.11 - \$18.39
Police Dispatcher	pt156	\$24.04 - \$29.21	pt140	\$25.75 - \$31.32
Police Records Clerk	pt099	\$14.54 - \$17.68	pt088	\$16.59 - \$20.19
Property & Evidence Specialist I	pt127	\$18.53 - \$22.53	pt112	\$20.32 - \$24.72
Recreation Aide	pt090	\$13.02 - \$15.83	pt077	\$15.11 - \$18.39

City of National City Human Resources Department

PART-TIME and SEASONAL SALARY POSITIONS January 1, 2021

POSITION TITLE	CURRENT SALARY RANGE	CURRENT HOURLY SALARY	NEW SALARY RANGE	NEW HOURLY SALARY
Recreation Leader I	pt068	\$10.74 - \$13.06	pt078	\$15.24 - \$18.56
Recreation Leader II	pt069	\$10.82 - \$13.16	pt079	\$15.37 - \$18.69
Recreation Leader III	pt079	\$11.83 - \$14.38	pt080	\$15.50 - \$18.86
Recreation Specialist	pt074	\$11.33 - \$13.76	pt080	\$15.50 - \$18.86
Seasonal Park Aide	pt089	\$12.93 - \$15.72	pt077	\$15.11 - \$18.39
Senior Library Technician	pt129	\$18.88 - \$22.95	pt119	\$21.56 - \$26.22
Senior Lifeguard	pt089	\$12.93 - \$15.72	pt078	\$15.24 - \$18.56
Stock Clerk/Storekeeper	pt090	\$13.02 - \$15.83	pt077	\$15.11 - \$18.39
Student Worker	pt090	\$13.02 - \$15.83	pt077	\$15.11 - \$18.39

RANGE	STEP	HOURLY	BASE	BIWEEKLY	MONTHLY	ANNUAL
pt068	A	14.00	1,120.00	1,120.00	2,426.67	29,120.00
	B	14.70	1,176.00	1,176.00	2,548.00	30,576.00
	C	15.44	1,235.20	1,235.20	2,676.27	32,115.20
	D	16.22	1,297.60	1,297.60	2,811.47	33,737.60
	E	17.04	1,363.20	1,363.20	2,953.60	35,443.20
pt069	A	14.12	1,129.60	1,129.60	2,447.47	29,369.60
	B	14.83	1,186.40	1,186.40	2,570.53	30,846.40
	C	15.58	1,246.40	1,246.40	2,700.53	32,406.40
	D	16.36	1,308.80	1,308.80	2,835.73	34,028.80
	E	17.18	1,374.40	1,374.40	2,977.87	35,734.40
pt070	A	14.24	1,139.20	1,139.20	2,468.27	29,619.20
	B	14.96	1,196.80	1,196.80	2,593.07	31,116.80
	C	15.71	1,256.80	1,256.80	2,723.07	32,676.80
	D	16.50	1,320.00	1,320.00	2,860.00	34,320.00
	E	17.33	1,386.40	1,386.40	3,003.87	36,046.40
pt071	A	14.36	1,148.80	1,148.80	2,489.07	29,868.80
	B	15.08	1,206.40	1,206.40	2,613.87	31,366.40
	C	15.84	1,267.20	1,267.20	2,745.60	32,947.20
	D	16.64	1,331.20	1,331.20	2,884.27	34,611.20
	E	17.48	1,398.40	1,398.40	3,029.87	36,358.40
pt072	A	14.48	1,158.40	1,158.40	2,509.87	30,118.40
	B	15.21	1,216.80	1,216.80	2,636.40	31,636.80
	C	15.98	1,278.40	1,278.40	2,769.87	33,238.40
	D	16.78	1,342.40	1,342.40	2,908.53	34,902.40
	E	17.62	1,409.60	1,409.60	3,054.13	36,649.60
pt073	A	14.60	1,168.00	1,168.00	2,530.67	30,368.00
	B	15.33	1,226.40	1,226.40	2,657.20	31,886.40
	C	16.10	1,288.00	1,288.00	2,790.67	33,488.00
	D	16.91	1,352.80	1,352.80	2,931.07	35,172.80
	E	17.76	1,420.80	1,420.80	3,078.40	36,940.80
pt074	A	14.72	1,177.60	1,177.60	2,551.47	30,617.60
	B	15.46	1,236.80	1,236.80	2,679.73	32,156.80
	C	16.24	1,299.20	1,299.20	2,814.93	33,779.20
	D	17.06	1,364.80	1,364.80	2,957.07	35,484.80
	E	17.92	1,433.60	1,433.60	3,106.13	37,273.60

RANGE	STEP	HOURLY	BASE	BIWEEKLY	MONTHLY	ANNUAL
pt075	Α	14.85	1,188.00	1,188.00	2,574.00	30,888.00
	В	15.60	1,248.00	1,248.00	2,704.00	32,448.00
	С	16.38	1,310.40	1,310.40	2,839.20	34,070.40
	D	17.20	1,376.00	1,376.00	2,981.33	35,776.00
	E	18.06	1,444.80	1,444.80	3,130.40	37,564.80
pt076	Α	14.98	1,198.40	1,198.40	2,596.53	31,158.40
	В	15.73	1,258.40	1,258.40	2,726.53	32,718.40
	С	16.52	1,321.60	1,321.60	2,863.47	34,361.60
	D	17.35	1,388.00	1,388.00	3,007.33	36,088.00
	E	18.22	1,457.60	1,457.60	3,158.13	37,897.60
pt077	Α	15.11	1,208.80	1,208.80	2,619.07	31,428.80
•	В	15.87	1,269.60	1,269.60	2,750.80	33,009.60
	С	16.67	1,333.60	1,333.60	2,889.47	34,673.60
	D	17.51	1,400.80	1,400.80	3,035.07	36,420.80
	E	18.39	1,471.20	1,471.20	3,187.60	38,251.20
pt078	Α	15.24	1,219.20	1,219.20	2,641.60	31,699.20
ριστο	В	16.01	1,280.80	1,280.80	2,775.07	33,300.80
	Č	16.82	1,345.60	1,345.60	2,915.47	34,985.60
	D	17.67	1,413.60	1,413.60	3,062.80	36,753.60
	Ē	18.56	1,484.80	1,484.80	3,217.07	38,604.80
pt079	Α	15.37	1,229.60	1,229.60	2,664.13	31,969.60
	В	16.14	1,291.20	1,291.20	2,797.60	33,571.20
	С	16.95	1,356.00	1,356.00	2,938.00	35,256.00
	D E	17.80	1,424.00	1,424.00	3,085.33	37,024.00
	E	18.69	1,495.20	1,495.20	3,239.60	38,875.20
pt080	Α	15.50	1,240.00	1,240.00	2,686.67	32,240.00
•	В	16.28	1,302.40	1,302.40	2,821.87	33,862.40
	С	17.10	1,368.00	1,368.00	2,964.00	35,568.00
	D	17.96	1,436.80	1,436.80	3,113.07	37,356.80
	Е	18.86	1,508.80	1,508.80	3,269.07	39,228.80
m+0.04	۸	45.00	4.050.40	4.050.40	0.700.00	00 540 40
pt081	A	15.63	1,250.40	1,250.40	2,709.20	32,510.40
	B C	16.42	1,313.60	1,313.60	2,846.13	34,153.60
		17.25	1,380.00	1,380.00	2,990.00	35,880.00
	D E	18.12	1,449.60	1,449.60	3,140.80	37,689.60
	C	19.03	1,522.40	1,522.40	3,298.53	39,582.40

CITY OF NATIONAL CITY PART-TIME & SEASONAL POSITIONS EFFECTIVE: IANHARY 4, 2024

RANGE	STEP	HOURLY	BASE	BIWEEKLY	MONTHLY	ANNUAL
pt082	A	15.76	1,260.80	1,260.80	2,731.73	32,780.80
	В	16.55	1,324.00	1,324.00	2,868.67	34,424.00
	C	17.38	1,390.40	1,390.40	3,012.53	36,150.40
	D	18.25	1,460.00	1,460.00	3,163.33	37,960.00
	E	19.17	1,533.60	1,533.60	3,322.80	39,873.60
pt083	Α	15.89	1,271.20	1,271.20	2,754.27	33,051.20
	В	16.69	1,335.20	1,335.20	2,892.93	34,715.20
	С	17.53	1,402.40	1,402.40	3,038.53	36,462.40
	D	18.41	1,472.80	1,472.80	3,191.07	38,292.80
	E	19.34	1,547.20	1,547.20	3,352.27	40,227.20
pt084	Α	16.03	1,282.40	1,282.40	2,778.53	33,342.40
•	В	16.84	1,347.20	1,347.20	2,918.93	35,027.20
	С	17.69	1,415.20	1,415.20	3,066.27	36,795.20
	D	18.58	1,486.40	1,486.40	3,220.53	38,646.40
	E	19.51	1,560.80	1,560.80	3,381.73	40,580.80
pt085	Α	16.17	1,293.60	1,293.60	2,802.80	33,633.60
ptoco	В	16.98	1,358.40	1,358.40	2,943.20	35,318.40
	Ċ	17.83	1,426.40	1,426.40	3,090.53	37,086.40
	Ď	18.73	1,498.40	1,498.40	3,246.53	38,958.40
	Ē	19.67	1,573.60	1,573.60	3,409.47	40,913.60
	_					
pt086	A	16.31	1,304.80	1,304.80	2,827.07	33,924.80
	В	17.13	1,370.40	1,370.40	2,969.20	35,630.40
	С	17.99	1,439.20	1,439.20	3,118.27	37,419.20
	D	18.89	1,511.20	1,511.20	3,274.27	39,291.20
	Е	19.84	1,587.20	1,587.20	3,438.93	41,267.20
pt087	Α	16.45	1,316.00	1,316.00	2,851.33	34,216.00
	В	17.28	1,382.40	1,382.40	2,995.20	35,942.40
	С	18.15	1,452.00	1,452.00	3,146.00	37,752.00
	D	19.06	1,524.80	1,524.80	3,303.73	39,644.80
	E	20.02	1,601.60	1,601.60	3,470.13	41,641.60
pt088	Α	16.59	1,327.20	1,327.20	2,875.60	34,507.20
piooo	В	17.42	1,393.60	1,393.60	3,019.47	36,233.60
	Č	18.30	1,464.00	1,464.00	3,172.00	38,064.00
	D	19.22	1,537.60	1,537.60	3,331.47	39,977.60
	E	20.19	1,615.20	1,615.20	3,499.60	41,995.20
		,	.,010140	1,010.20	3, 103.00	. 1,000.20

RANGE	STEP	HOURLY	BASE	BIWEEKLY	MONTHLY	ANNUAL
pt089	Α	16.73	1,338.40	1,338.40	2,899.87	34,798.40
	В	17.57	1,405.60	1,405.60	3,045.47	36,545.60
	С	18.45	1,476.00	1,476.00	3,198.00	38,376.00
	D	19.38	1,550.40	1,550.40	3,359.20	40,310.40
	E	20.35	1,628.00	1,628.00	3,527.33	42,328.00
pt090	Α	16.87	1,349.60	1,349.60	2,924.13	35,089.60
	В	17.72	1,417.60	1,417.60	3,071.47	36,857.60
	С	18.61	1,488.80	1,488.80	3,225.73	38,708.80
	D	19.55	1,564.00	1,564.00	3,388.67	40,664.00
	Е	20.53	1,642.40	1,642.40	3,558.53	42,702.40
pt091	A	17.01	1,360.80	1,360.80	2,948.40	35,380.80
	В	17.87	1,429.60	1,429.60	3,097.47	37,169.60
	C	18.77	1,501.60	1,501.60	3,253.47	39,041.60
	D	19.71	1,576.80	1,576.80	3,416.40	40,996.80
	E	20.70	1,656.00	1,656.00	3,588.00	43,056.00
pt092	۸	17.15	1 272 00	4 272 00	0.070.67	25 672 00
piosz	A B	18.01	1,372.00 1,440.80	1,372.00 1,440.80	2,972.67	35,672.00
	C	18.92	1,513.60	1,513.60	3,121.73 3,279.47	37,460.80 39,353.60
	D	19.87	1,589.60	1,589.60	3,444.13	41,329.60
	E	20.87	1,669.60	1,669.60	3,617.47	43,409.60
	-	20.01	1,000.00	1,000.00	0,017.47	40,400.00
pt093	Α	17.30	1,384.00	1,384.00	2,998.67	35,984.00
•	В	18.17	1,453.60	1,453.60	3,149.47	37,793.60
	С	19.08	1,526.40	1,526.40	3,307.20	39,686.40
	D	20.04	1,603.20	1,603.20	3,473.60	41,683.20
	Е	21.05	1,684.00	1,684.00	3,648.67	43,784.00
pt094	Α	17.45	1,396.00	1,396.00	3,024.67	36,296.00
	В	18.33	1,466.40	1,466.40	3,177.20	38,126.40
	. C	19.25	1,540.00	1,540.00	3,336.67	40,040.00
	D	20.22	1,617.60	1,617.60	3,504.80	42,057.60
	E	21.24	1,699.20	1,699.20	3,681.60	44,179.20
	_					
pt095	A	17.60	1,408.00	1,408.00	3,050.67	36,608.00
	В	18.48	1,478.40	1,478.40	3,203.20	38,438.40
	C	19.41	1,552.80	1,552.80	3,364.40	40,372.80
	D	20.39	1,631.20	1,631.20	3,534.27	42,411.20
	Е	21.41	1,712.80	1,712.80	3,711.07	44,532.80
pt096	Α	17.75	1,420.00	1,420.00	3,076.67	36,920.00
p.000	. 1	11.10	1,720.00	1,720.00	0,010.01	00,020.00

		,				
RANGE	STEP	HOURLY	BASE	BIWEEKLY	MONTHLY	ANNUAL
	В	18.64	1,491.20	1,491.20	3,230.93	38,771.20
	С	19.58	1,566.40	1,566.40	3,393.87	40,726.40
	D	20.56	1,644.80	1,644.80	3,563.73	42,764.80
	Е	21.59	1,727.20	1,727.20	3,742.27	44,907.20
pt097	Α	17.90	1,432.00	1,432.00	3,102.67	37,232.00
	В	18.80	1,504.00	1,504.00	3,258.67	39,104.00
	С	19.74	1,579.20	1,579.20	3,421.60	41,059.20
	D	20.73	1,658.40	1,658.40	3,593.20	43,118.40
	E	21.77	1,741.60	1,741.60	3,773.47	45,281.60
pt098	Α	18,05	1,444.00	1,444.00	3,128.67	37,544.00
	В	18.96	1,516.80	1,516.80	3,286.40	39,436.80
	С	19.91	1,592.80	1,592.80	3,451.07	41,412.80
	D	20.91	1,672.80	1,672.80	3,624.40	43,492.80
	E	21.96	1,756.80	1,756.80	3,806.40	45,676.80
pt099	A	18.20	1,456.00	1,456.00	3,154.67	37,856.00
	В	19.11	1,528.80	1,528.80	3,312.40	39,748.80
	С	20.07	1,605.60	1,605.60	3,478.80	41,745.60
	Ð	21.08	1,686.40	1,686.40	3,653.87	43,846.40
	E	22.14	1,771.20	1,771.20	3,837.60	46,051.20
n+100	٨	40.05	4 469 00	4 400 00	0.400.07	20.460.00
pt100	A	18.35	1,468.00	1,468.00	3,180.67	38,168.00
	В	19.27	1,541.60	1,541.60	3,340.13	40,081.60
	C	20.24	1,619.20	1,619.20	3,508.27	42,099.20
	D	21.26	1,700.80	1,700.80	3,685.07	44,220.80
	E	22,33	1,786.40	1,786.40	3,870.53	46,446.40
pt101	Α	18.51	1,480.80	1,480.80	3,208.40	38,500.80
ptioi	В	19.44	1,555.20	1,555.20	3,369.60	40,435.20
	С	20.42		•		
	D		1,633.60	1,633.60	3,539.47	42,473.60
	E	21.45	1,716.00	1,716.00	3,718.00	44,616.00
	-	22.53	1,802.40	1,802.40	3,905.20	46,862.40
pt102	Α	18.67	1,493.60	1,493.60	3,236.13	38,833.60
prioz	В	19.61	1,568.80	1,568.80	3,399.07	40,788.80
	C	20.60	1,648.00	1,648.00	3,570.67	42,848.00
	D	21.63	1,730.40	1,730.40	3,749.20	44,990.40
	E	21.03 22.72	1,730.40	1,730.40 1,817.60	3,749.20 3,938.13	44,990.40 47,257.60
	L	22.12	1,017.00	1,017.00	৩,৯৩৫.1৩	41,201.00
pt103	Α	18.83	1,506.40	1,506.40	3,263.87	39,166.40
P50	В	19.78	1,582.40	1,582.40	3,428.53	41,142.40
	_	10.10	1,002.70	1,002.70	5, 720.00	11,172.70

RANGE	STEP	HOURLY	BASE	BIWEEKLY	MONTHLY	ANNUAL
	С	20.77	1,661.60	1,661.60	3,600.13	43,201.60
	D	21.81	1,744.80	1,744.80	3,780.40	45,364.80
	E	22.91	1,832.80	1,832.80	3,971.07	47,652.80
pt104	Α	18.99	1,519.20	1 510 20	3,291.60	20, 400, 20
prior	В	19.94	1,519.20	1,519.20 1,595.20	3,456.27	39,499.20 41,475.20
	C	20.94	1,675.20	1,675.20	3,629.60	43,555.20
	D	21.99	1,759.20	1,759.20	3,811.60	45,739.20
	Ē	23.09	1,847.20	1,847.20	4,002.27	48,027.20
pt105	Α	19.15	1,532.00	1,532.00	3,319.33	39,832.00
	В	20.11	1,608.80	1,608.80	3,485.73	41,828.80
	C	21.12	1,689.60	1,689.60	3,660.80	43,929.60
	D	22.18	1,774.40	1,774.40	3,844.53	46,134.40
	E.	23.29	1,863.20	1,863.20	4,036.93	48,443.20
pt106	Α	19.31	1,544.80	1,544.80	3,347.07	40,164.80
private	В	20.28	1,622.40	1,622.40	3,515.20	42,182.40
	C	21.30	1,704.00	1,704.00	3,692.00	44,304.00
	D	22.37	1,789.60	1,789.60	3,877.47	46,529.60
	E	23.49	1,879.20	1,879.20	4,071.60	48,859.20
1407		40.4				
pt107	A	19.47	1,557.60	1,557.60	3,374.80	40,497.60
	В	20.45	1,636.00	1,636.00	3,544.67	42,536.00
	С	21.48	1,718.40	1,718.40	3,723.20	44,678.40
	D E	22.56	1,804.80	1,804.80	3,910.40	46,924.80
	E	23.69	1,895.20	1,895.20	4,106.27	49,275.20
pt108	Α	19.64	1,571.20	1,571.20	3,404.27	40,851.20
·	В	20.63	1,650.40	1,650.40	3,575.87	42,910.40
	С	21.67	1,733.60	1,733.60	3,756.13	45,073.60
	D	22.76	1,820.80	1,820.80	3,945.07	47,340.80
	E	23.90	1,912.00	1,912.00	4,142.67	49,712.00
-400	۵	40.04	4 504 00	4 504 00	0.400.70	44.004.00
pt109	A	19.81	1,584.80	1,584.80	3,433.73	41,204.80
	В	20.81	1,664.80	1,664.80	3,607.07	43,284.80
	С	21.86	1,748.80	1,748.80	3,789.07	45,468.80
	D E	22.96	1,836.80	1,836.80	3,979.73	47,756.80
	E.	24.11	1,928.80	1,928.80	4,179.07	50,148.80
pt110	Α	19.98	1,598.40	1,598.40	3,463.20	41,558.40

RANGE	STEP	HOURLY	BASE	BIWEEKLY	MONTHLY	ANNUAL
	В	20.98	1,678.40	1,678.40	3,636.53	43,638.40
	С	22.03	1,762.40	1,762.40	3,818.53	45,822.40
	D	23.14	1,851.20	1,851.20	4,010.93	48,131.20
	E	24.30	1,944.00	1,944.00	4,212.00	50,544.00
pt111	Α	20.15	1,612.00	1,612.00	3,492.67	41,912.00
•	В	21.16	1,692.80	1,692.80	3,667.73	44,012.80
	С	22.22	1,777.60	1,777.60	3,851.47	46,217.60
	D	23.34	1,867.20	1,867.20	4,045.60	48,547.20
	E	24.51	1,960.80	1,960.80	4,248.40	50,980.80
pt112	Α	20.32	1,625.60	1,625.60	3,522.13	42,265.60
P	В	21.34	1,707.20	1,707.20	3,698.93	44,387.20
	Ĉ	22.41	1,792.80	1,792.80	3,884.40	46,612.80
	D	23.54	1,883.20	1,883.20	4,080.27	48,963.20
	E	24.72	1,977.60	1,977.60	4,284.80	51,417.60
pt113	Α	20.49	1,639.20	1,639.20	3,551.60	42,619.20
	В	21.52	1,721.60	1,721.60	3,730.13	44,761.60
	С	22.60	1,808.00	1,808.00	3,917.33	47,008.00
	D	23.73	1,898.40	1,898.40	4,113.20	49,358.40
	Е	24.92	1,993.60	1,993.60	4,319.47	51,833.60
	_					
pt114	Α	20.66	1,652.80	1,652.80	3,581.07	42,972.80
	В	21.70	1,736.00	1,736.00	3,761.33	45,136.00
	С	22.79	1,823.20	1,823.20	3,950.27	47,403.20
	D	23.93	1,914.40	1,914.40	4,147.87	49,774.40
	E	25.13	2,010.40	2,010.40	4,355.87	52,270.40
pt115	Α	20.84	1,667.20	1,667.20	3,612.27	43,347.20
priio	В	21.89	1,751.20	1,751.20	3,794.27	45,531.20
	č	22.99	1,839.20	1,839.20	3,984.93	47,819.20
	Ď	24.14	1,931.20	1,931.20	4,184.27	50,211.20
	Ē	25.35	2,028.00	2,028.00	4,394.00	52,728.00
pt116	Α	21.02	1,681.60	1,681.60	3,643.47	43,721.60
-	В	22.08	1,766.40	1,766.40	3,827.20	45,926.40
	С	23.19	1,855.20	1,855.20	4,019.60	48,235.20
	D	24.35	1,948.00	1,948.00	4,220.67	50,648.00
	E	25.57	2,045.60	2,045.60	4,432.13	53,185.60

RANGE	STEP	HOURLY	BASE	BIWEEKLY	MONTHLY	ANNUAL
pt117	Α	21.20	1,696.00	1,696.00	3,674.67	44,096.00
	В	22.26	1,780.80	1,780.80	3,858.40	46,300.80
	С	23.38	1,870.40	1,870.40	4,052.53	48,630.40
	D	24.55	1,964.00	1,964.00	4,255.33	51,064.00
	E	25.78	2,062.40	2,062.40	4,468.53	53,622.40
pt118	Α	21.38	1,710.40	1,710.40	3,705.87	44,470.40
	В	22.45	1,796.00	1,796.00	3,891.33	46,696.00
	С	23.58	1,886.40	1,886.40	4,087.20	49,046.40
	D	24.76	1,980.80	1,980.80	4,291.73	51,500.80
	E	26.00	2,080.00	2,080.00	4,506.67	54,080.00
pt119	Α	21.56	1,724.80	1,724.80	3,737.07	44,844.80
pt. 10	В	22.64	1,811.20	1,811.20	3,924.27	47,091.20
	Ċ	23.78	1,902.40	1,902.40	4,121.87	49,462.40
	D	24.97	1,997.60	1,997.60	4,328.13	51,937.60
	E	26.22	2,097.60	2,097.60	4,544.80	54,537.60
pt120	Α	21.74	1,739.20	1,739.20	3,768.27	45,219.20
	В	22.83	1,826.40	1,826.40	3,957.20	47,486.40
	С	23.98	1,918.40	1,918.40	4,156.53	49,878.40
	D	25.18	2,014.40	2,014.40	4,364.53	52,374.40
	Е	26.44	2,115.20	2,115.20	4,582.93	54,995.20
pt121	Α	21.92	1,753.60	1,753.60	3,799.47	45,593.60
ptizi	В	23.02	1,841.60	1,841.60	3,990.13	47,881.60
	č	24.18	1,934.40	1,934.40	4,191.20	50,294.40
	D	25.39	2,031.20	2,031.20	4,400.93	52,811.20
	E	26.66	2,132.80	2,132.80	4,621.07	55,452.80
pt122	Α	22.11	1,768.80	1,768.80	3,832.40	45,988.80
	В	23.22	1,857.60	1,857.60	4,024.80	48,297.60
	С	24.39	1,951.20	1,951.20	4,227.60	50,731.20
	D	25.61	2,048.80	2,048.80	4,439.07	53,268.80
	E	26.90	2,152.00	2,152.00	4,662.67	55,952.00
nt102	٨	20.20	1 704 00	170100	0.005.00	46 204 00
pt123	A B	22.30	1,784.00 1,873.60	1,784.00	3,865.33	46,384.00
	C	23.42 24.60	·	1,873.60	4,059.47	48,713.60
	D	25.83	1,968.00	1,968.00	4,264.00	51,168.00 53,736.40
	E	25.83 27.13	2,066.40 2,170.40	2,066.40 2,170.40	4,477.20 4,702.53	53,726.40 56,430.40
	L	21.13	۷, ۱۱۷.40	2,170. 4 0	4,102.00	JU,43U.4U

RANGE	STEP	HOURLY	BASE	BIWEEKLY	MONTHLY	ANNUAL
pt124	Α	22.49	1,799.20	1,799.20	3,898.27	46,779.20
	В	23.62	1,889.60	1,889.60	4,094.13	49,129.60
	С	24.81	1,984.80	1,984.80	4,300.40	51,604.80
	D	26.06	2,084.80	2,084.80	4,517.07	54,204.80
	Ε	27.37	2,189.60	2,189.60	4,744.13	56,929.60
pt125	Α	22.68	1,814.40	1,814.40	3,931.20	47,174.40
•	В	23.82	1,905.60	1,905.60	4,128.80	49,545.60
	С	25.02	2,001.60	2,001.60	4,336.80	52,041.60
	D	26.28	2,102.40	2,102.40	4,555.20	54,662.40
	E	27.60	2,208.00	2,208.00	4,784.00	57,408.00
pt126	Α	22.87	1,829.60	1,829.60	3,964.13	47,569.60
pt120	В	24.02	1,921.60	1,921.60	4,163.47	49,961.60
	Ċ	25.23	2,018.40	2,018.40	4,373.20	52,478.40
	D	26.50	2,120.00	2,120.00	4,593.33	55,120.00
	Ē	27.83	2,226.40	2,226.40	4,823.87	57,886.40
	_	21100	2,220.10	2,220.10		01,000.10
pt127	Α	23.06	1,844.80	1,844.80	3,997.07	47,964.80
	В	24.22	1,937.60	1,937.60	4,198.13	50,377.60
	С	25.44	2,035.20	2,035.20	4,409.60	52,915.20
	D	26.72	2,137.60	2,137.60	4,631.47	55,577.60
	Е	28.06	2,244.80	2,244.80	4,863.73	58,364.80
pt128	Α	23.26	1,860.80	1,860.80	4,031.73	48,380.80
F	В	24.43	1,954.40	1,954.40	4,234.53	50,814.40
	С	25.66	2,052.80	2,052.80	4,447.73	53,372.80
	D	26.95	2,156.00	2,156.00	4,671.33	56,056.00
	Е	28.30	2,264.00	2,264.00	4,905.33	58,864.00
pt129	۸	23.46	1,876.80	4 976 90	1.066.40	48,796.80
pt129	A B	23.46 24.64		1,876.80	4,066.40	•
	C	24.0 4 25.88	1,971.20	1,971.20	4,270.93	51,251.20
	D	27.18	2,070.40 2,174.40	2,070.40	4,485.87 4,711.20	53,830.40
	E	28.54	•	2,174.40	•	56,534.40
	L	20.34	2,283.20	2,283.20	4,946.93	59,363.20
pt130	Α	23.66	1,892.80	1,892.80	4,101.07	49,212.80
	В	24.85	1,988.00	1,988.00	4,307.33	51,688.00
	С	26.10	2,088.00	2,088.00	4,524.00	54,288.00
	D	27.41	2,192.80	2,192.80	4,751.07	57,012.80
	Е	28.79	2,303.20	2,303.20	4,990.27	59,883.20
				•		

RANGE	STEP	HOURLY	BASE	BIWEEKLY	MONTHLY	ANNUAL
pt131	Α	23.86	1,908.80	1,908.80	4,135.73	49,628.80
	В	25.06	2,004.80	2,004.80	4,343.73	52,124.80
	С	26.32	2,105.60	2,105.60	4,562.13	54,745.60
	D	27.64	2,211.20	2,211.20	4,790.93	57,491.20
	E	29.03	2,322.40	2,322.40	5,031.87	60,382.40
pt132	Α	24.06	1,924.80	1,924.80	4,170.40	50,044.80
	В	25.27	2,021.60	2,021.60	4,380.13	52,561.60
	С	26.54	2,123.20	2,123.20	4,600.27	55,203.20
	D	27.87	2,229.60	2,229.60	4,830.80	57,969.60
	E	29.27	2,341.60	2,341.60	5,073.47	60,881.60
pt133	Α	24.26	1,940.80	1,940.80	4,205.07	50,460.80
·	В	25.48	2,038.40	2,038.40	4,416.53	52,998.40
	С	26.76	2,140.80	2,140.80	4,638.40	55,660.80
	D	28.10	2,248.00	2,248.00	4,870.67	58,448.00
	E	29.51	2,360.80	2,360.80	5,115.07	61,380.80
pt134	Α	24.47	1,957.60	1,957.60	4,241.47	50,897.60
ptio	В	25.70	2,056.00	2,056.00	4,454.67	53,456.00
	C	26.99	2,159.20	2,159.20	4,678.27	56,139.20
	D	28.34	2,267.20	2,267.20	4,912.27	58,947.20
	Ē	29.76	2,380.80	2,380.80	5,158.40	61,900.80
					·	·
pt135	Α	24.68	1,974.40	1,974.40	4,277.87	51,334.40
	В	25.92	2,073.60	2,073.60	4,492.80	53,913.60
	С	27.22	2,177.60	2,177.60	4,718.13	56,617.60
	D	28.59	2,287.20	2,287.20	4,955.60	59,467.20
	E	30.02	2,401.60	2,401.60	5,203.47	62,441.60
pt136	Α	24.89	1,991.20	1,991.20	4,314.27	51,771.20
ptioo	В	26.14	2,091.20	2,091.20	4,530.93	54,371.20
	Č	27.45	2,196.00	2,196.00	4,758.00	57,096.00
	D	28.83	2,306.40	2,306.40	4,997.20	59,966.40
	E	30.28	2,422.40	2,422.40	5,248.53	62,982.40
	_	00,20	2,122.10	2,122,10	0,2 10.00	02,002.10
pt137	Α	25.10	2,008.00	2,008.00	4,350.67	52,208.00
•	В	26.36	2,108.80	2,108.80	4,569.07	54,828.80
	C	27.68	2,214.40	2,214.40	4,797.87	57,574.40
	D	29.07	2,325.60	2,325.60	5,038.80	60,465.60
	E	30.53	2,442.40	2,442.40	5,291.87	63,502.40

RANGE	STEP	HOURLY	BASE	BIWEEKLY	MONTHLY	ANNUAL
pt138	Α	25.31	2,024.80	2,024.80	4,387.07	52,644.80
•	В	26.58	2,126.40	2,126.40	4,607.20	55,286.40
	С	27.91	2,232.80	2,232.80	4,837.73	58,052.80
	D	29.31	2,344.80	2,344.80	5,080.40	60,964.80
	E	30.78	2,462.40	2,462.40	5,335.20	64,022.40
pt139	Α	25.53	2,042.40	2,042.40	4,425.20	53,102.40
ρίτου	В	26.81	2,144.80	2,144.80	4,647.07	55,764.80
	C	28.16	2,144.80	2,252.80	4,881.07	58,572.80
	D	29.57	2,365.60	2,365.60	5,125.47	61,505.60
	E	31.05	2,484.00	2,484.00	5,382.00	64,584.00
pt140	Α	25.75	2,060.00	2,060.00	4,463.33	53,560.00
	В	27.04	2,163.20	2,163.20	4,686.93	56,243.20
	С	28.40	2,272.00	2,272.00	4,922.67	59,072.00
	D	29.82	2,385.60	2,385.60	5,168.80	62,025.60
	E	31.32	2,505.60	2,505.60	5,428.80	65,145.60
pt141	Α	25.97	2,077.60	2,077.60	4,501.47	54,017.60
F	В	27.27	2,181.60	2,181.60	4,726.80	56,721.60
	Ċ	28.64	2,291.20	2,291.20	4,964.27	59,571.20
	Ď	30.08	2,406.40	2,406.40	5,213.87	62,566.40
	Ē	31.59	2,527.20	2,527.20	5,475.60	65,707.20
pt142	Α	26.19	2,095.20	2,095.20	4,539.60	54,475.20
	В	27.50	2,200.00	2,200.00	4,766.67	57,200.00
	С	28.88	2,310.40	2,310.40	5,005.87	60,070.40
	D	30.33	2,426.40	2,426.40	5,257.20	63,086.40
	Е	31.85	2,548.00	2,548.00	5,520.67	66,248.00
pt143	Α	26.41	2,112.80	2,112.80	4,577.73	54,932.80
pti-io	В	27.74	2,219.20	2,219.20	4,808.27	57,699.20
	Č	29.13	2,330.40	2,330.40	5,049.20	60,590.40
	Ď	30.59	2,447.20	2,447.20	5,302.27	63,627.20
	Ē	32.12	2,569.60	2,569.60	5,567.47	66,809.60
pt144	Α	26.63	2,130.40	2,130.40	4,615.87	55,390.40
	В	27.97	2,237.60	2,237.60	4,848.13	58,177.60
	С	29.37	2,349.60	2,349.60	5,090.80	61,089.60
	D	30.84	2,467.20	2,467.20	5,345.60	64,147.20
	E	32.39	2,591.20	2,591.20	5,614.27	67,371.20

RANGE	STEP	HOURLY	BASE	BIWEEKLY	MONTHLY	ANNUAL
pt145	Α	26.86	2,148.80	2,148.80	4,655.73	55,868.80
	В	28.21	2,256.80	2,256.80	4,889.73	58,676.80
	С	29.63	2,370.40	2,370.40	5,135.87	61,630.40
	D	31.12	2,489.60	2,489.60	5,394.13	64,729.60
	E	32.68	2,614.40	2,614.40	5,664.53	67,974.40
pt146	Α	27.09	2,167.20	2,167.20	4,695.60	56,347.20
	В	28.45	2,276.00	2,276.00	4,931.33	59,176.00
	С	29.88	2,390.40	2,390.40	5,179.20	62,150.40
	D	31.38	2,510.40	2,510.40	5,439.20	65,270.40
	E	32.95	2,636.00	2,636.00	5,711.33	68,536.00
pt147	Α	27.32	2,185.60	2,185.60	4,735.47	56,825.60
	В	28.69	2,295.20	2,295.20	4,972.93	59,675.20
	С	30.13	2,410.40	2,410.40	5,222.53	62,670.40
	D	31.64	2,531.20	2,531.20	5,484.27	65,811.20
	Ε	33.23	2,658.40	2,658.40	5,759.87	69,118.40
pt148	Α	27.55	2,204.00	2,204.00	4,775.33	57,304.00
	В	28.93	2,314.40	2,314.40	5,014.53	60,174.40
	С	30.38	2,430.40	2,430.40	5,265.87	63,190.40
	D	31.90	2,552.00	2,552.00	5,529.33	66,352.00
	E	33.50	2,680.00	2,680.00	5,806.67	69,680.00
pt149	Α	27.78	2,222.40	2,222.40	4,815.20	57,782.40
ретто	В	29.17	2,333.60	2,333.60	5,056.13	60,673.60
	Č	30.63	2,450.40	2,450.40	5,309.20	63,710.40
	D	32.17	2,573.60	2,573.60	5,576.13	66,913.60
	Ē	33.78	2,702.40	2,702.40	5,855.20	70,262.40
	٨	00.00	0.044.00	0.044.00	4.050.00	F0 004 00
pt150	A	28.02	2,241.60	2,241.60	4,856.80	58,281.60
	B C	29.43	2,354.40	2,354.40	5,101.20	61,214.40
	D	30.91 32.46	2,472.80	2,472.80	5,357.73	64,292.80
	E	32.46 34.09	2,596.80	2,596.80	5,626.40	67,516.80
	E.	34.09	2,727.20	2,727.20	5,908.93	70,907.20
pt151	Α	28.26	2,260.80	2,260.80	4,898.40	58,780.80
	В	29.68	2,374.40	2,374.40	5,144.53	61,734.40
	С	31.17	2,493.60	2,493.60	5,402.80	64,833.60
	D	32.73	2,618.40	2,618.40	5,673.20	68,078.40
	E	34.37	2,749.60	2,749.60	5,957.47	71,489.60

CITY OF NATIONAL CITY PART-TIME & SEASONAL POSITIONS EFFECTIVE: JANUARY 1, 2021

RANGE	STEP	HOURLY	BASE	BIWEEKLY	MONTHLY	ANNUAL
pt152	Α	28.50	2,280.00	2,280.00	4,940.00	59,280.00
	В	29.93	2,394.40	2,394.40	5,187.87	62,254.40
	С	31.43	2,514.40	2,514.40	5,447.87	65,374.40
	D	33.01	2,640.80	2,640.80	5,721.73	68,660.80
	Е	34.67	2,773.60	2,773.60	6,009.47	72,113.60
pt153	Α	28.74	2,299.20	2,299.20	4,981.60	59,779.20
	В	30.18	2,414.40	2,414.40	5,231.20	62,774.40
	С	31.69	2,535.20	2,535.20	5,492.93	65,915.20
	D	33.28	2,662.40	2,662.40	5,768.53	69,222.40
	Е	34.95	2,796.00	2,796.00	6,058.00	72,696.00
pt154	Α	28.98	2,318.40	2,318.40	5,023.20	60,278.40
•	В	30.43	2,434.40	2,434.40	5,274.53	63,294.40
	С	31.96	2,556.80	2,556.80	5,539.73	66,476.80
	D	33.56	2,684.80	2,684.80	5,817.07	69,804.80
•	E	35.24	2,819.20	2,819.20	6,108.27	73,299.20
pt155	Α	29.23	2,338.40	2,338.40	5,066.53	60,798.40
ptioo	В	30.70	2,456.00	2,456.00	5,321.33	63,856.00
	Ċ	32.24	2,579.20	2,579.20	5,588.27	67,059.20
	Ď	33.86	2,708.80	2,708.80	5,869.07	70,428.80
	Ē	35.56	2,844.80	2,844.80	6,163.73	73,964.80
pt156	۸	29.48	2 250 40	2 250 40	E 100 97	64 249 40
pt150	A B	30.96	2,358.40	2,358.40	5,109.87	61,318.40 64,396.80
	C	32.51	2,476.80 2,600.80	2,476.80 2,600.80	5,366.40 5,635.07	•
	D	34.14	2,731.20	2,731.20	5,917.60	67,620.80 71,011.20
	E	35.85	2,868.00	2,868.00	6,214.00	74,568.00
	_					
pt157	A	29.73	2,378.40	2,378.40	5,153.20	61,838.40
	В	31.22	2,497.60	2,497.60	5,411.47	64,937.60
	С	32.79	2,623.20	2,623.20	5,683.60	68,203.20
	D	34.43	2,754.40	2,754.40	5,967.87	71,614.40
	E	36.16	2,892.80	2,892.80	6,267.73	75,212.80
pt158	Α	29.98	2,398.40	2,398.40	5,196.53	62,358.40
	В	31.48	2,518.40	2,518.40	5,456.53	65,478.40
	С	33.06	2,644.80	2,644.80	5,730.40	68,764.80
	D	34.72	2,777.60	2,777.60	6,018.13	72,217.60
	Е	36.46	2,916.80	2,916.80	6,319.73	75,836.80

RANGE	STEP	HOURLY	BASE	BIWEEKLY	MONTHLY	ANNUAL
pt159	Α	30.23	2,418.40	2,418.40	5,239.87	62,878.40
	В	31.75	2,540.00	2,540.00	5,503.33	66,040.00
	С	33.34	2,667.20	2,667.20	5,778.93	69,347.20
	D	35.01	2,800.80	2,800.80	6,068.40	72,820.80
	E	36.77	2,941.60	2,941.60	6,373.47	76,481.60
pt160	Α	30.49	2,439.20	2,439.20	5,284.93	63,419.20
ptioo	В	32.02	2,439.20	2,561.60	5,550.13	66,601.60
	C	33.63	2,690.40	2,690.40	5,829.20	69,950.40
	D	35.32	2,825.60	2,825.60	6,122.13	73,465.60
	E	37.09	2,967.20	2,967.20	6,428.93	77,147.20

RESOLUTION NO. 2020

RESOLUTION OF THE CITY COUNCIL OF THE CITY OF NATIONAL CITY APPROVING THE SALARY SCHEDULE FOR THE PART-TIME AND SEASONAL EMPLOYEE CLASSIFICATIONS EFFECTIVE JANUARY 1, 2021

WHEREAS, on April 4, 2016, California Governor Jerry Brown signed Senate Bill 3 increasing California's minimum wage each year until it reaches \$15.00 an hour on January 1, 2022, and accordantly effective January 1, 2021, the California minimum wage will increase to \$15.00 an hour; and

WHEREAS, in order to comply with State law, the City of National City compensation plan for the Part-Time and Seasonal employee classifications must be amended to increase the top pay steps that are below \$15.00 an hour, making it necessary to increase other classification salary ranges to maintain the appropriate pay differentials within the classification series, as shown on the attached Exhibit "A", effective as of January 1, 2021.

NOW, THEREFORE, BE IT RESOLVED that the City Council of the City of National City hereby authorizes and approves amending the salary schedule for the Part-Time and Seasonal employee classifications to adjust salaries upwards starting at \$15.00 per hour, effective January 1, 2021, in order to address compaction issues between classifications, align salaries to classifications that are also full-time classifications, and use the revised salary scheduled as a r and adjusting upwards classification salary ranges within the Part-Time and Seasonal employee group to maintain the appropriate pay differentials within the classification series, as shown on the attached Exhibit "A", with an effective date of January 1, 2021.

PASSED and ADOPTED this 15th day of December, 2020.

ATTEST:	Alejandra Sotelo-Solis, Mayor
Michael R. Dalla, City Clerk	
APPROVED AS TO FORM:	
Charles E. Bell Jr., City Attorney	

City of National City Human Resources Department

PART-TIME and SEASONAL SALARY POSITIONS January 1, 2021

POSITION TITLE	CURRENT SALARY RANGE	CURRENT HOURLY SALARY	NEW SALARY RANGE	NEW HOURLY SALARY
Aquatics Manager	pt100	\$14.66 - \$17.81	pt090	\$16.87 - \$20.53
Cashier	pt090	\$13.02 - \$15.83	pt077	\$15.11 - \$18.39
Dishwasher	pt090	\$13.02 - \$15.83	pt077	\$15.11 - \$18.39
Equipment Service Trainee	pt090	\$13.02 - \$15.83	pt077	\$15.11 - \$18.39
Food Services Worker	pt068	\$10.74 - \$13.06	pt077	\$15.11 - \$18.39
Kitchen Aide	pt090	\$13.02 - \$15.83	pt077	\$15.11 - \$18.39
Librarian	pt160	\$24.94 - \$30.31	pt146	\$27.09 - \$32.95
Library Assistant	pt099	\$14.54 - \$17.68	pt082	\$15.76 - \$19.17
Library Clerk (Grant Funded)	pt090	\$13.02 - \$15.83	pt077	\$15.11 - \$18.39
Library Technician	pt124	\$18.04 - \$21.93	pt113	\$20.49 - \$24.92
Lifeguard/Swim Instructor	pt079	\$11.83 - \$14.38	pt077	\$15.11 - \$18.39
Management Intern (Graduate)	N/A	\$20.00	N/A	\$20.00
Management Intern (Undergraduate)	N/A	\$15.00	N/A	\$15.00
Office Aide	pt080	\$11.93 - \$14.50	pt077	\$15.11 - \$18.39
Part-Time Call Taker	pt135	\$19.88 - \$24.17	pt110	\$19.98 - \$24.30
Police Cadet	pt090	\$13.02 - \$15.83	pt077	\$15.11 - \$18.39
Police Dispatcher	pt156	\$24.04 - \$29.21	pt140	\$25.75 - \$31.32
Police Records Clerk	pt099	\$14.54 - \$17.68	pt088	\$16.59 - \$20.19
Property & Evidence Specialist I	pt127	\$18.53 - \$22.53	pt112	\$20.32 - \$24.72
Recreation Aide	pt090	\$13.02 - \$15.83	pt077	\$15.11 - \$18.39

City of National City Human Resources Department

PART-TIME and SEASONAL SALARY POSITIONS January 1, 2021

POSITION TITLE	CURRENT SALARY RANGE	CURRENT HOURLY SALARY	NEW SALARY RANGE	NEW HOURLY SALARY
Recreation Leader I	pt068	\$10.74 - \$13.06	pt078	\$15.24 - \$18.56
Recreation Leader II	pt069	\$10.82 - \$13.16	pt079	\$15.37 - \$18.69
Recreation Leader III	pt079	\$11.83 - \$14.38	pt080	\$15.50 - \$18.86
Recreation Specialist	pt074	\$11.33 - \$13.76	pt080	\$15.50 - \$18.86
Seasonal Park Aide	pt089	\$12.93 - \$15.72	pt077	\$15.11 - \$18.39
Senior Library Technician	pt129	\$18.88 - \$22.95	pt119	\$21.56 - \$26.22
Senior Lifeguard	pt089	\$12.93 - \$15.72	pt078	\$15.24 - \$18.56
Stock Clerk/Storekeeper	pt090	\$13.02 - \$15.83	pt077	\$15.11 - \$18.39
Student Worker	pt090	\$13.02 - \$15.83	pt077	\$15.11 - \$18.39

The following page(s) contain the backup material for Agenda Item: Resolution of the City Council of the City of National City: 1) awarding a contract to Tri Group Construction and Development, Inc. in the amount of \$2,049,491 for the Roosevelt Smart Growth Corridor Project, CIP No. 19-19; 2) authorizing a 25% contingency in the amount of \$512,485 for any unforeseen changes; and 3) authorizing the Mayor to execute the contract. (Engineering/Public Works)

Please scroll down to view the backup material.

CITY OF NATIONAL CITY, CALIFORNIA **COUNCIL AGENDA STATEMENT**

MEETING

December 15, 2020

AGENDA ITEM

St. Water	1200	15. PM	Sec. 19	N March		
	-	nn				-
	_	1771		IT	_	_

Resolution of the City Council of the City of National City, 1) awarding a contract to Tri Group Construction and Development, Inc. in the amount of \$2,049,491 for the Roosevelt Smart Growth Corridor Project, CIP No. 19-19; 2) authorizing a 25% contingency in the amount of \$512,485 for any unforeseen changes; and 3) authorizing the Mayor to execute the contract.

PREPARED BY: Carla Hutchinson, Assistant Engineer - Civil

PHONE: 619-336-4388

EXPLANATION:

See attached explanation.

DEPARTMENT: Engineering and Public Works APPROVED BY:

FINANCIAL STATEMENT:

ACCOUNT NO.

APPROVED:

APPROVED: Fond Valar

FINANCE

Contract Award - \$2,049,491 (funds are available through prior City Council CIP appropriations):

Expenditure Accounts:

296-409-500-598-6605 (Roosevelt Avenue Corridor Smart Growth Revitalization) - \$ 1,780,000 109-409-500-598-6035 SB-1 Gas Tax (RMRA) - \$ 269,491

25% contingency (funds are available through prior City Council CIP appropriations):

Expenditure Account: 109-409-500-598-6035 (SB-1 Gas Tax (RMRA)) - \$512,485

ENVIRONMENTAL

An Addendum, prepared on September 10, 2009, to the National City Downtown Specific Plan, Final Program Environmental Impact Report, February 2005, SCH #2004011110.

ORDINANCE: INTRODUCTION

FINAL ADOPTION

STAFF RECOMMENDATION:

Adopt Resolution awarding a contract to Tri Group Construction and Development, Inc. in the amount of \$2,049,491 for the Roosevelt Smart Growth Corridor Project, CIP No. 19-19.

BOARD / COMMISSION

N/A

ATTACHMENTS

- 1. Explanation w/ Exhibits
- 2. Bid Opening Summary
- 3. Three Lowest Bidders Summary
- 4. Owner-Contractor Agreement
- Resolution

Explanation

The project will enhance pedestrian and bicycle connections between Naval Base San Diego, the 8th Street Trolley Station, and Downtown National City. The project will provide streetscape, lighting, signage, mobility options, urban greening, and parking on the east side of Roosevelt Avenue, between 8th Street and National City Blvd. The proposed project is consistent with the adopted Downtown Specific Plan as well as the previous Downtown Specific Plan dated in 2005 and 2012. Therefore, the project does not require environmental review at this time.

In the fall of fall 2018, SANDAG awarded the City of National City (City) a \$2,080,000 grant (\$1,780,000 for Construction and \$300,000 for Design) funded by the TransNet Smart Growth Incentive Program, with a local match requirement of \$625,000. The City Manager subsequently executed the grant agreement with SANDAG of February 14, 2019.

On November 2, 2020, the bid solicitation was posted on PlanetBids, a free public electronic bidding system for contractors. On November 4, 2020 and November 11, 2020, the bid solicitation was advertised in local newspapers.

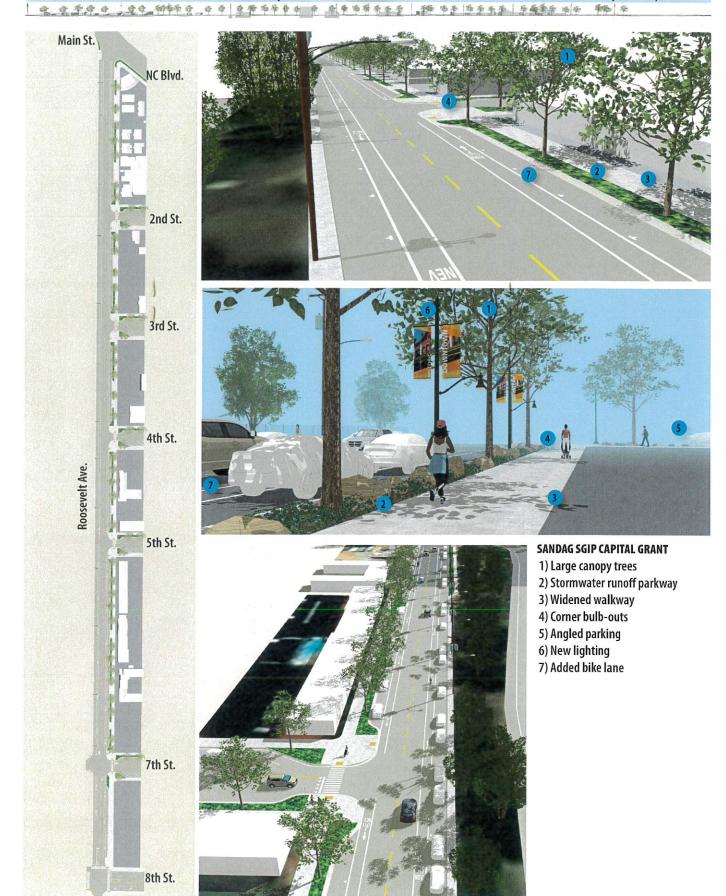
On November 24, 2020, five (5) bids were received by the 1:00 p.m. deadline. Bid results were immediately available for viewing on PlanetBids. Tri-Group Construction and Development, Inc. was the apparent lowest bidder with a total bid amount of \$2,049,491. Upon review of all documents submitted, Tri-Group Construction and Development, Inc. bid was deemed responsive, and they are the lowest responsible bidder qualified to perform the work as described in the project specifications.

Therefore, staff recommends awarding a contract to Tri-Group Construction and Development, Inc. in the not-to-exceed amount of \$2,049,491. Staff also recommends authorizing a 25% contingency in the amount of \$512,485 to address any unforeseen conditions that may arise. Staff is requesting a 25% contingency to fund unforeseen conditions and additional paving work on Roosevelt Avenue as existing conditions are deteriorated. Staff will fund the contingency through prior City Council CIP Budget appropriations for SB-1 Gas Tax (RMRA). The local Match requirement will be satisfied through SB-1 Gas Tax (RMRA).

Attached are the bid opening summary sheet and a line item summary of the three lowest bidders for reference. Also attached is the Owner-Contractor Agreement.

Construction is estimated to be completed by Fall 2021. Updates will be provided on the City's CIP Projects Dashboard available at: https://www.nationalcityca.gov/government/engineering-public-works





Attachment 3.2

Proposed Roosevelt Ave. Corridor Enhancement Plan Features



BID OPENING RESULTS

NAME:

Roosevelt Smart Growth Corridor Project

CIP NO:

19-19

DATE:

Tuesday, November 24, 2020

TIME: **ESTIMATE:**

1:00 P.M. \$2,070,000

PROJECT ENGINEER: Carla Hutchinson

NO.	BIDDER'S NAME	BID AMOUNT	BID SECURITY - BOND
1.	Tri-Group Construction & Development, Inc. 9580 Black Mountain Rd, Ste. L San Diego, CA 92126	\$2,049,491.00	Bond
2.	MVC Enterprises 27250 Via Industria Temecula, CA 92590	\$2,120,643.00	Bond
3.	Blue Pacific 7330 Opportunity Rd, Ste. A San Diego, CA 92111	\$2,265,226.40	Bond
4.	3-D Enterprises, Inc. 3665 Ruffin Rd, Ste. 103 San Diego, CA 92123	\$2,326,000.00	Bond
5.	C. S. Legacy Construction, Inc. 5781 Schaefer Ave Chino, CA 91710	\$2,344,518.20	Bond

		Roos	evelt Sm	nart Growth Cor	ridor (CIP No. 1	9-19)			
				Tri-Group Construction & Development, Inc.		MVC En	terprises	Blue Pacific	
Item No.	Description	Unit	Qty.	Unit Price	Extension (Quantity x Unit Price)	Unit Price	Extension (Quantity x Unit Price)	Unit Price	Extension (Quantity x Unit Price)
1	Mobilization/Demobilization	LS	1	\$61,000.00	\$61,000.00	\$25,000.00	\$25,000.00	\$100,000.00	\$100,000.00
2	Surveying and Construction Staking	LS	1	\$30,000.00	\$30,000.00	\$26,500.00	\$26,500.00	\$30,000.00	\$30,000.00
3	Signing and Striping	LS	1	\$20,000.00	\$20,000.00	\$67,000.00	\$67,000.00	\$26,000.00	\$26,000.00
4	Traffic Control and Pedestrian Control	LS	1	\$90,000.00	\$90,000.00	\$115,000.00	\$115,000.00	\$80,000.00	\$80,000.00
5	Clearing and Grubbing	LS	1	\$160,000.00	\$160,000.00	\$45,000.00	\$45,000.00	\$60,000.00	\$60,000.00
6	Water Pollution Control	LS	1	\$34,000.00	\$34,000.00	\$16,250.00	\$16,250.00	\$40,000.00	\$40,000.00
7	Concrete - Standard Gray With Broom Finish (4" Thick)	SF	13000	\$11.00	\$143,000.00	\$12.00	\$156,000.00	\$12.00	\$156,000.00
8	Concrete - Enhanced Concrete With Light Topcast Finish (4" Thick)	SF	3550	\$17.00	\$60,350.00	\$15.00	\$53,250.00	\$14.00	\$49,700.00
9	Concrete - Heavy Topcast Finish Band (4" Thick)	SF	450	\$17.00	\$7,650.00	\$18.00	\$8,100.00	\$16.00	\$7,200.00
10	Concrete - Seeded Pebble Aggregate Exposed Aggregate Finish	SF	530	\$19.00	\$10,070.00	\$18.00	\$9,540.00	\$16.00	\$8,480.00
11	Furnish and Install Sidewalk Underdrain Pipe per SDRSD D-27	Each	11	\$500.00	\$5,500.00	\$450.00	\$4,950.00	\$400.00	\$4,400.00
12	Construct Curb Ramp per SDRSD G-27 through G-32B, Modified per Horizontal and Vertical Plan	Each	13	\$3,000.00	\$39,000.00	\$4,750.00	\$61,750.00	\$4,500.00	\$58,500.00
13	Landscape and Irrigation	LS	1	\$192,000.00	\$192,000.00	\$242,000.00	\$242,000.00	\$162,000.00	\$162,000.00
14	Tree Planting - 36" Box	Each	28	\$1,000.00	\$28,000.00	\$1,150.00	\$32,200.00	\$2,250.00	\$63,000.00
15	Tree Grate - 6'x6'	Each	31	\$2,500.00	\$77,500.00	\$4,000.00	\$124,000.00	\$4,400.00	\$136,400.00
16	Tree Grate - 6'x3'	Each	5	\$2,000.00	\$10,000.00	\$2,250.00	\$11,250.00	\$2,450.00	\$12,250.00
17	Construct 6" Curb and Gutter per SDRSD G-02	LF	975	\$40.00	\$39,000.00	\$45.00	\$43,875.00	\$50.00	\$48,750.00
18	Construct Cross Gutter per SDRSD G-12	SF	3738	\$15.00	\$56,070.00	\$16.00	\$59,808.00	\$16.00	\$59,808.00

		Roos	evelt Sm	art Growth Cor	ridor (CIP No. 19	9-19)			
				Tri-Group Co Developr		MVC En	terprises	Blue F	acific
Item No.	Description	Unit	Qty.	Unit Price	Extension (Quantity x Unit Price)	Unit Price	Extension (Quantity x Unit Price)	Unit Price	Extension (Quantity x Unit Price)
	Construct Commercial Concrete Driveway per								
	SDRSD G-14A, G-14B & G-14D as indicated on								
19	plans (7.5" thick)	SF	4875	\$11.00	\$53,625.00	\$16.00	\$78,000.00	\$16.00	\$78,000.00
	Construct Asymmetrical U-Channel with Open			9					
20	Top per Detail D on Sheet 03	LF	33	\$110.00	\$3,630.00	\$145.00	\$4,785.00	\$100.00	\$3,300.00
21	Construct Asphalt Concrete Pavement	TON	460	\$160.00	\$73,600.00	\$147.00	\$67,620.00	\$160.00	\$73,600.00
22	Type II Slurry Seal	SY	11534	\$5.00	\$57,670.00	\$7.00	\$80,738.00	\$4.60	\$53,056.40
23	Construct Class II Aggregate Base	TON	757	\$62.00	\$46,934.00	\$42.00	\$31,794.00	\$60.00	\$45,420.00
	Furnish and Install Tensar TX-160 Geogrid, or								
24	approved equal	SY	1678	\$24.00	\$40,272.00	\$10.00	\$16,780.00	\$10.00	\$16,780.00
25	Unclassified Excavation	LS	1	\$95,000.00	\$95,000.00	\$45,000.00	\$45,000.00	\$180,000.00	\$180,000.00
	Removal, disposal and replacement of								
26	Unsuitable Material	CY	50	\$200.00	\$10,000.00	\$95.00	\$4,750.00	\$200.00	\$10,000.00
27	Pedestrian Light Standard Type S2	Each	19	\$4,601.00	\$87,419.00	\$4,765.00	\$90,535.00	\$5,000.00	\$95,000.00
28	Intersection Light Standard Type S1	Each	4	\$9,401.00	\$37,604.00	\$10,150.00	\$40,600.00	\$11,500.00	\$46,000.00
29	Type S2 Light Foundation	Each	19	\$1,001.00	\$19,019.00	\$1,800.00	\$34,200.00	\$1,100.00	\$20,900.00
30	Type S1 Light Foundation	Each	4	\$1,201.00	\$4,804.00	\$1,800.00	\$7,200.00	\$1,200.00	\$4,800.00
31	Electrical Point of Connection	Each	1	\$4,501.00	\$4,501.00	\$1,210.00	\$1,210.00	\$2,000.00	\$2,000.00
32	Electrical Pull Boxes	Each	23	\$501.00	\$11,523.00	\$640.00	\$14,720.00	\$350.00	\$8,050.00
33	Electrical Conduit, Wiring and Trenching	LS	1	\$90,001.00	\$90,001.00	\$77,000.00	\$77,000.00	\$55,000.00	\$55,000.00
34	Modified Type A-4 Cleanout	Each	2	\$8,000.00	\$16,000.00	\$2,500.00	\$5,000.00	\$8,000.00	\$16,000.00
35	15" PVC SDR-35 Storm Drain Pipeline	LF	23	\$200.00	\$4,600.00	\$450.00	\$10,350.00	\$250.00	\$5,750.00
36	16" C900 PVC DR-18	LF	29	\$200.00	\$5,800.00	\$475.00	\$13,775.00	\$300.00	\$8,700.00
	15" Concrete Collar with 15" A-Lock Water Stop							•	
37	or equal	Each	1	\$1,000.00	\$1,000.00	\$1,450.00	\$1,450.00	\$3,000.00	\$3,000.00
38	Concrete Protection Pad	LF	21	\$100.00	\$2,100.00	\$750.00	\$15,750.00	\$100.00	\$2,100.00
39	Construct Curb Outlet per SDRSD D-25A	Each	1	\$4,000.00	\$4,000.00	\$2,500.00	\$2,500.00	\$4,500.00	\$4,500.00

		Roose	velt Sm	art Growth Cor	ridor (CIP No. 19	9-19)			
					nstruction &				
	T.			Develop	nent, Inc.	MVC En	terprises	Blue F	acific
Item No.	Description	Unit	Qty.	Unit Price	Extension (Quantity x Unit Price)	Unit Price	Extension (Quantity x Unit Price)	Unit Price	Extension (Quantity x Unit Price)
	Concrete - Standard Gray With Broom Finish (4"				Jan Walley				
40	Thick)	SF	2015	\$11.00	\$22,165.00	\$13.00	\$26,195.00	\$12.00	\$24,180.00
41	Landscape and Irrigation	ump Sun	1	\$1,000.00	\$1,000.00	\$300.00	\$300.00	\$16,000.00	\$16,000.00
42	Tree Grate - 6'x6'	Each	4	\$2,500.00	\$10,000.00	\$4,000.00	\$16,000.00	\$4,400.00	\$17,600.00
43	Pedestrian Light Standard Type S2	Each	3	\$4,601.00	\$13,803.00	\$4,765.00	\$14,295.00	\$5,000.00	\$15,000.00
44	Type S2 Light Foundation	Each	3	\$1,001.00	\$3,003.00	\$1,800.00	\$5,400.00	\$1,100.00	\$3,300.00
	Construct Commercial Concrete Driveway per SDRSD G-14A, G-14B & G-14D as indicated on					-			
45	plans (7.5" thick)	SF	315	\$11.00	\$3,465.00	\$20.00	\$6,300.00	\$16.00	\$5,040.00
46	Electrical Pull Boxes	Each	3	\$501.00	\$1,503.00	\$640.00	\$1,920.00	\$350.00	\$1,050.00
47	Electrical Conduit, Wiring and Trenching	LS	1	\$15,001.00	\$15,001.00	\$7,100.00	\$7,100.00	\$7,250.00	\$7,250.00
48	Signing and Striping	LS	1	\$1,000.00	\$1,000.00	\$22,000.00	\$22,000.00	\$1,500.00	\$1,500.00
49	Concrete - Standard Gray With Broom Finish (4" Thick)	SF	1952	\$11.00	\$21,472.00	\$12.00	\$23,424.00	\$12.00	\$23,424.00
50	Concrete - Enhanced Concrete With Light Topcast Finish (4" Thick)	SF	1080	\$17.00	\$18,360.00	\$15.00	\$16,200.00	\$14.00	\$15,120.00
51	Concrete - Heavy Topcast Finish Band (4" Thick)	SF	125	\$17.00	\$2,125.00	\$18.00	\$2,250.00	\$16.00	\$2,000.00
	Concrete - Seeded Pebble Aggregate Exposed								
52	Aggregate Finish	SF	133	\$20.00	\$2,660.00	\$18.00	\$2,394.00	\$16.00	\$2,128.00
53	Landscape and Irrigation	LS	1	\$15,000.00	\$15,000.00	\$28,000.00	\$28,000.00	\$20,000.00	\$20,000.00
54	Tree Planting - 36" Box	Each	5	\$1,000.00	\$5,000.00	\$1,150.00	\$5,750.00	\$2,250.00	\$11,250.00
55	Tree Grate - 6'x6'	Each	5	\$2,500.00	\$12,500.00	\$4,000.00	\$20,000.00	\$4,400.00	\$22,000.00
56	Pedestrian Light Standard Type S2	Each	3	\$4,601.00	\$13,803.00	\$4,765.00	\$14,295.00	\$5,000.00	\$15,000.00
57	Intersection Light Standard Type S1	Each	1	\$9,401.00	\$9,401.00	\$10,150.00	\$10,150.00	\$11,500.00	\$11,500.00
58	Type S2 Light Foundation	Each	3	\$1,001.00	\$3,003.00	\$1,800.00	\$5,400.00	\$1,100.00	\$3,300.00
59	Type S1 Light Foundation	Each	1	\$1,201.00	\$1,201.00	\$1,800.00	\$1,800.00	\$1,200.00	\$1,200.00
60	Electrical Pull Boxes	Each	7	\$501.00	\$3,507.00	\$640.00	\$4,480.00	\$350.00	\$2,450.00

		Roose	evelt Sr	nart Growth Co	ridor (CIP No. 19	9-19)			
				the state of the s	nstruction & ment, Inc.	MVC Er	nterprises	Blue	Pacific
Item No.	Description	Unit	Qty.	Unit Price	Extension (Quantity x Unit Price)	Unit Price	Extension (Quantity x Unit Price)	Unit Price	Extension (Quantity x Unit Price)
61	Electrical Conduit, Wiring and Trenching	LS	1	\$18,001.00	\$18,001.00	\$13,200.00	\$13,200.00	\$17,000.00	\$17,000.00
62	Construct Curb Ramp per SDRSD G-27 through G-32B, Modified per Horizontal and Vertical Plan	Each	4	\$3,000.00	\$12,000.00	\$4,500.00	\$18,000.00	\$4,500.00	\$18,000.00
63	Construct 6" Curb and Gutter per SDRSD G-02	LF	191	\$40.00	\$7,640.00	\$45.00	\$8,595.00	\$60.00	\$11,460.00
64	Construct 6" Curb per SDRSD G-01	LF	23	\$75.00	\$1,725.00	\$45.00	\$1,035.00	\$50.00	\$1,150.00
65	Construct Cross Gutter per SDRSD G-12	SF	246	\$15.00	\$3,690.00	\$20.00	\$4,920.00	\$16.00	\$3,936.00
66	Construct Commercial Concrete Driveway per SDRSD G-14A, G-14B & G-14D as indicated on plans (7.5" thick)	SF	379	\$11.00	\$4,169.00	\$20.00	\$7,580.00	\$16.00	\$6,064.00
67	Construct Asymettrical U-Channel with Open Top per Detail D on Sheet 03	LF	16	\$110.00	\$1,760.00	\$145.00	\$2,320.00	\$100.00	\$1,600.00
68	Construct Asphalt Concrete Pavement	TON	90	\$160.00	\$14,400.00	\$147.00	\$13,230.00	\$200.00	\$18,000.00
69	Construct Class II Aggregate Base	TON	150	\$62.00	\$9,300.00	\$42.00	\$6,300.00	\$60.00	\$9,000.00
70	Furnish and Install Tensar TX-160 Geogrid, or approved equal	SY	308	\$24.00	\$7,392.00	\$10.00	\$3,080.00	\$10.00	\$3,080.00
71	Furnish and Install Pedestrian Protective Railing and Handrail per SDRSD M-24 & M-25, Gripping Surface to Conform with 11B-505.7.1 CBC	LF	50	\$175.00	\$8,750.00	\$125.00	\$6,250.00	\$180.00	\$9,000.00
72	Construct Accessible Ramp with 4" PCC Sidewalk	SF	130	\$55.00	\$7,150.00	\$20.00	\$2,600.00	\$40.00	\$5,200.00
73	Construct Gravity Retaining Wall per SDRSD C- 09 and Detail A on Sheet LC-16.0	LF	220	¢11E 00	¢2E 200 00	¢220.00	¢49.400.00	¢400.00	¢99,000,00
74	Construct Curb Outlet per SDRSD D-25A	Each	220	\$115.00 \$4,000.00	\$25,300.00	\$220.00	\$48,400.00 \$5,000.00	\$400.00	\$88,000.00
75	Construct Type C Inlet Per SDRSD D-03A	Each	1	\$9,000.00	\$9,000.00	\$1,250.00	\$1,250.00	\$4,500.00	\$9,000.00
75	Construct Type C linet Fel 3DN3D D-03A	Latii	I 1	39,000.00 Total	\$2,049,491.00	\$1,230.00	\$2,120,643.00	\$10,000.00	\$2,265,226.40

OWNER - CONTRACTOR AGREEMENT

ROOSEVELT SMART GROWTH CORRIDOR PROJECT, CIP NO. 19-19

This Owner-Contractor Agreement ("Agreement") is made by and between the City of National City, 1243 National City Boulevard National City, California 91950 and **Tri-Group Construction and Development, Inc. ("Contractor"),** 9580 Black Mountain Road, Suite L, San Diego, CA 92126, on the <u>15th day of December, 2020,</u> for the construction of the above referenced Project.

In consideration of the mutual covenants and agreements set forth herein, the Owner and Contractor have mutually agreed as follows:

1. CONSTRUCTION

The Contractor agrees to do all the work and furnish all the labor, services, materials and equipment necessary to construct and complete the Project in a turn-key manner in accordance with this Agreement and all documents and plans referenced in Exhibit "A", (hereinafter "Contract Documents"), in compliance with all relevant Federal, State of California, County of San Diego and City of National City codes and regulations, and to the satisfaction of the Owner.

2. CONTRACT PRICE

Owner hereby agrees to pay and the Contractor agrees to accept as full compensation for constructing the project in accordance with these Contract Documents in an amount not to exceed the contract price as set forth in Exhibit "B" attached hereto and incorporated herein by reference. Payments to the Contractor shall be made in the manner described in the Special Provisions.

3. TIME FOR PERFORMANCE

Time is of the essence for this Agreement and the Contractor shall construct the project in every detail to a complete and turn-key fashion to the satisfaction of the Owner within the specified duration set forth in the Special Provisions.

4. NON-DISCRIMINATION

In the performance of this Agreement, the Contractor shall not refuse or fail to hire or employ any qualified person, or bar or discharge from employment any person, or discriminate against any person, with respect to such person's compensation, terms, conditions or privileges of employment because of such person's race, religious status, sex or age.

AUTHORIZED OWNER REPRESENTATIVES

On behalf of the Owner, the Project Manager designated at the pre-construction meeting shall be the Owner's authorized representative in the interpretation and enforcement of all Work performed in connection with this Agreement.

WORKERS' COMPENSATION INSURANCE

- a) By my signature hereunder, as Contractor, I certify that I am aware of the provisions of Section 3700 of the Labor Code, which requires every employer to be insured against liability for Workers' Compensation or to undertake self-insurance in accordance with the provisions of that Code, and I will comply with such provisions before commencing the performance of the Work of this Agreement.
- b) The Contractor shall require each subcontractor to comply with the requirements of Section 3700 of the Labor Code. Before commencing any Work, the Contractor shall cause each subcontractor to execute the following certification:

"I am aware of the provisions of Section 3700 of the Labor Code, which requires every employer to be insured against liability for worker's compensation or to undertake self-insurance in accordance with the provisions of that Code, and I will comply with such provisions before commencing the performance of the Work of this Agreement."

7. ENTIRE AGREEMENT; CONFLICT

The Contract Documents comprise the entire agreement between the Owner and the Contractor with respect to the Work. In the event of conflict between the terms of this Agreement and the bid of the Contractor, then this Agreement shall control and nothing herein shall be considered as an acceptance of the terms of the bid conflicting herewith.

8. MAINTENANCE OF AGREEMENT DOCUMENTATION

Contractor shall maintain all books, documents, papers, employee time sheets, accounting records and other evidence pertaining to costs incurred and shall make such materials available at its office at all reasonable times during the term of this Agreement and for three (3) years from the date of final payment under this Agreement, for inspection by Owner and copies thereof shall be furnished to Owner if requested.

INDEPENDENT CONTRACTOR

At all times during the term of this Agreement, Contractor shall be an independent contractor and shall not be an employee, agent, partner or joint venturer of the Owner. Owner shall have the right to control Contractor insofar as the results of Contractor's

services rendered pursuant to this Agreement; however, Owner shall not have the right to control the means by which Contractor accomplishes such services.

10. LICENSES AND PERMITS

Contractor represents and declares to Owner that it has all licenses, permits, qualifications and approvals of whatever nature which are legally required to practice its profession. Contractor represents and warrants to Owner that Contractor shall, at its sole cost and expense, keep in effect at all times during the term of this Agreement, any licenses, permits, qualifications or approvals which are legally required for Contractor to practice its profession.

11. GOVERNING LAW, VENUE

This Agreement and the Contract Documents shall be construed under and in accordance with the laws of the State of California, and the appropriate venue for any action or proceeding arising from this Agreement and/or the Contract Documents shall be had in the Superior Court of San Diego, Central Branch.

COUNTERPARTS

This Agreement may be executed in any number of counterparts, each of which shall for all purposes be deemed to be an original.

13. FALSE CLAIMS

Contractor acknowledges that if a false claim is submitted to the Owner, it may be considered fraud and Contractor may be subject to criminal prosecution. Contractor acknowledges that the False Claims Act, California Government Code sections 12650, et seq., provides for civil penalties where a person knowingly submits a false claim to a public entity. These provisions include within their scope false claims made with deliberate ignorance of the false information or in reckless disregard of the truth or falsity of the information. In the event the Owner seeks to recover penalties pursuant to the False Claims Act, it is entitled to recover its litigation costs, including attorneys' fees. Contractor hereby acknowledges that the filing of a false claim may the Contractor to an administrative debarment proceeding wherein Contractor may be prevented from further bidding on public contracts for a period of up to five (5) years.

I have read and understood all of the provisions of this Section 15, above:

(Initial)

14. AGREEMENT MODIFICATION

This Agreement and the Contract Documents may not be modified orally or in any manner other than by an amendment in writing and signed by the Owner and the Contractor.

IN WITNESS WHEREOF this Agreement is executed as of the date first written above.

Owner:	Contractor:
	Tri Group Construction
Alejandra Sotelo-Solis	(Owner/Officer signature)
Mayor, City of National City	HOW ASSI SECONDA & CORP
APPROVED AS TO FORM:	(Second officer signature if a corporation)
Ву:	GOUS ASSI PRESIDENT
Angil P. Morris-Jones	Print name and title
City Attorney	09018580
	Contractor's City Business License No.
	792159 "A"
	State Contractor's License No. and Class
	9580 BLOCK HOUNTON RO L" Business street address
	Sal Diffico, Ca 92126 City, State and Zip Code

EXHIBIT A

CONTRACT DOCUMENTS

Owner/Contractor Agreement Bid Schedule Addenda Plans Special Provisions (Specifications) San Diego County Regional Standard Drawings City of National City Standard Drawings Standard Specifications for Public Works Construction and Regional Supplements (Greenbook) **State Standard Specifications** State Standard Plans California Building, Mechanical, Plumbing and Electrical Codes Permits issued by jurisdictional regulatory agencies Electric, gas, and communications companies specifications and standards Sweetwater Authority specifications and standards Specifications, standards and requirements of MTS, BNSF, SANDAG, Port of San Diego and all other agencies that may be adjacent and/or affected by the project.

EXHIBIT B

CONTRACT PRICE

(NOTE - TO BE COMPLETED TO CONFORM WITH BID SCHEDULE ITEMS)

CORPORATE CERTIFICATE

I, H	ANI	ASSI	certify that I am	the Secretary of the
		as Contractor in the fo		
6	2.0	122 A	, who signed said	I contract on behalf of the
Contracto	r, was then	PRESID	34	of said
Corporation	on; that said	d contract was duly si	gned for and in beha	alf of said Corporation by
authority	of its gover	ning body and is with	in the scope of its co	orporate powers.
, ,				
l,	ナックエ	ASSI	certify that I am	the Secretary of the
Corporation	on named a	s Contractor in the fo	oregoing Contract; th	nat
1-	THAL	IZZA	, who signed said	I contract on behalf of the
Contracto	r, was then	SEG	TORRY OF	Coulons of said
			The second secon	alf of said Corporation by
authority	of its gover	ning body and is with	in the scope of its co	rporate powers.
Co	rporate Sea	al:		

PARTNERSHIP CERTIFICATE

/		-
	N	2)
1	1	

STATE OF)
COUNTY OF) ss
On this day of, 20, before me, the undersigned, a Nota Public in and for said County and State, personally appeared:
(Notary Seal)
known to me to beof the partners of the partners of the partnership that executed the within instrument, and acknowledged to me that succeptant partnership executed the same.
Signature:
Name (Type or Print):(Notary Public in and for said County and State)
My Commission expires:

EXECUTED IN TRIPLICATE BOND NO. 2314401 PREMIUM: \$17,893.00 PREMIUM IS FOR CONTRACT TERM AND IS SUBJECT TO ADJUSTMENT

BASED ON FINAL CONTRACT PRICE

PERFORMANCE BOND

WHEREAS, the City Council of the City of National City, by Resolution No. 2020—
, on the 15th day of December, 2020, has awarded Tri Group Construction, hereinafter designated as the "Principal", the ROOSEVELT SMART GROWTH CORRIDOR PROJECT, CIP NO. 19-19.

WHEREAS, said Principal is required under the terms of said contract to furnish a bond for the faithful performance of said contract.

NOW, THEREFORE, we, the Principal and

NORTH AMERICAN SPECIALTY INSURANCE COMPANY as surety, are held and firmly bound unto the City of National City, hereinafter called the "City", in the penal sum of
Two Million, Forty Nine Thousand, Four Hundred Ninety One (\$2,049,491.00) lawful money of the United States, for the payment of which sum well and truly to be made, we bind ourselves, our heirs, executors, administrators and successors, jointly and severally, firmly by these presents.

THE CONDITION OF THIS OBLIGATION IS SUCH THAT if the above bounden Principal, his/her or its heirs, executors, administrators, successors or assigns, shall in all things stand to and abide by, and well and truly keep and perform the covenants, conditions and agreements in the said contract any alteration thereof made as therein provides, on his or their part, to be kept and performed at the time and in the amount therein specified, and in all respects according to their true intent and meaning, and shall indemnify and save harmless the City of National City, its officers, agents, employees, and volunteers as therein stipulated, then this obligation shall become null and void; otherwise it shall be and remain in full force and virtue.

And the said Surety, for value received, hereby stipulates and agrees that no change, extension of time, alteration or addition to the terms of the contract or to the work to be performed herein or the specifications accompanying the same shall in any wise affect its obligations on this bond, and it does hereby waive notice of any such

change, extension of time, alteration or additions to the terms of the contract or to the work or to the specifications.

In the event suit is brought upon this bond by the City and judgment is recovered, the surety shall pay all costs incurred by the City in such suit, including a reasonable attorney's fee to be fixed by the Court.

IN WITNESS WHEREOF three identical counterparts of this instrument, each of which shall for all purposes be deemed an original thereof, have been duly executed by the

Principal and Surety above named, on the _	3RD day of DECEMBER , 20 20 .
NORTH AMERICAN SPECIALTY INSURANCE COMPANY (SEAL)	TRI-GROUP CONSTRUCTION AND DEVELOPMENT, INC. (SEAL)
BY: Ma O. Latarola (SEAL)	BY: (SEAL
MARK D. IATAROLA, ATTORNEY-IN-FACT (SEAL)	HANI ASSI, SECRETARY (SEAL)
Surety	Principal

PERFORMANCE BOND

ATTORNEY-IN-FACT ACKNOWLEDGEMENT OF SURETY

STATE OF	
COUNTY OF) ss)
On this day of, 20	D, before me, the undersigned, a Notary
Public in and for said Count	y and State, personally appeared
	known to me to be the person
whose name is subscribed to the within	n instrument as the attorney-in-fact of the
	, the corporation named as Surety
in said instrument, and acknowledged to	o me that he subscribed the name of said
corporation thereto as Surety, and his own	name as attorney-in-fact.
NOTE: Signature of those executing for	or NOTE: The Attorney-in-fact must attach a
Surety must be properl	y certified copy of the Power of
acknowledged.	Attorney.
	•
Signature:	
Name (Type or Print):	
Notary Public in and for said	County and State
My Commission expires:	

CALIFORNIA ALL-PURPOSE ACKNOWLEDGMENT

CIVIL CODE § 1189

A notary public or other officer of to which this certificate is attac	completing this certificate ver hed, and not the truthfulness	ifies only the identity of the individual who signed the docu s, accuracy, or validity of that document.	ıment	
State of California				
County ofSAN DIEC	60 J			
On12/3/2020	before me,	TRACY LYNN RODRIGUEZ, NOTARY PUB	LIC,	
Date Date	belove may	Here Insert Name and Title of the Officer		
personally appeared	MARK D. IATAROLA			
personally appears		Name(s) of Signer(s)		
to the within instrument and	acknowledged to me that that by his/her/their sign	ce to be the person(s) whose name(s) is/ are subs at he/ she/they executed the same in his/ her/their lature(s) on the instrument the person(s), or the e he instrument.	1	
SAN DIE	IN RODRIGUEZ # 2318838 GO COUNTY SLIC-CALIFORNIA Z SSION EXPIRES RY 11, 2024	I certify under PENALTY OF PERJURY under the laws of the State of California that the foregoint paragraph is true and correct. WITNESS my hand and official seal.	ne ng	
Place Notary Seal and		Signature of Notary Public		
Complet	ina this information can	deter alteration of the document or form to an unintended document.		
Description of Attached Title or Type of Docume		5		
Document Date:		Number of Pages:		
Signer(s) Other Than Nar				
	. IATAROLA le(s): ☐ General ☑ Attorney in Fact ☐ Guardian of Conservator	☐ Corporate Officer — Title(s): ☐ Partner — ☐ Limited ☐ General ☐ Individual ☐ Attorney in Fact ☐ Trustee ☐ Guardian of Consert	vator	

©2017 National Notary Association

CALIFORNIA ALL-PURPOSE ACKNOWLEDGMENT CIVIL CODE § 1189 A notary public or other officer completing this certificate verifies only the identity of the individual who signed the document to which this certificate is attached, and not the truthfulness, accuracy, or validity of that document. State of California County of _____ SAN DIEGO 12/8/2020 before me, TRACY LYNN RODRIGUEZ, NOTARY PUBLIC

Here Insert Name and Title of the Officer Here Insert Name and Title of the Officer HANI ASSI personally appeared _ Name(s) of Signer(s) who proved to me on the basis of satisfactory evidence to be the person(s) whose name(s) is/are subscribed to the within instrument and acknowledged to me that he/she/they executed the same in his/her/their authorized capacity(ies), and that by his/her/their signature(s) on the instrument the person(s), or the entity upon behalf of which the person(s) acted, executed the instrument. I certify under PENALTY OF PERJURY under the TRACY LYNN RODRIGUEZ laws of the State of California that the foregoing COMM. # 2318838 paragraph is true and correct. SAN DIEGO COUNTY NOTARY PUBLIC-CALIFORNIAZ WITNESS my hand and official seal. MY COMMISSION EXPIRES 7 JANUARY 11, 2024 Signature Place Notary Seal and/or Stamp Above Signature of Notary Public - OPTIONAL Completing this information can deter alteration of the document or fraudulent reattachment of this form to an unintended document. **Description of Attached Document** Title or Type of Document: ____ ____Number of Pages: __ Document Date: Signer(s) Other Than Named Above: _ Capacity(ies) Claimed by Signer(s) Signer's Name: HANI ASSI Signer's Name: __ ☐ Corporate Officer — Title(s): ☐ Partner — ☐ Limited ☐ General □ Partner – □ Limited □ General ☐ Individual ☐ Attorney in Fact ☐ Individual ☐ Attorney in Fact □ Trustee ☐ Guardian of Conservator ☐ Trustee □ Guardian of Conservator □ Other: _ ☐ Other:

Signer is Representing: _

©2017 National Notary Association

Signer is Representing: _

SWISS RE CORPORATE SOLUTIONS

NORTH AMERICAN SPECIALTY INSURANCE COMPANY WASHINGTON INTERNATIONAL INSURANCE COMPANY

Corporation which is still in full force and effect.

WESTPORT INSURANCE CORPORATION GENERAL POWER OF ATTORNEY

KNOW ALL MEN BY THESE PRESENTS, THAT North American Specialty Insurance Company, a corporation duly organized and existing under laws of the State of New Hampshire, and having its principal office in the City of Kansas City, Missouri and Washington International Insurance Company a corporation organized and existing under the laws of the State of New Hampshire and having its principal office in the City of Kansas City, Missouri, and Westport Insurance Corporation, organized under the laws of the State of Missouri, and having its principal office in the City of Kansas City, Missouri does hereby make, constitute and appoint:

JOHN G. MALONEY, HELEN MALONEY, SANDRA FIGUEROA, MARK D. IATAROLA, JESSICA SCHMAL
AND TRACY LYNN RODRIGUEZ JOINTLY OR SEVERALLY
Its true and lawful Attorney(s)-in-Fact, to make, execute, seal and deliver, for and on its behalf and as its act and deed, bonds or other writings obligatory in the nature of a bond on behalf of each of said Companies, as surety, on contracts of suretyship as are or may be required or permitted by law, regulation, contract or otherwise, provided that no bond or undertaking or contract or suretyship executed under this authority shall exceed the
amount of: ONE HUNDRED TWENTY FIVE MILLION (\$125,000,000.00) DOLLARS
This Power of Attorney is granted and is signed by facsimile under and by the authority of the following Resolutions adopted by the Boards of Directors of North American Specialty Insurance Company and Washington International Insurance Company at meetings duly called and held on March 24, 2000 and Westport Insurance Corporation by written consent of its Executive Committee dated July 18, 2011.
"RESOLVED, that any two of the President, any Senior Vice President, any Vice President, any Assistant Vice President, the Secretary or any Assistant Secretary be, and each or any of them hereby is authorized to execute a Power of Attorney qualifying the attorney named in the given Power of Attorney to execute on behalf of the Company bonds, undertakings and all contracts of surety, and that each or any of them hereby is authorized to attest to the execution of any such Power of Attorney and to attach therein the seal of the Company; and it is
FURTHER RESOLVED, that the signature of such officers and the scal of the Company may be affixed to any such Power of Attorney or to any certificate relating thereto by facsimile, and any such Power of Attorney or certificate bearing such facsimile signatures or facsimile seal shall be binding upon the Company when so affixed and in the future with regard to any bond, undertaking or contract of surety to which it is attached."
By Steven P. Anderson, Senior Vice President of Washington International Insurance Company & Senior Vice President of Washington International Insurance Company & Senior Vice President of Westport Insurance Company & Senior Vice President of Washington International Insurance Company & Senior Vice President of Washington International Insurance Company & Senior Vice President of Washington International Insurance Company & Senior Vice President of Washington International Insurance Company & Senior Vice President of Washington International Insurance Company & Senior Vice President of Washington International Insurance Company & Senior Vice President of Washington International Insurance Company
IN WITNESS WHEREOF, North American Specialty Insurance Company, Washington International Insurance Company and Westport Insurance Corporation have caused their official seals to be hereunto affixed, and these presents to be signed by their authorized officers this this 19TH day of JUNE, 20 19.
North American Specialty Insurance Company
Washington International Insurance Company
State of Illinois County of Cook SS: Westport Insurance Corporation
On this 19TH day of JUNE, 20_19, before me, a Notary Public personally appeared Steven P. Anderson, Senior Vice President of
Washington International Insurance Company and Senior Vice President of North American Specialty Insurance Company and Senior Vice President of Westport Insurance Company and Senior Vice President of Washington International Insurance Company and Senior Vice President
of North American Specialty Insurance Company and Senior Vice President of Westport Insurance Corporation, personally known to me, who
being by me duly sworn, acknowledged that they signed the above Power of Attorney as officers of and acknowledged said instrument to be the
voluntary act and deed of their respective companies. OFFICIAL SEAL OFFICIAL SEAL
OFFICIAL SEAL M. KENNY Notary Public - State of Illinois My Commission Expires 1204/2021 M. Kenny, Notary Public
I, <u>Jeffrey Goldberg</u> , the duly elected <u>Vice President and Assistant Secretary</u> of North American Specialty Insurance Company, Washington International Insurance Company and Westport Insurance Corporation do hereby certify that the above and foregoing is a true and correct copy of a Power of Attorney given by said North American Specialty Insurance Company, Washington International Insurance Company and Westport Insurance

IN WITNESS WHEREOF, I have set my hand and affixed the seals of the Companies this 3RD day of DECEMBER

Jeffrey Goldberg, Vice President & Assistant Secretary of Washington International Insurance Company & North American Specialty Insurance Company & Vice President & Assistant Secretary of Westport Insurance Corporation

PAYMENT BOND

WHEREAS, the City Council of the City of National City, by Resolution No. 2020—
, on the 15th day of December, 2020, has awarded Tri Group Construction, hereinafter designated as the "Principal", the ROOSEVELT SMART GROWTH CORRIDOR PROJECT, CIP NO. 19-19.

WHEREAS, said Principal is required by Chapter 5 (commencing at Section 3225) and Chapter 7 (commencing at Section 3247), Title 15, Part 4, Division 3 of the California Civil Code to furnish a bond in connection with said contract;

NOW, THEREFORE, we, the Principal and NORTH AMERICAN SPECIALTY INSURANCE COMPANY as surety, are held and firmly bound unto the City of National City, hereinafter called the "City", in the penal sum of <u>Two Million, Forty Nine Thousand, Four Hundred Ninety One</u> **(\$2,049,491.00)** lawful money of the United States, for the payment of which sum well and truly to be made, we bind ourselves, our heirs, executors, administrators and successors, jointly and severally, firmly by these presents.

THE CONDITION OF THIS OBLIGATION IS SUCH that if said Principal, his/her or its subcontractors, heirs, executors, administrators, successors, or assigns, shall fail to pay any of the persons named in Section 3181 of the California Civil Code, or amounts due under the Unemployment Insurance Code with respect to work or labor performed by any such claimant, or for any amounts required to be deducted, withheld, and paid over to the Franchise Tax Board from the wages of employees of the Contractor and his subcontractors pursuant to Section 18806 of the Revenue and Taxation Code, with respect to such work and labor the Surety will pay for the same in an amount not exceeding the sum hereinafter specified, and also, in case suit is brought upon this bond, a reasonable attorney's fee, to be fixed by the Court.

This Bond shall inure to the benefit of any of the persons named in Section 3181 of the California Civil Code, so as to give a right of action to such persons or their assigns in any suit brought upon this bond.

It is further stipulated and agreed that the Surety on this bond shall not be exonerated or released from the obligation of this bond by any change, extension of time for performance, addition, alteration or modification in, to, or of any contract, plans, specifications, or agreement pertaining or relating to any scheme or work of improvement hereinabove described or pertaining or relating to the furnishing of labor, materials, or equipment therefore, not by any change or modification of any terms of payment or extension of the time for any payment pertaining or relating to any scheme or work of improvement hereinabove described, nor by any rescission or attempted rescission of the contract, agreement or bond, nor by any conditions precedent or subsequent in the bond attempting to limit the right of recovery of claimants otherwise entitled to recover under any such contract or agreement or under the bond, nor by any fraud practiced by any person other than the claimant seeking to recover on the bond and that this bond be construed most strongly against the Surety and in favor of all persons for whose benefit such bond is given, and under no circumstances shall Surety be released from liability to those for whose benefit such bond has been given, by reason of any breach of contract between the owner of Public Entity and original contractor or on the part of any obliges named in such bond, but the sole conditions of recovery shall be that claimant is a person described in Section 3110 or 3112 of the California Civil Code, and has not been paid the full amount of his claim and that Surety does hereby waive notice of any such change, extension of time, addition, alteration or modification herein mentioned.

IN WITNESS WHEREOF three identical counterparts of this instrument, each of which shall for all purposes be deemed an original thereof, have been duly executed by the Principal and Surety above named, on the 3RD **DECEMBER** day of TRI-GROUP CONSTRUCTION AND NORTH AMERICAN DEVELOPMENT, INC. SPECIALTY INSURANCE COMPANY (SEAL) (SEAL) (SEAL) HANI ASSI, SECRETARY (SEAL) MARK D. IATAROLA, ATTORNEY-IN-FACT (SEAL) Surety Principal

ATTORNEY-IN-FACT ACKNOWLEDGEMENT OF SURETY

STATE OF)					
) ss					
COUNTY OF)					
On this day of, 20, before me, the undersigned, a Notary Public in and for said County and State, personally appeared known to me to be the person					
whose name is subscribed to the within instrument as the attorney-in-fact of the					
, the corporation named as Surety in said instrument, and acknowledged to me that he subscribed the name of said corporation thereto as Surety, and his own name as attorney-in-fact.					
NOTE: Signature of those executing for Surety must be properly acknowledged. NOTE: The Attorney-in-fact must attach a certified copy of the Power of Attorney.					
Signature:					
Name (Type or Print):					
(Notary Public in and for said County and State)					
My Commission expires:					

ATTACH ALL BONDS

CIVIL CODE § 1189

CALIFORNIA ALL-PURPOSE ACKNOWLEDGMENT

A notary public or other officer completing this certificate verifies only the identity of the individual who signed the document to which this certificate is attached, and not the truthfulness, accuracy, or validity of that document. State of California SAN DIEGO County of TRACY LYNN RODRIGUEZ, NOTARY PUBLIC _ before me, ___ 12/3/2020 Here Insert Name and Title of the Officer Date MARK D. IATAROLA personally appeared _____ Name(s) of Signer(s) who proved to me on the basis of satisfactory evidence to be the person(s) whose name(s) is/are subscribed to the within instrument and acknowledged to me that he/she/they executed the same in his/her/their authorized capacity(ies), and that by his/her/their signature(s) on the instrument the person(s), or the entity upon behalf of which the person(s) acted, executed the instrument. I certify under PENALTY OF PERJURY under the TRACY LYNN RODRIGUEZ laws of the State of California that the foregoing COMM. # 2318838 paragraph is true and correct. SAN DIEGO COUNTY NOTARY PUBLIC-CALIFORNIAZ WITNESS my hand and official seal. MY COMMISSION EXPIRES 7 JANUARY 11, 2024 Signature Signature of Notary Public Place Notary Seal and/or Stamp Above OPTIONAL -Completing this information can deter alteration of the document or fraudulent reattachment of this form to an unintended document. **Description of Attached Document** Title or Type of Document: _____ Number of Pages: _____ Document Date: Signer(s) Other Than Named Above: ___ Capacity(ies) Claimed by Signer(s) Signer's Name: MARK D. IATAROLA __ Signer's Name: __ □ Corporate Officer – Title(s): ____ □ Corporate Officer – Title(s): ___ □ Partner – □ Limited □ General ☐ Limited ☐ General ☐ Partner — ☐ Limited ☐ General ☐ Attorney in Fact ☐ Individual ☐ Attorney in Fact ☐ Partner — ☐ Limited ☐ General □ Individual ☐ Guardian of Conservator ☐ Guardian of Conservator ☐ Trustee □ Trustee □ Other: __ □ Other: Signer is Representing: ___ Signer is Representing: __

©2017 National Notary Association

CALIFORNIA ALL-PURPOSE ACKNOWLEDGME	ENT CIVIL CODE § 1189
A notary public or other officer completing this certificate ve to which this certificate is attached, and not the truthfulne	erifies only the identity of the individual who signed the document ss, accuracy, or validity of that document.
State of California	
County of SAN DIEGO	
On 12/8/2020 before me.	TRACY LYNN RODRIGUEZ, NOTARY PUBLIC
Date	Here Insert Name and Title of the Officer
personally appeared	HANI ASSI
	Name(s) of Signer(s)
to the within instrument and acknowledged to me th	nature(s) on the instrument the person(s), or the entity
TRACY LYNN RODRIGUEZ COMM. # 2318838 SAN DIEGO COUNTY NOTARY PUBLIC-CALIFORNIA Z MY COMMISSION EXPIRES JANUARY 11, 2024	I certify under PENALTY OF PERJURY under the laws of the State of California that the foregoing paragraph is true and correct. WITNESS my hand and official seal.
11,2024	Signature Muy
Place Notary Seal and/or Stamp Above	Signatule of Notary Public
Completing this information can	deter alteration of the document or form to an unintended document.
Description of Attached Document	
Title or Type of Document:	
Document Date:	Number of Pages:
Signer(s) Other Than Named Above:	
Capacity(ies) Claimed by Signer(s) Signer's Name: HANI ASSI ☑ Corporate Officer — Title(s): SECRETARY ☐ Partner — ☐ Limited ☐ General ☐ Individual ☐ Attorney in Fact ☐ Trustee ☐ Guardian of Conservator ☐ Other:	Signer's Name: Corporate Officer — Title(s): Partner — □ Limited □ General □ Individual □ Attorney in Fact □ Trustee □ Guardian of Conservator □ Other:
Signer is Representing:	Signer is Representing:

©2017 National Notary Association

SWISS RE CORPORATE SOLUTIONS

NORTH AMERICAN SPECIALTY INSURANCE COMPANY WASHINGTON INTERNATIONAL INSURANCE COMPANY

Corporation which is still in full force and effect.

WESTPORT INSURANCE CORPORATION GENERAL POWER OF ATTORNEY

KNOW ALL MEN BY THESE PRESENTS, THAT North American Specialty Insurance Company, a corporation duly organized and existing under laws of the State of New Hampshire, and having its principal office in the City of Kansas City, Missouri and Washington International Insurance Company a corporation organized and existing under the laws of the State of New Hampshire and having its principal office in the City of Kansas City, Missouri, and Westport Insurance Corporation, organized under the laws of the State of Missouri, and having its principal office in the City of Kansas City, Missouri does hereby make, constitute and appoint:

JOHN G. MALONEY, HELEN MALONEY, SANDRA FIGUEROA, MARK D. IATAROLA, JESSICA SCHMAL JOINTLY OR SEVERALLY AND TRACY LYNN RODRIGUEZ Its true and lawful Attorney(s)-in-Fact, to make, execute, seal and deliver, for and on its behalf and as its act and deed, bonds or other writings obligatory in the nature of a bond on behalf of each of said Companies, as surety, on contracts of suretyship as are or may be required or permitted by law, regulation, contract or otherwise, provided that no bond or undertaking or contract or suretyship executed under this authority shall exceed the ONE HUNDRED TWENTY FIVE MILLION (\$125,000,000.00) DOLLARS amount of: This Power of Attorney is granted and is signed by facsimile under and by the authority of the following Resolutions adopted by the Boards of Directors of North American Specialty Insurance Company and Washington International Insurance Company at meetings duly called and held on March 24, 2000 and Westport Insurance Corporation by written consent of its Executive Committee dated July 18, 2011. "RESOLVED, that any two of the President, any Senior Vice President, any Vice President, any Assistant Vice President, the Secretary or any Assistant Secretary be, and each or any of them hereby is authorized to execute a Power of Attorney qualifying the attorney named in the given Power of Attorney to execute on behalf of the Company bonds, undertakings and all contracts of surety, and that each or any of them hereby is authorized to attest to the execution of any such Power of Attorney and to attach therein the seal of the Company; and it is FURTHER RESOLVED, that the signature of such officers and the seal of the Company may be affixed to any such Power of Attorney or to any certificate relating thereto by facsimile, and any such Power of Attorney or certificate bearing such facsimile signatures or facsimile seal shall be binding upon the Company when so affixed and in the future with regard to any bond, undertaking or contract of surety to which it is attached." anniminaning Steven P. Anderson, Senior Vice President of Washington International Insurance Company & Senior Vice President of North American Specialty Insurance Company & Senior Vice President of Westport Insurance Corporation Mike A. Ito, Senior Vice President of Washington International Insurance Company WHITH THE PARTY OF & Senior Vice President of North American Specialty Insurance Company & Senior Vice President of Westport Insurance Corporation IN WITNESS WHEREOF, North American Specialty Insurance Company, Washington International Insurance Company and Westport Insurance Corporation have caused their official seals to be hereunto affixed, and these presents to be signed by their authorized officers this JUNE this 19TH day of North American Specialty Insurance Company Washington International Insurance Company Westport Insurance Corporation State of Illinois County of Cook , 20_19, before me, a Notary Public personally appeared __Steven P. Anderson_, Senior Vice President_of JUNE On this 19TH day of Washington International Insurance Company and Senior Vice President of North American Specialty Insurance Company and Senior Vice President of Westport Insurance Corporation and Michael A. Ito Senior Vice President of Washington International Insurance Company and Senior Vice President of North American Specialty Insurance Company and Senior Vice President of Westport Insurance Corporation, personally known to me, who being by me duly sworn, acknowledged that they signed the above Power of Attorney as officers of and acknowledged said instrument to be the voluntary act and deed of their respective companies. OFFICIAL SEAL M, KENNY Public - State of Illinois Commission Expires 12/04/2021 M. Kenny, Notary Public I, Jeffrey Goldberg , the duly elected Vice President and Assistant Secretary of North American Specialty Insurance Company, Washington International Insurance Company and Westport Insurance Corporation do hereby certify that the above and foregoing is a true and correct copy of a Power of Attorney given by said North American Specialty Insurance Company, Washington International Insurance Company and Westport Insurance

IN WITNESS WHEREOF, I have set my hand and affixed the seals of the Companies this 3RD day of DECEMBER

Jeffrey Goldberg, Vice President & Assistant Secretary of Washington International Insurance Company & North American Specialty Insurance Company & Vice President & Assistant Secretary of Westport Insurance Corporation

RESOLUTION NO. 2020 -

RESOLUTION OF THE CITY COUNCIL OF THE CITY OF NATIONAL CITY, 1) AWARDING A CONTRACT TO TRI GROUP CONSTRUCTION AND DEVELOPMENT, INC. IN THE AMOUNT OF \$2,049,491 FOR THE ROOSEVELT SMART GROWTH CORRIDOR PROJECT, CIP NO. 19-19; 2) AUTHORIZING A 25% CONTINGENCY IN THE AMOUNT OF \$512,485 FOR ANY UNFORESEEN CHANGES; AND 3) AUTHORIZING THE MAYOR TO EXECUTE THE CONTRACT

WHEREAS, the Roosevelt Smart Growth Corridor Project, CIP NO. 19-19 ("Project") will enhance pedestrian and bicycle connections between Naval Base San Diego, the 8th Street Trolley Station, and Downtown National City and provide streetscape, lighting, signage, mobility options, urban greening, and parking to the east side of Roosevelt Avenue, between 8th Street and National City Boulevard; and

WHEREAS, the proposed Project is consistent with the adopted Downtown Specific Plan as well as the 2012 and 2005 Downtown Specific Plans; and

WHEREAS, in the fall of 2018, SANDAG awarded the City of National City ("City") a \$2,080,000 grant (\$1,780,000 for Construction and \$300,000 for Design) funded by the TransNet Smart Growth Incentive Program, with a local match requirement of \$625,000; and

WHEREAS, the City Manager executed the SANDAG grant agreement on February 14, 2019; and

WHEREAS, the bid solicitation was posted on PlanetBids, a free public electronic bidding system for contractors, on November 2, 2020, and was advertised in local newspapers on November 4, 2020 and November 11, 2020; and

WHEREAS, the City received five (5) bids Project, on November 24, 2020; and

WHEREAS, Tri-Group Construction and Development, Inc., is the lowest responsive bidder and is qualified to perform the work as described in the Project specifications with a total bid amount of \$2,049,491; and

WHEREAS, City staff recommends awarding a contract to Tri-Group Construction and Development, Inc. in the not-to-exceed amount of \$2,049,491; and

WHEREAS, City staff recommends authorizing a 25% contingency amount up to \$512,485 for any unforeseen conditions that may arise during the Project and for additional paving work on Roosevelt Avenue; and

III

III

III

Resolution No. 2020 – Page Two

NOW, THEREFORE, BE IT RESOLVED that the City Council of the City of National City hereby awards Roosevelt Smart Growth Corridor Project, CIP No. 19-19, to the lowest responsive, responsible bidder, to wit:

TRI-GROUP CONSTRUCTION AND DEVELOPMENT, INC.

BE IT FURTHER RESOLVED by the City Council of the City of National City that the Mayor is hereby authorized to execute on behalf of the City a contract in the amount of \$2,049,491 with Tri-Group Construction and Development, Inc. for Roosevelt Smart Growth Corridor Project, CIP No. 19-19. Said contract is on file in the Office of the City Clerk.

BE IT FURTHER RESOLVED that the City Council authorizes a 25% contingency in the amount of up to \$512,485 for any unforeseen changes for additional paving work on Roosevelt Avenue.

PASSED and ADOPTED this 15th day of December, 2020

	Alejandra Sotelo-Solis, Mayor
ATTEST:	
Michael R. Dalla, City Clerk	
APPROVED AS TO FORM:	
Charles E. Bell Jr., City Attorney	

The following page(s) contain the backup material for Agenda Item: Selection of Vice Mayor. (City Attorney)
Please scroll down to view the backup material.

CITY OF NATIONAL CITY, CALIFORNIA COUNCIL AGENDA STATEMENT

MEETING DATE: December 15, 2020 AGENDA ITEM NO. ITEM TITLE: Selection of Vice Mayor. DEPARTMENT: City Attorney's Office
APPROVED BY: PREPARED BY: Charles E. Bell Jr. **PHONE:** Ex. 4222 **EXPLANATION:** Please see attached Memorandum. **FINANCIAL STATEMENT:** APPROVED: Finance APPROVED: ACCOUNT NO. MIS N/A **ENVIRONMENTAL REVIEW:** N/A ORDINANCE: INTRODUCTION: FINAL ADOPTION: STAFF RECOMMENDATION: **BOARD / COMMISSION RECOMMENDATION: ATTACHMENTS:** • Memorandum from the City Attorney. • City Council Policy #120



CITY ATTORNEY OF NATIONAL CITY MEMORANDUM

DATE:

December 15, 2020

TO:

Mayor and City Council

FROM:

Charles E. Bell Jr., City Attorney

SUBJECT: The Selection of Vice Mayor Procedure per Council Policy No. 120

Appearing on the City Council agenda for the meeting of December 15, 2020, is a resolution declaring the results of the General Municipal Election held on November 3, 2020.

In a general law city such as National City, the California Government Code, at Section 36801, provides that at the meeting at which the declaration of results for a general municipal election is made, the City Council shall, following the declaration of the election results and installation of elected officials, choose one of its members as mayor pro tempore (referred to in National City as the vice-mayor).

Government Code Section 36802 provides that the mayor shall preside at the meetings of the City Council; that if the Mayor is absent or unable to act, the mayor pro tempore shall serve until the mayor returns or is able to act; and that the mayor pro tempore has all of the powers and duties of the mayor.

On November 20, 2018, the City Council adopted Policy No.120 as the Selection of Vice Mayor procedure. The express purpose of Policy No.120 is to provide every member of the City Council with an opportunity to serve as Vice Mayor.

Policy No. 120 provides that the selection is made on the basis of the length of time that a member has served on the City Council, and whether or not the member has previously had the opportunity to serve. The Policy provides that the position of Vice Mayor shall be rotated among the Councilmembers so that each Councilmember serves one (1) year as Vice Mayor during his/her four (4) year term.

The Policy under paragraph 4 reads as follows:

December 15, 2020

"4. The Vice Mayor shall be the Councilmember with the most seniority who has not been Vice Mayor in the last three consecutive years. In the event two or more Councilmembers have equal seniority and have not been Vice Mayor in the last three consecutive years, the Councilmember with the most votes in their last regular general election shall serve as Vice Mayor."

A complete copy of the Council Policy No. 120, Selection of Vice Mayor, is attached to this memorandum for your reference. Your selection of the vice-mayor may be accomplished by approval of a motion in accordance with the Policy.

CITY COUNCIL POLICY CITY OF NATIONAL CITY

TITLE: Selection of Vice Mayor	POLICY: # 120
ADOPTED: November 20, 2018 AMENDED:	

PURPOSE

In order to provide every member of the City Council with an opportunity to serve as Vice Mayor, it is the policy of the City Council that selection be made on the basis of the length of time that a member has served on the City Council, and whether or not the member has previously had the opportunity to serve.

POLICY

It is the policy of the City Council of the City of National City that the position of Vice Mayor shall be rotated among the Councilmembers so that each Councilmember serves one (1) year as Vice Mayor during his/her four (4) year term. The City Council shall select the Vice Mayor in accordance with the procedure set forth herein.

 As a general law city, selection of the Vice Mayor is governed by Sections 36801 and 34905 of the California Government Code. Section 36801 provides:

The city council shall meet at the meeting at which the declaration of the election results for a general municipal election is made pursuant to Sections 10262 and 10263 of the Elections Code and, following the declaration of the election results and the installation of elected officials, choose one of its number as mayor, and one of its number as mayor pro tempore. [Referred to as the "vice mayor" in National City.]

Because National City has a directly elected Mayor, pursuant to Title 4, Division 2, Article 3 of the Government Code, the provisions of Section 36801 pertaining to the City Council selecting the Mayor do not apply; the Council selects only the Vice Mayor.

TITLE: Selection of Vice Mayor	POLICY: #120
ADOPTED: November 20, 2018	AMENDED:

- 2. The Vice Mayor shall have the powers and duties as specified in Government Code Section 36802 which provides that the Mayor shall preside at the meetings of the City Council and that if the Mayor is absent or unable to act, the Vice Mayor has all of the powers and duties of the Mayor.
- 3. The term of Vice Mayor shall be for one year and, in accordance with Government Code Section 36801, selection of the Vice Mayor shall occur upon certification of the election results. For purposes of this policy, the election assumes the general election held in November and certification of the election results generally occurring in December.
- 4. The Vice Mayor shall be the Councilmember with the most seniority who has not been Vice Mayor in the last three consecutive years. In the event two or more Councilmembers have equal seniority and have not been Vice Mayor in the last three consecutive years, the Councilmember with the most votes in their last regular general election shall serve as Vice Mayor.
- 5. In the event of a vacancy on the City Council that is filled by appointment, the appointee shall not be included in the rotation for Vice Mayor during the appointed term of office.

RELATED POLICY REFERENCES

- California Government Code
- California Elections Code

The following page(s) contain the backup material for Agenda Item: <u>City Manager Report.</u> (<u>City Manager</u>)
Please scroll down to view the backup material.

Item #	
12/15/20	

City Manager Report

(City Manager)



AGENDA OF A REGULAR MEETING – SUCCESSOR AGENCY TO THE COMMUNITY DEVELOPMENT COMMISSION AS THE NATIONAL CITY REDEVELOPMENT AGENCY ONLINE ONLY MEETING

https://www.nationalcityca.gov/webcast

LIVE WEBCAST
COUNCIL CHAMBERS
CIVIC CENTER
1243 NATIONAL CITY BOULEVARD
NATIONAL CITY, CALIFORNIA
TUESDAY, DECEMBER 15, 2020 – 6:00 PM

ALEJANDRA SOTELO-SOLIS Chairwoman

MONA RIOS Boardmember

JERRY CANO Boardmember

RON MORRISON Boardmember

GONZALO QUINTERO Boardmember

1243 National City Blvd. National City, CA 91950 619-336-4240

Meeting agendas and minutes available on web

WWW.NATIONALCITYCA.GOV

NOTICE: The health and well-being of National City residents, visitors, and employees during the COVID-19 outbreak remains our top priority. The City of National City is coordinating with the County of San Diego Health And Human Services Agency, and other agencies to take measures to monitor and reduce the spread of the novel coronavirus (COVID-19). **The World Health Organization has declared the outbreak a global pandemic and local and state emergencies have been declared providing reprieve from certain public meeting laws such as the Brown Act.**

As a result, the Successor Agency Meeting will occur only online to ensure the safety of City residents, employees and the communities we serve. A live webcast of the meeting may be viewed on the city's website at www.nationalcityca.gov/webcast. For Public Comments see "Public Comments" section below.

ORDER OF BUSINESS: Public sessions of all Regular Meetings of the Successor Agency to the Community Development Commission as the National City Redevelopment Agency (hereafter referred to as Elected Body) begin at 6:00 p.m. Public Hearings begin at 6:00 p.m. unless otherwise noted. Closed Meetings begin in Open Session at 5:00 p.m., or such other time as noted, and after announcing closed session items, convenes into a Closed Meeting. If a workshop is scheduled, the subject and time of the workshop will appear on the agenda. The Mayor and Council members also sit as the Chairperson and Members of the Board of the Community Development Commission (CDC).

REPORTS: All open session agenda items and reports as well as all documents and writings distributed to the Elected Body less than 72 hours prior to the meeting, are available for review on the City's website at www.nationalcityca.gov/webcast. Regular Meetings of the Elected Body are webcast and archived on the City's website at www.nationalcityca.gov/webcast.

PUBLIC COMMENTS: The Successor Agency will receive public comments via e-mail at clerk@nationalcityca.gov regarding any matters within the jurisdiction of the Successor Agency. Written comments or testimony from the public (limited to three minutes) must be submitted via email by 4:00 p.m. on the day off the Successor Agency Meeting. All comments received from the public will be made a part of the record of the meeting. The time limit established for public testimony is three minutes per speaker. The Mayor or Chairperson may limit the length of comments due to the number of persons wishing to speak or if comments become

repetitious or unrelated.

WRITTEN AGENDA: With limited exceptions, the Elected Body may take action only upon items appearing on the written agenda. Items not appearing on the agenda must be brought back on a subsequent agenda unless they are of a demonstrated emergency or urgent nature, and the need to take action on such items arose after the agenda was posted.

CONSENT AGENDA: Consent calendar items involve matters which are of a routine or noncontroversial nature. All consent items are adopted by approval of a single motion by the City Council. Prior to such approval, any item may be removed from the consent portion of the agenda and separately considered, upon request of a Councilmember, a staff member, or a member of the public.

Upon request, this agenda can be made available in appropriate alternative formats to persons with a disability in compliance with the Americans with Disabilities Act. <u>Please contact the City Clerk's Office at (619) 336-4228 to request a disability-related modification or accommodation.</u> Notification 24-hours prior to the meeting will enable the City to make reasonable arrangements to ensure accessibility to this meeting.

OPEN TO THE PUBLIC

CALL TO ORDER

ROLL CALL

PUBLIC COMMENTS (THREE-MINUTE TIME LIMIT)

CONSENT CALENDAR

1. <u>Investment transactions for the months ended July 31, 2020. (Finance)</u>

PUBLIC HEARINGS

NON CONSENT RESOLUTIONS

2. Resolution of the Board of the Successor Agency to the Community Development Commission as the National City Redevelopment Agency approving the Recognized Obligation Payment Schedule (ROPS) for the period July 1, 2021 through June 30, 2022 (ROPS 21-22) with expenditures totaling \$4,395,238, approving the associated administrative budget of \$250,000, and authorizing the submittal of both to the County of San Diego Countywide Redevelopment Successor Agency Oversight Board. (Successor Agency)

NEW BUSINESS

STAFF REPORTS

MEMBER REPORTS

CLOSED SESSION REPORT

ADJOURNMENT

Regular Meeting of the Successor Agency to the Community Development Commission as the National City Redevelopment Agency - Tuesday - March 16, 2021 - 6:00 p.m. - Council Chambers - National City, California.

The following page(s) contain the backup material for Agenda Item: <u>Investment transactions for the months ended July 31, 2020. (Finance)</u>
Please scroll down to view the backup material.

SUCCESSOR AGENCY TO THE COMMUNITY DEVELOPMENT COMMISSION AS THE NATIONAL CITY REDEVELOPMENT AGENCY COUNCIL AGENDA STATEMENT

MEETING DATE: December 15, 2020	AGENDA ITEM NO.
ITEM TITLE:	
Investment transactions for the months ended July	31, 2020.
PREPARED BY: Ron Gutlay	DEPARTMENT: Finance
PHONE: (619) 336-4346	APPROVED BY: Wark Raberts
EXPLANATION:	
In accordance with California Government Code Se City's investment policy, a monthly report shall be stransactions made during the reporting period.	ection 53646 and Section XIIA of the City of National submitted to the legislative body accounting for
The attached listing reflects investment transaction to the Community Development Commissions as the month ending July 31, 2020.	s of the investment portfolio of the Successor Agency ne National City Redevelopment Agency for the
FINANCIAL STATEMENT:	APPROVED: Wark Ralute Finance
ACCOUNT NO.	APPROVED: MIS
NA	
ENVIRONMENTAL REVIEW:	
This is not a project and, therefore, not subject to e	nvironmental review.
ORDINANCE: INTRODUCTION: FINAL ADO	PTION:
STAFF RECOMMENDATION:	
Accept and file the Investment Transaction Report	for the month ended July 31, 2020.
BOARD / COMMISSION RECOMMENDATION:	
NA	
ATTACHMENTS:	

Local Agency Investment Fund (LAIF) Statements.

California State Treasurer Fiona Ma, CPA

Local Agency Investment Fund P.O. Box 942809 Sacramento, CA 94209-0001 (916) 653-3001 September 15, 2020

LAIF Home
PMIA Average Monthly
Yields

S/A CITY OF NATIONAL CITY FOR NATIONAL CITY REDEVELOPMENT AGENCY FINANCE DIRECTOR 1243 NATIONAL CITY BLVD NATIONAL CITY, CA 91950

Tran Type Definitions

,

Account Number: 65-37-014

July 2020 Statement

Effective Transaction Date Date	n Tran Type Confirm Number	Web Confirm Number		Amount
7/15/2020 7/14/2020	QRD 1646492	N/A	SYSTEM	30,628.76
7/15/2020 7/29/2020	QRD 1649957	N/A	SYSTEM	2,493.59
Account Summary				
Total Deposit:	33	,122.35 B	eginning Balance:	9,077,590.51
Total Withdrawal:		0.00 E	nding Balance:	9,110,712.86

The following page(s) contain the backup material for Agenda Item: Resolution of the Board of the Successor Agency to the Community Development Commission as the National City Redevelopment Agency approving the Recognized Obligation Payment Schedule (ROPS) for the period July 1, 2021 through June 30, 2022 (ROPS 21-22) with expenditures totaling \$4,395,238, approving the associated administrative budget of \$250,000, and authorizing the submittal of both to the County of San Diego Countywide Redevelopment Successor Agency Oversight Board. (Successor Agency) Please scroll down to view the backup material.

THE SUCCESSOR AGENCY TO THE COMMUNITY DEVELOPMENT COMMISSION AS THE NATIONAL CITY REDEVELOPMENT AGENCY AGENDA STATEMENT

MEETING DATE: December 15, 2020 AGENDA ITEM NO.

ITEM TITLE: Resolution of the Board of the Successor Agency to the Conversion of the Board of the Successor Agency to the Conversion of the Recognition of the Period July 1, 2021 through June 30, 2022 (ROPS 21) Approving the Associated Administrative Budget of \$250,000, County of San Diego Countywide Redevelopment Successor	ized Obligation -22) with Expe , and Authorizi	n Payment Schedu nditures Totaling \$ ng the submittal of	le (ROPS) 4,395,238,
PREPARED BY: Janel Pehau, Finance Analyst PHONE: 619-336-4246 EXPLANATION:	DEPARTMENT APPROVED BY	: Successor Agen	cy
The proposed Recognized Obligation Payment Schedule (RO June 30, 2022 (ROPS 21-22) totals \$4.4 million and includes which costs are itemized in the associated Administrative Bud Administrative Budget, staff will submit them to the County of Successor Agency Oversight Board for its January 21, 2021 in Department of Finance by February 1, 2021. Please see the aregarding the ROPS.	an administrati lget. Upon app San Diego Co neeting. ROPS	ive allowance of \$2 roval of this ROPS untywide Redevelo S 21-22 is due to the	50,000, and the pment e State
FINANCIAL STATEMENT:	APPROVED:	Pantit Bosponian	Finance
ACCOUNT NO. N/A	APPROVED: _		MIS
ENVIRONMENTAL REVIEW:			
Pursuant to Title 15 of the California Code of Regulations, Section 15378(b)(4 Environmental Quality Act review because the recommended approvals are not mechanisms and fiscal activities that do not involve any commitment to any spenvironmental impact.	ot considered a pro	oject and are governme	ntal funding ly significant
ORDINANCE: INTRODUCTION: FINAL ADOPTION:]		
STAFF RECOMMENDATION: Adopt the resolution and direct staff to take all necessary step Administrative Budget to the Countywide Oversight Board and	s to submit the d subsequently	ROPS 21-22 and to the State of Cal	ifornia.
BOARD / COMMISSION RECOMMENDATION:			
NA			
ATTACHMENTS:			
1. Staff Report			

CITY OF NATIONAL CITY

SUCCESSOR AGENCY STAFF REPORT

December 15, 2020

Item:

Resolution of the Board of the Successor Agency to the Community Development Commission as the National City Redevelopment Agency Approving the Recognized Obligation Payment Schedule (ROPS) for the Period July 1, 2021 through June 30, 2022 (ROPS 21-22) with Expenditures Totaling \$4,395,238, Approving the Associated Administrative Budget of \$250,000, and Authorizing the Submittal of Both to the County of San Diego Countywide Redevelopment Successor Agency Oversight Board

Background:

Effective February 1, 2012, all redevelopment agencies in California were dissolved and "successor agencies" were established to wind down the affairs of the former redevelopment agencies under the direction of oversight boards. Health and Safety Code Section 34177 requires successor agencies to perform a number of functions, one of which is to prepare a Recognized Obligation Payment Schedule (ROPS) before each fiscal period that details amounts required to be spent and the source of funds for those expenditures. Each successor agency must submit the ROPS to its oversight board for approval, after which it is forwarded for review and approval to the State Department of Finance, with copies to the County Auditor and Controller and State Controller's Office. ROPS 21-22 is due to the State Department of Finance by February 1, 2021. In addition, successor agencies are required to prepare and submit to the oversight board an administrative budget that details the estimated administrative costs for each upcoming ROPS period.

Even though the ROPS covers an entire fiscal year, the standardized form distributed by the State Department of Finance (DOF) requires that obligation payment amounts be assigned to either the "A" portion of the fiscal year (July through December) or the "B" portion of the year (January through June). The assignment of expenses to one half or the other of the fiscal year is designed not to restrict when authorized amounts may be spent during the fiscal year, but to facilitate the distribution of redevelopment property tax trust fund (RPTTF) monies, the primary source of funding for the ROPS. RPTTF monies are distributed on June 1 and January 2 by the County Auditor and Controller; the June 1 distribution applies to expenditures expected to occur during the "A" portion of the upcoming ROPS cycle, while the January 2 distribution provides cash for the second half ("B" portion) of the fiscal year.

Should changes to the ROPS be necessary, each successor agency is allowed to amend the approved ROPS one time per ROPS period. The amendment must be submitted to DOF by October 1, and successor agencies may amend only the amounts requested for payment of approved enforceable obligations that fall within the "B" portion of the year; no new obligations can be created through the amendment process.

Discussion:

The proposed Recognized Obligation Payment Schedule for the July 1, 2021 through June 30, 2022 (ROPS 21-22) period for the National City Successor Agency, attached as Exhibit A to the resolution, totals \$4.4 million. Of that amount, \$3.95 million is allocated to the first half of the fiscal

National City Successor Agency December 15, 2020

Staff Report: ROPS 21-22

year and \$0.45 million to the second half of the fiscal year. Enforceable obligations for the ROPS 21-22 period include debt service and associated fees on the Successor Agency's tax allocation refunding bonds of \$4.07 million, final environmental remediation costs of \$0.03 million for the park component of the Paradise Creek housing project, environmental monitoring services costs of \$.04 million, legal services totaling \$0.01 million, and an administrative cost allowance of \$0.25 million.

<u>Debt service</u>: In September 2017 all of the Successor Agency's outstanding tax allocation bonds (Series 1999, 2005B and 2011) were refunded to reduce future debt service costs on the bonds. For the ROPS 21-22 period, debt service payments on the 2017 refunding bonds will total \$4.06 million (Items 180 – 183). Overall, the refunding bonds will result in an annual average debt service savings of \$1.0 million through final maturity in August 2032. Annual Trustee and financial reporting fees related to the bonds are expected to total \$8,000 (Items 128 and 162).

<u>WI-TOD</u> (<u>Paradise Creek</u>) <u>Housing Project</u>: The Westside Infill Transit-Oriented Development (WI-TOD) housing project, now known as the Paradise Creek apartment community, was developed in two phases. Phase I opened in the spring of 2017 with 109 units. Phase II of the project included an additional 92 units and a four-acre public park. The housing portion of Phase II was completed in May 2018 and all units are occupied.

The park portion of Phase II of the project is nearly completed. The park was originally expected to be completed in May of 2020, but delays occurred because of weather conditions and the COVID-19 pandemic. Because of the delays, the Successor Agency requested and was authorized in the amended ROPS for 20-21 to carry over unspent amounts from ROPS 19-20 for remediation planning (Item 12-Ensafe - \$8,600) and remediation oversight (Item 13 – DTSC - \$9,300). Based on invoices received to date and communications with these two entities, the amounts carried over will not be sufficient to cover their final invoices. The ROPS requests \$15,000 for each of these items to provide funding for estimated overages during the ROPS 20-21 period.

Administrative Cost Allowance and Administrative Budget: The administrative cost allowance is governed by Health and Safety Code (HSC) section 34171 (b) and is calculated based on what is termed "the adjusted Redevelopment Property Tax Trust Fund (RPTTF) distribution" from the prior year. The adjusted RPTTF distribution equals the RPTTF revenue distributed for the prior ROPS year less the prior year's authorized administrative cost allowance (ACA) and less any city loan repayments. This adjusted RPTTF amount is then multiplied by 3%. The 2020-21 adjusted RPTTF for the National City Successor Agency is \$829,632. When multiplied by 3%, it would result in an ACA for ROPS 21-22 of \$24,888. This calculated amount is less, however, than the minimum provided for in redevelopment dissolution law. The minimum ACA is \$250,000 annually, but may not exceed 50% of the adjusted RPTTF distribution. Based on the foregoing information, the ACA for ROPS 21-22 is requested to be \$250,000. The Administrative Budget, attached as Exhibit B to the resolution, details the estimated administrative expenditures for the ROPS 21-22 period.

<u>Legal Services</u>: The Successor Agency has only one litigation matter remaining: the Affordable Housing Coalition v. Sandoval, et al case. In July, 2013, the Affordable Housing Coalition of San Diego County filed a lawsuit in the Sacramento County Superior Court against the City of National City in its capacity as the Successor Agency to the Community Development Commission of National City, as well as other cities/successor agencies in San Diego County, claiming that 1) the statutes under the former Redevelopment Law imposing affordable housing obligations upon

National City Successor Agency December 15, 2020

Staff Report: ROPS 21-22

redevelopment agencies created enforceable obligations under the redevelopment dissolution statutes, and 2) if enforceable obligations were not created, the dissolution statutes unconstitutionally impaired the obligations of contracts. In September, 2016, the Court ruled against the petitioner and in favor of the respondent cities/successor agencies. Judgment based upon this ruling was entered in November, 2016, but the ruling was appealed and is still in the appeal process.

The cost of the litigation is being shared by eight agencies. ROPS 17-18, Item 179, included \$20,000 for the National City Successor Agency's share of the costs. In the Amended ROPS 17-18B, \$10,000 was added, bringing the authorized total spending for this obligation to \$30,000. ROPS 21-22 requests \$10,000 for this item because it is uncertain when the case will reach a final conclusion.

Other Operational Costs: Other operational costs of \$35,000 include amounts for environmental monitoring services arising from agreements entered into by the former redevelopment agency (Items 110 and 111). Of the \$35,000 in RPTTF requested, \$5,000 is for Item 110 (County Environmental Services) and \$30,000 is for Item 111 (Geosyntech). Regarding Item 111, staff continue to work with Geosyntec to perform, review and address remaining ongoing Successor Agency remediation monitoring requirements and to pursue closure of cases where appropriate. The County's Environmental Services Department has oversight responsibility (Item 110) for these monitoring requirements. Of the \$30,000 requested for Item 111, \$7,049 would provide funding to cover the payment of an invoice during the ROPS 18-19 period that exceeded the amount authorized for that item. Funding for Item 110 and the remainder of the \$30,000 for Item 111 continue to be on an estimated basis.

<u>Potential Adjustments to the Requested ROPS Amounts</u>: Staff requests authorization to amend certain of the amounts requested in ROPS 21-22 in the event that more information becomes available before it must be submitted to the Oversight Board. The items that could potentially be adjusted include #12, #13, #110, #111, and #179. That authorization would be provided with the adoption of the resolution for this item.

Recommendation:

Adopt the resolution and authorize staff to take all necessary actions to submit the ROPS 21-22 and associated Administrative Budget to the County of San Diego Countywide Redevelopment Successor Agency Oversight Board for approval and subsequently to the State and the County as required by redevelopment agency dissolution law.

Fiscal Impact Statement:

The expenditures for the items listed on ROPS 21-22 total \$4.4 million, all of which is proposed to be funded from RPTTF. The amount of new RPTTF projected to be available to the Successor Agency for ROPS 21-22 is \$18.4 million. If RPTTF funding projections are correct and if all of the items on the ROPS proposed to be funded by RPTTF are approved, approximately \$14.0 million would be available for distribution to the affected taxing entities as residual balance, of which the City of National City's share would be approximately \$2.5 million.

Recognized Obligation Payment Schedule (ROPS 21-22) - Summary Filed for the July 1, 2021 through June 30, 2022 Period

Successor Agency: National City

County: San Diego

	rrent Period Requested Funding for Enforceable ligations (ROPS Detail)	-22A Total (July - ecember)	(J	22B Total anuary - June)	RC	PS 21-22 Total
Α	Enforceable Obligations Funded as Follows (B+C+D)	\$ -	\$	-	\$	-
В	Bond Proceeds	-		-		-
С	Reserve Balance	-		-		-
D	Other Funds	-		-		-
Ε	Redevelopment Property Tax Trust Fund (RPTTF) (F+G)	\$ 3,949,042	\$	446,196	\$	4,395,238
F	RPTTF	3,699,042		446,196		4,145,238
G	Administrative RPTTF	250,000		-		250,000
Н	Current Period Enforceable Obligations (A+E)	\$ 3,949,042	\$	446,196	\$	4,395,238

Name

Certification of Oversight Board Chairman:

Pursuant to Section 34177 (o) of the Health and Safety code, I hereby certify that the above is a true and accurate Recognized Obligation Payment Schedule for the above named successor agency.

/s/	
Signature	Date

Title

National City Recognized Obligation Payment Schedule (ROPS 21-22) - ROPS Detail July 1, 2021 through June 30, 2022

Α	В	С	D	E	F	G	Н		J	K	L	М	N	0	Р	Q	R	S	т	U	v	w
<u> </u>				-	•		••	•	•	1	-		1	(Jul - Dec)	<u>'</u>	•		ROPS 21-	.22B (.la	_	•	
Item		Obligation		Agreement			Project	Total		ROPS			und Sou	•		21-22A	•		d Source	<u> </u>		21-22B
#	Project Name	Туре	Execution Date	Termination Date	Payee	Description	Area	Outstanding Obligation	Retired	21-22 Total	Bond Proceeds	Reserve	Other	DDTTE	Admin RPTTF	Total	Bond Proceeds	Reserve	Other	DDTTE	Admin RPTTF	Total
								\$45,226,949		\$4,395,238	\$-	\$-	\$-	\$3,699,042	\$250,000	\$3,949,042	\$-	\$-	\$-	\$446,196	\$-	\$446,196
		OPA/DDA/ Construction		06/30/2022	City of National City/ E2 ManageTech/ EnSafe	Remediation Planning	Merged	15,000	N	\$15,000	-	-	_	15,000	-	\$15,000	1	-	-	-	-	\$-
		OPA/DDA/ Construction		06/30/2022	City of National City/ DTSC	Environmental Oversight	Merged	15,000	N	\$15,000	-	_	-	15,000	-	\$15,000	1	-	-	-	-	\$-
87	Personnel and Admin Costs		07/01/ 2019	06/30/2020		Personnel and other support services for SA	Merged	250,000	N	\$250,000	-	-	-	-	250,000	\$250,000		-	-	-	-	\$-
	Environmental Monitoring for CDC Properties			06/30/2020	San Diego	Environmental Oversight Remediation and Testing for Education Village, ACE, 2501 Cleveland, 835 Bay Marina Drive and other SA properties as necessary	Merged	5,000	N	\$5,000	_	-	-	5,000	-	\$5,000	-	-		-	-	\$-
	Environmental Monitoring for CDC Properties		07/01/ 2011			Environmental Oversight Remediation and Testing for Education Village, ACE, 2501 Cleveland, 835 Bay Marina Drive and other SA properties as necessary	Merged	30,000	N	\$30,000	-	-	-	30,000	-	\$30,000	-	-	-	-	-	\$-
	Contract for Financial Analysis		02/01/ 2017	01/31/2021		Financial and bond adviser/ annual disclosure	Merged	4,000	N	\$4,000	-	-	-	4,000	-	\$4,000	-	-	-	-	-	\$-
144	Contract for Legal		02/01/ 2011	06/30/2020		Legal support for state actions	Merged	-	Y	\$-	-	-	-	-	-	\$-	-	-	-	-	-	\$-

	Α	В	С	D	Е	F	G	Н	ı	J	K	L	М	N	0	Р	Q	R	S	Т	U	V	w
													ROPS 2	21-22A (Jul - Dec)				ROPS 21-	·22B (Ja	an - Jun)		
lt	tem	Project Name	Obligation	Agreement	Agreement Termination	Payee	Description	Project	Total Outstanding	Potirod	ROPS 21-22		Fu	ınd Sou	rces		21-22A		Fun	d Sourc	es		21-22B
	#	Froject Name	Type	Date	Date	rayee	Description	Area	Obligation	Retiled	Total	Bond Proceeds	Reserve Balance		RPTTF	Admin RPTTF	Total	Bond Proceeds	Reserve Balance		RPTTF	Admin RPTTF	Total
		Services				Berkman	on Redevelopment/ Litigation support for protecting legal interests, e.g., Affordable Housing Coalition v. Sandoval, et al.																
1		Contract for Legal Services	Legal	10/03/ 2011	06/30/2020	Varco, LLP/ Richard Opper	Litigation for Education Village/Legal support re: environmental compliance with DTSC, DEH, etc. for SA properties or responsibilities	Merged	-	Y	\$-	-		-			\$-	-	-	-		-	\$-
1		Contract for Legal Services	Legal	01/22/ 2008			Litigation for ARE Holdings/ Litigation for Morgan Square, Inc./Legal Services for Westside Infill Transit Oriented Development Housing Project	Merged	_	Y	\$-	-	-	-	-	-	\$-	-	-	-	-	-	\$-
1	162	Bonds	Fees	07/01/ 2019	06/30/2033	Bank of New York	Fiscal Agent Fees	Merged	4,000	N	\$4,000	-	-	-	4,000	-	\$4,000	-	-	-	-	-	\$-
1		Contract for Legal Services	Legal	12/15/ 2012	06/30/2020	Meyers Nave Hoffman Riback Silver & Wilson	and obligations	Merged	-	Y	\$-	-	-	-	_	-	\$-	-	-	-	-	-	\$-
1		Unforseen SA remediation cost obligation - estimated additional costs Phase II WI-TOD	Construction	06/21/ 2011	06/30/2021	Partners	Remediate unanticipated soil conditions on the WI-TOD site as required by the DDA	Merged	-	N	\$-	-	-	-	-	-	\$-	-	-	-	-	-	\$-
1		Joint Defense and Cost	Litigation	03/30/ 2015	06/30/2022		The estimated amount of the	Merged	10,000	N	\$10,000	-	_	-	10,000	-	\$10,000	-	-	-	-	-	\$-

F	В	С	D	E	F	G	н	I	J	K	L	М	N	0	Р	Q	R	S	Т	U	٧	w
												ROPS 2	21-22A	(Jul - Dec)				ROPS 21-	-22B (Ja	an - Jun)		
Ite	m Project Name	Obligation		Agreement Termination		Description	Project	Total Outstanding	Potirod	ROPS 21-22		Fı	ınd Sou	irces		21-22A		Fun	d Source	ces		21-22B
#	Froject Name	Туре	Date	Date	гаусс	Description	Area	Obligation	Retired	Total	Bond Proceeds	Reserve Balance		RPTTF	Admin RPTTF	Total	Bond Proceeds	Reserve Balance		RPTTF	Admin RPTTF	Total
	Sharing Agreement with respect to the Affordable Housing Coalition of San Diego County v. Sandoval et al case				Lemon Grove	SA's share of defense costs in this litigation																
18	Allocation Refunding Bond - Series A Principal Payment	Refunding Bonds Issued After 6/27/12	09/27/ 2017		York Mellon Trust Company, N.	Bonds issued to refund the outstanding principal balance of the 2005B and 2011 TABs (replaces Items 3 and 4)		37,001,000	N	\$2,923,000	•	_	-	2,923,000	-	\$2,923,000	-	-	-	-	-	\$-
18	Allocation Refunding Bond - Series A Interest Payment	Refunding Bonds Issued After 6/27/12	09/27/ 2017		York Mellon Trust	Bonds issued to refund the outstanding principal balance of the 2005B and 2011 TABs (replaces Items 3 and 4)		5,599,823	N	\$884,934	-	-		460,663	-	\$460,663	-	-		424,271	-	\$424,271
18	2 2017 Tax Allocation Refunding Bond - Series B Principal Payment	Refunding Bonds Issued After 6/27/12	2017	08/01/2029	York Mellon Trust	Bonds issued to refund the outstanding principal balance of the 1999 TAHBs (replaces Item 1)	Merged	2,066,000	N	\$208,000	-	-	-	208,000	-	\$208,000	-	-	-	-	-	\$-
18	2017 Tax Allocation Refunding Bonds - Series B Interest Payment	Refunding Bonds Issued After 6/27/12	09/27/ 2017		York Mellon Trust Company, N.	Bonds issued to refund the outstanding principal balance of the 1999 TAHBs (replaces Item 1)	Merged	227,126	N	\$46,304	-	-	-	24,379	-	\$24,379	-	-	-	21,925	-	\$21,925
18	Bonds	Fees	09/28/ 2017	08/31/2021	US Bank	Escrow agent fees for payments on	Merged	-	Y	\$-	-	-	-	1	-	\$-	-	-	-	1	-	\$-

Α	В	С	D	E	F	G	Н	I	J	K	L	М	N	0	Р	Q	R	S	Т	U	٧	W
			A	A				T-4-1		DODO		ROPS	21-22A	(Jul - Dec)				ROPS 21-	-22B (Ja	an - Jun)		
Ite	n Project Name	Obligation		Agreement Termination	Payee	Description	Project	Total Outstanding	Retired	ROPS 21-22		F	und Soเ	irces		21-22A		Fun	d Sourc	es		21-22B
#		Туре	Date	Date	,		Area	Obligation		lotai	Bond Proceeds	Reserve Balance		RPTTF	Admin RPTTF	Total	Bond Proceeds	Reserve Balance		RPTTF	Admin RPTTF	Total
						the refunded 2011 TABs until call date of 8/ 01/2021 - amount overlooked for ROPS 18-19																
18	5 Bonds	Fees	09/28/ 2017	08/31/2021	US Bank	Escrow agent fees for payments on the refunded 2011 TABs until call date of 8/ 01/2021	Merged	-	Y	\$-	-		_	-	-	\$-	-	-	-	-	-	\$-

National City Recognized Obligation Payment Schedule (ROPS 21-22) - Report of Cash Balances July 1, 2018 through June 30, 2019

(Report Amounts in Whole Dollars)

Pursuant to Health and Safety Code section 34177 (I), Redevelopment Property Tax Trust Fund (RPTTF) may be listed as a source of payment on the ROPS, but only to the extent no other funding source is available or when payment from property tax revenues is required by an enforceable obligation.

Α	В	С	D	E	F	G	Н
			1	Fund Sources	•		
		Bond P	roceeds	Reserve Balance	Other Funds	RPTTF	
	ROPS 18-19 Cash Balances (07/01/18 - 06/30/19)	Bonds issued on or before 12/31/10	Bonds issued on or after 01/01/11	Prior ROPS RPTTF and Reserve Balances retained for future period(s)	Rent, grants, interest, etc.	Non-Admin and Admin	Comments
1	Beginning Available Cash Balance (Actual 07/01/18) RPTTF amount should exclude "A" period distribution amount.		4	6,550,662	415,843		E1= total SA beginning cash less OF cash (\$415,843) from 17-18 PPA & less R18-19A RPTTF distribution
2	Revenue/Income (Actual 06/30/19) RPTTF amount should tie to the ROPS 18-19 total distribution from the County Auditor-Controller		20,373		248,703	8,102,125	G2 = R18-19A (\$7,278,749) + R18-19B (\$823,376)
3	Expenditures for ROPS 18-19 Enforceable Obligations (Actual 06/30/19)		13,423	2,345,623	33,455	4,745,821	
4	Retention of Available Cash Balance (Actual 06/30/19) RPTTF amount retained should only include the amounts distributed as reserve for future period(s)		6,954	3,482,256	382,388	3,335,654	E4 = amount of RB applied to ROPS 20-21 by DOF; F4 = \$223,736 applied to R19-20 and \$158,652 applied to R20-21; G4 = actual amount of RPTTF carried over as RB to R19-20
5	ROPS 18-19 RPTTF Prior Period Adjustment RPTTF amount should tie to the Agency's ROPS 18-19 PPA form submitted to the CAC			No entry required		20,649	RPTTF not spent nor carried over to R19-20
6	Ending Actual Available Cash Balance (06/30/19)	\$-	\$-	\$722,783	\$248,703	\$1	

Pursuant to Health and Safety Code section 34177 (I), Redevelopment Property Tax Trust Fund (RPTTF) may be listed as a source of payment on the ROPS, but only to the extent no other funding source is available or when payment from property tax revenues is required by an enforceable obligation. F Н В С G D **Fund Sources Bond Proceeds** Reserve Balance Other Funds **RPTTF** Prior ROPS **ROPS 18-19 Cash Balances** RPTTF and Comments Bonds issued | Bonds issued (07/01/18 - 06/30/19) Reserve Rent, grants, Non-Admin

Balances retained interest, etc.

for future period(s)

and Admin

C to F = (1 + 2 - 3 - 4), G = (1 + 2 - 3 - 4 - 5)			

on or after

01/01/11

on or before

12/31/10

National City Recognized Obligation Payment Schedule (ROPS 21-22) - Notes July 1, 2021 through June 30, 2022

14 41	Notes 10
Item #	Notes/Comments
12	The DOF-authorized amended ROPS 20-21 includes a carry-over of \$8,600 from ROPS 19-20 for this item. Based on invoices received to date and communications with this vendor, the amount carried over will not be sufficient to cover the final invoices for these services. The exact amount required is not yet known, so this request is for authorization to fund up to \$15,000 in overages from ROPS 20-21 in the ROPS 21-22 period.
13	The DOF-authorized amended ROPS 20-21 includes a carry-over of \$9,300 from ROPS 19-20 for this item. Based on invoices received to date and communications with this vendor, the amount carried over will not be sufficient to cover the final invoices for these services. The exact amount required is not yet known, so this request is for authorization to fund up to \$15,000 in overages from ROPS 20-21 in the ROPS 21-22 period.
87	
110	This item and Item 111 are related in that the County reviews/drives the work of the consultant in Item 111.
111	During the ROPS 18-19 period, invoices from this vendor exceeded the authorized amount on that ROPS by \$12,923. The amended ROPS for 19-20 authorized \$5,874 of this amount to be funded in that year from RPTTF. Subsequent to preparation of that amended ROPS, an additional invoice in the amount of \$7,049 was submitted and paid. Of the \$30,000 requested, \$7,049 is for funding to cover that invoice. The remainder is for the estimated cost of services to be provided during the ROPS 21-22 period.
128	
144	
146	
147	
162	
167	
176	
179	This case continues to be in litigation and there is no certainty regarding when it will reach a final conclusion. \$10,000 is requested in this ROPS for the Agency's potential share of costs should the case continue into the ROPS 21-22 period.
180	
181	
182	
183	
184	
185	

Successor Agency to the Community Development Commission as the National City Redevelopment Agency

Administrative Budget: ROPS 21-22A and 21-22B

Expenditures (Estimated Amounts per GC 34177(j)(1))

	Annual			Six Month Cost	Six Month Cost
	Salaries &			Admin Budget	
Personnel*	Benefits	% Allocated	Annual Cost	ROPS 21-22A	
City Manager/Executive Director	324,100	5%	16,205	8,103	8,103
Executive Secretary	93,700	15%	14,055	7,028	7,028
Executive Assistant	111,600	5%	5,580	2,790	2,790
City Attorney	291,100	5%	14,555	7,278	7,278
Executive Assistant	99,500	3%	2,985	1,493	1,493
City Clerk/Records Management Officer	161,200	8%	12,896	6,448	6,448
Executive Secretary	86,400	8%	6,912	3,456	3,456
Community Development Manager	154,300	10%	15,430	7,715	7,715
Principal Civil Engineer	145,000	5%	7,250	3,625	3,625
Director of Finance	209,700	3%	6,291	3,146	3,146
Financial Services Officer	161,700	3%	4,851	2,426	2,426
Management Analyst III	138,500	4%	5,540	2,770	2,770
Financial Analyst (part time)	58,000	50%	29,000	14,500	14,500
Senior Accountant	106,400	7%	7,448	3,724	3,724
Accountant	95,600	4%	3,824	1,912	1,912
Accountant	100,200	6%	6,012	3,006	3,006
Buyer	84,600	2%	1,692	846	846
Administrative Technician	81,500	3%	2,445	1,223	1,223
Accounting Assistant	74,500	4%	2,980	1,490	1,490
Accounting Assistant	74,500	2%	1,490	745	745
Accounting Assistant	74,500	2%	1,490	745	745
Various as needed	N/A	N/A	48,069	24,035	24,035
Total Personnel			217,000	108,500	108,500
Maintenance & Operations					
Professional Services			14,400	7,200	7,200
Internal Service Charges			23,000	11,500	11,500
Miscellaneous Expenditures (supplies, eq	uipment use	e. etc)	10,000	5,000	5,000
Total M&O		, ,	33,000	16,500	16,500
Total Expenditures			250,000	125,000	125,000
Funding Sources					
RPTTF - Administrative Allowance			250,000	125,000	125,000
Total Funding Sources			250,000	125,000	125,000

^{*} Personnel responsibilities include, but are not limited to, providing executive direction and legal guidance for the operations of the SA, scheduling and maintaining records of the meetings of the Successor Agency, preparing agenda materials for the SA Board, managing litigation, developing the ROPS for each annual period, projecting and managing the cash flow of the SA, managing contracts with service providers, executing the Long Range Property Management Plan, managing the payments to vendors, accounting for all transactions of the SA in the general ledger, and preparing annual financial statements. Not represented on this schedule, but playing an important policy role in the administration of the Successor Agency, are the City's Mayor and Council Members who serve as the Board for the Successor Agency. All personnel costs are estimates and exclude overhead costs.

RESOLUTION NO. 2020 –

RESOLUTION OF THE BOARD OF THE SUCCESSOR AGENCY TO THE COMMUNITY DEVELOPMENT COMMISSION AS THE NATIONAL CITY REDEVELOPMENT AGENCY APPROVING THE RECOGNIZED OBLIGATION PAYMENT SCHEDULE (ROPS) FOR THE PERIOD JULY 1, 2021 THROUGH JUNE 30, 2022 (ROPS 21-22) WITH EXPENDITURES TOTALING \$4,395,238, APPROVING THE ASSOCIATED ADMINISTRATIVE BUDGET OF \$250,000, AND APPROVING THE SUBMITTAL OF BOTH TO THE COUNTY OF SAN DIEGO COUNTYWIDE REDEVELOPMENT SUCCESSOR AGENCY OVERSIGHT BOARD

WHEREAS, the City Council established the Redevelopment Agency of the City of National City (the "Redevelopment Agency") by Ordinance No. 1164, dated April 11, 1967; and

WHEREAS, the City Council established the Housing Authority of the City of National City (the "Housing Authority") by Ordinance No. 1484, dated October 14, 1975; and

WHEREAS, the City Council established the Community Development Commission of the City of National City (the "CDC") by Ordinance No. 1484, dated October 14, 1975, and vested the CDC with all of the powers, duties, and responsibilities of both the Redevelopment Agency and the Housing Authority, among other matters, for the purpose of enabling the CDC to operate and govern the Redevelopment Agency and the Housing Authority under a single board and as a single operating entity. The CDC acting in its capacity as the Redevelopment Agency of the City of National City is referred to herein as the "CDC-RDA"; and

WHEREAS, all California redevelopment agencies, including the Redevelopment Agency and the CDC-RDA, were dissolved on February 1, 2012, and successor agencies were designated and vested with the responsibility of winding down the business and fiscal affairs of the former redevelopment agencies; and

WHEREAS, pursuant to AB 26, the City Council adopted Resolution No. 2012-15 on January 10, 2012, electing to be the Successor Agency to the CDC-RDA. The Successor Agency is a legal entity that exists separate and independent from the City. The Successor Agency formally named itself the "Successor Agency to the Community Development Commission as the National City Redevelopment Agency"; and

WHEREAS, Health and Safety Code section 34177(I) requires each successor agency to prepare a Recognized Obligation Payment Schedule (ROPS) prior to each upcoming fiscal period and submit it for approval to its oversight board; and

WHEREAS, a recognized obligation payment schedule for the period of July 1, 2021 through June 30, 2022 (ROPS 21-22) with expenditures totaling \$4,395,238 has been submitted by the Executive Director for consideration and approval by the Board of the Successor Agency; and

WHEREAS, the ROPS 21-22 shall hereafter be submitted for review and approval to the County of San Diego Countywide Redevelopment Successor Agency Oversight Board, and submitted to the County Administrative Officer, County Auditor/Controller, State Department of Finance, and State Controller as required by Health and Safety Code section 34177(I); and

- **WHEREAS**, an Administrative Budget for the Successor Agency for the ROPS 21-22 period with estimated expenditures totaling \$250,000 has been submitted by the Executive Director for consideration and approval by the Board of the Successor Agency; and
- **WHEREAS**, the ROPS 21-22 Administrative Budget shall hereafter be submitted for review and approval to the County of San Diego Countywide Redevelopment Successor Agency Oversight Board; and
- **WHEREAS**, the Successor Agency, now having considered ROPS 21-22 and the associated Administrative Budget, desires to approve the ROPS 21-22 and the ROPS 21-22 Administrative Budget; and
- **WHEREAS**, the Successor Agency's ROPS 21-22, which is consistent with the requirements of the Health and Safety Code and other applicable law, is attached to this Resolution as Exhibit "A"; and
- **WHEREAS**, the Successor Agency's ROPS 21-22 Administrative Budget, which is consistent with the requirements of the Health and Safety Code and other applicable law, is attached to this Resolution as Exhibit "B"; and
- **WHEREAS**, this Resolution has been reviewed with respect to applicability of the California Environmental Quality Act ("CEQA"), the State CEQA Guidelines (California Code of Regulations, Title 14, Sections 15000 *et seq.*, hereafter the "Guidelines"), and the City's environmental guidelines; and
- WHEREAS, this Resolution is not a "project" for purposes of CEQA, as that term is defined by Guidelines section 15378, because this Resolution is an organizational or administrative activity that will not result in a direct or indirect physical change in the environment, per section 15378(b)(5) of the Guidelines; and
- **WHEREAS**, all of the prerequisites with respect to the adoption of this Resolution have been met.
- **NOW, THEREFORE, BE IT RESOLVED** by the Board of the Successor Agency to the Community Development Commission as the National City Redevelopment Agency, as follows:
- **SECTION 1.** The foregoing recitals are true and correct, and are hereby made by this reference a substantive part of this Resolution.
- **SECTION 2**. The Successor Agency's ROPS 21-22, which is attached hereto as Exhibit "A", is approved.
- **SECTION 3.** The Successor Agency's ROPS 21-22 Administrative Budget, which is attached hereto as Exhibit "B", is approved.
 - **SECTION 4.** The Executive Director, or designee, is hereby authorized and directed to:

Resolution No. 2020 –
Page Three

(i) submit the ROPS 21-22 and the ROPS 21-22 Administrative
Budget to the County of San Diego Countywide Redevelopment Successor Agency Oversight
Board for approval in such format as may be directed by the Oversight Board or the County of

San Diego; and

(ii) take such other actions and execute such other documents as are necessary to effectuate the intent of this Resolution on behalf of the Successor Agency; and

(ii) take such other actions and execute such other documents as are necessary to comply with Health and Safety Code 34177 with regard to ROPS 21-22, and to amend the ROPS 21-22 administratively to reflect the most current cost estimates for all items and the most current prior period actual cost or cash data, or to conform to the direction, guidance, and/or requirements related to ROPS 21-22 by the Oversight Board, Department of Finance, or other reviewing agencies.

SECTION 5. The Successor Agency determines that this Resolution is not a "project" for purposes of CEQA, as that term is defined by Guidelines section 15378, because this Resolution is an organizational or administrative activity that will not result in a direct or indirect physical change in the environment, per section 15378(b)(5) of the Guidelines.

SECTION 6. This Resolution shall take effect upon the date of its adoption.

PASSED and ADOPTED this 15th day of December, 2020.

	Alejandra Sotelo-Solis Chairwoman
ATTEST:	
Michael B. Della City Clark on	
Michael R. Dalla, City Clerk as Secretary to the Successor Agency	
APPROVED AS TO FORM:	
Charles E. Bell, Jr.	
Successor Agency Counsel	

Recognized Obligation Payment Schedule (ROPS 21-22) - Summary Filed for the July 1, 2021 through June 30, 2022 Period

Successor Agency: National City

County: San Diego

	rrent Period Requested Funding for Enforceable ligations (ROPS Detail)	 -22A Total (July - ecember)	(Ja	22B Total anuary - June)	RC	PS 21-22 Total
ΑI	Enforceable Obligations Funded as Follows (B+C+D)	\$ -	\$	-	\$	-
В	Bond Proceeds	-		-		-
С	Reserve Balance	-		-		-
D	Other Funds	-		-		-
Ε	Redevelopment Property Tax Trust Fund (RPTTF) (F+G)	\$ 3,949,042	\$	446,196	\$	4,395,238
F	RPTTF	3,699,042		446,196		4,145,238
G	Administrative RPTTF	250,000		-		250,000
Н	Current Period Enforceable Obligations (A+E)	\$ 3,949,042	\$	446,196	\$	4,395,238

Name

Certification of Oversight Board Chairman:

Pursuant to Section 34177 (o) of the Health and Safety code, I hereby certify that the above is a true and accurate Recognized Obligation Payment Schedule for the above named successor agency.

/s/	
Signature	Date

Title

National City Recognized Obligation Payment Schedule (ROPS 21-22) - ROPS Detail July 1, 2021 through June 30, 2022

Α	В	С	D	E	F	G	Н		J	K	L	М	N	0	Р	Q	R	S	т	U	v	w
<u> </u>				-	•		••	•	•	1	-		1	(Jul - Dec)	<u>'</u>	•		ROPS 21-	.22B (.la	_	•	
Item		Obligation		Agreement			Project	Total		ROPS			und Sou	•		21-22A	•		d Source	<u> </u>		21-22B
#	Project Name	Туре	Execution Date	Termination Date	Payee	Description	Area	Outstanding Obligation	Retired	21-22 Total	Bond Proceeds	Reserve	Other	DDTTE	Admin RPTTF	Total	Bond Proceeds	Reserve	Other	DDTTE	Admin RPTTF	Total
								\$45,226,949		\$4,395,238	\$-	\$-	\$-	\$3,699,042	\$250,000	\$3,949,042	\$-	\$-	\$-	\$446,196	\$-	\$446,196
		OPA/DDA/ Construction		06/30/2022	City of National City/ E2 ManageTech/ EnSafe	Remediation Planning	Merged	15,000	N	\$15,000	-	-	_	15,000	-	\$15,000	1	-	-	-	-	\$-
		OPA/DDA/ Construction		06/30/2022	City of National City/ DTSC	Environmental Oversight	Merged	15,000	N	\$15,000	-	_	-	15,000	-	\$15,000	1	-	-	-	-	\$-
87	Personnel and Admin Costs		07/01/ 2019	06/30/2020		Personnel and other support services for SA	Merged	250,000	N	\$250,000	-	-	-	-	250,000	\$250,000		-	-	-	-	\$-
	Environmental Monitoring for CDC Properties			06/30/2020	San Diego	Environmental Oversight Remediation and Testing for Education Village, ACE, 2501 Cleveland, 835 Bay Marina Drive and other SA properties as necessary	Merged	5,000	N	\$5,000	_	-	-	5,000	-	\$5,000	-	-		-	-	\$-
	Environmental Monitoring for CDC Properties		07/01/ 2011			Environmental Oversight Remediation and Testing for Education Village, ACE, 2501 Cleveland, 835 Bay Marina Drive and other SA properties as necessary	Merged	30,000	N	\$30,000	-	-	-	30,000	-	\$30,000	-	-	-	-	-	\$-
	Contract for Financial Analysis		02/01/ 2017	01/31/2021		Financial and bond adviser/ annual disclosure	Merged	4,000	N	\$4,000	-	-	-	4,000	-	\$4,000	-	-	-	-	-	\$-
144	Contract for Legal		02/01/ 2011	06/30/2020		Legal support for state actions	Merged	-	Y	\$-	-	-	-	-	-	\$-	-	-	-	-	-	\$-

	Α	В	С	D	Е	F	G	Н	ı	J	K	L	М	N	0	Р	Q	R	S	Т	U	V	w
													ROPS 2	21-22A (Jul - Dec)				ROPS 21-	·22B (Ja	an - Jun)		
lt	tem	Project Name	Obligation	Agreement	Agreement Termination	Payee	Description	Project	Total Outstanding	Potirod	ROPS 21-22		Fu	ınd Sou	rces		21-22A		Fun	d Sourc	es		21-22B
	#	Froject Name	Type	Date	Date	rayee	Description	Area	Obligation	Retiled	Total	Bond Proceeds	Reserve Balance		RPTTF	Admin RPTTF	Total	Bond Proceeds	Reserve Balance		RPTTF	Admin RPTTF	Total
		Services				Berkman	on Redevelopment/ Litigation support for protecting legal interests, e.g., Affordable Housing Coalition v. Sandoval, et al.																
1		Contract for Legal Services	Legal	10/03/ 2011	06/30/2020	Varco, LLP/ Richard Opper	Litigation for Education Village/Legal support re: environmental compliance with DTSC, DEH, etc. for SA properties or responsibilities	Merged	-	Y	\$-	-		-			\$-	-	-	-		-	\$-
1		Contract for Legal Services	Legal	01/22/ 2008			Litigation for ARE Holdings/ Litigation for Morgan Square, Inc./Legal Services for Westside Infill Transit Oriented Development Housing Project	Merged	_	Y	\$-	-	-	-	-	-	\$-	-	-	-	-	-	\$-
1	162	Bonds	Fees	07/01/ 2019	06/30/2033	Bank of New York	Fiscal Agent Fees	Merged	4,000	N	\$4,000	-	-	-	4,000	-	\$4,000	-	-	-	-	-	\$-
1		Contract for Legal Services	Legal	12/15/ 2012	06/30/2020	Meyers Nave Hoffman Riback Silver & Wilson	and obligations	Merged	-	Y	\$-	-	-	-	_	-	\$-	-	-	-	-	-	\$-
1		Unforseen SA remediation cost obligation - estimated additional costs Phase II WI-TOD	Construction	06/21/ 2011	06/30/2021	Partners	Remediate unanticipated soil conditions on the WI-TOD site as required by the DDA	Merged	-	N	\$-	-	-	-	-	-	\$-	-	-	-	-	-	\$-
1		Joint Defense and Cost	Litigation	03/30/ 2015	06/30/2022		The estimated amount of the	Merged	10,000	N	\$10,000	-	_	-	10,000	-	\$10,000	-	-	-	-	-	\$-

F	В	С	D	E	F	G	н	I	J	K	L	М	N	0	Р	Q	R	S	Т	U	٧	w
												ROPS 2	21-22A	(Jul - Dec)				ROPS 21-	-22B (Ja	an - Jun)		
Ite	m Project Name	Obligation		Agreement Termination		Description	Project	Total Outstanding	Potirod	ROPS 21-22		Fı	ınd Sou	irces		21-22A		Fun	d Source	ces		21-22B
#	Froject Name	Туре	Date	Date	гаусс	Description	Area	Obligation	Retired	Total	Bond Proceeds	Reserve Balance		RPTTF	Admin RPTTF	Total	Bond Proceeds	Reserve Balance		RPTTF	Admin RPTTF	Total
	Sharing Agreement with respect to the Affordable Housing Coalition of San Diego County v. Sandoval et al case				Lemon Grove	SA's share of defense costs in this litigation																
18	Allocation Refunding Bond - Series A Principal Payment	Refunding Bonds Issued After 6/27/12	09/27/ 2017		York Mellon Trust Company, N.	Bonds issued to refund the outstanding principal balance of the 2005B and 2011 TABs (replaces Items 3 and 4)		37,001,000	N	\$2,923,000	•	_	-	2,923,000	-	\$2,923,000	-	-	-	-	-	\$-
18	Allocation Refunding Bond - Series A Interest Payment	Refunding Bonds Issued After 6/27/12	09/27/ 2017		York Mellon Trust	Bonds issued to refund the outstanding principal balance of the 2005B and 2011 TABs (replaces Items 3 and 4)		5,599,823	N	\$884,934	-	-		460,663	-	\$460,663	-	-		424,271	-	\$424,271
18	2 2017 Tax Allocation Refunding Bond - Series B Principal Payment	Refunding Bonds Issued After 6/27/12	2017	08/01/2029	York Mellon Trust	Bonds issued to refund the outstanding principal balance of the 1999 TAHBs (replaces Item 1)	Merged	2,066,000	N	\$208,000	-	-	-	208,000	-	\$208,000	-	-	-	-	-	\$-
18	2017 Tax Allocation Refunding Bonds - Series B Interest Payment	Refunding Bonds Issued After 6/27/12	09/27/ 2017		York Mellon Trust Company, N.	Bonds issued to refund the outstanding principal balance of the 1999 TAHBs (replaces Item 1)	Merged	227,126	N	\$46,304	-	-	-	24,379	-	\$24,379	-	-	-	21,925	-	\$21,925
18	Bonds	Fees	09/28/ 2017	08/31/2021	US Bank	Escrow agent fees for payments on	Merged	-	Y	\$-	-	-	-	1	-	\$-	-	-	-	1	-	\$-

	Α	В	С	D	E	F	G	Н	I	J	K	L	М	N	0	Р	Q	R	S	Т	U	٧	w
									T. (. 1		5050		ROPS 2	21-22A (Jul - Dec)				ROPS 21-	-22B (Ja	n - Jun)		
Ite	em	Project Name	Obligation		Agreement Termination		Description	Project	Total Outstanding	Retired	ROPS 21-22		Fu	ınd Sou	rces		21-22A		Fun	d Sourc	es		21-22B
	#		Туре	Date	Date			Area	Obligation		lotai	Bond Proceeds	Reserve Balance		RPTTF	Admin RPTTF	Total	Bond Proceeds	Reserve Balance		RPTTF	Admin RPTTF	Total
							the refunded 2011 TABs until call date of 8/ 01/2021 - amount overlooked for ROPS 18-19																
1	85	Bonds	Fees	09/28/ 2017	08/31/2021	US Bank	Escrow agent fees for payments on the refunded 2011 TABs until call date of 8/ 01/2021	Merged	-	Y	\$-	-	_	-	-	-	\$-	-	-	-	-	-	\$-

National City Recognized Obligation Payment Schedule (ROPS 21-22) - Report of Cash Balances July 1, 2018 through June 30, 2019

(Report Amounts in Whole Dollars)

Pursuant to Health and Safety Code section 34177 (I), Redevelopment Property Tax Trust Fund (RPTTF) may be listed as a source of payment on the ROPS, but only to the extent no other funding source is available or when payment from property tax revenues is required by an enforceable obligation.

Α	В	С	D	E	F	G	Н
				Fund Sources			
		Bond P	roceeds	Reserve Balance	Other Funds	RPTTF	
	ROPS 18-19 Cash Balances (07/01/18 - 06/30/19)	Bonds issued on or before 12/31/10	Bonds issued on or after 01/01/11	Prior ROPS RPTTF and Reserve Balances retained for future period(s)	Rent, grants, interest, etc.	Non-Admin and Admin	Comments
1	Beginning Available Cash Balance (Actual 07/01/18) RPTTF amount should exclude "A" period distribution amount.		4	6,550,662	415,843		E1= total SA beginning cash less OF cash (\$415,843) from 17-18 PPA & less R18-19A RPTTF distribution
2	Revenue/Income (Actual 06/30/19) RPTTF amount should tie to the ROPS 18-19 total distribution from the County Auditor-Controller		20,373		248,703	8,102,125	G2 = R18-19A (\$7,278,749) + R18-19B (\$823,376)
3	Expenditures for ROPS 18-19 Enforceable Obligations (Actual 06/30/19)		13,423	2,345,623	33,455	4,745,821	
4	Retention of Available Cash Balance (Actual 06/30/19) RPTTF amount retained should only include the amounts distributed as reserve for future period(s)		6,954	3,482,256	382,388	3,335,654	E4 = amount of RB applied to ROPS 20-21 by DOF; F4 = \$223,736 applied to R19-20 and \$158,652 applied to R20-21; G4 = actual amount of RPTTF carried over as RB to R19-20
5	ROPS 18-19 RPTTF Prior Period Adjustment RPTTF amount should tie to the Agency's ROPS 18-19 PPA form submitted to the CAC			No entry required		20,649	RPTTF not spent nor carried over to R19-20
6	Ending Actual Available Cash Balance (06/30/19)	\$-	\$-	\$722,783	\$248,703	\$1	

Pursuant to Health and Safety Code section 34177 (I), Redevelopment Property Tax Trust Fund (RPTTF) may be listed as a source of payment on the ROPS, but only to the extent no other funding source is available or when payment from property tax revenues is required by an enforceable obligation. F Н В С G D **Fund Sources Bond Proceeds** Reserve Balance Other Funds **RPTTF** Prior ROPS **ROPS 18-19 Cash Balances** RPTTF and Comments Bonds issued | Bonds issued (07/01/18 - 06/30/19) Reserve Rent, grants, Non-Admin

Balances retained interest, etc.

for future period(s)

and Admin

C to F = (1 + 2 - 3 - 4), G = (1 + 2 - 3 - 4 - 5)			

on or after

01/01/11

on or before

12/31/10

National City Recognized Obligation Payment Schedule (ROPS 21-22) - Notes July 1, 2021 through June 30, 2022

14 41	Notes 10
Item #	Notes/Comments
12	The DOF-authorized amended ROPS 20-21 includes a carry-over of \$8,600 from ROPS 19-20 for this item. Based on invoices received to date and communications with this vendor, the amount carried over will not be sufficient to cover the final invoices for these services. The exact amount required is not yet known, so this request is for authorization to fund up to \$15,000 in overages from ROPS 20-21 in the ROPS 21-22 period.
13	The DOF-authorized amended ROPS 20-21 includes a carry-over of \$9,300 from ROPS 19-20 for this item. Based on invoices received to date and communications with this vendor, the amount carried over will not be sufficient to cover the final invoices for these services. The exact amount required is not yet known, so this request is for authorization to fund up to \$15,000 in overages from ROPS 20-21 in the ROPS 21-22 period.
87	
110	This item and Item 111 are related in that the County reviews/drives the work of the consultant in Item 111.
111	During the ROPS 18-19 period, invoices from this vendor exceeded the authorized amount on that ROPS by \$12,923. The amended ROPS for 19-20 authorized \$5,874 of this amount to be funded in that year from RPTTF. Subsequent to preparation of that amended ROPS, an additional invoice in the amount of \$7,049 was submitted and paid. Of the \$30,000 requested, \$7,049 is for funding to cover that invoice. The remainder is for the estimated cost of services to be provided during the ROPS 21-22 period.
128	
144	
146	
147	
162	
167	
176	
179	This case continues to be in litigation and there is no certainty regarding when it will reach a final conclusion. \$10,000 is requested in this ROPS for the Agency's potential share of costs should the case continue into the ROPS 21-22 period.
180	
181	
182	
183	
184	
185	

Successor Agency to the Community Development Commission as the National City Redevelopment Agency

Administrative Budget: ROPS 21-22A and 21-22B

Expenditures (Estimated Amounts per GC 34177(j)(1))

	Annual			Six Month Cost	Six Month Cost
	Salaries &			Admin Budget	
Personnel*	Benefits	% Allocated	Annual Cost	ROPS 21-22A	
City Manager/Executive Director	324,100	5%	16,205	8,103	8,103
Executive Secretary	93,700	15%	14,055	7,028	7,028
Executive Assistant	111,600	5%	5,580	2,790	2,790
City Attorney	291,100	5%	14,555	7,278	7,278
Executive Assistant	99,500	3%	2,985	1,493	1,493
City Clerk/Records Management Officer	161,200	8%	12,896	6,448	6,448
Executive Secretary	86,400	8%	6,912	3,456	3,456
Community Development Manager	154,300	10%	15,430	7,715	7,715
Principal Civil Engineer	145,000	5%	7,250	3,625	3,625
Director of Finance	209,700	3%	6,291	3,146	3,146
Financial Services Officer	161,700	3%	4,851	2,426	2,426
Management Analyst III	138,500	4%	5,540	2,770	2,770
Financial Analyst (part time)	58,000	50%	29,000	14,500	14,500
Senior Accountant	106,400	7%	7,448	3,724	3,724
Accountant	95,600	4%	3,824	1,912	1,912
Accountant	100,200	6%	6,012	3,006	3,006
Buyer	84,600	2%	1,692	846	846
Administrative Technician	81,500	3%	2,445	1,223	1,223
Accounting Assistant	74,500	4%	2,980	1,490	1,490
Accounting Assistant	74,500	2%	1,490	745	745
Accounting Assistant	74,500	2%	1,490	745	745
Various as needed	N/A	N/A	48,069	24,035	24,035
Total Personnel			217,000	108,500	108,500
Maintenance & Operations					
Professional Services			14,400	7,200	7,200
Internal Service Charges			23,000	11,500	11,500
Miscellaneous Expenditures (supplies, equipment use, etc)			10,000	5,000	5,000
Total M&O		, ,	33,000	16,500	16,500
Total Expenditures			250,000	125,000	125,000
Funding Sources					
RPTTF - Administrative Allowance			250,000	125,000	125,000
Total Funding Sources			250,000	125,000	125,000

^{*} Personnel responsibilities include, but are not limited to, providing executive direction and legal guidance for the operations of the SA, scheduling and maintaining records of the meetings of the Successor Agency, preparing agenda materials for the SA Board, managing litigation, developing the ROPS for each annual period, projecting and managing the cash flow of the SA, managing contracts with service providers, executing the Long Range Property Management Plan, managing the payments to vendors, accounting for all transactions of the SA in the general ledger, and preparing annual financial statements. Not represented on this schedule, but playing an important policy role in the administration of the Successor Agency, are the City's Mayor and Council Members who serve as the Board for the Successor Agency. All personnel costs are estimates and exclude overhead costs.