

### 17th TechNet Conference

Panama City, Panama October 16-19, 2023 Immunization Programmes That Leave No One Behind

www.technet-21.org

Leveraging microarray patch (MAP) technology for vaccine delivery

Anna-Lea Kahn, WHO

Courtney Jarrahian, PATH

Shan Hsu & Mercy Mvundura, PATH

Jennifer Foster, Shamim Omar, Priscilla Kwarteng, and Stella Wanjiru, PATH

**October 17, 2023** 

# Vaccine microarray patches: an alliance to achieve impact

Courtney Jarrahian, PATH



7th TechNet Conference anama City, Panama October 16-19, 2023







The <u>Vaccine Innovation Prioritisation Strategy (VIPS)</u> is a global partnership between the Gavi Secretariat, World Health Organization (WHO), United Nations Children's Fund (UNICEF),
 Bill & Melinda Gates Foundation, and PATH – known as the VIPS Alliance – to prioritize and drive vaccine product innovation to increase equitable vaccine coverage in low- and middle-income countries and contribute to global health security.





BILL& MELINDA GATES foundation





VIPS has prioritized three innovations with the broadest public health benefits that can help better meet country needs and contribute to coverage and equity goals





#### 2018-2020

PRIORITIZATION

#### Current

### ACCELERATION

### **Prioritized innovations**

Microarray patches Heat-stable and controlled temperature chain (CTC) qualified vaccines

Barcodes on primary packaging

Long-term impact

1111/15/5 5 5000

INCREASED EQUITABLE COVERAGE and PANDEMIC RESPONSE







### MAP technology overview

- A patch may have hundreds or thousands of tiny projections.
- The projections can be **coated with or composed of a vaccine** (dry formulation).
- The patch is applied to the skin and pressed down so that the projections penetrate the top of the skin. After a few seconds or minutes, the vaccine dissolves in the skin and the patch can be removed.
- The projections only **penetrate the top layers of the skin** to deliver the vaccine.
- It is typically perceived as **less painful than an injection.**
- Some platforms require an **applicator** for delivery (integrated or separate).

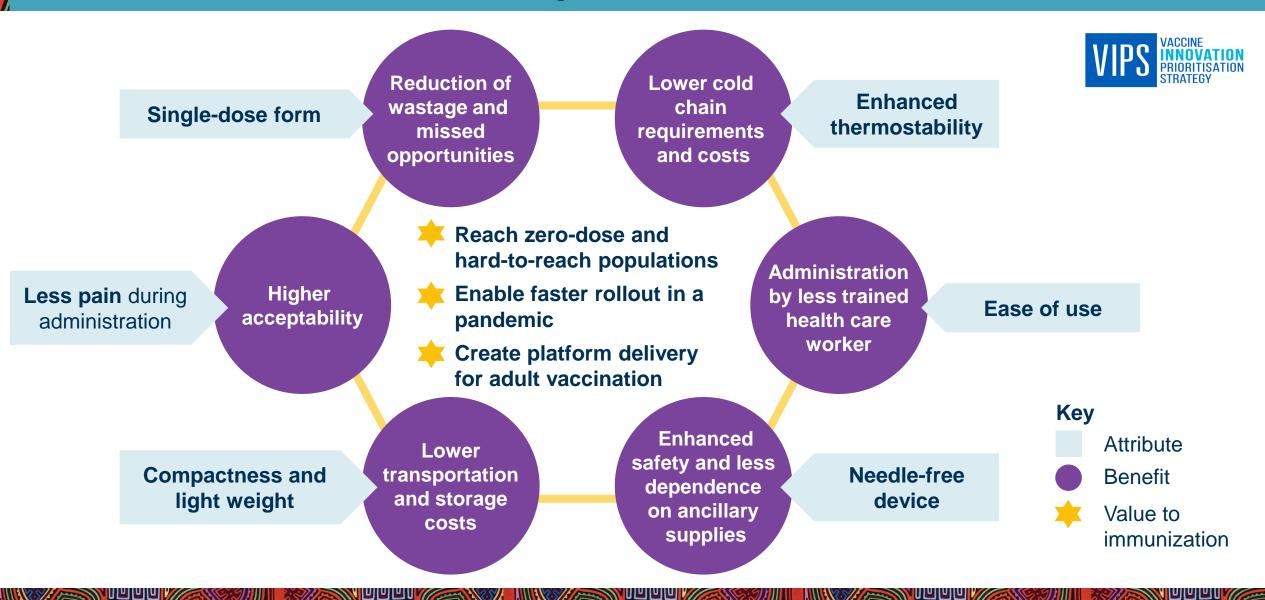


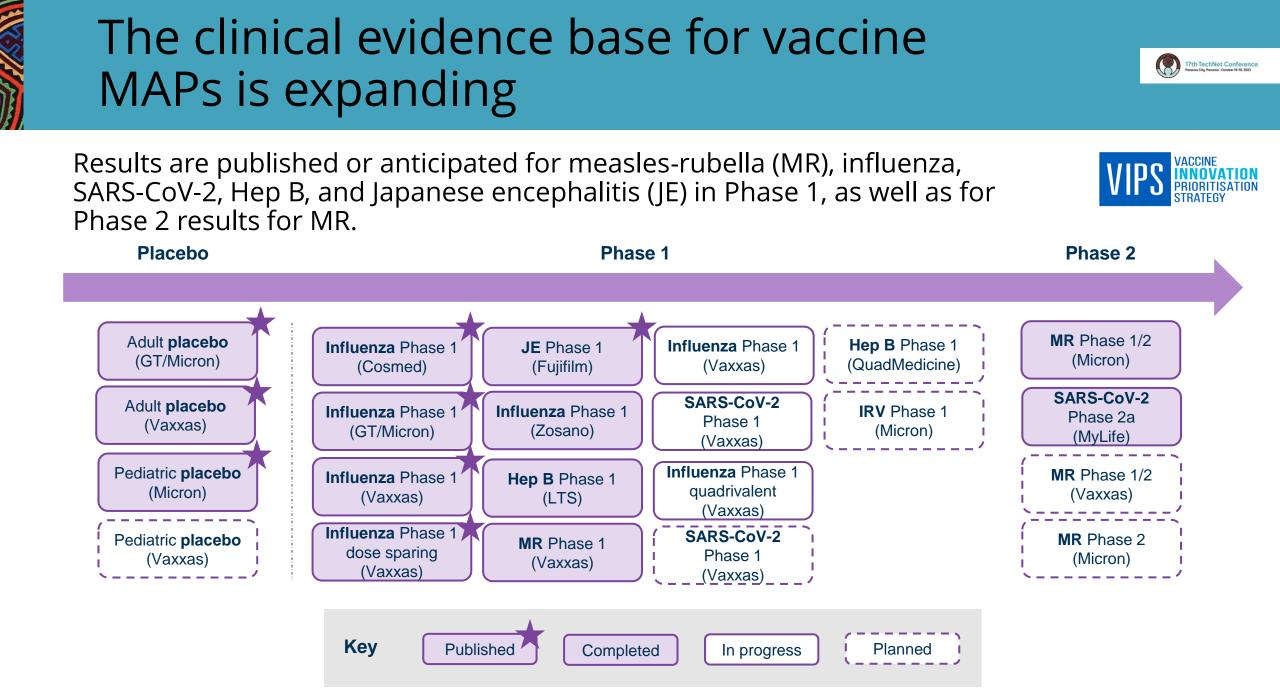
SUBCUTANEOUS





# Vaccine MAPs could transform immunization delivery







# First clinical proof of concept of vaccine MAPs in infants







Micron Biomedical Announces Positive Measles and Rubella Vaccination Results from First Clinical Trial of Microarray Injection-Free Vaccine Delivery in Children

- First completed Phase 1 & 2 clinical trial in unprimed 9-month-olds with a MAP for measles-rubella vaccine in The Gambia, a country where measles is endemic.
- High and similar seroprotection and seroconversion rates for MR in all cohorts for both the MAP and SC injection.
- Vaccination by MAP was safe and well tolerated, with no allergic reactions or related serious adverse events.
- Over 90% of the parents of toddlers and infants enrolled in the trial who took part in an acceptability survey said that the MAP technology would be better than SC injection.



# MR MAPs could reduce measles burden by 35% and reach 80 million more children between 2030 and 2040



MR MAPs could reach an estimated 80–110 million more children (8– 11%) between 2030 and 2040 than would be reached using needle and syringe presentation alone

17th TechNet Conference

Source: MR MAPs initial Full Value of Vaccine Assessment - UNICEF

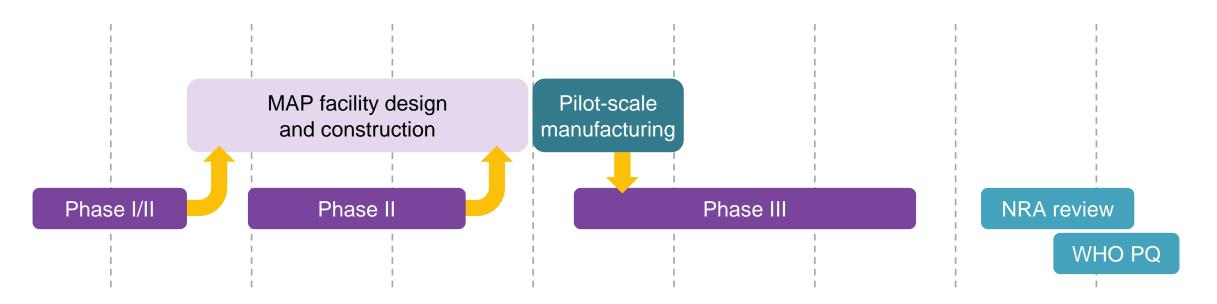


### Acceleration of product development to speed introduction timeline





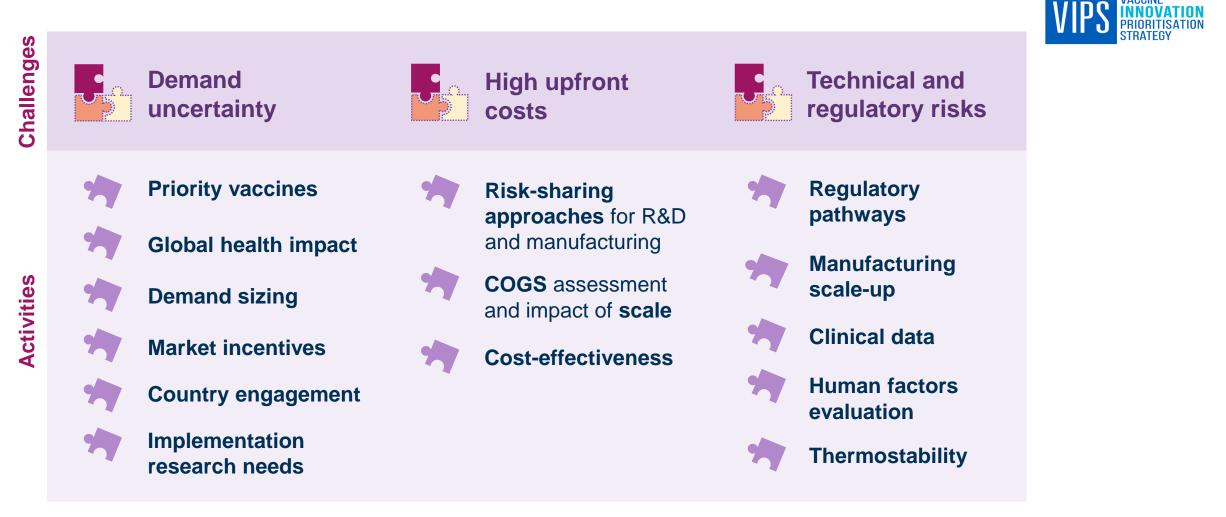
Next steps include construction of manufacturing facilities, finalization of design attributes, and Phase 3 clinical research.





### VIPS Alliance partners are working to address evidence gaps to accelerate MAPs





# Assessing the supply chain costs of microarray patches

Shan Hsu and Mercy Mvundura, PATH




7th TechNet Conference Panama City, Panama October 16-19, 2023 Vaccine Technology Impact Assessment (VTIA) model

- VTIA model provides a comparative economic evaluation of the commodity and delivery costs for current vaccine/technology presentation(s) compared with new/ innovative presentation(s).
- Costs are evaluated from the health system perspective for a cohort to be vaccinated.
- The model has been used to evaluate numerous delivery technologies, including **microarray patches (MAPs)**, dual-chamber devices, intradermal adapters, jet injectors, compact prefilled auto-disable devices, etc., compared to single- and multidose vials.
- Includes country-specific inputs such as salaries, electricity, and fuel prices; target populations; and number of facilities at each level of the supply chain; but some inputs do not vary by country.
- We seek to understand how key input variables that differ across the technologies (e.g., price of the vaccine, thermostability, and cold chain volume) drive the cost estimates.
- Key metric estimated is the **cost per dose administered**.



**MR Vaccine** 








### Objective of the analysis





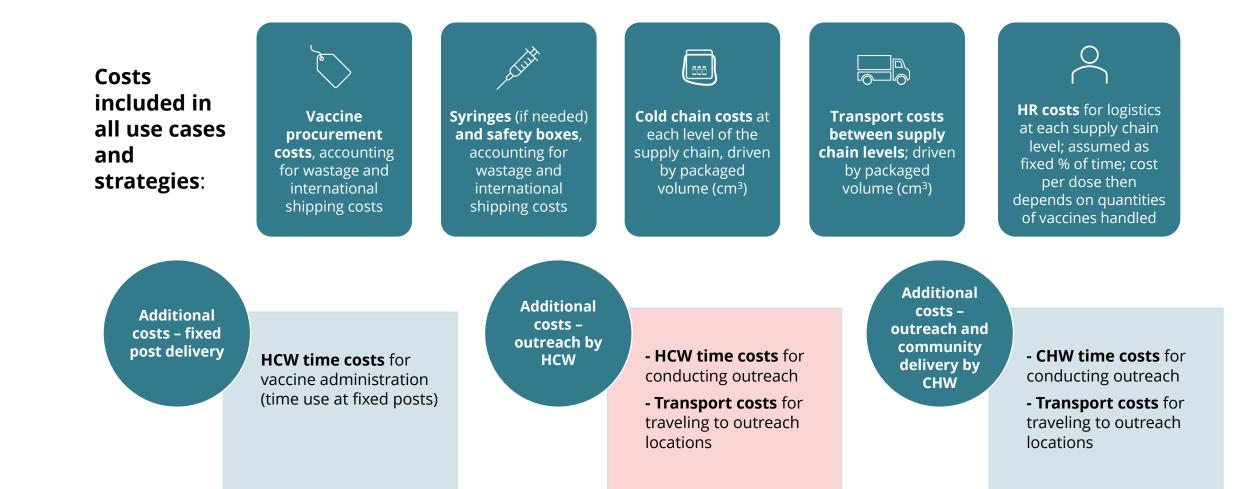
- We evaluated the commodity and delivery costs for MAP presentations compared to vial presentations for:
  - Measles-rubella (MR) vaccine in 10- and 5-dose vials.
  - **Typhoid conjugate vaccine (TCV)** in 5-dose vials.





# Cost components and delivery strategies included in the analysis





Abbreviations: HCW, health care worker; CHW, community health care worker.



16

### Vaccine technology-specific model assumptions



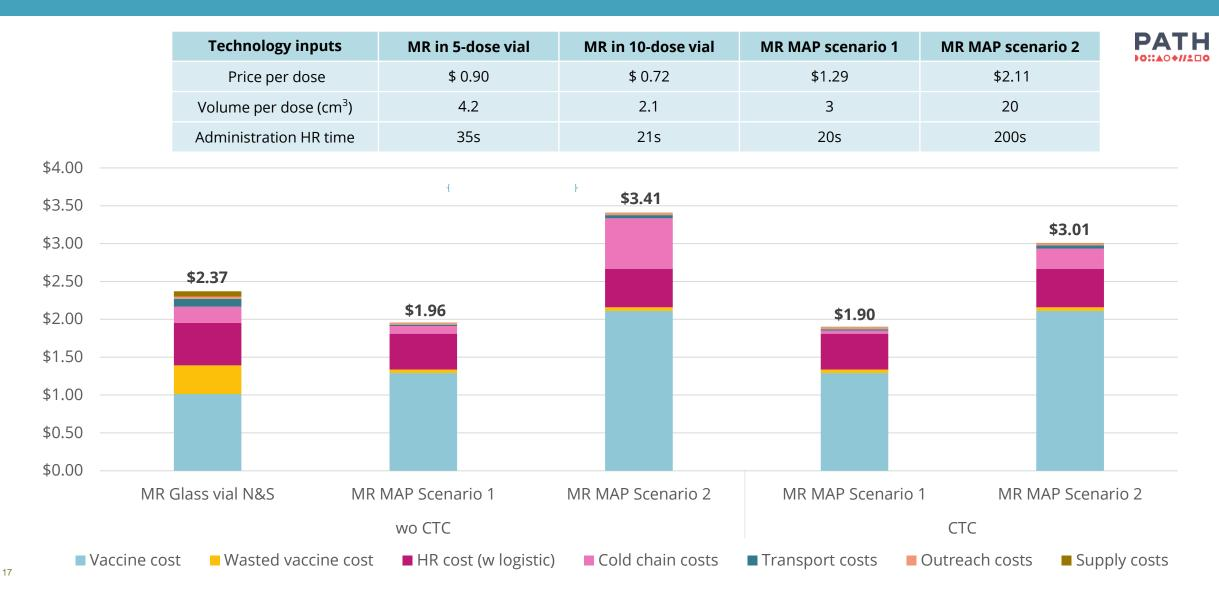


	MR 5-dose vial	MR 10-dose vial	MR MAP— Scenario 1	MR MAP— Scenario 2	TCV 5-dose vial	TCV MAP— Scenario 1	TCV MAP— Scenario 2
Price per dose	\$0.90	\$0.72	\$1.29	\$2.11	\$1.50	\$2.25	\$3.00
Doses per vial	5	10	1	1	5	1	1
Volume of the vaccine per dose (cm <sup>3</sup> )	4.2	2.1	3	20	2.9	5	20
Volume of diluent per dose (cm <sup>3</sup> )	5.5	3.1	0	0	0	0	0
Vaccine wastage rate (routine settings)	15%	40%	1%	1%	10%	1%	1%
Volume of injection syringe (cm <sup>3</sup> )	43	43	0	0	43	0	0
Volume of reconstitution syringe (cm <sup>3</sup> )	34	34	0	0	0	0	0
Human resource time use (in seconds) for vaccine administration	35	21	20	200	17	20	200

Abbreviations: MR, measles-rubella; MAP, microarray patches; TCV, typhoid conjugate vaccine.

# Summary of the weighted average cost per dose administered—routine immunization with MR MAPs

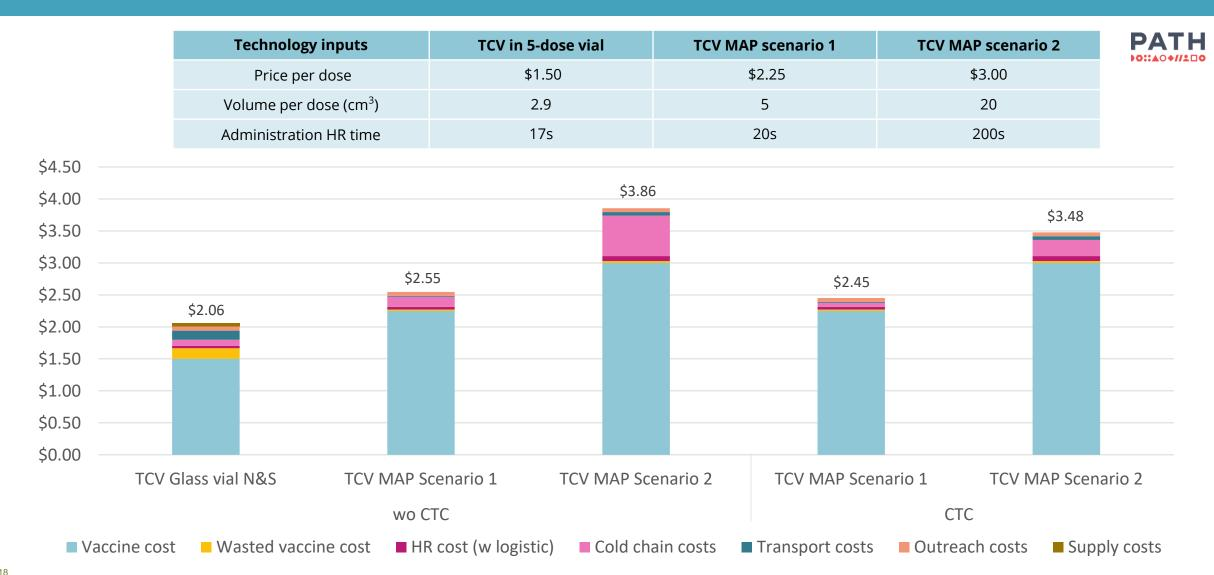




1

# Summary of the weighted average cost per dose administered—routine immunization with TCV MAPs







### Summary from delivery cost estimates

#### Significant drivers of cost per dose administered estimate

- Vaccine price is an important driver of delivery cost differentials between MAPs and vials.
- **Programmatic wastage** could be a saving resulting from moving to a single-dose presentation with MAPs, especially for vaccines with higher wastage, such as MR.

#### **Delivery cost drivers**

 For MAPs, cold chain volume and human resource time for outreach and mobile delivery have the most impact on delivery costs.

#### Thermostability

• Use of MAPs in **CTC would provide some savings in delivery costs**, but not enough to overcome the price premium.

#### Implications of potential expanded reach and cost-effectiveness of MAPs

- In general, reaching hard-to-reach populations through outreach and mobile delivery **will increase delivery costs in most MAP scenarios.**
- Incremental gains in coverage for these populations through use of MAPs can be explored through cost-effectiveness
  analyses that evaluate the benefit of the extended reach versus increased delivery costs and MAP price premium.

<sup>19</sup> CTC, controlled temperature chain; MAP, microarray patches, MR, measles-rubella.

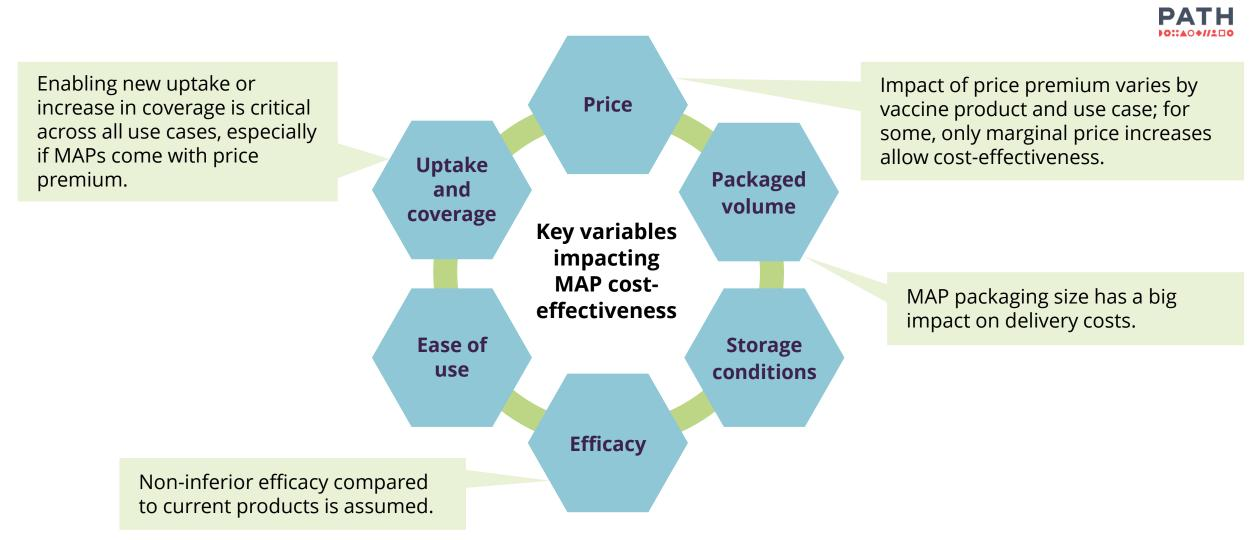


17th TechNet Conference



# Factors impacting the potential cost-effectiveness of MAPs





### Human factors evaluation of two measles and rubella vaccine MAPs in Kenya

Jennifer Foster, Shamim Omar, Priscilla Kwarteng, and Stella Wanjiru, PATH





### Introduction

PATH is leading a human factors evaluation of two MR MAP candidates.

This evaluation has two components:

- 1. A **pretest** to evaluate the instructions for use (IFU) and training procedures (Kenya, 2022).
- 2. A **main evaluation** to collect feedback from end users in three countries on these devices.





### Measles-rubella MAPs



- Measles and rubella (MR) are two serious vaccinepreventable diseases that are endemic to many low- and middle-income countries.
- Although MR vaccines have been available for a long time, many children are still not vaccinated, especially in hardto-reach areas.
- MR MAPs possess attributes that could make vaccinations easier and help vaccinate more children not being reached by existing methods.
- MR MAPs are the furthest along in clinical development among vaccine MAPs.





### MR MAP human factors: Main evaluation



### Objective

This evaluation is assessing the usability, acceptability, and programmatic fit of two MR MAP candidates in three countries.

### Methods

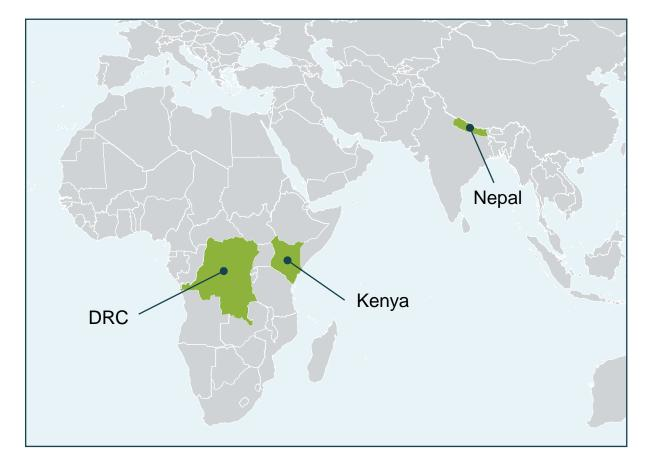
Simulated use with target end users and stakeholder interviews.

### Locations

DRC, Kenya, Nepal.

### Timing—simulated use:

- Kenya (completed July–Sept 2023)
- Nepal (ongoing)
- DRC (planned launch Nov 2023)





### Main evaluation overview



#### **Participants**

Health care providers (HCPs) who regularly provide immunization services and community health workers (CHWs) who do not regularly provide immunization.

#### Sample size

Up to 32 participants per country.

### Training

Training procedures for the main evaluation were revised to incorporate recommendations and learnings from the pretest.

#### Data

This presentation focuses on preliminary data from the simulated use and interviews conducted among HCPs and CHWs in Kenya.





### Pretest: Overview



### Overview

Two rounds of data collection were conducted with potential end users.

Minimal training was provided:

- Round 1: Verbal step-by-step explanation of instructions for use.
   MAP sample displayed but not activated.
- **Round 2:** Participants were given IFU and asked to deliver a mock immunization.

#### WHO/UNICEF MR MAP target product profile (June 2019)

#### **User training requirements**



#### Minimally acceptable target

Minimal device training is required; HCW or trained lay health worker with printed instructions should be able to administer MAP correctly after minimal training.

#### **Optimal target**

No device training required; HCW, trained lay health worker or caregiver should be able to administer MR-MAP by using printed pictorial instructions.

Measles-rubella microarray patch (MR MAP) target product profile



### Pretest: Key findings



While participants expressed confidence in using the MAPs, **most participants made multiple use errors that could have been averted by training that incorporates adult learning principles**, including experiential learning and practical skills building.

Торіс	Insight for both MAPs
Successful MAP delivery	Only a few participants completed all distinct actions needed for correct MAP use.
Expressed confidence in using MAPs	Most participants expressed confidence in using the MAPs.
Usability observations	Some participants made use errors that could be attributed primarily to the minimal or no training provided for a new device.



### Interim results: Simulated use activity in Kenya



### Sample size

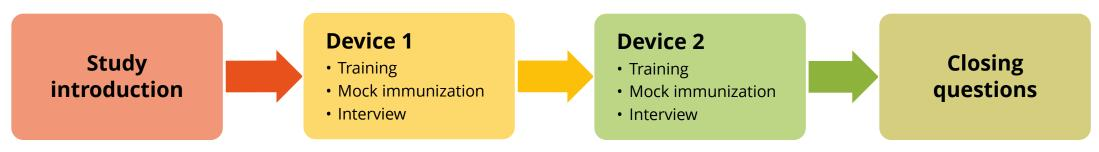
32 participants:

- Kisumu county (urban): 8 HCPs, 8 CHWs
- Turkana county (rural): 8 HCPs, 8 CHWs

**Minimal training** included a full **demonstration** (using a manikin and IFU) followed by a **guided practice**, where the trainer walked participants through the IFU.



### Study procedures





### Interim analysis: Kenya simulated use



Торіс	Insights for both MAPs		
Expressed ease of use	Most participants found the MAPs easy to use, especially compared with needle and syringe. A few concerns were raised about hurting the child during the application process and patience during hold time.		
Expressed confidence in using MAPs	<b>Participants expressed confidence in using the MAPs</b> , saying they are easy to use, they eliminate potential use errors (depth of injection, dosage measurements), and that confidence would increase with practice.		
Feedback on site of administration	<b>Participants noted that the proposed administration sites were acceptable</b> , although they noted factors, such as the need to undress the baby and familiarity of immunization, that might impact perceptions of other providers and caregivers.		
Feedback on wear time	<b>Participants preferred the shortest possible wear time</b> , especially in the context of crowded immunization sessions, where a minute (or more) adds up.		

### Interim analysis: Kenya simulated use

As a result of the revised training procedures, almost all participants in Kenya were able to successfully use the MAPs to deliver a mock immunization to a manikin.

Торіс	Insights for both MAPs	
Successful MAP delivery	Almost all participants were able to successfully deliver a mock immunization.	
Use errors	Use errors were infrequent, and mainly related to the need to hold the MAP in place following activation (after hearing the "click"). One participant did not apply enough pressure to hear the click.	
Other usability observations	Other use deviations were related to the ordering of steps in the instructions that were not aligned with usual practices; for example, most participants started with prepping the "child" / interacting with the caregiver and then moved on to the steps required for application.	







- → PATH will also be collecting additional human factors data from caregivers of participants in the upcoming Phase 2 clinical trials planned in The Gambia.
- → In addition to informing product development, these results, along with other inputs (such as country consultations and cost analyses), will inform country introduction strategies and training plans and will identify implementation research needs.



## **Thank You!**

Anna-Lea Kahn, <u>kahna@who.int</u> Courtney Jarrahian, <u>cjarrahian@path.org</u> Shan Hsu, <u>jhsu@path.org</u> Mercy Mvundura, <u>mmvundura@path.org</u> Jennifer Foster, <u>jfoster@path.org</u> Shamim Omar, <u>somar@path.org</u> Priscilla Kwarteng, <u>pkwarteng@path.org</u> Stella Wanjiru, <u>swanjiru@path.org</u>

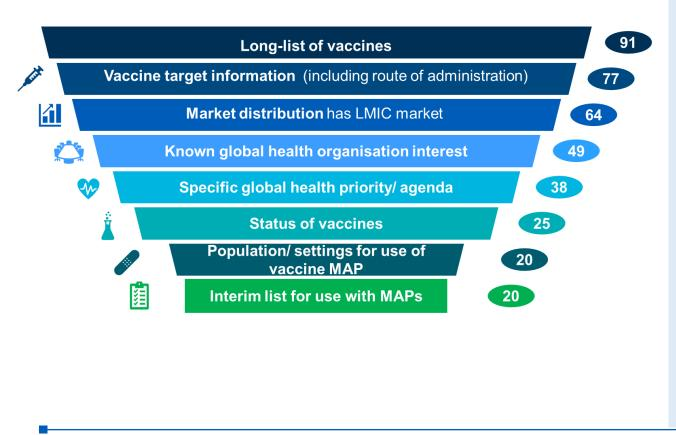




17th TechNet Conference Panama City, Panama | October 16-19, 2023

## Proposed priority list of vaccine targets for use with MAPs

Share your feedback through <u>TechNet-21</u> consultation





	PRIORITY LIST of vaccine targets for MAPs
ity 1 up	Hepatitis B virus
	Measles, rubella (MR)/measles, mumps and rubella (MMR) viruses
	Human papillomavirus
	Rabies virus
	Yellow fever
	Influenza virus, seasonal and pandemic
	SARS-CoV-2

Priority 2 group	Group B Streptococcus (GBS), S. agalactiae	
	Neisseria meningitidis A,C,W,Y,(X)	
	Salmonella Typhi	
	Streptococcus pneumoniae	





BILL& MELINDA GATES foundation

Priori

gro

Ρ



