### Highlights from the Strategic Advisory Group of Experts (SAGE) on Immunization meeting

### 11-13 March 2024 Geneva, Switzerland

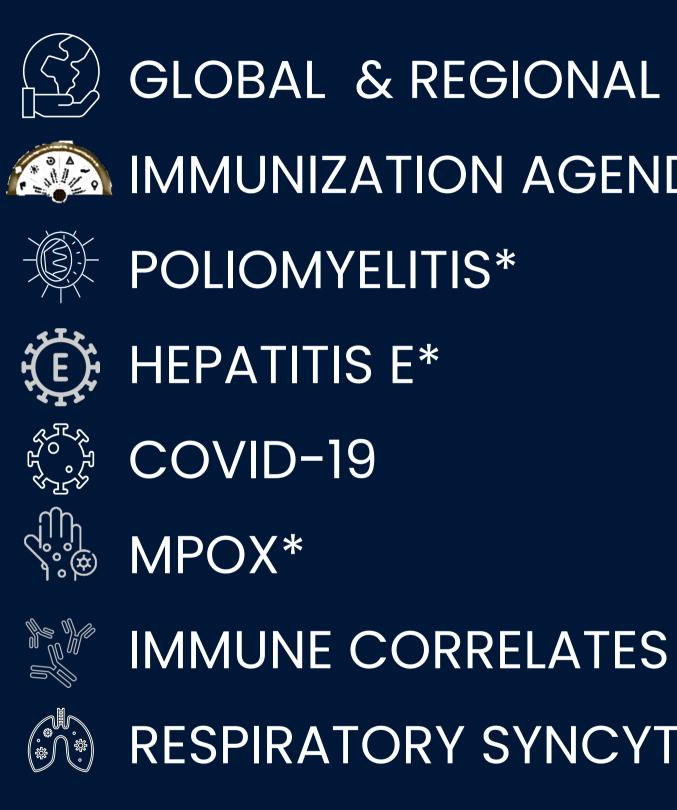
https://www.who.int/newsroom/events/detail/2024/03/11/defaultcalendar/sage\_meeting\_march\_2024





# World Health Organization

# AGENDA



3 sessions (\*) for recommendation



# GLOBAL & REGIONAL REPORTS MMUNIZATION AGENDA 2030

# **RESPIRATORY SYNCYTIAL VIRUS**

# Global & Regional Reports



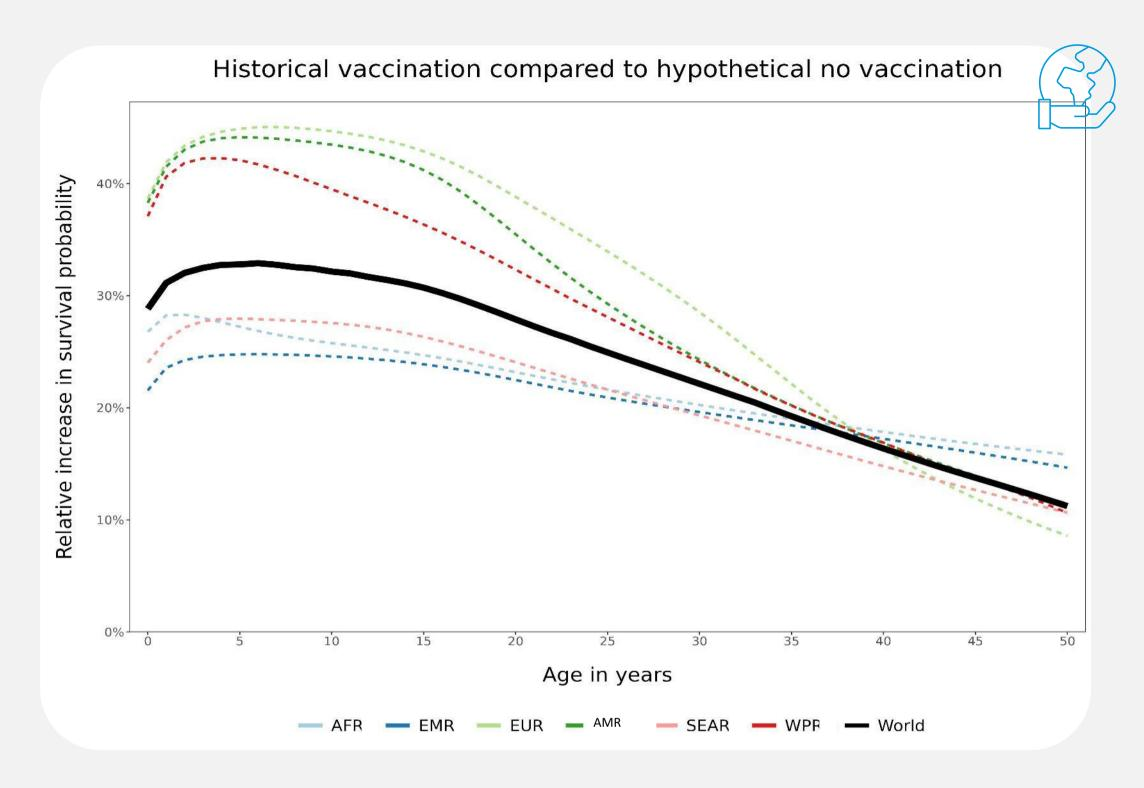
# **IVB** report

On the 50th anniversary of the establishment of EPI the report reflected on the achievements over the past 50 years and aspirations for the next decades.

Immunization has improved child survival, controlled VPDs, and reduced inequities. It can serve as the backbone of PHC and can improve equity in access to all PHC services.

EPI - Expanded Programme on Immunization PHC - Primary Health Care





Source: Interim results of the global analysis estimating the impact of vaccination over 50 years.

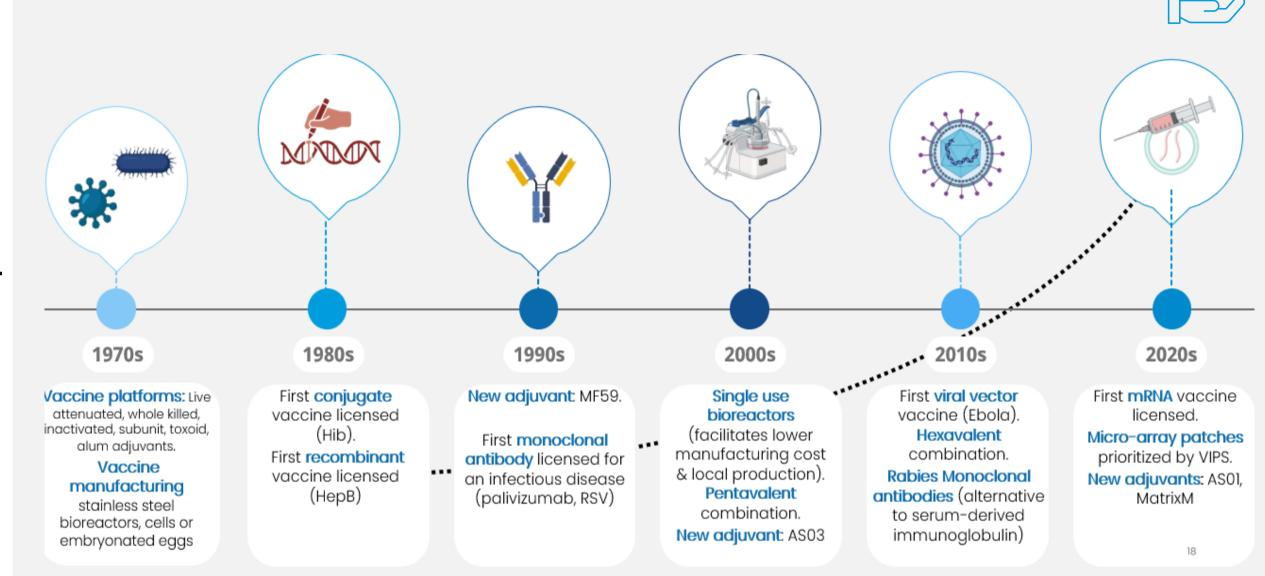
(24-30 April 2024)


Final estimates of deaths averted due to 50 years of vaccination will be released during World Immunization Week

# **IVB report**


Innovations in vaccines and technology has led to new and improved vaccines and facilitated their deployment & delivery; future innovations can surpass the ambitions established by CVI

The capacity for manufacturing vaccines in emerging economies has substantially increased and African regional vaccine manufacturing will be an additional step to vaccine equity and resilience.









Vaccine storage From kerosene to ice-lined & solar direct-drive refrigerators/freezers

# **Regional reports - SAGE observations**



All regions experienced setbacks in vaccination during the COVID-19 pandemic though a recovery in vaccination coverage was observed in 2022 in all regions, except for the African region. Despite the progress, there is an accumulation of susceptible individuals that contributed to outbreaks of vaccine-preventable diseases (VPDs).



Many, though not all, countries across all regions have revised policies and established catch-up vaccination schedules, developed catch-up vaccination plans to fill immunity gaps using a variety of approaches, and many have started implementing their plans.



Regions reported major challenges in identifying children who missed vaccination doses and in delivering and monitoring vaccination to children older than 2 years of age.



Exemplary country initiatives in some countries have resulted in rapid progress. SAGE noted that close monitoring and robust accountability processes were key to success.



SAGE took note of the challenges with monitoring progress with catch-up vaccination related to weaknesses in health information systems, which will need to be strengthened to mainstream catch-up vaccination as part of routine immunization delivery.



SAGE noted the need for programme flexibility especially in fragile, conflict-affected, and vulnerable settings, and to establish linkages with other essential services and engage with local non-state actors to accelerate recovery.

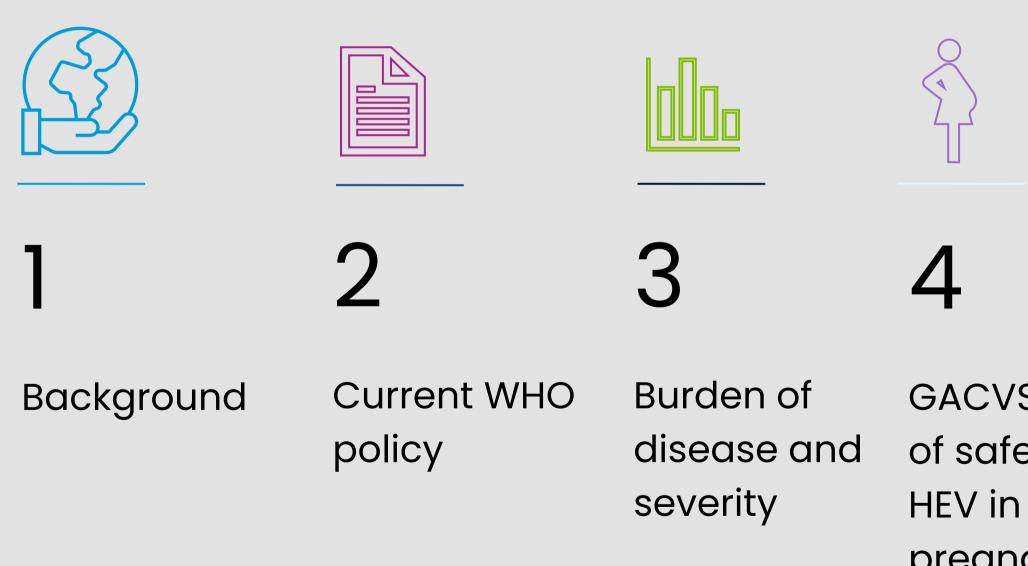




# Hepatitis E



### Hepatitis E – topics reviewed











5



GACVS review of safety of HEV in pregnancy Reduced dose schedules of HEV

Recommendations

# Background

Hepatitis E, vaccination, regulatory status and ongoing activities

• WHO issued vaccine position in 2015 Endemic and epidemic disease in lowresource areas; large outbreaks in Asia and No routine immunization recommendation, but Africa. use of the vaccine to mitigate or prevent outbreaks of hepatitis E. High morbidity and mortality in pregnant women. Registered in China and several other countries, no WHO prequalification yet. Currently only one product available (Hecolin<sup>®</sup>). Remains an underused tool in fragile, conflict- $\bullet$ affected and vulnerable settings, with timely For use in individuals aged 16 years and over, ulletaccess being one important barrier. schedule: 0, 1 and 6 months.

•

- Pre-filled syringe with an approved shelf life of ulletat least 36 months (and up to 45 months under appropriate storage conditions).
- Very high vaccine efficacy 3 doses: 100% (95%CI: 72-100%); 2 doses: 100% (95%CI: 9-100%).



Hepatitis E vaccine stockpile approved under International Coordinating Group (ICG) on Vaccine Provision in October 2023.

### Safety of HEV during pregnancy

Conclusions

- Limited data on the use of HEV in pregnant women in China and South Sudan have not identified any safety signal to date.
- No safety concerns observed with other protein-based vaccines during pregnancy.
- The elevated risk of spontaneous abortions identified in a trial in Bangladesh needs to be investigated further.
- Risk-benefit in fragile, conflict-affected and vulnerable settings favours vaccination given the high hepatitis E-related morbidity and mortality in pregnant women.
- Important to generate much-needed evidence on the use of this vaccine during
  pregnancy given the substantial burden of Hepatitis E in pregnant women and the high
  risk of infection and subsequent complications.





# Hepatitis E – SAGE recommendations







In fragile, conflict-affected and vulnerable (FCV) settings with documented hepatitis E virus circulation, where the **risk of severe** disease during pregnancy is high, the benefits of vaccinating women of child-bearing age (≥16 years) outweigh potential harms.

When implementing vaccination campaigns, SAGE stressed the importance of accompanying HEV use with a learning agenda, whenever possible.

SAGE approved the use of a 2-dose schedule (0 and 1 month) instead of the 3dose schedule during campaigns in FCV settings.







#### **SAGE** encouraged additional research on hepatitis **E** vaccination

during pregnancy, in people living with HIV and in individuals under 16 years of age. In addition, SAGE asked to be informed of the outcomes of further analysis of the Bangladesh trial.

# Immune correlates




# Immune correlates

- For some vaccines, the Phase 3 trials with clinical outcomes are challenging either because they require very large sample sizes or because of the unpredictability of outbreaks and regulatory approval may be issued based on immunological correlates of protection.
- SAGE was briefed on the proposed regulatory pathways using this approach for chikungunya and Group B streptococcus (GBS) and vaccines and the evidence in support of the proposed immunological correlates of protection.
- A chikungunya vaccine (live-attenuated) has been licensed based on immune correlates and GBS vaccines (protein-based and hexavalent glycoconjugate vaccines) are likely to use a similar pathway.

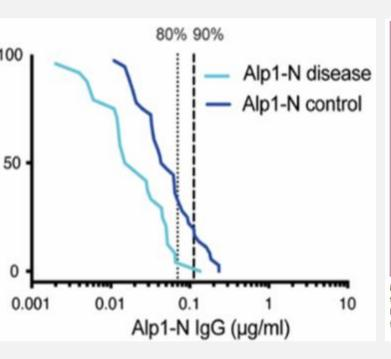




#### Chinkungunya



#### Group B streptococcus



Relative frequency (%)

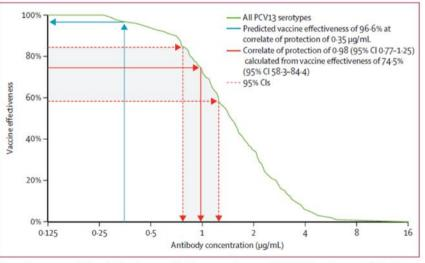


Figure: Reverse cumulative distribution curve for the geometric mean of all PCV13 serotype-specific IgG from the PCV13 serology study (EudraCT 2010-023865-22/NCT01425372) Predicted vaccine effectiveness at a correlate of 0-35 µg/mL and observed vaccine effectiveness against all serotypes

redicted vaccine effectiveness at a correlate of 0-35 µg/mL and observed vaccine effectiveness against all serotypes or individuals given at least two doses of vaccine before age 12 months or one dose on or after 12 months onwards.

## **Immune correlates - SAGE** observations

- Since a chikungunya vaccine had received regulatory approval and there was interest in introducing this vaccine in several countries, SAGE advised WHO to initiate a process to conduct a detailed review of the evidence and assess use case scenarios for the optimal use of this vaccine.





SAGE also noted that requiring evidence of clinical efficacy for GBS vaccines before issuing recommendations could delay registration and ultimately the use of the vaccine in LMICs. SAGE advised WHO to develop guidance on evidence needed for policy for vaccines where market authorization is provided in the absence of regulatory authorization.







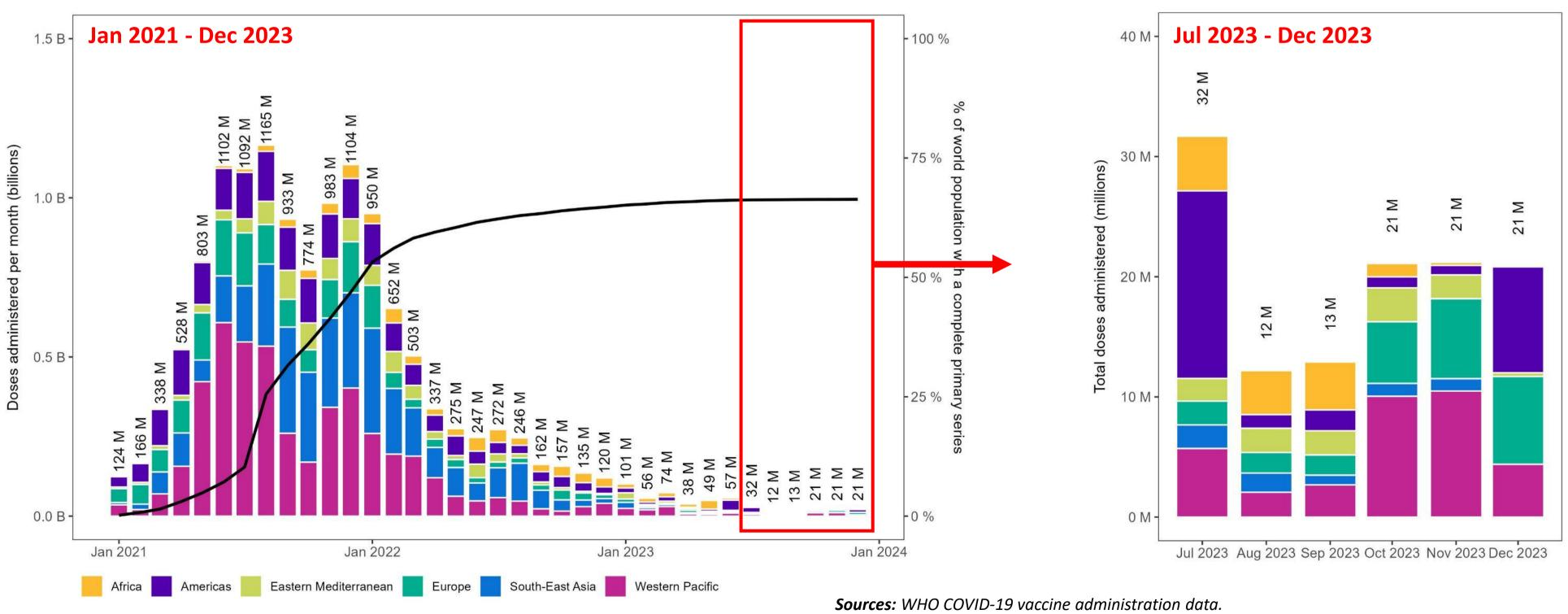
# Summary – SARS CoV-2 epidemiology

- COVID-19 continues to circulate widely across the globe, as evidenced by sustained global test positivity rates around 10% and localized increasing trends in wastewater SARS-CoV-2 concentrations; regional variations are worth noting
- Wastewater trends suggesting increased activity in some Southeast Asia and Western Pacific countries sub national levels while trends of reported cases stayed stable -likely due to reduced testing.
- Weekly numbers of reported deaths are now consistently below 4 000 since mid-May 2023, reported from an average 50 countries. The number of countries sharing death data remain low; as such, the actual number of deaths is unknown.
- Limited reporting of hospitalization data and reporting delays make it difficult to draw strong conclusions from trends in hospitalizations, and COVID-19 isn't the only pathogen circulating stressing health care systems
- JN.1. is the most prevalent variant; it is currently evaluated to pose low public health risk. However, the virus continues to evolve, and we do not yet have seasonal/predictable temporal patterns
- Seroprevalence against SARS CoV-2 is high, with some heterogeneity by age
- Declining and unrepresentative surveillance and sequencing is making it more difficult to rapidly assess known variants and detect new ones/recombinants





### Vaccine uptake has declined substantially since its peak in late 2021 – 120 million doses were administered during the Jul - Dec 2023 period







# **COVID-19 SAGE observations**





The number of cases, hospitalizations and **deaths** of from COVID-19 continue to show a **declining** trend.


While inequity in access to COVID-19 vaccines persists, demand has declined, especially in LMICs.



**Revaccination with Omicron-adapted bivalent vaccines** continue to protect against symptomatic and severe disease during the XBB dominant period; there is a **moderate** benefit of the monovalent XBB vaccines over the bivalent or index virus vaccines.









#### SAGE reiterated that monovalent **XBB** vaccines should be used when available.

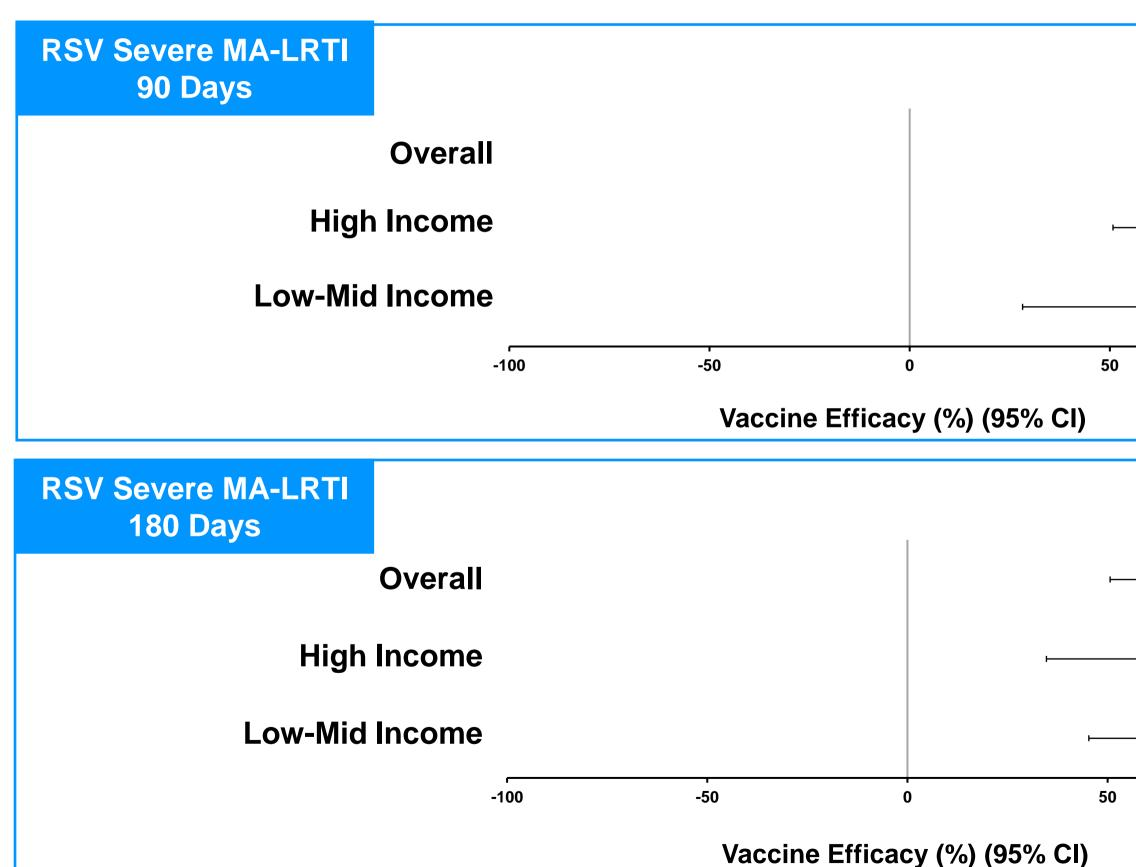
However, countries should not delay administration of ancestral or bivalent vaccines to high priority-use groups if monovalent XBB vaccines are not available.

SAGE reaffirmed the priority-use groups and frequency of revaccination as outlined in the WHO SAGE Roadmap for prioritizing the use of **COVID-19 vaccines** 

# Respiratory Syncytial Virus (RSV)



### Consistent Efficacy of the <u>Pre-F vaccine</u> in infants was Observed Across Country Income Categories: RSV Severe MA-LRTI



USA = 46% of evaluable participants in study. Other countries include South Africa, Argentina, Japan, Taiwan, Spain, Netherlands, Chile, The Gambia, Finland, New Zealand, Brazil, Mexico, Philippines, Australia, Canada, Denmark, Korea. High-income = USA (66% evaluable participants in category), Japan (9%), Taiwan, Spain (5%), Netherlands (4%), Chile, Finland (3%), New Zealand (2%) Australia, Canada, Denmark, Korea, (1% or less) Low/Middle income = South Africa (44% evaluable participants in category), Argentina (39%), The Gambia (7%), Brazil, Mexico, Philippines (3%)

Slide provided by Pfizer

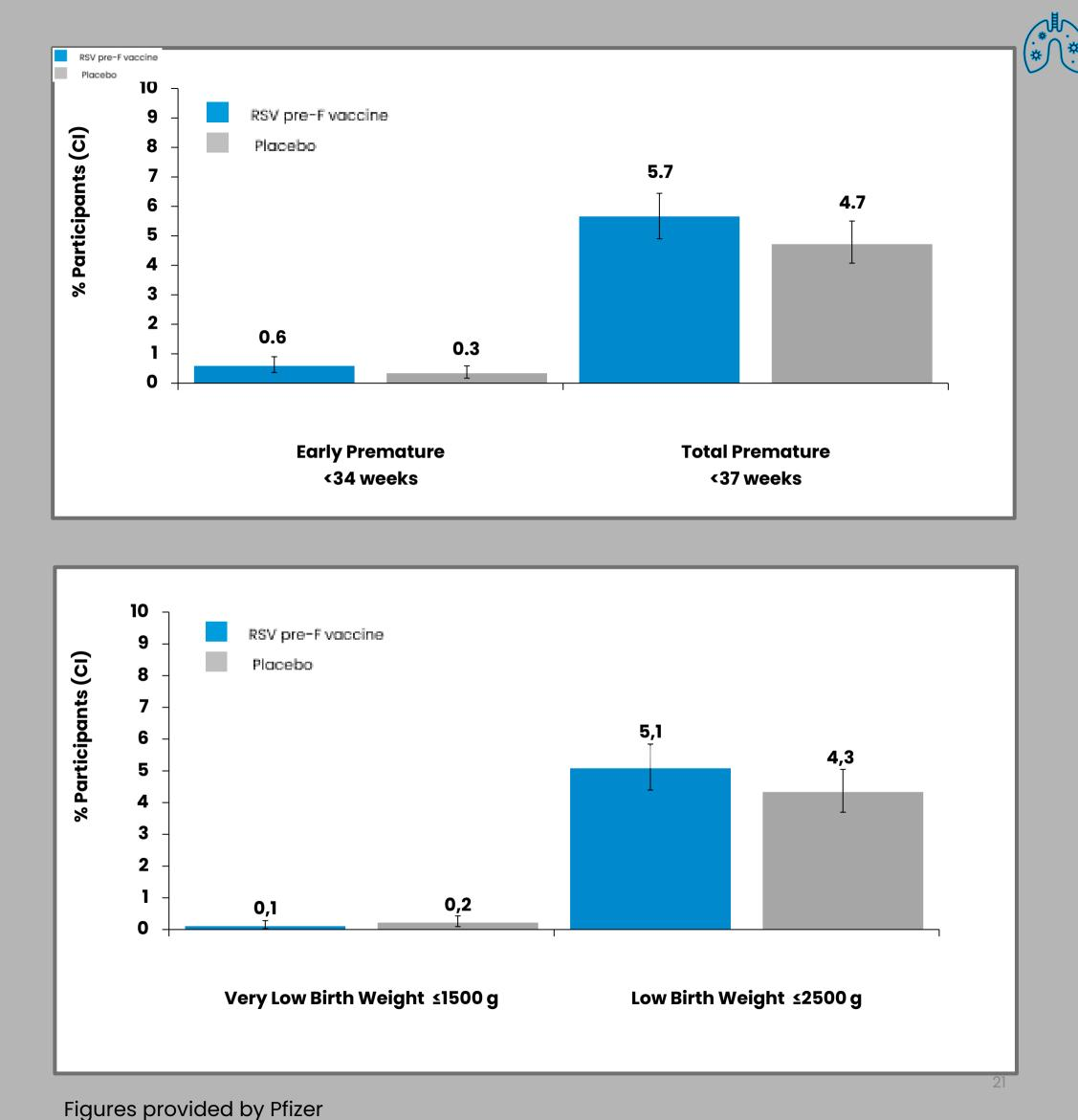
	RSVpreF/Placeb o N=3585/3563	VE
	6:34	82.4%
I	2:17	88.3%
' 	4:17	<b>76.6%</b>

	RSVpreF/Placeb o N=3585/3563	VE
	21:70	70.0%
- <b>O</b> I	14:40	<b>65.2%</b>
·	6:27	77.9%
100		

# **RSV**

SAGE was provided **data on products that** recently received regulatory approval for prevention of RSV disease in infants and adults. These included **RSV pre-F protein vaccines** for use in pregnant women to provide protection to young infants and to protect older adults, and long-acting monoclonal antibodies to protect young infants.

All products demonstrated high efficacy in protecting the target groups against medicallyattended and severe RSV lower respiratory tract illness. However, a numerical imbalance in preterm births was noted in pregnant women of the vaccine group in middle-income countries. The products have been rolled out in a few countries.





# RSV – SAGE observations

- A SAGE Working Group has been established to review the evidence on the use of these products and the findings of their review will be presented to SAGE in September 2024.
- SAGE recommended that products for the **prevention of RSV disease in infants be prioritised** for presentation in September 2024, followed by vaccines for the protection of older adults and articulated several issues that should be considered by the Working Group in their review of the evidence.
- SAGE highlighted the need for collecting adequate data on the safety of the vaccines during pregnancy in LMICs.





## IA2030 – Deep Dive





# IA2030 – deep dive

SAGE was presented with an **overview of the Big** Catch-up and progress with its implementation. A country presentation from Cameroon exemplified the efforts made and challenges faced.

SAGE underscored the need for political will, community engagement, and health worker capacity strengthening and encouraged National Immunization Technical Advisory Groups (NITAGs) to guide the efforts.

Monitoring the Big Catch-Up is vital to document progress, learn lessons, inform future actions, and ensure accountability. The IA2030 Data Strengthening and Use Working group has developed a guidance document laying out indicators and suggested processes and tools to monitor and evaluate catch-up vaccination.

SAGE acknowledged that generating granular data to fully monitor catch-up efforts will not be feasible in the short term. During this period triangulated data from a combination of data sources using innovative analytic methods should be used to understand the impact of the BCU.





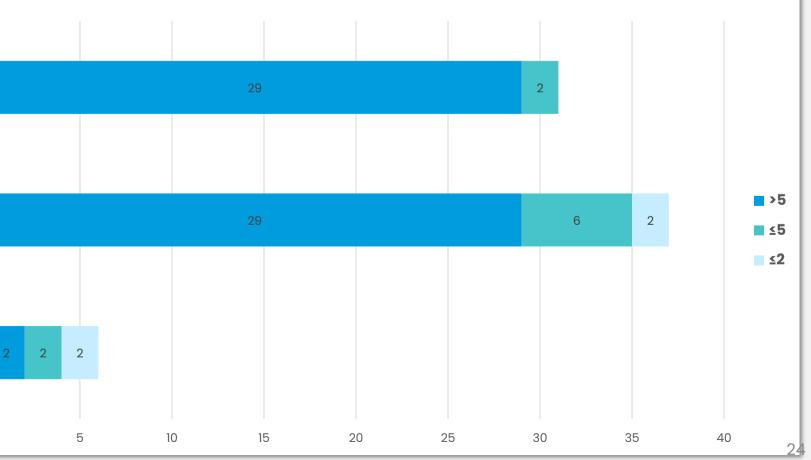
Middle income

Low income



Of the 74 catch-up schedules provided for analysis, most (60, 81%) permit catch-up with at least one childhood vaccine\* beyond 5 years of age. However, sample is still mostly limited to high and middle-income countries.

Upper age limits for catch-up with at least one childhood vaccine (n=74 schedules)



# **Big Catch-up – Key priorities for 2024**



Tailored country response planning and implementation Support countries to finalize and implement catch-up plans, aligned with health systems strengthening and zero-dose activity planning



**Resource mobilization and mapping –** Continue to mobilize financial and political investment for routine immunization; institutional support to Big Catch-up across Alliance partners



Policies and practices for long-term systems strengthening and change - Expand RI agerange policies, revise health information systems, and encourage investment in sustainable, integrated strategies for reaching missed children and communities



Strengthen linkages across programmes – Improve integration and coordination with measles, polio, and other disease-specific initiatives to leverage existing infrastructure, assets and opportunities and promote integration of activities







### How will we monitor, evaluate and learn from the Big Catch-up (BCU)?

- Contextual and adapted approaches and support for monitoring BCU efforts  $\bullet$
- Multi-pronged approach for monitoring, evaluation and learning  $\bullet$
- **Readiness monitoring**



Health information systems (admin data)



- Real-time monitoring and targeted assessments
- Case studies and surveys

See Yellow Book for current version of the guidance, or go to <u>TechNet-21.org</u> for English and French:

https://www.technet-21.org/en/resources/guidance/monitoring-and-reporting-of-essentialimmunization-catch-up-in-the-context-of-the-big-catch-up

(Arabic and Portuguese translations forthcoming)





Monitoring and reporting of essential immunization catch-up in the context of the Big Catch-Up

Interim guidance 31 January 2024





### **Readiness monitoring**

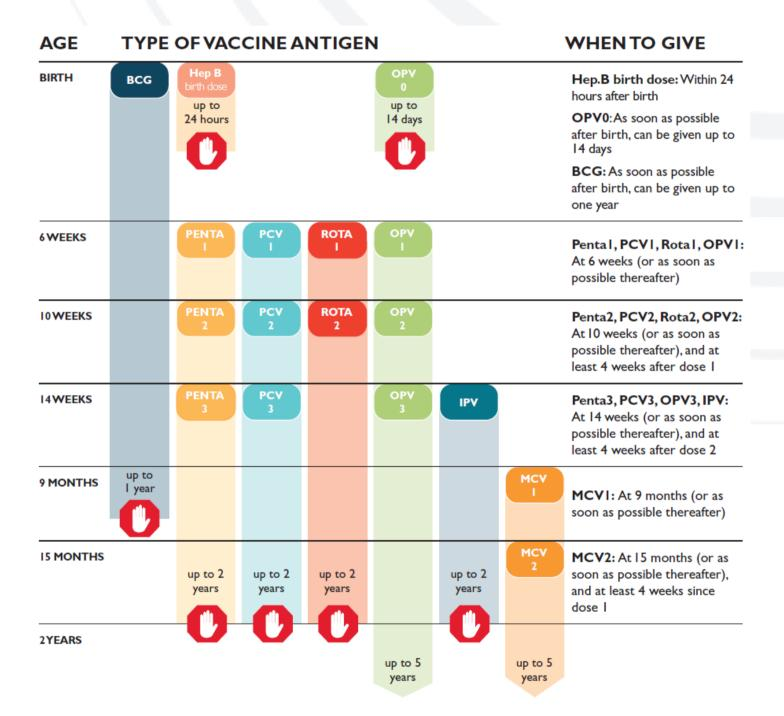


# What indicators should be used to monitor country readiness?

- Catch-up policy, including catch-up schedule
- Standard operating procedures (SOPs)
- Adapted data collection tools
- Updated information systems to capture agedisaggregated vaccination data
- Health workers oriented on catch-up SOPs i.e. plans, tools etc.
- Demand generation plan
- Supply and logistics readiness

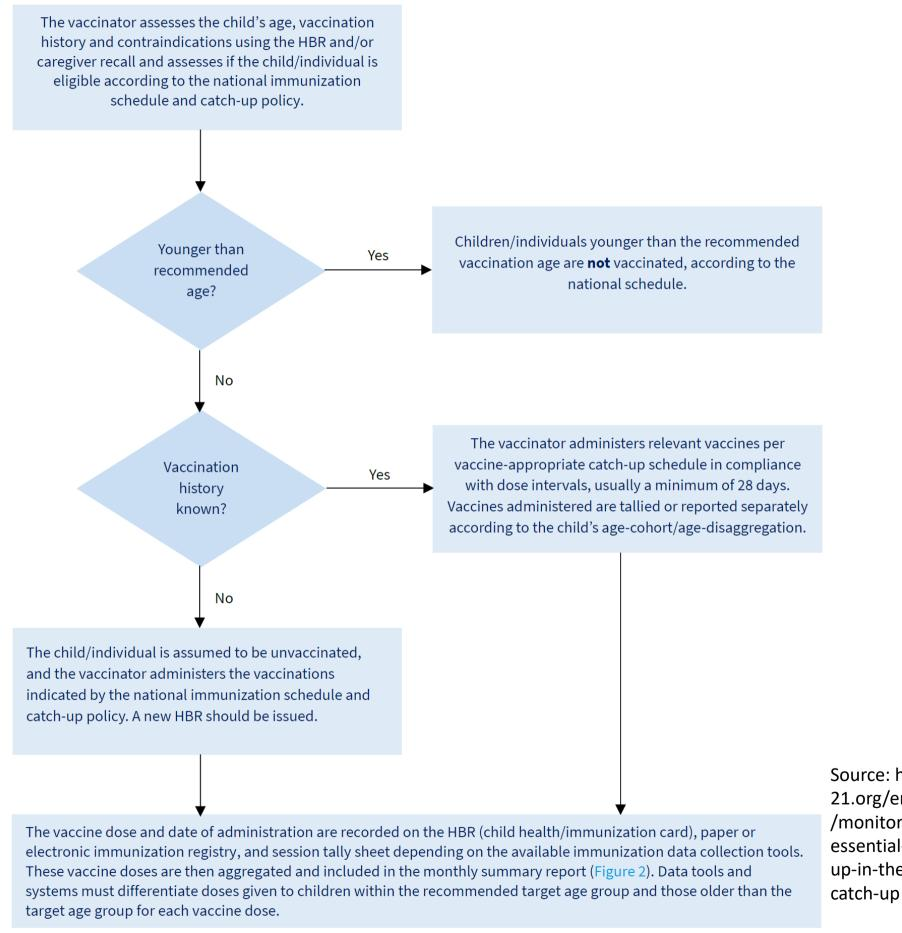






Source: MoH of Ethiopia / JSI, Inc.

### How to determine eligibility for catch-up vaccinations?











Source: https://www.technet-21.org/en/resources/guidance /monitoring-and-reporting-ofessential-immunization-catchup-in-the-context-of-the-big-

### **Health information systems**



# What system strengthening measures are recommended?

As part of the BCU, several measures are recommended to **transform the admin information system to monitor catch up:** 

- 1 Update in-facility recording tools
- 2 Emphasize home-based records
- 3 Enable recording of older-age catch-up in health management information systems (DHIS2 etc.)
- Update standard operating procedures (SOP) and training of health care workers, and strengthen supervision





ANTIGENS/ ITEMS	0-11 MONTHS	TOTAL	12-23 MONTHS	TOTAL	24 MONTHS OR OLDER	TOTAL	TOTAL vaccinated
BCG	00000 00000 00000 00000		00000 00000 00000 00000		00000 00000		
Hep B BD	00000 00000 00000 00000 00000						
OPV 0	00000 00000 00000 00000						
OPV 1	00000 00000 00000 00000 00000		00000 00000 00000		00000 00000		
OPV 2	00000 00000 00000 00000 00000		00000 00000 00000		00000 00000		
OPV 3	00000 00000 00000 00000		00000 00000 00000		00000 00000		
IPV	00000 00000 00000 00000 00000		00000 00000 00000		00000 00000		
Penta 1	00000 00000 00000 00000 00000		00000 00000 00000		00000 00000		
Penta 2	00000 00000 00000 00000		00000 00000 00000		00000 00000		
Penta 3	00000 00000 00000 00000		00000 00000 00000		00000 00000		
Rota 1	00000 00000 00000 00000		00000 00000 00000				
Rota 2	00000 00000 00000 00000		00000 00000 00000				
Rota 3*	00000 00000 00000 00000		00000 00000 00000				
PCV 1	00000 00000 00000 00000		00000 00000 00000		00000 00000		
PCV 2	00000 00000 00000 00000		00000 00000 00000		00000 00000		
PCV 3	00000 00000 00000 00000		00000 00000 00000		00000 00000		
M/MR 1	00000 00000 00000 00000		00000 00000 00000		00000 00000		
M/MR 2			00000 00000 00000		00000 00000		
DTP4/Other*			00000 00000 00000		00000 00000		
Vitamin A	00000 00000 00000 00000		00000 00000 00000		00000 00000		
Long lasting insecticidal net*			00000 00000 00000 00000 00000 00000		00000 00000		

\*depending on national health priorities and schedule of services

#### Source: https://www.who.int/publications/i/item/9789240016514

### In-process monitoring: Real-time monitoring and targeted assessments



# What additional assessments and monitoring should be carried out?

We recommend additional, targeted monitoring measures <u>during</u> catch-up activities to support rapid course corrections



- **Rapid Convenience Monitoring (RCM):**
- Conduct immediate post-Big Catch-Up activity rapid convenience assessments

Include Behavioral and Social Drivers of Vaccination questions (BeSD, comparing different age groups)

- Other existing rapid assessment tools
  - Mini Post Introduction Evaluation (Mini-PIE) rapid assessment methodology

• Missed Opportunities for Vaccination (MOV) methodology



**Jorld Health** 

danization


3







(A) multi harm unicef @



Source: https://www.technet-21.org/en/resources/guidance/monitoring-and-reporting-of-essential-immunization-catch-up-in-the-context-of-the-big-catch-up

### **Results monitoring**

# 

#### What outcomes should be monitored?

These include the **number / proportion of catch-up target population vaccinated** with at least one vaccine dose:

- **DTP1**, by age cohort
- **DTP3**, by age cohort
- **IPV1** (and IPV2 as appropriate) by age cohort
- MCV1, by age cohort
- MCV2, by age cohort
- Any other dose prioritized (e.g., YF)

То и	vhat degree has your country
a.	Intensification of RI services
	intensification of routine imr
	relation to plan
b.	Supplementary immunisation
	(integrated with BCU) with ta
	(in relation to plan)
c.	Vaccination of older age child
	immunisation service deliver
	opportunities for vaccination
	BCU monitoring que
Base	ed on national vaccination dat
repo	orting period (note: "m" = mo
a.	DPT1
b.	DPT3
с.	(Any DTP: Only use this row i
	breakdown of DPT1 and DPT
	possible.)
d.	IPV
-	
e.	MCV1
	a. b. c. Base repo a. b. c.



RESULTS								
	l en el en el alte		<b>)</b>					
country implemented		tollowing:	1					
services such as periodic Itine immunisation (PIRI), in						partially/fully implemented planned PIRI services		
unisation activities (SIAs) J) with targeting up to 59 months						partially/fully implemented planned SIAs		
age children in routine e delivery, i.e. missed ccination (MOV) principles						partially/fully implemented planned vaccinations. In RI service delivery.		
ng questions								
ation data for your country, how many additional children in each age group have been reached through BCU during this n" = months):								
	<12m:		2–23m:	24–59m:		# of children reached with DPT1.		
	<12m:	12	2–23m:	24–59m:		# of children reached with DPT3.		
his row if a and DPT3 is not			?–23m:	24–59m:		# of children reached with DTP.		
	<12m:		?–23m:	24–59m:		# of children reached with IPV.		
	<12m:		2–23m:	24–59m:		# of children reached with MCV1.		
		12	2–23m:	24–59m:		# of children reached with MCV2.		

### **Case studies and surveys**

#### What is the role of case studies and surveys?

Additional measures <u>after</u> catch-up activities to provide qualitative insight on coverage and learnings

#### **Studies**

Deep-dives to document lessons learned and long-term impact on health systems and behaviours (permanent changes, life course strategies for reducing zero dose and undervaccinated children)

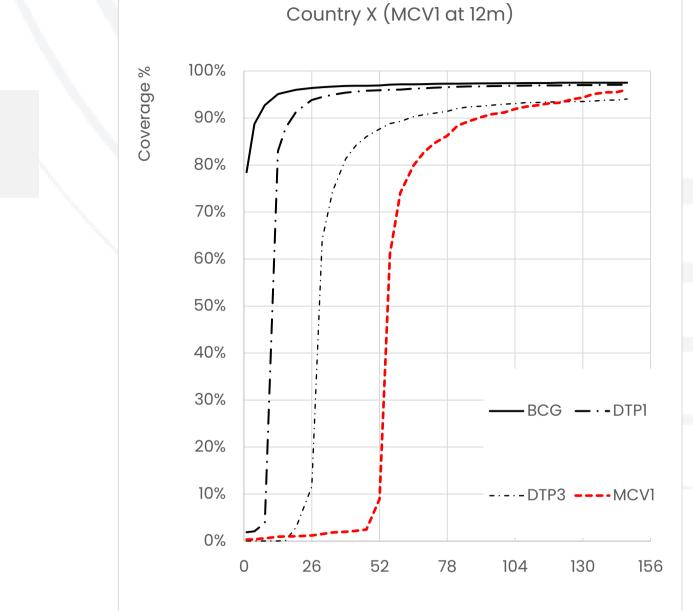
#### Surveys

Assess coverage and timeliness for older children (where dates ulletavailable)


#### **Other approaches**

Incorporate Big Catch-Up long-term impact questions into other existing program assessments (EPI reviews, etc)





Child's age in weeks Source: analysis by Colin Sanderson on 2010 DHS



#### Monitoring and Learning for the Big Catch-Up | 11

### Summary: Common monitoring challenges

#### **Country level:**

- Determining eligibility for catch-up doses
- **Data tools and systems** in many countries not set up to capture catch-up doses by separating age groups: <12 m; 12-23 m, 24-59m.
- Home-based records not always available.
- Health workers not familiar with recording and aggregating data by age group
- Administrative data at risk of being "contaminated", i.e., mixing doses given to infants with doses to children  $\geq$ 12 months (or >24months)
- **Funding and time** needed to support catch-up M&E implementation

#### **Global level:**

March 2024

World Health

Organization

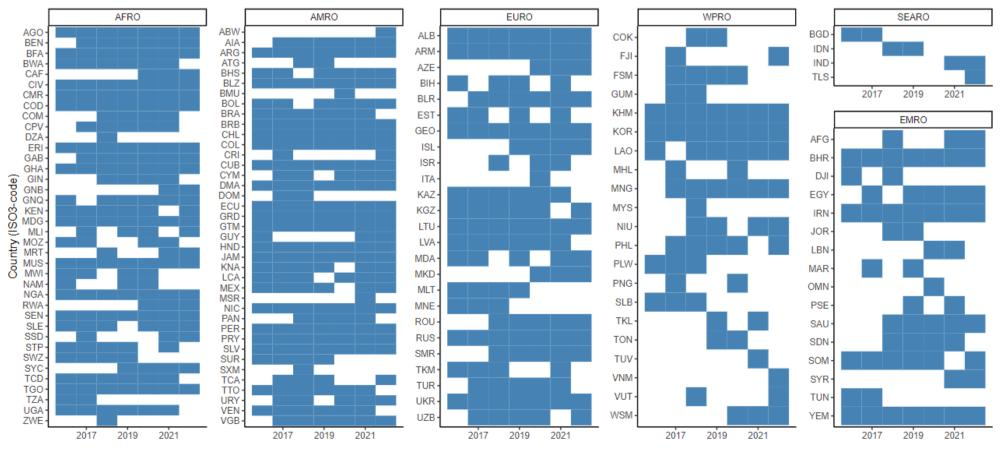
Big Catch-up is a heterogenous initiative

**IVB** 

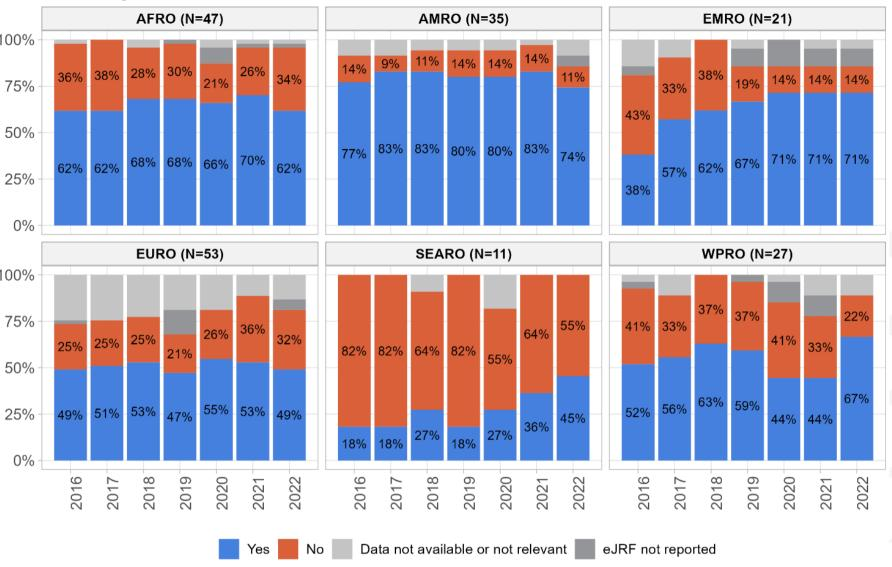
- Data collection is limited **eJRF** is annual and historically collecting only MCV1 by age group (<12 m, 12-23m; (or  $\geq$ 24m))
- WHO/UNICEF estimates of national immunization coverage (WUENIC) not designed to monitor catch-up

100% 75% of WHO Member States 25% 100% Number 75%

Member States Reporting MCV1 Delayed Doses by WHO Regions, Years 2016-2022.



#### Does your recording system allow for capture of data at the national level, on the number of delayed or late doses administered? **WHO Regions**



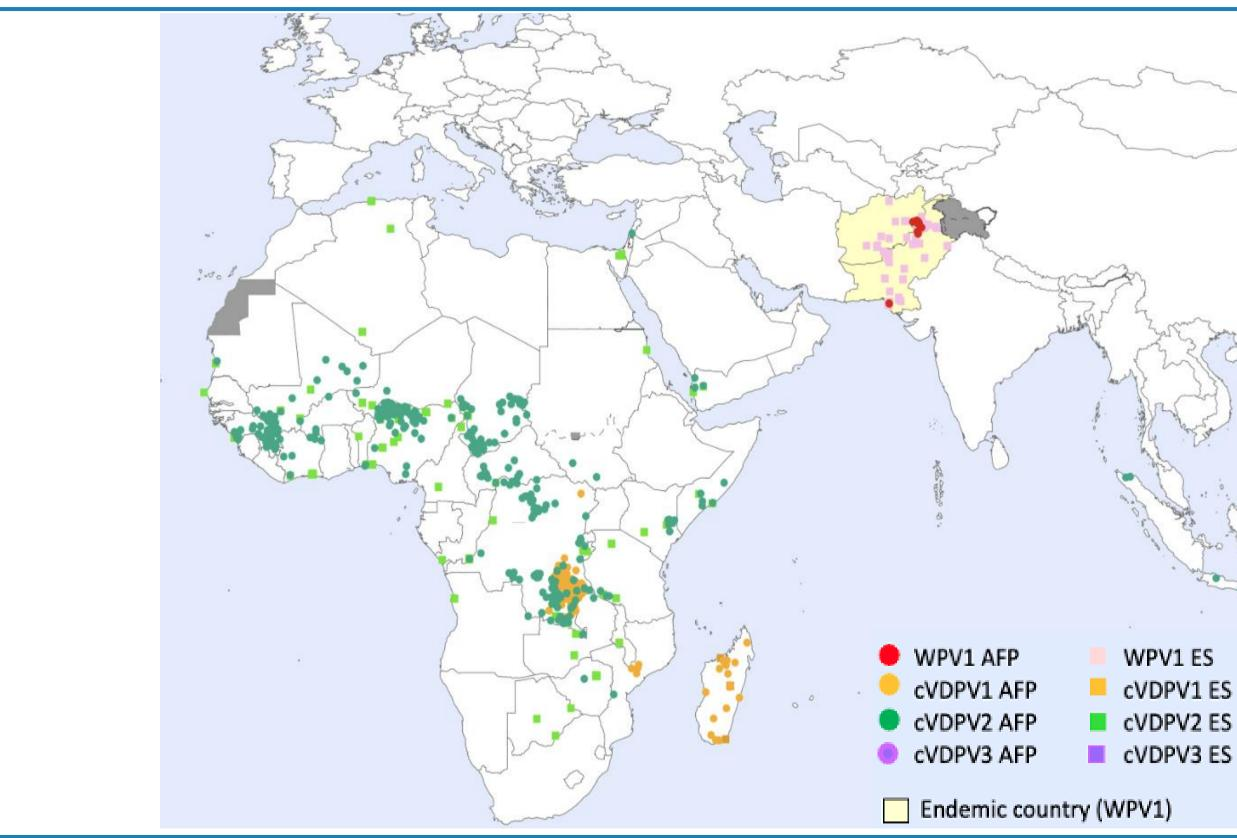
# Poliomyelitis



# Items for discussion/recommendation

- 1. To discuss the policy framework and triggers for bOPV cessation planning.
- 2. To recommend on use of fIPV administered intramuscularly.

# Poliovirus Epidemiology: Global WPV1 & cVDPV Cases, 2023



Poliovirus circulation (both of WPVs and cVDPVs) is the only currently declared Public Health Emergency of International Concern.



WPV1 cases (la	WPV1 cases (latest onset)			WPV1 isolates (latest collection)		
Pakistan	6	24-Oct-23	Pakistan	125	27-Dec-23	
Afghanistan	6	04-Sep-23	Afghanistan		23-Dec-23	
cVDPV1 cases (	latest o	inset)	cVDPV1 isolate	s (lates	st collection)	
DR Congo	105	24-Nov-23	Madagascar	91	31-Jul-23	
Madagascar	24	16-Sep-23	cVDPV2 isolate	s (lates		
Mozambique	4	11-Sep-23	Algeria	24	30-Oct-23	
cVDPV2 cases (	latest o	onset)	Nigeria	75	21-Dec-23	
CAR	14	07-Oct-23	Côte d'Ivoire	33	05-Dic-23	
Nigeria	82	03-Dec-23	DR Congo	37	07-Dic-23	
Guinea	46	28-Nov-23	Kenya	8	29-Sep-23	
DR Congo	118	19-Nov-23	Mali	6	24-Oct-23	
Somalia	5	16-Sep-23	Zimbabwe	17	27-Dec-23	
Chad	54	26-Nov-23	Somalia	9	21-Sep-23	
Côte d'Ivoire	6	12-Nov-23	Tanzania	6	20-Nov-23	
Yemen	4	17-Nov-23	Cameroon	13	28-Sep-23	
Mali	12	06-Nov-23	Egypt	11	13-Sep-23	
Kenya	8	21-Aug-23	Guinea	11	24-Dec-23	
Tanzania	3	16-Nov-23	Mauritania	2	18-Oct-23	
Burundi	1	15-Jun-23	Niger	4	19-Dec-23	
Burkina Faso	2	04-Jun-23	Chad	3	10-Aug-23	
Zambia	1	03-Apr-23	Botswana	5	25-Jul-23	
Benin	3	15-Mar-23	Burundi	13	13-Jun-23	
Indonesia	6	06-Dec-23	Zambia	2	06-Jun-23	
Israel	1	13-Feb-23	Yemen CAR	10	25-Sep-23 19-May-23	
Zimbabwe				2	19-1via v-23 07-Dic-23	
	1	02-Dec-23	Congo	4	07-Dic-23	
Niger	2	11-Dec-23 17-Oct-23	Benin Malawi	4	02-Jan-23	
Mauritania	2	07-Nov-23	Sudan	5	20-Dic-23	
South Sudan Mozambique	1	22-Nov-23	Indonesia	1	07-Dic-23	
wozambique	-	22-1404-23	Angola	1	05-Dic-23	
			Senegal	1	06-Nov-23	
			0	+		

# **bOPV** Cessation Planning

### What is bOPV cessation?

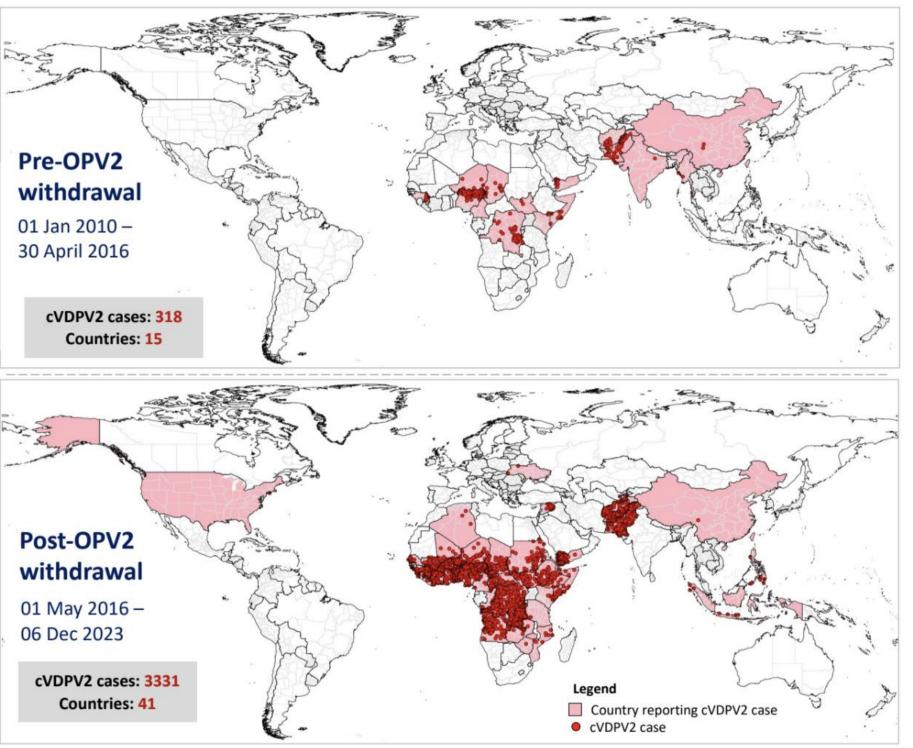
- bOPV Cessation is a global withdrawal of bOPV from RI following certification of WPV eradication (all countries will become IPV-only)
  - There is consensus that the use of live poliovirus vaccines is incompatible with poliovirus eradication
  - The Global Certification Commission (GCC) will start process of certification of VDPV eradication only AFTER all OPVs are withdrawn from use
  - The first step in OPV cessation was the global switch from tOPV to **bOPV** in 2016
- The 2018 Post Certification Strategy<sup>1</sup> set the framework for **bOPV** Cessation one year after certification of WPV eradication (est. 2027)

## Polio Post-Certification Strategy

A risk mitigation strategy for a polio-free world

# bOPV Cessation Planning: Evaluation of the tOPV-bOPV Switch

- SAGE reviewed the key findings from an independent evaluation of the tOPV-bOPV switch
- The tOPV-bOPV switch was an unmitigated failure.
- The single overriding cause of the OPV2 cessation failure was/is the inability of the programme to close out outbreaks with timely, high-quality responses of an adequate scale



\*Data as of 25 Jan 2024. ~2 month delay in AFP reporting.

# **bOPV Cessation Planning: SAGE Deliberations**

- SAGE concurred that the current timeline aimed for bOPV cessation in 2027 will not materialize given the uncertainty of WPV1 cessation and cVDPV1 and cVDPV2 interruption of transmission
- SAGE members strongly support that bOPV cessation should only be done after cVDPV2 outbreaks are stopped, including in the consequential geographies.
- SAGE recommended that low-polio-risk countries (as designated by each WHO region) with at least two IPV doses (full or fractional) attaining high coverage in RI should consider transitioning into IPV-only schedules ahead of planned synchronized bOPV cessation
- SAGE was supportive of the need for proposed programme enablers and triggers to guide cessation and highlighted that the specific and detailed criteria will need to be further elaborated by the bOPV Cessation Team (BOCeT) and presented for endorsement by SAGE in fall of 2024.

# **Current options for fIPV intradermal administration**

- Off-label fIPV administered intradermally with N/S is successfully given in the RI schedule of 6 countries – Sri Lanka<sup>1</sup>, India<sup>2</sup>, Bangladesh<sup>3</sup>, Nepal<sup>4</sup>, Cuba, and Ecuador<sup>5</sup>.
- >10 intradermal fIPV campaigns with N/S or Tropis have been conducted from 2016-2023 in Pakistan, Nigeria and India (POLIS) as a response to either endemic transmission of WPV1 or outbreaks of **cVDPVs**
- Challenges with current methods of intradermal injection:
  - N/S requires training and skilled administration improper administration may result in poor immunogenicity<sup>6</sup>
  - N/S entails complex operational logistics for outbreak response requires fixed-station campaigns and a transient skilled workforce<sup>7,8</sup>
  - Cost of jet injectors makes the device less feasible for widespread integration into RI



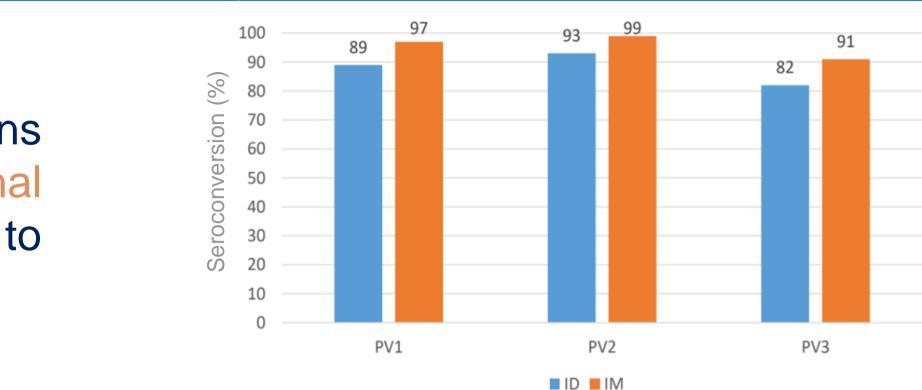
Pharmajet's Tropis: **Needle-Free Jet Injector** 

<sup>&</sup>lt;sup>1</sup>DOI:<u>10.4103/2224-3151.239418</u>; <sup>2</sup>DOI:10.2471/BLT.18.218370; <sup>3</sup>DOI: 10.1093/infdis/jiw510; <u><sup>4</sup>UNICEF;</u> <sup>5</sup>DOI:10.1016/j. lana.2022.100235; <sup>6</sup>DOI: <u>10.1016/j.vaccine.2012.11.021</u>; <sup>7</sup>DOI: 10.15585/mmwr.mm6533a5; <sup>8</sup>DOI:10.15585/mmwr.mm6647a4e

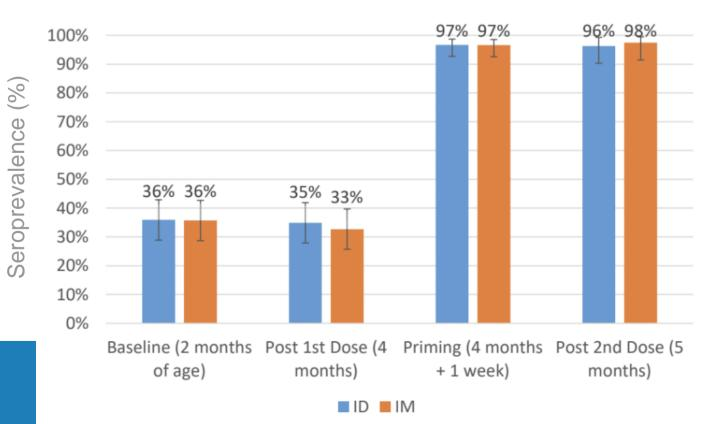
## **Fractional IPV intramuscular administration**

There are now two studies from two different populations and age groups demonstrating non-inferiority of fractional IPV administered intramuscularly compared to intradermally

Two-Dose Seroconversion				
	IM	ID	Difference	
Cuba at 4 and 8mo	98.7%	92.9%	5.8 (-4.1–15.7)	
MOZ at 2 and 4mo	96.1%	92.2%	3.9 (-1.3–9.1)	



### Second dose seroconversion of fIPV administered at 4 and 8 months for three serotypes, Cuba



Type 2 poliovirus seroprevalence after fIPV administration at 2 and 4 months of age, Mozambique

# **SAGE Recommendation: Fractional IPV intramuscular administration**

- SAGE previously recommended that an additional IPV or fIPV campaign can be added to outbreak response in areas with persistent poliovirus circulation after 2+ OPV campaigns.<sup>1</sup>
- Recognizing the non-inferiority in immunogenicity of intramuscular compared to intradermal administration of **fIPV** established via two different studies, SAGE recommends that countries responding to persistent circulation may choose the poliovirus mode of administration of fIPV (i.d. or i.m.) in outbreak response campaigns.

World Health Organization Weekly epidemiological record Relevé épidémiologique hebdomadaire

0 22 2023 98 239-25

**Meeting of the Strategic Advisory Group of Experts** on Immunization, March 2023: conclusions and recommendations

SAGE was presented with evidence on the role of IPV in areas of persistent poliovirus transmission. On the basis of the evidence from clinical trials, observational studies, and field experience, SAGE recommended that, in areas where transmission continues after 2 or more OPV campaigns, an additional IPV (full or fractional dose) campaign (together with OPV whenever possible) should be conducted to enhance individual-level protection and reduce transmission by enhancing mucosal immunity. These campaigns should primarily target children under 5 years of age; however, older age groups may be considered if the epidemiological data warrant this. The focus should be on geographical areas at the highest risk for persistent poliovirus transmission. SAGE recommends paying particular attention to the Afghanistan-Pakistan border.

### Poliomyelitis Summary of SAGE Observations & Recommendations from March 2024



SAGE was pleased to note that WPV1 circulation is confined to a small geographic area, and the genetic diversity of detected WPV1s is markedly decreased, however expressed concern about the continued circulation of cVDPV2 in Africa and detections of cVDPV1 in



SAGE stressed the need for increased efforts to **improve routine immunization coverage, especially for IPV1.** 



SAGE extended its **support to the bOPV Cessation Team in planning for the eventual cessation** of the use of Sabin bOPV and will review the triggers and pre-requisites developed by the bOPV cessation team to ensure a successful cessation.

several countries.



SAGE reiterated that **only low-polio-risk countries with high coverage** with at least two IPV doses in the routine immunization schedule should **consider transitioning to IPV-only** vaccination schedules ahead of planned synchronised bOPV cessation.



SAGE recommended that to stop persistent poliovirus circulation, **countries opting for offlabel fractional dose vaccination of IPV may choose either an intradermal or intramuscular route** of administration in outbreak

response campaigns.





# Standing recommendations for mpox issued by Director-General in accordance with IHR (2005)

#### **States Parties are recommended to:**

A. Have **national mpox plans** integrated into broader health systems. Capacities that have been built in resource-limited settings and among marginalized groups should be sustained.

B. Strengthen and sustain testing and surveillance capacity and ensure that new cases of mpox are notified nationally and to WHO.

C. Protect communities through communication and engagement; continue to build trust and fight stigma and discrimination.

D. Invest in research to better understand mpox disease and transmission patterns, and to develop improved vaccines, tests, and treatments.

E. **Provide travelers with information** to protect themselves and others before, during and after travel and refrain from implementing travel-related health measures, including mpox screening and testing for travelers.

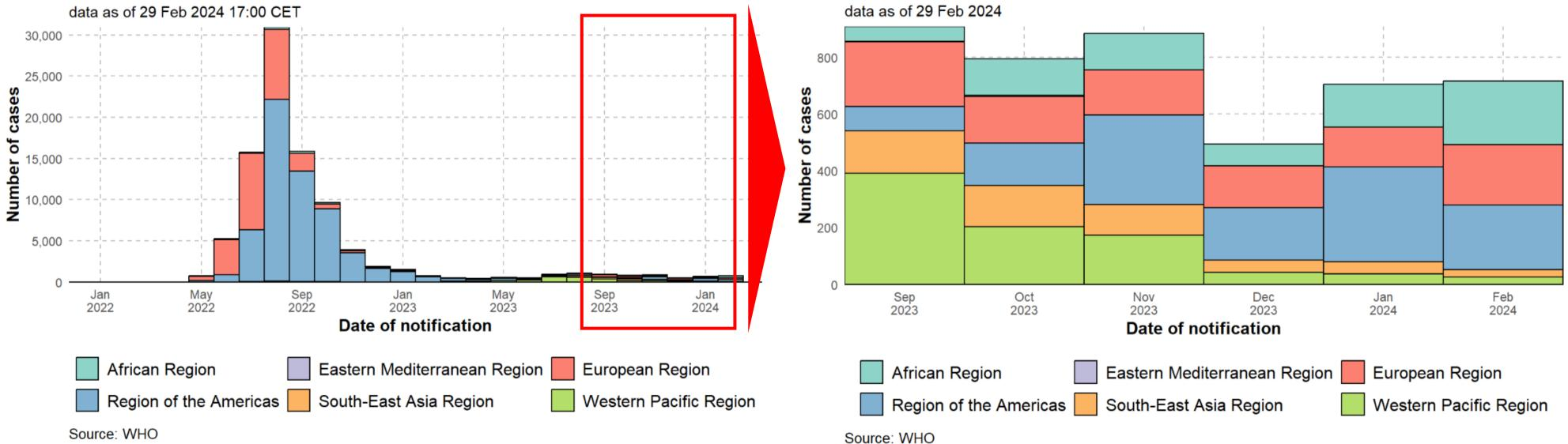
F. **Deliver optimal clinical care** for mpox patients, integrated within HIV and STI programmes, with access to treatments and measures to protect health workers and caregivers.

G. Work towards equitable access to safe, effective and quality-assured vaccines, tests and treatments for mpox.



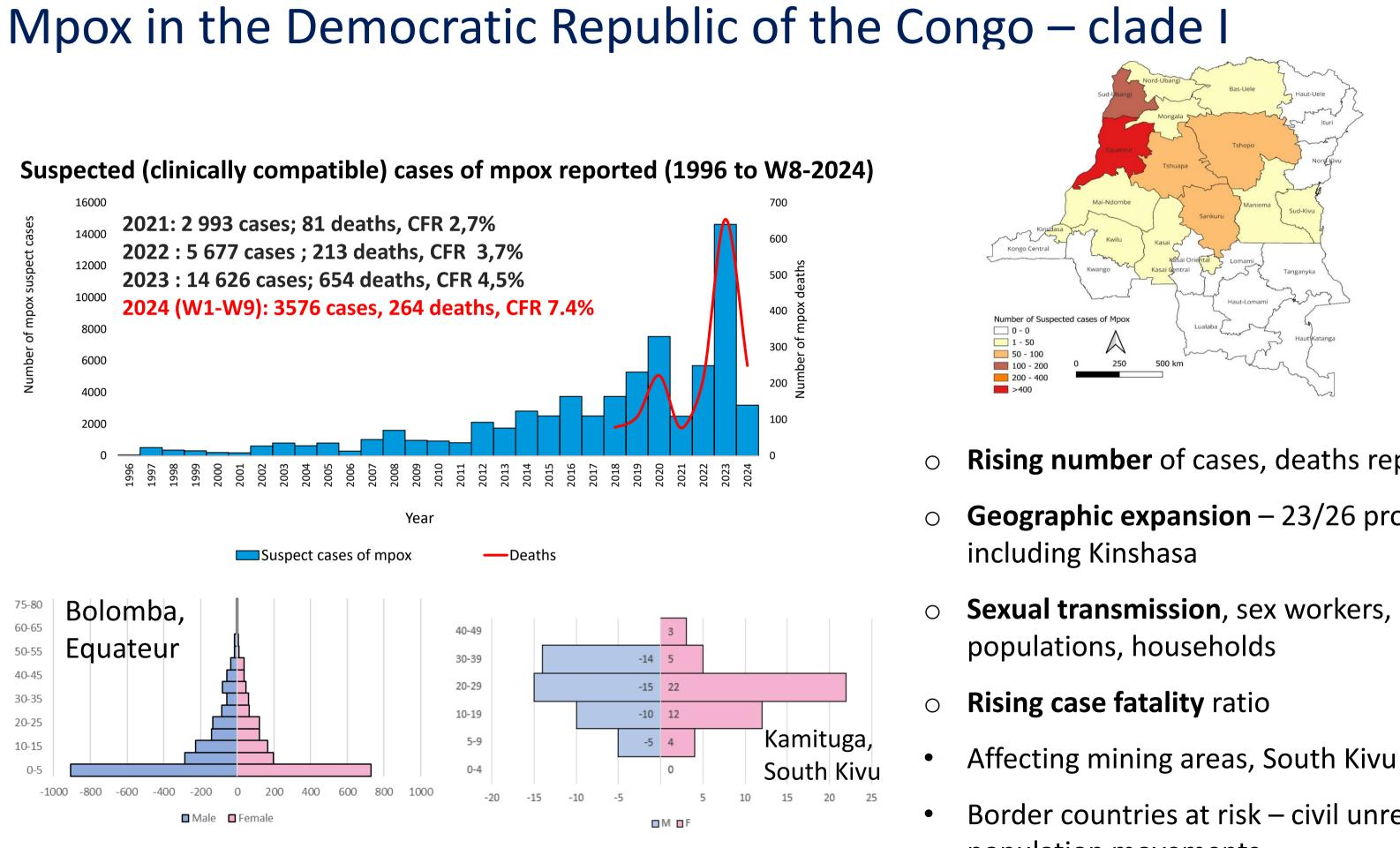
### Mpox at the global level - epidemic curve over time and last 6 months, confirmed cases

#### 01 Jan 2022 – 29 Feb 2024



### 01 Sep 2023 - 29 Feb 2024





- **Rising number** of cases, deaths reported
- **Geographic expansion** 23/26 provinces
- Sexual transmission, sex workers, key
- Border countries at risk civil unrest, population movements



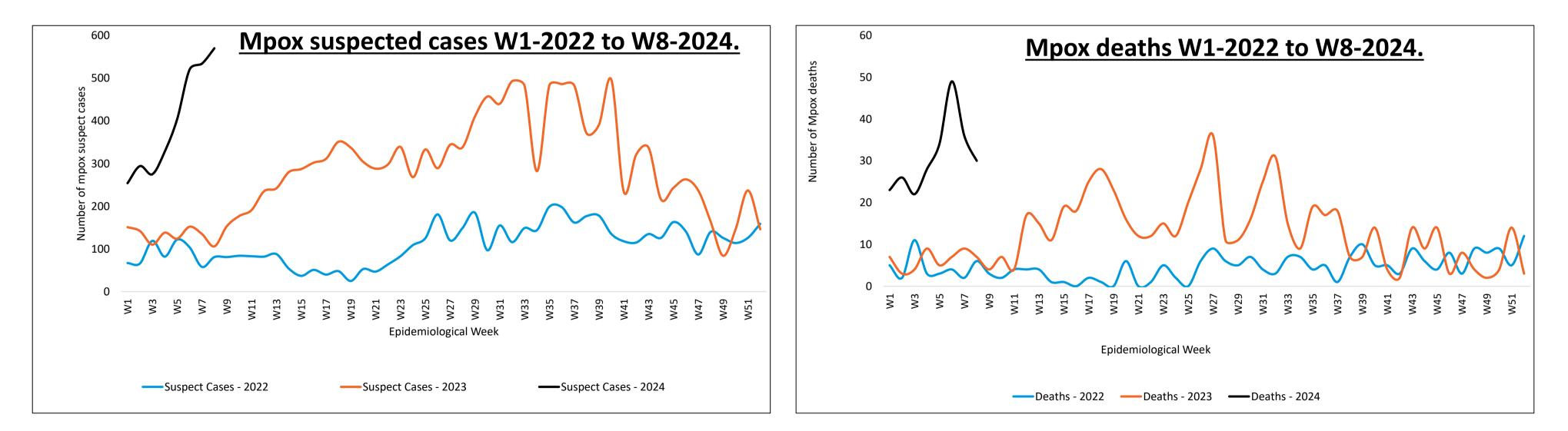




### Mpox in the Democratic Republic of the Congo – 2022 to 2024

Cumulative W1 – W8 2024:

 3576 suspected cases and 264 deaths reported (CFR=7.4%).



Source: Ministère de la santé, hygiène et prévention

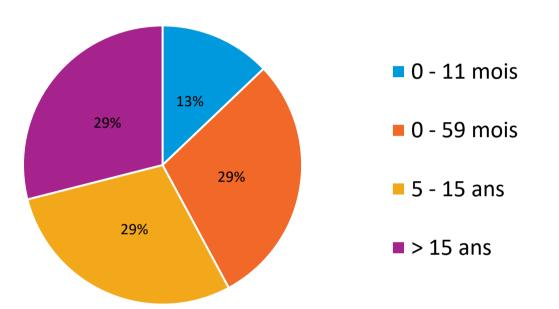
### **Epidemiological Week 8 2024**:

570 suspected cases and 30 mpox deaths (5.3%)

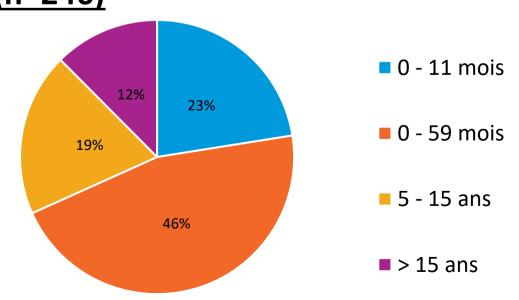


## Mpox in the Democratic Republic of the Congo – age and sex distribution

#### Age distribution of suspected cases of mpox W1-W8 2024 (n=3190)



#### Age distribution of mpox deaths W1-W8 2024 (n=246)

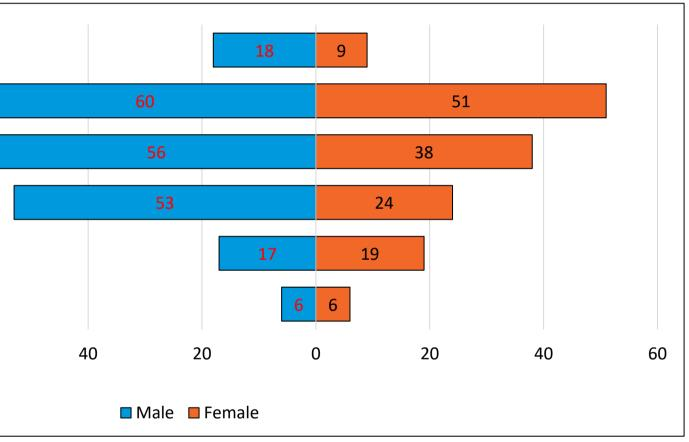


#### Age / sex distribution of laboratory-confirmed cases of mpox W1-W8 2024

> 40 Ans		
20 - 40 Ans		
11 - 19 Ans		
5 - 10 Ans		
12 - 59 Mois		
0 - 11 Mois		
	80	60

#### Suspected cases from W1-W8 2024:

#### Confirmed cases from W1-W8 2024:



Children <15 Years account for 71% of susp cases and 88% of deaths

58% are male (boys/men more affected across most age groups).

Children <15 Years account for 57% of confirmed cases.</p>



## Mpox in the Democratic Republic of the Congo – in summary

- **Continuing rise in reported cases, deaths**  $\bullet$ 
  - One in five health zones already reporting >3500 cases in 2024 •
  - 9.5% laboratory-confirmed, nationally 76% of received specimens test + for mpox by PCR lacksquare
  - mpox/HIV, mpox/HIV/syphilis co-infections now reported lacksquare
  - **Equateur** outbreak focus moved to Lotumbe HZ
  - Kamituga, South Kivu outbreak continues
- Strain variations, gene deletions leading to diagnostic failure of clade I specific PCR  $\bullet$ 
  - review of diagnostic protocols lacksquare
  - suggestion of enhanced human-to-human transmission of virus (APOBEC-related mutations)
- **Continuing enhanced studies in animals** (e.g. Sud Ubangi)  $\bullet$



### Mpox vaccine effectiveness: A systematic review and meta-analysis

#### • VE Estimate PEP with MVA-BN: 20% (95%CI -24%-64%)

- Challenging to measure VE and obtain appropriate control group lacksquare
- Low VE may in part be due to sexual transmission in study group lacksquare
- *If PEP used, rapid access to vaccination recommended (<4 days)* ullet
- VE Estimate for 1-dose of MVA-BN: 76% (95%CI 65%-86%)
  - *Relative stability of estimate with removal of poor-quality studies*
- VE Estimate for 2-dose of MVA-BN: 82% (95%CI 72%-92%)
  - *Relative stability of estimate with removal of poor-quality studies*
  - *Prioritize vaccination prior to exposure for at-risk individuals*
- GRADE with very low confidence for all estimates



### Mpox systematic review on vaccine safety

- All mpox vaccines give local and systemic adverse events
- ACAM2000 (second generation vaccines) has a higher SAE and myocarditis risk compared to third generation vaccines (LC16, MVA-BN)
- LC-16 is <u>approved for use in children</u> in Japan with a good safety profile (use in 50,000 children, no serious adverse events).
- MVA-BN is licensed for persons 18 and older.
  - Limited data on MVA-BN use in children (studies in 159 children, use in a further 1003 children) show a good safety profile (no serious AE).
  - EBV vaccine (MVA-BN-filo) demonstrates a good safety profile (n= 52,229) and is licensed for use in lacksquarechildren aged 1 and older.
- Graded certainty of evidence is low to very low



### Recommendation mpox outbreak response<sup>1</sup>

- Vaccination is **recommended for persons at high risk of exposure to mpox in an outbreak**. The identification of populations at risk of exposure is limited in some settings by currently available epidemiological data. In studies involving men who have sex with men, pre-exposure vaccination with one or two doses of smallpox/mpox vaccine was demonstrated to be effective against mpox. Effectiveness of post-exposure vaccination is less certain, which may be linked to the predominantly sexual mode of transmission in available studies. To allow the greatest flexibility with respect to local risk assessment, varied modes of transmission and response options, populations to consider for vaccination may include:
  - based on local epidemiology, members of a geographically defined area or community (e.g. village), including children, with a documented high risk of exposure to mpox;
  - sex workers; gay, bisexual or other men who have sex with men (MSM) with multiple sexual partners; or other individuals with multiple casual sexual partners;
  - health workers at risk of repeated exposure; clinical laboratory and health care personnel performing diagnostic testing for mpox or providing care, and outbreak response team members (as designated by national public health authorities).
  - contacts of persons with mpox, ideally within four days of first exposure.<sup>2</sup> Contacts may include children, others in the • household or in congregate settings (such as prisons, schools, health facilities or residential facilities)



<sup>1.</sup> Outbreak definition: occurrence of two or more laboratory confirmed (or one laboratory confirmed and one or more epidemiologically linked cases) of mpox in nationally or locally defined geographic areas

<sup>2.</sup> Criteria to define risk of exposure in this context include e.g. direct skin-to skin physical contact, contact with contaminated materials such as clothes or bedding. 53 Vaccination ideally up to 14 days in the absence of symptoms.

### Choice of vaccines for immunocompetent non-pregnant individuals

- WHO recommends that for immunocompetent non-pregnant individuals, non-replicating vaccine (MVA-BN), minimally replicating vaccines (LC16-KMB), replicating cell-culture derived vaccinia-based vaccines (e.g. ACAM2000) or equivalent vaccines that meet WHO standards for quality, are appropriate for use.
- Specific considerations, including potential off-label use, apply as to vaccine choice for special population groups (see recommendation on vaccine choice for special populations).



## Choice of vaccine for special populations - infants, children and adolescents

- For infants, children and adolescents, where consideration is given to vaccination, non-replicating (MVA-BN) or minimally replicating (LC16-KMB) vaccines may be used.
  - LC16-KMB is approved for use in children in Japan.
  - While MVA-BN is currently not licensed for persons under 18 years old, this vaccine may be used in infants, children and adolescents when the benefits of vaccination outweigh the potential risks in the context of an mpox outbreak. The use of MVA-BN in children constitutes an "off-label" product use.
  - Replicating vaccine (such as ACAM2000) should not be used in infants.
  - WHO recommends further collection of data on vaccine safety and effectiveness for these populations.



### Research priorities & call to action

#### • Research priorities:

- In regions with endemic disease, there is urgent need for better understanding of modes of transmission; agespecific cases (incidence), deaths and seroprevalence; and characterization of risk factors for MPXV infection and severity of disease.
- In particular, the reported high morbidity and mortality in children requires a dedicated effort to understand the epidemiology and vaccine effectiveness, safety and immunogenicity in this group.
- Duration of vaccine protection based on route of administration and number of doses received must be defined.

#### • Call to action:

- SAGE emphasizes the importance of **availability and access to vaccines** in mitigating the impact of mpox in regions with endemic disease and promoting equity
- SAGE requests that immediate attention be given to regulatory and procurement processes that facilitate equitable vaccine access and deployment in low-and-middle income countries
- SAGE strongly recommends systematic on-going data collection during deployment of vaccines to evaluate the
  effectiveness, safety and impact of vaccination strategies.
- SAGE recommends sustainable investment in research institutions, research capacity and regulatory authorities in the African region



## Global strategic framework for mpox (2024 – 2027) Goal

#### Achieve sustained elimination of human-to-human transmission of mpox

### **Objectives**

(1) Achieve control of mpox in every context

(2) Advance mpox research and access to countermeasures

(3) Minimize animal-human transmission

**Elimination of human-to-human transmission** is the absence of new cases (without defined travel history or zoonotic exposure) for ≥ three months in the presence of adequate surveillance. This goal applies to all countries and contexts.







### Thank you