Demographic and Health Survey

Interviewer's Manual

ICF International Rockville, Maryland

February 2015

The DHS Program is a five-year project to assist institutions in collecting and analyzing data needed to plan, monitor, and evaluate population, health, and nutrition programs. The DHS Program is funded by the U.S. Agency for International Development (USAID). The project is implemented by ICF International in Rockville, Maryland USA, in partnership with the Johns Hopkins Bloomberg School of Public Health/Center for Communication Programs, the Program for Appropriate Technology in Health (PATH), Avenir Health, Vysnova Partners, Blue Raster, EnCompass, and Kimetrica.

The main objectives of The DHS Program are to: 1) provide improved information through appropriate data collection, analysis, and evaluation; 2) improve coordination and partnerships in data collection at the international and country levels; 3) increase host-country institutionalization of data collection capacity; 4) improve data collection and analysis tools and methodologies; and 5) improve the dissemination and utilization of data.

Information about The DHS Program may be obtained from ICF International, 530 Gaither Road, Suite 500, Rockville, MD 20850, USA; Telephone: +1.301-407-6500, Fax: +1.301-407-6501, E-mail: info@dhsprogram.com, Internet: http://www.dhsprogram.com.

Recommended citation:

ICF International. 2015. Demographic and Health Survey Interviewer's Manual. Rockville, Maryland, U.S.A.: ICF International

TABLE OF CONTENTS

I. INTRODUCTION	1
A. Survey Objectives	
B. DHS Sample	
C. Survey Organization	
D. Survey Questionnaires E. Interviewer's Role	
F. Training of Interviewers	
G. Supervision of Interviewers	
H. DHS Regulations	
I. Sexual Harassment	
II. CONDUCTING AN INTERVIEW	
B. Tips for Conducting the Interview	
C. Language of the Interview	
III. FIELDWORK PROCEDURES	
A. Preparatory Activities and Assignment Sheets	
B. Contacting Households and Eligible Respondents	
C. Checking Completed Questionnaires D. Returning Work Assignments	
E. Data Quality	
IV. GENERAL PROCEDURES FOR COMPLETING THE QUESTIONNAIRE	
A. Asking Questions	
B. Recording Responses C. Correcting Mistakes	
D. Following Instructions	
V. HOUSEHOLD QUESTIONNAIRE	
A. Identification of Household on the Cover Page	
B. Completing the Household Questionnaire C. Return to Cover Page	
VI. WOMAN'S QUESTIONNAIRE	
A. Cover Page	
B. Section 1: Respondent's Background C. Section 2: Reproduction	
D. Section 3: Contraception	
E. Section 4: Pregnancy and Postnatal Care	
F. Section 5: Child Immunization	
G. Section 6. Child Health and Nutrition	
H. Section 7: Marriage and Sexual Activity	93
I. Section 8: Fertility Preferences	97
J. Section 9: Husband's Background and Woman's Work	
K. Section 10: HIV/AIDS	
L. Section 11: Other Health Issues	
M. Interviewer's Observations	
N. Calendar	110
VII. MAN'S QUESTIONNAIRE	
A. Section 1: Respondent's Background	128
B. Section 2: Reproduction	
C. Section 3: Contraception	129

D. Section 4: Marriage and Sexual Activity
E. Section 5: Fertility Preferences
F. Section 6: Employment and Gender Roles
G. Section 7: HIV/AIDS
H. Section 8: Other Health Issues

I. INTRODUCTION

The [YEAR AND COUNTRY] Demographic and Health Survey is a national sample survey designed to provide information on population, family planning, maternal and child health, child survival, HIV/AIDS and sexually transmitted infections (STIs), reproductive health, and nutrition in [COUNTRY]. The DHS will involve interviewing a randomly selected group of respondents who are between [15 and 49] years of age. These respondents will be asked questions about their background, the children they have given birth to, their knowledge and use of family planning methods, the health of their children, their awareness of HIV/AIDS and sexually transmissible infections, and other information that will be helpful to policy makers and administrators in health and family planning fields.

You are being trained as an interviewer for the DHS. After the training course, which will take about four weeks to complete, selected interviewers will be working in teams and going to different parts of the country to interview households and women and men¹ in these households. This is called fieldwork. Depending on the areas assigned to your team and on how well you perform the tasks given to you, you may be working on the [YEAR AND COUNTRY] DHS for up to [NUMBER OF MONTHS]. However, we have recruited more interviewers to participate in the training course than are needed to do the work, and at the end of the course, we will be selecting the best qualified among you to work as interviewers. Those not selected may be retained as alternates or data entry staff.

During the training course, you will listen to lectures about how to fill in the questionnaires correctly. You will also conduct practice interviews with other trainees and with strangers. You will be given periodic tests, and the questionnaires that you complete will be edited to check for completeness and accuracy.

You should study this manual and learn its contents since this will reduce the amount of time needed for training and will improve your chances of being selected as an interviewer.

¹ In cases where men are interviewed in a subsample of households, the concept of subsampling will need to be introduced and explained as appropriate.

A. Survey Objectives

The [COUNTRY] DHS is part of a worldwide survey program. The international DHS Program is designed to:

- Assist countries in conducting household sample surveys to periodically monitor changes in population, health, and nutrition.
- Provide an international database that can be used by researchers investigating topics related to population, health, and nutrition.

As part of the international DHS Program, surveys are being carried out in countries in Africa, Latin America and the Caribbean, Asia, Eastern Europe and the Middle East. Data from these surveys are used to better understand the population, health, and nutrition situation in the countries surveyed.

B. DHS Sample

There are several ways to gather information about people. One way is to contact every person or nearly every person and ask them questions about what you need to know. Talking to everyone is called a complete enumeration, and a national census is a good example of this type of information gathering. This is very costly because it takes a lot of people to talk to everyone. However, in cases such as a national census, it is necessary to have a complete enumeration despite the cost.

Another way to collect information is through a sample survey. When it is not necessary to know exact total numbers, a sample survey can collect information about people much more quickly and at a low-cost. The sampling procedure allows us to collect data on a small number of people and draw conclusions that are valid for the whole country.

The accuracy of a sample survey depends, among other things, on the size of the sample. The exact number to be interviewed for any survey is determined by statistical methods which we will not try to discuss in this training session. What you should know, however, is that the sample size for this survey reflects the number of interviews that are needed to provide an accurate picture of the population, health and nutrition situation in [COUNTRY]. Consequently, it is critical to a survey that fieldworkers try their hardest to complete all assigned interviews to ensure that the correct number of people are included in the survey.

The accuracy of a sample survey also depends on another major factor, the absence of bias that would affect the proportions found through the sample. To control or prevent bias from creeping into the results, the selection of people included in the sample must be absolutely random. This means that every person in the total population to be studied has the same opportunity to be selected in the sample. This is why it is so important to make callbacks to reach those people who are not at home, since they may be different from people who are at home. For example, it may be that women who have no children are more likely to be working away from the house, and if we don't call back to interview them, we may bias the fertility estimates.

For the [COUNTRY] DHS, the sample consists of [NUMBER] clusters (small geographically defined areas) throughout the country. The households in each of these clusters have recently been listed or enumerated. A sample of households was then scientifically selected to be included in the [COUNTRY] DHS survey from the list in each of the clusters. Each of these households will be visited and information obtained about the household using the Household Questionnaire. Women and men within these households will be interviewed using an Individual Questionnaire. Women age 15-49 years will be interviewed using the individual Woman's Questionnaire. Men age [15-49] years will be interviewed using the individual Man's Questionnaire. We expect to interview about [NUMBER]

women and [NUMBER] men in this survey. Studying the fertility, health, and family planning behavior and attitudes of these women and men will provide insights into the behavior and attitudes of persons in [COUNTRY].

C. Survey Organization

The [COUNTRY] DHS is being conducted at the request of the [SPONSORING ORGANIZATION] which has a primary role in the planning for the survey and in the analysis and dissemination of the survey results.

The [IMPLEMENTING AGENCY (IA)] will serve as the implementing agency for the [COUNTRY] DHS. The [IA] will take responsibility for operational matters including planning and conducting fieldwork, processing of collected data and organizing the writing and distribution of reports. The [IA] will furnish the necessary central office space for survey personnel and will undertake to secure transport for the data collection activities. Staff from the [IA] will be responsible for overseeing the day-to-day technical operations including recruitment and training of field and data processing staff and the supervision of the office and field operations.

Financial support for the [COUNTRY] DHS will be provided by [GOVERNMENT OF COUNTRY], USAID and [OTHER DONORS]. Staff of The DHS Program of ICF International will provide technical assistance during all phases of the survey.

During the [COUNTRY] DHS fieldwork, you will work in a team consisting of [NUMBER] female interviewers and [NUMBER] male interviewers, a supervisor, and a field editor. Each team will be accompanied by a driver. Each supervisor will be responsible for a team of interviewers. The supervisor will be assisted by the field editor, who will be in charge of the team in the absence of the supervisor. The specific duties of the supervisor and the field editor are described in detail in the Supervisor's and Editor's Manual.

In addition, the team will include [NUMBER] [biomarker technicians].² These individuals will be responsible for drawing blood from eligible persons for anemia testing [and blood collection for HIV testing]. They will also be responsible for the anthropometric measurements of eligible women, men and children. The supervisor and the field editor will have also received biomarker training so that they may supervise the technicians and assist them as needed. All interviewers will be trained to assist the technicians in taking the anthropometric measurements (height and weight measures) of women age 15-49 years, men age 15-[49] years, and children age 0-5 years.

In the central office there will be a team of regional coordinators responsible for supervising fieldwork teams. These coordinators will ensure regular progress of data collection in the clusters. They will monitor data quality and provide for the regular transfer of completed questionnaires and blood samples to the central office. Data entry staff and computer programmers also will be assigned to the project.

D. Survey Questionnaires

The households that have been scientifically selected to be included in the [COUNTRY] DHS sample will be visited and enumerated using a Household Questionnaire. The Household Questionnaire includes a cover page to identify the household and a form on which all members of the household and visitors are listed. This form is used to record some information about each household member, such as name, sex, age, education, and survival of parents for children under age 18. The Household Questionnaire also collects information on housing characteristics such as type of water source,

 $^{^2}$ Use country-specific term for biomarker technician such as nurse, health technician, health investigator, or biomarker specialist.

sanitation facilities, quality of flooring, ownership of durable goods, and ownership and use of mosquito nets.

The Household Questionnaire permits the interviewer to identify women and men who are eligible to be interviewed with the relevant Individual Questionnaire. Women age 15-49 years and men age 15-[49] years who are members of the household (those that usually live in the household) or visitors (those who do not usually live in the household but who stayed there the previous night) are eligible to be interviewed.

The Household Questionnaire also permits the interviewer to identify women, men, and children who are eligible for anthropometry and anemia testing [and blood collection for HIV testing]. Women age 15-49, men age 15-[49], and children age 0-5 years will be weighed and measured (height or length) to assess their nutritional status. Among these same populations, women, men, and those children over age 6 months are eligible for anemia testing. [In addition, women age 15-49 and men age 15-[49] are eligible for blood collection for HIV testing.]

After all of the eligible women in a household have been identified, you will use the individual Woman's Questionnaire to interview the women you are assigned. The Woman's Questionnaire collects information on the following topics:

- Socio-demographic characteristics
- Reproduction
- Family planning
- Maternal health care and breastfeeding
- Vaccination and health of children
- Children's nutrition
- Marriage and sexual activity
- Fertility preferences
- Husband's background characteristics and woman's employment activity
- HIV/AIDS and other sexually transmitted infections
- Other health issues

Similarly, after all of the eligible men in a household have been identified, you will use the individual Man's Questionnaire to interview the men you are assigned. The Man's Questionnaire collects information on the following topics:

- Socio-demographic characteristics
- Reproduction
- Family planning
- Marriage and sexual activity
- Fertility preferences
- Employment and gender roles
- HIV/AIDS and other sexually transmitted infections
- Other health issues

E. Interviewer's Role

The interviewer occupies the central position in the DHS because he/she collects information from respondents. Therefore, the success of the DHS depends on the quality of each interviewer's work.

In general, the responsibilities of an interviewer include the following:

• Locating the structures and households in the sample, and completing the Household Questionnaire

- Identifying all eligible respondents in those households
- Interviewing all eligible respondents in the households using the individual Woman's or Man's Questionnaire
- Checking completed interviews to be sure that all questions were asked and the responses neatly and legibly recorded
- Returning to households to interview respondents who could not be interviewed during the initial visit.

These tasks will be described in detail throughout this manual. In addition, the Biomarker Field Manual discusses the procedures involved in collecting blood samples from adults and children.

F. Training of Interviewers

Although some people are more adept at interviewing than others, one can become a good interviewer through experience. Your training will consist of a combination of classroom training and practical experience. Before each training session, you should study this manual carefully along with the questionnaire, writing down any questions you have. Ask questions at any time to avoid mistakes during actual interviews. Interviewers can learn a lot from each other by asking questions and talking about situations encountered in practice and actual interview situations.

Each of you will receive a package with the following materials.

- Household Questionnaire
- Individual Questionnaire[s]
- Interviewer's Manual
- Biomarker Field Manual (for those selected for these activities)

Please ensure that you bring these materials each day during the training and to the field during fieldwork.

During the training, the questionnaire sections, questions, and instructions will be discussed in detail. You will see and hear demonstration interviews conducted in front of the class as examples of the interviewing process. You will practice reading the questionnaire aloud to another person several times so that you may become comfortable with reading the questions aloud. You will also be asked to take part in role playing in which you practice by interviewing another trainee.

The training will also include field practice interviewing in which you will actually interview household respondents and eligible women or men. You will be required to check and edit the questionnaires just as you would do in the actual fieldwork assignments.

You will be given tests to see how well you are progressing during your formal training period. At the end of the training course, the interviewers will be selected based on their test results and performance during the field practice.

The training you receive as an interviewer does not end when the formal training period is completed. Each time a supervisor meets with you to discuss your work, your training is being continued. This is particularly important during the first few days of fieldwork. As you run into situations you did not cover in training, it will be helpful to discuss them with your team. Other interviewers may be running into similar problems, so you can all benefit from each other's experiences.

G. Supervision of Interviewers

Training is a continuous process. Observation and supervision throughout the fieldwork are a part of the training and data collection process. Your team supervisor and the field editor will play very important roles in continuing your training and in ensuring the quality of the [COUNTRY] DHS data. They will:

- Spot-check some of the addresses selected for interviewing to be sure that you interviewed the correct households and the correct respondents
- Review each questionnaire to be sure it is complete and consistent
- Observe some of your interviews to ensure that you are asking the questions in the right manner and recording the answers correctly
- Meet with you on a daily basis to discuss performance and give out future work assignments
- Help you resolve any problems that you might have with finding the assigned households, understanding the questionnaire, or dealing with difficult respondents.

H. DHS Regulations

The survey director may terminate the service of any interviewer who is not performing at the level necessary to produce the high-quality data required to make the [COUNTRY] DHS a success.

For the workload to be equally divided and the support equally shared, the following survey regulations have been established and will be strictly enforced:

1. Except for illnesses, any person who is absent from duty during any part of the training or any part of the fieldwork (whether it is a whole day or part of a day) without prior approval from his/her supervisor may be dismissed from the survey.

2. The selection of the survey team members is competitive; it is based on performance, ability, and testing results during the training. Therefore, any person found offering assistance to or receiving assistance from another person during tests will be dismissed from the survey.

3. Throughout the survey training and the fieldwork period, you are representing [IA], an organization of the Government of [COUNTRY]. Your conduct must be professional and your behavior must be congenial in dealing with the public. We must always be aware of the fact that we are only able to do our work with the good will and cooperation of the people we interview. Therefore, any team member who is consistently overly aggressive, abrupt, or disrespectful to the people in the field may be dismissed from the survey team.

4. For the survey to succeed, each team must work closely together, sharing in the difficulties and cooperating and supporting each other. We will attempt to make team assignments in a way that enhances the cooperation and good will of the team. However, any team member who in the judgment of the survey director creates a disruptive influence on the team may be asked to transfer to another team or may be dismissed from the survey.

5. It is critical that the data gathered during the fieldwork be both accurate and valid. To control for inaccurate or invalid data, spot checks will be conducted. Interviewers may be dismissed at any

time during the fieldwork if their performance is not considered adequate for the high quality this survey demands.

6. Vehicles and gasoline are provided for the survey for official use only. Any person using the vehicle for an unauthorized personal reason will be dismissed from the survey.

7. [COUNTRY] DHS data are confidential. **They should not be discussed with anyone other than members of your survey team.** Under no circumstances should confidential information be passed on to third parties. In keeping with this policy, it is also important that you never interview anyone you may know in the survey. Persons breaking these rules, and therefore the confidence placed in them, will be dismissed.

I. Sexual Harassment

Sexual harassment will not be tolerated during the process of conducting a DHS Survey. By sexual harassment, we mean unwelcome sexual advances, requests for sexual favors, and other sexual comments or actions that make the receiver feel offended or intimidated. Sexual harassment may hurt work performance, and in some cases, an individual may feel that they must comply with the unwelcome advances or requests in order to keep their job. Sexual harassment can be committed by a man towards a woman, by a woman towards a man, or between two individuals of the same gender.

To avoid any appearance of sexual harassment, individuals should be careful to avoid unnecessary physical contact and suggestive language and should maintain a professional work climate at all times.

Anyone who feels that he or she has been the target of sexual harassment or who has witnessed an apparent incident of harassment should immediately report the incident to his or her supervisor, or to the survey manager. The implementing agency is required to investigate the claim and keep reports confidential to the extent possible. The implementing agency must take actions to prevent and correct harassing behavior. These actions can include changing workspace, reassigning interviewers or supervisors to different teams and other disciplinary actions. Retaliation against individuals filing complaints of sexual harassment will also trigger disciplinary action.

II. CONDUCTING AN INTERVIEW

Successful interviewing is an art and should not be treated as a mechanical process. Each interview is a new source of information, so make it interesting and pleasant. The art of interviewing develops with practice but there are certain basic principles that are followed by every successful interviewer. In this section you will find a number of general guidelines on how to build rapport with a respondent and conduct a successful interview.

A. Building Rapport with the Respondent

The supervisor will assign an interviewer to make the first contact with each of the households selected for the [COUNTRY] DHS. Any capable member of the household age 15 years or older is a suitable respondent for the household interview. If at least one eligible person is identified in the Household Questionnaire, the interviewer will go on to complete an Individual Questionnaire or pass the interview along to a colleague if they are not the same gender as the respondent.

As an interviewer, your first responsibility is to establish a good rapport with a respondent. At the beginning of an interview, you and the respondent are strangers to each other. The respondent's first impression of you will influence their willingness to cooperate with the survey. Be sure that your manner is friendly as you introduce yourself. Before you start to work in an area, your supervisor will have informed the local leaders, who will in turn inform selected households in the area that you will be coming to interview them. You will also be given a letter and an identification badge that states that you are working with [IA].

1. Make a good first impression.

When you arrive at the household, do your best to make the respondent feel at ease. With a few wellchosen words, you can put the respondent in the right frame of mind for the interview. Open the interview with a smile and greeting such as "good afternoon" and then proceed with your introduction.

2. **Obtain respondent**(s) **consent to be interviewed.**

You must obtain a respondent's informed consent for participation in the survey before you begin an interview. Special statements are included at the beginning of the Household Questionnaire and the Individual Questionnaires. The statements explain the purpose of the survey. They assure a respondent that participation in the survey is completely voluntary and that it is their right to refuse to answer any questions or stop the interview at any point. Be sure to read the informed consent statement exactly as it is written before asking a respondent to participate in a household or individual interview.

3. Always have a positive approach.

Never adopt an apologetic manner, and do not use words such as "Are you too busy?" Such questions invite refusal before you start. Rather, tell the respondent, "I would like to ask you a few questions" or "I would like to talk with you for a few moments."

4. Assure confidentiality of responses.

If the respondent is hesitant about responding to the interview or asks what the data will be used for, explain that the information you collect will remain confidential, no individual names will be used for any purpose, and all information will be grouped together to write a report.

Also, you should never mention other interviews or show completed questionnaires to the supervisor or field editor in front of a respondent or any other person.

5. Answer any questions from the respondent frankly.

Before agreeing to be interviewed, the respondent may ask you some questions about the survey or how he or she was selected to be interviewed. Be direct and pleasant when you answer.

The respondent may also be concerned about the length of the interview. If they ask, tell female respondents that the interview usually takes about 30-60 minutes and tell male respondents that the interview takes about 20 minutes. If the respondent for the Household Questionnaire is a man or woman age 50 or older, you can tell the respondent that the interview usually takes about 15 to 20 minutes, since that person will answer only the Household Questionnaire. Indicate your willingness to return at another time if it is inconvenient for the respondent to answer questions then.

Respondents may ask questions or want to talk further about the topics you bring up during the interview, e.g., about specific family planning methods. It is important not to interrupt the flow of the interview so tell them that you will be happy to answer their questions or to talk further after the interview.

6. Interview the respondent alone.

The presence of a third person during an interview can prevent you from getting frank, honest answers from a respondent. It is, therefore, very important that the individual interview be conducted privately and that all questions be answered by the respondent.

If other people are present, explain to the respondent that some of the questions are private and ask to interview the person in the best place for talking alone. Sometimes asking for privacy will make others more curious, so they will want to listen; you will have to be creative. Establishing privacy from the beginning will allow the respondent to be more attentive to your questions.

If it is impossible to get privacy, you may have to carry out the interview with the other people present. However, in such circumstances, it is important that you remember that:

- If there is more than one eligible respondent in the household, you must not interview one in the presence of the other
- Extra effort should be made to gain privacy if the other person is of the opposite sex, particularly the husband or wife. One way to ensure privacy in this case is to have the husband and wife interviewed simultaneously in two different areas of the household

In all cases where other individuals are present, try to separate yourself and the respondent from the others as much as possible.

B. Tips for Conducting the Interview

1. Be neutral throughout the interview.

Most people are polite and will tend to give answers that they think you want to hear. It is therefore very important that you remain absolutely neutral as you ask the questions. Never, either by the expression on your face or by the tone of your voice, allow the respondent to think that he/she has given the "right" or "wrong" answer to the question. Never appear to approve or disapprove of any of the respondent's replies.

The questions are all carefully worded to be neutral. They do not suggest that one answer is more likely or preferable to another answer. If you fail to read the complete question, you may destroy that neutrality. For example, the following is a question in the DHS: "Would you like to have another child or would you prefer not to have any more children?" It is a neutral question. However, if you only ask the first part—"would you like to have another child?"—you are more likely to get a "YES" answer. This is what we call a "leading question." That is why it is important to read the whole question as it is written.

If the respondent gives an ambiguous answer, try to probe in a neutral way, asking questions such as the following:

- "Can you explain a little more?"
- "I did not quite hear you; could you please tell me again?"
- "There is no hurry. Take a moment to think about it."

2. Never suggest answers to the respondent.

If a respondent's answer is not relevant to a question, do not prompt him/her by saying something like "I suppose you mean that. . . Is that right?" In many cases, he/she will agree with your interpretation of his/her answer, even when that is not what he/she meant. Rather, you should probe in such a manner that the respondent himself/herself comes up with the relevant answer. You should never read out the list of coded answers to the respondent, even if he/she has trouble answering.

3. Do not change the wording or sequence of questions.

The wording of the questions and their sequence in the questionnaire must be maintained. If the respondent has not understood the question, you should repeat the question slowly and clearly. If there is still a problem, you may reword the question, being careful not to alter the meaning of the original question. Provide only the minimum information required to get an appropriate response.

4. Handle hesitant respondents tactfully.

There will be situations where the respondent simply says, "I don't know," gives an irrelevant answer, acts very bored or detached, or contradicts something they have already said. In these cases, you must try to re-interest them in the conversation. For example, if you sense that they are shy or afraid, try to remove their shyness or fear before asking the next question. Spend a few moments talking about things unrelated to the interview (for example, their town or village, the weather, their daily activities, etc.).

If the respondent is giving irrelevant or elaborate answers, do not stop them abruptly or rudely, but listen to what they have to say. Then try to steer them gently back to the original question. A good atmosphere must be maintained throughout the interview. The best atmosphere for an interview is one in which the respondent sees the interviewer as a friendly, sympathetic, and responsive person who does not intimidate them and to whom they can say anything without feeling shy or embarrassed. As indicated earlier, a major problem in gaining the respondent's confidence may be one of privacy. This problem can be prevented if you are able to obtain a private area in which to conduct the interview.

If the respondent is reluctant or unwilling to answer a question, explain once again that the same question is being asked of women or men all over [COUNTRY] and that the answers will all be merged together. If the respondent is still reluctant, simply write REFUSED next to the question and proceed as if nothing had happened. Remember, the respondent cannot be forced to give an answer.

5. Do not form expectations.

You must not form expectations of the ability and knowledge of the respondent. For example, do not assume women and men from rural areas or those who are less educated or illiterate do not know about family planning or various family planning methods.

6. Do not hurry the interview.

Ask the questions slowly to ensure the respondent understands what is being asked. After you have asked a question, pause and give the respondent time to think. If the respondent feels hurried or is not allowed to formulate their own opinion, they may respond with "I don't know" or give an inaccurate answer. If you feel the respondent is answering without thinking just to speed up the interview, say to the respondent, "There is no hurry. Your opinion is very important, so consider your answers carefully."

C. Language of the Interview

The questionnaires for the [COUNTRY] DHS have been translated into [COUNTRY LANGUAGE(S) in which interviewing will take place]. One of the first things you will do when you approach a household to do an interview is to establish the language or languages that are spoken there. We will be arranging the field teams in such a way that you will be working in an area in which your language is spoken, so there should be few cases in which respondents do not speak your language. In such cases you might be able to find another language that both of you speak and you will be able to conduct the interview in that language.

However, in some cases, it will not be possible for you to find a language which both you and the respondent speak. In this case, try to find out if the respondent speaks a language which another member of your team or the team supervisor speaks. If so, tell your supervisor so that he or she can arrange for that person to conduct the interview.

If at all possible, try to avoid using interpreters since this not only jeopardizes the quality of the interview but also will mean that the interview will take more time to conduct. However, if the respondent does not speak a language which any of your team members speak, you will need to rely on a third person to translate for you. Since the interview involves some sensitive topics, it is best if you can find another woman to act as an interpreter if you are conducting the woman's interview. You should not use the respondent's husband as an interpreter under any circumstances. Children are also unsuitable interpreters.

We will be practicing interviews in the local languages during training. However, there may be times when you will have to modify the wording of the questions to fit local dialects and culture. It is very important not to change the meaning of the question when you rephrase it or interpret it into another language.

III. FIELDWORK PROCEDURES

Fieldwork for the [COUNTRY] DHS will proceed according to a timetable, and the survey will be successful only if each member of the interviewing team understands and follows correct field procedures. The following sections review these procedures and describe the proper procedures for receiving work assignments and keeping records of selected households.

A. Preparatory Activities and Assignment Sheets

1. Interviewer's Assignment Sheets

Each morning, your supervisor or field editor will brief you on your day's work and explain how to locate the households assigned to you. When they assign households to you, you should write the identification information on the Interviewer's Assignment Sheet (see Figure 1). The identifying information such as the household number, structure number or address, name of the head of the household and whether or not the household is selected for male interview will be written in Columns (1) through (4).

Columns (5) through (17) of the Interviewer's Assignment Sheet serve as a summary of the results of your work in the field for each household. At the end of the day, you will be responsible for recording in these columns the final outcome for all household visits and individual interviews you conducted.

When you receive your work assignment, review it and ask any questions you might have. Remember that your supervisor will not always be available to answer questions when the work begins. You should be sure that:

- Columns (1) through (4) of your Interviewer's Assignment Sheet are complete and that they contain all the information you will need to identify the selected households
- You have a Household Questionnaire for each household you are assigned
- You fill in the identification information on the cover page of each Household Questionnaire
- You know the location of the selected households you are to interview, and have sufficient materials (maps, written directions, etc.) to find them
- You understand any special instructions from your supervisor about contacting the households you are assigned
- You have several blank Individual and Biomarker questionnaires.

After completing a household interview, you will record the following information from the Household Questionnaire in the appropriate columns in the Assignment Sheet:

- Column (5): final result of the household interview (from the cover page)
- Columns (9) and (10): number of eligible women and their line numbers
- Columns (13) and (14): number of eligible men and their line numbers

If a household is selected for female interview only with no blood collection, leave Columns (6)-(8), Column (12), and Columns (13)-(16) blank for that household.

FIGURE 1: [YEAR, COUNTRY] DHS INTERVIEWER'S ASSIGNMENT SHEET Page_____ of _____pages

CLUSTER NUMBER			INTERVIEWE NAME	R		INTERVIEV NUMBER	VER			NO OF RE ELIGIBLE HIV TEST	SPONDENT FOR	S		COUNT OF BLOOD SAMPLES		
		HOUSEHOLDS				CHILDREN			WOM	IEN			МЕ	N		
DHS HOUSE- HOLD NUMBER	STRUC- TURE NUMBER OR ADDRESS	NAME OF HOUSEHOLD HEAD	HOUSE- HOLD SELECTED FOR MALE SURVEY	INTER- VIEW FINAL RESULT	TOTAL ELIGIBLE CHILDREN 6-71 MONTHS	LINE NUMBER OF ELIGIBLE CHILD	TESTED FOR ANEMIA	TOTAL ELIGIBLE WOMEN	LINE NUMBER OF ELIGIBLE WOMAN	INTER- VIEW FINAL RESULT	BLOOD SAMPLE TAKEN FOR HIV TEST	TOTAL ELIGIBLE MEN	LINE NUMBER OF ELIGIBLE MAN	INTER- VIEW FINAL RESULT	BLOOD SAMPLE TAKEN FOR HIV TEST	NOTES
(1)	(2)	(3)	(4)	(5) *	(6)	(7)	(8)	(9)	(10)	(11) **	(12)	(13)	(14)	(15) **	(16)	(17)
			Y N				YNYNYNYN				Y N Y N Y N Y N				YNYNYNYN	
							Y N				Y N				Y N	
			Y N				Y N				Y N				Y N	
							Y N Y N				Y N Y N				Y N Y N	
							Y N Y N				Y N Y N				Y N Y N	
							Y N				Y N				Y N	
			Y N				Y N				Y N				Y N	
							Y N				Y N				Y N	
							Y N				Y N				Y N	
			Y N				Y N Y N				Y N Y N				Y N Y N	
							Y N Y N				Y N Y N				Y N Y N	
							Y N				Y N				Y N	
			Y N				Y N				Y N				Y N	
			Y N				Y N				Y N				Y N	
							Y N				Y N				Y N	
		*	CODES FOR CO	OLUMN (5)							** COD	ES FOR COL	UMNS (11) A	ND (15)		
	IEMBER AT HO HH ABSENT FO NED	DME/NO COMPE ⁻ DR EXTENDED P		DENT	6 DWELLING NOT A DW 7 DWELLING 8 DWELLING 9 OTHER	ELLING DESTROYE	D			1 COMPLE 2 NOT AT 3 POSTPC 4 REFUSE	HOME NED		5 PARTLY 6 INCAPAC 7 OTHER	COMPLETED)	
TOTAL NUI HOUSEHO QUESTION	LD		TOTAL NUI WOMAN'S QUESTION			MAN	AL NUMBER				OF CHILDR FOR ANEM			UMBER OF		

[COLUMNS (6)-(8), (12) AND (16) RELATE TO BLOOD COLLECTION. THE INTERVIEWERS ASSIGNMENT SHEET SHOULD BE ADAPTED TO THE SET OF BIOMARKERS BEING COLLECTED IN THE SURVEY. NOTE THAT WHEN COLUMNS (6)-(8) ARE USED, THEY APPLY TO CHILDREN ELIGIBLE TO BE TESTED FOR ANEMIA, THAT IS, CHILDREN 6 TO 71 MONTHS OF AGE RATHER THAN CHILDREN 0 TO 71 MONTHS WHO ARE ELIGIBLE FOR ANTHROPOMETRY.]

The next step is to fill in the identification information on the cover page of the Individual Questionnaire for each eligible respondent identified in the Household Schedule and recorded in Columns (10) and (14) on the Assignment Sheet.

During the fieldwork in a cluster, it is important that, for each household you are assigned, you keep the Household and all Individual Questionnaires together. Always place the Woman's Questionnaire(s) inside the Household Questionnaire in ascending order by line number. Put the Man's Questionnaires after the Woman's Questionnaires.

2. Making callbacks

Because each household has been carefully selected, you must make every effort to conduct interviews with the individuals who are identified as eligible in that household. Sometimes a household member will not be available at the time you first visit. You need to make at least 3 visits on three separate times of the day or days when trying to obtain an individual interview to maximize the possibility of successfully completing the individual interview.

At the beginning of each day, you should examine the cover pages of your questionnaires to see if you made any appointments for revisiting a household or eligible respondent. If no appointments were made, make your callbacks to a respondent at a different time of day than the earlier visits; for example, if the initial visits were made in the early afternoon, you should try to arrange your schedule so you make a call back in the morning or late afternoon. Scheduling callbacks at different times is important in reducing the rate of non-response (i.e., the number of cases in which you fail to contact a household or complete an individual interview).

You will return the household questionnaire and any questionnaires for eligible respondents to your team supervisor or editor as soon as you have completed work in a household. Before returning the questionnaires, be sure to record information on the result of the interviewing processing in the household on the Interviewer's Assignment Sheet:

- Column (11): final result of the interview with an eligible woman (from the cover page of the Woman's Questionnaire)
- Column (15): final result of the interview with an eligible man (from the cover page of the Man's Questionnaire)
- Column (17): any observation about the effort to interview a household or respondent that may be helpful to your team supervisor or editor, e.g., the reason the interview could not be completed or the time you expect to callback to get an interview.

There are several boxes on the Interviewer's Assignment Sheet to record totals. After completing work in the cluster, fill in the boxes on the first page with the totals for the whole cluster. Leave these boxes blank on the subsequent sheets for that cluster.

It is important that you fill in the visit record on the Interviewer's Assignment Sheet accurately since this form provides a summary of all eligible respondents in the [COUNTRY] DHS sample. These forms will be returned to the central office for review after completion of interviewing and will be used to check that there are questionnaires for all eligible respondents.

3. Keeping questionnaires confidential

You are responsible for seeing that the questionnaires are kept confidential. Do not share the results with other interviewers. You should never interview a household in which you know one or more of the members, even if they are only casual acquaintances. If you are assigned to a household in which you know a person even if that person is not eligible for interview, you should notify your supervisor so he can assign that household to another interviewer. You should not attempt to see the completed questionnaires for that household nor discuss the interview results with your colleagues.

4. Supplies and documents needed for fieldwork

Before starting fieldwork each morning, verify that you have everything you need for the day's work. Some necessary supplies include:

- Interviewer's Assignment Sheet
- A sufficient number of questionnaires
- Interviewer's Manual
- Identification badge
- Something hard to write on
- Blue ink pens
- A bag to carry questionnaires and materials

B. Contacting Households and Eligible Respondents

1. Locating sample households

In recent months, household listing teams visited each of the selected sample clusters to:

- 1) prepare up-to-date maps to indicate the location of structures;
- 2) record address information for each structure or describe their location (for areas lacking street names or numbers on structures);
- 3) write numbers on structures; and
- 4) make a list of the names of the heads of households in all of the structures.

A <u>structure</u> is a freestanding building, for a residential or commercial purpose. It may have one or more rooms in which people live; it may be an apartment building, a house, or a thatched hut, for instance.

Within a structure, there may be one or more <u>dwelling</u> (or housing) units. A *dwelling unit* is a room or group of rooms occupied by one or more households. It may be distinguished from the next dwelling unit by a separate entrance. For instance, there would be one dwelling unit in a thatched hut, but there may be 50 dwelling units in an apartment building or five dwelling units in a compound.

Within a dwelling unit, there may be one or more <u>households</u>. By definition, a *household* consists of a person or group of persons, related or unrelated, who live together in the same dwelling unit, who acknowledge one adult male or female as the head of household, who share the same living arrangements, and are considered as one unit. In some cases one may find a group of people living together in the same house, but each person has separate eating arrangements; they should be counted as separate one-person households. Collective living arrangements such as hostels, army camps, boarding schools, or prisons are not considered as households in the DHS.

Specific households have been selected to be interviewed, and you should not have any trouble in locating the households assigned to you if you use the structure number and the name of the head of the household to guide you. The structure number is usually written above the door of the house, but

sometimes it may be on the wall. Although the supervisor of your team will be with you in the field, it is important that you also know how to locate the structures in the sample by using the sketch map.

2. Problems in contacting a household

In some cases you will have problems locating the households that were selected because the people may have moved or the listing teams may have made an error. Here are examples of some problems you may find and how to solve them:

a) <u>The household has moved away and a new one is now living in the same dwelling</u>. In this case, interview the new household.

b) <u>The structure number and the name of the household head do not match with what you find in the field</u>. If you have located the correct dwelling, you should consider the household that is living in the dwelling as the selected household.

Example: You are assigned a household headed by Thomas Smith that is listed as living in structure number DHS-004. But when you go to DHS-004, the household living there is headed by Michael Jones. After checking that you have not made a mistake about the structure or dwelling unit, you would interview the household headed by Michael Jones.

c) <u>The household selected does not live in the structure that was listed</u>. If there is a discrepancy between the structure number and the name of the household head, interview whoever is living in the structure assigned to you.

Example: You are assigned a household headed by Robert Stevens located in DHS-007, and you find that the Stevens household actually lives in structure DHS-028, interview the household living in DHS-007.

d) <u>The listing shows only one household in the dwelling, but two or more households are living there now</u>. When the listing shows only one household and you find two households, interview both households. Make a note on the cover page of the household that was not on the listing. Your supervisor will assign this household a number, which you should enter on the questionnaire.

If the listing shows two households, only one of which was selected, and you find three households there now, only interview the one that had been selected and ignore the other two.

e) <u>The head of the household has changed</u>. In some cases, the person listed as the household head may have moved away or died since the listing. Interview the household that is living there.

f) <u>The house is all closed up and the neighbors say the people are on the farm (or away visiting, etc.) and will be back in several days or weeks</u>. Enter Code '3' (ENTIRE HOUSEHOLD ABSENT FOR EXTENDED PERIOD). The house should be revisited at least two more times to make sure that the household members have not returned.

g) <u>The house is all closed up and the neighbors say that no one lives there; the household has</u> <u>moved away permanently</u>. Enter Code '6' (DWELLING VACANT OR ADDRESS NOT A DWELLING).

h) <u>A household is supposed to live in a structure that when visited is found to be a shop and no one lives there</u>. Check very carefully to see whether anyone is living there. If not, enter Code '6' (DWELLING VACANT OR ADDRESS NOT A DWELLING).

i) <u>A selected structure is not found in the cluster, and residents tell you it was destroyed in a recent fire</u>. Enter Code '7' (DWELLING DESTROYED).

j) <u>No one is home and neighbors tell you the family has gone to the market</u>. Enter Code '2' (NO HOUSEHOLD MEMBER AT HOME OR NO COMPETENT RESPONDENT AT HOME AT TIME OF VISIT), and return to the household at a time when the family will be back.

Discuss with your supervisor any problems you have in locating the households that you are assigned to interview. Remember that the usefulness of the DHS sample in representing the entire country depends on the interviewers locating and visiting all the households they are assigned.

3. Identifying eligible respondents

To be "eligible" means to "qualify" for something. An eligible respondent is someone who is qualified to be included in our survey. You will use the Household Questionnaire to identify who is eligible to be interviewed with the Individual Questionnaire.

All women age 15-49 and men 15-[49] in selected households who are either members of the household or visitors who stayed in the household the night before the day you are conducting the interview are considered eligible in the [COUNTRY] DHS. It is very important that you do not miss an eligible respondent when you fill in the Household Schedule.

In certain cases, you may find it difficult to decide whether or not a respondent is eligible. Use these examples as a guide:

Example(s): A visitor who spent the previous night in the house but is away at the market when you arrive is eligible. You must make callbacks to interview him.

A woman is a usual resident but she spent the previous night away at her sister's house. She should be counted as a member of the household on the Household Schedule and is eligible to be interviewed.

A young woman is away at the university and only returns for very short visits. She is not a usual resident of the household.

You must complete the cover page of an Individual Questionnaire for each eligible respondent that you identify in the household before starting the interview. If you cannot finish the interview for whatever reason, write the reason on the cover page. Take care to note any information that may be useful when you contact the person later.

In some households, there will be no eligible respondents (i.e., there will be no usual household members or visitors of eligible age). For these households, you will have a completed Household Questionnaire, with no accompanying Individual Questionnaire.

4. Problems in obtaining individual interviews

You may experience the following types of problems in obtaining an interview with an eligible respondent:

a) <u>Eligible respondent not available</u>. If the eligible respondent is not at home when you visit, enter Code '2' (NOT AT HOME) as the result for the visit on the cover page and ask a neighbor or family member when the respondent will return. You should contact the household at least three times, trying to make each visit at a different time of day. Under no circumstances is it acceptable to conduct all three visits on the same day and then stop attempting to contact the respondent.

b) <u>Respondent refuses to be interviewed</u>. The respondent's availability and willingness to be interviewed will depend in large part on the initial impression you make when you meet them.

Introduce yourself and explain the purpose of the visit. Read the introduction printed on the Individual Questionnaire. You may emphasize the confidentiality of the information the respondent provides, and/or the short duration of the interview. If the respondent is unwilling to be interviewed, it may be that the present time is inconvenient. Ask whether another time would be more convenient and make an appointment. If the individual still refuses to be interviewed, enter Code '4' (REFUSED) as the result for the visit on the cover page and report it to your supervisor.

c) <u>Interview not completed</u>. A respondent may be called away during the interview or they may not want to answer all the questions at the time you visit them. If an interview is incomplete for any reason, you should arrange an appointment to see the respondent again as soon as possible to obtain the missing information. Be sure that you record on the cover page of the questionnaire that the interview is incomplete by entering Code '5' (PARTLY COMPLETED) and indicate the time you agreed on for a revisit; you should also report the problem to your supervisor.

d) <u>Respondent incapacitated</u>. There may be cases in which you cannot interview a person because they are too sick, because they are mentally unable to understand your questions, or because they are deaf, etc. In these cases, record Code '6' (INCAPACITATED) on the cover page of the questionnaire and on your Assignment Sheet.

C. Checking Completed Questionnaires

It is the responsibility of the interviewer to review each questionnaire when the interview is finished. This review should be done before you leave the household so that you can be sure every appropriate question was asked, that all answers are clear and reasonable, and that your handwriting is legible. Also check that you have followed the skip instructions correctly. You may be able to make minor corrections yourself, but in many cases you will need to talk further with the respondent. Simply explain to the respondent that you made an error and ask the question(s) again.

Do not recopy questionnaires. As long as the answers are clear and readable, it is not necessary that the questionnaire itself be neat. Every time you transcribe the answers to a new questionnaire, you increase the chance of an error. For this reason you are not allowed to use work sheets to collect information. Record ALL information on the questionnaires provided. Any calculations you make should be written in the margins or on the back of the questionnaires.

Anything out of the ordinary should be explained either in the margins near the relevant question or in the comments section at the end. These comments are very helpful to the supervisor and field editor in checking questionnaires. Comments are also read in the office and used to resolve problems encountered during data entry.

D. Returning Work Assignments

At the end of fieldwork each day, check that you have filled out the cover page of a Household Questionnaire for each household assigned to you, whether or not you managed to complete an interview. Check also that you have completed the cover page of the Individual Questionnaire for each respondent identified, whether you were able to interview them or not. For all of the interviews that you have completed write the final result on the Interviewer Assignment Sheet and make any notes in Column (17) that may be of help to the Supervisor and Editor, such as any problems you experienced in locating a household or completing a Household Questionnaire or in conducting an interview with an eligible respondent. For difficult cases, at least three visits will be made to a household during the DHS in an effort to obtain a completed interview.

E. Data Quality

It is the responsibility of the field editor to review both the Household Questionnaires and the Individual Questionnaires from a sample cluster while the interviewing team is still in the cluster. The editing rules are explained in detail in the Supervisor's/Editor's Manual. It is especially important for the field editor to conduct thorough edits of questionnaires at the initial stages of fieldwork. The supervisor should assist in editing questionnaires during the first few weeks of fieldwork. The field editor will discuss with each interviewer the errors found in the collection of data. It may sometimes be necessary to send an interviewer back to a respondent in order to correct some errors.

IV. GENERAL PROCEDURES FOR COMPLETING THE QUESTIONNAIRE

To collect the information needed by the [COUNTRY] DHS, you must understand how to ask each question, what information the question is attempting to collect, and how to handle problems that might arise during the interview. You must also know how to correctly record the answers the respondent gives and how to follow special instructions in the questionnaire. This part of the training manual is designed to familiarize you with the [COUNTRY] DHS questionnaire.

A. Asking Questions

It is very important that you ask each question exactly as it is written in the questionnaire. When you are asking a question, speak slowly and clearly so that the respondent will have no difficulty hearing or understanding the question. At times you may need to repeat the question to be sure the respondent understands it. In those cases, do not change the wording of the question but repeat it exactly as it is written.

If, after you have repeated a question, the respondent still does not understand it, you may have to restate the question. Be very careful when you change the wording, however, that you do not alter the meaning of the original question.

In some cases, you may have to ask additional questions to obtain a complete answer from a respondent (we call this 'probing'). If you do this, you must be careful that your probes are "neutral" and that they do not suggest an answer to the respondent. Probing requires both tact and skill, and it will be one of the most challenging aspects of your work as a [COUNTRY] DHS interviewer.

You will notice that some questions contain one or more words in parentheses. As shown below, the presence of parentheses indicates that a sentence needs to be adapted to fit the respondent's specific situation.

1. Parentheses that indicate a choice must be made:

Example:

birthday? AGE IN COMPLETED YEARS

The question above is asked to female respondents. How you phrase the question – that is, which word in parentheses you choose to insert into the sentence – will depend on whether the respondent is married or is unmarried but lives with a man as if married. If the woman is married, you would ask "How old was your husband on his last birthday?" If the woman was unmarried but lives with a man, you would ask "How old was your partner on his last birthday?"

2. Parentheses that indicate a substitution must be made:

Example:

427	Was (NAME) w eighed at birth?	YES 1 NO 27
		(SKIP TO 429) ← DON'T KNOW [®] 8–

Notice that the word in parentheses is in all in capital letters. As you will learn about later (see Section D below), words in all-caps are instructions to interviewers that are not meant to be read out loud. Instead, in this example, substitute in the name of the individual the question is being asked about. For instance, if you are asking about the weight of a woman's son named Barack, ask "Was Barack weighed at birth?"

3. Parentheses that indicate an additional word may be needed:

Example:

804	Now I have some questions about the future. Would you like to have (a/another) child, or would you prefer not to have any (more) children?	HA VE (A/ANOTHER) CHILD
-----	--	-------------------------

The way the respondent has answered a prior question can affect the way you will ask later questions. If you had learned that the respondent did not have any children you would then ask in Q. 804 "Now I have some questions about the future. Would you like to have a child, or would you prefer not to have any children?" If you had learned that the respondent already had children, you would instead ask in Q. 804 "Now I have some questions about the future. Would you like to have another child, or would you prefer not to have any children respondent already had children, you would instead ask in Q. 804 "Now I have some questions about the future. Would you like to have another child, or would you prefer not to have any more children?"

B. Recording Responses

In the [COUNTRY] DHS, all interviewers will use pens with blue ink to complete all questionnaires. Supervisors and field editors will do all their work using pens with red ink. Never use a pencil to complete the survey questionnaire.

There are three types of questions in the [COUNTRY] DHS questionnaire: 1) questions that have precoded responses; 2) questions that do not have precoded responses, i.e., that are "open-ended"; and 3) filters.

1. Questions with precoded responses

For some questions, we can predict the types of answers a respondent will give. The responses to these questions are listed in the questionnaire. To record a respondent's answer, you merely circle the number (code) that corresponds to the reply. Make sure that each circle surrounds only a single number.

Example:

107	Have you ever attended school?	$\begin{array}{c} \text{YES} & \dots & \stackrel{\text{P}}{2} \\ \text{NO} & \dots & \stackrel{\text{P}}{2} \end{array} \rightarrow 111 \end{array}$
-----	--------------------------------	--

In some cases, precoded responses will include 'OTHER'. The OTHER code should be circled only when the respondent's answer is different from any of the precoded responses listed for the question. Before using the OTHER code, you should make sure the answer does not fit in any of the specified categories. When you circle the OTHER code for a particular question you must <u>always</u> write the respondent's answer in the space provided. If you need more room, use the margins or the comments section at the end. If you use the comments section, write, "see note in comments section" next to that question.

Example:

241	Is this time just before her period begins, during her period, right after her period has ended, or halfw ay betw een tw o periods?	JUST BEFORE HER PERIOD BEGINS 1 DURING HER PERIOD 2 RIGHT AFTER HER PERIOD HAS ENDED 3 HALFWAY BETWEEN TWO PERIODS 4
		OTHER Full moon 6 (SPECIFY) DON'T KNOW 8

2. Recording responses that are not precoded

The answers to some questions are not precoded but require that you write the respondent's answer in the space provided.

Recording numbers or dates in boxes. In some questions, you will record a number or date in the boxes provided. There are two ways this is done:

• **Boxes preceded by codes**. Whenever the boxes are preceded by codes, you will fill in the boxes in one row only. You must first circle the code that identifies the row you have chosen and then fill in the response in the boxes only for that row.

Example: If the respondent says her last period started three days ago, circle Code '1' for DAYS AGO and write the response in the boxes next to the '1'.

239	When did your last menstrual period start?	DAYSAGO
		WEEKS AGO
		MONTHS AGO *3
	(DATE, IF GIVEN)	YEARS AGO
		IN MENOPAUSE/ HAS HAD HYSTERECTOMY
		BEFORE LAST BIRTH
		NEVER MENSTRUATED

• **Boxes without preceding codes**. Whenever boxes are present without codes in front of them, you must enter information in all of the boxes.

Example: For a child born on 5 February 2011, you must record the day, month, and year.

215	215					
In w hat day, month, and year w as (NAME) born?						
[DAY 0 5					
MO	NTH	0	2			
2	0	1	1			
	YEAR					

When a response has fewer digits than the number of boxes provided, you should fill in leading zeroes. For example, a response of '5' is recorded '05' in two boxes, or if three boxes had been provided, you would record '005'.

Recording the answer exactly as given. There are questions where you must write down the response in the respondent's own words. Try to record those answers exactly as they are given; if you need to shorten a lengthy description, be careful to keep the meaning accurate, and if necessary, write a note on the bottom or side of the page to explain.

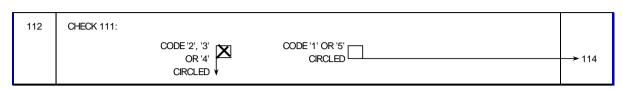
Example:

913	What is your occupation? That is, w hat kind of w ork do you mainly do?	Selling fruit in	
-----	---	------------------	--

3. Marking filters

Filters require you to look back to the answer to a previous question and then mark an 'X' in the appropriate box. (See Section D.2 for description of filters.)

Example:



C. Correcting Mistakes

It is very important that you record all answers neatly. For precoded responses, be sure that you circle the code for the correct response carefully. For open ended responses, the reply should be written legibly so that it can be easily read. If you made a mistake in entering a respondent's answer or she changes her reply, be sure that you cross out the incorrect response and enter the right answer. Do not erase an answer. Just put two lines through the incorrect response.

Here is how to correct a mistake:

Example:

1001	Now I would like to talk about something else. Have you ever heard of HIV or AIDS?	YES
------	--	-----

Remember that if you are not careful to cross out mistakes neatly, it may not be possible to determine the correct answer when the data are entered later into the computer.

D. Following Instructions

Throughout the [COUNTRY] DHS questionnaire, instructions for the interviewer are printed in all CAPITAL LETTERS, whereas questions to be asked of the respondent are printed in small letters. You should pay particular attention to the <u>skip</u> and <u>filter</u> instructions that appear throughout the questionnaire.

1. Skip instructions

It is very important not to ask a respondent any questions that are not relevant to his or her situation. For example, a woman who is not pregnant should not be asked for how many months she has been pregnant. In cases where a particular response makes subsequent questions irrelevant, an instruction is written in the questionnaire directing you to skip to the next appropriate question. It is important that you carefully follow skip instructions.

Example: In Q. 303, notice that if you circled Code '2' you would skip to Q. 312. Q. 304 is about the methods of contraception the woman is currently using and is only asked of women who responded 'YES' to Q. 303.

303	Are you or your partner currently doing something or using any method to delay or avoid getting pregnant?	YES	→ 312
-----	---	-----	-------

2. Filters

To ensure the proper flow of the questionnaire, you will sometimes be directed to check a respondent's answer to an earlier question, indicate what the response was by marking a box, and then follow various skip instructions. Questions of this type are called "filters"; they are used to prevent a respondent from being asked irrelevant, and perhaps embarrassing or upsetting, questions.

For filter questions, it is important that you follow the instructions that ask you to check back to an earlier question. Do not rely on your memory. Remember that you do not need to ask the respondent the same question a second time. Check back and mark an 'X' in the appropriate box in the filter, then follow the skip instructions.

Example:

302	CHECK 226:	
	NOT PREGNA OR UNSL	→ 312

V. HOUSEHOLD QUESTIONNAIRE

The purpose of the Household Questionnaire is to provide information on general characteristics of the population and their households. You will use it to identify women who are eligible to be interviewed with the Woman's Questionnaire, and men who are eligible to be interviewed with the Man's Questionnaire.

A. Identification of Household on the Cover Page

<u>Before</u> you go to a selected household, fill in the identification information in the box at the top of the cover page. The identification information is obtained from the sample household listing and will be given to you by your supervisor.

The following are key points in completing the identification section³:

- Write the name of the place or locality in which you are working.
- Write the name of the head of the household that you are to interview.
- Record the Cluster number and Household number in the boxes to the right of those lines.

You will fill in the rest of the cover page after you have conducted the interview. See the instructions in Section C (RETURN TO COVER PAGE) below.

B. Completing the Household Questionnaire

To complete the Household Questionnaire, you will need to find a suitable respondent. Any adult member of the household who is capable of providing information needed to fill in the Household Questionnaire can serve as the respondent. If an adult is not available, do <u>not</u> interview a young child; instead, go on to the next household, and call back at the first household later.

Generally you will ask a single individual in the household for the information you will need to complete the household questionnaire. However, as appropriate, you may need to consult other members of the household for specific information.

INFORMED CONSENT

After introducing yourself, you must seek the respondent's consent for participation in the survey. Read the informed consent statement exactly as it is written. This statement explains the purpose of the survey. It assures the respondent his or her participation in the survey is completely voluntary and that he or she can refuse to answer any questions or stop the interview at any point.

After reading the statement, **you** (not the respondent) must sign in the space provided to affirm that you have read the statement to the respondent.

If the respondent does not agree to be interviewed, circle '2', thank the respondent, and end the interview. Then write '5' (REFUSED) as the result on the cover page.

 $^{^{3}}$ Certain data collection activities (e.g., male interviews or biomarker collection) may be limited to a subsample of households. In those surveys, the instructions for completing the identification section of the household questionnaire should be expanded to reflect the recording information on whether the specific household is included in a subsample.

Q. 100: TIME

Record the time of the day you start the household interview using the 24-hour system. If the hour or minutes are less than 10, put a zero in the first box.

	HOUR	0	9	
Half past nine in the morning is:	MINUTES	3	0	
	HOUR	1	6	
Four-thirty in the afternoon is:	MINUTES	3	0	

HOUSEHOLD SCHEDULE (Qs. 1-20)

Be sure to read the introductory sentence to inform the respondent that you are interested in getting information about all usual household members and any other persons who stayed in the household the night before the interview.

Column 1: LINE NUMBER

In Column 1, each row of the household schedule is assigned a unique number. This number is referred to as the 'Line Number'. It is used to identify the person listed on that row and to link all information collected later in the household and individual interviews to that person.

Column 2: USUAL RESIDENTS AND VISITORS

The first step in completing the household schedule is to request a list of all persons who usually live in the household and any visitors. To get a correct listing, you will have to know what we mean by a member of the household and what we mean by a visitor:

- <u>Member of the household</u>. A household may be one person or a group of persons who usually live and eat together. This is not the same as a family. A family includes only people who are related, but a household includes any people who live together, whether or not they are related. For example, three unrelated men who live and cook meals together would not be considered one family, but they would be considered to be members of the same household.
- <u>Visitor</u>. A visitor is someone who is not a usual member of the household but who stayed in the household the night before the day you are conducting the interview. If an individual stayed in the household the previous night, he or she should be listed on the Household Schedule.

Sometimes, it is not easy to know whom to include in the household and whom to leave out. Here are some examples:

- A woman lists her husband as head of the household, but he lives somewhere else. If he does not usually live in the household you are interviewing, and he did not sleep there the previous night, he should not be included in the listing.
- Sometimes, people eat in one household and sleep in another. Consider the person to be a member of the household where he or she sleeps.

- A person living alone is a household.
- A servant is a member of the household if he or she usually lives in the household.

Anyone included in the household listing has to be either a usual resident of that household—Column 5 is YES—or has to have spent the previous night in the household—Column 6 is YES.

As your respondent lists the names, write them down, one in each row in Column 2 of the table, **beginning with the household head**. The person who is identified as the head of the household has to be someone who usually lives in the household. This person may be acknowledged as the head on the basis of age (older), sex (generally, but not necessarily, male), economic status (main provider), or some other reason. It is up to the respondent to define who heads the household. There generally should not be a problem with this. If the person responding to the household interview is not the head of household then you may record this person on the second line.

If the last name is the same for several people, you can use abbreviations or ditto marks:

Example:	01	David J	ones [substitute local names]
	02	Mary	"
	03	Peter	"

After entering a name, the relationship of that person to the head of the household and the sex should be recorded in Columns 3 and 4 *before* going on to record the name of the next person.

Column 3: RELATIONSHIP

Record how the person listed is related to the head of the household. Use the codes at the bottom of the page. If the respondent is not the head of the household, make sure that you record the relationship of each person to the household head, not the relationship to the respondent.

Example: if the respondent is the wife of the head of the household and she says that Simon is her brother, then Simon should be coded as Code 09 (OTHER RELATIVE) <u>not</u> Code 08 (BROTHER OR SISTER), because Simon is a brother-in-law of the head of the household.

If the head of the household is married to a woman who has a child from a previous marriage, that child's relationship to the head of the household should be coded as Code 10 (ADOPTED/FOSTER/STEPCHILD).

Column 4: SEX

Always confirm the sex of a person before recording it in Column 4 since there are many names that may be given to either a male or female.

When you have written all the names, you want to be certain you have included everyone who should be listed before continuing with the rest of the questionnaire. To do this, ask questions 2A-2C at the end of the Household Schedule. If the answer to any is YES, add those persons' names to the list.

After completing Columns 2 through 4 for all household residents and any visitors, start with the person listed on Line 01 and move <u>across</u> the page, asking each appropriate question in Columns 5 through 20. When you have completed the information for the person on Line 01, move to the person listed on Line 02, etc.

Columns 5 and 6: RESIDENCE

In Column 5, record information on the person's <u>usual</u> residence. A usual member of the household may or may not have slept in the household the night before the interview. However, a visitor must always have stayed in the household the night before the interview.

If after asking these residence questions you learn that the person does not usually live in the household—Column 5 is NO—and did not sleep there the night before—Column 6 is also NO—you will have to delete this person from the listing because he/she is neither a member nor a visitor. After deleting the person, you must renumber the line numbers in Column 1 assigned to all of the persons listed in the household schedule after that person. You will also need to modify the line numbers in Columns 9, 10, and 11, and in the columns at the beginning of each page of the household schedule.

Example: You had listed Margaret Jones [substitute local name] as Line Number 04 and then learned that she does not usually live in the household and she did not sleep there the night before. You would draw a line through Row 04, canceling Margaret from the listing. Then you would have to **renumber** the subsequent Line Numbers in Column 1. Whenever you change Column 1, you should also make corrections to the Line Numbers in Columns 9, 10 and 11 and in the columns to the left of Column 12.

Column 7: AGE

If you have difficulty obtaining the ages of household members, use the methods described for Qs. 102 and 103 in the Woman's Questionnaire to probe for the correct age. You are to obtain each person's age in <u>completed years</u>, that is, the age at the time of the last birthday.

Column 8: MARITAL STATUS

Column 8 is concerned with the current marital status of respondents who are 15 years or older. Thus, you should not record an answer in Column 8 if the respondent is 14 years or younger.

The coding category 'married or living together' includes both respondents who are legally married and respondents in informal unions. An informal union is one in which the man and woman live together for some time, intending to have a lasting relationship, but do not have a formal civil or religious ceremony.

If a respondent states that a household member is "single", probe to determine the appropriate coding category ('divorced/separated,' 'widowed,' or 'never-married and never lived together').

Columns 9, 10 and 11: ELIGIBILITY

Look at Column 7 and circle the Line Number in Column 9 for all women and in Column 10 for all men who are between 15 and [49] years of age (including those who are age 15 and those who are age [49]). These individuals are "eligible" respondents, and they qualify for an interview using the Individual Questionnaire. Remember, the respondent may be a usual resident of the household or only a visitor. If the household is not selected for male interview, leave Column 10 blank.

Next, look at Column 7 again and circle the Line Number in Column 11 of any child who is 0-5 years of age. Children in this age range are eligible for anthropometric measurement and may be eligible for anemia testing. If the household is not selected for anthropometry or anemia testing, leave Column 11 blank.

For all children who are 0-17 years old, we want to know whether their natural parents are listed in the Household Schedule. This information will be used to measure the prevalence of orphanhood and child fostering and to identify vulnerable children in the population. For everyone age 18 years and older, Columns 12 through 15 will be left blank.

Columns 12 and 13: SURVIVORSHIP AND RESIDENCE OF NATURAL MOTHER

First, ask whether the child's natural mother is alive. By "natural" we mean the biological mother, that is, the woman who gave birth to the child. In many cultures, people consider other people's children whom they are raising their own, especially children of their husband or sisters, etc. So you should be certain that the respondent understands that you are asking about the child's biological mother.

If the mother is still alive, ask the question in Column 13 to determine whether she lives in the household or is a visitor. If the mother does live in the household or is a visitor, ask who she is (she should be listed on the schedule if she lives in the household or is a visitor) and record her Line Number in Column 13. If the child's biological mother is still alive but does not live in the household and is not a visitor, record '00' in the boxes in Column 13. Column 13 will be blank only when the child's biological mother is not sure if the mother is alive.

Columns 14 and 15: SURVIVORSHIP AND RESIDENCE OF NATURAL FATHER

Follow the same procedure for the child's natural, biological father—Columns 14 and 15—as you do for the natural mother.

Remember, if sometime during the interview, after you have completed Columns 13 and 15, you had found it necessary to cross someone off the Household Schedule and to renumber the Line Numbers, you must be sure to make changes in Columns 13 and 15 as appropriate.

Columns 16 through 19: EDUCATION

Questions on education are not to be asked for people who are younger than five years old. For anyone under five years old, simply leave these columns blank.

The term "school" means formal schooling, which includes preschool, primary, secondary, and postsecondary schooling, and any other intermediate levels of schooling in the formal school system. This definition of school does <u>not</u> include daycare, Bible school or Koranic school, or short courses like typing or sewing. However, it does include technical or vocational training beyond the primary school level, such as long-term courses in mechanics or secretarial work.

If the person has never attended school, you will leave Columns 17 through 19 blank.

If the person has attended school, you will record the highest level of school the person has attained in the first box on the left in Column 17. Do this by using the codes at the bottom of the page. Then record the highest grade (form/year) the person completed at that level.

Example: A child who is currently in the third year of primary school (LEVEL 1) would have completed GRADE 02 (she has not yet completed the third year).

A man who has completed all the grades of primary school would be LEVEL 1, GRADE 06.

A man who left during his first year of secondary school would be recorded as LEVEL 2 and GRADE 00 because the highest level he attended was secondary, but he did not finish any grade at that level.

A respondent knows her son went to primary school but does not know what grade he completed. Record '1' for the level and '98' (DON'T KNOW) for the grade.

The questions in Columns 18 and 19 are concerned with recent school attendance. They should be asked of all persons age 5-24 years who ever attended school.

The term "attending school" refers to whether the person generally attends school; it does not measure how often a person actually goes to school but whether the person attends school at all. If a person goes to school occasionally, or usually goes to school but has been absent from school recently, record YES. Record 'NO' only if the person did not attend at all in the current school year.

If the person was in school during the current school year, record the level (using the codes at the bottom of the page) and grade the person is/was attending in Column 19.

When asking the question in Column 18 during school breaks, you should be very careful to emphasize the calendar year(s) to which the questions refer.

Column 20: BIRTH REGISTRATION

In this question we are seeking information about whether children ages 0-4 years have a birth certificate. This is because prompt registration at birth is seen as an essential means of protecting a child's right to identity, as well as respect for other child rights. The lack of a birth certificate may prevent a child from receiving health care, nutritional supplements and social assistance, and from being enrolled in school.

We begin by asking if the child has a birth certificate (a baptismal certificate if not issued by a government authority cannot be considered a birth certificate). If the respondent says the child does not have a birth certificate then ask if the child was registered with the civil authorities. In the box in Column 20, record '1' if the child has a birth certificate. Record '2' if the child does not have a birth certificate but has been registered with the civil authorities; record '3' if the child does not have a birth certificate and has not be registered; and record '8' if the respondent does not know.

CONTINUATION SHEET

If you interview a household that has more than 20 members, mark the box following line 20 on the first page of the schedule. Take a fresh Household Questionnaire, fill in all the information on the cover page, and write "CONTINUATION" on the top. Then on the second Household Questionnaire, change Line Number 01 to 21 and if necessary, change line 02 to 22 and so on in Columns 1, 9, 10, and 11. Then write the information for these household members. Return to the first Household Questionnaire to continue with the next section (Household Characteristics) and complete the interview.

HOUSEHOLD CHARACTERISTICS (Qs. 101-146)

After asking the questions about each member of the household, you will ask Questions 101 through 140 about household amenities and possessions.

Q. 101: HOUSEHOLD DRINKING WATER

The purpose of this question is to assess the cleanliness of the household drinking water by asking about the household's main source of water. If drinking water is obtained from several sources, probe to determine the source from which the household obtains the majority of its drinking water. If the source varies by season, record the main source used at the time of interview.

Q. 102: MAIN SOURCE OF WATER FOR OTHER PURPOSES

Households that use bottled water as a source of drinking water are asked for the main source of water for cooking and handwashing to assess the cleanliness of the source of water to which the household has general access.

Definit	ions of Water Source Codes for Qs. 101 and 102
Response Categories	Definition
Piped into dwelling	Pipe connected with in-house plumbing to one or more taps, e.g. in the kitchen and bathroom. Sometimes called a house connection.
Piped to yard/plot	Pipe connected to a tap outside the house in the yard or plot. Sometimes called a yard connection.
Piped to neighbor	Pipe connected to neighbor's dwelling, yard or plot.
Public tap or standpipe	Public water point from which community members may collect water. A standpipe may also be known as a public fountain of public tap. Public standpipes can have one or more taps and are typically made of brickwork, masonry or concrete.
Tube well or borehole	A deep hole that has been driven, bored or drilled with the purpose of reaching ground water supplies. Water is delivered from a tubewell or borehole through a pump which may be human, animal, wind, electric, diesel or solar-powered.
Protected dug well	A dug well that is (1) protected from runoff water through a well lining or casing that is raised above ground level and a platform that diverts spilled water away from the well and (2) covered so that bird droppings and animals cannot fall down the hole. Both conditions must be observed for a dug well to be considered as protected.
Unprotected dug well	A dug well which is (1) unprotected from runoff water; (2) unprotected from bird droppings and animals; or (3) both.
Protected spring	A spring protected from runoff, bird droppings, and animals by a "spring box" which is typically constructed of brick, masonry, or concrete and is built around the spring so that water flows directly out of the box into a pipe without being exposed to outside pollution.
Unprotected spring	A spring that is subject to runoff and/or bird droppings of animals. Unprotected springs typically do not have a "spring box".
Rainwater	Rain that is collected or harvested from surfaces by roof o ground catchment and stored in a container, tank or cistern.
Tanker truck	Water is obtained from a provider who uses a truck to transpor water into the community. Typically the provider sells the water to households.

The table below provides definitions of the water source response categories in Qs. 101 and 102.

Cart with small tank	Water is obtained from a provider who transports water into a community using a cart and then sells the water. The means for pulling the cart may be motorized or non-motorized (e.g., a donkey).
Surface water	Water located above ground and includes rivers, dams, lakes, ponds, streams, canals, and irrigation channels.
Bottled water	Water that is bottled and sold to the household in bottles. Please not this code is present in Q. 101 but not Q. 102.

Q. 103: LOCATION OF WATER SOURCE

IN OWN DWELLING and IN OWN YARD/PLOT means the water is located in the dwelling or in the yard (such as a well that is in the yard). If the household gets their water from a TANKER TRUCK or CART WITH A SMALL TANK (Code 61 or Code 71 in Q.102 or Q.102), you would record ELSEWHERE in Q. 103 (Code 3) because the truck or cart does not reside in the dwelling or yard.

Q. 104: TIME TO GET WATER

This question is not asked if the source of drinking water is located within the dwelling or yard/plot or if the household relies on rainwater.

Include the time it takes to get to the source, wait to get water (if necessary), and get back to the house. Record the time it takes to get water by whatever means of transportation the person generally uses, whether the person walks or rides a bicycle or motor vehicle. If the respondent tells you that the water is delivered to their dwelling (a situation that could arise if the water comes from a tanker truck or a small cart with a tank and the truck or cart delivers right to the dwelling), record '000'.

Convert answers given in hours to minutes. Put zeroes in front of the response if necessary; for example, "30 minutes" would be '030,' and "one hour and a half" would be '090'.

Q. 105: FILTER FOR PUBLIC TAP OR TUBE WELL

Q. 106: WATER AVAILABILITY

Q. 106 is asked only of households whose main source of water is supplied by pipes, boreholes, or a public tap/standpipe, all of which are classified as improved water sources. If households experience frequent breakdown of their water services, they may be forced to use unimproved water sources such as unprotected wells or streams.

Qs. 107 and 108: TREATMENT OF DRINKING WATER

The purpose of Qs. 107 and 108 is to know whether the household drinking water is treated within the household and if so, what type of treatment is used. The type of treatment used at the household level provides an indication of the quality of the drinking water used in the household.

Definitions of Water Treatment Codes for Q. 108							
Response Categories	Definition						
Boil	Boiling or heating of water with fuel.						
Add bleach/chlorine	Use of free chlorine to treat drinking water. Free						
	chlorine may be in the form of liquid sodium						
	hypochlorite, solid calcium hypochlorite, or						
	bleaching powder.						
Strain it through a cloth	Pouring water through a cloth which acts as a						
	filter for collecting particulates from the water.						
Use water filter	The water flows through media to remove						
(ceramic/sand/composite/etc.)	particles and at least some microbes from water.						
	Media used in filtering systems usually include						
	ceramic, sand and composite.						
Solar disinfection	Exposing water, which is stored in buckets,						
	containers, or vessels, to sunlight.						
Let it stand and settle	Holding or storing water undisturbed and without						
	mixing long enough for larger particles to settle						
	out or sediment by gravity.						

Q. 109: TOILET FACILITIES

The purpose of this question is to obtain a measure of the sanitation level of the household, since toilet facilities are important for disease control and health improvement. If the respondent answers in general terms such as "flush toilet," probe to determine where the toilet flushes to; likewise, if the respondent answers "latrine", probe to determine the type of latrine. The table below provides definitions for the terms used in the codes for Q. 109.

If you are not able to determine the toilet type based on your conversation with the respondent, ask to observe the facility.

Definitions of Toilet Facility Codes in Q. 109					
Response Categories	Definition				
Flush/pour flush toilet	A <u>flush</u> toilet uses a cistern or holding tank for flushing water				
-	and has a water seal, which is a U-shaped pipe, below the seat or				
	squatting pan that prevents the passage of flies and odors.				
	A pour flush toilet uses a water seal, but unlike a flush toilet, a				
	pour flush toilet uses water poured by hand for flushing (no				
	cistern is used).				
- to piped sewer	A system of sewer pipes (also called sewerage) that is designed				
system	to collect human excreta (feces and urine) and wastewater and				
	remove them from the household environment. Sewerage				
	systems consist of facilities for collection, pumping, treating and				
	disposing of human excreta and wastewater.				
- to septic tank	An excreta collection device consisting of a water-tight settling				
	tank normally located underground, away from the house or				
	toilet.				
- to pit latrine	A system that flushes excreta to a hole in the ground.				
- to somewhere else	A system in which the excreta is deposited in or nearby the				
	household environment in a location other than a sewer, septic				
	tank, or pit, e.g., excreta may be flushed to the street, yard/plot,				
	drainage ditch or other location.				
Pit latrine	Excreta are deposited without flushing directly into a hole in the				
	ground.				
- ventilated	A dry pit latrine ventilated by a pipe extending above the latrine				
improved pit latrine	roof. The open end of the vent pipe is covered with gauze mesh				
(VIP)	or fly-proof netting. If the vent pipe is not covered by a gauze				
	mesh or fly-proof netting, the facility should be classified as a				
	pit latrine with slab not a VIP latrine. The inside of the VIP				
	latrine is kept dark. If the door of the VIP superstructure is				
	missing so that it is no longer dark inside the latrine, the facility				
	should be classified as a pit latrine with slab, not a VIP latrine.				
- pit latrine with slab	A dry pit latrine whereby the pit is fully covered by a slab or				
	platform that is fitted either with a squatting hole or seat. The				
	slab or platform should be solid and can be made of any type of				
	material (such as concrete, logs with earth or mud, or cement).				
	The slab or platform should adequately cover the pit so that pit				
	contents are not exposed other than through the squatting hole or				
nit lateina mithant	seat.				
- pit latrine without	A latrine without a squatting slab, platform or seat. An open pit				
slab/open pit	is a rudimentary hole in the ground where excreta is collected.				
Composting toilet	A dry toilet into which excreta and carbon-rich material are combined (vegetable wastes, straw, grass, sawdust, ash) and				
	special conditions maintained to produce inoffensive compost. A				
	composting latrine may or may not have a urine separation				
	device.				
Bucket toilet	The use of a bucket or other container for the retention of feces				
	(and sometimes urine and anal cleaning material), which is				
	periodically removed for treatment, disposal or use as fertilizer.				
Hanging	A toilet built over the sea, a river, or other body of water				
toilet/Hanging Latrine	allowing excreta to drop directly into the water.				
when manging Dati me	and this choice to a op uncerty into the water.				

Qs. 110 and 111: SHARED TOILET FACILITIES

Q. 110 asks about whether the toilet facilities are shared with one or more other households. In Q. 111, we want to find out how many households, including the respondent's household, use the same facility. For example, if the respondent's household shares the toilet with one other household, record "02" in Q. 111. If they share it with two other households, record "03" in Q. 111. The number of households that share toilet facilities is an important measure of the level of hygiene in the household.

Q. 112: LOCATION OF TOILET FACILITY

IN OWN DWELLING and IN OWN YARD/PLOT means the toilet is located inside the dwelling or the yard. Record ELSEWHERE when the toilet is outside the dwelling or yard.

Q. 113: FUEL FOR COOKING

Information on the type of fuel used for cooking is collected as another measure of the socioeconomic status of the household. The use of some cooking fuels can also have adverse health consequences. Remember that this question asks about fuel for cooking, not fuel for heating or lighting. The category 'biogas' includes gases produced by fermenting manure in an enclosed pit.

If the household uses more than one fuel for cooking, find out the fuel used most often. If any fuel other than the precoded ones is reported as being the main fuel used for cooking, circle '96' and specify the type of fuel in the space provided.

Qs. 114 and 115: PLACE WHERE FOOD IS COOKED

The purpose of question 114 is to collect information on the location where food is prepared in the household: in the household, in a separate building, or outdoors. This information is important in providing an indicator of the air quality inside and around the dwelling. In Q. 115, information on whether the household has a separate room used as a kitchen provides additional information on the hygiene status of the household.

Q. 116: NUMBER OF ROOMS FOR SLEEPING

Record the number of rooms that the household uses for sleeping even if that room also serves a second function. For example, if a dwelling unit consists of two rooms: a bedroom and a kitchen, but household members sleep in both the bedroom and the kitchen, record '2' in Q. 116.

<u>Qs. 117 and 118: OWNERSHIP OF LIVESTOCK, HERDS, POULTRY OR OTHER FARM</u> <u>ANIMALS</u>

Information on whether households own any livestock, herds, poultry or other animals and how many they own is used as an additional indicator of the socioeconomic status of the household. First, ask Q. 117 to find out whether the household owns any livestock, herds, other farm animals or poultry. If YES, ask Q. 118 to find out what type of animals the household owns and how many of each. <u>Read out each item</u> and be sure to record the number in the respective boxes for <u>each</u> item. Do not leave any blank.

Note: Q. 118 asks separately for the number of milk cows or bulls and cattle the household owns. Be sure not to double-count these animals. For example, if the respondent says that the household has 10 cattle, one of which is a milk cow and one of which is a bull, record two milk cow or bulls and eight cattle since the household owns a total of 10 animals not 12.

Qs. 119 and 120: OWNERSHIP OF AGRICULTURE LAND

Ownership of agriculture land is another important indicator of the socioeconomic status of the household. First ask Q. 119 to find out whether any member of the household owns any land that can be used for agriculture. Agricultural land refers to land that is used for growing crops (the crops may be food for people, food for animals, or other non-food crops), raising animals, and grazing animals. In answering this question, common land used to graze animals but not owned by the household should not be included. If the answer to Q. 119 is YES, ask Q. 120 on the number of hectares owned altogether by the members of the household. Record the answer in the boxes. If the household owns more than 95 hectares, circle '950'; if the number of hectares is unknown, circle '998'.

Q. 121: HOUSEHOLD ITEMS

The answers to these questions on ownership of certain items will be used as a rough measure of the socioeconomic status of the household. <u>Read out each item</u> and circle the answer given after each item. Do not leave any item(s) blank.

If the respondent reports that a household item such as a radio is broken, try to find out how long it has been broken and whether it will be fixed. If the item appears to be out of use only temporarily, circle '1' for YES. Otherwise, circle '2' for NO.

Q. 122: OWNERSHIP OF WATCH/MOBILE PHONE/MEANS OF TRANSPORTATION

As another rough measure of socioeconomic status, we also ask whether any member of the household owns a watch, a mobile phone, or various means of transport, e.g., a bicycle, a motorcycle or motor scooter, a car or truck, other means of transportation. A small child's bicycle is primarily a toy and should not be recorded here.

If the respondent reports that an item is broken, try to find out how long it has been broken and whether it will be fixed. If the item appears to be out of use only temporarily, circle '1' for YES. Otherwise, circle '2' for NO.

Q. 123: BANK ACCOUNT

Ask if any member in the household has an account with a bank, credit association or other similar organization in which they can deposit and withdraw funds. Record the appropriate answer. This does not include savings programs at the community level.

Q. 124: HOUSEHOLD SMOKING

This question is designed to measure household exposure to secondhand smoke. It will complement questions asked about tobacco use in the Woman's and Man's questionnaire.

Secondhand smoke refers to the smoke given off by the burning end of the tobacco product combined with that exhaled by the smoker. Exposure to secondhand smoke can cause lung cancer and heart disease in non-smokers. Secondhand smoke irritates the lungs and has been linked to more severe asthma, and more frequent colds and lung infections in children.

Read the entire question before accepting an answer.

Qs. 125 and 126: MOSQUITO CONTROL BY INDOOR SPRAYING

Spraying the interior walls of a dwelling with insecticide on a regular basis kills resting mosquitoes, and consequently greatly reduces malaria transmission. Begin by asking Q. 125 to determine whether the interior walls of the dwelling have been sprayed with insecticide within the past 12 months.

Record YES only if the spraying was done as part of an organized spraying program. If someone in the household sprayed the interior walls with an aerial insecticide (such as DOOM), record NO (it does not count as Indoor Residual Spraying). If the answer to Q. 125 is YES, ask Q. 126 to find out whether the government, a private company, a non-governmental organization or someone else performed the spraying. Record all answers mentioned.

Qs. 127 and 128: POSSESSION OF MOSQUITO NETS

It is recognized that the consistent use of insecticide-treated mosquito nets (ITN) decreases the incidence of malaria and malaria-related deaths, especially in very young children. Consequently, many countries are now instituting programs that promote the use of ITNs.

Q.127 inquires about whether the household has any mosquito nets, and, for households with at least one mosquito net, information is collected on the total number of mosquito nets in the household (Q.128). It does not matter if the nets are actually used or even if they are set up. If they are in the household and could be used while sleeping, they should be counted. Note that 'cake covers' or baby nets that are used to keep flies off infants, usually during the daytime, are not considered mosquito nets. These nets cannot be treated with insecticide. Window screens are also not considered mosquito nets.

<u>Qs. 129-137: TYPE OF NETS, TREATMENT WITH INSECTICIDE, SOURCE OF NETS, AND</u> <u>USE ON THE NIGHT BEFORE THE INTERVIEW</u>

There are various types and brands of mosquito nets. Some require regular treatment with insecticide; others are factory treated and do not require any retreatment (long-lasting insecticide-treated net; LLIN). In order to assess the effectiveness of mosquito net use in preventing malaria, we need to gather information on how long the household has had each net, the brand of net, whether the net has been treated with insecticide, and whether household members use the nets when they sleep at night.

To obtain this information, you will need to ask Qs. 129 through 137 as applicable for each net that the household owns. Ask to see all of the nets that the household has and systematically ask the questions for each net as it is shown to you, beginning with the first net. Even if you cannot directly observe a net, you must ask the questions for each net that is reported by the household member.

To distinguish each net, you may use phrases like, "Now let's talk about the first net you showed me" or 'Let's talk about the net which (NAME) uses'. If a household has more than 3 nets, use an additional questionnaire. At the top of pages 12 and 13, rename the columns 'NET #4', 'NET #5', and 'NET #6'.

Q. 129: NET OBSERVED OR NOT

For each net, record first whether you actually observed the net.

Q.130: WHEN NET OBTAINED

Then ask how many months ago the household obtained the net. If the net was obtained within 36 months from the interview date, you must record the actual number of months before the interview that the net was obtained. If the household got the net more than 36 months ago, record '95'. The respondent may tell you that they are not exactly certain when the net was obtained. In such cases, probe to try to get some idea of approximately how many months ago the net was obtained. Record '98' (NOT SURE) if the respondent does not have any idea of how long ago the household obtained the net.

Q. 131: TYPE AND BRAND OF NET

Q. 131 asks about the type and brand of net. Most nets you will come across in the field are LLINs, and you will become familiar with the most common brands of LLINs during the training; however, you may encounter nets in the field that you will not recognize. If the respondent tells you or you learn from the packaging that the net is a LLIN, but it is not one of the listed brands or if you cannot determine the brand, circle '16' (OTHER/DON'T KNOW BRAND). If you cannot observe the net and the brand is unknown, show pictures of typical net types/brands to the respondent in an effort to identify it.

In some cases, you may identify the net as something other than a LLIN; for those nets, circle '96' (OTHER TYPE). When you cannot obtain information on the type, circle '98' (DON'T KNOW TYPE).

Qs. 132 and 133: INSECTICIDE TREATMENT OF NETS

Qs. 132 and 133 obtain information on whether the household has ever treated the net with insecticide and, if so, how many months ago the net was last treated. When asking Q.132, make sure that the respondent understands that you don't mean simply "washing the net" or spraying it with insecticide from a can or canister. We want to know whether the net was soaked or dipped in an insecticide. This information will be linked to the information on the type of net and when the net was obtained to determine if the net is still effective.

Qs. 134 and 135: SOURCE OF NET

Qs. 134 and 135 are used to determine the source of each net. In Q. 134, ask if the household got the net through [NAME OF CAMPAIGN], during an antenatal care visit, or during an immunization visit. For a net that was not obtained through a campaign or health care-related visit, ask where the household got the net (Q. 135).

Qs. 136 and 137: SLEEPING UNDER THE MOSQUITO NET

These questions help us to link a particular mosquito net to the person(s) who slept under it the night before the survey. Obviously it does little good to have up-to-date treated nets in the household if they are not used for sleeping at night. In Q. 136, ask the respondent if anyone slept under each mosquito net last night, and if the respondent answers YES, record in Q. 137 who slept under the net last night. If more than four people slept under a single net the night before the survey, record only the first four people mentioned by the respondent. For each person mentioned, record their name and their corresponding line number from the household schedule.

Q. 138: FILTER FOR NEXT NET

At this point, go back to Q.129 for the next net. If you have finished these questions for all the nets belonging to the household, proceed to Q. 139.

Qs. 139 through 141: HANDWASHING

These questions measure a key aspect of personal hygiene that has implications on the health of all household members, but is especially important for children. In Q. 139, ask the respondent to show the place where members of the household most often wash their hands. If the respondent indicates that there is no fixed place for handwashing, but rather the household uses a basin and jug of water or another type of mobile handwashing station, ask to see it.

If you are able to observe either the fixed place or the mobile handwashing station, note whether or not water is available (Q. 140) and whether soap/detergent or ash/mud/sand is present (Q. 141).

Q. 142: FLOOR MATERIAL

This is an observation not a question since you will usually be able to see for yourself what kind of floor the house has. However, ask if you are not sure.

If there is more than one kind of flooring material, record the main type of material (the material that covers the largest amount of floor space).

Q. 143: ROOF MATERIAL

As with the floor material, you will usually be able to see for yourself what kind of roof material the house has. However, observing the roof material may not always be easy or you may be able to observe part but not the whole roof. Ask the respondent if you are not sure or if you cannot observe the roof properly. If the household lives in an apartment building, look at the roof from a reasonable distance and ask the respondent if necessary. If there is more than one kind of roofing material, record the main type of material (the material that covers the largest amount of roof space).

Q. 144: WALL MATERIAL

As with the floor and roof materials, you will usually be able to see for yourself what kind of material the exterior walls are made of. However, ask the respondent if you are not sure. Again, if there is more than one kind of wall material, record the main type of material (the material that covers the largest amount of wall space).

Q. 145: TESTING SALT FOR IODINE⁴

The purpose of this question is to assess whether the household uses salt that has been fortified with iodine in cooking. Fortified salt prevents iodine deficiency. Iodine is an important micronutrient and a lack of it may lead to an enlarged thyroid gland in the neck known as goiter or other thyroid-related health problems.

[TESTING FOR PRESENCE OF POTASSIUM IODATE: Ask the respondent for a sample of cooking salt (a quantity of about one half teaspoon). If the household uses more than one type of salt, make sure that the sample provided is the salt that the household uses for <u>cooking</u>. Fill the small white cup (provided with the test kit) with the salt and then spread the salt on a clean plate, piece of paper, or other flat surface. If you are using a new test kit for the first time, start by making a pin hole in the test-solution ampoule (white cap) and the retest-solution ampoule (red cap). To test the salt for the presence of iodine, first shake the vial of test solution in the <u>clear</u> ampoule and gently squeeze two drops of the liquid on the surface of the salt sample. If the salt is iodized, the wet salt should turn a violet/blue color within one minute. Circle '1' for IODINE PRESENT in Q. 145 and continue with the next question.

If there is no color change, you need to continue the testing procedure. Shake the vial of recheck solution in the <u>red</u> ampoule and gently squeeze five drops of the liquid on a fresh sample of salt. Immediately add two drops of test solution on the same spot on the salt. If the salt turns a violet/blue color, circle '1' for IODINE PRESENT in Q. 145. If the color does not change, circle '2' for NO

⁴ Salt is commonly iodized with either potassium iodate or potassium iodide. Test kits, however, are additivespecific. A test kit for salt fortified with postassium iodate will not work on one fortified with potassium iodide and vice versa. Therefore, include the appropriate test kit instructions based on the test kit being used in the survey.

IODINE. If the light indoors is inadequate to detect a subtle color change, it may be necessary to examine the salt sample outdoors.]⁵

[TESTING FOR PRESENCE OF POTASIUM IODIDE: Ask the respondent for a sample of cooking salt (a quantity of about one half teaspoon). If the household uses more than one type of salt, make sure that the sample provided is the salt that the household uses for <u>cooking</u>. Fill the small white cup (provided with the test kit) with the salt and then spread the salt on a clean plate, piece of paper, or other flat surface. If you are using a new test kit for the first time, start by making a pin hole in the test-solution ampoule. To test the salt for the presence of iodine, shake the vial of test solution and gently squeeze two drops of the liquid on the surface of the salt sample. If the salt is iodized, the wet salt should turn a violet/blue color. Circle '1' for IODINE PRESENT in Q. 145 and continue with the next question. If the color does not change, circle '2' for NO IODINE. If the light indoors is inadequate to detect a subtle color change, it may be necessary to examine the salt sample outdoors.]⁶

If the household does not have salt, circle '3' for NO SALT IN HOUSEHOLD. If the household refuses to give salt for testing, circle '6' for SALT NOT TESTED. Record the reason that the salt was not tested.

Q. 146: TIME INTERVIEW ENDED

Do not forget to write the time when you finished the interview, using the 24-hour system. If there was an extended break during the interview time; for example, the respondent excused herself to care for a sick child and returned to complete the interview 45 minutes later, make a note to report how long a break was taken.

Be sure to thank the respondent for her cooperation. At this point, check your questionnaire carefully. Before leaving the house, make sure you have followed the skip patterns correctly and that your marks are legible. Also, inform the respondent that an interviewer will be coming to her household to interview eligible women [and men].

C. Return to Cover Page

After you have finished filling out the Household Questionnaire, go back to the cover page of the Household Questionnaire.

INTERVIEWER VISITS

After you have contacted the household, you will need to write in the result of your visit. The spaces under (2) and (3) are for recording the results of any call backs that you may have to make if you cannot contact the household on your first visit. Remember, you must make at least three different visits to try to obtain an interview with a household.

RESULT CODES

The result of your final visit to a household is recorded in two places: on the cover page of the Household Questionnaire and in Column (5) of the Interviewer's Assignment Sheet. You will make every attempt to contact and interview the household, but sometimes it may happen that you make three visits to the household (at different times) and are unable to conduct the interview. In this case, you record the result of the third visit.

⁵ Note: These instructions are for salt iodized with potassium iodate. Delete from manual if salt is iodized with potassium iodide.

⁶ Note: These instructions are for salt iodized with potassium iodide. Delete from manual if salt is iodized with potassium iodate.

The following are descriptions of the various result codes:

- Code 1 <u>Completed</u>. Enter this code when you have completed the household interview.
- Code 2 <u>No household member at home or no competent respondent at home at time of visit</u>. This code is to be used in cases in which the dwelling is occupied, but no one is at home. If no one is at home when you visit, or if there is only a child at home or an adult member who is ill, deaf, or mentally incompetent, enter Code '2' as the result of the visit. Try to find out from a neighbor or from the children when a competent adult will be present and include this information in the visit record.
- Code 3 <u>Entire household absent for extended period of time</u>. This code is to be used only in cases in which no one is at home and the neighbors say that no one will return for several days or weeks. In such cases, enter Code '3' as the result of that visit. Since the neighbors may be mistaken, you should make callbacks to the household to check that no one has returned. In cases in which no one is at home and you cannot find out whether they are gone for a few hours or a few weeks, enter Code '2.'
- Code 4 <u>Postponed</u>. If you contact a household, but for some reason, it is not convenient for them to be interviewed, then schedule a callback interview and enter Code '4' on the cover page as a result code for that visit. If there is some extreme circumstance such that the interview is never conducted, you would enter Code '4' for the final result code.
- Code 5 <u>Refused</u>. The impression you make during your initial contacts with members of a household is very important. Be careful to introduce yourself and explain the purpose of the survey. Stress that the interview takes only a short amount of time and that the information will be confidential. If the individual with whom you first talk is unwilling to cooperate, ask to speak with another member of the household, such as the household head. Suggest that you can return at another time if it would be more convenient. If the individual still refuses to cooperate, enter Code '5' and report the problem to your supervisor.
- Code 6 <u>Dwelling vacant or address not a dwelling</u>. In some cases you may find that a structure number assigned to you is unoccupied, that is, it is empty with no furniture and is not being lived in. This is what we call "vacant," and you should enter Code '6.' Other times, you may find that a structure is not a residential unit. It is a shop, church, school, workshop, or some other type of facility that is not used as a living area. After making sure there are no residential units in back of or above the premises, enter Code '6' as the result for the visit. Be sure to report the situation to your supervisor.
- Code 7 <u>Dwelling destroyed</u>. If the dwelling was burned down or was demolished in some other manner, enter Code '7.'
- Code 8 <u>Dwelling not found.</u> You should make a thorough search, asking people in the area whether they are familiar with the address or the name of the household head. If you are still unable to locate the structure, you should enter Code '8' as the result for the visit to that household and inform your supervisor.
- Code 9 <u>Other</u>. There may be times that you cannot interview a household and the above categories do not describe the reason. Examples of cases that would fit in the 'Other' category would be if the entire cluster is flooded and inaccessible or if the household is quarantined because of a disease.

FINAL VISIT

After you have paid your last visit to the household, you will fill in the boxes under FINAL VISIT. The date on which you completed the household interview is recorded in the DAY, MONTH, YEAR boxes. For example, the last day in October 2010 would be DAY 31, MONTH 10, YEAR 2010. Write your assigned interviewer number in the boxes labeled INT. NUMBER.

Record the result for the final visit in the RESULT box. Add up the number of visits you made for the household interview and enter the total in the box labeled TOTAL NUMBER OF VISITS.

TOTAL PERSONS IN HOUSEHOLD AND TOTAL ELIGIBLE WOMEN AND MEN

After you have completed the household interview, you will record the total number of people listed in the schedule in the boxes labeled TOTAL PERSONS IN HOUSEHOLD. You will also record in the boxes labeled TOTAL ELIGIBLE WOMEN the total number of women in the household who are eligible for interview with the Woman's Questionnaire. If there are no eligible women then write '00'. If the household is selected for male interview, write the total number of eligible men in the boxes labeled TOTAL ELIGIBLE MEN. If the household is not selected for male interview, leave these boxes blank. In the boxes labeled LINE NO. OF RESPONDENT TO HOUSEHOLD QUESTIONNAIRE record the Line Number of the person who was your respondent.

BOTTOM OF COVER PAGE

At the bottom of the cover page, the supervisor will write his name and enter his identifier number. The field editor will also write her name and number. Office editing and data entry will only be done in the main office, and space is provided for the office editor and data entry person to record their identifier numbers.

PREPARE AN INDIVIDUAL QUESTIONNAIRE FOR EACH ELIGIBLE PERSON

After completing a household interview, allocate an Individual Questionnaire for each eligible respondent identified in the household. You will fill in the identification information on the cover page of the Individual Questionnaire for each eligible respondent identified in the Household Schedule. For example, if after completing the household interview, you have found that there are three women and one man eligible for the individual interview, you will take three Woman's Questionnaires and one Man's Questionnaire and fill in the identification information for each of the four respondents.

The identification information on the Individual Questionnaire is similar to the identification information on the Household Questionnaire. However, you must write the eligible respondent's name and the Line Number he/she was assigned in the Household Schedule in Column 1. If an eligible respondent is immediately available, proceed to interview them.

After completing the interviews with the eligible respondents, you will return the Household Questionnaire to your field editor with ALL of the completed Individual Questionnaires tucked inside.

PREPARE A BIOMARKER QUESTIONNAIRE FOR EACH HOUSEHOLD

Another task following the completion of the household interview is to allocate a Biomarker Questionnaire for the household. Certain individuals in the household (both usual residents and visitors) are eligible for anthropometry, anemia, [and HIV testing]. Children age 0-5 years (0-71 months), women age 15-49 and men age 15-[49] are eligible to have their height and weight measured. Children age 6-71 months, women age 15-49, and men age 15-[49] are eligible to have their blood collected for anemia testing. [Women age 15-49 and men age 15-[49] are eligible to have their blood collected for HIV testing.]

It is your job to fill in the IDENTIFICATION box on the cover page of the Biomarker Questionnaire. You will also complete the column headings of the Biomarker Questionnaire for children, women, and men (Qs. 102, 202-204, and 302-304, respectively). You will use information from the Household Schedule to complete the column headings.

<u>For children</u>: In Q. 102, record the line numbers and names of all children whose line numbers are circled in Column 11 of the Household Schedule. Record the line numbers and names in the same order as they appear in the Household Schedule.

101	CHECK COLUMN 11 IN HOUSEHOLD QUESTIONNAIRE. RECORD THE LINE NUMBER AND NAME FOR ALL ELIGIBLE CHILDREN 0-5 YEARS IN QUESTION 102; IF MORE THAN SIX CHILDREN, USE ADDITIONAL QUESTIONNAIRE(S).								
		CHILD 1 CHILD 2 CHILD 3							
102	CHECK HOUSEHOLD QUESTIONNAIRE: LINE NUMBER FROM COLUMN 11.	LINE NUMBER	LINE NUMBER	LINE NUMBER					

WEIGHT, HEIGHT AND HEMOGLOBIN MEASUREMENT FOR CHILDREN AGE 0-5

<u>For women</u>: In Q. 202, record the line numbers and names of all women whose line numbers are circled in Column 9 of the Household Schedule. Record the line numbers and names in the same order as they appear in the Household Schedule. In Qs. 203 and 204, enter information on the age and marital status of each woman using information in Columns 7 and 8 of the Household Schedule.

WEIGHT, HEIGHT, HEMOGLOBIN MEASUREMENT AND HIV TESTING FOR WOMEN AGE 15-49

201	CHECK COLUMN 9 IN HOUSEHOLD QUESTIONNAIRE. RECORD THE LINE NUMBER, NAME, AGE, AND MARITAL STATUS FOR ALL ELIGIBLE WOMEN IN 202, 203, AND 204. IF THERE ARE MORE THAN THREE WOMEN, USE ADDITIONAL QUESTIONNAIRE(S).								
		WOMAN 1	WOMAN 1 WOMAN 2 WOMAN 3						
202	CHECK HOUSEHOLD QUESTIONNAIRE: LINE NUMBER FROM COLUMN 9. NAME FROM COLUMN 2.			NAIRE: BER LINE LINE LINE LINE NUMBER		NUMBER			
203	CHECK HOUSEHOLD QUESTIONNAIRE COLUMN 7 (AGE):	15-17 YEARS 1 18-49 YEARS 2	15-17 YEARS 1 18-49 YEARS 2	15-17 YEARS 1 18-49 YEARS 2					
204	CHECK HOUSEHOLD QUESTIONNAIRE COLUMN 8 (MARITAL STATUS):	CODE 4 (NEVER IN UNION) . 1 OTHER 2	CODE 4 (NEVER IN UNION) . 1 OTHER 2	CODE 4 (NEVER IN UNION) . 1 OTHER 2					

<u>For men</u>: In Q. 302, record the line numbers and names of all men whose line numbers are circled in Column 10 of the Household Schedule. Record the line numbers and names in the same order as they appear in the Household Schedule. In Qs. 303 and 304, enter information on the age and marital status of each man using information in Columns 7 and 8 of the Household Schedule.

301	CHECK COLUMN 10 IN HOUSEHOLD QUESTIONNAIRE. RECORD THE LINE NUMBER, NAME, AGE, AND MARITAL STATUS FOR ALL ELIGIBLE MEN IN 302, 303, AND 304. IF THERE ARE MORE THAN THREE MEN, USE ADDITIONAL QUESTIONNAIRE(S).									
	MAN 1 MAN 2 MAN 3									
302	CHECK HOUSEHOLD QUESTIONNAIRE:									
	LINE NUMBER FROM COLUMN 10.	LINE NUMBER	LINE NUMBER	LINE NUMBER						
	NAME FROM COLUMN 2.	NAME	NAME	NAME						
303	CHECK HOUSEHOLD QUESTIONNAIRE COLUMN 7 (AGE):	15-17 YEARS	15-17 YEARS	15-17 YEARS 1 18-[49] YEARS						
304	CHECK HOUSEHOLD QUESTIONNAIRE COLUMN 8 (MARITAL STATUS):	CODE 4 (NEVER IN UNION) . 1 OTHER 2	CODE 4 (NEVER IN UNION) . 1 OTHER 2	CODE 4 (NEVER IN UNION) . 1 OTHER 2						

WEIGHT, HEIGHT, HEMOGLOBIN MEASUREMENT AND HIV TESTING FOR MEN AGE 15-[49]

If there are more than six eligible children, or more than three eligible women or three eligible men, use an additional Biomarker Questionnaire

A special Biomarker Field Manual has been prepared for training on anthropometry, and anemia, [and blood collection for HIV testing].

VI. WOMAN'S QUESTIONNAIRE

The Woman's Questionnaire consists of a cover page and 11 sections as follows:

Section 1:	Respondent's Background
Section 2:	Reproduction
Section 3:	Contraception
Section 4:	Pregnancy and Postnatal Care
Section 5:	Child Immunization
Section 6:	Child Health and Nutrition
Section 7:	Marriage and Sexual Activity
Section 8:	Fertility Preferences
Section 9:	Husband's Background and Woman's Work
Section 10:	HIV/AIDS
Section 11:	Other Health Issues

In addition, an event calendar where information about a respondent's births, unions, and periods of contraceptive use is recorded is found at the back of the Woman's Questionnaire. The questionnaire also includes a page for field staff to record observations about the interview.

A. Cover Page

After completing the household questionnaire, you should have prepared a questionnaire for each eligible woman by filling in the identification section on the cover page. As you begin to interview the woman, you should fill in the area labeled "Interviewer Visits." Here, you will record your own name, keep a record of your visits, and record the final date and result code. You will also be entering this information into your Interviewer's Assignment Sheet.

B. Section 1: Respondent's Background

In the first section of the questionnaire, you will begin by obtaining the respondent's consent to the interview and then collect some general background information on the respondent.

INFORMED CONSENT

You must seek the respondent's consent for participation in the survey. Read the informed consent statement exactly as it is written. This statement explains the purpose of the survey. It assures the respondent her participation in the survey is completely voluntary and that she can refuse to answer any questions or stop the interview at any point.

After reading the statement, **you** (not the respondent) must sign in the space provided to affirm that you have read the statement to the respondent.

If the woman does not agree to be interviewed, circle '2', thank the respondent, and end the interview. Then write '4' (REFUSED) as the result on the cover page.

REQUEST FOR DOCUMENTS

Before you begin the individual interview, ask the respondent to collect any birth certificates, identity cards, health/vaccination cards or other vaccination documentation, or other health records that she has for herself and her children. To complete some sections of the questionnaire, you will need to

examine these documents, so assure the respondent that you have plenty of time to wait while she looks for them.

Q. 101: TIME

Record the time of the day you start the woman's interview using the 24-hour system.

Q. 102: LENGTH OF RESIDENCE

This question asks how long the woman has been living in the locality where she is living at the time of the interview, i.e., her current place of residence. Here, "living continuously" means without having moved away from a locality. For example, if the respondent has been away from her home only on visits, these periods should not count as having lived away. If she has moved from one dwelling to another within the same neighborhood, it also does not count.

If she has always lived in her current place of residence (that is, she has never lived in any locality), circle '95.' If she is a visitor, circle '96' for VISITOR. If either '95' or '96' is circled, leave the two code boxes blank and skip to Q. 105.

If she has lived in other places, ask her to count how many years she has been living continuously in her current place of residence (how many years have passed since she moved to this locality). Record her answer in <u>completed</u> years.

Example: If the answer is "three and one-half years," write '03.' If the answer is less than one year, write '00.'

Q. 103 and Q. 104: PRIOR RESIDENCE

Qs. 103 and 104 are about the place the respondent lived just before she moved to her current residence. If she has lived in more than one place before, we want to know which type of place – that is, city, town, or rural area – was the last one before her current place of residence. In Q. 103, that is why we say "just before."

In Q. 104 we ask about the [PROVINCE/REGION/STATE] the respondent lived in before she moved to her current residence. If she lived outside the country, circle '96' for OUTSIDE OF [COUNTRY].

Q. 105: MONTH AND YEAR OF BIRTH

Qs. 105 and 106 must be asked independently of the information on the Household Questionnaire. Even if you already asked the respondent her age when you were completing the Household Questionnaire, you must ask again for her date of birth on the Woman's Questionnaire.

If the respondent knows her date of birth, write it in the appropriate boxes for MONTH and YEAR. You will need to convert the month into numbers. For this, January is '01', February is '02', March is '03', and so on. If she does not know her month of birth, circle '98' for DON'T KNOW MONTH and ask her for the year of her birth. If she knows the year, write it in the boxes for YEAR. Try under all circumstances to obtain at least the year of birth.

If the respondent is unable to provide this information, ask whether she has any documentation such as an identification card or a birth or baptismal certificate that might give her date of birth. Circle '9998' for DON'T KNOW YEAR only if the respondent does not know and cannot provide any record showing her birth date.

Q. 106: AGE

This is one of the most important questions in the interview, since almost all analysis of the survey data depends on the respondent's age. You <u>must</u> ask Q. 106 even if the woman provided her birth date in response to Q. 105.

If the woman <u>knows</u> her age, write it in the space provided. If the woman <u>does not know</u> her age, you will need to use one of the following methods to estimate her age.

(a) If the **year of birth is reported** in Q. 105, compute the woman's age as follows:

- <u>Already celebrated birthday in the current year</u>. If the woman has had her birthday in the current year, subtract the year of birth from the current year [2015].
- <u>Not yet celebrated birthday in the current year</u>. If the woman has not yet had her birthday in the current year, subtract the year of birth from last year [2014].
- <u>Does not know when her birthday is</u>. If the woman does not keep track of the time within a year when her birthday falls, it is sufficient to subtract year of birth from the current year [2015].

(b) If the woman <u>does not know</u> her age, and <u>year of birth is not reported</u> in Q. 105, you will have to probe to try to estimate her age. There are several ways to probe for age:

1) Ask the respondent how old she was when she got married or had her first child, and then try to estimate how long ago she got married or had her first child.

Example: If she says she was 19 years old when she had her first child and that the child is now 12 years old, she is probably 31 years old.

2) Relate her age to that of someone else in the household whose age is more reliably known.

3) Try to determine how old she was at the time of an important event such as war, flood, earthquake, change in political regime, etc. and add her age at that time to the number of years that have passed since the event.

(c) The woman <u>does not know</u> her age and probing did not help.

If probing does not help in determining the respondent's age and date of birth was not recorded in Q. 106, you will have to estimate her age. Remember, this is a last resort to be used only when all your efforts at probing have failed.

Checking Consistency of Birth Date and Age Responses

If the woman answers both Qs. 105 and 106, i.e., she gives both her birth date and her age, you must check that her answers are consistent. There are two methods for checking whether the age and year of birth are consistent: the **arithmetic method** and the **chart method**. A detailed description of each method follows. You may use either method to check the consistency of birth date and age information.

Arithmetic Method

The arithmetic procedure requires that you first calculate the sum of the year of birth and the age. Use the margin of the questionnaire to do the necessary arithmetic. Then apply one of the following rules to determine if these responses are consistent.

(1) IF BOTH MONTH AND YEAR ARE RECORDED IN QUESTION 105

• If the month of birth is <u>before</u> the month of interview (the respondent has had her birthday this year), then her age plus the year of birth should equal the year of interview [2015].

Example: A respondent that you interview in July [2015] tells you that she was born in January 1969 and is [46] years old. Her responses are **consistent**, i.e., her month of birth (January) is before the month of interview (July) and the year of birth (1969) and age ([46]) sum to the year of interview ([2015]).

Another respondent that you interview in July [2015] says she was born in May 1991and she is [23] years old. Her responses are **inconsistent**, i.e., her year of birth (1991) and age ([23]) sum to [2014] rather than to [2015] as would be expected given that her month of birth (May) is before the month of interview (July).

• If the month of birth is after the month of interview (she has not had her birthday this year), then her age plus her year of birth should equal the previous year [2014].

Example: A respondent interviewed in July [2015] tells you that she was born in December 1982 and is [32] years old. Her responses are **consistent**, i.e., her month of birth (December) is after the month of interview (July) and the year of birth (1982) and age ([32]) sum to the previous year ([2014]).

Another respondent interviewed in July [2015] says that she was born in September 1977 and is [38] years old. Her responses are **inconsistent**, i.e., her year of birth (1977) and age ([38]) sum to [2015] rather than to [2014] as would be expected given that her birth month (September) is after the month of interview (July).

• If the month of birth is the same as the month of interview, then a sum of either [2014] or [2015] is acceptable.

(2) IF ONLY YEAR OF BIRTH IS RECORDED IN Q. 105.

Add the year of birth to the respondent's age. Accept the sum if it is equal to either to the year of interview [2015] or the previous year [2004].

Example: A respondent tells you she was born in 1985 and is [30] years old. Her answers are **consistent** since the sum of her year of birth (1985) and her age ([30]) is [2015].

Another respondent tells you she was born in 1985 and her age is [29] years. Her responses are **consistent** since the sum of the year of birth (1985) and her age ([29]) is [2014].

A third respondent tells you that she was born in 1985 and is [31] years old. Her responses are **inconsistent** since the sum of her year of birth and her age ([31]) is [2016].

Chart Method

You may use the Age/Birth-Date Consistency Chart (Figure 2) to check the consistency of the information the respondent provides. In using the chart, you will choose one of two approaches, depending on the type of information you have recorded in Q.105.

(1) IF BOTH MONTH AND YEAR ARE RECORDED IN Q. 105.

Enter the chart at the age you recorded in Q. 106. If the month of birth is <u>before</u> the month of interview (she has already had her birthday this year), use the <u>right</u> hand column to see what year of birth is consistent with that age. If the month of birth is <u>after</u> the month of interview (she has not yet had her birthday this year), use the <u>left</u> hand column to see what year of birth is consistent with that age.

If the year of birth recorded in Q. 105 is not the same as the year of birth in the chart, then Qs. 105 and 106 are inconsistent and you will have to make a correction.

(2) IF ONLY YEAR OF BIRTH IS RECORDED IN Q. 105.

Enter the chart at the age you recorded in Q. 106. The year of birth listed in either the left or right hand column is consistent with that age.

If the year of birth recorded in Q. 105 is not the same as one of the two years of birth recorded in the chart, then Qs. 105 and 106 are inconsistent and you will have to make a correction.

		of birth			of birth	
	Has not had Has already			Has not had	Has already	
	birthday in	had birthday		birthday in	had birthday	
Current	2015	in 2015	Current	2015	in 2015	
Age		t know	Age	Age Don't know		
0	2014		30	1984	1985	
1	2013	2014	31	1983	1984	
2 3	2012	2013	32	1982	1983	
	2011	2012	33	1981	1982	
4	2010	2011	34	1980	1981	
5	2009	2010	35	1979	1980	
6	2008	2009	36	1978	1979	
7	2007	2008	37	1977	1978	
8	2006	2007	38	1976	1977	
9	2005	2006	39	1975	1976	
10	2004	2005	40	1974	1975	
11	2003	2004	41	1973	1974	
12	2002	2003	42	1972	1973	
13	2001	2002	43	1971	1972	
14	2000	2001	44	1970	1971	
15	1999	2000	45	1969	1970	
16	1998	1999	46	1968	1969	
17	1997	1998	47	1967	1968	
18	1996	1997	48	1966	1967	
19	1995	1996	49	1965	1966	
20	1994	1995	50	1964	1965	
21	1993	1994	51	1963	1964	
22	1992	1993	52	1962	1963	
23	1991	1992	53	1961	1962	
24	1990	1991	54	1960	1961	
				1		
25	1989	1990	55	1959	1960	
26	1988	1989	56	1958	1959	
27	1987	1988	57	1957	1958	
20	1007	1007	50	1050	1057	

FIGURE 2. AGE/BIRTH-DATE CONSISTENCY CHART FOR SURVEY IN 2015

[Note: A new chart must be constructed for surveys in 2016 or later.]

HOW TO CORRECT INCONSISTENT ANSWERS

If the recorded birth date (Q. 105) does not agree the age in Q. 106, you must correct the inconsistency. Do this by further probing and adjusting the age, the birth date, or both. It is important to understand that <u>either or both</u> of the two pieces of information may be incorrect. Do not always assume that an inconsistency means, for instance, that the date of birth was given correctly and that the age is incorrect. It could be that the date or the age or both the date and the age are incorrect.

Remember, you **MUST** fill in an answer to Q.106.

Finally, before moving on to the next question, verify that the respondent is indeed eligible. If the woman is younger than 15 years or 50 years or older you have to terminate the interview. Do this tactfully by asking two or three more questions and then thank the respondent for her cooperation. Write INELIGIBLE on the cover page of the questionnaire.

When this happens, you must also correct the age and eligibility information for this woman in Columns (7) and (9) on the Household Questionnaire. In addition, you will have to correct the total number of eligible women reported on the cover page of the Household Questionnaire. Finally, you will need to correct your Interviewer's Assignment Sheet; cross out the woman's name on the assignment sheet and note in the observations that the woman was not eligible.

Note that you should correct the information on the woman's age in the Household Questionnaire only when it affects her eligibility status. Otherwise do not change the age response in the Household Questionnaire.

Q. 107: EVER ATTENDED SCHOOL

The term "school" means formal schooling, which includes primary, secondary, and post-secondary school, and any other intermediate levels of schooling in the formal school system. It includes technical or vocational training beyond the primary-school level, such as long-term courses in mechanics or secretarial work. However, this definition of school does <u>not</u> include preschool, Bible school or Koranic school, or short courses like typing or sewing.

Q. 108: HIGHEST LEVEL ATTENDED

Record the highest level the respondent ever attended, regardless of whether or not the year was completed. For example, if she attended secondary school for only two weeks, record SECONDARY.

Q. 109: HIGHEST GRADE/FORM/YEAR COMPLETED

For this question, record only the highest grade (form/year) that the respondent successfully completed at that level.

Example: if a woman was attending Grade 3 of secondary school and left school before completing that year, record '02'. Although Grade 3 was the highest year she attended, she completed two years of secondary school.

Note that you will record the number of years completed at the level that was recorded in Q. 108.

Example: If a woman attended only two weeks of Grade 1 of secondary school, record '00' for completed years.

Q.110: FILTER FOR EDUCATION LEVEL

Q. 111: LITERACY

Based on your knowledge of the respondent, choose the card with the language in which the respondent is likely to be able to read if she is literate. Show the first sentence on the card to the respondent. Give the respondent enough time to read the sentence; do not rush her. Record whether the respondent was not able to read the sentence at all, was able to read only parts of the sentence, or was able to read the whole sentence. If the respondent asks for a sentence in another language and you were provided a card with sentences in that language, show the respondent the appropriate card. If there is no card with sentences in the language required, circle '4' and specify the language.

It is important to avoid the problem of having other respondents in the household overhear the sentence being read. Subsequent respondents in the household might be able to repeat the sentence when they are interviewed, even if they are unable to read. If there is a second eligible respondent in the household, show her the second sentence on the card. Show the third respondent the third sentence on the card, and the fourth respondent the fourth sentence. If there are more than five respondents, start again with the first sentence on the card.

Q. 112: FILTER FOR LITERACY LEVEL

Q. 113: NEWSPAPER/MAGAZINE READING

The purpose of this question is to find out whether the respondent is exposed to influences outside her local community by means of reading newspapers or magazines. It does not matter what type of articles she reads, what language she reads in, or who buys the newspapers or magazines she reads. The question is simply about how often she reads them. Make sure that you read the entire question before accepting her answer.

If the respondent tells you that she is reading newspapers or magazines on the internet, this should still be considered as exposure to newspapers. The objective is to collect information on whether respondents are accessing newspapers or magazines, and if so, how frequently.

Q. 114: RADIO LISTENING

The purpose of this question is to establish whether the respondent is exposed to radio programming, by whatever means. Accessing the radio through the internet or cable services, or other means is also included here. If there is any doubt as to whether the respondent listens to the radio at least once a week, probe. For example, after probing, if she says "I listen almost every day, but during the planting season, I'm away and I don't listen at all," record "at least once a week", since she normally listens almost every day. It does not matter who owns the radio or what program she listens to. Again, make sure to read the entire question.

Q. 115: TELEVISION WATCHING

As with Qs. 114 and 115, the purpose is to get an idea of how much exposure the respondent has to influences outside her place of residence, this time through television broadcasts. It does not matter who owns the television or what program she watches.

A respondent watching television broadcasts via the internet on a computer, smart phone, or other means should still be considered as watching television, as long as she is accessing television broadcasts.

Q. 116: MOBILE TELEPHONE OWNERSHIP

Ask the respondent if she owns a mobile telephone. If the respondent says she has access to a mobile telephone, but the phone does not belong to her, record NO. If she says she owns a mobile telephone jointly with someone else, record YES.

Q. 117: FINANCIAL TRANSACTIONS BY MOBILE PHONE

Financial transactions include mobile banking (e.g., Mpesa), paying bills and loans, airtime transfers, transferring money to another person, receiving salary or payments.

Q. 118: BANK ACCOUNT ACCESS

Financial institutions include banks (both physical banks and electronic banks such as Mpesa), credit unions, and [country-specific financial institutions]. If the respondent has her own account or shares an account at a bank or other financial institution with someone else, record YES. If the respondent says someone in her household has an account at a financial institution, but she does not use it record NO.

Qs. 119-121: INTERNET USE

The Internet is a world-wide public computer network. Internet use includes accessing web pages, email, instant messaging, applications (such as WhatsApp), and social media (such as Facebook and Twitter). Internet access can be via a fixed or mobile network, and can occur via desktop, laptop, and tablet computers, mobile phones, and other devices such as e-readers, smart televisions, and game machines. These questions ask about ever use, use in the last 12 months, and frequency of use in the last month. It does not matter if the internet use takes place in the household the respondent is living or elsewhere.

Q. 122: RELIGION and Q. 123: ETHNICITY

If appropriate, country-specific questions on religion and ethnicity will be asked here.

Qs. 124 and 125: TRAVEL AWAY FROM HOME

Q.124 asks about the number of times within the 12 month-period prior to the interview that the respondent spent at least one night away from home. By away from home, we mean not only away from the physical structure where she resides, but her home community. For respondents who have been away from home, Q. 125 seeks information on whether any of the respondent's trips lasted more than one month (28 days).

Example: A respondent visits the capitol city every Friday morning to sell produce at the market but she has spent the night in the city only twice in the past 12 months. Record '02' in Q. 124, and circle '2' in Q. 125.

Example: A respondent recently visited her mother in the same village and slept there for the night. This does not count as a visit in Q. 124since the respondent did not travel away from her home community.

When you are interviewing a visitor to the household, the questions refer to trips away from the home where they usually reside. Thus, unless the visitor is from another household in the same community in which you are interviewing, the response in Q. 124 cannot be '00' (None) for a visitor.

C. Section 2: Reproduction

In this section, information is collected about the births that a woman has had during her life, her current pregnancy status, any pregnancies she had during the five-year period before the survey that did not end in a live birth, the timing of the start of her last menstrual period, and her knowledge of

the monthly menstrual cycle. This is a particularly important section, and you need to be especially careful to obtain all the required information.

GENERAL NOTES ABOUT Qs. 201-210 AND Qs. 211-221

These two groups of questions collect information about all births that the woman has had (no matter who the father is). It is important that you understand which events to include. We want to record all of the respondent's natural births. You should record all children who were born alive (that is, who showed signs of life by crying, breathing, or moving) even if they survived only for a few minutes. We want to know about all the woman's births even if the child no longer stays in the household or if the child is no longer alive.

It is also important to understand which events should not be recorded. <u>You must not record adopted</u> or foster children or children of relatives who may be living in the households. You also should not include any of her husband's children to whom the respondent did not give birth herself. Finally, you must not record children who were born dead (stillbirths), miscarriages, or abortions.

Q. 201: EVER GIVEN BIRTH

This question serves two purposes: to introduce the section and to learn whether the respondent has ever given birth. Even if the woman tells you that she never gave birth (Q. 201 is NO), you must go on to ask Q. 206 since she may not have told you about children who died very young.

Q. 202: ANY CHILDREN LIVING WITH HER

Read the question slowly. The sons and daughters being considered are her <u>OWN</u> natural (biological) children who live with her in her household (which will usually be the household in which the interview is being held, except for women who are visitors).

Q. 203: NUMBER OF CHILDREN LIVING WITH HER

Fill in the number of sons and daughters who live with the respondent. If she has only sons living with her, write '00' in the boxes for daughters, and vice versa. Remember that we are only interested in the respondent's <u>OWN</u> natural (biological) children and not foster children, children of her husband by another woman, or children of a relative.

Note that it is never correct to record '00' in the boxes for <u>both</u> sons and daughters since women who have no children living at home should not be asked Q. 203.

Qs. 204 and 205: ANY CHILDREN LIVING ELSEWHERE

These questions refer to the respondent's sons and daughters who are alive but not living with her. For example, they may be living with a relative, may be staying in a boarding school, may have been given up for adoption, or may be grown-up children who have left home. If she has only sons living elsewhere, write '00' in the boxes in Q. 205 for daughters, and vice versa. Make sure the respondent is not reporting dead children in this question.

Qs. 206 and 207: CHILDREN WHO DIED

These questions on children who have died are extremely important and are among the most difficult on which to obtain accurate data. Some respondents may fail to mention children who died very young, so if a woman answers NO, it is important to probe by asking, "Any baby who cried, who made any movement, sound, or effort to breathe, or who showed any other signs of life even if for a very short time?" Some respondents may be reluctant to talk about this subject and may become sad or upset that you are asking such questions. Be sympathetic and tactful in such situations. Say that you know the subject is painful but that the information is important.

Q. 208: TOTAL BIRTHS

Add up the numbers in Qs. 203, 205, and 207 and enter the total in Qs. 208 and 209.

Q. 209: CHECKING TOTAL WITH RESPONDENT

Place the answer to Q. 208 in the blank in Q. 209 and then ask the respondent whether the total is correct. If she says NO, check the box NO and then check your addition, and return to Qs. 201-208 to check with the respondent whether you have obtained the information correctly.

Example: Starting with Q. 203, you would ask, "You have two sons and one daughter living with you. Is that correct?" Do the same for Qs. 205 and 207 and then enter the correct sum in Qs. 208 and 209.

Once you have made sure the total number of births is correct, draw two lines through the "NO" box (because it's no longer true), and then mark the "YES" box and proceed with Q. 210.

Q. 210: FILTER FOR NUMBER OF BIRTHS

BIRTH HISTORY TABLE: Qs. 211-221

In the birth history table (Figure 3), we want a complete list of all the <u>births</u> the respondent has had <u>in</u> the order in which they occurred starting with her first birth.

Q. 211: REQUEST FOR BIRTH HISTORY

Begin the section by informing the respondent that we would like to record the names of all of her children, from all marriages and unions, whether or not they are still alive, from the first to the last. The only births we will not include are stillbirths.

If at any time you find that the children are not listed in chronological order, <u>do not</u> erase the information. Instead, correct the birth order Line Numbers and draw arrows to indicate the correct order.

Q. 212: CHILD'S NAME

Record the name of each child that the respondent mentions on a separate line in Q. 212, beginning with the first born and continuing until the last born. If the woman reports that she had a multiple birth (twins, triplets, etc.), record each of the children on a separate line.

Write the name that distinguishes that child from the others—in other words, if there are two children, Harvey Johnson and Matilda Johnson, write "Harvey Johnson" and "Matilda J.," not "H. Johnson" and "M. Johnson." If the baby never had a name, either because it is still very young or because it died very young, write "Baby" for the name.

Q. 213: CHILD'S SEX

Circle the code for the sex of the child. Although you can often tell the sex from the name, check with the respondent by saying, for example, "and Joyce is a girl?" Do not assume the sex of the child from the name.

Note that there is a thick vertical line separating Q. 213 from Q.214. It is meant to remind you to complete Q. 212 and Q. 213 for all of the respondent's births, before moving on to Q. 214.

FIGURE 3. BIRTH HISTORY TABLE

	SECTION 2. REPRODUCTION								
REC	ORD NAME	S OF ALL T	e names of all your b THE BIRTHS IN 212. NAL QUESTIONNAIF	RECORD T	WINS AND TR	RIPLETS O	N SEPARATE ROV	ou had. VS. IF THERE ARE MOR	E THAN 10
212	213	214	215	216	217 IF ALIVE:	218 IF ALIVE:	219 IF ALIVE:	220 IF DEAD:	221
What name was given to your (first/ next) baby? RECORD NAME. BIRTH HISTORY	Is (NAME) a boy or a girl?	Were any of these births twins?	On what day, month, and year was (NAME) born?	Is (NAME) still alive?	RECORD AGE IN COMP- LETED	IF ALIVE. Is (NAME) living with you?	RECORD HOUSEHOLD LINE NUMBER OF CHILD. RECORD '00' IF CHILD NOT LISTED IN HOUSEHOLD.	He DEAD. How old was (NAME) when (he/she) died? IF '12 MONTHS' OR '1 YR', ASK: Did (NAME) have (his/her) first birthday? THEN ASK: Exactly how many months old was (NAME) when (he/she) died? RECORD DAYS IF LESS THAN 1 MONTH; MONTHS IF LESS THAN TWO	Were there any other live births between (NAME OF PREVIOUS BIRTH) and (NAME), including any children who died after birth?
NUMBER.					YEARS. AGE IN		HOUSEHOLD	YEARS; OR YEARS.	
01	BOY 1	SING 1	DAY	YES 1	YEARS	YES 1		DAYS 1	
	GIRL 2	MULT 2	MONTH	NO 2		NO 2		MONTHS 2	
			YEAR	(SKIP TO 220)			(NEXT BIRTH)	YEARS 3	
02	BOY 1	SING 1	DAY	YES 1	AGE IN YEARS	YES 1	HOUSEHOLD LINE NUMBER	DAYS 1	YES 1 (ADD
	GIRL 2	MULT 2	MONTH	NO 2 ↓		NO 2		MONTHS 2	BIRTH)
			YEAR	(SKIP TO 220)			♦ (SKIP TO 221)	YEARS 3	NO 2 (NEXT BIRTH)
03	BOY 1	SING 1	DAY	YES 1	AGE IN YEARS	YES 1	HOUSEHOLD LINE NUMBER	DAYS 1	YES 1 (ADD BIRTH)
	GIRL 2	MULT 2	MONTH	NO 2 ↓		NO 2		MONTHS 2	ыктн)
			YEAR	(SKIP TO 220)			♦ (SKIP TO 221)	YEARS 3	NO 2 (NEXT BIRTH)
04	BOY 1	SING 1	DAY	YES 1	AGE IN YEARS	YES 1	HOUSEHOLD	DAYS 1	YES 1
	GIRL 2	MULT 2	MONTH	NO 2		NO 2		MONTHS 2	BIRTH)
			YEAR	(SKIP TO 220)			↓ (SKIP TO 221)	YEARS 3	NO 2 (NEXT BIRTH)
05	BOY 1	SING 1	DAY	YES 1	AGE IN YEARS	YES 1	HOUSEHOLD LINE NUMBER	DAYS 1	YES 1
	GIRL 2	MULT 2	MONTH	NO 2 ↓		NO 2		MONTHS 2	BIRTH)
			YEAR	(SKIP TO 220)			∳ (SKIP TO 221)	YEARS 3	NO 2 (NEXT BIRTH)

Q. 214: SINGLE OR MULTIPLE BIRTHS

Record the status of each birth (SINGLE or MULTIPLE) in Q. 214.

Note that there is also a thick vertical line separating Q. 214 from Qs. 215. It is meant to remind you to complete Q. 214 for all of the respondent's births, before proceeding to ask Qs. 215-221 for each birth. In other words, only after you have completed Qs. 212-214 for all births, are you are ready to proceed with Qs. 215-221. Ask all the questions for one child before going on to the next child.

Q. 215: DAY, MONTH AND YEAR OF BIRTH

When collecting information on a child's birth date, always look at any documents you collected for the child at the beginning of the interview (e.g., birth certificate or immunization record) to see whether a date of birth was recorded. Before entering a date from these documents, however, check with the respondent to determine whether she believes the date is accurate. In some cases, the information on the document may be the date when the birth was recorded and not the date when the child was born.

If the respondent gives you a year of birth but does not know the day or month of birth, probe to get an estimate of the day and month.

Example: if a respondent says her daughter was born in 1997, but she does not know which day or month, ask her whether she gave birth in the dry or wet season, whether she remembers if she was pregnant at Christmas or Easter time, or during some other significant event/season of the year to try to determine at least the month of birth. Convert months to numbers, as before. If you have no information on the day of birth, write '98' for DAY. If you cannot estimate a month, write '98' for MONTH. You <u>must</u> provide a year of birth.

If the respondent cannot recall the year when the birth occurred, you need to probe carefully. See if the respondent knows a firm birth date for any other child in the household and relate it to that.

Example: if she knows the second child was born in 1994 and the first child was just a year old at that time, enter '1993'.

You must enter a year for all children, even if it is just your best estimate.

Q. 216: SURVIVAL STATUS

Circle the code for whether the child is still alive or not. If the child is dead, skip to Q. 220.

Q. 217: AGE OF CHILD

The age of all living children should be recorded in <u>completed</u> years.

Example: A child who will become three years old next month should be recorded as '02' years today. A child less than one year old will be recorded as age '00' years.

Sometimes, a mother will not know the current age of her child. In this case, you may rephrase the question to, "How many years ago was John born?" You can also use other available information such as relating John's age to the age of a child she does know.

Example: The mother may know that her youngest child was born one year ago and that John was around two years old at that time, in which case John would be three years old now.

You MUST record an age for all children who are still alive.

CONSISTENCY CHECK: DATE OF BIRTH AND AGE

You are not finished with Q. 217 until you have checked the consistency between Qs. 215 and Q. 217. Check their consistency by using either the arithmetic or chart procedure:

Arithmetic procedure. Add the year of birth and the age. If the child has already had a birthday this year (month of birth is prior to month of interview), the sum should be 2015. If the child has not had a birthday yet this year (month of birth is after month of interview), the sum should be 2014. If the child's month of birth is the same as the month of interview, or if the month of birth is not known, the sum can be either 2014 or 2015.

Age/Birth Date Consistency Chart. Locate the age on the chart (Figure 2). Check that the birth year is consistent with that age in the chart. Use the <u>right</u> hand column if the month of birth is <u>before</u> the month of interview and the <u>left</u> hand column if the month of birth is <u>after</u> the month of interview. If the month of birth is the same as the interview or the month is not known, the year of birth must be the same as one of the two years of birth recorded in the chart.

Both these procedures are explained in more detail after Qs. 102 and 103.

If year of birth date and age are not consistent, probe to get the correct information. Remember when probing, that <u>either or both</u> of the responses—age or birth date—may be wrong.

Q. 218: CHILD LIVING WITH MOTHER

This question is important in determining the extent to which children live away from their natural (biological) mothers. If a child is away at boarding school or lives with other people on a permanent basis, record NO. If the child is away for a short while but usually lives with the mother, record YES.

Q. 219: HOUSEHOLD LINE NUMBER OF CHILD

In Q. 219, record the line number of the child from Column 1 of the Household Schedule, which is found in the Household Questionnaire. If the child is not living in the household, enter '00' in the boxes. If the child is not listed in the Household Schedule, but the mother says that the child is in fact a usual resident or a visitor in the household, add the child to the Household Schedule.

Be careful in recording the line number from the Household Schedule since any errors will cause problems during data processing.

After completing Q. 219 for the first-born child, proceed to Q. 215 for the next birth. For all other births, you will skip to Q. 221 after filling in the information in Q. 219.

Q. 220: AGE AT DEATH

If you are following the skip pattern correctly, you will be asking this question only for children who have died.

For all children who have died, you must record an age at death in Q. 220, even if it is only a best estimate. Age at death information is recorded in days, months, <u>or</u> years, depending on the child's age at the time of death.

• If the child was <u>less than one month old</u> at death, circle '1' and write the answer in DAYS.

- If the child was <u>at least one month old but less than two years old</u> when he or she died, circle '2' and write the answer in MONTHS.
- If the child was <u>two years old or older</u> when he or she died, circle '3' and write the answer in YEARS.

If the instruction in Q. 220 is followed correctly, you should <u>never</u> record <u>'00' months or '00' or</u> <u>'01' years</u>.

Here are some examples of how to record age at death:

	DAYS1	
"She was 3 years old when she died."	MONTHS2	
	YEARS	
	DAYS1	
"He was only six months old."	MONTHS	
	YEARS3	
	DAYS1 0 5	
"She died when she was 5 days old."	MONTHS2	
	YEARS3	
	DAYS1	
"He was 4 and a half months old."	MONTHS	
	YEARS3	
"He was 2 weeks old when he passed away."	DAYS1 1 2	
After probing you learn that the baby was	MONTHS2	
actually 12 days old when he died.	YEARS3	
	DAYS	
"She died on the same day she was born.	MONTHS2	
	YEARS3	

Some points to remember in completing Q. 220:

- Use completed units. You should give the answer in completed units, i.e., if she says "four and a half months," record MONTHS '04'.
- Convert answers given in weeks to days or months.
 - If the answer is **less than four weeks**, probe to find out the **exact age at death in days**. For example, if the answer is "three weeks," probe for the number of days. If the mother says 19 days, record DAYS '19'.

- If the answer is **four weeks or more**, convert the answer to completed months. An answer of "seven weeks" would be recorded as MONTHS '01'.
- **Probe when the answer is "one year"**. We know that often mothers will round off their answer if a child died close to the first birthday, i.e., the mother is likely to respond "one year old" even if the child really was younger (e.g., 10 months or 11 months) or older (e.g., 13 or 14 months) at the time of death. Therefore, anytime a woman responds "one year" or "12 months" to this question, probe by asking, "Did (NAME) have (his/her) first birthday?" followed by "Exactly how many months old was (NAME) when (he/she) died?"

"She died when she was one year old."	DAYS1			
After probing, you may learn that the child was	MONTHS	1	3	
actually 13 months old.	YEARS3			

In responding to this question, a respondent may tell you that the baby was not alive when it was born. If she does, probe by saying, "Did the baby cry or show any sign of life when it was born?" If she says the baby was dead when it was born, cross out all entries for this child in the birth history table. Make sure to renumber the birth order numbers in Q. 212 when this occurs. Also correct the information recorded in Qs. 202-210 where necessary.

Q. 221: PROBING THE INTERVAL BETWEEN BIRTHS

The purpose of this question is to make sure that we have not missed any of the respondent's own births. For all births except the woman's first born, you must ask the respondent whether there were any live births between the previous birth and the birth of that child. If the woman tells you there was no other birth, record NO in Q. 221. Then proceed with Q. 215 for the next birth (or with Q. 222 if you were asking Q. 221 for the respondent's last birth).

If the woman tells you that there was another birth, record YES in Q. 221. Then draw an arrow showing the birth's proper location in the history, correct the birth order numbers in Q. 212 for that child and for all subsequent births in the history. As appropriate, also correct the information recorded in Qs. 202-210.

Example: Initially a respondent tells you that she has had three births, first Michael, followed by David, and then Mary. After recording all of the information for Qs. 212-220 for David as appropriate, you ask Q. 221: "Were there any other live births between the birth of Michael and David?" The woman tells you there was a birth after Michael and before David. Record YES in Q. 221 and add that birth to the end of the birth history.

Draw an arrow to show the location of the birth between Michael and David. Correct the birth order number in Q. 212 for all births following Michael, i.e., the birth order number for the baby entered at the end of the table should be changed to '02', the birth order number for David will become '03' and for Mary, '04'. You may also have to correct the information in Qs. 202-210 if the woman had not included the baby in her responses to those questions. Finally, before going on to David, ask Qs. 212-221 for the birth between Michael and David.

OTHER POINTS ABOUT THE BIRTH HISTORY TABLE

 <u>Recording of age at death, year of birth, and age of living children</u>. For <u>day</u> and <u>month</u> of birth in Q. 215, it is permissible to record Code '98' for DON'T KNOW as an answer. However, for <u>year</u> of birth (Q. 215), age of living children (Q. 217), and age at death (Q. 220), you <u>must</u> record an answer. It is very important to obtain information for these questions, so you must probe for this information and, if necessary, make your best estimate on the basis of the woman's answers.

- 2) <u>Recording of information on twins (or triplets, etc.).</u> If there are any twins, record the information about each twin on a separate line. If the twins are the respondent's last birth and if one twin is dead, record the living twin last. By doing this, you will be able to talk about the living twin first when you get to Section 4, which may be more comforting for the respondent.
- 3) <u>Recording information for more than 10 births</u>. There are lines for 10 births in the table. If in an exceptional case you find a respondent with more than 10 births, write at the bottom of the table CONTINUED ON A SEPARATE QUESTIONNAIRE, STARTING WITH THE SECOND ROW. Write the word CONTINUATION and complete the identification information on the cover page of the second questionnaire. Cross off the first line entirely. Then change the number '02' on the birth history in the second questionnaire to a '11' and so on. After you have recorded information in the birth history for the additional birth(s), return to the first questionnaire to complete the interview.
- 4) <u>Correcting of reported sequence of births</u>. If you find that the respondent has reported a birth out of the correct order, draw an arrow indicating the position in the table where it belongs according to the date when it occurred, and correct the Line Numbers printed in Q. 212.
- 5) <u>Checking birth interval</u>. Check the dates of each birth. If any two children are reported born less than seven months apart, e.g., December 2008 and May 2009, probe and correct the dates. Either the December birth occurred earlier or the May birth occurred later, or both.

Q. 222: PROBING THE INTERVAL SINCE LAST BIRTH

This question is similar to Q. 221 but is specifically designed to probe the time that has passed since the last birth.

Example: If Mary is a respondent's last birth, and she was born in 2004, ask, "Have you had any live births since the birth of Mary?"

If there <u>was no</u> birth after Mary, record NO in Q. 222. If the woman tells you there <u>was</u> a birth since Mary, record YES in Q. 222 and add that birth to the end of the birth history. Then ask Qs. 212-221 for that birth. You may also have to correct the information in Qs. 202-210.

Q. 223: CONSISTENCY OF TOTAL BIRTHS

Check that the number in Q. 208 is the same as the number of births listed in the birth history table. If the number in Q. 208 is the same as the number of births recorded in the table, mark the box labeled NUMBERS ARE SAME and proceed to Q. 224.

If the number recorded in Q. 208 is not the same as the number of births in the table, mark the box labeled NUMBERS ARE DIFFERENT. Then you must probe to find the cause of the difference and correct it before you continue to Q. 224. Once you have corrected the problem, draw two lines through the NUMBERS ARE DIFFERENT box (because it's no longer true), and then mark the NUMBERS ARE SAME box. When properly completed, your questionnaire must always have the same number of births in the table as the number recorded in Q. 208.

Q. 224: NUMBER OF BIRTHS IN [2010] OR LATER

Check Q. 215 and count how many births occurred in [2010] or later. You must include all births in [2010] or later, even if they later died. If the respondent did not have any births in [2010] or later, circle '0' (NONE) and skip to Q. 226.

Q. 225: BIRTHS ON THE CALENDAR

Each birth in [2010] or later should be entered in the calendar which is included at the end of the Woman's Questionnaire. First place a 'B' in the month of birth and write the child's name to the left of the 'B' code. Then ask how many months of pregnancy the woman had completed when she gave birth. Record 'P' in each of the preceding months according to the duration of the pregnancy. The number of 'P's must be one less than the number of months that the pregnancy lasted.

Example: The respondent gave birth to one child, Marie, in the period since January 2010. She reports that she had completed nine months of pregnancy when she gave birth to Marie in November 2013. Record a 'B' in the calendar in November 2013 and record 'P's in each of the preceding 8 months, i.e., in the months March through October 2013. Write 'Marie' to the left of the month in which Marie was born, i.e., November 2013.

More detailed instructions on how to complete the calendar are provided in Section M below.

Q. 226: CURRENT PREGNANCY STATUS

Q. 227: MONTHS OF PREGNANCY

Record the answer in <u>completed</u> months, putting a zero in the first box if she has completed nine or fewer months of pregnancy. You may need to check that the woman is responding in completed months.

Example: If the woman answers that she is 'five months pregnant', ask "Are you in your fifth month of pregnancy, or have you completed your fifth month of pregnancy?" Record '04' if she responds she is in the fifth month of pregnancy and '05' if she has completed five months of pregnancy.

You also must record her pregnancy in the calendar. Write 'P' in the month of interview and for the preceding months of pregnancy. The total number of months recorded with 'P' for the current pregnancy will be the same as the number recorded in Q. 227, i.e., the number of <u>completed</u> months of pregnancy.

If the woman does not know how many months she has been pregnant, probe to get an estimate by asking, for example, about the date of her last menstrual period.

Qs. 228 and 229: DESIRED TIMING OF PREGNANCY

If respondent answers YES for 228, go to Q. 230. Otherwise, proceed to Q. 229.

In Q. 229, if the respondent has one or more birth, check the 'ONE OR MORE box to the left and ask Q. 229a). If the respondent has no births, check the 'NONE' box to the right and ask Q. 229b).

Q. 230: PREGNANCIES NOT ENDING IN LIVE BIRTH

We want to know whether the respondent had any pregnancies that did not result in a live birth. To ensure that none are missed, the question specifically mentions the three ways a pregnancy can be terminated. If a pregnancy ended <u>early and involuntarily</u>, it was a <u>miscarriage</u>. If a woman <u>voluntarily</u>

ended a pregnancy, it was an <u>abortion</u>. If a woman <u>gave birth</u> to a child that showed <u>no signs of life</u>, it was a <u>stillbirth</u>.

Q. 231: DATE OF LAST PREGNANCY LOSS

If a respondent has had a pregnancy that did not end in a live birth, ask about when the most recent such pregnancy ended and record the month and year in the boxes. If the woman cannot remember the date, use probes similar to those discussed in Q. 215.

Q. 232: FILTER FOR DATE OF LAST PREGNANCY THAT ENDED IN MISSCARIAGE, ABORTION OR STILLBIRTH

Os. 233-234: TIMING AND DURATION OF LAST LOST PREGNANCY

The series of questions in this table are asked only of women who lost one or more pregnancy in pregnancy in January [2010] or later.

Begin by asking Q. 234. Record how long the pregnancy lasted in completed months in the boxes provided. If the woman responds in weeks, you will have to convert the answer to months.

Q. 235: OTHER PREGNANCY LOSSES SINCE JANUARY [2010]

Up to this point, the respondent has told you the date (Q. 231) and duration (Q. 234) of her most recent pregnancy loss. Now, in Q. 235, ask her whether she has had any other pregnancies (miscarriage, abortion, or stillbirth) that did not result in a live birth since January [2010]. If she responds YES, go to Row 02 in the table and ask Qs. 233-235. Repeat as necessary. If she responds NO to Q. 235, proceed to Q. 236.

There are lines for four terminations in the table. If there are more than four pregnancies since January [2010] that did not end in a live birth, write at the bottom of the table CONTINUED ON A SEPARATE QUESTIONNAIRE, STARTING WITH THE SECOND ROW. Write the word CONTINUATION and complete the identification information on the cover page of the second questionnaire. Cross off the first line entirely. Then change the number '02' on the table in the second questionnaire to a '05' and so on. After you have recorded information in the table for the additional terminations, return to the first questionnaire to complete the interview.

Q. 236: ENTER LOST PREGNANCIES ON THE CALENDAR

Any pregnancy that <u>ended</u> in January [2010] or later and did not result in a live birth should be recorded in the calendar. The total number of months in which codes are recorded in the calendar should equal the number of months recorded in Q. 234.

Example 1: A woman had a pregnancy end in a stillbirth in May 2012 in the eighth month of her pregnancy. Record '07' in Q. 234 because she had completed seven months of pregnancy. Then place a 'T' in the calendar next to May 2012 and a 'P' in each of the <u>six</u> months preceding May 2012 i.e., in each month in the calendar from November 2011 through April 2012.

Example 2: A woman tells you that the last pregnancy she lost ended in August 2014 after 14 weeks of pregnancy. Record '03' in Q. 234 because she had completed three months of pregnancy. Then place a 'T' in the calendar next to August 2014, the month and year in which the pregnancy terminated, and a 'P' in each of the two preceding months that the woman was pregnant (i.e., June and July 2014).

Q. 237: NON-LIVE BIRTH PREGNANCY PRIOR TO JANUARY [2010]

This question refers to pregnancies that ended before [2010] that did not result in a live birth.

Example: A respondent had one non-live birth pregnancy that started in October [2009] but terminated four months later in February [2010]. In Q. 236, circle '2' for NO because the pregnancy did not end before January [2010].

Check that there is a calendar entry for this pregnancy. The entry should include only the months in which the woman was pregnant in [2010], i.e., a 'T' should have been entered in February [2010] and a 'P' in January [2010].

Q. 238: DATE OF TERMINATION OF LAST LOST PREGNANCY

Record the month and year in which the last pregnancy ending before January 2010 that did not result in a live birth. Follow the same procedure for converting months to a number, for example, '02' for February. If the woman cannot remember the date, use the probes discussed in Q. 215.

Q. 239: START OF LAST MENSTRUAL PERIOD

The answers to this question will help to determine whether any of the respondents are actually menopausal or infecund because they have not had their periods in a long time. This is important in any study of fertility since menstruation is directly linked to pregnancy.

Record the respondent's answer in the units that she uses.

Example: if she says "three weeks ago," circle '2' and record WEEKS AGO '03'. If she says "Four days ago," circle '1' and record DAYS AGO '04'.

If the respondent appears to be rounding off her answer, probe for an exact answer. For example, if she says "About a week ago," say, "Do you remember which day? Was it before or after the weekend?"

If she tells you she is in menopause or she has had a hysterectomy, record IN MENOPAUSE/HAS HAD HYSTERECTOMY. A woman who is too old to menstruate or become pregnant is described as being in menopause. A hysterectomy is an operation to remove the uterus. If she has not menstruated since the birth of her last child, record BEFORE LAST BIRTH. If she has never menstruated, record NEVER MENSTRUATED.

In some cases, the respondent may give you the date that her last menstrual period began. If that happens, write the date in the space provided on the questionnaire. Then calculate the length of time since that date, and record it in the appropriate units. Note that it is not necessary to obtain a date. The space is provided only for cases in which the respondent gives you a date.

Qs. 240 and 241: KNOWLEDGE OF MONTHLY CYCLE

First, ask Q. 240 to see whether the woman thinks there are times during a woman's monthly cycle when she is more likely to become pregnant. If she says there is no time that is more likely than another or she does not know, record the response and skip to Q. 242. If she says there is a time when a woman is more likely to become pregnant, record YES and ask Q. 241. Make sure to read the entire question mentioning each of the four possible times before recording her response.

Q. 242: KNOWLEDGE OF POST-PARTUM FERTILITY

Ask whether the respondent thinks that a woman can get pregnant after giving birth but before her menstrual period returns.

D. Section 3: Contraception

This section collects information relating to the knowledge and use of various contraceptive methods which a couple can use to avoid or delay pregnancy. The topic of contraception and family planning may be considered a personal matter by a respondent, and she may feel embarrassed to talk about it. To overcome her embarrassment, you must show that you do not feel embarrassed or uncomfortable in any way. Ask these questions as if they were no different from any other questions in the questionnaire. If she is hesitant to answer any of these questions, reassure her that everything she says will be treated confidentially and that the same questions are being asked of women all over the country.

Q. 301: Contraceptive Table

The contraceptive table (Figure 4) is used to record the information that the respondent provides about her knowledge and use of specific contraceptive methods in response to Q. 301. This is how you should work through this table:

1) Read the introductory sentence at the top of the table.

Then, starting at the top of the list, ask "Have you ever heard of (METHOD)?" Circle Code '1' if she knows the method and '2' if she does not know the method.

The respondent may not always understand what you are talking about when you describe a particular method. In such cases, repeat the description. If she still does not understand, you may need to explain the method in different words or in slightly greater detail.

Description of Contraceptive Methods

In order to complete the contraceptive table accurately and completely, it is important that you have some knowledge of contraceptive methods yourself and that you are familiar with the names that people use to refer to each method. The following provides additional information on selected methods that are included in the contraceptive table that may be useful in completing the table:

<u>FEMALE STERILIZATION</u>. There are several types of operations a woman can have that will make her sterile, including a "tube tie" or the removal of the uterus (i.e., a hysterectomy) or ovaries. Operations to remove the womb or uterus may be performed for reasons other than to provide contraceptive protection, e.g., because the woman experienced a problem during delivery, the woman had recurrent spells of heavy bleeding, or cancer was found. Only when the operation was performed to enable the woman to stop having children should you record it as a sterilization.

<u>MALE STERILIZATION</u>. This is a comparatively minor operation done on men for contraceptive purposes. It is also called vasectomy.

<u>IUD.</u> Women can have a plastic, T-shaped device placed inside them by a doctor or a nurse. There are two types of IUDs: hormone IUDs and copper IUDs. Both types are

effective in preventing pregnancy. The IUD is a reversible form of contraception and can be used for up to 5-10 years (depending on type) before needing to be replaced.

<u>INJECTABLES</u>. An injection of hormone that is released slowly into the bloodstream can be given regularly to women to prevent pregnancy. The most common type of injectable contraceptive is given every three months. This is known as *depomedroxyprogesterone acetate* (DMPA), Depo Provera, Depo, or *Megestron*[®]. Another injectable contraceptive, NET EN (also called *Noristerat*[®]) is given every two months.

01 Female Sterilization. PROBE: Women can have an operation to avoid having any more children. YES NO 02 Male Sterilization. PROBE: Men can have an operation to avoid having any more children. YES NO 03 IUD. PROBE: Women can have a loop or coil placed inside them by a doctor or a nurse which can prevent pregnancy for one or more years. YES NO 04 Injectables. PROBE: Women can have an injection by a health provider that stops them from becoming pregnant for one or more months. YES NO 05 Implants. PROBE: Women can have one or more small rods placed in their upper arm by a doctor or nurse which can prevent pregnancy for one or more years. YES NO 06 Pill. PROBE: Women can take a pill every day to avoid becoming pregnant. YES NO 07 Condom. PROBE: Women can put a rubber sheath on their penis before sexual intercourse. YES NO 08 Female Condom. PROBE: Mome can place a sheath in their vagina before sexual intercourse. YES NO 09 Emergency Contraception. PROBE: As an emergency measure, within three days after they have unprotected sexual intercourse, women can take special pills to prevent pregnancy. YES NO 10 Standard Days Method. PROBE: up to six months after childbirth, before the menstrual period has returned, women uses a string of colored beads to know the days she can get pregnant. On the days she can get pregnant, she uses a condom or does not have sexual intercourse. YES NO 11 Lactational Amenorrhea Method (LAM). (3) YES	
PROBE: Men can have an operation to avoid having any more children. NO 03 IUD. PROBE: Women can have a loop or coil placed inside them by a doctor or a nurse which can prevent pregnancy for one or more years. NO 04 Injectables. PROBE: Women can have an injection by a health provider that stops them from becoming pregnant for one or more months. YES 05 Implants. PROBE: Women can have one or more small rods placed in their upper arm by a doctor or nurse which can prevent pregnancy for one or more years. NO 06 PIII. PROBE: Women can take a pill every day to avoid becoming pregnant. YES 07 Condom. PROBE: Mome can put a rubber sheath on their penis before sexual intercourse. YES 08 Female Condom. PROBE: As an emergency measure, within three days after they have unprotected sexual intercourse, women can take special pills to prevent pregnancy. YES 09 Emergency Contraception. YES 10 Standard Days Method. YES (2) PROBE: As an emergency measure, within three days after they have unprotected sexual intercourse. NO 11 Lactational Amenorthea Method (LAM). YES NO (2) PROBE: Up to six mont	
PROBE: Women can have a loop or coil placed inside them by a doctor or a nurse which can prevent pregnancy for one or more years. NO	
PROBE: Women can have an injection by a health provider that stops them from becoming pregnant for one or more months. NO 05 Implants. PROBE: Women can have one or more small rods placed in their upper arm by a doctor or nurse which can prevent pregnancy for one or more years. YES 06 Pill. PROBE: Women can take a pill every day to avoid becoming pregnant. YES 07 Condom. PROBE: Men can put a rubber sheath on their penis before sexual intercourse. YES 08 Female Condom. PROBE: Women can place a sheath in their vagina before sexual intercourse. YES 09 Emergency Contraception. PROBE: Women can place a sheath in their vagina before sexual intercourse. YES 09 Emergency Contraception. PROBE: As an emergency measure, within three days after they have unprotected sexual intercourse, women can take special pills to prevent pregnancy. YES 10 Standard Days Method. PROBE: A woman uses a string of colored beads to know the days she can get pregnant. On the days she can get pregnant, she uses a condom or does not have sexual intercourse. YES NO 11 Lactational Amenorrhea Method (LAM). PROBE: Up to six months after childbirth, before the menstrual period has returned, women use a method requiring frequent breastfeeding YES NO	
PROBE: Women can have one or more small rods placed in their upper arm by a doctor or nurse which can prevent pregnancy for one or more years. NO NO 06 Pill. PROBE: Women can take a pill every day to avoid becoming pregnant. YES NO 07 Condom. PROEE: Men can put a rubber sheath on their penis before sexual intercourse. YES NO 08 Female Condom. PROEE: Women can place a sheath in their vagina before sexual intercourse. YES NO 09 Emergency Contraception. PROBE: As an emergency measure, within three days after they have unprotected sexual intercourse, women can take special pills to prevent pregnancy. YES NO 10 Standard Days Method. PROBE: A woman uses a string of colored beads to know the days she can get pregnant. On the days she can get pregnant, she uses a condom or does not have sexual intercourse. YES NO 11 Lactational Amenorrhea Method (LAM). PROBE: Up to six months after childbirth, before the menstrual period has returned, women use a method requiring frequent breastfeeding YES NO	
PROBE: Women can take a pill every day to avoid becoming pregnant. NO	
PROBE: Men can put a rubber sheath on their penis before sexual intercourse. NO	
PROBE: Women can place a sheath in their vagina before sexual intercourse. NO 09 Emergency Contraception. (1) PROBE: As an emergency measure, within three days after they have unprotected sexual intercourse, women can take special pills to prevent pregnancy. YES 10 Standard Days Method. YES (2) PROBE: A woman uses a string of colored beads to know the days she can get pregnant. On the days she can get pregnant, she uses a condom or does not have sexual intercourse. NO 11 Lactational Amenorrhea Method (LAM). YES 13 PROBE: Up to six months after childbirth, before the menstrual period has returned, women use a method requiring frequent breastfeeding YES	
(1) PROBE: As an emergency measure, within three days after they have unprotected sexual intercourse, women can take special pills to prevent pregnancy. NO	
 (2) PROBE: A woman uses a string of colored beads to know the days she can get pregnant. On the days she can get pregnant, she uses a condom or does not have sexual intercourse. 11 Lactational Amenorrhea Method (LAM). (3) PROBE: Up to six months after childbirth, before the menstrual period has returned, women use a method requiring frequent breastfeeding 	
(3) PROBE: Up to six months after childbirth, before the menstrual period has returned, women use a method requiring frequent breastfeeding NO	
12 Rhythm Method. YES PROBE: To avoid pregnancy, women do not have sexual intercourse on the days of the month they think they can get pregnant. NO	
13 Withdrawal. YES PROBE: Men can be careful and pull out before climax. NO	
14 Have you heard of any other ways or methods that women or men can use to avoid pregnancy?	
(SPECIFY) YES, TRADITIONAL METHOD	
(SPECIFY)	

<u>IMPLANTS</u>. Also called Norplant, these are small rods surgically implanted in a woman's upper arm. They usually protect a woman against pregnancy for five or more years.

<u>PILL.</u> Women can take a pill every day to avoid becoming pregnant.

CONDOM. Men can put a thin, rubber sheath on their penis before sexual intercourse.

<u>FEMALE CONDOM</u>. A thin, transparent rubber can be placed in the vagina before sex to avoid pregnancy.

<u>EMERGENCY CONTRACEPTION</u>. Women can take pills up to [three/five] days after having sex to avoid getting pregnant. These pills are also called "morning-after pills."

Note: an IUD may be used as a form of emergency contraception. However, in the DHS, emergency contraception refers only to emergency <u>oral</u> contraception and not the IUD. If a respondent says she has heard of an IUD as a form of emergency contraception but has not heard of emergency oral contraception, in the contraceptive table, record YES to IUD but NO to emergency contraception.

<u>STANDARD DAYS METHOD</u>. Women use color-coded beads to track the days of their menstrual cycle when they are most likely to get pregnant, and the couple avoids unprotected sex on those days. These are sometimes referred to as CycleBeads.

<u>LACTATIONAL AMENORRHEA METHOD (LAM)</u>. Women can postpone the return of menstruation after a birth (and therefore remain unlikely to become pregnant) by breastfeeding frequently. A specially taught method that makes use of this principle is the lactational amenorrhea method (known as LAM). This method requires a woman to:

- Breastfeed frequently (without feeding the child anything else except very limited amounts of plain water);
- Know that the method can be used for up to six months after a birth as long as menstruation has not returned;
- Know that if menstruation returns, the child becomes six months old, or the mother starts feeding her child anything other than breast milk or plain water, she should begin using another method of contraception if she wants to avoid becoming pregnant.

<u>RHYTHM METHOD</u>. This is also called the safe period, periodic abstinence, or the calendar method. This method is based on the principle that by not having sexual relations on certain days of her monthly cycle, a woman can avoid becoming pregnant. Note that this is not the same as prolonged abstinence where the couple stops having sexual relations for months at a time to avoid pregnancy without regard to the woman's monthly cycle. Nor is it the same as Standard Days Method, which requires the use of colored beads or a similar tool. To ensure that the respondent understands, stress the phrase "on the days of the month she is most likely to get pregnant." Also, if a woman does not feel like having sex on particular days of her cycle, that does not mean that she is using the rhythm method.

<u>ANY OTHER METHOD(S)</u>. Women may mention methods that are not described in the table. These may include modern methods such as spermicides including foam, cream, jelly, foaming tablets, or suppositories that are used to kill sperm or make sperm unable to move toward the egg. They may also mention the diaphragm or cervical cap. Diaphragms and cervical caps are soft rubber cups that can be placed in the vagina to cover the cervix

to block sperm from entering the uterus and tubes where sperm could meet an egg. Diaphragms and cervical caps should be used with spermicidal jelly or cream.

Women may also mention traditional or folk methods such as prolonged abstinence, breastfeeding, or herbs.

Q. 302: FILTER FOR PREGNANCY STATUS

Qs. 303 and 304: CURRENT USE OF CONTRACEPTION

These questions are some of the most important in the questionnaire. Depending on the method a respondent mentions, you may need to probe to determine that the method is being used <u>currently</u>. For example, coitus-related methods such as condoms, vaginal methods and withdrawal are used with each act of intercourse, so current users of these methods should have used them during the most recent acts of intercourse. Current users of the pill should be taking pills daily.

Other methods provide ongoing protection without daily or regular action by the woman. Contraceptive injections may have been administered two to six months earlier and still provide protection, while implants provide protection for up to five years, or until removed. An IUD, once inserted, protects against pregnancy until it is removed or expelled.

Female and male sterilization provide permanent protection against pregnancy. If the woman's current partner has been sterilized, you will record MALE STERILIZATION as the current method. If, however, she is no longer married to (or living with) a partner who had a vasectomy, this should <u>not</u> be noted as the current method.

If the women says she is using an IUD as a form of emergency contraception, record IUD and not EMERGENCY CONTRACEPTION.

If the woman mentions more than one method, circle the code for all methods that are currently being used. If more than one method is circled, follow the skip instruction for the highest method on the list and ask the subsequent questions about that method.

Note: delaying first sex is not a contraceptive method. If, for example, a young woman answers YES to Q. 303 and then, in response to Q. 304, says the current method she is using is abstinence, this will not be counted as a method of contraception, and the respondent will be considered the same as a person who is not using a method of contraception. Instead, circle NO in Q. 303 and skip to Q. 312.

Check to be sure that the response to Q. 304 is consistent with the responses to Q. 301. For example, the respondent may say that she is using the pill but reported in Q. 301 that she did not know the pill. If this happens, probe further and correct the responses in Q. 301 to Q. 304 as necessary.

Note that if the respondent is using more than one method, you will follow the skip instruction for the highest method in the list.

Qs. 305 and 306: PILL AND CONDOM BRAND

If the pill or condom is reported as the current method in Q. 304, we are interested in the <u>brand</u> of pills (condoms) that is being used. Knowing the brand of pill (condom) can help to assess the popularity of certain brands that may be offered in special 'social marketing' that the government is sponsoring. In addition, there are special types of the pill that are appropriate for use by breastfeeding mothers; the information on pill brand can be used to look at the coverage of these types of pills among users who are still breastfeeding.

For users of the pill, ask Q. 305 to determine if the user is able to identify the brand. If the respondent doesn't know the brand, ask to see the package. If the user doesn't remember the brand and the package is unavailable, ask the user to describe the packaging. It is important that you probe and write in the margin as many details as she is able to provide since it may be possible to determine the brand from her description.

For a woman who uses condoms with her partner, ask Q. 306 to determine if she knows the brand name of the condoms she and her partner use. As with Q. 305, if the user doesn't recall the condom brand, ask to see the package or, if unavailable, ask for a detailed description of the packaging.

Finally, in probing to obtain information on the pill (condom) brand, you may find out that the method is not being used currently. For example, a pill user may tell you that she has not obtained a packet of pills for several months. If it is determined while inquiring about the brand of pills or condoms that the woman is not currently using the method, Q. 304 should be corrected.

Qs. 307 and 308: WHERE STERILIZATION WAS OBTAINED AND DATE OF STERILIZATION

Qs. 307 and 308 are only asked of respondents who indicate that they are using female or male sterilization as a method of contraception. Q. 307 applies to either the respondent's or her partner's sterilization. Circle the code that indicates the type of facility where the sterilization took place.

When choosing a code, you need to know whether the place is in the public sector (run by the government) or in the private sector. If the place is run by a nongovernmental organization, it should be considered private.

If you cannot determine whether the facility is public or private, write the name of the facility in the space provided, and inform your supervisor after you complete the interview. Since you have recorded the name of the facility, your supervisor will be able to find out whether it is public or private and will circle the appropriate code.

In Q. 308 record the month and year that the sterilization was performed. If the respondent does not remember the date of her (her partner's) sterilization operation, probe to help her remember. Relating the date to the age and date of birth of her youngest child may help. You must get a date, even if it is just your best estimate.

Q. 309: DATE OF START OF CURRENT METHOD

Q. 309 is asked of users of family planning methods other than sterilization. Ask the respondent the month and year she started using the current method most recently without stopping.

Example: A woman started using the pill in June 2010. A few months later, she stopped taking the pill because she wanted to become pregnant. She gave birth to a child in January 2013 and started using the pill again in March 2013. When interviewed, she is still using the pill. In this case, record '03' for MONTH and '2013' for YEAR.

Q. 310: CHECK CONSISTENCY OF DATE CURRENT USE STARTED

Check to see whether the date is AFTER the date of birth of the last child or last pregnancy termination. If not, ask the question again and make it clear to the respondent that we mean the date that she started using the current method WITHOUT STOPPING for any reason including a pregnancy. For example, a woman cannot have used the pill continuously for three years if she had a baby last year.

Q. 311: ENTER CURRENT USE ON CALENDAR

If the year in Q. 308 or Q. 309 is [2010-2015], mark the box on the left and enter the code for the method currently used in the calendar in the month of interview and in each month back to the date she started using the method or was sterilized. If she has been using her current method for a long time, write the code in the current month and the beginning month, and join them with a squiggly line. Do not draw the squiggly line through months she did not use the method.

If the woman started using her current method in [2009] or earlier, mark the box on the right, and enter the code for the method currently used in the calendar in the month of interview and in each month back to January 2010. Then skip to Q. 324.

Make sure that you use the method codes shown to the left of the calendar and not the codes shown in Q. 304, since the codes are different for most contraceptive methods.

Q. 312: CONTRACEPTIVE HISTORY

Q. 312 asks both current and past users of contraception about their history of contraceptive use since January [2010]. Begin by reading the introductory sentence, so that the respondent understands what information you are asking for.

The events that are already recorded in the calendar (birth dates, names, pregnancies, and pregnancy losses) are helpful reference points for yourself and the respondent. For each period of time in the calendar that is still empty (no 'B', 'P', or 'T' or contraceptive method code), you need to enter a code that reflects the respondent's contraceptive story.

To do this, you need to find out several pieces of information:

- 1) Was the respondent using a method of contraception in a period of time, and if so, what method was she using?
- 2) When did she start using that method?
- 3) For how long did she use that method <u>continuously</u>, and when did she stop using that method?
- 4) Why did she stop using the method?
- 5) What happened when she stopped using that method: did she not use any method, did she start using a different method, or did she become pregnant?

Example: The respondent has two births, Mercy and John. Through the birth history, you have learned that she gave birth to Mercy in January 2012 and became pregnant with John in June 2013, and both of these pieces of information have been recorded in the calendar. To fill in the respondent's contraceptive history in the period of time between the births of Mercy and the start of the pregnancy with John, the first question you could ask would be: "Between the birth of Mercy and becoming pregnant with John, did you use any method of contraception?" The respondent tells you that she used condoms.

You would then ask, "**How long after the birth of Mercy did you begin using condoms?**" She tells you she began using in the third month after the birth of Mercy. This gives you the starting month in which she began using condoms.

You also need to know for how long she used condoms <u>continuously</u> and when she stopped using them. So you could ask, "**For how long did you use condoms continuously?**" She tells you ten months. Now you know when she started using condoms and when she stopped. You then need to ask her for the reason she stopped using condoms. You could ask, "Why did you stop using condoms?" The respondent tells you that she wanted to become pregnant. This accounts for 12 out of the 16 months between Mercy's birth and the time when the respondent became pregnant with John. You now need to find out what the respondent was doing between the time she stopped using condoms and became pregnant with John. Ask a question such as, "After you stopped using condoms, and before you became pregnant with John, did you use any contraceptive method?" She tells you she did not use any method.

Now you know the respondent's complete contraceptive history between the births of Mercy and the start of the pregnancy with John:

- 1) Whether she used a contraceptive method between Mercy and John and which method she used
- 2) At what point she began using that method after the birth of Mercy
- 3) For how long she used that method continuously and when she stopped using that method
- 4) The reason she stopped using that method
- 5) Whether she used another method after she stopped using condoms and before becoming pregnant with John.

You would continue in a similar way until you filled in each month of the first column of the Calendar with a code. Enter the codes of the methods the respondent used in each month of use and '0' in the months where she did not use a method. After you have recorded periods of use and nonuse, every row in the first column of the calendar up to the month of interview should be completely filled. You will have accounted for every month from January [2010] to the month of interview by recording the appropriate codes for births, current pregnancies, lost pregnancies, use of contraception, or nonuse of contraception. The second column of the calendar will have codes entered next to the last month of use in column 1. If the respondent tells you she stopped using the method in September, then a discontinuation code should be entered in column 2 for September.

Q. 313: FILTER FOR USE OF ANY METHOD IN PAST FIVE YEARS

Q. 314: PROBE FOR EVER USE

The purpose of this question is to be certain that neither the respondent nor her husband (or partner) has ever used anything to delay or avoid getting pregnant, since contraception is one of the most important features of the survey.

Q. 315: FILTER FOR CURRENT METHOD

Look back to Q. 304 and circle the same method here; this is the method currently being used. If more than one method code is circled in Q. 304, circle the code for the highest method in the list. If Q. 304 was left blank because it was skipped, circle '00' for NO CODE CIRCLED.

Q. 316: SOURCE OF CURRENT METHOD

The question asks from what source the woman obtained her method at the time she started the current segment of use, or where she obtained advice about how to use the method in the case of the lactational amenorrhea or rhythm methods. For methods that require the user to obtain resupplies, the user may first obtain the method from one source and then rely on a different provider for resupply. For example, a woman using the pill may have first obtained the pill from a family planning clinic but then gone to a pharmacy for resupply. You can guide the user to tell you about the <u>first</u> source by referring to the date she told you that she began the current segment of use.

If the respondent is using condoms with her husband, ask, "Where did you obtain the condoms when you began using them this time?" If she says her husband or someone else got the method for her, ask

whether she knows where that person got it, and record the source. If the method required a prescription, this question pertains to where the prescription was filled.

When choosing a code, you need to know the type of place the method was obtained from, i.e., if the place is in the public sector (run by the government) or in the private sector. If it is run by a nongovernmental organization, it should be considered private. Record PRIVATE DOCTOR only if the doctor has his own practice that is not located within a larger facility.

If the respondent does not know whether the place is public or private, record the name of the place, and inform your supervisor. Your supervisor will find out and record the type of source the facility is.

Q. 317: FILTER FOR CURRENT METHOD

Qs. 318-321: TOLD ABOUT SIDE EFFECTS

Qs. 318-321 ask what information a current user has received about the side effects or problems associated with her current method. Q. 318 asks whether the user was told about potential side effects or problems at the time she obtained her current method. Q. 319 asks the same question, but of women who have been sterilized. If there has been more than one episode of use of the method, make sure that the respondent knows that you are asking about the time that she started using the method during the **current** episode of use.

Q. 320 asks current users who report they were not told about side effects or problems associated with using the current method whether they were told by a health or family planning worker about these side effects or problems <u>at any time</u>, either during or prior to the current segment of use. Note that you would record "NO" if the respondent indicates she was told about side effects or problems by a friend or relative but not by a health care provider.

Record YES for Q. 321 if a current user who was informed about the side effects or problems she might experience in using her current method was <u>ever</u> advised about what to do if she experienced any side effects or problems in using the method.

Q. 322 and Q. 323: TOLD ABOUT OTHER METHODS

In these questions, a current user is asked whether she was told by a health or family planning provider about other methods of family planning either at the time she obtained her current method or at some other time.

Example: If a pill user says that a health worker told her about the injection, the pill, and the IUD at the time when she started to use the method, record '1' in Q. 322.

Note that wording of Q. 322 depends on the response to Qs. 313 and 319. If the response to either Q. 318 or Q. 319 was YES, tick the box on the left and ask Q. 322a). If the response to either Q. 318 or Q. 319 was NO or if both questions were skipped, tick the box on the right and ask Q. 322b).

Users who were not told about any other method at the time they started using their current method should be asked Q. 323 to find out if they <u>ever</u> received information about other family planning methods from a health care provider or family planning worker.

Q. 324: FILTER FOR CURRENT METHOD

Q. 325: LAST SOURCE OF CURRENT METHOD

Q. 325 asks about where the respondent obtained the method the last time. For methods like the pill for which the respondent regularly needs resupply, the source recorded in Q. 325 may be different from the source where the woman (or her husband or partner) obtained the method the first time.

As in Q. 316, if the respondent does not know whether the place is public or private, record the name of the place, and inform your supervisor. Your supervisor will find out and record the type of source the facility is.

Q. 326: KNOWS SOURCE FOR FAMILY PLANNING METHOD

Q. 326 is asked of women who are not currently using contraception in order to find out if they know of a place where they can obtain a family planning method.

Q. 327 and Q. 328: VISITED BY FIELDWORKER

[For countries with national fieldworker programs that include family planning only.] Q. 327 is asked to ascertain whether any fieldworker visited the respondent in the last 12 months. In Q. 328, ask if the fieldworker talked to the respondent about family planning. It does not matter whether the fieldworker was a family planning worker, a health worker, or some other type of fieldworker, as long as family planning was discussed during the visit. The fieldworker may have visited for a purpose that was not primarily family planning, for example, the fieldworker may have visited to check on the health of a child; if the fieldworker discussed family planning with the respondent, record YES.

Q. 329: VISITED HEALTH FACILITY IN PAST YEAR

This question refers specifically to the respondent and whether she went to a health facility for care for herself or her children in the past 12 months. The visit did not have to be specifically for family planning.

Q. 330: FAMILY PLANNING INFORMATION AT THE HEALTH FACILITY

The respondent need not have gone to the health facility for the purpose of discussing family planning for the answer to be YES. Staff persons may take the opportunity to discuss family planning even if a client comes to the facility for another purpose. If any staff member at the health facility talked to her about family planning during any of her visits, record YES.

E. Section 4: Pregnancy and Postnatal Care

The objective of this section is to obtain information about health care related to childbearing including antenatal care, delivery care, and postnatal care for the woman and her newborn. The section includes questions about births that occurred in January [2010] or later. Thus, if a woman did not have a birth in this period, you will go on to the next section.

Q. 401: FILTER FOR BIRTHS IN JANUARY [2010-2015]

Qs. 402-404: COLUMN HEADINGS FOR BIRTHS IN THE LAST FIVE YEARS

All births since January 1, [2010], will be entered in the table. You will need to check the date of births (found in Q. 215) for each child listed in the birth history to identify births the woman may have had during this period.

For each birth since January [2010], beginning with the last birth (which will be found in the last row that is filled in the birth history unless you had to renumber births), record the birth history number and the child's name (found in Q. 212) in Qs. 403 and 404. Also mark in Q. 404 whether the child is alive or dead after checking for this in Q. 216. Then fill in the child's name at the top of the subsequent pages in Section 4.

Consider twins as separate births and list them in separate columns, taking care to keep their positions in this table consistent with their order in the birth history. Recall that if the last children in Q. 212 are twins and one twin is dead, the living twin should be recorded as the last birth.

Example: A woman has had eight live births and the last births were twins Judy and Jeffrey. Judy has died. Judy would be recorded as birth history number 07 in Q. 212 and Jeffrey would be recorded as birth history number 08 in Q. 212. Now in Qs. 402-404, Jeffrey should be recorded as the LAST BIRTH and Judy as the NEXT-TO-LAST birth.

If the respondent has had more than two births in January [2010] or later, write SEE CONTINUATION SHEET at the top of Section 4. Take a fresh Woman's Questionnaire, fill in all the information on the cover page and write CONTINUATION on the top. Go to Section 4 in the second Woman's Questionnaire. Leave the first column of the second questionnaire blank. Change the heading of the <u>second</u> column to 'THIRD-FROM-LAST BIRTH' and record the name(s) and birth history number(s) of the additional birth(s). Then return to the original questionnaire to begin asking the questions for the last born child.

Ask all the relevant questions in Section 4 for the last-born child before asking question for the nextto-last birth, etc. When asking questions, be sure to insert the name of the child where indicated so there is no confusion about which child you are referring to.

You will notice that the set of questions on prior births is more limited than the questions for the last birth. It is very important that you ask all of the appropriate questions for these births so you will need to follow the skip instructions carefully. You should not proceed to Section 5 until you have asked the appropriate questions for all births the woman had since January [2010], including any births you may have had to record in a second questionnaire.

Qs. 405 and 406: DESIRED TIMING OF PREGNANCY

These questions are asked to ascertain whether the respondent's children were wanted or unwanted and, if wanted, whether they were born sooner than preferred.

Q. 407: HOW LONG TO WAIT

Note that this question asks respondents who say that they wanted to wait longer to have a/another baby in Q. 406, how long they wanted to wait before <u>becoming pregnant</u>, not before giving birth. Record the answer in either months or years, and circle the corresponding code. If the respondent gives a general answer such as "I would have liked to have waited until I was ready," ask her how many months or years she wanted to wait. Record the <u>extra</u> time that she said she would have preferred to wait before becoming pregnant.

Example: A woman became pregnant 18 months after her previous birth but she tells you she would have preferred a two-year (24-month) interval before becoming pregnant again. You would circle 1 for MONTHS and record '06' in the adjacent boxes (24-18 = 6).

Qs. 408 and 409: ANTENATAL CARE PROVIDER(S)

This question refers to any antenatal care given by a health care provider during her pregnancy. The care should have been specifically to check her pregnancy and not for other reasons. If the respondent

did not receive antenatal care, skip to Q. 414. If the respondent answers YES, then ask her whom she saw (Q. 409). Since we are interested in all of the persons the woman saw, you must use the prompt (e.g., "Anyone else?") to make sure the woman informs you about all the persons from whom she received care for the pregnancy.

Q. 410: PLACE(S) WHERE ANTENATAL CARE RECEIVED

This question seeks information on where the woman received care for her pregnancy. Antenatal care is usually given at a health care facility but is sometimes provided in the pregnant woman's home.

Similar to Q. 409, we are interested in all of the places where the woman received antenatal care. Be sure to use the prompt (e.g., "Anywhere else?") and record all the places where she was seen for care.

As is the case with earlier questions about family planning sources, when choosing a code in Q. 410, you need to know whether the place is in the public sector (run by the government) or in the private sector (e.g., a hospital or clinic run by a nongovernmental organization or a private doctor's office). If you cannot determine the type(s) of source(s), write the name(s) in the space provided and your supervisor will find out if it is public or private.

Q. 411: MONTHS PREGNANT AT FIRST ANTENATAL VISIT

Ask the respondent how many months into her pregnancy she was when she received her first antenatal care. If she does not remember, ask her how many periods she had missed at the time. Assume each missed period corresponds to a month and enter the number in the space provided. For example, if the respondent doesn't recall how many months pregnant she was when she first received antenatal care, but knows that she had missed three periods, record '03'.

Q. 412: FREQUENCY OF ANTENATAL VISITS

Then ask her how many times in total she saw someone for antenatal care during her pregnancy. This refers to care related to her pregnancy and should not include seeing a doctor or nurse for other reasons.

Q. 413: TESTS PERFORMED DURING ANTENATAL VISITS

We want to know whether each of the tests listed was ever performed on the respondent during any of the antenatal care visits she had for the last pregnancy. It does not matter if they were performed only once or more than once, or performed in the same visit or spread over several visits. Ask about each test and record the response before asking about the next test.

Blood pressure is measured with a blood pressure gauge or monitor. A rubber cuff is wrapped around the woman's upper arm and inflated. As the air filling the cuff is slowly released, the health care provider uses a stethoscope to listen to the blood pulsing of through the blood vessels while simultaneously examining the gauge to determine the blood pressure. Alternatively, the health care provider may use an automated blood pressure monitor. An automated blood pressure monitor does not require a stethoscope; instead, the blood pressure readout appears in the monitor's display.

A urine sample is taken to assess bladder or kidney functions.

A blood sample may be taken from the woman's fingertip or from a vein (usually from a vein in the wrist or in the forearm near the fold of the elbow). The blood sample is used to test for various diseases, such as anemia, malaria, or HIV.

Qs. 414-419: TETANUS TOXOID INJECTIONS

Neonatal tetanus is a disease that kills many babies. Another name for tetanus is lockjaw [local term(s)]. If a woman receives at least two tetanus vaccinations during any pregnancy, she is considered to be adequately immunized to protect her baby against neonatal tetanus. A child also is considered to be adequately protected if the mother received at least five injections with tetanus vaccine during her lifetime and the last booster was received within a ten-year period prior to the pregnancy.

Qs. 414-415 ask about whether the respondent received any tetanus injections during that pregnancy and, if so, how many times she was given the tetanus injection. The tetanus vaccine is usually given to the pregnant woman as an injection in the arm or the shoulder.

A respondent who does not report receiving at least two injections with tetanus vaccine during the pregnancy must be asked several additional questions to assess whether she was adequately immunized at the time of her pregnancy. Qs. 417-418 inquire about whether she received any tetanus injections prior to the pregnancy (e.g., during an earlier pregnancy or during childhood) and, if so, the total number of tetanus injections she was given before the pregnancy. She will also be asked how many years ago the most recent tetanus injection was received (Q. 419). For a woman who received a single tetanus injection during the pregnancy of her last birth, we are asking about the most recent tetanus injection that she received prior to the pregnancy of her last birth.

Example: Ana was interviewed in December, 2015. She has two children, Marie and Jose. Jose is her last birth. She says that she had one tetanus injection when she was pregnant with Jose and two injections when she was pregnant with Marie who was born in September 2012. She also is sure that she had all of the required childhood immunizations before entering school although she is not sure how many tetanus injections she had.

For this respondent, you should record YES in Q. 414, record '1' in Q. 415, and check 'OTHER' in Q. 416. You should record YES in Q. 417 since she had tetanus injections prior to the pregnancy.

Since the respondent is sure she had all required immunizations before entering school, you may assume that she had three immunizations during early childhood. Including the two injections when she was pregnant with Marie, this means she had a total of five tetanus injections before she became pregnant with Jose. Thus, you should record '5' in Q. 418. Prior to her pregnancy with Jose, her most recent tetanus injection was in 2012, the year of Marie's birth. Thus, in Q. 419, record '03' since the tetanus injection was given three years ago.

Qs. 420 and 421: IRON TABLETS/SYRUP

Anemia is a common problem during pregnancy that can be overcome by additional intake of iron. Q. 420 asks whether the woman was given or bought any iron tablets or syrup during her pregnancy. Since some women may not know that they were given iron tablets, show the woman the sample tablets as you ask this question. Note that we are not asking whether or not she consumed the tablets/syrup she was given or bought; rather, we want to know whether she had the tablets/syrup in her possession during the pregnancy. We also are asking if she was given or bought the tablets, not if she already had them at home, so record NO in that instance and skip to Q. 423.

If the respondent was given or bought iron tablets/syrup (YES in Q. 420), ask her for how many days during her pregnancy she took the tablets/syrup. Record the response in the boxes. Remember to put a leading zero in front; 30 days would be '030'. If she was given or bought iron tablets but never took one, record '000'.

If she does not remember, probe for the approximate number of days, e.g., by asking how many months pregnant she was when she began taking the tablets and whether she took the tablets every day after that.

Q. 422: DRUG FOR INTESTINAL WORMS

Treatment of intestinal parasitic infections has an impact on the anemia status of women during pregnancy. To see if the woman took any drug for intestinal worms during her pregnancy, we ask Q. 422.

Q. 423: PREVENTIVE TREATMENT FOR MALARIA DURING PREGNANCY

In certain areas, malaria is endemic and accounts for a significant proportion of illness/disease and mortality. In such areas, pregnant women are recommended to take SP/Fansidar for the last two trimesters of their pregnancy in order to prevent malaria. To see if the respondent followed this precaution, we ask in Q. 423 if she took SP/Fansidar to prevent her from getting malaria during her pregnancy.

If the respondent says that she had malaria or a fever during the pregnancy and was given drugs to treat the malaria or fever that would not be considered preventive treatment. Drugs to prevent malaria are only drugs that she takes during pregnancy when she does not have malaria already. Record YES only for women who took SP/Fansidar when they did not already have malaria.

If she says she took a drug but cannot remember the name, ask her to show you the package that the drug came in. If she doesn't have the package, but mentions that she was given three tablets to take all at the same time in order to prevent malaria, circle '1' on the assumption that she took SP/Fansidar.

Q. 424: NUMBER OF TIMES SP/FANSIDAR WAS TAKEN

Here we are asking about <u>preventive</u> doses of SP/Fansidar, not curative doses given if the respondent had a fever. Thus you should count only the doses taken when the woman was taking SP/Fansidar during her pregnancy to prevent malaria. If the woman was given SP/Fansidar <u>because she was sick</u> with fever during the pregnancy, do not count the doses she received to treat her fever.

Remember that we are interested in the number of times the woman took SP/Fansidar and <u>not</u> the number of tablets she took. Thus if she says she took 3 tablets at one time, record '01' for the dose in Q. 424.

Q. 425: SOURCE OF SP/FANSIDAR

The purpose of this question is to find out whether the respondent received SP/Fansidar as an integrated component of her antenatal care or separate from her antenatal care. For example, she could have gotten the drug during a non-ANC facility visit, or she could have bought it on her own from another source such as a shop or a pharmacy. Only one response code can be circled in this question. If the respondent got SP/Fansidar from two or more of the sources, circle the source that appears highest on the list.

Q. 426: SIZE OF BABY

Read the entire question before accepting an answer. This is the woman's own opinion about the size of her baby. Some respondents may give you the baby's birth weight instead of a size. Insist that you want to know whether she thinks the baby was VERY LARGE, LARGER THAN AVERAGE, AVERAGE, SMALLER THAN AVERAGE, or VERY SMALL. If the respondent herself is unable to tell you the baby's size at birth, do not record an answer based on the birth weight information; simply circle '8' for DON'T KNOW.

Qs. 427 and 428: WEIGHT AT BIRTH

These questions seek information on whether the baby was weighed at birth and, if so, the baby's weight. Notice that in Q. 428 there are two sets of boxes for recording the birth weight; the first is KILOGRAMS FROM CARD, and the second is KILOGRAMS FROM RECALL. KILOGRAMS FROM CARD refers to a written record of the birth weight on a document, such as the vaccination card, the antenatal card, or the birth certificate. KILOGRAMS FROM RECALL refers to the mother's verbal report of her child's birth weight, which she is reporting from memory.

When recording the birth weight, first circle the appropriate code in front of the boxes; '1' for KILOGRAMS FROM CARD and '2' for KILOGRAMS FROM RECALL, and then fill in the birth weight. Always record the birth weight from the card when possible. When recording information from the card, check the date on the card or ask the mother to be sure that the weight recorded on the card was the child's weight <u>at birth</u>.

You will fill in the boxes for KILOGRAMS FROM RECALL only if there is no card or no birth weight was recorded on the card. If there is no weight available from a card and the respondent says she cannot remember the exact birth weight, ask her to give you her best estimate. Only record DON'T KNOW if she absolutely cannot remember even an approximate weight.

Q. 429: ASSISTANCE AT DELIVERY

Again, when asking the question, be sure to insert the name of the child you are referring to, so that there is no confusion. If the respondent is not sure of the status of the person who assisted with the delivery, for example, if she does not know whether the person was a midwife or a traditional birth attendant, probe. The codes are letters of the alphabet to remind you to circle codes for all the people she says assisted with the delivery.

Q. 430: PLACE OF BIRTH

The intent of this question is to identify births delivered in a health facility. If the woman gave birth in a health facility, ask whether the place is in the public (run by the government) or private sector. Write the name of the facility in the space provided if the respondent does not know whether the place is run by the government or is private. Inform your supervisor about the problem. The supervisor will identify the type of facility.

Q. 431: STAY IN HEALTH FACILITY FOLLOWING DELIVERY

This question is intended to find out the length of a woman's stay in a health facility following a delivery. Note that we are not concerned with the total time she spent at the facility but the time she remained in the facility <u>after</u> giving birth.

In recording her response, first circle the appropriate code for the unit of time the respondent mentions (i.e. '1' HOURS, '2' for DAYS, or '3' for WEEKS) and then record the time she remained in the facility in the boxes next to that code.

Q. 432 and Q, 433: CAESAREAN SECTION

A caesarean section is a delivery of a baby through an incision in the woman's abdomen and womb, rather than through the birth canal. Such a delivery is necessary for some women due to pregnancy complications. Caesarean sections are also sometimes elective, either for the convenience of the mother or the health care workers performing the surgery. Also, because there can be complications associated with having a vaginal birth following a caesarean, women who have delivered one child via a caesarean are more likely to deliver subsequent children by caesarean.

In Q. 432, find out whether the baby was delivered by an operation and not through the birth canal. In Q. 433, ask when the decision to have a caesarian section was made before or after her labor pains started.

Q. 434: SKIN-TO-SKIN CONTACT

Skin-to-skin contact between a mother and her newborn has numerous benefits including helping prevent hypothermia, promoting neurological development and breastfeeding. By skin-to-skin contact, we mean the bare skin of the baby touches the bare skin of the mother, with no cloth or blanket between the baby and the mother. The benefits of skin-to-skin contact can occur even before the umbilical cord is cut, thus Q. 434 asks whether the baby was put directly on the respondent's bare skin immediately after its birth.

Qs. 435-437: POSTPARTUM CHECK FOR MOTHERS WHILE AT THE HEALTH FACILITY

Getting a postpartum check soon after the baby is born is crucial for the health of the mother. We are interested in knowing whether the respondent saw anyone for a postpartum check while at the health facility, and, if so, how many hours, days or weeks after delivery the first check took place, and who performed the check. In this set of questions, we are asking only about a health check for the <u>mother</u>. If someone checked on the health of the baby, but not the mother, that check would not be included here. Postnatal checks for the baby while at the health facility are covered in Q438-440.

Q. 435 is directed to women who delivered in a health facility and inquires whether anyone checked on the woman's health before she was discharged.

Qs. 436 and 437 refer to the <u>first</u> check after birth, so multiple answers are not allowed. In completing Q. 436, remember that you must first circle a code for the unit of time the respondent mentions (i.e. HOURS, DAYS, or WEEKS) and fill in a number in the boxes to the right of the code you circle. If the woman is uncertain about the exact time, probe to get the best estimate as to how long after delivery the first check took place.

If the woman reports that more than one person conducted the first postpartum check in Q. 437, circle the code for the person that appears <u>highest</u> in the list.

Qs. 438-440: POSTNATAL CHECK OF BABIES WHILE AT THE HEALTH FACILITY

Q. 438 asks about whether the baby received a check from anyone while still at the health facility. Checks for the newborn include actions such as checking the cord, measuring the baby's temperature, weighing the baby, observing breastfeeding, and counseling danger signs. For those babies who had a check while at the health facility, additional questions are asked about the timing (Q. 439) and the person who did the first check (Q. 440).

<u>Qs. 441-444: POST-DISCHARGE CHECK FOR MOTHERS WHO GAVE BIRTH AT A</u> <u>FACILITY</u>

In Qs. 441-444, women who gave birth in a health facility are asked about checks on their health that took place after they were discharged. For those women who had a post-discharge check, additional questions are asked about when the check took place (Q. 442), the person who did the check (Q. 443), and where the check took place (Q. 444)

Regarding the place where the check took place (Q. 444), note that such care can be given at a health care facility or provided in the woman's home or another home. Again if you cannot identify the type of source (public or private), write the name of the place and inform your supervisor who will assist in identifying the source.

Qs. 445-448: POST-DISCHARGE CHECK FOR BABIES BORN AT A HEALTH FACILITY

Q. 445 asks about whether the baby received a check from a health provider or traditional birth attendant in the two months after the baby was born. The term health provider includes health professionals such as doctors, nurses, midwives, as well as community health workers.

For those newborns who received a post-discharge, Qs. 446-448 ask about the timing of the check, the person who did the check, and where the check took place.

Qs. 449-452: POSTPARTUM CHECK FOR MOTHERS WHO GAVE BIRTH OUTSIDE OF A HEALTH FACILITY

Q. 449-452 are directed to women who delivered outside a health facility. Q. 449 asks if the woman was seen by anyone for a check of her health relating to the delivery. Record NO if the woman saw a provider but the care was unrelated to the delivery.

For those women who received a check, Qs. 450-452 ask about the timing of the check, the person who did the check, and where the check took place.

<u>Qs. 453-456: POSTNATAL CHECK FOR BABIES WHO WERE DELIEVERED OUTSIDE OF A</u> <u>HEALTH FACILITY</u>

Q. 453-456 are directed to women who delivered outside a health facility. Q. 453 asks about whether the baby received a check from a health provider or traditional birth attendant anyone in the two months after the baby was born. The term health provider includes health workers such as doctors, nurses, midwives, as well as community health workers.

For those women who indicate that their baby received a check, Qs. 454-456 ask about the timing of the check, the person who did the check, and where the check took place.

Q. 457: SPECIFIC CHECKS AND COUNSELING DURING THE FIRST TWO DAYS AFTER DELIVERY

Ask the respondent about each item on the list. Be certain to emphasize whether each of the actions happened within the first two days after the baby's birth.

Qs. 458-460: MENSTRUAL PERIOD AFTER BIRTH

After a woman has given birth, there is a length of time when she will not have her monthly menstrual periods. Q. 458 asks about whether a woman's period has resumed following the <u>last birth</u> while Q. 459 inquires about the return of the woman's period for <u>the next-to-last birth</u>.

Q. 460 is asked of women who say their period returned following the birth. Record the woman's answer in <u>completed</u> months. Remember to put a zero in the first box for responses of less than ten months.

Q. 461: FILTER (LAST BIRTH ONLY) FOR CURRENT PREGNANCY STATUS

Qs. 462 and 463: POSTPARTUM ABSTINENCE

Couples may decide to wait a certain length of time after the birth of a child before resuming sexual relations (postpartum abstinence). Qs. 462 and 463 are asked to determine for how long the woman abstained from sexual intercourse after the birth of her child. Record the woman's answer in <u>completed</u> months in Q. 463.

Q. 464: CHILD EVER BREASTFED

Breastfeeding is important for fertility and for a child's health and nutrition. For this question, it does not matter how long the respondent breastfed the child, only whether or not she ever gave the child the breast, even if the baby died very young.

Q. 465: FILTER FOR LIVING CHILD

Q. 466: WHEN BREASTFEEDING BEGAN

If the mother reports that the baby was put to the breast immediately after birth, circle '000.' Otherwise, record the time in <u>completed</u> hours or days.

Example: The woman said she began breastfeeding within an hour of the birth. Circle '1' and record '00' hours.

Example: The woman said she began breastfeeding 30 hours after the birth. Circle '2' (DAYS) and record '01'.

Q. 467 PRELACTEAL FEEDING

These questions are asked to find out whether the baby was given any fluid other than breast milk before the mother's breast milk began to flow regularly. Examples of prelacteal feedings include cow's milk, plain water, sugar or glucose water, gripe water, fruit juice, infant formula, tea or infusions, coffee, and honey.

Q. 468: FILTER FOR LIVING CHILD

Q. 469: STILL BREASTFEEDING

Q. 469 is only asked if the child is still alive (see filter in Q.468). Note that for Q. 469, it does not matter whether the respondent is giving the child other liquids or foods as well; we are interested in knowing whether the child is being breastfed at all.

Q. 470: BOTTLE WITH NIPPLE

The use of bottles with nipples can be unsanitary and can indicate early or inappropriate weaning. You should record 'YES' if the child was given anything in a bottle during the day or night before the interview.

Q. 471: FILTER FOR NEXT CHILD

At this point, go back to Q. 405 to ask questions in Section 4 for the child in the next column. If you have finished these questions for all births in the last five years, proceed to Q. 501A.

F. Section 5: Child Immunization

There are several important differences between Sections 4 and 5. First, Section 4 obtains information for births between [2010 and 2015] while Section 5 is restricted to births between [2012 and 2015]. Second, Section 4 has columns for the last birth and next-to-last birth while Section 5 does not. Instead, Section 5 is divided into sub-sections: Section 5A asks questions about the last birth and

Section 5B asks identical question about the next-to-last birth. Third, Section 4 obtains information for both living and dead children, while Section 5 obtains information only for living children.

Note that all question numbers in Section 5A are followed by an 'A' and all question numbers in Section 5B are followed by a 'B'. For the sake of simplicity, below the manual will reference the question numbers in Section 5A and not the identical questions in Section 5B.

Section 5A: CHILD IMMUNIZATION (LAST BIRTH)

Qs. 501A-503A: FILTER FOR CHILDREN ELIGIBLE FOR SECTION 5

Complete Qs. 501A-503A by first checking Q. 215 in the birth history to determine if there were any births between [2012 and 2015]. If YES, check Q. 212 and fill in the child's name and birth history number (Q. 502A), and survival status (Q. 503A) on this page. If the child corresponding to the last birth is dead, skip to 501B. If the child is alive, write the child's name and birth history number at the top of each of the subsequent pages in Section 5A and proceed to Q. 504A.

Q. 504A: VACCINATION (HEALTH) CARD OR OTHER DOCUMENT

You should have obtained documentation (birth certificates and vaccination (health) cards or booklets) for eligible children at the beginning of the interview. If you have not already collected the vaccination (health) card(s), ask the respondent to look for the card(s).

Note, in some cases, respondents may not have vaccination (health) cards for their child, but may have a notebook or other document in which this information is recorded. Alternatively, they may have a notebook in addition to a vaccination (health) card. Be sure to ask the respondent to look for these other documents too.

The respondent may hesitate to take time to look for the card(s) or other documentation thinking that you are in a hurry. Since it is critical to obtain written documentation of the vaccination history for all eligible children, be patient if the respondent needs to search for the card(s) or other documentation.

If the respondent has a vaccination card for the child and no other document where vaccinations are recorded, record YES, HAS ONLY CARD and skip to 507A. If the respondent has a document where vaccinations are recorded but not a card, record YES, HAS ONLY ANOTHER DOCUMENT. If the respondent has both a card and another other document, record, YES, HAS A CARD AND OTHER DOCUMENT and skip to 507A. If the respondent has neither a card nor any other documents indicating the vaccinations the child has received, record NO, NO CARD AND NO OTHER DOCUMENT.

Q. 505A: EVER HAD VACCINATION (HEALTH) CARD

If, in Q. 504A the woman tells you she does not have a vaccination (health) card for her child or any other document, ask her in this question whether she <u>ever</u> had a vaccination card for that child. It is possible that she at one time did have a card, but no longer has it.

Q. 506A: FILTER FOR VACCINATION (HEALTH) CARD

Q. 507A: VACCINATION (HEALTH) CARD OR OTHER DOCUMENT SEEN

Q. 507A is directed at respondents who have said their child has a vaccination (health) card or another document on which the child's vaccinations are written. Ask to see the vaccination (health) card and/or other document.

If the respondent shows you a card and no other documentation, record YES, ONLY CARD SEEN. If she does not show you a card, but does show you another document, record YES, ONLY OTHER DOCUMENT SEEN. If the she shows you both a card and another document, record, YES, CARD AND OTHER DOCUMENT SEEN.

If the respondent says she is unable to show her child's card or other document to you because she someone else has it or it is not accessible to her during the interview, record NO CARD AND NO OTHER DOCUMENT SEEN and skip to 511A. Q. 508A: RECORDING VACCINATIONS

If you have a vaccination (health) card for the child, fill in the responses to Q. 508A, taking the information directly from the card. When there is more than one eligible child born between [2012 and 2015], be certain to match the correct card with the child you are asking about.

Before copying dates from the card to Q. 508A, examine the card carefully. The card may list the vaccinations in a different order than the questionnaire. Also Q. 508A requires dates to be recorded with the day first, then the month and then the year. Check the card carefully to see which way the dates are written because sometimes the month might come first, followed by the day and year. Be very careful to record dates correctly.

Besides recording vaccination dates on the card, some health facilities may also record the dates (appointments) on which the mother should bring her child for the next vaccination. Be very careful not to record a scheduled appointment date as a vaccination date. It is possible that an appointment date was given, but the child never received the vaccination. Only record dates that vaccinations were actually given, and not dates of appointments. Be patient and read the card thoroughly.

If the card shows the year a vaccination was given but either the day, or the month, or both the day and the month are missing, record '98' in the column for which the information is not given.

Example: If the date given was July 2014, you would record '98' for DAY, '07' for MONTH, and '2014' for YEAR.

Example: If the date given was 2015, you would record '98' for DAY, '98' for MONTH, and '2015' for YEAR.

If the card shows that a vaccination was given, but there is no date recorded, record '44' in the DAY column next to the vaccine and leave the month and year blank. Again, be careful to examine the card closely. For example, if a date is given for a DPT-HEPB-HIB/pentavalent vaccination and there is simply a check to show that a polio vaccine was also given, record the date of the DPT-HEPB-HIB/pentavalent injection on the polio line since the check probably indicates that the vaccinations were given on the same day. Some vaccination cards have only a single line for DPT-HEPB-HIB/pentavalent 1 and POLIO 1, DPT-HEPB-HIB/pentavalent 2 and POLIO 2, etc. If there is a date on just one of these lines, record the same date for both the DPT-HEPB-HIB/pentavalent and polio injections.

If a vaccination was not given (i.e., there is neither a date nor a check mark next to a specific vaccine) record '00' in the DAY column next to the vaccine and leave the month and year blank.

Example:

Mary's health card		Q. 508A									
			D	DAY		MONTH		YEAR			
BCG	20 May 2013	BCG	2	0	0	5	2	0	1	3	
Hep B0	20 May 2013	HEPATITIS B AT BIRTH	2	0	0	5	2	0	1	3	
Polio 0	20 May 2013	POLIO 0 (POLIO GIVEN AT BIRTH)	2	0	0	5	2	0	1	3	
Polio 1	August 25, 2013	POLIO 1	2	5	0	8	2	0	1	3	
Polio 2	October 2013	POLIO 2	9	8	1	0	2	0	1	3	
Polio 3	No date	POLIO 3	0	0							
DPT-HepB-Hib 1	25 August 2013	DPT-HepB-Hib 1	2	5	0	8	2	0	1	3	
DPT-HepB-Hib 2	October, 2013	DPT-HepB-Hib 2	9	8	1	0	2	0	1	3	
DPT-HepB-Hib 3	No date	DPT-HepB-Hib 3	0	0							
Rotavirus 1	25 August 2013	ROTAVIRUS 1	2	5	0	8	2	0	1	3	
Rotavirus 2	2013	ROTAVIRUS 2	9	8	9	8	2	0	1	3	
Measles	Given, no date	MEASLES	4	4							
Vitamin A	9 October, 2013	VITAMIN A (MOST RECENT)	0	9	1	0	2	0	1	3	

Mary's health card (left panel) was used to complete Q. 508A (right panel):

Q. 509A: FILTER FOR COMPLETE VACCINATION

Q. 510A: ANY VACCINES GIVEN BUT NOT RECORDED

Sometimes a child receives a vaccine but no record is made on the vaccination (health) card. After copying the card, ask the respondent whether the child received any vaccinations that are not recorded on the card. This includes vaccination given in national immunization campaigns or child health days.

If the mother reports that the child did receive a vaccination for which no date was recorded on the card, record YES in Q. 510A. Then, go back to Q. 508A, record '66' in the DAY column next to the vaccine received, and leave the month and year blank. In Q. 510A, only record YES if the respondent lists one (or more than one) of the vaccinations that are listed in Q. 508A, but are not recorded on the card as having been given.

The mother may tell you that the child did not receive any vaccinations other than those recorded on the card. In this case, circle '2' for NO in Q. 510A. At the end of this question, skip to Q. 525A no matter what answer was recorded.

Q. 511A: EVER HAD A VACCINATION (BUT NO HEALTH CARD)

You will ask this question only if you did not see a vaccination (health) card or other document on which vaccination information was written for this child. In that case, all of the information about vaccination of children will be collected from the mother, based on her memory about those vaccinations.

Qs. 512A-524A: VACCINATIONS FOR CHILDREN WITH NO CARD OR ANOTHER DOCUMENT

If you did not see a child's vaccination (health) card or another document on which vaccination information for the child was recorded and the respondent tells you that the child did receive at least one vaccination, you will ask about whether the child received each of the following vaccinations: [BCG, hepatitis B (birth dose), polio, pentavalent, pneumococcal, rotavirus, and measles].

Ask Qs. 512A-524A, following the appropriate skip patterns. Because there are many types of vaccines, we specify how each one is given so the mother will know which vaccine we are asking about. Read the whole sentence before accepting the woman's response.

Q. 512A asks about whether the child has ever received a BCG vaccination that protects against tuberculosis.

Q. 513A asks about whether the child received a birth dose of hepatitis B vaccine. A hepatitis B vaccination must be given within 24 hours after birth to be effective. If the respondent reports that her child received a dose of hepatitis B vaccine, but it was given more than 24 hours after birth, record NO in Q. 513A.

Notice that there are follow-up questions for the remaining vaccinations (polio, pentavalent, pneumococcal, rotavirus, and measles). For the polio vaccine, we ask whether the child received it, when the child first received it (country specific), and how many times the child received it. For all others, we ask whether the child received the specific vaccination and how many times.

Q. 525A: RECENT CONSUMPTION OF MICRONUTRIENT POWDER, THERAPEUTIC FOOD, OR SUPPLEMENTAL FOOD

Q. 525A asks if the child received micronutrient powder, therapeutic food, or supplemental food in the <u>last 7 days</u> (preceding week).

It is well documented that vitamin and mineral deficiencies (such as vitamin A deficiency and anemia) frequently occur simultaneously. Therefore, fortification of foods with multiple micronutrient powders is now strongly recommended.

Children who fall under the cut-off for severe acute malnutrition need to receive an adapted diet that allows them to regain a normal nutritional status. [Plumpy'Nut® and PLUMPY DOZ] are examples of Ready-to-Use Therapeutic and Supplemental Food that are specifically formulated for the nutritional rehabilitation of severely acute malnourished children. In Q. 525A, we are interested in measuring the consumption of these therapeutic foods.

Read out each item and circle the answer given for each one. Be sure to circle a code for each item and do not leave any blanks.

Section 5B: CHILD IMMUNIZATION (NEXT-TO-LAST BIRTH)

After completing Section 5A, proceed to Section 5B to collect vaccination information on the next-tolast birth. If there were no more births in [2012-2015], skip to Q. 601. If there are more than two births in [2012-2015], you will need to use the continuation questionnaire that you prepared earlier. Write SEE CONTINUATION SHEET at the top of Section 5B. Check the cover page to make sure that you have the correct continuation questionnaire. Go to Section 5A in the continuation questionnaire. Change the title of the new Section 5A from LAST BIRTH to THIRD-FROM-LAST BIRTH', and record the name, birth history number, and survival status of the additional birth.

G. Section 6. Child Health and Nutrition

Similar to Section 5, Section 6 is focused on living children. Its layout and birth reference period, however, are similar to Section 4 in that Section 6 has columns for the last birth and next-to-last birth, and that it is focused on births that have occurred in [2010-2015].

Q. 601: FILTER FOR BIRTHS IN JANUARY [2010-2015]

Qs. 602-604: COLUMN HEADINGS FOR BIRTHS IN THE LAST FIVE YEARS

Read the statement in Q. 601. Check Q. 215 and enter in Qs. 603 and 604 the birth history number, name, and survival status of each birth in [2010-2015]. As required, record the name of the last birth and next-to last-birth on the column headings of the subsequent pages.

Ask Qs. 605-646 about all of the births since [2010] in which the child is still living, beginning with the last (most recent) birth. If there are more than two births, use the last column of additional questionnaire(s).

Q. 605: VITAMIN A SUPPLEMENTATION

Q. 605 asks if the child received a vitamin A dose <u>within the six-month period before the survey</u>. As a visual aid, show the woman common types of vitamin A ampoules, capsules, or syrups. Do not record 'YES' if the child received the last dose more than six months ago.

Q. 606: IRON DEFICIENCY SUPPLEMENTATION

Iron supplementation is believed to be one of the most effective methods of alleviating anemia. Iron supplements for infants and young children are commonly given in the forms of tablets or pills, or liquids (syrups or drops). A packet containing tiny iron particles that may be sprinkled on a child's food is also available. When asking Q. 606, show the woman the iron supplement samples and be sure to include the time reference. Since iron supplementation of children may occur weekly or daily, Q. 606 asks if the child received iron supplementation in the <u>last 7 days</u> (preceding week).

Q. 607: INTESTINAL WORMS

Worm control improves the nutritional status of children. It is possible with cheap and effective drugs that are safe in preschool children. Q. 607 asks if the child took any drug for worms in the <u>last six</u> months.

Q. 608: DIARRHEA IN LAST 2 WEEKS

Diarrhea is a major cause of illness and death among young children in developing countries. If a respondent is not sure what we mean by diarrhea, tell her it means three or more loose or liquid stools per day. While reading this question, emphasize "in the last two weeks."

Qs. 609 and 610: DRINKING AND EATING DURING DIARRHEA

The amount of fluids or food given while a child has diarrhea may be different than normal. For Q. 609, check Q. 464 to see if the child was ever breastfed. If the child was ever breastfed check the 'YES' box and ask Q. 609a). If the child was never breastfed check the 'NO' box and ask Q. 609b). Read the entire question before accepting a response. We are interested in knowing the amount of fluids the child drank. If a respondent says that the child was given "less than usual" probe to determine more specifically if she meant the child was given "<u>much</u> less" than usual or "<u>somewhat</u> less."

Q. 610 is similar to Q. 609 except it concerns food eaten during diarrhea. Note that there is an important difference between the response codes STOPPED FOOD and NEVER GAVE FOOD. The latter code is reserved for children who are not yet being given food (e.g., they are only breastfed).

Qs. 611 and 612: ADVICE OR TREATMENT SOUGHT FOR DIARRHEA

These questions ask whether advice was sought from someone else on how to treat this episode of diarrhea, for example, advice from a health center, a health worker, or a traditional healer. Record YES if anyone sought advice or treatment for the child's diarrhea (not just the mother).

If advice or treatment was sought (Q. 611 is YES), ask Q. 612 and probe for all sources. Circle the code for each facility or person contacted.

If the respondent does not know whether a facility is public or private, write the name of the facility in the space provided, and inform your supervisor after you complete the interview.

Q. 613: FILTER FOR NUMBER OF PLACES FOR DIARRHEA ADVICE OR TREATMENT

Q. 614: FIRST PLACE FOR DIARRHEA ADVICE OR TREATMENT

For women citing more than one source in Q. 612, probe in Q. 614 for the first place where advice or treatment for diarrhea was sought. If the woman mentions a source that is not recorded in Q. 612, first probe to be sure that advice was sought from the source and then add that source in Q. 612.

Q. 615: SPECIAL FLUIDS AND ZINC

Women are asked if they gave a child with diarrhea fluid made from a packet of oral rehydration salts (ORS) such as [LOCAL NAME FOR ORS PACKET], a pre-packaged ORS liquid, a government-recommended homemade fluid, and/or zinc tablets or syrup. Read out each item and circle the answer given for each one. Be sure to circle a code for each item and do not leave any blanks.

Qs. 616 and 617: TREATMENT FOR DIARRHEA OTHER THAN SPECIAL FLUIDS

These questions ask the mother whether the child received any treatment for diarrhea other than those mentioned in Q. 615 for this episode of diarrhea. If in Q. 615 you learned that the child was given fluid from an ORS packet, then ask Q. 616a) by saying, "Was anything <u>else</u> given to treat the diarrhea?" If nothing was given in Q. 615, ask Q. 616b) by saying, "Was anything given to treat the diarrhea?"

If you learn in Q. 616 that the child was given something to treat the episode of diarrhea, ask Q. 617 to identify what the mother or anyone else may have given the child. As with Q. 616, Q. 617 has two versions: Q. 617a) for children who received anything in Q. 615 and Q. 617b) for children who did not receive anything in Q. 615. After recording a treatment, ask the woman whether "anything else" was given, but do so without implying that something else <u>should</u> have been given.

Qs. 618 and 619: FEVER IN LAST 2 WEEKS

Fever is a symptom of both malaria and pneumonia, which are two of the principal causes of death for young children in many countries. Often children with fever receive treatment for malaria regardless of whether they have malaria or pneumonia. As a result, anti-malarial drug resistance has become a major problem. To stop it, health personnel must diagnose malaria in children, and provide treatment for malaria only to those children who are infected with the malaria parasite. Malaria is diagnosed by taking a few drops of blood from the patient and examining them for the presence of malaria parasites or malaria-specific proteins.

For Q. 618 record YES only if the fever occurred in the two weeks prior to the date of interview and then go on to Q. 619 to ask whether blood was taken from child's finger or heel for testing. If the response to Q. 618 is NO or DON'T KNOW, skip to Q. 620.

Q. 620: COUGH IN LAST 2 WEEKS

Record YES only if the cough occurred in the two weeks prior to the date of interview.

Q. 621: CHILD BREATHED FASTER THAN USUAL/HAD DIFFICULTY BREATHING

This question is asked only if the child had a cough in the past two weeks. Short, rapid breathing or difficulty breathing are signs of pneumonia or other acute respiratory infections, which are a principal cause of death among children.

Q. 622: FAST/DIFFICULT BREATHING DUE TO CHEST PROBLEM/BLOCKED NOSE

The purpose of this question is to better distinguish between respiratory illness which is life threatening and an ordinary runny nose which is less serious.

Q. 623: FILTER FOR FEVER

Qs. 624 and 625: ADVICE OR TREATMENT FOR COUGH/FEVER SOUGHT

Record YES in Q. 624 if anyone sought advice or treatment for the child's fever or cough (e.g., the grandmother). If advice or treatment was sought, go on to ask Q. 625. Probe to determine whether more than one person or more than one place was consulted, and record all places mentioned.

If the respondent does not know whether the facility is public or private, write the name of the facility in the space provided. At the end of the interview, inform the team supervisor about the problem in classifying the source.

Q. 626: FILTER FOR NUMBER OF PLACES FOR FEVER/COUGH ADVICE OR TREATMENT

Q. 627: FIRST PLACE FOR FEVER/COUGH ADVICE OR TREATMENT

For respondents naming more than one source in Q. 625, probe in Q. 627 for the first place where advice or treatment for fever/cough was sought. If the woman mentions a source that is not recorded in Q. 625, first probe to be sure that advice or treatment was sought from the source and then add that source in Q. 625.

Q. 628: TIME TO SEEK ADVICE OR TREATMENT

Record the number of days after the illness began that advice or treatment was first sought. If treatment was sought the same day the illness began, record '00'.

Qs. 629 and 630: TREATMENT OF THE FEVER/COUGH

Ask the respondent whether the child who had fever/cough in the past two weeks has taken any drugs for the fever and, if so, what drugs the child received. Note that more than one drug may have been administered to the child during the illness.

If the child did not receive any drugs for the fever/cough, or if the respondent doesn't know, skip to Q. 646.

If the child received treatment, in Q. 630, mark all the drugs mentioned by the woman. If the woman does not know the name of the drug, ask her to show you the drugs. Record DON'T KNOW only if she cannot show you the drug or you cannot determine the type of drug given to the child.

Q. 631: FILTER FOR ANTIMALARIAL DRUGS GIVEN TO TREAT FEVER

Q. 632: FILTER FOR ARTEMISININ COMBINATION THERAPY ('A') GIVEN

Q. 633: LENGTH OF TIME CHILD HAD FEVER BEFORE BEING TREATED WITH ARTEMISININ COMBINATION THERAPY

This question asks about the time interval between the beginning of the child's fever and when he/she took the first dose of Artemisinin Combination Therapy (ACT) to treat the fever. If he/she started taking ACT the same day the fever started, circle '0' for SAME DAY. If ACT was first given the next day (the day after the fever began), circle '1' for NEXT DAY, and so on.

Qs. 634 and 645: INFORMATION ABOUT OTHER DRUGS TAKEN FOR FEVER

Qs. 634 through 645 are identical to Qs. 632 and 633 asked for ACT, except that they refer to other drugs taken for the fever (SP/Fansidar, chloroquine, amodiaquine, quinine, artesunate, or other antimalarials).

Q. 646: INSTRUCTION TO GO TO 604 FOR NEXT CHILD

At this point, go back to Q. 604 and ask the series of questions for the birth in the next column. If there are no other births, proceed with Q. 647.

Q. 647: FILTER FOR CHILD OR CHILDREN HAVING RECEIVED ORS PACKETS OR PRE-PACKAGED ORS LIQUID

Q. 648: KNOWLEDGE OF ORS PACKETS OR PRE-PACKAGED ORS LIQUID

This question will be asked to determine whether respondents have heard of a special ORS packet or a pre-packaged ORS liquid to treat diarrhea. It is asked of all women interviewed with the exception of women with children born in [2010] or later who were given an ORS packet or pre-packaged ORS liquid to treat a recent case of diarrhea. When asking Q. 648, be sure to use any local name that is used for these packets.

Q. 649: FILTER FOR CHILD BORN IN [2013] OR LATER AND LIVING WITH RESPONDENT

If the respondent has at least one child born in [2013] or later and living with her, be sure to record the name of the youngest such child in the space provided.

Q. 650: LIQUIDS AND FOODS GIVEN YESTERDAY

The purpose of this series of questions is to obtain a better picture of the diversity of the child's diet. Only women who have had at least one child born in [2013] or later and living with her are eligible for the questions. If the respondent has more than one child born in [2013] or later living with her, the questions relating to the child's diet will be asked for the youngest child.

Help the respondent to recall what the child ate the day before, as follows:

• Begin by reading the introductory portion of the question slowly, emphasizing that the question concerns what the child drank or ate **yesterday** during <u>both the day and night</u>. Then ask about each of the items in the order they appear in the question. Be careful to record the response ("YES," "NO" OR "DON'T KNOW") for an item before asking about the next item.

- For categories that have more than one item of food or drink, circle '1' for "YES" if <u>any</u> item in that category was given. For questions regarding consumption of milk (Q. 650d), infant formula (Q. 650e), and yogurt (Q. 650g), follow up by asking how many times the child consumed the item.
- As you are asking about the initial items in Q. 650, the mother may interrupt and list the foods and liquids that her child consumed. Begin with the foods or liquids she mentions that the child received and circle a '1' for each item in Q. 650. You may need to ask the woman to repeat the items to make sure that you have recorded all the food types correctly.
- Sometimes the mother may tell you that her child had "soup," "porridge" or "stew". Since these typically include a variety of food types, it is important that you probe to find out the ingredients included in the soup, porridge or stew. For example, if the mother tells you her child had soup, ask what was in the soup and record all the ingredients. If the soup contained carrots, white potatoes, and beef, record YES in the category of "Pumpkin, carrots, squash or sweet potatoes that are yellow or orange inside" to record the carrots, YES in the category of "White potatoes, white yams, manioc, cassava, or any other foods made from roots" to record the white potatoes, and YES in the category of "Any meat, such as beef, pork, lamb, goat, chicken, or duck" to record the beef.
- The category "clear broth" refers only to clear water-based broths." Soups that include foods should not be included here, but should be handled as described above.
- Once you have entered all of the foods or liquids that the child consumed, you must go back and ask about any categories which the woman did not mention. If the woman now mentions a food item the child ate yesterday (or had mentioned it before) which is not listed in any of the existing food groups, write the name of the food next to the Q.650u "Any other solid, semi-solid, or soft food?" Ask your team supervisor or editor for help in coding the response into the correct food group.

If the respondent tells you that her child was given only the items she has already mentioned (e.g., infant formula and juice), confirm that the child was not given anything else (e.g., by asking "Did (NAME) drink any other liquid at all?" and "Was (NAME) given any other solid or semi-solid food?"). If the mother confirms that the child was not given any other liquid or food, mark NO for all the other items in the list. Note that if the woman mentions breast milk, it is not necessary to record this information in Q. 650 because if the child had breast milk yesterday, the mother would have already told us back in Q. 469 that she is still breastfeeding. Note also that Q. 650a ("Plain water?") refers to water by itself with nothing added to it.

If the mother was not with the child on the day before you conduct the interview, she may not be able to answer these questions. If this situation occurs, ask if you can talk to the person who was responsible for the child's care while the mother was away about what the child ate. It is also possible that the mother will consult other household members about what the child ate even if she was at home since the mother may not be the only one who fed the child yesterday. If at any time when you are asking Q. 650 you obtain information on liquids or foods the child was given from other household members, you should write down the names of these individuals and a description of the circumstances on the same page as the relevant question. Also put a note in the OBSERVATION section at the end of the interview.

Before going on to the next question, check that there is a response circled for each item in Q. 650.

Please note that in some parts of the world, use of infant formula and commercially fortified baby cereal is widespread. In other areas, these products may be uncommon, and respondents may not recognize the terms. Definitions of each are provided below:

• Infant formula. Infant formula is a commercial product that can be used to provide all or part of the nutrients that infants need for growth and development. Formula may be a powder or a liquid concentrate, either of which must be mixed with water before it is given to an infant. Alternatively, formula can be packaged in a ready-to-use container that can be fed to an infant without adding water. Common infant formula products available in [COUNTRY] include [SPECIFY].

Most formula is milk-based and Q. 650e refers exclusively to formula of this type. In some regions of the world, however, soy-based formula is also found. In the DHS, soy-based formula is classified as an "other liquid." Therefore, if the mother reports the child had soy-based formula and not milk-based, record NO in Q. 650e (infant formula) and YES in Q. 650f (other liquids).

• Commercially fortified baby cereal. Commercially produced cereals specifically produced for feeding to infants or young children. Common infant cereal products available in [COUNTRY] include [SPECIFY].

Q. 651: FILTER FOR CHILD ATE ANY FOOD

Q. 652: SOLID, SEMI-SOLID, OR SOFT FOOD

This question is only asked if none of the food groups in Q. 650 are reported by the respondent during the food group recall of the child. This question verifies whether or not the child really had no solid, semi-solid or soft food the previous day. If the respondent says YES to Q. 652, go back to Q. 650 and record the food(s) eaten.

- Solid, semi-solid, or soft foods include both dishes prepared for the entire family and special dishes prepared exclusively for infants and young children. Thick soups, stews, and porridges are considered semi-solid foods.
- Very thin, watery soups and gruels are classified as liquids <u>not</u> as solid, semi-solid, of soft foods.

Q. 653: NUMBER OF TIMES CHILD GIVEN SOLID, SEMI-SOLID, OR SOFT FOODS

In this question, we try to find out the total number of times that the child was given solid, semi-solid, or soft foods the day before the interview. Count snacks given to the child between regular meals separately. If the number is 7 or more, record '7' in the box.

Example: The respondent reports her child was breastfed 8 times the previous day and fed porridge in the morning and evening. The child also ate a smashed banana during the afternoon. Record '3' in Q. 653 since the child ate solid/semi-solid/soft foods 3 times the day before the interview. The number of times the child breastfed is not counted in response to Q. 653 because breast milk is not a solid, semi-solid or soft food.

Q. 654: DISPOSAL OF STOOLS

Correct disposal of stools is linked with lower risks of spreading diarrheal illnesses. Mothers are asked about what was done the last time their youngest child passed stools.

H. Section 7: Marriage and Sexual Activity

Q. 701: CURRENTLY MARRIED OR LIVING WITH A MAN

Q. 701 asks if the respondent is currently married, living with a man in an informal union, or not in union. Remember that there are two different categories of YES responses: (1) "YES" woman is married and (2) "YES" lives with a man. Be sure, therefore, that you distinguish between these two categories. If the woman just responds YES, then ask her, if she is currently *married* or currently just *living* with a man. An informal union is one in which the man and woman live together for some time, intending to have a lasting relationship, but do not have a formal civil or religious ceremony. Casual sexual encounters are not included here.

Example: If a woman went to live with her boyfriend and his family and has stayed for several years, they would be considered as "living together," whether or not they have any children. On the other hand, if a woman has a boyfriend but has never lived with him, she would not be considered in a union.

Q. 702: EVER BEEN MARRIED OR LIVED WITH A MAN

For women who are not currently married or living with a man (Response to Q. 701 is NO, NOT IN UNION), ask whether they have ever been married or lived with a man. Probe if necessary to make the correct distinction between YES, FORMERLY MARRIED and YES, LIVED WITH A MAN.

Q. 703: CURRENT MARITAL STATUS

This question is asked of a woman who was formerly in a union but is not married or living with a man at the time of the interview. Since she was in a union at one time, but is not on the day you are interviewing her, she will be widowed, divorced, or separated.

Q. 704: WHERE HUSBAND/PARTNER LIVES

When asking this question and subsequent questions, choose the appropriate term for the woman's relationship (husband or partner).

For a woman who is either currently married or living with a man, ask whether her partner actually lives with her or lives elsewhere. If the woman's partner usually lives with her but is away only temporarily, record LIVING WITH HER.

Q. 705: HUSBAND'S/PARTNER'S NAME AND LINE NUMBER

Write the name and line number of her husband/partner based on the information in Columns 1 and 2 of the Household Schedule. If the husband/partner is not listed as a household member, enter '00' in the boxes.

Q. 706: OTHER CO-WIVES/PARTNERS

We are interested to know whether or not the respondent's husband has <u>other</u> wives or cohabitating partners – that is, other women with whom he is living as if married. This does not include 'girlfriends' unless the husband is living together with the girlfriend as if married.

Q. 707: NUMBER OF CO-WIVES

The total number of wives/partners in Q. 707 should include the respondent as well as any other wives or cohabiting partners. Since the number has been assigned two boxes, remember to fill the first box with '0' for numbers less than 10.

Q. 708: RANK

In this question, we want to know the respondent's rank among her husband's wives: 01 if the woman is the first wife, 02 if she is the second, etc.

Q. 709: MULTIPLE MARRIAGES

As with Q. 701, we are interested in formal marriages as well as informal arrangements. If a woman was married or lived with a man and then was widowed, divorced, or separated from her partner and is now either married to or living with someone else, record MORE THAN ONCE. If a woman is not currently married but she was previously married two or more times, record MORE THAN ONCE. If she has married or lived together only once, circle Code 1.

Q. 710: DATE FIRST LIVED WITH A PARTNER

You need to do two things in this question. First, check back to the answer to Q. 709 and mark the appropriate box above the question. Then read the question under the box you marked and record the response as given by the woman.

We want to know the month and year when the respondent started living with her (first) husband or partner. If she can't remember the date, you will need to probe. The dates recorded in the birth history may help you in probing. For example, check the date of birth of her first child and ask her how many months or years before (or after) the birth she started living with her (first) husband or partner.

Note that we are interested in the starting date of her first <u>union</u> (marriage or living together), <u>not</u> the date of first sex or first birth. Do not assume that the starting date of first union comes before date of the first birth; it may be that she had her first birth before her first union. If she answers in terms of the number of years ago (for example, "two years ago"), probe to find out the month and year.

Notice that you will record both the month and year in Q. 710. If one of these items is not known, you will circle the code DON'T KNOW for that item ('98' for DON'T KNOW MONTH and '9998' for DON'T KNOW YEAR).

Q. 711: AGE FIRST LIVED WITH HUSBAND/PARTNER

If, after asking the date the woman started living with her first partner (Q. 710), you were unable to record a year, ask how old she was when she started living with him. As with other age questions, if she doesn't know, probe. Use information on events for which you already have information, e.g., ask how old she was when her first child was born, and then ask how long before or after giving birth she began living with her first husband or partner.

Notice that circling '9998' for DON'T KNOW is allowed as a valid response for Q. 710. However, if you were unable to obtain a numerical response to YEAR in Q. 710, you will have to provide the AGE in Q. 711.

Q. 712: PRIVACY

The questions that follow require a high level of confidentiality. Make sure you have privacy with the respondent before you begin asking them.

Qs. 713-731: GENERAL INSTRUCTIONS

The purpose of these questions about sexual intercourse is to determine the respondent's exposure to pregnancy, since fertility levels are directly related to the frequency of intercourse. Condom use also is of interest because it can help reduce the risk of transmission of HIV/AIDS and other sexually transmitted infections. These questions may be embarrassing for some respondents; therefore, ask them in a matter of fact voice. A common reaction for people who are embarrassed is to giggle or laugh. If you laugh in return or act as if you are embarrassed too, the respondent may think that the questions are not serious. Make sure you maintain a serious attitude.

Q. 713: AGE AT FIRST INTERCOURSE

Read the entire question to the respondent and emphasize that complete confidentiality of her answers. If the respondent says she does not know how old she was when she first had intercourse, probe by relating it to how old she was when she first got married or had her first child. However, when doing this probing, be certain not to assume that the first time she had sex was at the time of her first marriage.

Check to make sure that the age at first intercourse and the age at first birth (calculated by subtracting the woman's year of birth from the year of birth of the woman's first child) are consistent. The age at first intercourse should not be later than her age at first birth. If her reported age at intercourse (Q. 712) is older than her age at first birth, then either the year of birth of her first child is wrong or her age at first intercourse is wrong. Check to see which date is wrong and correct it.

If she has never had intercourse, circle Code '00' and skip to Q. 731.

Q. 714: LAST TIME HAD SEXUAL INTERCOURSE

Q. 714 applies to the respondent's <u>last</u>, or most recent, sexual partner. Fill in the respondent's answer in the space according to the units that she uses. The YEARS AGO row should be used only if the last intercourse was at least one year ago. In other words, there should never be a response '00' YEARS.

Example: If she says "three weeks ago," circle '2' and write '03' in the boxes next to WEEKS AGO. If she says "four days ago," circle '1' and write '04' next to DAYS AGO.

If the respondent appears to be rounding off her answer, probe for an exact answer. For example, if she says "about a week ago," ask, "Do you remember which day? Was it before or after the weekend?"

In some cases, you may have to convert a respondent's answer.

Example: If the respondent says, "this morning," circle '1' and write '00' for DAYS AGO. If she has not yet resumed intercourse since she had her last child, check Q. 215 for the month and year of birth of her last child, and ask how long before the birth of that child she had sex the last time.

If the respondent had sex within the past year, skip to Q. 716. If the last time she had sex was 12 or more months ago, skip to Q. 727.

Qs. 715-723: GENERAL INSTRUCTIONS

Where appropriate, these questions will be asked in turn about the respondent's three most recent sexual partners in the 12 months before the survey interview. Complete all of the relevant questions

for the most recent partner before asking the questions for the second-to-last partner and then the third-to-last partner, if any.

Q. 715: LAST TIME HAD SEXUAL INTERCOURSE

Q. 715 is completed the same way as Q. 714, only it applies to the respondent's second-to-last and third-to-last sexual partners.

Q. 716: CONDOM USED AT LAST INTERCOURSE

When asking about the last sexual partner, ask the question as follows: "The last time you had sexual intercourse ..." When asking about the second-to-last sexual partner, ask the question like this: "The last time you had sexual intercourse with this second person ..."

Q. 717: USE OF A CONDOM EACH TIME ONE HAD SEXUAL INTERCOURSE IN THE LAST 12 MONTHS

Ask the respondent whether she used a condom each time she had sexual intercourse with her partner. Make sure that she understands that you are talking about the times she had intercourse with the last (second-to-last, etc.) partner and not about whether she used a condom at any time she had intercourse during the last 12 months.

Qs. 718-721: RELATIONSHIP WITH LAST SEX PARTNER

In these questions, we want to know the relationship of the respondent with the person she last had sex with (Q. 718), how long ago did she first have sexual intercourse with this person (Q. 719), the frequency of sexual intercourse in the last 12 months (Q. 720), and the age of the person (Q. 721). Note that the response categories in Q. 718 are stated in terms of <u>her relationship to the man</u>, not his relationship to her. It also refers to the relationship at the time they last had intercourse. If the woman responds "BOYFRIEND," probe to see if the boyfriend was living with her and then circle the appropriate code.

Example: A divorced woman indicates her last sex partner was her former husband. If they were married at the time they had intercourse, record 'HUSBAND'. If they were already divorced and not living together at the time, record 'OTHER' and enter former husband in the space provided for specifying the relationship.

For recording the duration of the relationship in Q. 719, first circle the code according to the unit the respondent used, and then fill in the answer in the space provided. If the duration is less than 10, write '0' in the first box. For Qs. 720 and 721 fill in the answer in the space provided.

Q. 722: SEX WITH ANYONE ELSE IN PAST 12 MONTHS

This question finds out if the respondent had sex with anyone else in the past 12 months. Be sure to include the time reference in the question. If she did not have sex with a second person during the 12 months then continue to Q. 724. If the respondent indicates that she had sex with a person other than her last partner, go back and ask Qs. 715-722 and record her responses in the second column in the table. In Q. 722, ask the respondent if she has had sex with anyone apart from these two people. If there is not a third person with whom she had sex in the last 12 months, then continue to Q. 724.

If there is a third person, go back and complete Qs. 715-721 by recording her responses in the third column. After finishing questions for the third person she had sex with, continue to Q. 723.

Q. 723: NUMBER OF SEXUAL PARTNERS IN THE LAST 12 MONTHS

Q. 723 is asked of women who report having at least three sexual partners in the past 12 months. The question is concerned with the total number of different men the respondent has had sex with in the last 12 months, including the three men already mentioned in response to Qs. 715-722. Since the respondent is asked this question only if she has had sexual intercourse with at least three men in the last 12 months, the answer should never be '00,' '01' or '02.'

Qs. 724 and 725: FILTER FOR AGE AND RELATIONSHIP STATUS

Q. 726: SEX FOR GIFTS, CASH, OR ANYTHING ELSE

Q. 726 concerns transactional sex and is directed only at respondents age 15-24 who are not married or living together with a man. There is evidence that transactional sex contributes to female adolescents heightened risk of HIV. This question aims to measure the extent to which adolescents may engage in on-off or longer term sexual relationships primarily for the purpose of receiving something of economic value. Some examples include money for school fees or food for the family, phone and airtime, books, clothing, or jewelry.

Q. 727: NUMBER OF LIFETIME SEXUAL PARTNERS

Q. 727 asks about total number of lifetime sexual partners, including partners in the last 12 months. If the number of partners is greater than 95, record '95.'

Q. 728: FILTER FOR CONDOM USED WITH MOST RECENT PARTNER

Check the first column of Q. 716 (most recent partner). If a condom was used the last time the respondent had sexual intercourse with their most recent partner ('YES' in the first column of Q. 716), ask Q. 729. If a condom was not used or Q. 716 was not asked, skip to Q. 731.

Q. 729: BRAND OF CONDOM

Q. 729 asks about the brand of condom used the last time the respondent had sex. If the respondent doesn't know the brand name, ask to see the package.

Q. 730: SOURCE OF CONDOM

Ask the respondent where she got the condom used the last time she had sex. If you cannot determine the type of the source, write the name in the space provided and your supervisor will find out if it is public or private.

Q. 731: PRESENCE OF OTHERS DURING INTERVIEW

Observe and record whether others are present during this section of the interview. Be sure to circle either '1' or '2' for each line (children <10, male adults, female adults).

I. Section 8: Fertility Preferences

This section gathers information on desires for additional children, preferred birth intervals, attitudes toward family planning and family size, and unwanted pregnancies.

Q. 801: FILTER CONCERNING STERILIZATION STATUS OF RESPONDENT/PARTNER

Q. 802: FILTER FOR PREGNANCY STATUS

Qs. 803 and 804: PREFERENCE FOR ADDITIONAL CHILDREN

If the respondent is currently pregnant, ask Q. 803. Note that we want to make sure that pregnant women do not think that we are asking them whether they want the child they are pregnant with now. For this reason, we begin this question by stating "Now I have some questions about the future..."

If she is not pregnant or is unsure if she is pregnant, ask Q. 804. Note that the wording of the question depends on whether or not she already has children. If the respondent is not pregnant and has no living children (check Q. 216), ask the question as follows: "Would you like to have a child or would you prefer not to have any children?" If she has one or more children, you ask instead, "Would you like to have another child or would you prefer not to have any children not be have any more children?"

Q. 805: TIME TO WAIT

Q. 805 is to be asked of all women who say that they want to have another child. First check Q. 226 to see whether the respondent is pregnant and mark the appropriate box. If she is not pregnant or unsure, ask 805a): "How long would you like to wait from now before the birth of (a/another) child?" If she is pregnant, word the question differently by asking 805b): "After the birth of the child you are expecting now, how long would you like to wait before the birth of another child."

Note that the answer can be given in months or years. Circle '1' if the response is in months or '2' if in years, and record the answer in the appropriate boxes. If she says she would like to have a baby right away, record SOON/NOW (code 993). If the woman says she cannot get pregnant, record SAYS SHE CAN'T GET PREGNANT (code 994). If the woman tells you she would like to wait until after she is married to have a child, record AFTER MARRIAGE (code 995). If the woman gives a different answer, circle '996' and write her response in space provided next to the OTHER category.

Q. 806: FILTER FOR PREGNANCY STATUS

Q. 807: FILTER FOR USING A METHOD

Q. 808: FILTER FOR TIME TO WAIT

Q. 809: FILTER FOR TIME SINCE LAST SEXUAL INTERCOURSE

Q. 810: REASON FOR NOT USING A METHOD TO PREVENT PREGNANCY

Check the woman's response in Q. 804. If she says that she wants to have a/another child (Code '1' is circled), mark the box on the left and ask the question under that box. If she wants no (more) children (Code '2' circled), mark the box on the right and ask the question under that box.

There are many reasons that a person may not be using contraception, so listen to your respondent carefully. Record as many reasons as the woman mentions. The following are some guides to use in deciding which code(s) to mark:

Code INFREQUENT SEX if the respondent says she is not sexually active enough to be using a method. NOT HAVING SEX would be the appropriate code if she says she is not sexually active at all.

MENOPAUSAL means she is no longer menstruating and therefore cannot get pregnant, and HYSTERECTOMY is an operation to remove her uterus.

Code CAN'T GET PREGNANT, if the respondent says she thinks she cannot get pregnant for reasons other than she is menopausal or has had a hysterectomy.

Code NOT MENSTRUATED SINCE LAST BIRTH if the respondent says her period has not returned since her last birth.

UP TO GOD/FATALISTIC means that the respondent feels that the pregnancy is predetermined by fate and she has no control over pregnancy.

RESPONDENT OPPOSED means that the respondent herself does not approve of family planning. If her husband or partner is opposed to family planning, circle the code for HUSBAND/PARTNER OPPOSED. If she says she is not using because someone other than her husband or partner tells her they are opposed to her using family planning, code OTHERS OPPOSED.

RELIGIOUS PROHIBITION means that she feels her religion does not allow the use of family planning.

SIDE EFFECTS/HEALTH CONCERNS: Side effects are undesirable consequences of using a method that do not adversely affect the health of the user. For example, side effects may be spotting or bleeding with the pill. Health concerns include consequences of using a method the respondent thinks may affect her health. For example, the respondent may say she heard the pill may be linked to breast cancer.

INCONVENIENT TO USE would be if she considers the contraceptive methods to be too troublesome to use, such as being messy. This is inconvenient to use, but not inconvenient to get the method, since LACK OF ACCESS/TOO FAR is a separate category.

If the woman's main reason is not listed as a response, write her response on the OTHER line and circle 'X.' If the woman does not know at all why she is not using contraception, record DON'T KNOW.

Q. 811: FILTER FOR USING A CONTRACEPTIVE METHOD

Q. 812: INTENT TO USE CONTRACEPTION IN THE FUTURE

This question is for all women who are currently not using a method of contraception and women who were not asked about current contraceptive use because they were pregnant at the time of the interview. The purpose of this question is to see whether the respondent has any intention of using a method of family planning at any time in the future.

Q. 813: PREFERRED NUMBER OF CHILDREN

Check Q. 216 to see whether the woman has any children who are alive. Mark the box on the right if she has no living children, or mark the box on the left if she has at least one living child. Ask the question under the marked box.

If she already has living children, we ask her to imagine the time when she had no children and could choose exactly how many to have. We are not asking how many she would like to have by her current age (now), but rather, how many she would like over her entire life (including the future).

If she tells you a number, record it in the boxes by NUMBER, then proceed with Q. 814. If she gives an answer that is not a number, for example, "It's up to God," probe for a numeric response. If after probing, the woman will not state a number, write down her exact words in the OTHER category, and skip to Q. 815.

Q. 814: DESIRED SEX COMPOSITION OF CHILDREN

This question is asked of all women who gave a numerical response to Q. 813. Record the number of boys and girls preferred by the woman in the boxes provided under BOYS and GIRLS, respectively. If the woman says she does not mind what sex the child is, write the number of such children in the boxes under EITHER. If she gives some other answer, circle '96' for OTHER and record her exact words in the space provided.

Example: If in Q. 813, a respondent says she would like to have six children, and in Q. 814 she would like to have two boys, two girls, and two more of either sex, you would record '02,' '02,' '02.'

If a respondent would like to have two children ('02' in Q. 813) and she wants two boys, you would record '02,' '00,' '00' in Q. 814.

If she would like to have three children and at least one of them should be a boy, record '01,' '00,' '02,' since she would be satisfied with either sex for the other two children

Finally, note that, if the woman gives a numeric response to this question, the sum of the numbers you record in the three sets of boxes must equal the total number in Q. 813. You must probe further if the numbers do not match.

Q. 815: EXPOSURE TO FAMILY PLANNING MESSAGES

We are interested in any information about family planning, whether it is a program concerned with giving information about family planning, an advertisement about family planning, or a speech in which family planning is mentioned. Read the introductory question and then each line; wait for her response and code it before moving on to the next line. There must be an answer coded for each line; do not leave any blank.

Q. 816: COUNTRY-SPECIFIC QUESTIONS ON FAMILY PLANNING MESSAGES

Qs. 817 and 818: FILTER FOR MARITAL (UNION) STATUS AND USING METHOD

Q. 817 is designed to identify women who are currently married or living with a partner. Check Q. 701, mark the appropriate box and follow the instructions. For women who are in union, you will go on to complete Q. 818 by checking Q. 303. If the respondent is currently using a contraceptive method, ask Q. 819. If she is not currently using contraception (i.e., answered NO to Q. 303), skip to Q. 820. If Q. 303 was not asked, skip to Q. 822.

Q. 819: DECISION TO USE CONTRACEPTION

In this question, we want to know whether the woman participated in the decision to use contraception, which would indicate that she exercised her right to control and monitor her reproductive health. Read the entire question before accepting a response. Q. 819 is asked only of women in union who are currently using contraception. If the respondent says that someone other than her husband or partner or she made the decision, such as a doctor or a nurse, circle '6' and write her answer in the space provided.

Q. 820: DECISION NOT TO USE CONTRACEPTION

In this question, we want to know whether the woman participated in the decision not to use contraception, which would indicate that she exercised her right to control and monitor her reproductive health. Read the entire question before accepting a response. Q. 820 is asked only of women in union who are not currently using contraception. If the respondent says that someone other

than her husband or partner or she made the decision, such as a doctor or a nurse, circle '6' and write her answer in the space provided.

Q. 821: FILTER FOR STERILIZATION

Q. 822: HUSBAND'S AND WIFE'S PREFERENCE FOR CHILDREN

This question asks for the woman's opinion of her husband's preference compared with her own. Read the entire question before accepting a response.

J. Section 9: Husband's Background and Woman's Work

Q. 901: FILTER FOR MARITAL (UNION) STATUS

Q. 902: HUSBAND'S/PARTNER'S AGE

If you have difficulty obtaining the husband's age, use the same methods to probe for his age as described in Qs. 105-106 for obtaining the respondent's age.

Qs. 903-905: HUSBAND'S/PARTNER'S EDUCATION

These questions are identical to Qs. 107-109, which were asked of the respondent. Again, note that in Q. 904, you record the highest level <u>attended</u>, and in Q. 905, you record the highest grade [form/year] <u>completed</u> at that level.

Qs. 906 and 907: RECENT WORK

Qs. 906 and 907 ask if the respondent's husband/partner worked recently. In Q. 906 ask about work in the last 7 days. If the respondent's husband/partner has not worked in the last 7 days or the respondent doesn't know, ask Q. 907 to determine if he has worked in the last 12 months.

Q. 908: HUSBAND'S/PARTNER'S CURRENT (OR MOST RECENT) OCCUPATION

Q. 908 asks what is respondent's husband's or partner's occupation. By occupation, we mean what kind of work the respondent's husband/partner MAINLY does.

Examples of occupations are clerk, secretary, barber, taxi driver, nurse, teacher, lawyer, salesman, rubber tapper, fisherman, rice farmer, carpenter, etc. We are not interested in the industry that he works in (e.g., agriculture, mining, or sales) or where he works (in a bank, a retail clothing store, or a government office), but we need to know what his job is.

Example: The respondent says her husband works in the Ministry of Planning. This response tells you where he works but not what his occupation is. You ask what he does at the Ministry of Planning and learn that he is an accountant. Record 'accountant.'

Write the answer in the respondent's own words. If you are not sure how to write the occupation, it is better to give more detail than less.

"Not currently working" is not an acceptable response. If he is unemployed, get a description of his most recent job. If he does more than one job, write down what he does most of the time. If he is not working because he is in school, write "student." Do not fill in the two code boxes for this question, since numerical codes will be assigned afterwards in the office.

Qs. 909-913: EMPLOYMENT AND OCCUPATION

These questions are concerned with any work other than housework that the respondent herself does. The time reference for Qs. 909-911 is the $\underline{7}$ days before the survey interview.

Q. 910 is asked because it often happens that women who sell things, or work on the family farm, will not consider what they do work, especially if they do not get paid for the work. Read the introductory sentences of Q. 910 so the respondent understands what we mean by "work."

Q. 911 checks to determine if a woman normally works but was temporarily absent from work, i.e., she was on leave or was not working for some other reason during the seven-day period before the survey.

Q. 912 is directed to women who indicate they currently are not employed in a job or business and seeks information about whether the woman has done any work in the 12 months before the survey.

As described for Q. 908, write the respondent's occupation in her own words in Q. 913. Again, it is better to give more detail than less.

Q. 914: NATURE OF EMPLOYMENT

There are three categories here. Consider a woman who works in a shop as an example. If her husband or father operates the shop and she works for him, she is working FOR FAMILY MEMBER. If she works in a shop owned and operated by a nonfamily member, she works FOR SOMEONE ELSE. If she runs the shop with her husband or runs it on her own, she is SELF-EMPLOYED.

Q. 915: WORK ALL OR PART OF THE YEAR

Of interest here is the regularity with which a respondent is working. If she is working all year long, record THROUGHOUT THE YEAR even if she works only part-time. If her work is seasonal, record SEASONALLY/PART OF THE YEAR. If she works occasionally, record ONCE IN A WHILE.

Q. 916: TYPE OF PAYMENT

This question asks for the type of payment that the respondent receives for her work. Payment can come in two forms: in "cash" and in "kind." For example, a woman who sells fruit in the market to people who pay money for it earns cash for her work. If the woman receives a portion of the fruit she takes to the market as payment, she receives "kind" for her work.

To answer Q. 916, you will need to determine if the woman receives payment in cash only, in kind only, both in cash and in kind, or whether she is not paid. If a respondent is a clerk and gets paid a regular salary, she earns CASH ONLY. If she is a domestic servant and she gets food and some cash, she is paid in CASH AND KIND. If she works as a domestic servant and she is not paid a salary but instead gets lodging and food only, she is paid IN KIND ONLY. If she is working on a farm owned by the family and receives no payment of money or other goods, then she is NOT PAID.

Qs. 917 and 918: FILTERS FOR MARITAL STATUS AND CASH EARNINGS

Qs. 919-924: WOMAN'S CONTROL OVER AND USE OF CASH INCOME AND PARTICIPATION IN HOUSEHOLD DECISIONS

Q. 919 is a single response question that asks who <u>usually</u> decides how the money the respondent earns will be used. The word 'jointly' refers to the respondent's making the decisions jointly with her husband or partner (Code '3'). If the husband decides by himself, circle '2.' If someone other than the

respondent and her husband (e.g., another relative) makes the decision, circle '6' for OTHER and ask the respondent to specify.

Q. 920 asks the respondent for her perception of the amount of money she earns in relation to her husband/partner's earnings. If the respondent's husband/partner does not bring in any money at all, circle Code '4' and skip to Q. 922.

Q. 921 is similar to Q. 919 except that it is concerned with <u>whether the respondent is involved in</u> <u>decisions about how her husband or partner's earnings</u> will be used. Again the question allows for only a single response with regard to who <u>usually</u> decides how the husband or partner's earnings will be used. The response codes are identical to those described in Q. 919 except that there is an additional code corresponding to HUSBAND/PARTNER HAS NO EARNINGS.

Qs. 922-924 address the roles of the woman and her husband or partner in making various household decisions. Decision-making can be a complex process so the emphasis is again on who <u>usually</u> makes a specific decision. Choose the response code most appropriate after you hear the respondent's answer to each type of decision. Use Code '1' for RESPONDENT only if the woman says that she alone mainly makes the decision. When her husband or partner alone usually makes the decision, circle '2.' If she and her husband usually consult about decisions, circle '3.' If, for example, she says that her inlaws usually make the decisions about the item in question (e.g., what food to purchase), then circle '4' for SOMEONE ELSE.

Qs. 925 through 930: OWNERSHIP OF HOME(S) AND/OR LAND

There is increasing evidence that ownership of property by women has positive consequences for women's empowerment, nutritional and health outcomes, and children's schooling. For Qs. 925 and 928, 'ownership' implies that the house or land is legally registered in the woman's name or, since official property records do not always exist or are not maintained, the house or land is recognized as hers and cannot be sold without her signature or equivalent.

Q. 925 concerns whether the respondent owns a house either by herself or jointly with someone else. For this question, 'house' includes all dwelling types including apartments, duplexes, and houses that are semi-detached or detached, etc., as well as other types of dwellings that are specific to [COUNTRY]. If she owns a house (either the one you are in at the time of the interview or any other house), and she is the only owner of the house (she does not share ownership with anyone), record ALONE ONLY. If she doesn't own a house on her own, but instead jointly owns one with someone else, record JOINTLY ONLY. If she owns a house alone and another house jointly with someone else, record BOTH ALONE AND JOINTLY. If she does not own a house either alone or jointly, record DOES NOT OWN.

Note: It does not matter if the house was bought with a loan and the loan is still being paid for; what matters is whether the respondent's name is on the ownership document or, in the case where there is no paperwork, the respondent believes she has exclusive or part ownership of the house, record as outlined above.

Qs. 926 and 927 ask if the respondent has a title deed for any house she owns and if her name is on the title deed. She does not need to be able to show you the title deed. If she says she has a title deed for the house, record YES in Q. 926. If she says her name is on the title deed for the house, record YES in 927.

Q. 928 concerns whether the respondent owns agricultural or non-agricultural land either by herself or jointly with someone else. Non-agricultural land refers to rural land that is not used for growing crops, and most land in urban areas. The size, quality or purpose of the land is not relevant to this question; we are only asking about her ownership of any type or size of land. The system of coding the responses is identical to Q. 925.

Note: communally owned land is not owned by her, even if she is part of the community.

Qs. 929 and 930 are the identical to Qs. 926 and 927 except that they refer to the title deed for any land she owns.

Q. 931: PRESENCE OF OTHERS

This is not a question to ask the respondent, but something that you answer yourself. Just look around and see who else is within listening distance while you are interviewing. If a supervisor observes the interview, be sure to include her or him as another female or male present. Do not leave any row blank.

Q. 932: ATTITUDES TOWARD BEATINGS

Read the opening question and then read each item separately. Wait for the respondent to answer before going on to the next item. If she does not understand the question, you should read it out again. Be sure to read each item clearly. Sometimes respondents misunderstand the question and think you are asking about their personal experience. This question is about the <u>respondent's opinion</u> and not about what is happening in her relationship with her husband or partner. Be sure that the respondent has understood the question before accepting an answer.

K. Section 10: HIV/AIDS

AIDS is an illness caused by HIV, a virus that weakens the immune system and leads to death through secondary infections, such as pneumonia. It is transmitted through sex or through contact with contaminated blood. This section asks questions concerning knowledge and behavior related to HIV/AIDS and other diseases that are transmitted through sexual contact.

Q. 1001: HEARD OF HIV OR AIDS

This question allows us to verify whether a respondent has heard of HIV or AIDS. If there is a local term for HIV or AIDS, use the local term in addition to the words "HIV or AIDS".

<u>Qs. 1002-1006: KNOWLEDGE OF WAYS TO AVOID/REDUCE CHANCES OF GETTING HIV</u> <u>AND LOCAL MISCONCEPTIONS ABOUT HIV</u>

There are two types of questions in Qs. 1002-1006. Qs. 1002 and 1004 are asked to determine whether people know about behaviors advocated by public health programs to reduce the chance of becoming infected with HIV: being faithful to one partner and using condoms.

Qs. 1003, 1005, and 1006 are asked to measure how many people hold incorrect beliefs about the way HIV is transmitted.

Q. 1007: HEALTHY-LOOKING PERSON WITH HIV

Q. 1008: TRANSMISSION FROM MOTHER-TO-CHILD

This question asks whether a mother who is infected with HIV can pass on the virus to her baby in any of three ways: while she is pregnant with the baby, during delivery of the baby, or while breastfeeding her baby. Ask each item one at a time, and take care to mark the response next to the item about which you are asking.

Q. 1009: FILTER FOR KNOWLEDGE OF ROUTE OF TRANSMISSION

Q. 1010: DRUG REDUCING RISK OF MOTHER-TO-CHILD TRANSMISSION

This question is asked to respondents who know at least one way by which HIV can be passed on from a mother to her child. Ask the respondent if she knows of any "special drugs" that can reduce the risk of transmitting HIV from a mother to her baby. In many instances, respondents will know that drugs are available, but will not know their names. Hence, in this question special refers to Western or modern medicines.

<u>Qs. 1011 and 1012: FILTERS FOR LAST BIRTH SINCE JANUARY [2013] AND RECEIPT OF ANTENATAL CARE</u>

Q. 1013: PRIVACY

The questions that follow require a high level of confidentiality. Make sure you have privacy with the respondent before you begin asking them.

Q. 1014: COMPONENTS OF ANTENATAL CARE

We want to know if the respondent was given information about each of the listed topics during any of her antenatal care visits. It does not matter whether the topic was discussed only once or more than once, or discussed in only one visit or more frequently. Ask about each topic and record the response before asking about the next one. In the third item we are asking whether a health provider gave her information about getting tested for HIV; we are not asking whether or not she actually got tested. We will ask that in a later question.

Os. 1015 and 1016: TESTING FOR HIV DURING ANTENATAL CARE

First in Q. 1015 we ask whether the respondent was ever offered an HIV test during her antenatal care visits; in other words, whether someone asked her if she wanted to be tested. This may have been at any of her antenatal visits during her last pregnancy. Then in Q. 1016 we ask her if she was tested for HIV during an antenatal care visit for this pregnancy. We do not need to know the result of the test, simply whether or not she was tested. Notice that you are to ask Q. 1016 even if the response to Q. 1015 is NO.

Q. 1017: WHERE TEST WAS DONE

Ask the respondent where she was tested for HIV. Record her response. Again, write the name of the source in the space provided if the respondent does not know if it is a private or public sector. Advise the team supervisor who will try to identify the type of source.

Q. 1018: TOLD THE RESULTS OF THE TEST

Ask the respondent if she was told the results of her HIV test. Sometimes people are tested for HIV but are not told the results of the test, or do not go to get the result. Be clear to the respondent that you are <u>not</u> asking to know the results of the test, only whether she knows the result of the test.

Q. 1019: COUNSELING AFTER TESTING

Counseling is an integral component of the HIV test. Counseling should be provided no matter whether the test is positive or negative. Be clear to the respondent we are not asking for the result of the test. This question is asked to determine whether or not the respondent received counseling following testing.

Q. 1020: FILTER FOR LAST BIRTH

Qs. 1021-1023: TESTING FOR HIV PRIOR TO DELIVERY

For Q. 1021, stress that we are interested in knowing whether she was <u>offered</u> a test <u>between</u> the time she went for delivery but <u>before</u> the baby was born.

For Q. 1022 and Q. 1023, be clear to the respondent that we do <u>not</u> want to know the result of the test, only whether or not she has ever been tested and whether or not she got the results of the test.

Q. 1024: FILTER FOR HIV TESTING DURING ANTENATAL CARE

Q. 1025: TESTED SINCE THE TEST DURING ANTENATAL CARE

For women who received an HIV test during antenatal care, we ask whether they have had another HIV test since the test they had during their pregnancy.

Q. 1026: HOW MANY MONTHS AGO THE MOST RECENT HIV TEST WAS DONE

If the respondent knows she was tested, but is not sure when it took place, probe to obtain an estimate of how many months ago it was.

Q. 1027: EVER BEEN TESTED FOR HIV

Be clear to the respondent that we do <u>not</u> want to know the result of the test, only whether or not she has ever been tested.

Q. 1028: TIMING OF MOST RECENT HIV TEST

Ask the respondent when she was last tested for HIV. If the respondent knows she was tested, but is not sure when it took place, probe to obtain an estimate of how many months ago it was.

Q. 1029: RESULTS OF TEST

Ask the respondent if she was told the results of the test. Sometimes people are tested for the HIV but are not told whether or not they are infected, or do not go to get the result. Be clear to the respondent that you are <u>not</u> asking to know the results of the test (whether or not she has the virus), only whether the respondent knows the result of her test. If the respondent has been tested more than once, we are asking whether the respondent knows the result from the last time she was tested.

Q. 1030: WHERE TEST WAS DONE

Ask the respondent where the test was done and follow the same procedure as in Q. 1017 in recording the source.

Qs. 1031 and 1032: KNOW WHERE TO GO TO GET TESTED

For those respondents who have never been tested for HIV, we ask if they know of a place they can go to get tested. In this question, you need to probe and record all the places respondents know about for testing. Follow the procedures described in Q. 1017 in recording the source.

Qs. 1033 and 1034: HIV SELF-TESTING KITS

HIV self-testing is a process in which an individual performs an HIV rapid diagnostic test and interprets the result in private. Self-testing is an emerging approach that is well accepted, potentially

cost-effective and empowering for those who may not otherwise get tested for HIV. HIV self-test kits may provide opportunities to dramatically increase access to HIV testing of under-tested populations. Qs. 1033 and 1034 ask the respondent if they have ever heard of these kits and if they have ever used one.

Qs. 1035-1040: STIGMA AND DISCRIMINATION TOWARDS PEOPLE LIVING WITH HIV

Stigma and discrimination towards people living with HIV creates a hostile environment that impacts their quality of life in many ways such as access to education and healthcare, lack of social support, increased risk of violence. These questions seek to measure different aspects of stigma and discrimination towards people living with HIV.

Q. 1041: FEAR OF TRANSMISSION OF HIV THROUGH SALIVA

Fear is a major driver of stigma and discrimination towards people living with HIV. HIV is not transmitted through saliva. The purpose of this question is to determine if the respondent may interact differently with people who have HIV due to unfounded fears of becoming infected.

Q. 1042: KNOWLEDGE OF OTHER SEXUALLY TRANSMITTED INFECTIONS

Check Q. 1001. If the respondent has heard of HIV or AIDS, ask Q. 1042a) to determine whether she knows <u>other</u> infections that can be transmitted through sexual contact. If she has not heard of HIV or AIDS, ask Q. 1042b) to determine if she has heard about infections that can be transmitted through sexual contact. She is not being asked to actually tell you what specific sexually transmitted infections (STIs) she knows about, but only that she has heard about infections that are transmitted through sexual contact.

Q. 1043: FILTER FOR EVER HAD SEXUAL INTERCOURSE

Q. 1044: FILTER FOR KNOWLEDGE OF STIS

Qs. 1045-1047: SEXUALLY TRANSMITTED INFECTIONS

We want to know if the respondent has had an STI (Q. 1045) or symptoms of an STI in the past 12 months. Symptoms of an STI include discharge from the vagina (Q. 1046) or sores or ulcers around the vagina (Q. 1047).

Q. 1048: FILTER FOR HAD INFECTION

Qs. 1049-1050: ADVICE OR TREATMENT SOUGHT FOR STI

Ask the respondent whether she sought advice or treatment the last time she had an infection and/or experienced one of the symptoms of an STI (Q. 1049). If the respondent sought treatment, ask about the place or places where treatment or advice was sought (Q. 1050). We are interested in all of the places from which she may have gotten assistance so be sure to probe to make sure the respondent has mentioned all of the sources from which she received advice or treatment.

Qs. 1051 and 1052: A WIFE CAN REFUSE SEX AND INSIST ON CONDOM

Both questions are asked of all respondents, regardless of whether or not they themselves are married. The questions ask for the respondent's opinion as to what married women should do in various hypothetical situations.

For Q. 1051, the respondent is asked to imagine a situation in which a wife knows her husband has a disease that can be transmitted through sexual contact. Q. 1051 tries to find out whether, in the

respondent's opinion, it is justified for a wife to insist that her husband wear a condom when she knows he has an infection that could be transmitted through sexual intercourse.

Q. 1052 asks the respondent to say whether or not she thinks the wife has a right to refuse to have sex with her husband in another imaginary situation: if a husband has sex with other women.

Q. 1053: FILTER FOR CURRENT MARITAL STATUS

Qs. 1054 and 1055: PERSONAL ABILITY TO NEGOTIATE SEX WITH HUSBAND

The previous questions (Qs. 1051 and 1052) were about women in general. Now we are asking currently married/cohabiting women about their own personal situations with their husbands or partners. In Q. 1054 we are asking the respondent to imagine a situation in which her husband/partner would like to engage in sexual intercourse, but she would prefer not to at that time. If she does not want to have sex with him at that time, can she communicate that to her husband/partner, and will he accept her request and agree not to have sex at that time.

In Q. 1055 we are asking the respondent to imagine a situation in which she would want her husband/partner to use a condom. This question is asked to determine whether the respondent believes that she can ask her partner to wear a condom if she wants him to.

L. Section 11: Other Health Issues

Q. 1101: NUMBER OF INJECTIONS HAD DURING THE 12 MONTHS PRIOR TO THE DAY OF THE INTERVIEW

Ask the respondent if she had an injection for any reason during the 12 months prior to the day of the interview. If yes, ask the follow-up question to find out how many injections she had. If the number of injections is higher than "90" or she had daily injections for three months and above, record "90". In case the response is not numeric, probe to get an estimate. Follow the skip pattern correctly.

Q. 1102: NUMBER OF INJECTIONS GIVEN BY A HEALTH WORKER

Find out from the respondent how many of the injections she has had were given by medical personnel (doctor, nurse, pharmacist, dentist or any other medical personnel). If the number of injections is "90" or higher, or she had daily injections for three months and above, record "90". In case the response is not numeric, probe to get an estimate. Again, be sure to follow the skip pattern correctly.

Q. 1103: SYRINGE AND NEEDLE USED

Q. 1103 asks whether, the last time the respondent got an injection from a health worker, the syringe and needle were new (taken from a new unopened package).

Qs. 1104 and 1105: SMOKING CIGARETTES

In Q. 1104, ask the respondent how often she currently smokes cigarettes. The cigarettes may be manufactured or hand-rolled. Other forms of tobacco use will be addressed in Qs. 1106 and 1107.

In Q. 1105, for those women who smoke cigarettes every day, record the number of cigarettes she smokes on a usual day. For numbers less than 10, remember to fill in the first box with '0'.

Qs. 1106 and 1107: SMOKING OTHER TYPES OF TOBACCO

These two questions are designed to find out about the use of other types of tobacco besides cigarettes (such as cigars, snuff, or chewing tobacco).

Q. 1108: PROBLEM IN GETTING MEDICAL TREATMENT

In this question, we are trying to understand the hurdles women generally face in accessing health care for themselves. Make sure that the woman understands that this question refers to medical care for the respondent herself, since previous questions asked about treatment for her children.

Read out each item and circle the answer given before asking about the next item. Do not leave any blank. The phrase "When you are sick" in this question does not refer to any one specific episode of illness but to the typical scenario given the respondent's present circumstances. Consequently, if a woman says she cannot answer the question because she has not been sick, you must help her understand the question is hypothetical and relates to the type of problems she might experience if she were to be sick.

"Getting permission to go" means someone's permission is necessary for her to go and get the care. It does not matter who this person is (e.g. father, husband, or mother-in-law). Circle '2' for NOT A BIG PROBLEM in the case where she does not need anyone's permission, as well as the case where she says, for example, she needs her mother-in-law's permission but that this is never a problem. "Getting money needed for treatment" includes money for actual treatment and/or for medicines. "Not wanting to go alone" refers to a situation where the woman will not go to get treatment alone because she herself does not want to or does not like to go alone.

Qs. 1109 and 1110: HEALTH INSURANCE

Q. 1109 seeks information about whether the respondent has any health insurance that helps to cover the cost of health care when she needs it. The health insurance may be through a mutual or community-based program, a national public insurance scheme (e.g., social security), a plan offered by an employer (either that of the respondent or of another family member) or a private policy purchased from a commercial provider. Record YES in Q. 1109 if the respondent participates in any health insurance scheme and, in Q. 1110, identify all of the types of insurance plans by which she is covered.

Q. 1111: TIME INTERVIEW ENDED

Do not forget to write the time when you finished the interview, using the 24-hour system. If there was an extended break during the interview time; for example, the respondent excused herself to care for a sick child and returned to complete the interview 45 minutes later, make a note to report how long a break was taken.

Be sure to thank the respondent for her cooperation. At this point, check your questionnaire carefully. Before leaving the house, make sure you have followed the skip patterns correctly and that your marks are legible. Also, inform the respondent that a health technician will be coming to her household to weigh and measure the height of the respondent (and her young children) and conduct a test for anemia [and HIV].⁷ If she has any simple, general questions about the measurements, you can answer them, but tell her that the health technician will explain the measurements in more detail and will answer her questions.

⁷ Adjust this paragraph to match the biomarkers and biomarker collection staffing used in the country.

M. Interviewer's Observations

After you have checked over your questionnaire and thanked the respondent, note any comments on the last page. You may make comments about the woman you interviewed, about specific questions on the questionnaire, or about any other aspects of the interview. If anything about the interview was unusual or should be brought to the attention of the editor or supervisor, note it here. Even if the interview was straightforward, a few comments on each interview will be helpful in editing and processing the questionnaires. For example, if a respondent attended school in a different country, one with a different system for dividing grades into primary and secondary, note that here. If you were unable to complete the interview for any reason, or if answers that were not precoded require further explanation, use this space. All these comments are helpful to the editor, supervisor, and data processing staff in interpreting the information in the questionnaire.

N. Calendar

GENERAL DESCRIPTION OF THE CALENDAR

The calendar is located in the [flip-out] section at the end of the Woman's Questionnaire. It is called a "calendar" because it is where you will record information about the timing of recent events in the respondent's life. The calendar is "recent" in that only events occurring in the year of the survey plus the five full calendar years preceding the current year are included.⁸

From the top of the page to the bottom, the calendar includes 72 boxes (each box representing one month of time) divided into six sections (each representing one year or 12 months of time) in which to record information about the woman's experiences with childbearing and contraceptive use. From left to right, there are two columns:

Column (1): Live births, pregnancies, and contraceptive use

Column (2): Reason for discontinuing contraceptive use

Earlier in the manual, procedures for completing the calendar were described briefly. In this section, we discuss in much more detail the methods by which you are going to fill in the calendar. But before we proceed, a couple of points need to be understood:

 You may at this point ask, "What and where are the questions that I am supposed to ask that will allow me to complete the calendar?" First, the calendar is completed <u>at the same</u> <u>time that the Woman's Questionnaire is completed</u>. All of the information you need to complete the calendar is drawn directly from the responses to questions in Sections 2 (Reproduction) and 3 (Contraception). These questions have a large 'C' in them to help you identify questions related to the calendar.

Second, the calendar will give you a visual "snapshot" of the woman's last five or six years of life that will help you to ask probing questions as necessary to improve the accuracy of the information. The calendar is built in a series of steps. At each step, you can and should determine whether or not a woman's response is consistent with previous responses and where to place the event <u>in relation to other events</u>. For example, if there have been 12 months between the birth of Baby A and the beginning of the pregnancy resulting in Baby B, you can easily see in the calendar that these 12 months need to be accounted for in terms of use or nonuse of a contraceptive method.

⁸ The calendar should cover the survey year up to the last month of fieldwork, plus the full five years prior to the survey year. For surveys fielded in 2015, the calendar begins with the year 2010, and for fieldwork beginning in 2016 or 2017, the years should be adjusted.

There are many ways to get this information, and the calendar allows you to be innovative in obtaining the responses you need to completely fill in the calendar with the correct codes. Simply bear in mind that there may well be more than one correct way to "build" the calendar.

2) Whereas interviewing procedures may be flexible, the method of recording information on the calendar is not. Only certain codes (shown to the left of the calendar) are acceptable for use in the calendar. You need to translate the woman's responses to codes. Only <u>one</u> code may appear in each box.

Column (1): LIVE BIRTHS, PREGNANCIES, AND CONTRACEPTIVE USE

The calendar provides a record of the timing of all live births, pregnancies and periods of contraceptive use. Every month in column (1) of the calendar up to the month of interview must be accounted for, i.e., filled in with a code.

The following describes the codes used in recording information in the calendar:

Q. 225: **Pregnancies ending in live births**. The first entry in the calendar will be made after you have completed and checked the responses in the birth history (Qs. 211-221). As Q. 225 instructs, for each live birth in January [2010] or later (Q. 215), you will place a 'B' in the month of birth and a 'P' in each of the preceding months according to the duration of the pregnancy. The number of months in which 'P's are recorded prior to the month 'B' must be one less that the total number of months the woman reports she was pregnant.

Example: A respondent gave birth in September 2011. She reported that the baby was full-term (i.e., she completed 9 months of pregnancy before giving birth). For this birth, enter a 'B' in September 2011 and 'P's in the eight months prior to September, i.e., in the months January through August 2011.

Q. 226 and 227: **Current pregnancy**. For women who are currently pregnant, place a 'P' in the month of interview and in each preceding month of pregnancy. The number of 'P's in the calendar should equal the number of <u>completed</u> months of pregnancy given in Q. 227.

Qs. 230-235: **Pregnancies ending in a non-live birth**. For all pregnancies that ended in a non-live birth (Qs. 230-235), place a 'T' in the month of pregnancy termination and a 'P' in each completed month of pregnancy such that the 'T' and 'P's sums to the total number of completed months the pregnancy lasted.

Example: A respondent reports she had a miscarriage in the fourth month of pregnancy (i.e., after three completed months) in June 2013. Place one 'T' in June 2013 and one 'P' in each of the two preceding months. One 'T' and two 'P's sum to three, which equals the number of completed months of the pregnancy lasted.

Qs. 311-312: **Contraceptive use**. For contraceptive use in January [2010] or later, write the code for each method used in the months it was used. If more than one method is used at the same time, record the method that appears highest on the list of method codes. If a method was used for an extensive period (at least four months), enter the code in the first and last months of use and connect them with a squiggly line. As a last step, months without any method use (and no pregnancy or pregnancy termination) should be coded '0' indicating that no method was used.

If a respondent tells you that she switched from one contraceptive method to another in the middle of a month, record the method that she used in the beginning of the month in the cell for that month. Record the new method in the following month.

Example: A respondent said she used the pill until the middle of May 2014 when she had an IUD inserted. Record '6' for pill in May 2014 and '3' for IUD in June 2014.

If a respondent used a method at the beginning of a month, and stopped so she was not using any method at the end of the month, record the code for the method she was using in the box corresponding to the month she stopped. Record '0' for "no method" in the following month.

In general, when a respondent has switched or discontinued contraceptive use within a month, in the calendar you will record what she was using at the beginning of that month. One exception to this rule is in the month of the interview. Before getting to Q. 312 on history of contraceptive use, you will already have filled in the calendar in Q. 304 for current contraceptive use. For the month of interview, you will have recorded what the respondent is using as of the day of the interview, even if it is different from what she was using at the beginning of the month of interview.

Column (2): REASON FOR DISCONTINUING CONTRACEPTIVE USE

For every discontinuation of a method, the reason for discontinuation is recorded in Column (2) in the last month the method was used. For example, if Column (1) indicates discontinuation of pill use in April 2012, then you should identify and record the reason for the discontinuation in Column (2) in the same month, April 2012.

Points to Remember

- Only one code is entered in any one box (month) of the calendar.
- In column (1), all months should be filled in.
- Column (2) records a reason for each interruption of method use that occurs in Column (1). The code is entered in the last month of use.
- Each squiggly line must have both endpoints defined by the same code.
- To label the births, write the child's name to the left of the 'B'. This will make your work easier and more accurate because birth dates serve as your best reference points.

ILLUSTRATIVE CASES⁹

In this section, we provide several examples that illustrate how to complete the calendar. Up to six steps may be necessary:

- 1) Transfer the dates of live births from the birth history to the calendar
- 2) Record the number of completed months of pregnancy (P) for any pregnancies terminating in live births (B) and non-live births (T)
- 3) Record the months of contraceptive use and nonuse.
- 4) Record the reason for discontinuation of contraceptive use.

For each example, we assume that the respondent knows the dates of birth of her children and also the dates during which she used contraception. During actual fieldwork, you may need to probe to correct errors in the reporting of this information.

^{[&}lt;sup>9</sup> Note: once the Interviewer's Manual has been finalized, ensure case descriptions and calendars are on facing pages.]

Case #1

Scenario: The respondent was interviewed in June [2015]. She had two births since January [2010]. The first was Alfredo, born full term in September [2011], and the second was Bernardo, born one month early in February [2014]. The dates of birth of the children are obtained from Q. 215 in the birth history. The respondent did not have any other pregnancies and has never used contraception.

<u>STEP 1</u>

The first step is to record the birth dates for Alfredo and Bernardo. A 'B' is recorded in the month of birth of each of the children and the child's name is written to the left of the 'B' in Column (1) in the month corresponding to the child's birth date.

Step 1

Wo	DMAN'S RESPONSE	NUMBER OF	ENTRY IN COLUMN (1) IN CALENDAR
EVENT	DATE	MONTHS	MONTHS	CODE
Alfredo	18 September [2011]	1	SEP [2011]	В
Bernardo	25 February [2014]	1	FEB [2014]	В

<u>STEP 2</u>

The second step involves entering a 'P' in each of the months of pregnancy prior to the month in which each live birth occurred. For Alfredo, 'P's would be entered January [2011] to August [2011] (8 months); for Bernardo, 'P's would be entered from July [2013] to January [2014] (7 months).

Step 2

WOMAN'S RESPONSE		NUMBER OF	ENTRY IN COLUMN (1) I	N CALENDAR
EVENT	DATE	MONTHS	MONTHS	CODE
Pregnant	January-September [2011]	8	JAN-AUG [2011]	Р
Alfredo	18 September [2011]	1	SEP [2011]	В
Pregnant	July [2013]-February [2014]	7	JUL [2013]-JAN [2014]	Р
Bernardo	25 February [2014]	1	FEB [2014]	В

STEP 3

The respondent did not use contraception during the calendar period. Thus, in the calendar, you will fill in the rest of the boxes with '0's to show the periods of non-use.

V	WOMAN'S RESPONSE	NUMBER OF	ENTRY IN COLUMN (1) IN	I CALENDAR
Event	DATE	MONTHS	Months	CODE
Nonuse	January-December [2010]	12	JAN-DEC [2010]	0
Pregnant	January-September [2011]	8	JAN-AUG [2011]	Р
Alfredo's				
birth	18 September [2011]	1	SEP [2011]	В
Nonuse	October [2011]-June [2013]	21	OCT [2011]-JUN [2013]	0
Pregnant	July [2013]-February [2014]	7	JUL [2013]-JAN [2014]	Р
Bernardo's				
birth	25 February [2014]	1	FEB [2014]	В
Nonuse	March [2014]-June [2015]	16	MAR [2014]-JUN [2015]	0

Step 3

Calendar Entries for CASE#1

			COL. 1 COL	2
INSTRUCTIONS:	12 DEC	01		
ONLY ONE CODE SHOULD APPEAR IN ANY BOX. COLUMN 1 REQUIRES A CODE IN EVERY MONTH.	11 NOV 10 OCT	02 03		
	09 SEP	03		
CODES FOR EACH COLUMN:	2 08 AUG	05		2
COL. 1: BIRTHS, PREGNANCIES, CONTRACEPTIVE USE	0 07 JUL	06		0
B BIRTHS P PREGNANCIES	1 06 JUN 5 05 MAY	07 08	0	1 5
T TERMINATIONS	04 APR	09		
0 NO METHOD	03 MAR	10		
0 NO METHOD 1 FEMALE STERILIZATION	02 FEB 01 JAN	11 12		
2 MALE STERILIZATION	01 541	12		
3 IUD 4 INJECTABLES	12 DEC	13		
5 IMPLANTS	11 NOV	14		
6 PILL 7 CONDOM	10 OCT 09 SEP	15 16		
8 FEMALE CONDOM	2 08 AUG	17		2
9 EMERGENCY CONTRACEPTION J STANDARD DAYS METHOD	0 07 JUL	18		0
K LACTATIONAL AMENORRHEA METHOD	1 06 JUN 4 05 MAY	19 20		1 4
L RHYTHM METHOD M WITHDRAWAL	04 APR	21		Ť
X OTHER MODERN METHOD Berna	03 MAR	22	0	
Y OTHER TRADITIONAL METHOD	02 FEB 01 JAN	23 24	B P	
	01 JAN	24	P	
	12 DEC	25	Р	
COL. 2: <u>DISCONTINUATION OF CONTRACEPTIVE USE</u> 0 INFREQUENT SEX/HUSBAND AWAY	11 NOV	26	P	
1 BECAME PREGNANT WHILE USING	10 OCT 09 SEP	27 28	P	
2 WANTED TO BECOME PREGNANT 3 HUSBAND PARTNER DISAPPROVED	2 08 AUG	29	P	2
4 WANTED MORE EFFECTIVE METHOD	0 07 JUL	30	P	0
5 HEALTH EFFECTS/HEALTH CONCERNS 6 LACK OF ACCESS/TOO FAR	1 06 JUN 3 05 MAY	31 32	0	3
7 COSTS TOO MUCH	04 APR	33		
8 INCONVENIENT TO USE F UP TO GOD/FATALISTIC	03 MAR	34 35		
A DIFFICULT TO GET PREGNANT/MENOPAUSAL	02 FEB 01 JAN	36		
	02 FEB 01 JAN			
A DIFFICULT TO GET PREGNANT/MENOPAUSAL D MARITAL DISSOLUTION/SEPARATION X OTHER	01 JAN 12 DEC	36 37		
A DIFFICULT TO GET PREGNANT/MENOPAUSAL D MARITAL DISSOLUTION/SEPARATION X OTHER	01 JAN 12 DEC 11 NOV	36		
A DIFFICULT TO GET PREGNANT/MENOPAUSAL D MARITAL DISSOLUTION/SEPARATION X OTHER	01 JAN 12 DEC	36 37 38		
A DIFFICULT TO GET PREGNANT/MENOPAUSAL D MARITAL DISSOLUTION/SEPARATION X OTHER	01 JAN 12 DEC 11 NOV 10 OCT 09 SEP 2 08 AUG	36 37 38 39 40 41		2
A DIFFICULT TO GET PREGNANT/MENOPAUSAL D MARITAL DISSOLUTION/SEPARATION X OTHER	01 JAN 12 DEC 11 NOV 10 OCT 09 SEP 2 08 AUG 0 07 JUL	36 37 38 39 40 41 42		0
A DIFFICULT TO GET PREGNANT/MENOPAUSAL D MARITAL DISSOLUTION/SEPARATION X OTHER	01 JAN 12 DEC 11 NOV 10 OCT 09 SEP 2 08 AUG	36 37 38 39 40 41		
A DIFFICULT TO GET PREGNANT/MENOPAUSAL D MARITAL DISSOLUTION/SEPARATION X OTHER	01 JAN 12 DEC 11 NOV 10 OCT 09 SEP 2 08 AUG 0 07 JUL 1 06 JUN 2 05 MAY 04 APR	36 37 38 39 40 41 42 43 44 45		0
A DIFFICULT TO GET PREGNANT/MENOPAUSAL D MARITAL DISSOLUTION/SEPARATION X OTHER	01 JAN 12 DEC 11 NOV 10 OCT 09 SEP 2 08 AUG 0 07 JUL 1 06 JUN 2 05 MAY 04 APR 03 MAR	36 37 38 39 40 41 42 43 44 45 46		0
A DIFFICULT TO GET PREGNANT/MENOPAUSAL D MARITAL DISSOLUTION/SEPARATION X OTHER	01 JAN 12 DEC 11 NOV 10 OCT 09 SEP 2 08 AUG 0 07 JUL 1 06 JUN 2 05 MAY 04 APR	36 37 38 39 40 41 42 43 44 45		0
A DIFFICULT TO GET PREGNANT/MENOPAUSAL D MARITAL DISSOLUTION/SEPARATION X OTHER	01 JAN 12 DEC 11 NOV 10 OCT 09 SEP 2 08 AUG 0 07 JUL 1 06 JUN 2 05 MAY 04 APR 03 MAR 02 FEB 01 JAN	36 37 38 39 40 41 42 43 44 45 46 47 48		0
A DIFFICULT TO GET PREGNANT/MENOPAUSAL D MARITAL DISSOLUTION/SEPARATION X OTHER	01 JAN 12 DEC 11 NOV 10 OCT 09 SEP 2 08 AUG 0 07 JUL 1 06 JUN 2 05 MAY 04 APR 03 MAR 02 FEB 01 JAN 12 DEC	36 37 38 39 40 41 42 43 44 45 46 47 48 49		0
A DIFFICULT TO GET PREGNANT/MENOPAUSAL D MARITAL DISSOLUTION/SEPARATION X OTHER(SPECIFY) Z DON'T KNOW	01 JAN 12 DEC 11 NOV 10 OCT 09 SEP 2 08 AUG 0 07 JUL 1 06 JUN 2 05 MAY 04 APR 03 MAR 02 FEB 01 JAN 12 DEC 11 NOV 10 OCT	36 37 38 39 40 41 42 43 44 45 46 47 48		0
A DIFFICULT TO GET PREGNANT/MENOPAUSAL D MARITAL DISSOLUTION/SEPARATION X OTHER	01 JAN 12 DEC 11 NOV 10 OCT 09 SEP 2 08 AUG 0 07 JUL 1 06 JUN 2 05 MAY 04 APR 03 MAR 02 FEB 01 JAN 12 DEC 11 NOV 10 OCT 200 SEP	36 37 38 39 40 41 42 43 44 45 46 47 48 49 50 51 52	В	0 1 2
A DIFFICULT TO GET PREGNANT/MENOPAUSAL D MARITAL DISSOLUTION/SEPARATION X OTHER(SPECIFY) Z DON'T KNOW	01 JAN 12 DEC 11 NOV 10 OCT 09 SEP 2 08 AUG 0 07 JUL 1 06 JUN 2 05 MAY 04 APR 03 MAR 02 FEB 01 JAN 12 DEC 11 NOV 10 OCT 2 08 AUG	36 37 38 39 40 41 42 43 44 45 46 47 48 49 50 51 52 53		0 1 2
A DIFFICULT TO GET PREGNANT/MENOPAUSAL D MARITAL DISSOLUTION/SEPARATION X OTHER(SPECIFY) Z DON'T KNOW	01 JAN 12 DEC 11 NOV 10 OCT 09 SEP 2 08 AUG 0 07 JUL 1 06 JUN 2 05 MAY 04 APR 03 MAR 02 FEB 01 JAN 12 DEC 11 NOV 10 OCT 10 OCT 2 08 AUG 0 07 JUL 1 06 JUN	36 37 38 39 40 41 42 43 44 45 46 47 48 49 50 51 52	B P P P	0 1 2 2 2 0 1
A DIFFICULT TO GET PREGNANT/MENOPAUSAL D MARITAL DISSOLUTION/SEPARATION X OTHER(SPECIFY) Z DON'T KNOW	01 JAN 12 DEC 11 NOV 10 OCT 09 SEP 2 08 AUG 0 07 JUL 1 06 JUN 2 05 MAY 04 APR 03 MAR 02 FEB 01 JAN 12 DEC 11 NOV 10 OCT 2 08 AUG 0 07 JUL 1 06 JUN 1 05 JUN 1 05 JUN 1 05 JUN 1 05 JUN	36 37 38 40 41 42 43 44 45 46 47 48 49 50 51 52 53 45 55 56	B P P P P	
A DIFFICULT TO GET PREGNANT/MENOPAUSAL D MARITAL DISSOLUTION/SEPARATION X OTHER(SPECIFY) Z DON'T KNOW	01 JAN 12 DEC 11 NOV 10 OCT 09 SEP 2 08 AUG 0 07 JUL 1 06 JUN 2 05 MAY 04 APR 03 MAR 02 FEB 01 JAN 12 DEC 11 NOV 10 OCT 2 08 AUG 0 07 JUL 1 06 JUN 1 06 JUN 1 06 JUN 1 05 MAY 04 APR	36 37 38 39 40 41 42 43 44 45 46 47 48 50 51 52 53 54 55	B P P P	0 1 2 2 2 0 1
A DIFFICULT TO GET PREGNANT/MENOPAUSAL D MARITAL DISSOLUTION/SEPARATION X OTHER(SPECIFY) Z DON'T KNOW	01 JAN 12 DEC 11 NOV 10 OCT 09 SEP 2 08 AUG 0 07 JUL 1 06 JUN 2 05 MAY 04 APR 03 MAR 02 FEB 01 JAN 12 DEC 11 NOV 10 OCT 10 OCT 200 09 SEP 2 08 AUG 0 07 JUL 1 06 JUN 1 05 MAY 04 APR 03 MAR 02 FEB	36 37 38 39 40 41 42 43 44 45 46 47 48 49 50 51 52 53 54 55 56 7 58 59	B P P P P P P P	0 1 2 2 2 0 1
A DIFFICULT TO GET PREGNANT/MENOPAUSAL D MARITAL DISSOLUTION/SEPARATION X OTHER(SPECIFY) Z DON'T KNOW	01 JAN 12 DEC 11 NOV 10 OCT 09 SEP 2 08 AUG 0 07 JUL 1 06 JUN 2 05 MAY 04 APR 03 MAR 02 FEB 01 JAN 12 DEC 11 NOV 10 OCT 2 08 AUG 0 07 JUL 1 06 JUN 1 05 MAY 04 APR 03 MAR	36 37 38 39 40 41 42 43 44 45 46 47 48 49 50 51 52 53 54 55 56 57 57 58	B P P P P P P	0 1 2 2 2 0 1
A DIFFICULT TO GET PREGNANT/MENOPAUSAL D MARITAL DISSOLUTION/SEPARATION X OTHER(SPECIFY) Z DON'T KNOW	01 JAN 12 DEC 11 NOV 10 OCT 09 SEP 2 08 AUG 0 07 JUL 1 06 JUN 2 05 MAY 04 APR 03 MAR 02 FEB 01 JAN 12 DEC 11 NOV 10 OCT 10 OCT 200 09 SEP 2 08 AUG 0 07 JUL 1 06 JUN 1 05 MAY 04 APR 03 MAR 02 FEB	36 37 38 39 40 41 42 43 44 45 46 47 48 49 50 51 52 53 54 55 56 7 58 59	B P P P P P P P	0 1 2 2 2 0 1
A DIFFICULT TO GET PREGNANT/MENOPAUSAL D MARITAL DISSOLUTION/SEPARATION X OTHER(SPECIFY) Z DON'T KNOW	01 JAN 12 DEC 11 NOV 10 OCT 09 SEP 2 08 AUG 0 07 JUL 1 06 JUN 2 05 MAY 04 APR 03 MAR 02 FEB 01 JAN 12 DEC 11 NOV 10 OCT 2 08 AUG 0 07 JUL 1 06 JUN 1 07 JUL	36 37 38 39 40 41 42 43 44 45 46 47 48 50 51 52 53 54 55 56 57 58 59 60 61 62	B P P P P P P P P P P P	0 1 2 2 2 0 1
A DIFFICULT TO GET PREGNANT/MENOPAUSAL D MARITAL DISSOLUTION/SEPARATION X OTHER(SPECIFY) Z DON'T KNOW	01 JAN 12 DEC 11 NOV 10 OCT 09 SEP 2 08 AUG 0 07 JUL 1 06 JUN 2 05 MAY 04 APR 03 MAR 02 FEB 01 JAN 12 DEC 11 NOV 10 OCT 200 09 SEP 2 08 AUG 0 07 JUL 1 06 JUN 1 05 MAY 04 APR 03 MAR 02 FEB 01 JAN 1 2 DEC 11 NOV 10 OCT 12 DEC 11 NOV 10 OCT	36 37 38 39 40 41 42 43 44 45 46 47 48 49 50 51 52 53 54 55 56 57 58 59 60 61 62 63	B P P P P P P P P P P P	0 1 2 2 2 0 1
A DIFFICULT TO GET PREGNANT/MENOPAUSAL D MARITAL DISSOLUTION/SEPARATION X OTHER(SPECIFY) Z DON'T KNOW	01 JAN 12 DEC 11 NOV 10 OCT 09 SEP 2 08 AUG 0 07 JUL 1 06 JUN 2 05 MAY 04 APR 03 MAR 02 FEB 01 JAN 12 DEC 11 NOV 10 OCT 2 08 AUG 0 07 JUL 1 06 JUN 1 07 JUL	36 37 38 39 40 41 42 43 44 45 46 47 48 50 51 52 53 54 55 56 57 58 59 60 61 62	B P P P P P P P P P P P	0 1 2 2 2 0 1
A DIFFICULT TO GET PREGNANT/MENOPAUSAL D MARITAL DISSOLUTION/SEPARATION X OTHER(SPECIFY) Z DON'T KNOW	01 JAN 12 DEC 11 NOV 10 OCT 09 SEP 2 08 AUG 0 07 JUL 1 06 JUN 2 05 MAY 04 APR 03 MAR 02 FEB 01 JAN 12 DEC 11 NOV 10 OCT 2 08 AUG 0 07 JUL 1 06 JUN 1 05 MAY 04 APR 03 MAR 02 FEB 01 JAN 1 05 MAY 04 APR 03 MAR 02 FEB 01 JAN 1 05 MAY 04 APR 03 MAR 02 FEB 01 JAN 1 05 JUN 1 05 MAY 04 APR 03 MAR 02 FEB 01 JAN 1 05 JUN 1	36 37 38 39 40 41 42 43 44 45 46 47 48 99 50 51 52 53 54 55 56 57 58 59 60 61 62 63 64 65 66	B P P P P P P P P P P P	
A DIFFICULT TO GET PREGNANT/MENOPAUSAL D MARITAL DISSOLUTION/SEPARATION X OTHER(SPECIFY) Z DON'T KNOW	01 JAN 12 DEC 11 NOV 10 OCT 09 SEP 2 08 AUG 0 07 JUL 1 06 JUN 2 05 MAY 04 APR 03 MAR 02 FEB 01 JAN 12 DEC 11 NOV 10 OCT 2 08 AUG 0 07 JUL 1 06 JUN 1 05 MAY 04 APR 03 MAR 02 FEB 01 JAN 1 05 JUN 1 06 JUN 1 05 MAY 04 APR 03 MAR 02 FEB 01 JAN 1 00 OCT 1 NOV 1 00 OCT 1 NOV 1 00 JUN 1 06 JUN 1 2 DEC 11 NOV 1 00 JUN 1 00 JUN 1 00 OCT 0 9 SEP 2 08 AUG 0 07 JUL 1 00 JUN 1 00 OCT 0 9 SEP 2 08 AUG 0 07 JUL 1 00 OCT 0 9 SEP 2 08 AUG 0 07 JUL	36 37 38 39 40 41 42 43 44 45 46 47 48 49 50 51 52 53 54 55 56 57 58 59 60 61 62 63 64 65 66 67	B P P P P P P P P P P P	
A DIFFICULT TO GET PREGNANT/MENOPAUSAL D MARITAL DISSOLUTION/SEPARATION X OTHER(SPECIFY) Z DON'T KNOW	01 JAN 12 DEC 11 NOV 10 OCT 09 SEP 2 08 AUG 0 07 JUL 1 06 JUN 2 05 MAY 04 APR 03 MAR 02 FEB 01 JAN 12 DEC 11 NOV 10 OCT 2 08 AUG 0 07 JUL 1 06 JUN 1 05 MAY 04 APR 03 MAR 02 FEB 01 JAN 1 05 MAY 04 APR 03 MAR 02 FEB 01 JAN 1 05 MAY 04 APR 03 MAR 02 FEB 01 JAN 1 05 JUN 1 05 MAY 04 APR 03 MAR 02 FEB 01 JAN 1 05 JUN 1	36 37 38 39 40 41 42 43 44 45 46 47 48 99 50 51 52 53 54 55 56 57 58 59 60 61 62 63 64 65 66	B P P P P P P P P P P P	
A DIFFICULT TO GET PREGNANT/MENOPAUSAL D MARITAL DISSOLUTION/SEPARATION X OTHER(SPECIFY) Z DON'T KNOW	01 JAN 12 DEC 11 NOV 10 OCT 09 SEP 2 08 AUG 0 07 JUL 1 06 JUN 2 05 MAY 04 APR 03 MAR 02 FEB 01 JAN 1 2 DEC 11 NOV 10 OCT 2 08 AUG 0 07 JUL 1 06 JUN 1 05 MAY 04 APR 03 MAR 02 FEB 01 JAN 1 2 DEC 11 NOV 10 OCT 10 SMAY 04 APR 03 MAR 02 FEB 01 JAN 12 DEC 11 NOV 10 OCT 09 SEP 2 08 AUG 0 07 JUL 1 06 JUN 1 05 MAY 04 APR 03 MAR 02 FEB 01 JAN 12 DEC 11 NOV 10 OCT 09 SEP 2 08 AUG 0 07 JUL 1 06 JUN 1 05 MAY 04 APR 03 MAR 02 FEB 01 JAN 12 DEC 11 NOV 10 OCT 09 SEP 2 08 AUG 0 07 JUL 1 06 JUN 10 OCT 09 SEP 2 08 AUG 0 07 JUL 1 06 JUN 10 OCT 09 SEP 2 08 AUG 0 07 JUL 1 06 JUN 10 OCT 03 SEP 2 08 AUG 0 07 JUL 10 00 CT 03 SEP 2 08 AUG 0 07 JUL 10 00 CT 00 SEP 2 08 AUG 00 APR 00 JAN 12 DEC 11 NOV 10 OCT 00 SEP 2 08 AUG 00 APR 00 JAN 10 OCT 00 SEP 2 08 AUG 00 APR 00 APR	36 37 38 39 40 41 42 43 44 45 46 47 48 50 51 52 53 54 55 56 57 58 960 61 62 63 64 65 66 67 68 970 70	B P P P P P P P P P P P	
A DIFFICULT TO GET PREGNANT/MENOPAUSAL D MARITAL DISSOLUTION/SEPARATION X OTHER(SPECIFY) Z DON'T KNOW	01 JAN 12 DEC 11 NOV 10 OCT 09 SEP 2 08 AUG 0 07 JUL 1 06 JUN 2 05 MAY 04 APR 03 MAR 02 FEB 01 JAN 12 DEC 11 NOV 10 OCT 10 6 JUN 1 05 MAY 04 APR 03 MAR 02 FEB 01 JAN 12 DEC 11 NOV 10 OCT 10 SMAY 04 APR 03 MAR 02 FEB 01 JAN 12 DEC 11 NOV 10 OCT 09 SEP 2 08 AUG 0 07 JUL 1 06 JUN 1 05 MAY 04 APR 03 MAR 02 FEB 01 JAN 12 DEC 11 NOV 10 OCT 09 SEP 2 08 AUG 0 07 JUL 1 06 JUN 1 05 MAY 04 APR 03 MAR 02 FEB 01 JAN 12 DEC 11 NOV 10 OCT 09 SEP 2 08 AUG 0 07 JUL 1 06 JUN 10 OCT 00 SEP 2 08 AUG 0 07 JUL 1 06 JUN 10 OCT 00 SEP 2 08 AUG 0 07 JUL 1 06 JUN 1 00 OCT 00 SEP 2 08 AUG 0 07 JUL 1 06 JUN 1 00 OCT 00 SEP 2 08 AUG 0 07 JUL 1 06 JUN 1 00 OCT 00 SEP 2 08 AUG 0 07 JUL 1 06 JUN 0 05 MAY 04 APR	36 37 38 39 40 41 42 43 44 45 46 47 48 49 50 51 52 53 54 55 56 57 58 59 60 61 62 63 64 65 66 67 68 69 69	B P P P P P P P P P P P	

PAPER QUESTIONNAIRE¹⁰

Scenario: The respondent was interviewed in October [2015]. During the period covered by the calendar, she had one birth (Carlos), occurring in September [2013] after nine months of pregnancy, and one other pregnancy that miscarried in the fourth month of pregnancy in July [2011]. That pregnancy occurred accidentally while her partner and she were using the condom. They used the condom from the time they married in November [2009] until she became pregnant.

Immediately after the pregnancy that ended in miscarriage, she began using the pill. She deliberately interrupted use of the pill because she wanted a child. She became pregnant with Carlos after five months of trying. She is currently using the pill, which she began using five months after the birth of Carlos.

CAPI

Scenario: The respondent was interviewed in October [2015]. During the period covered by the calendar, she had one birth (Carlos), occurring in September [2013] after 9 months of pregnancy, and one other pregnancy that miscarried (terminated) in the fourth month in July [2011].

She is currently using the pill, which she began using in March [2014]. In the interval between the birth of Carlos in September [2013] and the start of using the pill in March [2014], she did not use a method.

In the interval between the termination in July [2011] and becoming pregnant with Carlos in January [2013], she used the pill. She began using the pill immediately following the termination. In mid-July [2012], she deliberately interrupted use of the pill because she wanted a child.

In the interval between stopping using the pill in July [2012] and becoming pregnant with Carlos in January [2013], she did not use any method.

In the interval between the start of the calendar in January [2010] and the start of the pregnancy in May [2011] that ended in termination, the respondent and her partner were using the condom continuously. She became pregnant while using the condom.

¹⁰ For Cases 2-7, show either the paper questionnaire scenarios or the CAPI scenarios, but not both.

Calendar Entries for CASE#2

	-				COL. 1
INSTRUCTION			12 DEC	01	
	DE SHOULD APPEAR IN ANY BOX.		11 NOV	02	
COLUMIN T RE	QUIRES A CODE IN EVERY MONTH.		10 OCT	03	q
	ACH COLUMN:		09 SEP	04	
OODEOTORE	Act COLOMIN.	2	08 AUG	05	
COL. 1: BIRTH	S, PREGNANCIES, CONTRACEPTIVE USE	0	07 JUL	06	
В	BIRTHS	1	06 JUN	07	
Р	PREGNANCIES	5	05 MAY	08	
Т	TERMINATIONS		04 APR	09	
			03 MAR	10	
0	NO METHOD		02 FEB	11	
1	FEMALE STERILIZATION		01 JAN	12	
2	MALE STERILIZATION				
3 4	IUD INJECTABLES		12 DEC	13	
5	IMPLANTS		11 NOV	14	
6	PILL		10 OCT	15	
7	CONDOM		09 SEP	16	
8	FEMALE CONDOM	2	08 AUG	17	
9	EMERGENCY CONTRACEPTION	0	07 JUL	18	
J	STANDARD DAYS METHOD	1	06 JUN	19	
K	LACTATIONAL AMENORRHEA METHOD	4	05 MAY	20	
L	RHYTHM METHOD	-	04 APR	20	
	WITHDRAWAL		03 MAR	22	6
X	OTHER MODERN METHOD		02 FEB	22	0
Y	OTHER TRADITIONAL METHOD		02 I LD 01 JAN	23 24	<u> </u>
			UTJAN	24	
			12 DEC	25	
COL. 2: DISCO	NTINUATION OF CONTRACEPTIVE USE		12 DEC	25 26	
0	INFREQUENT SEX/HUSBAND AWAY		10 OCT	20 27	0
1	BECAME PREGNANT WHILE USING	Carlos		27	B
2	WANTED TO BECOME PREGNANT				
3	HUSBAND PARTNER DISAPPROVED	2	08 AUG	29	P
4	WANTED MORE EFFECTIVE METHOD	0	07 JUL	30	Р
5	HEALTH EFFECTS/HEALTH CONCERNS	1	06 JUN	31	Р
6 7	LACK OF ACCESS/TOO FAR COSTS TOO MUCH	3	05 MAY	32	Р
7 8	INCONVENIENT TO USE		04 APR	33	Р
8 F	UP TO GOD/FATALISTIC		03 MAR	34	Р
			02 FEB	35	Р

- DIFFICULT TO GET PREGNANT/MENOPAUSAL MARITAL DISSOLUTION/SEPARATION
- A D X
- OTHER (SPECIFY)
- Z DON'T KNOW

PAPER QUESTIONNAIRE

Scenario: The respondent was interviewed in October [2015]. The woman's only birth in this period (Mary) occurred in March [2014] after an accidental pregnancy while using withdrawal, a method she had been using for one year. The pregnancy that resulted in the birth of Mary lasted nine months (nine completed months). The respondent is currently pregnant, having failed with the use of withdrawal two months earlier. She and her husband had been using withdrawal since Mary was born. She also had a miscarriage in December [2011] in after completing four months of pregnancy. Before the miscarriage, no method was being used. After that miscarriage, she did not use any method for six months before beginning to use withdrawal.

CAPI

Scenario: The respondent was interviewed in October [2015]. The woman's only birth in this period (Mary) occurred in March [2014]. The pregnancy lasted nine months (nine completed months).

The respondent is currently pregnant (2 completed months).

She also had a miscarriage (termination) in December [2011] after completing four months of pregnancy.

In the interval between the birth of Mary in March [2014] and the start of her current pregnancy in August [2015], the respondent and her husband used withdrawal continuously. She became pregnant while using withdrawal.

In the interval between the termination in December [2011] and the start of the pregnancy with Mary in July [2013], she used withdrawal. She began using withdrawal in July [2012] and used it continuously for 12 months. She stopped using withdrawal when she became pregnant accidentally with Mary.

In the interval between the start of the calendar in January [2010] and the start of the pregnancy in September [2011] that ended in termination, she didn't use any form of contraception.

Calendar Entries for CASE#3

				COL. 1 COL. 2	
INSTRUCTIONS: ONLY ONE CODE SHOULD APPEAR IN ANY BOX. COLUMN 1 REQUIRES A CODE IN EVERY MONTH.	•	12 DEC 11 NOV 10 OCT	01 02 03	P	
CODES FOR EACH COLUMN:		09 SEP 2 08 AUG	04 05	P M 1	2
COL. 1: BIRTHS, PREGNANCIES, CONTRACEPTIVE USE		0 07 JUL	06		0
B BIRTHS P PREGNANCIES		1 06 JUN 5 05 MAY	07 08		1 5
T TERMINATIONS		04 APR	09		
0 NO METHOD		03 MAR 02 FEB	10 11		
1 FEMALE STERILIZATION 2 MALE STERILIZATION	1	01 JAN	12		
3 IUD 4 INJECTABLES		12 DEC	13		-
5 IMPLANTS 6 PILL		11 NOV 10 OCT	14 15		-
7 CONDOM 8 FEMALE CONDOM		09 SEP	16 17		2
9 EMERGENCY CONTRACEPTION		2 08 AUG 0 07 JUL	18		0
J STANDARD DAYS METHOD K LACTATIONAL AMENORRHEA METHOD		1 06 JUN 4 05 MAY	19 20		1
L RHYTHM METHOD M WITHDRAWAL	Mar	04 APR	21	M	
X OTHER MODERN METHOD Y OTHER TRADITIONAL METHOD	Mui	Y 03 MAR 02 FEB	22 23	B P	-
	1	01 JAN	24	Р	
COL. 2: DISCONTINUATION OF CONTRACEPTIVE USE	l	12 DEC	25	P	
0 INFREQUENT SEX/HUSBAND AWAY		11 NOV 10 OCT	26 27	P P	
1 BECAME PREGNANT WHILE USING 2 WANTED TO BECOME PREGNANT		09 SEP	28	P	
3 HUSBAND PARTNER DISAPPROVED4 WANTED MORE EFFECTIVE METHOD		2 08 AUG 0 07 JUL	29 30	P P	2 0
5 HEALTH EFFECTS/HEALTH CONCERNS 6 LACK OF ACCESS/TOO FAR		1 06 JUN 3 05 MAY	31 32	<u>M</u> 1	1 3
7 COSTS TOO MUCH 8 INCONVENIENT TO USE		04 APR	33		Ŭ
F UP TO GOD/FATALISTIC		03 MAR 02 FEB	34 35		
A DIFFICULT TO GET PREGNANT/MENOPAUSAL D MARITAL DISSOLUTION/SEPARATION		01 JAN	36		
X OTHER(SPECIFY)		12 DEC	37		-
Z DON'T KNOW		11 NOV 10 OCT	38 39		
		09 SEP	40		
		2 08 AUG 0 07 JUL	41 42	M	2 0
		1 06 JUN 2 05 MAY	43 44	Q	1
		04 APR	45		-
		03 MAR 02 FEB	46 47	- (
	I	01 JAN	48	0	
		12 DEC	49	T	-
		11 NOV 10 OCT	50 51	P P	
		09 SEP 2 08 AUG	52 53	P 0	2
		0 07 JUL	54	<u> </u>	0
		1 06 JUN 1 05 MAY	55 56		1
		04 APR 03 MAR	57 58		-
		02 FEB	59		-
		01 JAN	60		
		12 DEC	61		-
		11 NOV 10 OCT	62 63		
		09 SEP 2 08 AUG	64 65		2
		0 07 JUL	66		0
		1 06 JUN 0 05 MAY	67 68		1 0
		04 APR 03 MAR	69 70		-
		02 FEB	71		
		01 JAN	72	0	J

PAPER QUESTIONNAIRE

Scenario: The respondent was interviewed in October [2015]. She reported two births in the reference period, Christina in July [2013] and Armando in November [2010]. The pregnancy with Christina lasted nine months (nine completed months), and the pregnancy with Armando lasted eight months (eight completed months). At the time of Christina's birth, the respondent was surgically sterilized in a government hospital. Christina was conceived after four months of trying to become pregnant. Before this the respondent had used the pill, which she had started using three months after the birth of Armando. Before becoming pregnant with Armando, she neither had a non-live birth nor used a contraceptive method.

CAPI

Scenario: The respondent was interviewed in October [2015]. She reported two births in the reference period, Christina in July [2013] and Armando in November [2010]. The pregnancy with Christina lasted nine months (nine completed months), and the pregnancy with Armando lasted eight months (eight completed months).

At the time of Christina's birth in July [2013], the respondent was surgically sterilized in a government hospital.

In the interval between giving birth to Armando in November [2010] and becoming pregnant with Christina in November [2012], the respondent used the pill. She started using the pill three months after the birth of Armando in November [2010], and used it for 16 months. She stopped using the pill because she wanted to become pregnant.

In the interval between using the pill in June [2012] and the start of the pregnancy with Christina in November [2012], she didn't use a method.

In the interval between the start of the calendar in January [2010] and becoming pregnant with Armando in April [2010], she did not use a contraceptive method.

Calendar Entries for CASE#4

					COL. 1 CC)L. 2	
NSTRUCTION	S: DE SHOULD APPEAR IN ANY BOX.	-	12 DEC	01			
	QUIRES A CODE IN EVERY MONTH.		11 NOV 10 OCT	02 03	1		
			09 SEP	03			
JUDES FOR E	ACH COLUMN:		2 08 AUG	05			2
	S, PREGNANCIES, CONTRACEPTIVE US	<u> </u>	0 07 JUL 1 06 JUN	06 07			0 1
B	BIRTHS PREGNANCIES		5 05 MAY	07			5
Ť	TERMINATIONS		04 APR	09			
0	NO METHOD		03 MAR	10			
1	FEMALE STERILIZATION		02 FEB 01 JAN	11 12			
2 3	MALE STERILIZATION		010/41	12			
4	INJECTABLES	-	12 DEC	13			
5	IMPLANTS		11 NOV 10 OCT	14 15			
6 7	PILL CONDOM		09 SEP	16			
8	FEMALE CONDOM		2 08 AUG	17			2
9 J	EMERGENCY CONTRACEPTION STANDARD DAYS METHOD		0 07 JUL	18			0
K	LACTATIONAL AMENORRHEA METHOD		1 06 JUN 4 05 MAY	19 20			1 4
L	RHYTHM METHOD WITHDRAWAL		04 APR	21			-
X	OTHER MODERN METHOD		03 MAR	22			
Y	OTHER TRADITIONAL METHOD		02 FEB 01 JAN	23 24			
			UTJAN	24			
		-	12 DEC	25			
0 0L. 2. <u>DISCO</u>	INTINUATION OF CONTRACEPTIVE USE INFREQUENT SEX/HUSBAND AWAY		11 NOV	26			
1	BECAME PREGNANT WHILE USING		10 OCT 09 SEP	27 28			
2 3	WANTED TO BECOME PREGNANT HUSBAND PARTNER DISAPPROVED	di sur	2 08 AUG	29	1		2
4	WANTED MORE EFFECTIVE METHOD	Christina	0 0/ 002	30	В		0
5 6	HEALTH EFFECTS/HEALTH CONCERNS LACK OF ACCESS/TOO FAR	5	1 06 JUN 3 05 MAY	31 32	P P		1 3
7	COSTS TOO MUCH		04 APR	32 33	P		3
8 F	INCONVENIENT TO USE		03 MAR	34	Р		
г А	UP TO GOD/FATALISTIC DIFFICULT TO GET PREGNANT/MENOP	AUSAL	02 FEB	35	P		
D	MARITAL DISSOLUTION/SEPARATION		01 JAN	36	Р		
X			010/11		<u> </u>		
Х	OTHER(SPECIFY)	I	12 DEC	37	P		
x z	OTHER	I	12 DEC 11 NOV	37 38	P		
	OTHER(SPECIFY)	I	12 DEC 11 NOV 10 OCT	37 38 39	P 0		
	OTHER(SPECIFY)	Ι	12 DEC 11 NOV	37 38	P		2
	OTHER(SPECIFY)	I	12 DEC 11 NOV 10 OCT 09 SEP 2 08 AUG 0 07 JUL	37 38 39 40 41 42	P 0 0 0 0		0
	OTHER(SPECIFY)	I	12 DEC 11 NOV 10 OCT 09 SEP 2 08 AUG 0 07 JUL 1 06 JUN	37 38 39 40 41 42 43	P 0 0 0		0 1
	OTHER(SPECIFY)	I	12 DEC 11 NOV 10 OCT 09 SEP 2 08 AUG 0 07 JUL 1 06 JUN 2 05 MAY	37 38 39 40 41 42 43 44	P 0 0 0 0		0
	OTHER(SPECIFY)	I	12 DEC 11 NOV 10 OCT 09 SEP 2 08 AUG 0 07 JUL 1 06 JUN	37 38 39 40 41 42 43	P 0 0 0 0		0 1
	OTHER(SPECIFY)	I	12 DEC 11 NOV 10 OCT 09 SEP 2 08 AUG 0 07 JUL 1 06 JUN 2 05 MAY 04 APR 03 MAR 02 FEB	37 38 39 40 41 42 43 44 45 46 47	P 0 0 0 0		0 1
	OTHER(SPECIFY)		12 DEC 11 NOV 10 OCT 09 SEP 2 08 AUG 0 07 JUL 1 06 JUN 2 05 MAY 04 APR 03 MAR	37 38 39 40 41 42 43 44 45 46	P 0 0 0 0		0 1
	OTHER(SPECIFY)	1	12 DEC 11 NOV 10 OCT 09 SEP 2 08 AUG 0 07 JUL 1 06 JUN 2 05 MAY 04 APR 03 MAR 02 FEB	37 38 39 40 41 42 43 44 45 46 47	P 0 0 0 0		0 1
	OTHER(SPECIFY)	1	12 DEC 11 NOV 10 OCT 09 SEP 2 08 AUG 0 07 JUL 1 06 JUN 2 05 MAY 04 APR 03 MAR 02 FEB 01 JAN 12 DEC 11 NOV	37 38 39 40 41 42 43 44 45 46 47 48 49 50	P 0 0 0 0		0 1
	OTHER(SPECIFY)	1	12 DEC 11 NOV 10 OCT 09 SEP 2 08 AUG 0 07 JUL 1 06 JUN 2 05 MAY 04 APR 03 MAR 02 FEB 01 JAN 12 DEC 11 NOV 10 OCT	37 38 39 40 41 42 43 44 45 46 47 48 49 50 51	P 0 0 0 0		0 1
	OTHER(SPECIFY)	1	12 DEC 11 NOV 10 OCT 09 SEP 2 08 AUG 0 07 JUL 1 06 JUN 2 05 MAY 04 APR 03 MAR 02 FEB 01 JAN 12 DEC 11 NOV	37 38 39 40 41 42 43 44 45 46 47 48 49 50	P 0 0 0 0		0 1
	OTHER(SPECIFY)	1	12 DEC 11 NOV 10 OCT 09 SEP 2 08 AUG 0 07 JUL 1 06 JUN 2 05 MAY 04 APR 03 MAR 02 FEB 01 JAN 12 DEC 11 NOV 10 OCT 09 SEP 2 08 AUG 0 07 JUL	37 38 39 40 41 42 43 44 45 46 47 48 49 50 51 52 53 54	P 0 0 0 0		0 1 2 2 0
	OTHER(SPECIFY)	1	12 DEC 11 NOV 10 OCT 09 SEP 2 08 AUG 0 07 JUL 1 06 JUN 2 05 MAY 04 APR 03 MAR 02 FEB 01 JAN 12 DEC 11 NOV 10 OCT 09 SEP 2 08 AUG 0 07 JUL 1 06 JUN	37 38 39 40 41 42 43 44 45 46 47 48 49 50 51 52 53 54 55	P 0 0 0 0		0 1 2 2 0 1
	OTHER(SPECIFY)	1	12 DEC 11 NOV 10 OCT 09 SEP 2 08 AUG 0 07 JUL 1 06 JUN 2 05 MAY 04 APR 03 MAR 02 FEB 01 JAN 12 DEC 11 NOV 10 OCT 09 SEP 2 08 AUG 0 07 JUL 1 06 JUN 1 05 MAY	37 38 39 40 41 42 43 44 45 46 47 48 49 50 51 52 53 54 55 55 56	P 0 0 0 0		0 1 2 2 0
	OTHER(SPECIFY)	1	12 DEC 11 NOV 10 OCT 09 SEP 2 08 AUG 0 07 JUL 1 06 JUN 2 05 MAY 04 APR 03 MAR 02 FEB 01 JAN 12 DEC 11 NOV 10 OCT 09 SEP 2 08 AUG 0 07 JUL 1 06 JUN	37 38 39 40 41 42 43 44 45 46 47 48 49 50 51 52 53 54 55	P 0 0 0 0		0 1 2 2 0 1
	OTHER(SPECIFY)	1	12 DEC 11 NOV 10 OCT 09 SEP 2 08 AUG 0 07 JUL 1 06 JUN 2 05 MAY 04 APR 03 MAR 02 FEB 01 JAN 12 DEC 11 NOV 10 OCT 09 SEP 2 08 AUG 0 07 JUL 1 06 JUN 1 05 MAY 04 APR 03 MAR 02 FEB	37 38 39 40 41 42 43 44 45 46 47 47 48 49 50 51 52 53 54 55 56 57 57 58 59	P 0 0 0 0 0 0 0 0 0 0 0 0 0 0 0 0 0 0 0		0 1 2 2 0 1
	OTHER(SPECIFY)	1	12 DEC 11 NOV 10 OCT 09 SEP 2 08 AUG 0 07 JUL 1 06 JUN 2 05 MAY 04 APR 03 MAR 02 FEB 01 JAN 12 DEC 11 NOV 10 OCT 09 SEP 2 08 AUG 0 07 JUL 1 06 JUN 1 05 MAY 04 APR 03 MAR 03 MAR	37 38 39 40 41 42 43 44 45 46 47 48 49 50 51 52 53 54 55 56 57 57 58			0 1 2 2 0 1
	OTHER(SPECIFY)	1	12 DEC 11 NOV 10 OCT 09 SEP 2 08 AUG 0 07 JUL 1 06 JUN 2 05 MAY 04 APR 03 MAR 02 FEB 01 JAN 12 DEC 11 NOV 10 OCT 09 SEP 2 08 AUG 0 07 JUL 1 06 JUN 1 05 MAY 04 APR 03 MAR 02 FEB	37 38 39 40 41 42 43 44 45 46 47 47 48 49 50 51 52 53 54 55 56 57 57 58 59	P 0 0 0 0 0 0 0 0 0 0 0 0 0 0 0 0 0 0 0		0 1 2 2 0 1
	OTHER(SPECIFY)	I Armando	12 DEC 11 NOV 10 OCT 09 SEP 2 08 AUG 0 07 JUL 1 06 JUN 2 05 MAY 04 APR 03 MAR 02 FEB 01 JAN 12 DEC 11 NOV 10 OCT 09 SEP 2 08 AUG 0 07 JUL 1 06 JUN 1 05 MAY 04 APR 03 MAR 02 FEB 01 JAN 1 05 JUN 1 05 JUN	37 38 39 40 41 42 43 44 45 46 47 48 49 50 51 52 53 54 55 56 57 58 59 60 61 62	P 0 0 0 0 0 0 0 0 0 0 0 0 0 0 0 0 0 0 0		0 1 2 2 0 1
	OTHER(SPECIFY)	I Armando	12 DEC 11 NOV 10 OCT 09 SEP 2 08 AUG 0 07 JUL 1 06 JUN 2 05 MAY 04 APR 03 MAR 02 FEB 01 JAN 12 DEC 11 NOV 10 OCT 09 SEP 2 08 AUG 0 07 JUL 1 06 JUN 1 05 MAY 04 APR 03 MAR 02 FEB 01 JAN 1 05 MAY 04 APR 03 MAR 02 FEB 01 JAN 1 05 MAY 04 APR 03 MAR 02 FEB 01 JAN	37 38 39 40 41 42 43 44 45 46 47 48 49 50 51 52 53 54 55 56 57 57 58 59 60 61 62 63	P 0 0 0 0 0 0 0 0 0 0 0 0 0 0 0 0 0 0 0		0 1 2 2 0 1
	OTHER(SPECIFY)	I Armando	12 DEC 11 NOV 10 OCT 09 SEP 2 08 AUG 0 07 JUL 1 06 JUN 2 05 MAY 04 APR 03 MAR 02 FEB 01 JAN 12 DEC 11 NOV 10 OCT 09 SEP 2 08 AUG 0 07 JUL 1 06 JUN 1 05 MAY 04 APR 03 MAR 02 FEB 01 JAN 12 DEC 11 NOV 10 OCT 10 OCT 09 SEP	37 38 39 40 41 42 43 44 45 46 47 48 49 50 51 52 53 54 55 56 57 55 56 57 58 9 60 61 62 63 64	P 0 0 0 0 0 0 0 0 0 0 0 0 0 0 0 0 0 0 0		0 1 2 0 1 1
	OTHER(SPECIFY)] Armando	12 DEC 11 NOV 10 OCT 09 SEP 2 08 AUG 0 07 JUL 1 06 JUN 2 05 MAY 04 APR 03 MAR 02 FEB 01 JAN 12 DEC 11 NOV 10 OCT 09 SEP 2 08 AUG 0 07 JUL 1 06 JUN 1 05 MAY 04 APR 03 MAR 02 FEB 01 JAN 1 05 MAY 04 APR 03 MAR 02 FEB 01 JAN 1 05 MAY 04 APR 03 MAR 02 FEB 01 JAN	37 38 39 40 41 42 43 44 45 46 47 48 49 50 51 52 53 54 55 56 57 57 58 59 60 61 62 63	P 0 0 0 0 0 0 0 0 0 0 0 0 0 0 0 0 0 0 0		0 1 2 2 0 1
	OTHER(SPECIFY)	I Armando	12 DEC 11 NOV 10 OCT 09 SEP 2 08 AUG 0 07 JUL 1 06 JUN 2 05 MAY 04 APR 03 MAR 02 FEB 01 JAN 12 DEC 11 NOV 10 OCT 09 SEP 2 08 AUG 0 07 JUL 1 06 JUN 1 05 MAY 04 APR 03 MAR 02 FEB 01 JAN 1 05 MAY 04 APR 03 MAR 03 MAR 04 APR 03 MAR 05 JUN 1 06 JUN 1 07 JUL 1 06 JUN 1 06 JUN 1 07 JUL 1 06 JUN	37 38 39 40 41 42 43 44 45 46 47 48 49 50 51 52 53 54 55 56 57 58 59 60 61 62 63 64 65 66 66 67	P 0 0 0 0 0 0 0 0 0 0 0 0 0 0 0 0 0 0 0		0 1 2 0 1 1 1
	OTHER(SPECIFY)	I Armando	12 DEC 11 NOV 10 OCT 09 SEP 2 08 AUG 0 07 JUL 1 06 JUN 2 05 MAY 04 APR 03 MAR 02 FEB 01 JAN 12 DEC 11 NOV 10 OCT 09 SEP 2 08 AUG 0 07 JUL 1 06 JUN 12 DEC 11 NOV 10 OCT 09 SEP 2 08 AUG 0 07 JUL 12 DEC 11 NOV 10 OCT 09 SEP 2 08 AUG 0 1 JAN 12 DEC 11 NOV 10 OCT 09 SEP 2 08 AUG 0 1 JAN 12 DEC 11 NOV 10 OCT 09 SEP 12 DEC 11 NOV 10 OCT 00 SEP 10 OCT 10 OCT	37 38 39 40 41 42 43 44 45 56 51 52 53 54 55 56 57 57 58 59 60 61 62 63 64 65 66 67 68	P 0 0 0 0 0 0 0 0 0 0 0 0 0 0 0 0 0 0 0		0 1 2 0 1 1
	OTHER(SPECIFY)	I Armando	12 DEC 11 NOV 10 OCT 09 SEP 2 08 AUG 0 07 JUL 1 06 JUN 2 05 MAY 04 APR 03 MAR 02 FEB 01 JAN 12 DEC 11 NOV 10 OCT 09 SEP 2 08 AUG 0 07 JUL 1 06 JUN 1 05 MAY 04 APR 03 MAR 02 FEB 01 JAN 12 DEC 11 NOV 10 OCT 09 SEP 2 08 AUG 0 07 JUL 1 06 JUN 1 2 DEC 11 NOV 10 OCT 09 SEP 2 08 AUG 0 7 JUL 1 06 JUN 1 0 OCT 09 SEP 2 08 AUG 0 1 JAN 10 DCT 10 OCT 10 OCT 11 NOV 10 OCT 10 OCT 00 SEP 2 08 AUG 00 OT JUL 10 OCT 00 SEP 2 08 AUG 00 OT JUL	37 38 39 40 41 42 43 44 45 46 47 48 49 50 51 52 53 54 55 56 57 55 56 57 58 9 60 61 62 63 64 65 66 67 68 69	P 0 0 0 0 0 0 0 0 0 0 0 0 0 0 0 0 0 0 0		0 1 2 0 1 1 1
	OTHER(SPECIFY)] Armando	12 DEC 11 NOV 10 OCT 09 SEP 2 08 AUG 0 07 JUL 1 06 JUN 2 05 MAY 04 APR 03 MAR 02 FEB 01 JAN 12 DEC 11 NOV 10 OCT 09 SEP 2 08 AUG 0 07 JUL 1 06 JUN 12 DEC 11 NOV 10 OCT 09 SEP 2 08 AUG 0 07 JUL 12 DEC 11 NOV 10 OCT 09 SEP 2 08 AUG 0 1 JAN 12 DEC 11 NOV 10 OCT 09 SEP 2 08 AUG 0 1 JAN 12 DEC 11 NOV 10 OCT 09 SEP 12 DEC 11 NOV 10 OCT 00 SEP 10 OCT 10 OCT	37 38 39 40 41 42 43 44 45 56 51 52 53 54 55 56 57 57 58 59 60 61 62 63 64 65 66 67 68	P 0 0 0 0 0 0 0 0 0 0 0 0 0 0 0 0 0 0 0		0 1 2 0 1 1 1
	OTHER(SPECIFY)	I Armando	12 DEC 11 NOV 10 OCT 09 SEP 2 08 AUG 0 07 JUL 1 06 JUN 2 05 MAY 04 APR 03 MAR 02 FEB 01 JAN 12 DEC 11 NOV 10 OCT 09 SEP 2 08 AUG 0 07 JUL 1 06 JUN 1 05 MAY 04 APR 03 MAR 02 FEB 01 JAN 12 DEC 11 NOV 10 OCT 09 SEP 2 08 AUG 0 07 JUL 1 06 JUN 1 0 OCT 09 SEP 2 08 AUG 0 1 JAN 12 DEC 11 NOV 10 OCT 09 SEP 2 08 AUG 0 07 JUL 1 06 JUN 10 OCT 09 SEP 2 08 AUG 0 07 JUL 10 OCT 00 SEP 2 08 AUG 0 07 JUL 10 OCT 00 SEP 2 08 AUG 0 07 JUL 10 OCT 00 SEP 2 08 AUG 0 07 JAN 10 OCT 00 SEP 2 08 AUG 0 07 JUL	37 38 39 40 41 42 43 44 45 50 51 51 52 53 4 55 56 57 58 56 57 58 9 60 61 62 63 64 65 66 67 88 970	P 0 0 0 0 0 0 0 0 0 0 0 0 0 0 0 0 0 0 0		0 1 2 0 1 1 1

PAPER QUESTIONNAIRE

Scenario: This respondent was interviewed in October [2015]. She had two births since January [2010]; the first resulted in twins but only one was born alive (Jane), while the other was a stillbirth. Jane was born in June [2010]. Her younger brother, John, was born in February [2012] in the ninth month of pregnancy (eight completed months). Note that since the first of these pregnancies began before January [2010], only five P's are indicated in the calendar. Also note that the stillbirth is not recorded as a pregnancy termination, because it involved a pregnancy that resulted in a live birth (Jane), and you may place only one code in a box.

Her first contraceptive use during the period (the pill) began nine months after the birth of John. She used the pill for six months and then switched to IUD the next month because she wanted a more effective method. She used the IUD until September [2014], when she separated from her husband. She has not used any contraception since.

CAPI

Scenario: This respondent was interviewed in October [2015]. She had two births since January [2010]; the first resulted in twins but only one was born alive (Jane), while the other was a stillbirth. Jane was born in June [2010] after 9 months of pregnancy. Her younger brother, John, was born in February [2012] in the middle of the ninth month of pregnancy (8 completed months).

The respondent is not currently using a method of contraception.

In the interval between the birth of John in February [2012] and October [2015], the respondent used the IUD. She began using the IUD 9 months after the birth of John. She used the IUD until September [2014]. She stopped using the IUD because she separated from her husband.

In the interval between using the IUD in September [2014] and October [2015], she hasn't used a method.

In the interval between giving birth to Jane in June [2010] and the start of pregnancy with John in July 2011, she didn't use a method.

Calendar Entries for CASE#5

INSTRUCTIONS ONLY ONE CODE SHOULD APPEAR IN ANY BOX. COLUMN 1 REQUIRES A CODE IN EVERY MONTH.

CODES FOR EACH COLUMN:

COL. 1: BIRTHS, PREGNANCIES, CONTRACEPTIVE USE B BIRTHS

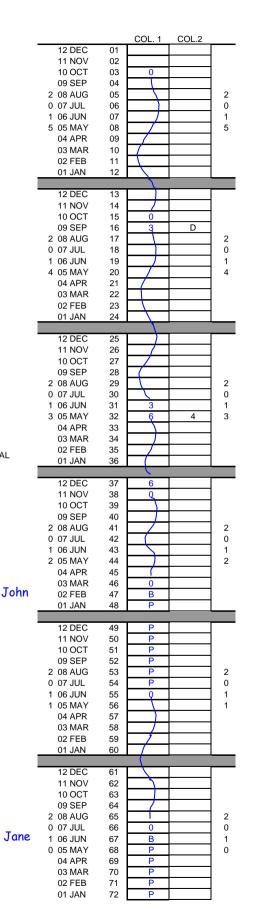
- P PREGNANCIES
- т TERMINATIONS
- 0 NO METHOD
- FEMALE STERILIZATION MALE STERILIZATION
- 2
- IUD INJECTABLES 3 4
- IMPLANTS 5
- 6 PILL
- CONDOM 7
- FEMALE CONDOM 8
- 9 EMERGENCY CONTRACEPTION
- STANDARD DAYS METHOD LACTATIONAL AMENORRHEA METHOD .1
- ĸ RHYTHM METHOD
- М WITHDRAWAI
- OTHER MODERN METHOD
- X Y OTHER TRADITIONAL METHOD

COL. 2: DISCONTINUATION OF CONTRACEPTIVE USE

- INFREQUENT SEX/HUSBAND AWAY BECAME PREGNANT WHILE USING 0
 - 1
 - WANTED TO BECOME PREGNANT 3
 - HUSBAND PARTNER DISAPPROVED WANTED MORE EFFECTIVE METHOD 4
 - HEALTH EFFECTS/HEALTH CONCERNS 5
 - LACK OF ACCESS/TOO FAR COSTS TOO MUCH 6

 - INCONVENIENT TO USE 8 F

 - UP TO GOD/FATALISTIC DIFFICULT TO GET PREGNANT/MENOPAUSAL A
 - D MARITAL DISSOLUTION/SEPARATION Х OTHER
 - (SPECIFY) Ζ DON'T KNOW



122

PAPER QUESTIONNAIRE

Scenario: The respondent was interviewed in October [2015] and was in her fourth month of pregnancy at the time of the interview (she had completed three months of pregnancy). Her most recent birth occurred in November [2013] (Linda) after nine months of pregnancy, and she had no other pregnancy prior to this. She first began using the diaphragm the month after Linda was born. She stopped using the diaphragm after she became pregnant while using this method. She used no method before becoming pregnant with Linda.

CAPI

Scenario: The respondent was interviewed in October [2015]. Her most recent birth (Linda) occurred in November [2013] after nine months of pregnancy.

She is currently pregnant and has completed three months of pregnancy.

In the interval between the birth of Linda in November [2013] and the start of the current pregnancy in August [2015], she used a diaphragm. She began using a diaphragm immediately after Linda was born. She used the diaphragm for 20 months. She stopped using the diaphragm because she became pregnant while using it.

In the interval between the start of the calendar in January [2010] and becoming pregnant with Linda in March [2013], she did not use a contraceptive method.

Calendar entries for CASE#6

	COL.1 COL.2
INSTRUCTIONS:	12 DEC 01
ONLY ONE CODE SHOULD APPEAR IN ANY BOX. COLUMN 1 REQUIRES A CODE IN EVERY MONTH.	11 NOV 02 10 OCT 03 P
	09 SEP 04 P
CODES FOR EACH COLUMN:	2 08 AUG 05 P 2
COL. 1: BIRTHS, PREGNANCIES, CONTRACEPTIVE USE	0 07 JUL 06 X 1 0
B BIRTHS P PREGNANCIES	1 06 JUN 07 1 5 05 MAY 08 5
T TERMINATIONS	04 APR 09
0 NO METHOD	03 MAR 10
1 FEMALE STERILIZATION	02 FEB 11 / 01 JAN 12 /
2 MALE STERILIZATION 3 IUD	
4 INJECTABLES	12 DEC 13
5 IMPLANTS	11 NOV 14 10 OCT 15
6 PILL 7 CONDOM	09 SEP 16
8 FEMALE CONDOM	2 08 AUG 17 2
9 EMERGENCY CONTRACEPTION J STANDARD DAYS METHOD	0 07 JUL 18 0
K LACTATIONAL AMENORRHEA METHOD	1 06 JUN 19 / 1 4 05 MAY 20 / 4
L RHYTHM METHOD M WITHDRAWAL	04 APR 21
X OTHER MODERN METHOD	03 MAR 22
Y OTHER TRADITIONAL METHOD	02 FEB 23 01 JAN 24
COL. 2: DISCONTINUATION OF CONTRACEPTIVE USE	12 DEC 25 X
0 INFREQUENT SEX/HUSBAND AWAY	Linda 11 NOV 26 B 10 OCT 27 P
1 BECAME PREGNANT WHILE USING 2 WANTED TO BECOME PREGNANT	09 SEP 28 P
3 HUSBAND PARTNER DISAPPROVED	2 08 AUG 29 P 2
4 WANTED MORE EFFECTIVE METHOD 5 HEALTH EFFECTS/HEALTH CONCERNS	0 07 JUL 30 P 0 1 06 JUN 31 P 1
6 LACK OF ACCESS/TOO FAR	3 05 MAY 32 P 3
7 COSTS TOO MUCH	04 APR 33 P
8 INCONVENIENT TO USE F UP TO GOD/FATALISTIC	03 MAR 34 P 02 FEB 35 0
A DIFFICULT TO GET PREGNANT/MENOPAUSAL D MARITAL DISSOLUTION/SEPARATION	01 JAN 36
X OTHER	
(SPECIFY) Z DON'T KNOW	12 DEC 37 11 NOV 38
2 DON'T KNOW	10 OCT 39
	09 SEP 40
	2 08 AUG 41 2 0 07 JUL 42 0
	1 06 JUN 43 1
	2 05 MAY 44 2
	04 APR 45 03 MAR 46
	02 FEB 47
	01 JAN 48
	12 DEC 49
	11 NOV 50
	10 OCT 51
	09 SEP 52 2 08 AUG 53 2
	0 07 JUL 54 0
	1 06 JUN 55 1
	1 05 MAY 56 1 04 APR 57 1
	03 MAR 58
	02 FEB 59
	01 JAN 60
	12 DEC 61
	11 NOV 62
	10 OCT 63 09 SEP 64
	2 08 AUG 65 2
	0 07 JUL 66 0
	1 06 JUN 67 1 0 05 MAY 68 0
	1 06 JUN 67 / 1 0 05 MAY 68 / 0 04 APR 69
	0 05 MAY 68 0 04 APR 69 0 03 MAR 70 0
	0 05 MAY 68 0 04 APR 69 0 03 MAR 70 02 FEB 71 0
	0 05 MAY 68 0 04 APR 69 0 03 MAR 70 0

PAPER QUESTIONNAIRE

Scenario: The respondent was interviewed in October [2015]. She has had only one pregnancy (and no births) since January [2010]. The pregnancy lasted for three full months ended in a miscarriage in January [2014].

The respondent first used contraception at the start of her first marriage in March [2011]. She and her husband used the condom for a couple of years except for the six-month period beginning August [2011], when her husband was temporarily away. She and her husband resumed using the condom after he returned and continued use until she accidentally became pregnant in October [2013]. The respondent got sterilized in a government hospital immediately after the pregnancy.

CAPI

Scenario: The respondent was interviewed in October [2015]. She has had only one pregnancy (and no births) since January [2010]. The pregnancy lasted for three months and ended in a miscarriage (termination) in January 2014.

The respondent is sterilized. She was sterilized immediately following her pregnancy that resulted in a termination.

In the interval between the start of the calendar in January [2010] and becoming pregnant with Linda in March [2013], the respondent used the condom. She began using the condom in March [2011] when she and her husband got married and stopped using the condom in July [2012] when her husband was temporarily away.

In the interval between using the condom in August [2012] and the start of the pregnancy in November [2013] that ended in termination, the respondent and her husband resumed the use of the condom. They began using the condom again in February [2013] and stopped in October [2013], when she accidentally became pregnant.

In the interval between stopping using the condom in [July 2012] and starting using the condom in February [2013], she used no method.

Calendar entries for CASE#7

INSTRUCTIONS

ONLY ONE CODE SHOULD APPEAR IN ANY BOX. COLUMN 1 REQUIRES A CODE IN EVERY MONTH.

CODES FOR EACH COLUMN:

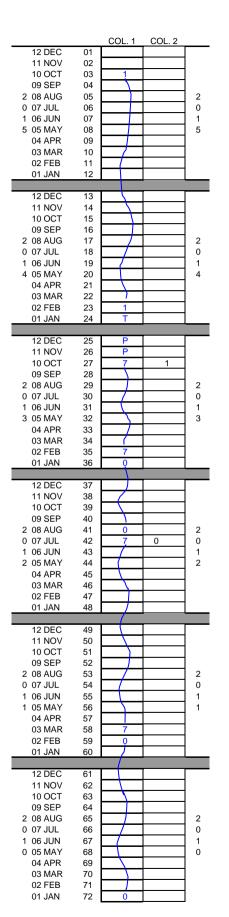
COL. 1: BIRTHS, PREGNANCIES, CONTRACEPTIVE USE B BIRTHS

- P PREGNANCIES
- т TERMINATIONS
- 0 NO METHOD
- FEMALE STERILIZATION MALE STERILIZATION
- 2
- IUD INJECTABLES 3 4
- IMPLANTS 5
- 6 PILL
- CONDOM 7
- FEMALE CONDOM 8
- 9 EMERGENCY CONTRACEPTION
- STANDARD DAYS METHOD LACTATIONAL AMENORRHEA METHOD .1
- ĸ
- RHYTHM METHOD М WITHDRAWAI
- OTHER MODERN METHOD
- X Y OTHER TRADITIONAL METHOD

COL. 2: DISCONTINUATION OF CONTRACEPTIVE USE

- INFREQUENT SEX/HUSBAND AWAY BECAME PREGNANT WHILE USING 0
 - 1 WANTED TO BECOME PREGNANT
 - 3
 - HUSBAND PARTNER DISAPPROVED WANTED MORE EFFECTIVE METHOD 4
 - HEALTH EFFECTS/HEALTH CONCERNS 5
 - LACK OF ACCESS/TOO FAR COSTS TOO MUCH 6

 - INCONVENIENT TO USE 8 F
 - UP TO GOD/FATALISTIC DIFFICULT TO GET PREGNANT/MENOPAUSAL А
 - D MARITAL DISSOLUTION/SEPARATION
 - Х OTHER
 - (SPECIFY) Ζ DON'T KNOW



VII. MAN'S QUESTIONNAIRE

The Man's Questionnaire consists of a cover page and eight sections as follows:

Respondent's Background
Reproduction
Contraception
Marriage and Sexual Activity
Fertility Preferences
Employment and Gender Roles
HIV/AIDS
Other Health Issues

Most of the questions in the Man's Questionnaire are similar to those we have already discussed in the Woman's Questionnaire, but are written to reflect that the respondent is male. However, in the majority of cases, the question numbers are different and often the questions appear in a different order. For example, although the HIV/AIDS questions are almost identical, they are in Section 10 in the Woman's Questionnaire and Section 7 in the Man's Questionnaire.

Figure 5 lists questions numbers from the Man's Questionnaire and the corresponding question numbers from the Woman's questionnaire.

- This manual does not repeat instructions for questions in the Man's Questionnaire that have already been covered in Section VI on the Woman's Questionnaire. Using this table, you can refer to the instructions in that section for the corresponding questions.
- Occasionally, a question in the Man's Questionnaire will be similar to, but not exactly the same as a question in the Woman's Questionnaire. In these cases, the table shows the question number from the Woman's Questionnaire in <u>parentheses</u>.
- The table does not include the question numbers of questions that are unique to the Man's Questionnaire. Instructions on administering these questions can be found in the following sections.

FIGURE 5. QUESTION NUMBERS FOR CORRESPONDING QUESTIONS IN THE WOMAN'S AND MAN'S QUESTIONNAIRES

E.

Question number					
Man's	Woman's				
questionnaire	questionnaire				
101-125	101-125				
201-208	(201)-208				
301	301				
302	815				
304-306	(240)-242				
401-404	701-704				
410-424	709-723				
431	(726)				
433-436	727-730				
440	326				
505	803				
506	(805)				
507	(804)				
508	(805)				
510-511	(803), (805)				
512-513	804-805				

Question number			
Man's	Woman's		
questionnaire	questionnaire		
514-515	813-814		
601	909		
602-604	911-913		
605-609	915-919		
610-611	922-923		
612-617	925-930		
618	932		
701-710	1001-1010		
711	1013		
712-730	1027-1052		
731, 732	(1046, 1047)		
733-737	1048-1052		
805-807	1101-1103		
808	(1104)		
816-818	1109-1111		

A. Section 1: Respondent's Background

All of Section 1 is the same for male and female respondents. As a reminder, accurate recording of the respondent's age is important. Refer to Section VI.B of this manual for detailed instructions about Qs.105 and 106 on the age of the respondent.

B. Section 2: Reproduction

Qs. 201-208: CHILDREN

Q. 201 is phrased slightly differently for men. As with women, we are interested in the biological children a man has had. Because many children live away from their fathers, the question prompts men to think about children who are their biological children but may not be legally theirs or have their last name. Qs. 202-208 are the same for men and women.

Q. 209: FILTER FOR ANY CHILDREN

For Q. 209, check Q. 208 to see if the man has ever fathered any children. If he has had more than one child, including any children who may have died, tick the box on the left and continue with Q. 210. If the man has had only one child, including a child who may have died, tick the center box and skip to Q. 211. If the man has never fathered a child, even one that lived for a very short time, tick the box on the right and skip to Q. 301.

Q. 210: BIOLOGICAL MOTHERS OF CHILDREN RESPONDENT HAS FATHERED

In Q. 210, you ask the respondent if all of the children he has fathered have the same biological mother.

Q. 211: AGE AT FIRST FATHERHOOD

If the respondent has more than one child, ask him to give his age when his <u>first</u> child was born (Q. 211a)). If the respondent only has one child, ask Q. 211b). If he doesn't know how old he was when he became a father for the first time, probe. For example, you could ask how old he was when he got married or first started living with a woman, and then ask how long before or after getting married his first child was born.

Q. 212: FILTER FOR LIVING CHILDREN

Qs. 212-218: ANTENATAL AND CHILDBIRTH CARE

Qs. 213 to 214 are asked to determine if the respondent has a living child age 0 to 2 years. If he does, write the name of his youngest child on the line provided in Q. 215. Qs. 216 through 218 ask about the antenatal and childbirth care received by that child and his or her mother. In Q. 216, ask the respondent if the mother of his youngest child received antenatal care during her pregnancy. The care should have been specifically to check her pregnancy and not for other reasons. If the mother received antenatal care during the pregnancy of an older child, but not during the pregnancy of the youngest child, record '2', NO.

Q. 219: KNOWLEDGE OF CARE FOR CHILDREN WITH DIARRHEA

Q. 219 asks the respondent about the amount of liquid that should be given to a child with diarrhea. Note that this question is asking for the respondent's opinion, not what he and/or his wife/partner actually give their children when they have diarrhea.

C. Section 3: Contraception

Q. 301: Contraceptive Table

The format of Q. 301 and the order of administering the questions are the same in both the Woman's and Man's Questionnaires.

Q. 303: DISCUSSION OF FAMILY PLANNING WITH A HEALTH CARE PROVIDER

In Q. 303, ask the respondent if he has discussed family planning with a health worker or health professional in the last few months. This question focuses specifically on communication with health professionals, so discussion of family planning with friends, neighbors, etc., does not apply.

Q. 307: ATTITUDES TOWARDS CONTRACEPTION

This question includes two statements that assess the respondent's attitudes towards taking responsibility for contraception and about the effect of contraception on women's behavior. Be sure to circle a response for each of the two questions. The word "promiscuous" in Q. 307b) means that someone has sexual relations with many people.

D. Section 4: Marriage and Sexual Activity

Q. 405: OTHER WIVES/PARTNERS

In this question, we are interested whether the respondent has <u>other</u> wives or partners with whom he is living as if married. This does not include 'girlfriends' unless the husband is living together with the girlfriend as if married.

Q. 406: NUMBER OF WIVES

We are interested in the total number of wives or co-habiting partners the respondent has. Since the number has been assigned two boxes, remember to fill the first box with '0' for numbers less than 10.

Qs. 407 and 408: IDENTIFYING THE WIFE/WIVES OF THE RESPONDENT

Write down the name of the respondent's wife/partner (or names of the wives/partners) and record the line number from the Household Schedule in the boxes provided. The number of names in Q. 407 should be equal to the number of wives in Q. 406. If a wife/partner is not listed in the Household Schedule, record '00' in the boxes next to her name. This can happen if you are interviewing a man who is visiting a household, but his wife stayed at home or if he is interviewed at his home but his wife lives in a different household. For Q. 408, take the age of the woman from the man's report, not from the Household Schedule.

Qs. 425-430: QUESTIONS ABOUT COMMERCIAL SEX

These questions ask specifically about commercial sex and condom use during commercial sex in the past 12 months. Qs. 425 and 426 are filters to identify those respondents who reported that at least one of their last three sexual partners in the last 12 months was a sex worker. Check Q. 419 to identify the sexual partner or partners who were sex workers, then check Q. 417 in the same column to see if the respondent used a condom the <u>last</u> time he had sex with that partner. If the respondent used a condom at <u>last sex</u> with every sexual partner who was a sex worker, check the box on the left and skip to Q. 430. If the respondent did not use a condom at last sex with every partner who was a sex worker, place a tick in the box next to 'OTHER' and skip to Q. 431.

Example: A man's last sexual partner (column 1) was a sex worker. He used a condom the last time he had sex with her. His second-to-last sexual partner was his wife. His third-to-last sexual partner was another sex worker. He did not use a condom the last time he had sex with her. Tick the box for 'OTHER' and skip to Q. 431.

Qs. 427 and 428 are asked of respondents who did not report that any of their last three sexual partners in the last 12 months was a sex worker. Some men may omit sex workers from their sexual history due to shame or embarrassment. In addition, a man may have used a sex worker in the last 12 months, but she was not one of his most recent three sexual partners and was therefore not reported in Qs. 416-422 or a man may have used a sex worker but not in the past 12 months.

Qs. 429 and 430 both ask about condom use with sex workers. Paid sex is considered a high-risk sexual behavior. Individuals who pay for sex may be at greater risk of becoming infected with HIV or another STI. Using a condom every time one pays for sex reduces the chances of infection. Q. 429 asks about use of a condom the <u>last</u> time the respondent paid for sex while Q. 430 seeks to find out if the respondent used a condom <u>every</u> time he paid for sex in the last 12 months.

Qs. 431 and 432: GIFTS IN EXCHANGE FOR SEX

Qs. 431 and 432 ask about giving gifts or other goods in order to have sex or become sexually involved with someone. Examples of gifts or goods include money for school fees, food for her and her family, phone and airtime, books, clothing, jewelry, etc. These questions are different from Qs. 427 and 428 which ask about payment for sex with a sex worker.

Qs. 437-439: USE OF A CONTRACEPTIVE AT LAST SEX

For the last time that the respondent had sex, we want to know whether any method was used to avoid pregnancy. These questions are similar to the questions about current contraceptive use asked to

women. However, for men they refer to contraceptive use at last sex only. The respondent is asked in Q. 437 whether or not he or his partner used anything to avoid pregnancy besides a condom the last time he had sex. This question is asked of those men who reported using a condom at last sex in Q. 417. Q. 438 asks the same question but without the phrase "other than a condom" for men who did not report using a condom at last sex in Q. 417. In Q. 439, probe to get all the methods used.

E. Section 5: Fertility Preferences

Almost all of the questions in this section are the same as those in Section 8 of the Woman's Questionnaire. However, for men we have to first determine whether they have one wife or more than one wife (Q, 501) in order to know how to phrase questions on the preference for additional children.

F. Section 6: Employment and Gender Roles

The questions in Section 6 are identical to a subset of the question in Section 9 of the Woman's Questionnaire.

G. Section 7: HIV/AIDS

The series of questions in this section are almost identical to Section 10 of the Woman's Questionnaire except that questions related to antenatal care are omitted. In addition, Qs. 731 and 732 on symptoms of STIs use wording specific to men.

H. Section 8: Other Health Issues

Qs. 801-804: CIRCUMCISION

Circumcision involves the surgical removal of the foreskin of the penis. Circumcision may be performed for religious, medical, or cultural reasons and can be carried out at birth, during adolescence, or at other times during a man's life. If a respondent was not circumcised or does not know what circumcision is or says that he does not know whether or not he is circumcised, use the DON'T KNOW code in Q. 801 and skip to 805. Otherwise, ask Qs. 802-804.

Q. 808: CURRENT TOBACCO USE

Ask the respondent how often they smoke tobacco. Note: this question does not specify that the respondent smokes cigarettes, only that he smokes tobacco.

Qs. 809-810: PAST TOBACCO USE

In Q. 809, respondents who currently smoke tobacco 'SOME DAYS' are asked if in the past they have smoked tobacco every day. In Q. 810, respondents who report they currently smoke tobacco 'NOT AT ALL' are asked if they have ever smoked tobacco in the past every day, some days, or not at all.

Qs. 811 and 812: TYPES OF TOBACCO PRODUCTS USED DAILY AND WEEKLY

For respondents who currently smoke tobacco 'EVERY DAY', Q. 811 asks, on average, how many of each product they smoke each day. When recording the number of times the respondent uses each product, remember to enter '00' in front of any number less than 10, or '0' in front of any number less

than 100. If the product is not used at all record '000'. If the product is used but not every day record '888'. If the respondent gives a non-numerical answer, probe for a numerical answer. Be sure to record a response for each product.

Q. 812 is similar to Q. 811 but asks how many of each product the respondent smokes each week. Record responses in the same way you record responses to Q. 811. Be sure to record a response for each product.

Qs. 813-815: SMOKELESS TOBACCO

Q. 813 asks if the respondent currently uses smokeless tobacco every day, some days, or not at all. For EVERY DAY users of smokeless tobacco, ask Q. 814. Record, on average, how many times a day the use each product in the same way you record responses to Q. 811.

Q. 815 is similar to Q. 814 but is directed at respondents who currently use smokeless tobacco SOME DAYS. Record how many of each smokeless tobacco product the respondent uses each week in the same way you record responses to Q. 812.

END OF INTERVIEWER'S MANUAL