

Current Status of Universal Influenza Vaccine Research and Development

Punnee Pitisuttithum, MBBS, DTM&H,RCPT Vaccine Trial Centre, Faculty of Tropical Medicine , Mahidol University GVIRF, 28 March 2023, Seoul Korea



- Epidemiology and VE of current influenza vaccines.
- Need for universal influenza vaccines.
- Influenza vaccine research and development road map.
- Update on clinical trials of universal influenza vaccines.
- Ways forward





Table 1: Vaccine effectiveness against medically attended influenza A and A(H3N2), 2021–2022

Flu type	Flu-positive		Flu-negati	ive	Adjusted Interim VE*			
	Total	Vaccinated no. (%)	Total	Vaccinated no. (%)	%	Confidence Interval		
Flu A	Flu A							
Overall	468	198 (42%)	3,844	2,265 (59%)	36	(21–48)		
Flu A (H3N2)								
Overall	440	182 (41%)	3,844	2,265 (59%)	36	(20–49)		

Abbreviations: VE = vaccine effectiveness.

https://www.cdc.gov/flu/vaccines-work/2021-2022.html#print

Flu type	Flu-positive		Flu-negative ¹		Adjusted Interim VE ²		
	Total	Vaccinated no. (%)	Total	Vaccinated no. (%)	%	Confidence Interval	
Influenza A(H3N2)							
Overall	440	182 (41%)	3,844	2,265 (59%)	36	(21–48)	
6 mos – 8 years	95	33 (35%)	622	356 (57%)	51	(19–70)	
9 – 17 years	117	39 (33%)	499	214 (43%)	34	(-7–59)	
18 – 49 years	165	68 (41%)	1,685	935 (55%)	32	(3–52)	
50 years and older	63	42 (67%)	1,039	760 (73%)	10	(-60-49)	

¹ Persons testing negative for both influenza and SARS-CoV-2 using molecular assays.

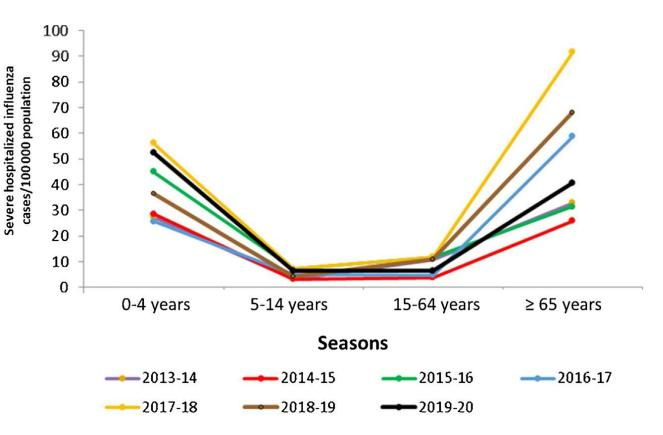
² Multivariable logistic regression models adjusted for site, age, month of onset, self-rated general health status, and race/ethnicity.

Last Reviewed: December 22, 2022

https://www.cdc.gov/flu/vaccines-work/2021-2022.html#print

Efficacy and effectiveness of influenza vaccination in health Mahidol University Children. A review of current evidence


- The aim of this paper was to review the available evidence on the efficacy/effectiveness of influenza vaccination in healthy children <18 years of age through a nonsystematic search of studies conducted between 2010 and 2020.
- Despite the 41 selected studies, statistically significant studies show efficacy values for the influenza vaccine of between 25.6% and 74.2%, and effectiveness from 26% to 78.8%.



มหาวิทยาลัยมหิดล

Severe hospitalized influenza cases in Spain in the seasons from 2013 to 2020 by age group

Orrico-Sánchez A, Valls-Arévalo Á, Garcés-Sánchez M, Álvarez Aldeán J, Ortiz de Lejarazu Leonardo R. Efficacy and effectiveness of influenza vaccination in healthy children. A review of current evidence. Enferm Infecc Microbiol Clin (Engl Ed). 2023.



The boundaries and names shown and the designations used on this map do not imply the expression of any opinion whatsoever Data Source: Global I on the part of the World Health Organization concerning the legal status of any country, territory, city or area or of its authorities, or concerning the delimitation of its frontiers or boundaries. Dotted and dashed lines on maps represent approximate border lines for which there may not yet be full agreement. World Health Organization

https://www.who.int/ tools/flunet

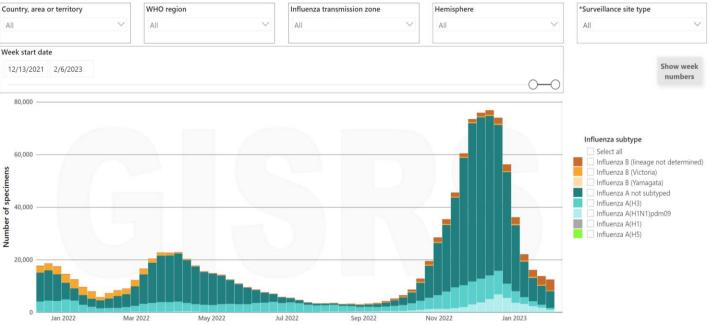
https://www.who.int/initi atives/global-influenzasurveillance-andresponse-system

INFLUENZA LABORATORY SURVEILLANCE INFORMATION Virus detections by subtype reported to FluNet



Date last refreshed (UTC) 2/15/2023 3:03:20 AM

มหาวิทยาลัยมหิดล Mahidol University เฉาะสอง เราหะ Lond



*Surveillance site type:

Non-sentinel: Data obtained from non-sentinel systems as indicated by the reporting country. Data reported in this category may include outbreak investigation, universal testing, testing at point of care or other systems apart from sentinel surveillance.
 Sentinel: Data obtained from sentinel surveillance sites indicated by the reporting country. Sentinel surveillance, stems could be highlight and in a timely manner systematically and routinely from sentinel surveillance sites representatives of the population under surveillance.
 Type not defined: Source of data not indicated by the reporting norm yet her as sentinels anveillance.
 Sentinel surveillance is sources of taba not indicated by the reporting norm yet her as sentinels are alta may include sentinel sources entinels sources of taba.

© Copyright World Health Organization (WHO) [2022], All Rights Reserved

Calendar type: ISO 8601

Challenges



- Strain-specific seasonal flu vaccines do not provide broad protection-NEED annual immunization
- Vaccine-induced immunity is short-lived.
- Vaccine effectiveness is suboptimal
- Lengthy production times for vaccines may not keep pace with antigenic changes in the vaccine viruses resulting from egg based vaccine production can also results in antigenic mismatches
- Efforts have been made, moving toward cell culture based technology, adding adjuvants, alternative vaccine delivery

With the antigenic shift , led to new policies, initiatives and funding programs. Innovations in various field like systems biology, structure biology, immunology, vaccinology

	มหาวิทยาลัยมห Mahidol Univ	ิ iona versity
Organization	Initiative	nd
World Health Organization (WHO)	 Global Influenza Strategy 2019-2030 Promotes research and innovation to develop novel, improved, and universal influenza vaccines Strategies to reduce global morbidity and mortality from influenza. 	
US National Institute for Allergy and Infectious Diseases (NIAID)	Strategic Plan for Universal Influenza Vaccine Serves as a foundation for NIAID's research investments and envisions a transformative effort toward the development of a universal influenza vaccine that improves the breadth and durability of protection against seasonal influenza and provides protection from pandemic strains.	

	มหาวิทยาลัยมหิดล Mahidol University
Organization	Initiative
Sabin Vaccine Institute and the Aspen Institute	Sabin-Aspen Vaccine Science and Policy Group Published a 2019 report, Accelerating the Development of a Universal Influenza Vaccine, proposing the creation of a new collaborative entity to spearhead universal influenza vaccine development, mobilize funding, advance research that enables transformational change in influenza vaccine technology, and implement a communications strategy reflecting the scale and urgency of the public health need for universal influenza vaccines.
Task Force for Global Health	Global Funders Consortium for Universal Influenza Vaccine Development Convenes stakeholders to share information about ongoing investments and strategic plans, facilitate collaboration to address challenges, coordinate funding guided by a common vision, and raise awareness of the importance of universal influenza vaccine research and development (R&D).

Bill and Melinda Gates Foundation (BMGF)	Universal Influenza Vaccine Development, Grand Autor Challenge Supports novel, transformative research leading to the development of universal influenza vaccine candidates, aligned with the characteristics outlined in BMGF's intervention target Product profile(TPP).				
Wellcome Trust University of Minnesota, Center for Infectious Disease Research & Policy (CIDRAP)	Influenza Vaccines Research and Development Roadmap An international collaborative effort to develop an R&D roadmap aimed at accelerating progress to ward improved influenza vaccines, balancing transformative and pragmatic changes in vaccine technology to improve breadth and durability of protection from influenza infection and/or severe disease.				
US Government (USG)	Executive Order 13887: Modernizing Influenza Vaccines in the United States to Promote National Security and Public Health Directs USG actions to reduce reliance on egg-based influenza vaccine production; expand capacity for more agile and rapid vaccine production methods; advance the development of broadly protective vaccine candidates;and expand influenza immunization across recommended populations.				

Global Stakeholder Engagement

147 international subject matter experts100 organizations20+ countriesonline consultations and public comments



Global Funders Consortium For Universal Influenza Vaccine Development















2019

The Global Funders Consortium for Universal Influenza Vaccine Development initiated development of the IVR

2021

The Influenza Vaccines R&D Roadmap was launched

2022

IVR Monitoring, Evaluation, and Adjustment (ME&A) phase began

2023

IVR Funding Tracker and Dashboard to be launched.

The Roadmap is a 10-year plan for prioritizing and coordinating global influenza vaccine R&D

- Issues, knowledge gaps, and barriers to development
- 24 strategic goals
- 113 milestones, including
 37 high-priority
- Additional research priorities

6 key topic areas with goals and milestones for each





<u>G</u>

<u>₩</u>

Vaccinology for seasonal influenza vaccines

Virology applicable to vaccine development

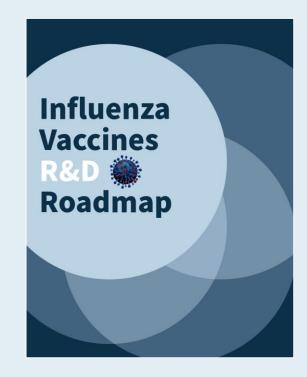
Immunology and correlates of protection



A Framework to Prioritize R&D

Goal

- 1. Improve the production and effectiveness of strain-specific **seasonal influenza vaccines**.
- 2. Advance the development, licensure, manufacturing, and distribution of durable **broadly protective or universal influenza** vaccines.



CONCEPT of universal influenza vaccine varies



WHO working definition (Global vaccine action plan):

- Protection against influenza A virus illness at least 5 years.
- Suitability for high risk groups in low income and middle income countries. World Health Organization: WHO Preferred Product Characteristics for Next Generation Influenza Vaccines. WHO; 2017.

The Bill and Melinda Gates Foundation's Grand Challenges initiative :

• Protection from morbidity and mortality caused by all subtypes of circulating and emerging (drifted and shifted) influenza A subtype viruses and influenza B lineage viruses for at least 3–5 years. Bill and Melinda Gates Foundation: Ending the Pandemic Threat: A Grand Challenge for Universal Influenza Vaccine Development. 2018.

The NIAID strategic plan for guiding research toward improved influenza vaccines:

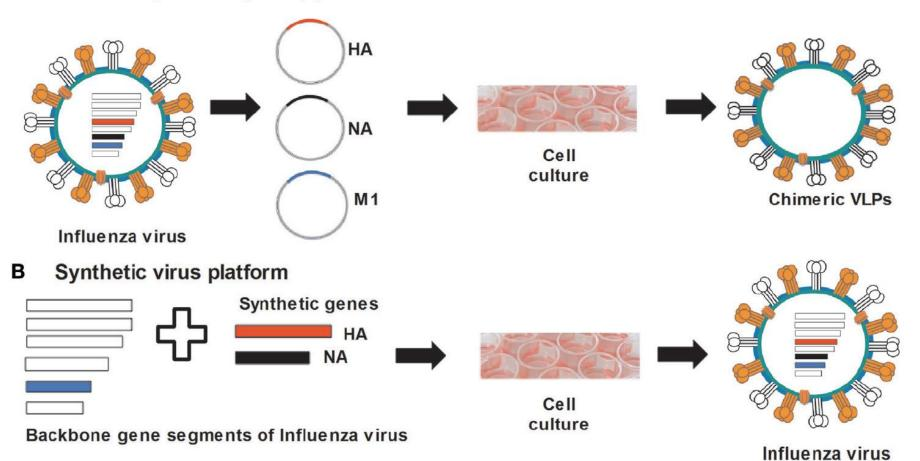
 At least 75% effective against symptomatic influenza infection, protective against phylogenetic groups 1 and 2 influenza A viruses, provide durable protection for at least 1 year, and suitable for all age groups



Novel Platforms for the Development of a Universal Influenza Vaccine

Kumar A, Meldgaard TS, Bertholet S. Novel Platforms for the Development of a Universal Influenza Vaccine. Front Immunol. 2018;9:600.

A Virus-like particles (VLPs) platform



A) VLP platform: VLPs produced by cloning of HA, NA, and M1 gene sequences of influenza virus into the expression vector followed by transfection in to insect cells. Co-expression of HA, NA, and M1 proteins allows self-assembly of VLPs.

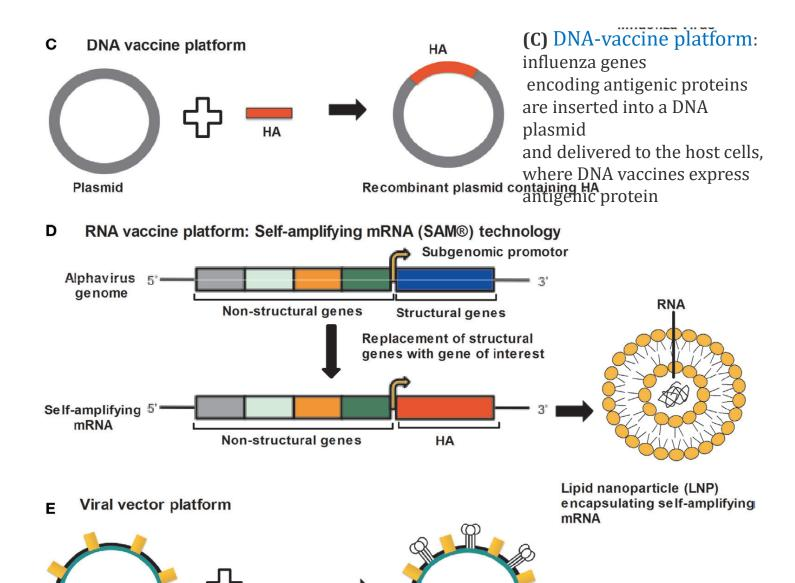
(B) Synthetic-virus platform: MDCK cells are transfected with plasmid DNA encoding influenza-virus backbone genes and error-free HA and NA gene segments, synthesized by an enzymatic and cell-free assembly technique. After transfection, vaccine viruses are rescued from MDCK cells.

Kumar A, Meldgaard TS, Bertholet S. Novel Platforms for the Development of a Universal Influenza Vaccine. Front Immunol. 2018;9:600.

มหาวิทยาลัยมหิดล

Wisdom of the Land

Mahidol University



HA

ມหาวิทยาลัยมหิดล Mahidol University ເນີເລໄດກ ທູ the Lond

D) RNA-vaccine platform: selfamplifying RNA expressed from an alphavirus genome in which structural genes are replaced by genes supporting the amplification of the RNA and the gene encoding the antigen. Selfamplifying mRNA (SAM) composed of a 5' cap, genes encoding non-structural genes (NSP 1–4), a subgenomic promoter, the antigen-encoding gene, and a 3' poly(A) tail. Diagrammatic representation of a lipid nanoparticle (LNP) encapsulating SAM.

E) Viral-vector platform: viral vectorbased influenza vaccine uses a noninfluenza "carrier" virus to express antigenic protein. Influenza genes encoding HA protein are placed in to the carrier virus vector to express HA protein on the virus surface

Viral vector

Recombinant viral vector expressing HA

Kumar A, Meldgaard TS, Bertholet S. Novel Platforms for the Development of a Universal Influenza Vaccine. Front Immunol. 2018;9:600.

HA protein



mRNA Influenza vaccine ADVANTAGES

This can also improve manufacturing, because making mRNA is less cumbersome compared to recombinant technology, facilitating vaccine approval and distribution.

- Second, vaccine immunity may be better or broader because the viral proteins will be expressed at high fidelity by human cells likely preserving the natural structure.
- Third, mRNA makes it easier to incorporate a larger number of antigens, which may stimulate cellular immunity or expand protection beyond HA and NA.

There are other hurdles too.

The immune responses induced by mRNA-based SARS-CoV-2 vaccines seem to tail off rather quickly following vaccination

UNIVERSAL INFLUENZA VACCINE TECHNOLOGY LANDSCAPE





J 128 Developers





https://ivr.cidrap.umn.edu/universal-influenza-vaccine-technology-landscape-access on Feb 7 2023

-

Novel Influenza Vaccine Candidates in Active Clinical Development

Recombinant proteins	Recombinant influenza virus-based	Virus-vectored	Virus-like particles (VLP)	Non-VLP nanoparticles	Nucleic acid-based
ConserV Bioscience (UK), Imutex (UK) <i>FLU-v</i>	FluGen (US) RedeeFlu M2SR	Vaxart (US) VXA-A1.1 oral tablet	Russian Academy of Sciences (Russia), VA Pharma (Russia	Novavax (US), Emergent BioSolutions (US)	Moderna (US) Modified mRNA lipid nanoparticles
	Vivaldi Biosciences (US), Icahn School of Medicine at Mount Sinai (US)	Jenner Institute, University of Oxford (UK) MVA/ChAdOx2-NP+M1	M2e based recombinant fusion proteins/VLP	Nano-Flu (qNIV) Osivax (France) OVX836	Pfizer (US), BioNTech (Germany) <i>Modified mRNA</i>
	<i>deltaFLU</i> National Institute of Allergy and Infectious Diseases (US)			Emergent BioSolutions (US) EBS-UFV-001	CureVac (Germany), GSK (US) mRNA vaccines
	BPL-1357			National Institute of Allergy and Infectious	Pfizer (US) Self-amplifying RNA
	Icahn School of Medicine at Mount			Diseases (US) FluMos-v1	Sanofi Pasteur (US),
	Sinai (US), GSK (US) cHA-based LAIV			National Institute of Allergy and Infectious	Translate Bio (US) mRNA NA
	combinations Codagenix (US) CodaVax			Diseases (US), Sanofi Pasteur (US) Stabilized headless HA stem nanoparticles	

Phase 3 vaccine candidate recently discontinued

	Phase 3
Recombinant proteins	1
Virus-like particles (VLP)	1
Non-VLP nanoparticles	1
Nucleic acid- based	2

- BiondVax P-Multimeric- 001-stopped
- Medicago (Canada), Quadrivalent
 VLP (QVLP) plant-based virus-like
 particle vaccine candidate

2023: Medicago closed after deciding not to produce its COVID-19 vaccine

Vaccine status: *inactive*



Comparison of the safety and immunogenicity of a novel Matrix-M-adjuvanted nanoparticle influenza vaccine with a quadrivalent seasonal influenza vaccine in older adults: a phase 3 randomised controlled trial

- qNIV was well tolerated
- Produced a qualitatively and quantitatively enhanced humoral and cellular immune response in older adults.
 - These enhancements may be critical to improving the effectiveness of currently licensed influenza vaccines.

Funded by Novavax

Shinde V, Cho I, Plested JS, Agrawal S, Fiske J, Cai R, et al. Comparison of the safety and immunogenicity of a novel Matrix-M-adjuvanted nanoparticle influenza vaccine with a quadrivalent seasonal influenza vaccine in older adults: a phase 3 randomised controlled trial. Lancet Infect Dis. 2022;22(1):73-84.



· · ·	magglutination-inhibiting GMTs, GMT — A/Brisbane (H1N1)		A/Kansas (H3N2)		B/Maryland (B/Victoria)		B/Phuket (B/Yamagata)	
qNIV vs IIV4	HAI (egg)	HAI (wtVLP)	HAI (egg)	HAI (wtVLP)	HAI (egg)	HAI (wtVLP)	HAI (egg)	HAI (wtVLP)
Day 28 baseline-adjusted	1.09	1.24	1.19	1.66	1.03	1.32	1.23	1.47
GMTR _(qNIV/IIV4)	(1.03-1.15)	(1.17–1.32)	(1.11-1.27)	(1.53-1.79)	(0·99–1·07)	(1.26-1.39)	(1.16–1.29)	(1.40-1.55)
p value	0.0027	<0.0001	<0.0001	<0.0001	0.15	<0.0001	<0.0001	<0.0001
Day 28 absolute SCR %	5.0%	11.4%	7.3%	20.4%	0.5%	11.6% (8.6 to	8.5%	17.7%
difference	(1·9 to 8·1)	(7·9 to 14·7)	(3·6 to 11·1)	(16·6 to 24·1)	(-1·9 to 2·9)	14.6)	(5·0 to 11·9)	(14·3 to 21·0)
p value	0.0017	<0.0001	<0.0001	<0.0001	0.72	<0.0001	<0.0001	<0.0001

Data are mean (95% CI) unless otherwise stated.

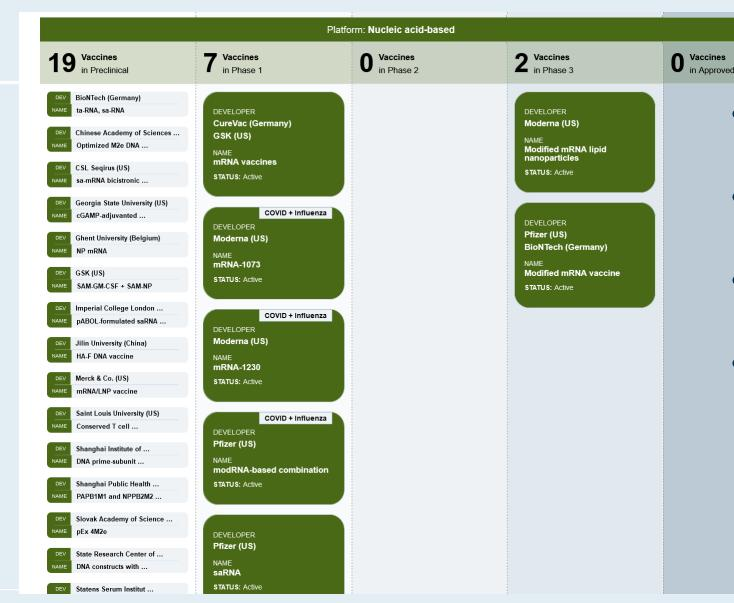
SCR was defined as percentage of participants with either a baseline haemagglutination-inhibiting titre of less than 1/10 and a post-vaccination titre of at least 1/40, or a baseline haemagglutination-inhibiting titre of at least 1/10 and a four-fold increase in post-vaccination haemagglutination-inhibiting titre relative to baseline. Percentages were based on the number of participants with non-missing haemagglutination-inhibiting titre values in the per-protocol population who received that treatment.

GMTR(qNIV/IIV4) was defined as the ratio of the GMTs of the two specified treatment groups at day 28. A mixed-effects model with treatment group and baseline haemagglutination-inhibiting antibody titres as covariates was done. The ratios of geometric least square, means, and 95% CIs for the ratio were calculated by back transforming the mean differences and 95% confidence limits for the differences of log (base 10) transformed total haemagglutination-inhibiting antibody titres between two specified treatment groups.

A/Brisbane=A/Brisbane/02/2018 H1N1 pdm09. A/Kansas=A/Kansas/14/2017 H3N2. B/Maryland=B/Maryland/15/2016 (Victoria lineage). B/Phuket=B/Phuket/3073/2013 (Yamagata lineage). GMFR=geometric mean fold rise. GMTR=geometric mean titre ratio. GMT=geometric mean titre. HAI=haemagglutination-inhibiting. IIV4=quadrivalent inactivated influenza vaccine. LLoQ=lower limit of quantitation. qNIV=quadrivalent nanoparticle influenza vaccine. SCR=seroconversion rate. SPR=seroprotection rate. VLP=virus-like particle. wt=wild-type.

Shinde V, Cho I, Plested JS, Agrawal S, Fiske J, Cai R, et al. Comparison of the safety and immunogenicity of a novel Matrix-M-adjuvanted nanoparticle influenza vaccine with a quadrivalent seasonal influenza vaccine in older adults: a phase 3 randomised controlled trial. Lancet Infect Dis. 2022;22(1):73-84.

Combination COVID + Influenza Vaccines



Moderna mRNA-1073

Moderna mRNA-1230

Pfizer modRNA

Novavax CIC recombinant HA nanoparticle, adjuvanted

www

COVID + Flu vaccine (mRNA-1073) Phase 1/2 is fully enrolled

Population


- Healthy adults aged 18 to 75 years old
- Must have received COVID-19 primary series

Vaccine composition

- Ability to update combination vaccine to latest approved regulatory products
- mRNA-1073 currently combines the prototype COVID-19 v accine with the 2022 southern hemisphere flu vaccine composition

Trial update


• Trial is fully enrolled



A Study to Evaluate the Safety and Immunogenicity of a Single Dose of H1ssF-3928 mRNA-LNP in Healthy Adults supported by NIH

https://clinicaltrials.gov/ct2/show/NCT05755620

Condition or disease	Intervention/treatment	Phase
Influenza	Biological: Influenza Virus Quadrivalent Inactivated VaccineOther: Sodium Chloride, 0.9%Biological: VRC-FLUNPF099-00- VP (H1ssF_3928)	
20		



modernc



Conclusion

- The search for Universal Influenza continues
- Mostly focus on mRNA
- Working with available resources, collaborations, networking, sharing, harmonizing



Together we can

the IVR initiative *

INFLUENZA VACCINES ROADMAP

Get Involved Landscape Newslette

cape Newsletter Resources THE ROADMAP 💡

<u>CIDRAP home</u> InkedIn



About

The Roadmap 6 Key Areas of Research with specific technical milestones

The IVR provides a much-needed framework for organizing the efforts of existing influenza researchers while identifying a wide range of opportunities that will encourage new investigators to join the work.

View the Roadmap

Get Involved

PARTICIPATE IN THIS CRITICALLY IMPORTANT GLOBAL ENDEAVOR

Get involved with the IVR! The IVR Call to Action is for both individuals and organizations involved in influenza vaccine R&D.

IVR Call to Action

Influenza Vaccine Landscape

A DATABASE OF NOVEL VACCINE CANDIDATES

Facilitates efficient assessment of novel universal influenza vaccine strategies and stimulates informed investments in universal influenza vaccine research and development.

View Landscape

STAY IN THE KNOW

Get updates about the latest universal influenza vaccine research & development.

NEWSLETTER SIGNUP

ivr.cidrap.umn.edu

- View and download the IVR
- Resources

•

- Latest News
- Sign up for the IVR Newsletter
- Dashboard, coming soon
 - View the Influenza Vaccine Technology Landscape
- Sign the IVR Call to Action



Acknowledgment



WHO US CDC NIH University of Minnesota: Kristine Moore, Julie Ostrowsky, Angela Ulrich, Anje Mehr, Eve Lackritz, Michael Osterholm Task Force for Global Health (provides support for the Universal Influenza Vaccine Technology Landscape) Wellcome Trust (provides support for the IVR initiative) All the task Force members and Partners

Thanks for your attention