

## ENGLISH

## Datasheet

## **Double Action Pneumatic Profile Cylinder**

RS Stock number <u>480-2119</u>

Cylinders

# ISO 6431 VDMA 24562

Ø32mm - Ø100mm

#### Features

- Double acting and through rod versions
- Infinitely adjustable end cushioning
- Magnetic piston as standard

### Materials

#### Seals: Polyurethane Piston: Polyurethane Nose: Nitrile rubber Cushion: Nitrile rubber Static: Piston rod: 416 stainless steel (burnished) Hard anodised aluminium Body: End caps: Aluminium - black finish End cap fasteners: 416 stainless steel Nose bearing: Sintered bronze



#### Description

- **KCL1** Double acting pneumatic cylinder, non-lube, magnetic piston.
- **KCK1** Double acting through-rod pneumatic cylinder, non lube, magnetic piston.

#### **Technical Specifications**

Pressure range:	0.5 to 10 bar
Temp range:	-30 to +70°C
Media:	Compressed and filtered
	air, dry or lubricated
Reed Switch Kit:	Comprising (1x) normally
	open switch with LED and
	1m flying lead
	(1x) mounting bracket

RS, Professionally Approved Products, gives you professional quality parts across all products categories. Our range has been testified by engineers as giving comparable quality to that of the leading brands without paying a premium price.



## ENGLISH

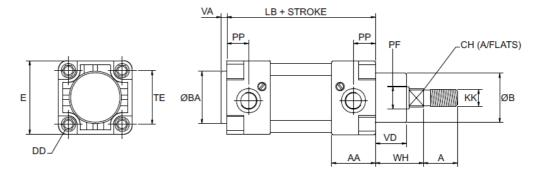
Part number	Cylinder Ømm	25	50	80	100	(S 125	) Stroke 160	length 200	mm 250	300	400	500	>500	Reed switch kit part number (optional)
KCL1	32	•	•	•	•	•	•	•	•	•	-	-	For	Kit 2561
KCK1	32	•	٠	٠	٠	٠	•	•	٠	٠	-	-	stroke	Kit 2561
KCL1	40	•	•	•	•	•	•	•	•	•	-	-	lengths	Kit 2562
KCK1	40	•	٠	•	٠	٠	•	•	٠	٠	-	-	not	Kit 2562
KCL1	50	•	•	•	•	•	•	•	•	•	•	•	quoted	Kit 2563
KCK1	50	٠	٠	٠	٠	٠	٠	٠	٠	٠	٠	٠	consult	Kit 2563
KCL1	63	•	•	•	•	•	•	•	•	•	•	•	technical	Kit 2564
KCK1	63	•	٠	٠	٠	٠	•	•	٠	٠	٠	٠	sales	Kit 2564
KCL1	80	•	•	•	•	•	•	•	•	•	•	•		Kit 2565
KCK1	80	٠	٠	٠	٠	٠	٠	٠	٠	٠	٠	٠		Kit 2565
KCL1	100	•	•	•	•	•	•	•	٠	•	•	•		Kit 2566
KCK1	100	٠	٠	٠	٠	٠	٠	٠	٠	٠	٠	٠		Kit 2566

#### Dimensions

units mm

#### **KCL1 Series**



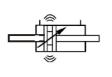


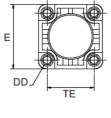
Cyl. Ø	Α	AA	B/BA	СН	DD	Е	КК	LB	PF	PP	TE	VD	VA	WH	Port
32	22	26	30	10	M6 x 1	48	M10 x 1.25	94	12	13.25	32.5	19	4	26	G1/8
40	24	31	35	13	M6 x 1	52	M12 x 1.25	105	16	15.00	38.0	22	4	30	G1/4
50	32	32	40	16	M8 x 1.25	65	M16 x 1.5	106	20	15.00	46.5	28	4	37	G1/4
63	32	37	45	16	M8 x 1.25	75	M16 x 1.5	121	20	18.50	56.5	20	4	37	G3/8
80	40	41	45	21	M10 x 1.5	95	M20 x 1.5	128	25	20.50	72.0	24	4	46	G3/8
100	40	41	55	21	M10 x 1.5	115	M20 x 1.5	138	30	20.50	89.0	30	4	51	G1/2

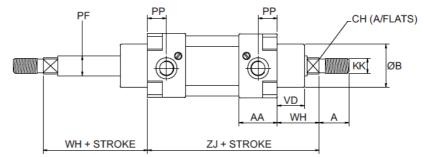


## ENGLISH

#### **KCK1 Series**







Cyl. Ø	Α	AA	в	СН	DD	Е	кк	PF	PP	TE	VD	ZJ	₩Н	Port
32	22	26	30	10	M6 x 1	48	M10 x 1.25	12	13.25	32.5	19	120	26	G1/8
40	24	31	35	13	M6 x 1	52	M12 x 1.25	16	15.00	38.0	22	135	30	G1/4
50	32	32	40	16	M8 x 1.25	65	M16 x 1.5	20	15.00	46.5	28	143	37	G1/4
63	32	37	45	16	M8 x 1.25	75	M16 x 1.5	20	18.50	56.5	20	158	37	G3/8
80	40	41	45	21	M10 x 1.5	95	M20 x 1.5	25	20.50	72.0	24	174	46	G3/8
100	40	41	55	21	M10 x 1.5	115	M20 x 1.5	30	20.50	89.0	30	189	51	G1/2

RS, Professionally Approved Products, gives you professional quality parts across all products categories. Our range has been testified by engineers as giving comparable quality to that of the leading brands without paying a premium price.