multicomp PRO



RoHS Compliant

Description

MP011383 is a 10.1 (16:10) inch diagonally measured active display with metal frame, high resolution for 1280 × 800 and high brightness. This model is composed of a TFT LCD module, a projected capacitive touch, HDMI interface, audio line-out, automatic dimming with Ambient Light Sensor, and bracket. Easy use this TFT display with SBC, HMI, or as a computer display with any device which has HDMI output. The model supports a Rear mount and VESA mount, which would be great for embedded applications.

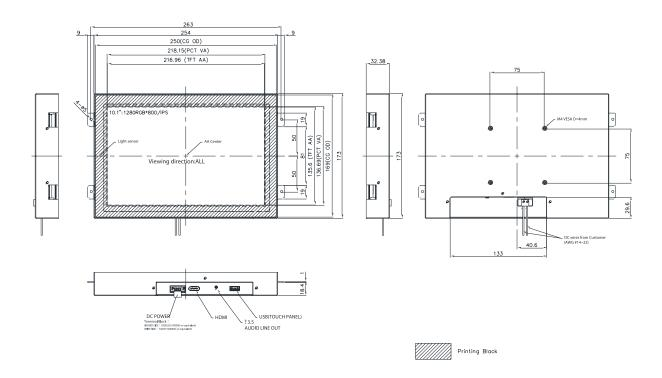
Features

No.	Item	Specification	Unit
1	Panel Size	10.1	Inch
2	Number of Pixels	1280 (W) × RGB × 800 (H)	Pixels
3	Active Area	216.96 (W) × 135.6 (H)	mm
4	Pixel Pitch	0.1695 (W) × 0.1695 (H)	mm
5	Outline Dimension	254 (W) × 173 (H) × 32.38(T)	mm
6	Number of Colours	16.7M	
7	Display Mode	IPS / Normally Black / Transmissive	
8	View Direction	Free direction	
9	Display Format	RGB vertical stripe	
10	Surface Treatment	Clear (7H)	
11	Bonding	OCR (0.6)	
12	Contrast Ratio	900 (Typ.)	
13	Luminance (cd/m^2)	1250 (Typ.)	cd/m ²
14	Video Input Interface	HDMI (Compliance HDMI V1.4)	
15	Audio Output Interface	Analog Output	
16	Backlight	White LED	
17	Operation Temperature	-10 to 60	°C
18	Storage Temperature	-20 to 70	°C
19	Weight	(TBD)	g





Mechanical Specification



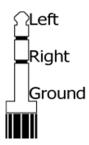
Pin Description

Power Input [Terminal Block:OQ0255510000G or equivalent]

Symbol	I/O	Function	Note
12V	P Power Supply +12V		+
GND	Р	Ground	-

Standard 3.5mm Phone Jack

HDMI Audio Analog Output







HDMI [HDMI A TYPE]

Pin No.	Symbol	I/O	Function
1	TMDS 2+	I	TMDS Data2+
2	GND	Р	TMDS Data2 Shield
3	TMDS 2-	I	TMDS Data2-
4	TMDS 1+	I	TMDS Data1+
5	GND	Р	TMDS Data1 Shield
6	TMDS 1-	I	TMDS Data1-
7	TMDS 0+	I	TMDS Data0+
8	GND	Р	TMDS Data0 Shield
9	TMDS 0-	I	TMDS Data0-
10	TMDS CLK+	I	TMDS Clock+
11	GND	Р	TMDS Clock Shield
12	TMDS CLK-	I	TMDS Clock-
13	N.C.	-	N.C.
14	N.C.	-	N.C.
15	DDC_SCL	I	IIC SCL to EDID ROM
16	DDC_SDA	I/O	IIC SDA to EDID ROM
17	GND	Р	DDC/CEC Ground
18	HD_5V	Р	+5V Power
19	HPD	0	Hot Plug Detect

PCT Control:USB

Symbol	I/O	Function	Note
VBUS	Р	Power supply for USB I/F	5V
D-	I/O	USB data -	
D+	I/O	USB data +	
GND	Р	Power Ground for USB I/F	







Absolute Maximum Ratings

Electrical Absolute Rating HDMI TFT LCD Module

Item	Symbol	Val	Unit	
item	Symbol	Min	Max.	Offic
Power supply voltage	12V	10	14	V

Environment Absolute Rating

Item	Values		ues	I I mit	Note	
item	Symbol	Min	Max.	Unit	Note	
Operating Temperature	Тор	-10	60	°C	Ambient	
Storage Temperature	Tst	-20	70		temperature	

Electrical Characteristics

HDMI TFT LCD Module

Item	Symbol	Values			Unit	Note
item	Symbol	Min	Тур.	Max.	Oill	Note
Supply Voltage	12V	11	12	13	V	
Supply Current	ICC(12V)	-	720	770	mA	
LED life time		50000	-	-	Hr	(1)

Note

The "LED life time" is defined as the module brightness decrease to 50% original brightness that the ambient temperature is 25° C 60% RH.

Porojected Capacitive Touch Panel Specification

Main Feature

Item	Specification	Unit
Screen Size	10.1 inches	Diagonal
Туре	Transparent Type Projected Capacitive Touch Panel	
Input Mode	Human's Finger	
Interface	USB	
Touch number	10 points	
Cover glass pencil-hardness	7H	
Cover glass thicknes	4mm	
Response time	≤25ms	ms
Controller IC	ILI2511	



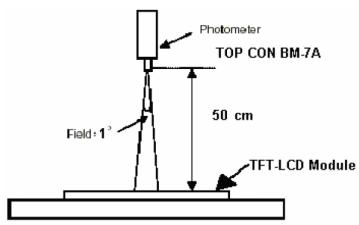


Optical Characteristics

Ite	m	Symbol	Condition	Min.	Тур.	Max.	Unit
Bright	Brightness			1000	1250		cd/m2
Unifo	rmity	B-uni	Note1,	75	80		%
Contras	t Ratio	CR	Note 3,	700	900		
NTSC			(θ= 0°, Normal Viewing		73		
Response Time		Tr + Tf			25	35	ms
Colour	White	Wx	Angle)	0.275	0.315	0.355	
Chromaticity		Wy		0.31	0.35	0.39	
	Horizontal	θx+	Center				
View angle	Попиона	θх-		70	00	80	
	Vertical	θΥ+	CR≥10	70	00		
	vertical	ertical θY-					

Note: The following optical specifications shall be measured in a darkroom or equivalent state (ambient luminance ≤1 lux, and at room temperature). The operation temperature is 25°C±2°C. The measurement method is shown in Note1.

Note1: The method of optical measurement

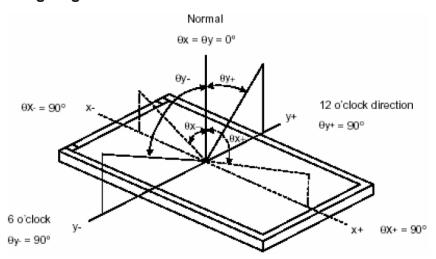


Note2: Measured at the center area of the panel and at the viewing angle of the $\theta x=\theta y=0^{\circ}$

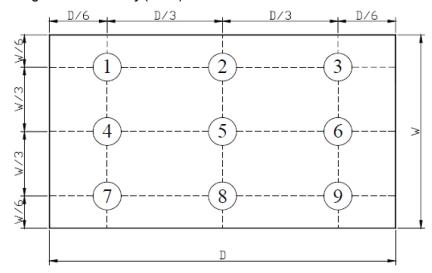
Note3: Definition of Contrast Ratio (CR):

CR = Luminance with all pixels in white state ÷ Luminance with all pixels in Black state

Definition of Viewing Angle



Definition of Brightness Uniformity (B-uni)

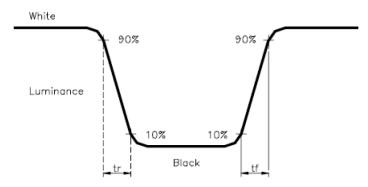


B-uni = (Minimum luminance of 9 points÷Maximum luminance of 9points)X100%



Note 6: Definition of Response Time:

The Response Time is set initially by defining the "Rising Time (Tr)" and the "Falling Time (Tf)" respectively. Tr and Tf are defined as following figure



Note 7: Definition of Chromaticity:

The color coordinates (Wx,Wy),(Rx,Ry),(Gx,Gy),and (Bx,By) are obtained with all pixels in the viewing field at white, red, green, and blue states, respectively.

Part Number Table

Description	Part Number
TFT LCD, 10.1", HDMI, Capacitive Touch	MP011383

Important Notice: This data sheet and its contents (the "Information") belong to the members of the AVNET group of companies (the "Group") or are licensed to it. No licence is granted for the use of it other than for information purposes in connection with the products to which it relates. No licence of any intellectual property rights is granted. The Information is subject to change without notice and replaces all data sheets previously supplied. The Information supplied is believed to be accurate but the Group assumes no responsibility for its accuracy or completeness, any error in or omission from it or for any use made of it. Users of this data sheet should check for themselves the Information and the suitability of the products for their purpose and not make any assumptions based on information included or omitted. Liability for loss or damage resulting from any reliance on the Information or use of it (including liability resulting from negligence or where the Group was aware of the possibility of such loss or damage arising) is excluded. This will not operate to limit or restrict the Group's liability for death or personal injury resulting from its negligence. Multicomp Pro is the registered trademark of Premier Farnell Limited 2019.

