

Datasheet



Marine Panel

Switch & Breaker with Mounting Panel

RS Stock No. 1748340,1748319



Package Contain:

- 3 x Rocker Switch
- 1 x 5A Breaker
- 1 x 10A Breaker
- 1 x 15A Breaker
- 1 x Rubber Pad
- 4 x Stainless Steel Screw

Specification:

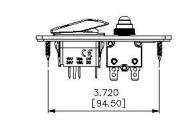
SWITCH TYPE:		1748340,1748319		
POLES/THROWS:		SPST		
SWITCH FUNCTIONS:		ON-OFF		
ELECTRICAL CHARACTERISTICS	VOLTAGE:	12VDC		
	TOTAL LOAD CURRENT:	30A		
	ELECTRICAL LIFE:	10,000 make-and-break cycles at full load		
	CONTACT RESISTANCE:	20m-ohms max. initial @ 2-4VDC, 100mA		
	INSULATION RESISTANCE:	Apply 500VDC for 1min \pm 5sec. After which measurement to be made b/w terminals shall result 100M-ohms min.		
	DIELECTRICAL STRENGTH:	1,500VAC (50Hz-60Hz) RMS @ sea level shall result no damage to parts arcing or flashover		
	OPERATING TEMPERATURE:	-30Celsius degree to +85Celsius degree		
RELAIBILITY PERFORMANCE	MECHANICAL LIFE:	Without load, 10,000cycles min.		
	SOLDERING HEAT RESISTANCE:	Max soldering temperature @ 260Celsius degree, immersion time 5+/-1sec, frequency of soldering process @ 2 times max.		
	COLD TEST:	Stored at temperature –30(+/-3)Celsius degree for 48 hours, shall result no changes to switch's electrical performance		
	HOT TEST:	Stored at temperature +85(+/-3)Celsius degree for 48 hours, shall result no changes to switch's electrical performance		
	HUMIDITY TEST:	Stored at temperature $40(+/-3)$ Celsius degree with relative humidity $90\%\sim95\%$ for 48 hours, shall result no changes to switch's electrical performance		
				

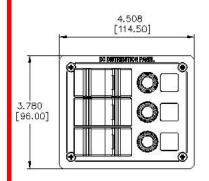
25/05/2018 Version No. 001 2

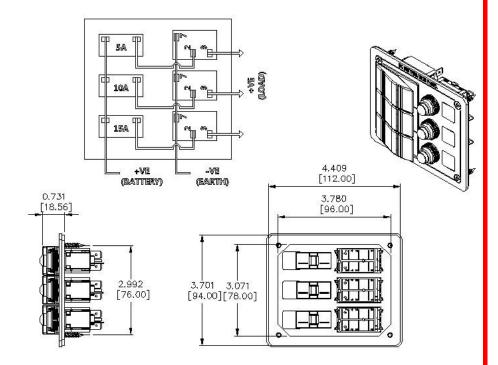
SALT SPRAY TEST:	Stored at temperature @ 35(+/-3)Celsius degree, and salt solution concentration of 5% with full air temperature @ 47(+/-3) Celsius degree and air pressure 1.0kg for 48 hours. The switch shall result no corrosion as well as no apparent changes to its functional performance. Per ASTM-B117 & JIS-Z371 STD.
------------------	---

SOLDERING & CLEANING RECOMMENDATION	HAND SOLDERING:	Max. temperature @ 350 Celsius degree (662F)with continuous soldering time @ 3sec. max.	
	CLEANING PROCESS:	Noted, the switch is "not totally sealed" so it is important not to immerse/spray or clean unsealed areas of the switch during flux removal. Improper cleaning could cause switch deficiencies such as intermittence or open contact failures	
PACKAGE	INTERNAL PACKAGING:	Tray	
	RoHS IDENTIFICATIONS:	Package is attached with a label marking "RoHS"	
PRODUCT HANDLING & STORING	The switch is suitable for power rated applications, rating recommendation is per aforementioned above (Contact rating section)		
	Problem relates to terminal oxidization can be prevented by storing product in an environment that is dry and cool with the relative humidity less than 90%. Noted, prior to mounting products onto circuit board as well as for unused units, it is recommended to keep them in the bag and with the bag sealed.		

25/05/2018 Version No. 001







Rocker Switch x 3 (SPST / ON-OFF) 5A Breakers \times 1

10A Breakers x 1 15A Breakers \times 1

Rubber Pad x 1 Stainless Steel Screw x 4

Symbol x 40 option
Size of Panel: 114.5x96mm
Size of Screw Hole: 94.5x76mm
Size of Hole: 86x72mm

25/05/2018 Version No. 001 4