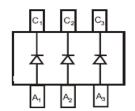
Surface Mount Schottky Barrier Diode







SOT-363

Features:

- Low Forward Voltage Drop
- · Fast Switching
- · Ultra-Small Surface Mount Package
- PN Junction Guard Ring for Transient and ESD Protection
- · Available in Lead Free Version

Applications:

· High Speed Switching Application

Maximum Ratings:

Ratings at 25°C unless otherwise specified.

Characteristics	Symbol	Value	Unit
Peak repetitive reverse voltage Working peak reverse voltage DC reverse voltage	Vrrm Vrwm Vr	30	٧
Forward continuous current	lF	200	mA
Repetitive peak forward current	IFRM	300	mA
Forward surge current at t<1s	IFSM	0.6	А
Power dissipation	Po	200	mW
Thermal resistance junction to ambient air	RөJA	625	°C/W
Storage temperature	Тј, Тѕтс	-65 to +125	°C

Newark.com/multicomp-pro Farnell.com/multicomp-pro Element14.com/multicomp-pro



Surface Mount Schottky Barrier Diode



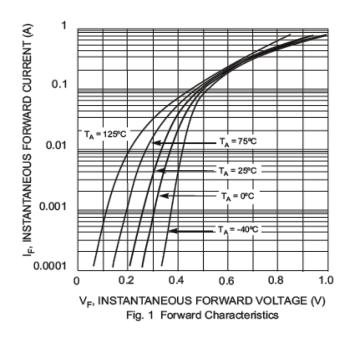
Electrical Characteristics:

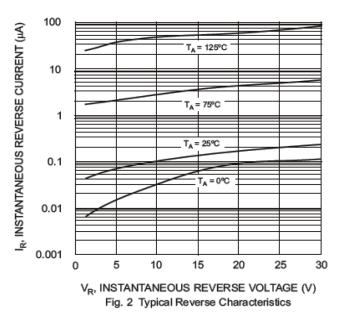
Ratings at 25°C unless otherwise specified

Parameter	Symbol	Min.	Max.	Unit	Test Condition
Reverse breakdown voltage	V(BR)R	30	1	٧	I _R =100μA
Average reverse current	lr	-	2	μΑ	V _R =25V
Forward voltage	VF	-	0.24 0.32 0.4 0.5	>	IF=0.1mA IF=1mA IF=10mA IF=30mA IF=100mA
Total Capacitance	Ст	-	10	pF	V _R =1V, f=1MHz
Reverse Recovery time	trr	-	5	nS	I _F =I _R =10mA,R _L =100Ω

Typical Characteristics:

T_A = 25°C unless otherwise specified





Newark.com/multicomp-pro Farnell.com/multicomp-pro Element14.com/multicomp-pro

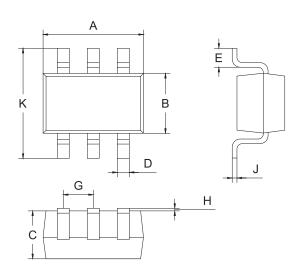


Surface Mount Schottky Barrier Diode



Package Outline:

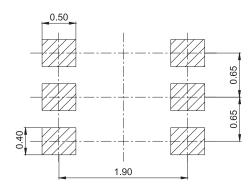
Plastic surface mounted package



SOT-363				
Dim.	Min.	Max.		
А	2	2.2		
В	1.55	1.35		
С	0.95 Typ.			
D	0.25 Typ.			
Е	0.25	0.4		
G	0.6	0.7		
Н	0.02	0.1		
J	0.1 Typ.			
K	2.2	2.4		

Dimensions: Millimetres

Soldering Footprint:



Dimensions : Millimetres

Package Information:

Device	Package	Shipping
BAT54TW-7-F	SOT-363	3,000 / Tape & Reel

Part Number Table

Description	Part Number	
Surface Mount Schottky Barrier Diode	BAT54TW-7-F	

Important Notice: This data sheet and its contents (the "Information") belong to the members of the AVNET group of companies (the "Group") or are licensed to it. No licence is granted for the use of it other than for information purposes in connection with the products to which it relates. No licence of any intellectual property rights is granted. The Information is subject to change without notice and replaces all data sheets previously supplied. The Information supplied is believed to be accurate but the Group assumes no responsibility for its accuracy or completeness, any error in or omission from it or for any use made of it. Users of this data sheet should check for themselves the Information and the suitability of the products for their purpose and not make any assumptions based on information included or omitted. Liability for loss or damage resulting from any reliance on the Information or use of it (including liability resulting from negligence or where the Group was aware of the possibility of such loss or damage arising) is excluded. This will not operate to limit or restrict the Group's liability for death or personal injury resulting from its negligence. Multicomp Pro is the registered trademark of Premier Farnell Limited 2019.

Newark.com/multicomp-pro Farnell.com/multicomp-pro Element14.com/multicomp-pro

