

FEATURES

- Universal 85 305Vac and 120 -430Vdc
- Active PFC
- Operating temperature range
 30°C to +70°C
- Output short circuit, over-current (Built-in constant current limiting circuit), over-voltage, overtemperature protection.
- 5000m Output short circuit, overcurrent, over-voltage, overtemperature protection
- Built-in DC fan
- Supplied with Terminal cover
- High I/O isolation test voltage up to 4000VAC
- EMI performance meets.
 CISPR32 / EN55032 CLASS B

RS PRO Embedded Switch Mode Power Supplies

RS Stock No:258-0581, 219-3036, 219-3037, 258-0582, 219-3038



RS Professionally Approved Products bring to you professional quality parts across all product categories. Our product range has been tested by engineers and provides a comparable quality to the leading brands without paying a premium price.



Product Description

AC-DC switching power supply with built-in active PFC function. Provides high efficiency and high reliability solutions for industrial, street lighting and instrumentation applications. These converters offer excellent EMC performance, meeting CISPR32/EN55032 Class B and IEC/EN61000-4. Safety approval UL/EN/IEC62368, GB4943

Model	AC-DC Enclosed 320W
Mounting Type	Chassis Mount
MTBF	MIL-HDBK-217F@25°C > 250,000 h
Applications	Industrial control systems, instrumentation and lighting

RS Stock#	Input Voltage	Output Voltage	Output Current	Adj' range (V)	Wattage	Efficiency (Typ)
258-0581	85 to 305V ac 120 to 430V dc	5V DC	60A	4.5 - 5.5V	300W	84%
219-3036	85 to 305V ac 120 to 430V dc	12V DC	26.7A	10 - 13.2V	320W	86.5%
219-3037	85 to 305V ac 120 to 430V dc	24V DC	13.4A	20 - 26.4V	320W	88.5%
258-0582	85 to 305V ac 120 to 430V dc	27V DC	11.9A	26 - 31.5V	320W	88%
219-3038	85 to 305V ac 120 to 430V dc	48V DC	6.7A	41 - 56	320W	89%

Input Specifications

Item	Operating Condit	Min	Тур	Max.	Unit	
Innut Valtage Bange	AC Input	85	-	305	VAC	
Input Voltage Range	DC Input	120	-	430	VDC	
Input Voltage Frequency					63	Hz
Input Current	115VAC		-	4	4.2	
	230VAC		-	2	2.1	
Inrush Current	115VAC	Cold Start	-	35	-	Α
	230VAC	Cold Start	-	65	-	
Power Factor	115VAC	At full Load	-	0.98	-	
	230VAC		-	0.95	-	
Hot Plug				Unava	ailable	



Output Specifications

Item	Operating Conditions		Min	Тур	Max.	Unit	
Output Voltage Accuracy	Full Load Range	5V 12V/24V/27V/48V		-	±2	-	
				-	±1	-	
Line Regulation	Rated Load	5V		-	±0.3	-	
		12V	//24V/27V/48V		±0.2	-	%
Load Regulation	0% - 100% load	5V		-	±1	-	1
		12V	//24V/27V/48V		±0.5	-	
Output Ripple & Noise*	20MHz bandwidtl	h	5V	-	60	150	
	(peak-to-peak val	ue)	12V	-	60	150	m)/
			24V	-	60	150	mV
			27/48V	-	60	200	
Temperature Coefficient		'			±0.03	-	%/°C
Minimum Load				0	-	-	%
Hold-up Time	230VAC		-	12	-	ms	
Short Circuit Protection	Recovery time <5s after the short circuit disappear			Hiccup, continuous, self-recover			
Over-current Protection				105% - 15	50% Io, hico	up, self-re	covery
	5V			≤7V (Hico	≤7V (Hiccup, self-recovery)		
	12V			≤16.2V (Hiccup, self-recovery)			
Over-voltage Protection	24V			≤32.4V (Hiccup, self-recovery)			
	27V			≤35.0V (Hiccup, self-recovery)			
	48V			≤60.0V (Hiccup, self-recovery)			
Over-temperature Protection*				Hiccup, s	elf-recover	y	

Note:

- 1.*The "Tip and barrel method" is used for ripple and noise test, output parallel 47uF electrolytic capacitor and 0.1uF ceramic capacitor, please refer to Enclosed Switching Power Supply Application Notes for specific information.
- 2.*Minimum load: When the product is working at a temperature above 50°C, the minimum load is 5% of the rated load, so that the fan could work at high temperature to reduce the temperature rise of the product.
- 3.*Over-current Protection: Test at rated output voltage, lo is rated output current load.
- 4.*Over-temperature Protection needs to be tested under rated full load conditions.



General Specifications

Oono. c	spoomoanone						
Item		Operating Conditions	Min	Тур	Max.	Unit	
Input-Earth		Electric Strength Test for 1min, leakage current <3mA	2000	-	-		
Isolation	Input-output	Electric Strength Test for 1min, leakage current <5mA	4000	-	-	VAC	
Output-Earth		Electric Strength Test for 1min, leakage current <3mA	500	-	-		
Inculation	Input-Earth	500VDC, 25±5°C,	100	-	-		
Insulation Resistance	Input-output	Humidity < 95%RH, non-	100	-	-	MΩ	
Resistance	Output-Earth	condensing 500VDC	100	-	-		
Operating 1	^T emperature		-30	-	+70	°C	
Storage Ter	nperature		-40	-	+85	٠,٠	
Storage Hu	midity	Non-condensing	10	-	95	0/511	
Operating Humidity			20	-	90	%RH	
Power Derating		-30°C to +50°C	0	-	-	%/°C	
		+50°C to +70°C	2.5	-	-	%/°C	
		85VAC-100VAC 50Hz	1.33	-	-	%/VAC	
		120VDC - 140VDC	1.25	-	-	%/VDC	
Altitude			-	-	5000	m	
Safety Stan	dard	5V/24V/48V	safety ap	proved & I	3.1, IS 1325 EN62368-1 62368-1, IE	(Report)	
		12V	IS 13252 EN62368	IEC/UL62368-1, IEC60950-1, GB4943.1, IS 13252(Part1) safety approved & EN62368-1(Report)Design refers to EN60335-1			
		27V		Design refers to IEC/EN/UL62368-1, GB4943.1, IEC60950-1, EN60335-1			
Safety Class	5		CLASS I				
MTBF		MIL-HDBK-217F@25°C		>25	0,000 h		



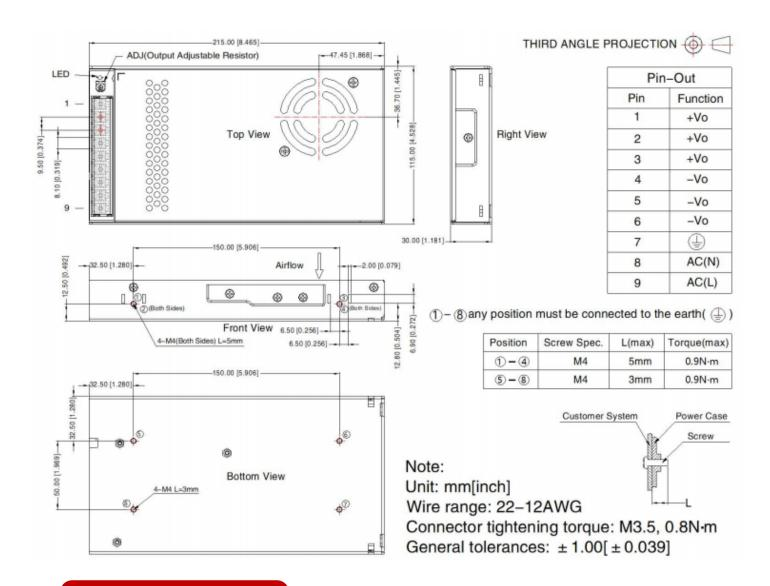
EMC Specifications

Emissions	CE	CISPR32/EN55032 CLASS B	
	RE	CISPR32/EN55032 CLASS B	
	Harmonic Current	IEC/EN61000-3-2 CLASS A & CLASS D	
	Voltage Flicker	IEC/EN61000-3-3	
Immunity	ESD	IEC/EN 61000-4-2 Contact ±6KV /Air ±8KV	Perf. Criteria A
	RS	IEC/EN 61000-4-3 10V/m	Perf. Criteria A
	EFT	IEC/EN 61000-4-4 ±2KV	Perf. Criteria A
	Surge	IEC/EN 61000-4-5 ±1KV/±2KV	Perf. Criteria A
	CS	IEC/EN61000-4-6 10 Vrms	Perf. Criteria A
	DIP (AC input)	IEC/EN61000-4-11 0%, 70%	Perf. Criteria B

Note: 1. One magnetic bead (nickel-zinc ferrite) should be coupled with the output load line during CE/RE testing. 2. The power supply is considered a component as part of system, all EMC items are tested on a metal plate (L x W x H, 450mm x 450mm x 3mm). Power supply should be combined with final equipment for EMC confirmation.

Dimensions and recommended layout





Mechanical Specifications

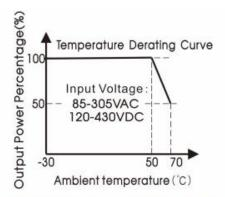
Case Material	Metal (AL1100, SGCC)		
Dimensions	215.00 x 115.00 x 30.00 mm		
Weight	750g (Typ.)		
Cooling Method	Forced air cooling		

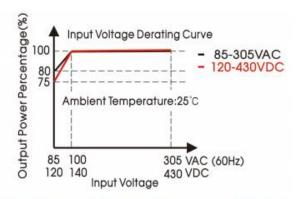
Approvals

Safety Standard Meet IEC/EN/UL62368/GB4943			
Safety Certification	IEC/EN/UL62368/GB4943		
Safety Class	Class I (PE and must be connected)		



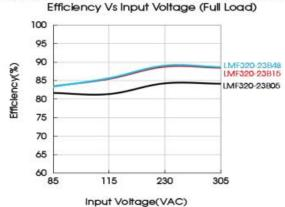
Product Characteric Curve

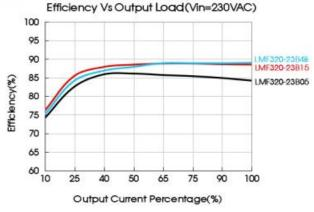




Note: 1.With an AC input voltage between 85-100VAC and a DC input between 120-140VDC the output power must be derated as per the temperature derating curves;

2. This product is suitable for applications using forced air cooling; for applications in closed environment please consult Mornsun FAE.





Note:

- 1. Unless otherwise specified, parameters in this datasheet were measured under the conditions of Ta=25°C, humidity.
- 2. All index testing methods in this datasheet are based on our company corporate standards.
- 3. To improve the efficiency at high input voltage, there will be audible noise generated, but it does not affect product performance and reliability.
- 4. Products are related to laws and regulations: see "Features" and "EMC".
- 5. The out case needs to be connected to PE of system when the terminal equipment in operating.
- 6. Our products shall be classified according to ISO14001 and related environmental laws and regulations and shall be handled by qualified units.
- 7. The power supply is considered a component which will be installed into a terminal equipment.

 All EMC tests should be confirmed with the final equipment.