

ENGLISH

Datasheet

RS Pro Recessed Indicator Panel Mount, 8mm Mounting Hole Size, Green LED, Lead Pins Termination, 5 mm Lamp Size, 2 V dc

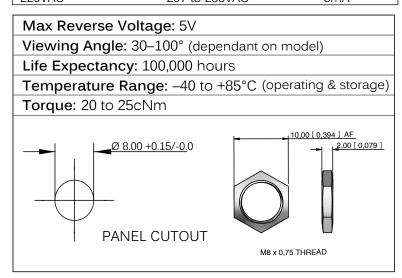
RS Stock No: 212-121





TECHNICAL SPECIFICATIONS						
Voltage	Operating Voltage	Operating Current				
	(Min to Max)	(Typical All Types)				
02 (No Resistor)	1.8 to 3.3VDC	20mA max*				
6VDC	5.4 to 6.6VDC	20mA				
12VDC	10.8 to 13.2VDC	20mA				
24VDC	21.6 to 26.4VDC	20mA				
28VDC	25.2 to 30.8VDC	20mA				
110VAC	99 to 121VAC	6mA				
220VAC	207 to 253VAC	3mA				

ENGLISH



Standard LED Intensity	Prominent and Recessed	Flush	Forward Voltage	
HE Red	80mcd	8mcd	2.0V	
Green	60mcd	6mcd	2.2V	
Yellow	50mcd	6mcd	2.1V	
Blue	1600mcd	50mcd	3.3V	
White	1600mcd	500mcd	3.3V	
Orange	60mcd	110mcd	2.2V	
Bi-color (Typical) (Red/Green)	14/30mcd	15/10mcd	2.0V/2.2V	
Tri-color (Typical) (Red/Green/Yellow)	60/15/13mcd	15/10/6mcd	2.0V/2.2V/2.1V	
Bi-color - The color is changed by reversing the polarity of the supply voltage				

Bi-color - The color is changed by reversing the polarity of the supply voltage.

Tri-color - The indicator has red and green LEDs, when both connected yellow is produced.

Super Bright LED	Prominent and Recessed	Flush	Forward Voltage
HE Red	5,000mcd	1,300mcd	2.2V
Green	10,000mcd	1,200mcd	3.3V
Yellow	4,000mcd	350mcd	2.0V
Blue	2,200mcd	280mcd	3.3V
White	2,500mcd	950mcd	3.3V
Orange	4,000mcd	500mcd	2.2V
Hyper Bright LED	Prominent and Recessed	Flush	Forward Voltage

Hyper Bright LED	Prominent and Recessed	Flush	Forward Voltage
HE Red	6,000mcd	980mcd	2.2V
Green	1,900mcd	300mcd	3.3V
Yellow	1,600mcd	250mcd	2.0V
Orange	2,400mcd	110mcd	2.2V

Luminous intensity will be reduced with lower operating current.

Note: The operating voltage must not be exceeded by more that 10% as this will result in reduced life expectancy. The company reserves the right to change specifications without notice.

The company reserves the inglit to change specifications without notice.

* Customer to supply resistor for desired operating current.

Luminous intensity is measured at 20mA on a discrete LED unless otherwise stated.

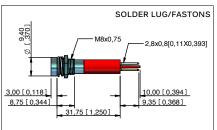
Luminous intensities and color shades of white LEDs may vary within a batch.

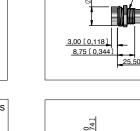
LED characteristics are dependent upon environmental conditions. Therefore published data should be considered nominal.

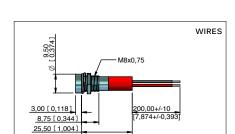


Technical Drawings

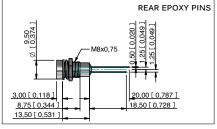
RECESSED BEZEL

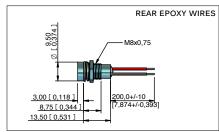






ENGLISH





-M8x0.75

PINS

0,50 [0,020] 1,25 [0,049] 1,25 [0,049]

8,00 [,315]

