


FEATURES

- Universal 85 264V AC Active
 PFC
- Compact size: 103.4 x 62 x 37mm
- Efficiency up to 95%
- Stand-by power consumption. < 0.5W
- Operating temperature range - 40°C to +70°C
- Conformally coated PCB
- Low leakage current < 0.1mA
- Output short circuit, over-current, over-voltage protection.
- EMI performance meets.
 CISPR32 / EN55032 CLASS B
- Medical and Industrial safety approvals. Suitable for BF application

IEC/EN/UL62368-1, IEC/EN60335-1, IEC/EN61558-1, GB4943-1, IEC/EN60601-1 (2 × MOPP)

RS PRO Embedded Switch Mode Power Supplies

- 2336881
- 2336885
 - 2336887



RS Professionally Approved Products bring to you professional quality parts across all product categories. Our product range has been tested by engineers and provides a comparable quality to the leading brands without paying a premium price.

Embedded Switch Mode Power Supplies (SMPS)



Product Description

AC-DC open frame power supply suitable for a wide range of Industrial, Medical and Dental applications. Featuring a universal AC input this cost-effective, high density design is available in a range of standard outputs. Complying with International and European EMC and safety standards IEC/EN/UL62368, GB4943, IEC/EN60335, IEC/EN61558, IEC/EN60601.

General Specifications

Model	AC-DC Enclosed 225W Medical / Industrial power supply	
Mounting Type	Chassis Mount	
MTBF	MIL-HDBK-217F@25°C > 300,000 h	
Applications	Industrial control systems, instrumentation and medical equipment	

RS Stock#	Input Voltage	Output Voltage	Adj'range (V)	Output Current	Wattage	Efficiency (Typ)
2336881	85 to 264V ac	121/00	11 0 1 2 C	11.67A (Free air)	140W	0.20/
	120 to 370V dc	12V DC	11.8-12.6	18.75A (13CFM)	225W	93%
2336885	85 to 264V ac		<u>ээ г эг э</u>	5.83A (Free air)	140W	94%
	120 to 370V dc	24V DC 23.5-25.2		9.4A (13CFM)	225W	94%
2336887	85 to 264V ac	491/ DC		2.91A (Free air)	120W	94%
	120 to 370V dc	48V DC	47.1-50.4	4.7A (13CFM)	225W	94%

Electrical Specifications

Input Specification		
Voltage Range	85 to 264V ac, 120 to 370V dc	
Frequency	47 to 63Hz	
AC Current Rating	3A/115V ac, 2A/230V ac	
Inrush Current	40A/ 115V ac, 75A / 230V ac	
Leakage	<0.1mA, single fault <0.5mA	

Embedded Switch Mode Power Supplies (SMPS)



Power Factor	0.99 115Vac, 0.95 230Vac
Standby power consumption	0.5W

Output Specifications

Output Specification				
	2336881	2336885	2336887	
Output voltage	12V	24V	48V	
Adjustment range	11.8-12.6V	23.5-25.2V	47.1-50.4V	
Rated Current (13CFM)	18.75	9.4A	24.7A	
Ripple & Noise (max.) *	60mVp-p	100mV	200mV	
Rated Power (13CFM)	225W	225W	225W	
Line Regulation typ.	±0.5%	±0.5%	±0.5%	
Load Regulation typ.	±0.5%	±0.5%	±0.5%	
Max Capacitive load μF	6000µF	3200µF	1600µF	
Minimum Load	0%	0%	0%	
Fan Power	12V 0.5A with output voltage accuracy ±15%			

Hold Up Time	16ms/230V ac
Over Voltage Protection	12V output ≤16V (Output voltage turn off, re-power on for recover)
	24V output ≤32V (Output voltage turn off, re-power on for recover)
	48V output ≤60V (Output voltage turn off, re-power on for recover)
Over-current Protection	≥130% Io, hiccup, self-recovery
Short Circuit Protection	Hiccup, continuous, self-recovery
Isolation	4KVAC

Notes: 1. *Output voltage accuracy: including the setting error, line regulation, load regulation.; 2. *The "Tip and barrel method" is used for ripple and noise test, output parallel 47uF electrolytic capacitor and 0.1uF ceramic capacitor, please refer to Enclosed Switching Power Supply Application Notes for specific information; 3. *When the product works at light load (<15% IO), in order to improve the efficiency to reach at green working mode, the value of ripple and noise will be double; 4. *For all the above test items, please refer to our company standard "AC-DC Black Box Test Specification" for specific test specifications and methods

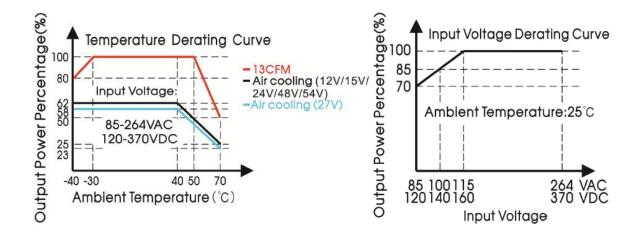


General Specifications

Item		Operating Cor	nditions		Min	Тур	Max.	Unit
Input-output		Electric Strength Test for 1min, leakage			4000	-	-	
Isolation Input-Ea	Input Earth	current <10m		r 1 min loakago				-
	input-carti	Electric Strength Test for 1min, leakage current <10mA			1500	-	-	VAC
Output-Earth		Electric Strength Test for 1min, leakage current <5mA			1500	-	-	
Insulation	Input-Earth	500VDC, 25±5	-		50	-	-	
Resistance	Input-output	Humidity < 95	%RH, non-	condensing	50	-	-	MΩ
Resistance	Output-Earth	500VDC			50	-	-	
Isolation	Input-Output				2 × MOF	P		
level	Input-Earth				1 × MOF	P		
	Output-Earth				1 × MOF	P		
Operating T	emperature				-40	-	+70	°C
Storage Ter	nperature				-40	-	+85	L
Storage Hu	midity				10	-	95	0/011
Operating H	lumidity	Non-condensi	ng		20		90	%RH
		Operating temperature derating	Air cooling	+40°C to +70°C	2.0	-	-	o/ /ºC
			13CFM	+50°C to +70°C	2.5] -	-	%/°C
Power Dera	iting			-40°C to -30°C	2.0			
		Input voltage derating	85-115V/	AC	1.0	-	-	%/VAC
Safety Standard					IEC/ IEC/EI	IEC/EN/U EN60 /EN61558 N60601-1 ver :SA-C22.2	eet JL62368-)335-1 3-1, GB49 L/ES6060 sion) ? No.6060 ition	43-1 1-1(3.1
Safety Certification					1/51/6	IEC/EN/	UL62368-	
Safety Class		1/EN60335/EN61558 CLASS I (PE and m						
				connected)				
MTBF MIL-HDBK-217F@25°C					>300),000 h		



Derating



EMC Specifications

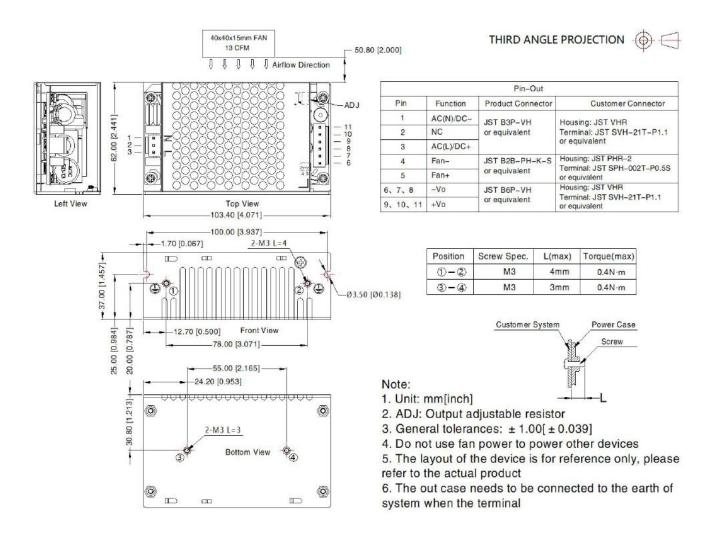
Emissions	CE	CISPR32/EN55032 CLASS B			
	RE	CISPR32/EN55032 CLASS B			
	Harmonic Current	IEC/EN61000-3-2 CLASS D			
	ESD	IEC/EN 61000-4-2 Contact ±8KV/Air ±15KV	Perf. Criteria A		
	RS	IEC/EN 61000-4-3 10V/m	Perf. Criteria A		
	EFT	IEC/EN 61000-4-4 ±4KV	Perf. Criteria A		
Immunity	Surge EC/EN 61000-4-5 ±2KV/±4KV		Perf. Criteria A		
	CS	IEC/EN61000-4-6 10 Vr.m.s	Perf. Criteria A		
	Voltage dips, short interruptions and voltage variations immunity	IEC/EN61000-4-11 0%, 70%	Perf. Criteria B		
performan The power	ce has been tested on a me supply must be combined	considered as a part of the components in the system etal plate with a thickness of 1mm and a length of 360 with the terminal equipment for electromagnetic com with PE (which must be connected)	mm × 360mm.		



Mechanical Specifications

Case Material	Metal (AL1100, SUS304)	
Dimensions	103.4 x 62 x 37.0mm	
Weight	260g (Typ.)	
Cooling Method	Air cooling / 13CFM	

Dimensions and recommended layout





Approvals	
Safety Standard	IEC/EN/UL62368-1, EN60335-1, IEC/EN61558-1, GB4943-1, IEC/EN60601-1, ES60601-1(3.1 version), CAN/CSA-C22.2 No.60601-1:14-Edition 3, EN60601-1-2 Edition 4
Safety Certification	IEC/EN/UL62368-1, EN60335, IEC61558, UL/EN60601
Safety Class	Class I (PE and must be connected)

Note:

1. Unless otherwise specified, parameters in this datasheet were measured under the conditions of Ta=25°C, humidity<75%RH with nominal input voltage and rated output load.

2. All index testing methods in this datasheet are based on our company corporate standards.

3. In order to improve the efficiency at high input voltage, there will be audible noise generated, but it does not affect product performance and reliability.

4. Products are related to laws and regulations: see "Features" and "EMC".

5. Our products shall be classified according to ISO14001 and related environmental laws and regulations and shall be handled by qualified units.

6. CAUTION: Double pole, neutral fusing. Disconnect mains before servicing."/" ATTENTION: Double pôle/fusible sur le neutre. Débrancher lalimentation avant lentretien;

7. The power supply is considered a component which will be installed into a terminal.