



# **Datasheet**

# **RS PRO SA Series, Aluminum**

**Stock number: 188-1338** 

EN



Our SA Series of stand along general use electronic enclosures is highly versatile line of quality enclosures for both industrial and hobby use. The rugged steel body provides easy access to the components being assembled inside. The Aluminum front and rear panels are ideal for end user customization. Available in 24 different sizes and configurations, the SA Series enclosures come flat packed and its unique "snap together" design requires only 4 screws to complete the assembly.

#### **Features**

- Light weight and strong
- Very durable all aluminum (AL 5052) construction
- Easy to assemble, only 4 screws needed
- Extensive top/bottom and side/side ventilation
- Two pieces of extruded aluminum component mounting bars for components fixing are included in the basic kit. Additional bars may be ordered as needed.
- Flat pack for efficient storage and shipping

### **Standards and Materials**

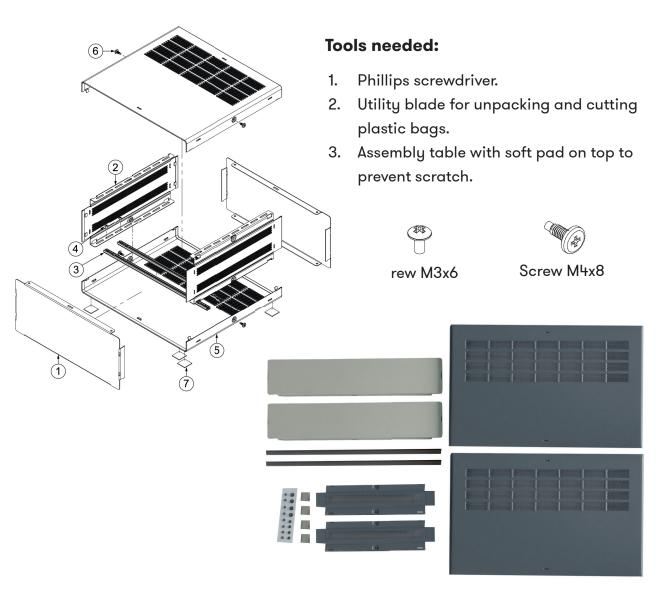
- Heights from 1.5U to 5U, conform to IEC-60297-1.
- Widths of 230mm, 305mm and 432mm
- Depths of 178mm and 279mm
- Premium grade (AL 5052) aluminum.
- Designed and manufactured under ISO 9001:2008 and ISO 14001:2004
- All materials RoHS compliant.

### 2U - 5U Size

## **Packing List:**

| Item no. | Part Name                              | Quantity |
|----------|--|----------|
| 1.       | Front Rear Panel                       | 2 pieces |
| 2.       | Side Frame                             | 2 pieces |
| 3.       | General Purpose Bar                    | 2 pieces |
| ч.       | Umbrella Phillips Screw M3-6           | 4 pieces |
| 5.       | Top/Bottom Cover                       | 2 pieces |
| 6.       | Umbrella Phillips Dog Point Screw M4-8 | 4 pieces |
| 7.       | Rubber Feet                            | 4 pieces |

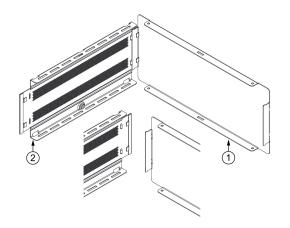
## **Exploded view of parts and hardware List:**



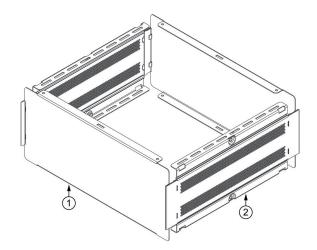




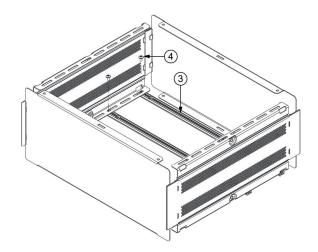
## **Assembly Procedure:**



 Assemble Side Frame to Front Rear Panel.



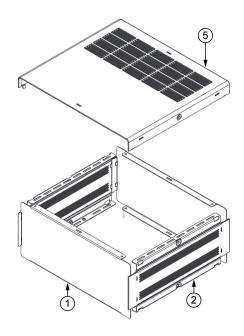
2. Complete Side Frames and Front Rear Panel assembled.



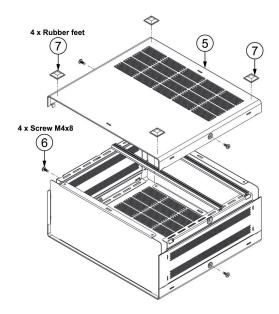
- 3. Component Mounting Bar assemble use Nut M3 and Screw M3x6
  - \* User defines location of General Purpose Bar








4. Assemble Top Cover



5. Assemble Bottom Cover and Rubber Feet



6. Finished assembly





# **Specifications**

| Attribute           | Value                              |
|---------------------|------------------------------------|
| Product 188-1338    | SA Series 4.0-305W-279D            |
| External Width      | 305mm                              |
| External Depth      | 279mm                              |
| External Height     | 175mm                              |
| External Dimensions | 305 x 279 x 175                    |
| Body Material       | Aluminum Extrusion                 |
| IP Rating           | IP30                               |
| Color               | Light Gray Texture                 |
| Lid Color           | Blue Texture                       |
| Flanged             | No                                 |
| Shielded            | No                                 |
| Gasket Material     | No                                 |
| Standard Met        | ROHs Compliant                     |
| Application         | Electrical, Electronic, Industrial |



