Brushless DC Fan - Ball Bearing 80mm × 80mm × 25mm





RoHS Compliant

Specification

Mechanical Characteristic

Motor Design	Brushless DC motor
Bearing System	Precision ball bearing system
Materials of Frame	Thermoplastic PBT of UL 94V-0
Materials of Fan Blade	Thermoplastic PBT of UL 94V-0
Direction of Rotation	Counter-Clockwise Viewed From Front of Fan Blade
Mounting Holes	Diameter 4.3 mm in 8 Holes
Weight	91g

Electric Characteristic

Rated Voltage	24V DC
Rated Current	100mA / Max. 115mA
Rated Power Consumption	2.4 Watts / Max. 2.76 Watts
Operating Voltage Range	10V DC to 27.6V DC
Starting Voltage	10V DC (25°C Power on/off)
Operating Temperature Range	-10°C to + 70°C
Storage Temperature Range	-40°C To + 70°C

Performance Characteristic

Rated Speed	4200 RPM ± 10% at Rated Voltage	
Air Flow	53 CFM	
Static Pressure	0.3 Inch-H ₂ O	
Acoustic Noise	42.5 dB(A)	
Insulation Class	UL Class A	
Insulation Resistance Plastic Housing	10MΩ At 500V DC Between Internal Stator and Lead Wire (+)	
Dielectric Strength	Applied AC 500V For one Minute or AC 600V for 2 Seconds Between Housing and Lead Wire (+)	
Life Expectancy	70,000 Hours at 40°C, 65% humidity, 90% CL.	
Protection	Automatic Restart Note: In a situation where the fan is locked by an external force while the electricity is on, an increase in coil temperature will be prevented by temporarily turning off the electrical power to the motor. The fan will automatically restart when the locked rotor condition is released.	
	Polarity Protection	

Newark.com/multicomp-pro Farnell.com/multicomp-pro sg.element14.com/b/multicomp-pro



Brushless DC Fan - Ball Bearing 80mm × 80mm × 25mm



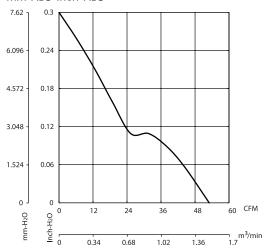
Safety

SAFETY	UL	CUR	TUV	CE
NO.	E77551	E77551	✓	✓

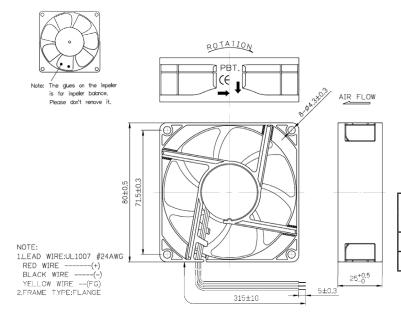
Performance Curves

Static Pressure

mm-H₂O Inch-H₂O



Dimensions



Screw Type	Torque	Screw Spec.
(Pan head)	Torque	Size
Machine screw	3~4 Kgf-cm	M4.0
Self-tapping screw	5~6 Kgf-cm	5.0

Dimensions: Millimetres

Newark.com/multicomp-pro Farnell.com/multicomp-pro sg.element14.com/b/multicomp-pro

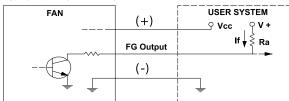


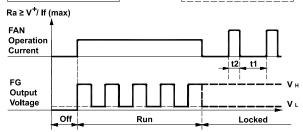
Brushless DC Fan - Ball Bearing 80mm × 80mm × 25mm



Fan 3rd Wire Signal

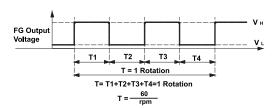






Electrical Characteristics: (at Ta = 25°C, Vcc =Rated Volt.)

Parameter	Ratings			Unit
Parameter	Min.	Тур.	Max.	Unit
FG Output (VH)	-	-	27.6	Voltage
Ratio(=t1/t2)	-	-	5	mA
FG Supply Voltage(V+)	-	-	0.5	Valtaga
FG Output Current (If)	-	V+	-	Voltage
FG Output (VL)	-	10	-	



Part Number Table

Description	Part Number
Brushless DC Fan, Ball Bearing, 24V DC, 80mm × 80mm × 25mm, 3 Wire Leads	MP006479

Important Notice: This data sheet and its contents (the "Information") belong to the members of the AVNET group of companies (the "Group") or are licensed to it. No licence is granted for the use of it other than for information purposes in connection with the products to which it relates. No licence of any intellectual property rights is granted. The Information is subject to change without notice and replaces all data sheets previously supplied. The Information supplied is believed to be accurate but the Group assumes no responsibility for its accuracy or completeness, any error in or omission from it or for any use made of it. Users of this data sheet should check for themselves the Information and the suitability of the products for their purpose and not make any assumptions based on information included or omitted. Liability for loss or damage resulting from any reliance on the Information or use of it (including liability resulting from negligence or where the Group was aware of the possibility of such loss or damage arising) is excluded. This will not operate to limit or restrict the Group's liability for death or personal injury resulting from its negligence. Multicomp Pro is the registered trademark of Premier Farnell Limited 2019.

Newark.com/multicomp-pro Farnell.com/multicomp-pro sg.element14.com/b/multicomp-pro

