**Pressure Transmitter** 



# **RS PRO Pressure Transmitter**

**RS Stock No.: 2547415** 

# FEATURESPressure range: 0~160barPressure type: GaugeElectrical connection: Augular DIN175301-803AAccuracy: ±0.5%FSProcess connection: G1/2A ISO 1179-2Medium: Air, water, mixed oil or other fluids that can be<br/>compatible with wetted parts



## **Pressure Transmitter**



### **Electrical Specifications**

| Power supply                | 8V~30V DC                  |
|-----------------------------|----------------------------|
| Output signal               | 4mA~20mA                   |
| Load resistor ( $\Omega$ )  | ≤ (power supply-8V) /0.02A |
| Total current consumption   | ≤23mA                      |
| Reverse polarity protection | ≤20MΩ (500V DC)            |

### Mechanical Specifications

| Structure        | Full welded,molecular sieve |
|------------------|-----------------------------|
| Housing material | Stainless steel 316L, Nylon |
| Wetted parts     | Stainess steel 316L         |
| Weight           | ≤135g                       |

### Accuracy

| Acc              | uracy $\pm$ 0.5%FS           |
|------------------|------------------------------|
| Total error band | <b>0~50</b> ℃ ±0.75%FS(max.) |
|                  | -10℃~80℃ ±1.15%FS(max.)      |

| Environmental Conditions |                 |
|--------------------------|-----------------|
| Medium temperature       | -30℃~85℃        |
| Environment temperature  | <b>-30℃~85℃</b> |
| Storage temperature      | -40℃~100℃       |

### **Operation Conditions**

| Atmospheric pressure   | 86kPa~106kPa  |  |
|------------------------|---|--|
| Vibration environment  | 10g (@10Hz~2000Hz)                                  |  |
| Shock resistance       | 100g/11ms   |  |
| Service life           | >10 million times load cycle(within measuing range) |  |
| Position effect        | ≤±0.1%FS  |  |
| Installation direction | Pressure port should be vertically downward         |  |

### **Protection Category**

IP Rating IP65

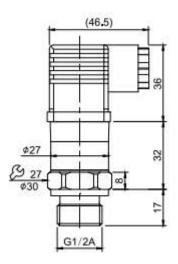
### Approvals

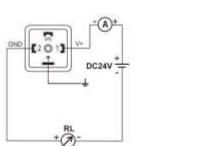
# **Pressure Transmitter**

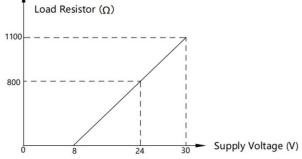


Compliance/Certifications CE,RoHS,REACH,UL

### **Dimension and Wiring**







Current Output Mode(Load Resistor Range)

| 2 © 1 | Pin | Definition |
|-------|-----|------------|
|       | 1   | V+         |
|       | 2   | V-         |
|       | 3   | Null       |
|       | Ŧ   | Grounding  |