



ENGLISH

Datasheet

Stock No: 179-2977, 179-2978,179-2979, 179-2981, 179-2982

Analogue Dial On Delay Timer



Specifications:

- 14 pin plug-in
- Analogue Dial Display
- On Delay timer





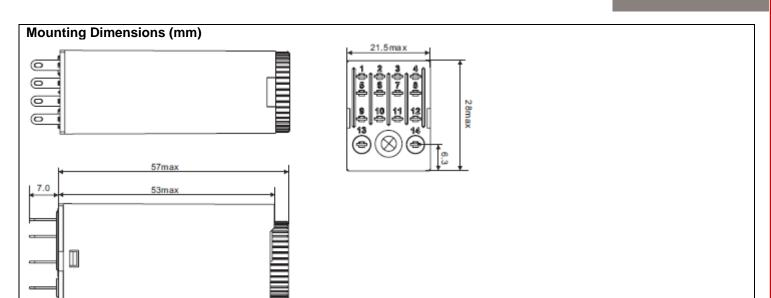
ENGLISH

RS Sto	ock No	179-2977	179-2978	179-2979	179-2981	179-2982
Specification	on					
Supply Voltage		24Vdc				
Operating Voltage Range		Rated voltage 85-110% (90%-110% is DC12V)				
Power consumption		3.5W				
Timing Function		On Delay				
Timing Range		0.1s - 1s	0.2s - 5s	0.5s - 10s	1s – 30s	2s – 60s
Configuration Contact Rated Current		4PDT (4C) 3A @ 250VAC (p.f. =1)				
AC-1		" ,				
Repetitive Error		±2% (FS max.)				
Setting Error		±5% (FS max.)				
Voltage Error		±2% (FS max.)				
Temperature Error		±2% (FS max.)				
Resetting Time		Min.time: 0.2 sec				
Insulation resistance		100MW (DC500V) Between current-carrying and Non-current-carrying parts 2000V 50/60Hz min				
Dielectric strength		, ,				
		Between control output terminals and operating circuit1500V 50/60Hz min				
		Between contacts 1000V 50/60Hz min				
Vibration Resisance	Destruction	10~55Hz with 0.75mm single amplitude each in 3directions for 2 hours each				
	Malfunction	10~55Hz with 0.5mm single amplitude each in 3 directions for 10 minutes each				
Shock Resistance	Destruction	30G				
	Malfunction	10G				
Life Expectancy	Electrical Life	$>$ 10 7 (under no load, at 1,800 operations/hour)				
	Mechanical Life	>10 ⁵				
Ambient temperature		-10°C~55°C				
Ambient humidity		35~85%RH				
Mounting		14 Plug-in				
Unit Weight		Approx.60g				
Certification		C E ROHS				

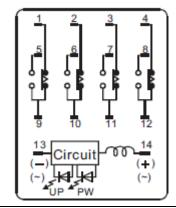




ENGLISH



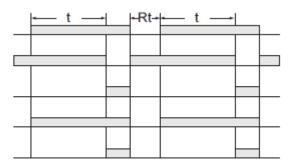
Connection Diagram



Timing Diagram

Power 13-14 Time-limit contact (NC) 9-1, 10-2, 11-3, 12-4 Time-limit contact (NO) 9-5, 10-6, 11-7, 12-8 Power indicator

Output indicator



NOTE: t:set time, Rt: reset time