

Datasheet



Marine Switch Switch Sealed Rocker



Package Contain:

- 1 x Marine Switch
- 1 x Gasket

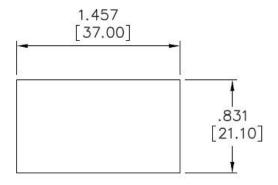
Specification:

SWITCH TYPE:		3001748294			
POLES/THROWS:		SPDT			
SWITCH FUNCTIONS:		ON-(ON)			
ELECTRICAL CHARACTERISTICS	CONTACT RATING:	16(8)A 125/250V~μ 20(8)A 125/250V~μ 16A DC30Vμ			
	ELECTRICAL LIFE:	30,000 make-and-break cycles at full load			
	CONTACT RESISTANCE:	20m-ohms max. initial @ 2-4VDC, 100mA			
	INSULATION RESISTANCE:	Apply 500VDC for 1min \pm 5sec. After which measurement to be made b/w terminals shall result 100M-ohms min.			
	DIELECTRICAL STRENGTH:	1,500VAC (50Hz-60Hz) RMS @ sea level shall result no damage to parts arcing or flasho			
	OPERATING TEMPERATURE:	-30Celsius degree to +85Celsius degree			
RELAIBILITY PERFORMANCE	MECHANICAL LIFE:	Without load, 30,000cycles min.			
	IP PROTECTION CLASS:	Front panel protection to IP67			
	SOLDERING HEAT RESISTANCE:	Max soldering temperature @ 260Celsius degree, immersion time 5+/-1sec, frequency of soldering process @ 2 times max.			
	COLD TEST:	Stored at temperature –30(+/-3)Celsius degree for 48 hours, shall result no changes to switch's electrical performance			
	HOT TEST:	Stored at temperature +85(+/-3)Celsius degree for 48 hours, shall result no changes to switch's electrical performance			
	HUMIDITY TEST:	Stored at temperature 40(+/-3)Celsius degree with relative humidity 90%~95% for 48 hours, shall result no changes to switch's electrical performance			
	SALT SPRAY TEST:	Stored at temperature @ 35(+/-3)Celsius degree, and salt solution concentration of 5% with full air temperature @ 47(+/-3) Celsius degree and air pressure 1.0kg for 48 hours. The switch shall result no corrosion as well as no apparent changes to its functional performance. Per ASTM-B117 & JIS-Z371 STD.			

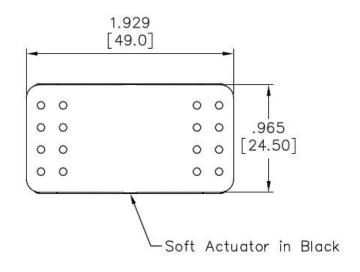
25/05/2018 Version No. 001 2

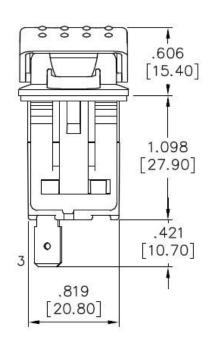
	T			
	BASE:	PBT, UL94V-0		
		PC and PA66 (Hard surface)		
	ACTUATOR:	TPR (Soft surface)		
		With added UV protection (optional)		
SOL	ACTUATOR COLOR:	Black		
TERIST	COVER:	PA66, UL94V-0		
MATERIAL CHARACTERISTICS	ACTUATOR BLOCK:	PC, UL94V-0		
RIAL CI	PIVOT PIN:	PES, UL94V-0		
MATE	SPRING:	Stainless steel		
	CONTACT:	Copper alloy, silver rivet		
	TERMINALS:	Brass, tin plated		
	SEAL:	Silicone		
CLEANING	HAND SOLDERING:	Max. temperature @ 350Celsius degree (662F)with continuous soldering time @ 3sec. max.		
SOLDERING & CLEANING RECOMMENDATION	CLEANING PROCESS:	Noted, the switch is "not totally sealed" so it is important not to immerse/spray or clean unsealed areas of the switch during flux removal. Improper cleaning could cause switch deficiencies such as intermittence or open contact failures		
PACKAGE	INTERNAL PACKAGING:	1pcs per PE bag		
	Rohs identifications:	Bag is attached with a label marking "RoHS"		
PRODUCT HANDLING & STORING	The switch is suitable for power rated applications, rating recommendation is per aforementioned above (Contact rating section)			
	Problem relates to terminal oxidization can be prevented by storing product in an environment that is dry and cool with the relative humidity less than 90%. Noted, prior to mounting products onto circuit board as well as for unused units, it is recommended to keep them in the bag and with the bag sealed.			

25/05/2018 Version No. 001 3

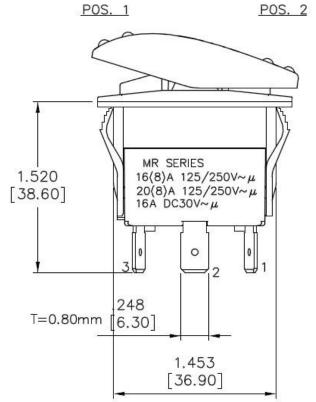


Panel Cutout





MODEL NO.	SWITCH POSITION		
SP-2	ON	NONE	(ON)
Term. Comm.	2-1	OPEN	2-3



25/05/2018 Version No. 001 4