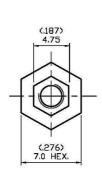
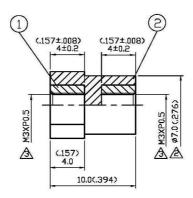
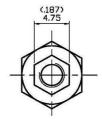


NO	DESCRIPTION	DATE	
$\Lambda$	DEL 222-682	12.29.06′	
A	ADD Ø7.0; DEL 7.0 HEX.	03.06.07	
A	DEL Ø2.5	03.26.08	
4	NYLON 66	07.08.10′	
A	NICKEL 100 µ" MIN NICKEL	09.07.12	

## Hex Female/Female Threaded Standoff, 10mm







## P/N: 6539324

	AL OF STATE AND PROPERTY OF THE STATE OF THE											
製	DRAWN	TOLER	ANCE	描	名	95-92 介 目 DATE 版 RE	٧.					
製圖	Yoko	X	±0.2	TI	TLE		5					
檢圖	CHECK	~~	±0.1	單	UNI'	NIT DWG.NO. 95-0089						
圖	Angela		_	位	mm(ir	(In)	_					
認	APPROVAL	,XXX	±0.05	比	SCAL	ALE						
認定	Angela	ANGLE	±5°	例	4:1	:1						

2	INSULATION	H50LN	1	NONE	1
1	NUT	BRASS	2	NICKEL	A
NO	DESCRIPTION	MATERIAL	Q'TY	FINISH	1