

### **General Characteristics Table**

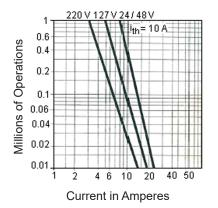
Products	Push buttons, selector switches, latching mushroom head push buttons, pilot lights and illuminated push buttons		
Reference Standard	IEC 947-5-1/EN 60947-5-1, UL 508, CSA C-22-2 n° 14		
Protection degree	IP65 according to IEC 947-1		
Pollution Degree	3		
Temperature	-40°C to +70°C (storage) -25°C to +70°C (working)		

Vibration Resistance	Mushroom head push buttons: 8 gn Other push buttons and pilot lights: 15 g (40 to 500 Hz) conforming to IEC 68-2-6				
Shock Resistance	Push buttons: 70 gnMushroom head push buttons: 15 gnSelector switches: 200 gnConforming to IEC 68-2-27				
Working Position	All working positions are allowed				
Mechanical Life	Push buttons and selector switches 1 million operations, emergency mushroom push buttons 3,00,000 operations				
Rated Thermal Current	I <sub>th</sub> 10 A				
Rated Insulation Voltage	U <sub>i</sub> 500 V conforming to IEC 947, UL 508 and CSA 22-2 n° 14				
Insulation Category	Group C conforming to NF C 20-040, VDE 0110				
Operating Force	Push buttons - 1 'NO' = 10 N, 1 'NC' = 8 N Additional contacts- 'NO' = +5 N, 'NC' = +3 N				
Dielectric Strength	2.5 KV for 1 minute				
Insulation Resistance	2 MΩ min. (500 V dc)				
Initial Contact Resistance	≤25 MΩ				
Short Circuits Protection	10 A 500 V, cartridge fuse gI or N conforming to IEC 337-1				
Terminal Reference	Conforming to CENELEC EN 50013				
Connections	On screw with non losable plate lamp Sec, 2.5 mm <sup>2</sup> max. (14 AWG)				
Contact Operation	Self cleaning type, slow action, positive opening				
Operation Frequency	3,600 operations per hour				
Utilization Category	AC 15 (DC 13)				
Rated Power Conforming to IEC 947-5-1 Load factor: 0.5 AC supply (50 / 60 Hz)	DC supply Power broken in watts for 1 million operations Voltage :24 V 48 V 120 V Inductive load :65 W 48 W 40 W				

Newark.com/multicomp-pro Farnell.com/multicomp-pro sg.element14.com/b/multicomp-pro



## **Emergency Stop Buttons** With Collar



#### DC Ratings, NEMA Type Q600

**Inductive and Resistive** 

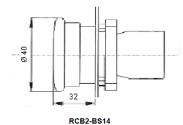
Volts	Make and Break	Continuous
125	55	
250	0.27	2.5
600	0.1	

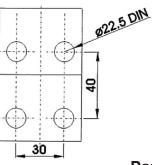
#### AC Ratings, Inductive - NEMA A600

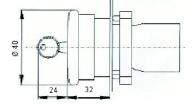
#### 35% Power Factor

Volts	Make Amperes	VA	Break Amperes	VA	Continuous Carrying Amperes	Resistive 75% Power Factor Make, Break and Continuous Amperes
120	60	7,200	6	720	10	10
240	30		3			
480	15		1.5			
600	12		1.2			

RCB2-BS54 / RCB2-BT4







# Part Number Table

Description	Part Number
22mm Switches EM. Stop Twist	RCB2-BS54
22mm Switches EM. Stop Twist + N / C	RCB2-BS542
22mm Switches EM. Stop Key + N / C	RCB2-BS142
22mm Switches EM Stop Push / Pull	RCB2-BT4

Important Notice : This data sheet and its contents (the "Information") belong to the members of the AVNET group of companies (the "Group") or are licensed to it. No licence is granted for the use of it other than for information purposes in connection with the products to which it relates. No licence of any intellectual property rights is granted. The Information is subject to change without notice and replaces all data sheets previously supplied. The Information supplied is believed to be accurate but the Group assumes no responsibility for its accuracy or completeness, any error in or omission from it or for any use made of it. Users of this data sheet should check for themselves the Information and the suitability of the products for their purpose and not make any assumptions based on information included or omitted. Liability for loss or damage resulting from any reliance on the Information or use of it (including liability resulting from negligence or where the Group was aware of the possibility of such loss or damage arising) is excluded. This will not operate to limit or restrict the Group's liability for death or personal injury resulting from its negligence. Multicomp Pro is the registered trademark of Premier Farnell Limited 2019.

Newark.com/multicomp-pro Farnell.com/multicomp-pro sg.element14.com/b/multicomp-pro

