Schneider Belectric

Application Guide Connection Unit

CAT. NO. KB31TB KB30FSG KB30NFSG

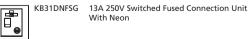
KB31DFSG KB31DNFSG



Thank you for choosing **Schneider Electric** Vivace Connection Unit. To ensure proper application of our product, please read through the following information before installation and use.

This application guide applies to the following Vivace products.

s application guide applies to the following Vivace products.		
	Cat No.	Description
	KB31TB	25A 250V Connection Unit
8	KB30FSG	13A 250V Fused Connection
	KB30NFSG	13A 250V Fused Connection Unit With Neor
	KB31DFSG	13A 250V Switched Fused Connection Unit



SPECIFICATIONS

Voltage : 250VAC

Dimension : 87mm x 87mm

Mounting Centre: 60.3mm

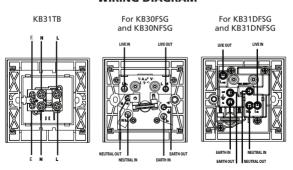
Compliance : For KB31DFSG, KB31DNFSG, KB30FSG, KB30NFSG (BS1363-4).

For KB31TB (BS5733)

IMPORTANT NOTE

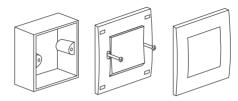
Please check your local wiring regulations before installation.

WIRING DIAGRAM



MOUNTING INSTRUCTION

Please refer to the following diagram for proper installation.



Remarks: For surround mounting, align the clip locks on the faceplate and press firm on the surround. Complete engagement of the clip locks is indicated by a clear "click" sound.

